State Allocation Board Meeting Notice and Agenda



Rebecca Kirk, Executive Officer Office of Public School Construction 707 3rd Street, 4th Floor West Sacramento, CA 95605

Hybrid Public Meeting Wednesday, April 23, 2025 State Building and Construction Trades Council of California 1231 I Street, Suite 303* Sacramento, CA 95814 4:00 p.m.*

The upcoming meeting of the State Allocation Board will be in person and also conducted by way of Zoom meeting. This is consistent with Senate Bill 544 (Chapter 216, Statutes of 2023). The physical, publicly accessible in person location from which members of the public may observe and offer public comment is reflected above.

Interested persons may observe the meeting by going to Zoom Meeting at:

Join from a PC, Mac, iPad, iPhone or Android device:

https://us06web.zoom.us/j/85871703917?pwd=tHAwFvrw6dpR5ST8gMlxzpPErNqnqK.1

Passcode: 103882

Or Telephone:

Dial:

USA 213 787 0529 US Toll USA 888 808 6929 US Toll-free

Conference code: 991990

The Board will meet in Closed Session pursuant to Government Code Section 11126(e)(2)(A).

General Information (916) 376-1771

For further information, please contact your Project Manager.

*Meeting location and time subject to change.

Individuals who need auxiliary aids for effective participation are invited to make their requests and preferences known to Ms. Lisa Jones at (916) 376-1771 or OPSCCommunications@dgs.ca.gov five days prior to the meeting.

A copy of the 10-Day Meeting Notice can be found on OPSC's website.

April 23, 2025

Agenda

CLOSED SESSION

Pursuant to Government Code Section 11126(e)(2)(A), the State Allocation Board will meet in Closed Session regarding pending litigation in the case entitled *California School Finance Authority, A California State Agency, et al. v. Today's Fresh Start, Inc., A California Non-Profit Benefit Corporation, et al.*, Los Angeles County Superior Court, Case No. 23STCP03750.

SUBJECT	PRESENTER	PAGE
Call Meeting to Order	Chair	
Roll Call	Secretary	
Table of Contents		i – iii
Alphabetical Listing		iv - v
Minutes of March 26, 2025		1 – 9
Executive Officer Statement		10 – 11
CONSENT AGENDA		
SCHOOL FACILITY PROGRAM		
Resolution Eligibility Approvals Funding Approval Unfunded Approvals Closeouts		12 13 – 24 25 26 – 71 72 – 73
CALIFORNIA PRESCHOOL, TRANSITION FULL-DAY KINDERGARTEN FACILITIE		
Resolution Amended Design Approvals		74 75 – 78

NEXT MONTHLY STATE ALLOCATION BOARD MEETING - MAY 28, 2025

* Unfunded Approval

April 23, 2025

Agenda

SUBJECT	<u>PAGE</u>
OTHER PROGRAMS	
Unused Sites Program	79 – 81
FINANCIAL REPORTS	82 – 98
APPEAL ITEM	
LOS ANGELES UNIFIED/LOS ANGELES 54/64733-00-103	99 – 131
To present Bright Star Schools' request for the State Allocation Board to postpone the rescission of the Priority Funding apportionment related to a Charter School Facilities Program project at Rise Kohyang Middle School.	
ACTION ITEMS	
PRIORITY FUNDING SCHOOL CONSTRUCTION APPORTIONMENTS	132 - 146
To provide priority School Facility Program funding Apportionments totaling approximately \$14.2 million for the following projects that submitted a valid certification:	
 SACRAMENTO CITY UNIFIED/SACRAMENTO 54/67439-00-009 SHASTA UNION HIGH/SHASTA 54/70136-02-001 GILROY UNIFIED/SANTA CLARA 54/69484-00-003 GILROY UNIFIED/SANTA CLARA 54/69484-00-004 	
CAREER TECHNICAL EDUCATION FACILITIES PROGRAM 2025 FILING ROUND	147 - 151
To present the State Allocation Board with recommendations to establish an additional funding cycle for the Career Technical Education Facilities Program.	

April 23, 2025

Agenda

SUBJECT	<u>PAGE</u>
REPORTS, DISCUSSIONS, AND INFORMATION ITEMS	
State Allocation Board Three-Month Projected Workload Dates for 2025 State Allocation Board Meetings School Facility Program Unfunded List (Regulation Section 1859.95) School Facility Program Workload List Emergency Time Extension Request Log	152 - 153 154 155 - 158 159 - 187 188 - 189
School Facility Program Applications Received Beyond Bond Authority List (Regulation Section 1859.95.1) Facility Hardship/Rehabilitation Approvals Without Funding	190 - 194 195 - 196

April 23, 2025 **Alphabetical Listing**

School District	County	Category	Page N	0.
ANAHEIM UNION HIGH	ORANGE	SFP - Mod.	Consent	26*
ANAHEIM UNION HIGH	ORANGE	SFP - Mod.	Consent	15
BANNING UNIFIED	RIVERSIDE	FDK - New Constr.	Consent	75
BUELLTON UNION ELEMENTARY	SANTA BARBARA	SFP - Mod.	Consent	68*
CHAFFEY JOINT UNION HIGH	SAN BERNARDINO	SFP - Mod.	Consent	26*
CORONA-NORCO UNIFIED	RIVERSIDE	SFP - Mod.	Consent	26*
CORONA-NORCO UNIFIED	RIVERSIDE	SFP - Mod.	Consent	15
DESERT SANDS UNIFIED	RIVERSIDE	SFP - Mod.	Consent	26*
DESERT SANDS UNIFIED	RIVERSIDE	SFP - New Constr.	Consent	15
DESERT SANDS UNIFIED	RIVERSIDE	SFP - Mod.	Consent	13
DOWNEY UNIFIED	LOS ANGELES	SFP - Mod.	Consent	13
DUNSMUIR JOINT UNION HIGH	SISKIYOU	SFP - New Constr.	Consent	62*
FREMONT UNION HIGH	SANTA CLARA	SFP - New Constr.	Consent	15
FREMONT UNION HIGH	SANTA CLARA	SFP - Mod.	Consent	26*
FREMONT UNION HIGH	SANTA CLARA	SFP - Mod.	Consent	15
FRESNO UNIFIED	FRESNO	SFP - Mod.	Consent	15
FRESNO UNIFIED	FRESNO	SFP - Mod.	Consent	26*
GREENFIELD UNION	KERN	FDK - New Constr.	Consent	76
IRVINE UNIFIED	ORANGE	SFP - New Constr.	Consent	15
IRVINE UNIFIED	ORANGE	SFP - New Constr.	Consent	26*
JUNCTION CITY ELEMENTARY	TRINITY	FDK - New Constr.	Consent	77
LAS LOMITAS ELEMENTARY	SAN MATEO	Unused Sites	Consent	79
LOS ANGELES UNIFIED	LOS ANGELES	SFP - Mod.	Consent	26*
LOS ANGELES UNIFIED	LOS ANGELES	SFP - Mod.	Consent	15
LOS NIETOS ELEMENTARY	LOS ANGELES	SFP - Mod.	Consent	15
LOS NIETOS ELEMENTARY	LOS ANGELES	SFP - Mod.	Consent	26*
LOWELL JOINT ELEMENTARY	LOS ANGELES	SFP - Mod.	Consent	26*
LOWELL JOINT ELEMENTARY	LOS ANGELES	SFP - Mod.	Consent	13
MILLER CREEK ELEMENTARY	MARIN	Unused Sites	Consent	80
MORGAN HILL UNIFIED	SANTA CLARA	SFP - Mod.	Consent	26*
MOUNTAIN EMPIRE UNIFIED	SAN DIEGO	SFP - Mod.	Consent	25

April 23, 2025 **Alphabetical Listing**

School District	County	Category	Page No.
NATOMAS UNIFIED	SACRAMENTO	SFP - New Constr.	Consent 26*
NATOMAS UNIFIED	SACRAMENTO	SFP - Mod.	Consent 26*
NATOMAS UNIFIED	SACRAMENTO	SFP - Mod.	Consent 15
NATOMAS UNIFIED	SACRAMENTO	SFP - New Constr.	Consent 15
OAKLAND UNIFIED	ALAMEDA	SFP - Mod.	Consent 15
PACIFICA	SAN MATEO	SFP - Mod.	Consent 15
PACIFICA	SAN MATEO	SFP - Mod.	Consent 26*
RANCHO SANTA FE ELEMENTARY	SAN DIEGO	Unused Sites	Consent 81
REDDING ELEMENTARY	SHASTA	SFP - Mod.	Consent 13
REDDING ELEMENTARY	SHASTA	SFP - Mod.	Consent 26*
REDDING ELEMENTARY	SHASTA	SFP - Mod.	Consent 15
REDWOOD CITY ELEMENTARY	SAN MATEO	SFP - Mod.	Consent 13
REDWOOD CITY ELEMENTARY	SAN MATEO	SFP - Mod.	Consent 26*
RIVERSIDE UNIFIED	RIVERSIDE	SFP - New Constr.	Consent 26*
RIVERSIDE UNIFIED	RIVERSIDE	SFP - New Constr.	Consent 15
ROCKLIN UNIFIED	PLACER	SFP - New Constr.	Consent 72
ROWLAND UNIFIED	LOS ANGELES	SFP - New Constr.	Consent 56*
SAN BERNARDINO CITY UNIFIED	SAN BERNARDINO	SFP - Mod.	Consent 15
SAN LUIS COASTAL UNIFIED	SAN LUIS OBISPO	SFP - Mod.	Consent 26*
SAN MARCOS UNIFIED	SAN DIEGO	SFP - New Constr.	Consent 15
SANTA ANA UNIFIED	ORANGE	SFP - Mod.	Consent 26*
SANTA MARIA-BONITA	SANTA BARBARA	SFP - New Constr.	Consent 73
TIPTON ELEMENTARY	TULARE	SFP - Mod.	Consent 15
VAL VERDE UNIFIED	RIVERSIDE	SFP - Mod.	Consent 15
VAL VERDE UNIFIED	RIVERSIDE	SFP - Mod.	Consent 26*
WALNUT VALLEY UNIFIED	LOS ANGELES	SFP - Mod.	Consent 26*
WILLOWS UNIFIED	GLENN	FDK - Retrofit	Consent 78

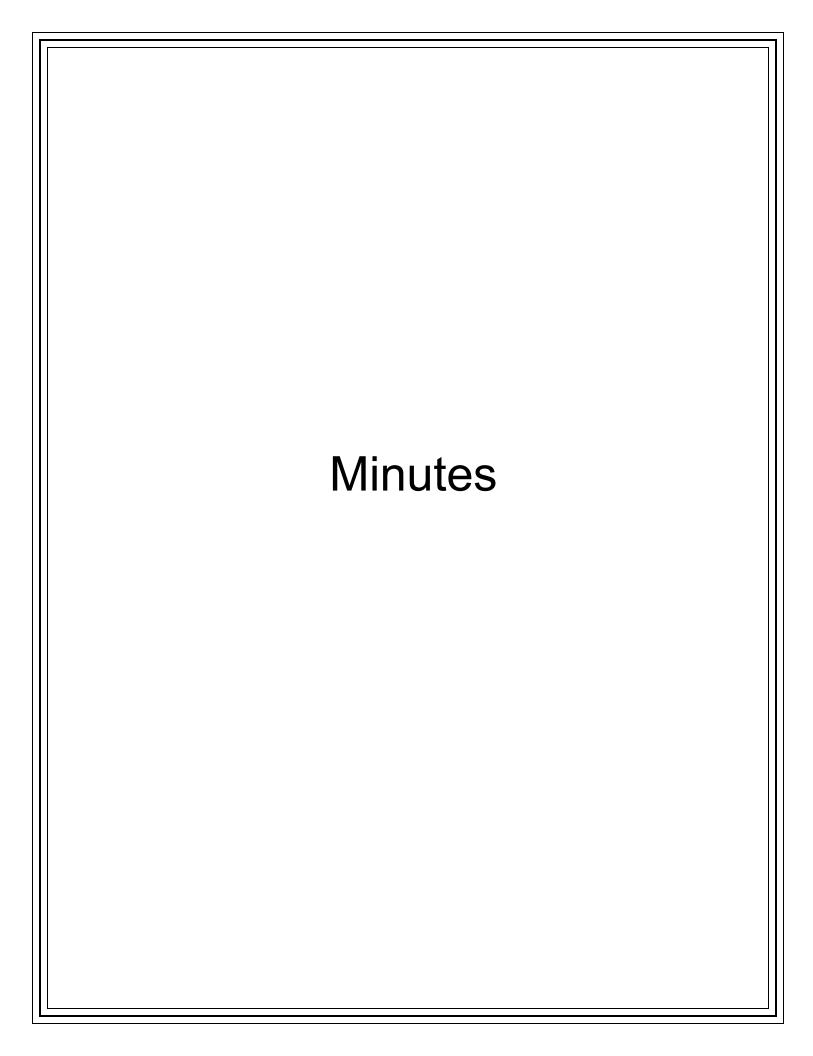
OPSC PROGRAM CODES

SCHOOL FACILITY PROGRAM (SFP)

- 50 NEW CONSTRUCTION
- 51 FACILITY HARDSHIP NEW CONSTRUCTION
- 52 SFP JOINT-USE
- 53 CRITICALLY OVERCROWDED SCHOOLS
- 54 CHARTER SCHOOL FACILITIES PROGRAM
- 55 CAREER TECH NEW CONSTRUCTION
- 56 OVERCROWDING RELIEF GRANT PROGRAM
- 57 MODERNIZATION
- 58 FACILITY HARDSHIP MODERNIZATION
- 59 CAREER TECH MODERNIZATION

OTHER PROGRAMS

- 25 STATE RELOCATABLE CLASSROOM PROGRAM
- 34 AIR CONDITIONING AND/OR INSULATION PROGRAM
- 40 DEFERRED MAINTENANCE PROGRAM
- 61 EMERGENCY REPAIR PROGRAM
- 64 -- MISCELLANEOUS LEGISLATION
- 70 CALIFORNIA PRESCHOOL, TRANSITIONAL KINDERGARTEN AND FULL-DAY KINDERGARTEN FACILITIES GRANT PROGRAM NEW CONSTRUCTION
- 71 CALIFORNIA PRESCHOOL, TRANSITIONAL KINDERGARTEN AND FULL-DAY KINDERGARTEN FACILITIES GRANT PROGRAM RETROFIT



MINUTES State Allocation Board March 26, 2025

Upon notice duly given, the meeting of the State Allocation Board (SAB) was held at the East End Complex, located at 1500 Capitol Avenue, in the Auditorium, in Sacramento, on March 26, 2025 at 4:00 p.m.

Ms. Michele Perrault, the SAB Chair, announced that this meeting was being held in person for anyone who would like to provide public comment in person. This meeting was also conducted by way of Zoom meeting for members of the public participating remotely. The meeting was physically webcast from the East End Complex, located at 1500 Capitol Avenue, in the Auditorium, in Sacramento.

Members of the SAB were present in order to establish a quorum for the meeting as follows:

- Michele Perrault, Chief Deputy Director, Policy, Department of Finance (DOF), designated representative for Joe Stephenshaw, Director, DOF
- Jennifer Osborn, Chief Deputy Director, Department of General Services (DGS), designated representative for Ana Lasso, Director, DGS
- Juan Mireles, Director, School Facilities and Transportation Services Division, California Department of Education (CDE), designated representative for Tony Thurmond, Superintendent of Public Instruction
- Jeremy Smith, Governor's appointee
- Senator John Laird (remote participation)
- Senator Steven Choi
- Assembly Member Laurie Davies
- Assembly Member Sharon Quirk-Silva (remote participation)

Members of the SAB were absent as follows:

- Senator Sasha Renee Perez
- Assembly Member Al Muratsuchi

Representative of the SAB/Office of Public School Construction (OPSC), was as follows:

Rebecca Kirk, Executive Officer

Representatives of the DGS, OPSC, were as follows:

- Rebecca Kirk, Executive Officer
- Michael Watanabe, Deputy Executive Officer

Representative of the DGS, Office of Legal Services, was as follows:

Ephraim Egan, Staff Counsel

With a quorum present, Ms. Perrault, Chair, called the meeting to order at 4:03 p.m.

PRIOR MINUTES

A motion was made, and seconded, to approve the February 26, 2025 meeting Minutes. The Chair called for a roll-call vote and the motion carried per the following votes:

MEMBER	AYE	NAY	ABSTAIN	ABSENT
Senator Laird	X			
Senator Perez				Χ
Senator Choi	X			
Assembly Member Muratsuchi				Χ
Assembly Member Davies	X			
Assembly Member Quirk-Silva	X			
Juan Mireles	X			
Jeremy Smith	X			
Jennifer Osborn	X			
Michele Perrault	X			
Total	8			2

N.	л	_	_	-	

Carried	_X
Failed	

EXECUTIVE OFFICER'S STATEMENT

The Executive Officer informed the SAB of the following:

Stakeholder Meetings

Since the February 26, 2025 SAB meeting, OPSC has held two stakeholder meetings, primarily focused on gathering input toward implementation of various provisions of Proposition 2.

On March 13, 2025, OPSC held its fifth stakeholder meeting to discuss proposed regulatory amendments and considerations to implement the following topics from Proposition 2:

- School Facility Program (SFP) Matching Shares
- Career Technical Education (CTE) Supplemental Grant for Modernization Projects

In addition, OPSC presented non-Proposition 2 SFP Global Amendments to the regulations.

At this meeting, 70 unique stakeholders joined on Zoom, and three stakeholders attended in-person at OPSC's office in West Sacramento. OPSC will conduct an additional stakeholder meeting regarding the CTE Supplemental Grant for Modernization projects and the SFP Global Amendments topics. OPSC anticipates presenting proposed regulatory amendments on SFP Matching Shares at the May 28, 2025 SAB meeting.

Stakeholders may submit feedback on these topics to OPSCCommunications@dgs.ca.gov until the close of business on March 28, 2025.

On March 20, 2025, OPSC conducted a sixth stakeholder meeting to discuss the following subject unrelated to Proposition 2:

• Changes to the Facility Hardship and Seismic Mitigation Program regulations to ensure clarity and consistency.

EXECUTIVE OFFICER'S STATEMENT (cont.)

Stakeholder Meetings (cont.)

Stakeholders may submit feedback on these topics to OPSCCommunications@dgs.ca.gov until the close of business on April 4, 2025 to have their input considered for subsequent stakeholder meetings scheduled on these topics.

Details of upcoming stakeholder meetings will continue to be announced in email blasts to school districts and stakeholders.

Career Technical Education Funding Program Round 7

Proposition 2 provided \$600 million for the Career Technical Education Facilities Program (CTEFP). In coordination with the CDE, OPSC proposes \$300 million be made available for the seventh filing round of the CTEFP. An eighth filing round will be announced at a later date.

OPSC will present recommendations to the SAB at the April 2025 meeting to finalize the deadlines and the amount of funding available for the upcoming filing round. At this time, OPSC proposes that applicants submit a Grant Application to the CDE by December 1, 2025. The CTEFP plans must be reviewed by the CDE, contain all mandatory elements required by the CDE, and receive a score of at least 105 points to be eligible for funding. OPSC further proposes that upon receipt of a passing score, applicants would submit the *Application for Career Technical Education Facilities Funding* (Form SAB 50-10) to OPSC by close of business on June 30, 2026.

Applicants are encouraged to use the OPSC Online application found at this link: <u>Form SAB 50-10</u> Application for Career Technical Education Facilities Funding

Wildfire Assistance

At the February 26, 2025 Board meeting, the SAB approved staff's recommendations to provide assistance to school districts impacted by the January 2025 Southern California fires. The SAB approved the following recommendations:

- Reserve remaining General Fund authority to support the SAB's ability to consider providing direct apportionments to school districts directly impacted by the January 2025 wildfires that submit funding requests under Proposition 2 disaster assistance provisions by August 31, 2025.
- 2. Specify that any amount of General Fund authority remaining after the SAB has considered applications for disaster assistance funding submitted by August 31, 2025, should be apportioned to other SFP projects by December 31, 2025.

OPSC has informed impacted school districts of the SAB's recent action and advised them they may submit an application for assistance using the *School District Appeal Request* (Form SAB 189) which may be found here: School District Appeal Request (Form SAB 189).

EXECUTIVE OFFICER'S STATEMENT (cont.)

Next Meeting

The next meeting is scheduled for Wednesday, April 23, 2025. The time and location of the meeting will be determined and announced at a later date.

CONSENT ITEMS

A motion was made, and seconded, to approve the Consent calendar as presented. The Chair called for a roll-call vote and the motion carried per the following votes:

MEMBER	AYE	NAY	ABSTAIN	ABSENT
Senator Laird	Х			
Senator Perez				X
Senator Choi	X			
Assembly Member Muratsuchi				X
Assembly Member Davies	X			
Assembly Member Quirk-Silva	X			
Juan Mireles	X			
Jeremy Smith	X			
Jennifer Osborn	X			
Michele Perrault	X			
Total	8			2

Motion:		
Carried	Χ	
Failed		

FINANCIAL REPORTS

The SAB accepted the Financial Reports as presented.

ACTION ITEMS

Proposed Emergency Regulatory Amendments for the School Facility Program

A motion was made, and seconded, to approve staff's recommendations by: 1) adopting the proposed emergency amendments to the SFP regulations as shown on Attachment B; 2) adopting the proposed amendments to the Form SAB 50-03 as shown on Attachment C; 3) adopting the proposed Grant Agreement [Proposition 2] as shown on Attachment D; and 4) authorizing the Executive Officer to file the proposed regulatory amendments with the Office of Administrative Law on an emergency basis and make the regulations permanent.

ACTION ITEMS (cont.)

Proposed Regulatory Amendments for the School Facility Program (cont.)

The Chair called for a roll call vote and the motion carried per the following votes:

MEMBER	AYE	NAY	ABSTAIN	ABSENT
Senator Laird	Х			
Senator Perez				X
Senator Choi	X			
Assembly Member Muratsuchi				X
Assembly Member Davies	X			
Assembly Member Quirk-Silva	X			
Juan Mireles	X			
Jeremy Smith	X			
Jennifer Osborn	X			
Michele Perrault	X			
Total	8			2

Motion:

Carried	_X
Failed	

REPORTS, DISCUSSION ITEMS, AND INFORMATION ITEMS

The SAB acknowledged the following reports:

- State Allocation Board Three-Month Projected Workload
- State Allocation Board Meeting Dates for the 2025 Calendar Year
- School Facility Program New Construction and Modernization Unfunded List as of February 26, 2025
- School Facility Program Workload List of Applications Received Through February 28, 2025
- School District Extension Requests
- School Facility Program Applications Received Beyond Bond Authority List as of February 28, 2025
- Facility Hardship/Rehabilitation Approvals Without Funding as of February 26, 2025

ADJOURNMENT

There being no further business to come before the SAB, the Chair adjourned the meeting at 4:20 p.m.

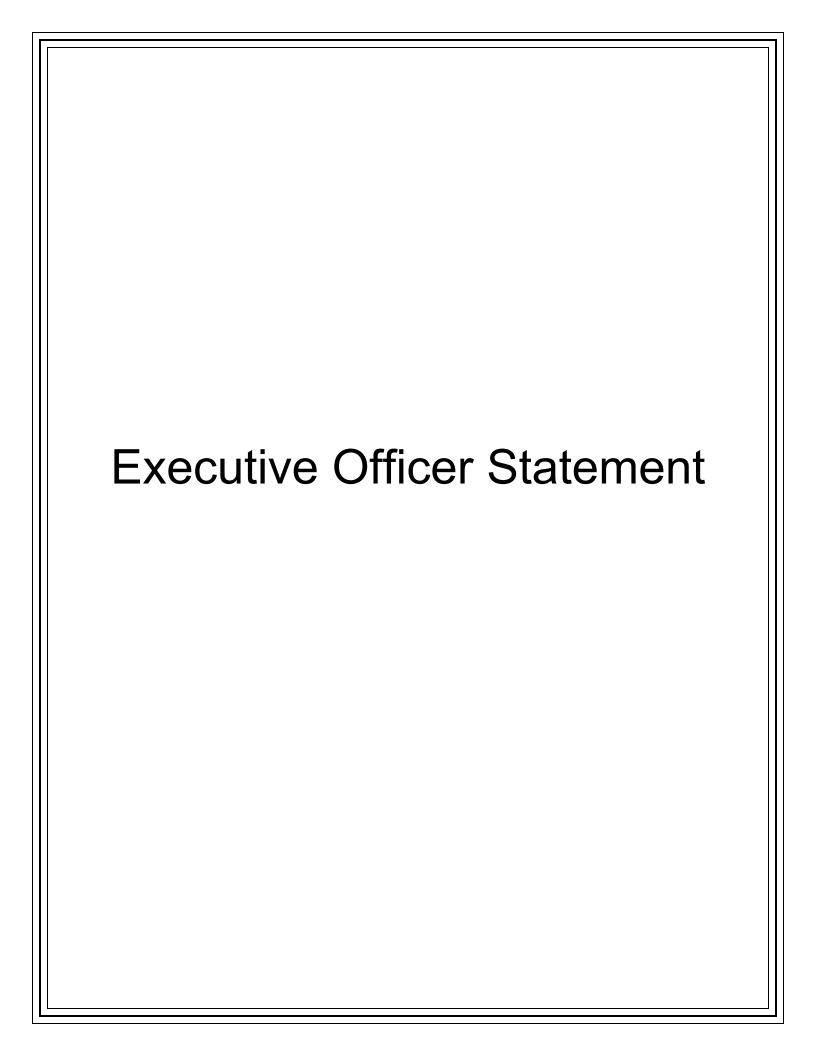


Program Application No.		School District	County Name
SFP - Mod.	57/66431-00-026	ANAHEIM UNION HIGH	ORANGE
SFP - Mod.	57/64311-00-000	BEVERLY HILLS UNIFIED	LOS ANGELES
FDK - New Constr.	70/70185-00-001	BIG SPRINGS UNION ELEMENTARY	SISKIYOU
SFP - New Constr.	50/70201-00-000	BUTTEVILLE UNION ELEMENTARY	SISKIYOU
FDK - Retrofit	71/63388-00-001	CALIENTE UNION ELEMENTARY	KERN
Unused Sites	92/73973-00-000	CENTER JOINT UNIFIED	SACRAMENTO
FDK - New Constr.	70/65193-00-002	CHOWCHILLA ELEMENTARY	MADERA
SFP - New Constr.	50/68023-04-002	CHULA VISTA ELEMENTARY	SAN DIEGO
FDK - NC/Retrofit	70/71696-00-001	DOUGLAS CITY ELEMENTARY	TRINITY
FDK - New Constr.	70/73809-00-001	FIREBAUGH-LAS DELTAS UNIFIED	FRESNO
SFP - Mod.	57/69468-00-017	FREMONT UNION HIGH	SANTA CLARA
SFP - Mod.	57/69468-00-000	FREMONT UNION HIGH	SANTA CLARA
FDK - New Constr.	70/62828-00-001	FRESHWATER ELEMENTARY	HUMBOLDT
SFP - Mod.	57/63925-00-000	HANFORD JOINT UNION HIGH	KINGS
SFP - Mod.	57/75044-00-000	HESPERIA UNIFIED	SAN BERNARDINO
FDK - New Constr.	70/63933-00-004	ISLAND UNION ELEMENTARY	KINGS
FDK - New Constr.	70/71969-00-001	KINGS RIVER UNION ELEMENTARY	TULARE
SFP - New Constr.	50/68585-00-000	LODI UNIFIED	SAN JOAQUIN

Program	Application No.	School District	County Name
SFP - New Constr.	50/68585-00-030	LODI UNIFIED	SAN JOAQUIN
SFP - Mod.	57/64725-00-049	LONG BEACH UNIFIED	LOS ANGELES
SFP - Mod.	57/64725-00-000	LONG BEACH UNIFIED	LOS ANGELES
SFP - Mod.	57/68759-00-022	LUCIA MAR UNIFIED	SAN LUIS OBISPO
SFP - Mod.	57/68759-00-021	LUCIA MAR UNIFIED	SAN LUIS OBISPO
SFP - Mod.	57/68759-00-000	LUCIA MAR UNIFIED	SAN LUIS OBISPO
Member Request	64/64774-00-002	LYNWOOD UNIFIED	LOS ANGELES
SFP - Mod.	57/65581-00-000	MENDOCINO UNIFIED	MENDOCINO
SFP - Mod.	57/65581-00-007	MENDOCINO UNIFIED	MENDOCINO
SFP - Mod.	57/66092-00-041	MONTEREY PENINSULA UNIFIED	MONTEREY
SFP - Mod.	57/66092-00-000	MONTEREY PENINSULA UNIFIED	MONTEREY
FDK - New Constr.	70/71423-00-001	NUESTRO ELEMENTARY	SUTTER
	50/69625-00-000	OAK GROVE ELEMENTARY	SANTA CLARA
SFP - Mod.	57/61259-00-072	OAKLAND UNIFIED	ALAMEDA
FDK - New Constr.	70/75481-00-002	ORLAND JOINT UNIFIED	GLENN
FDK - New Constr.	70/61523-00-002	PALERMO UNION	BUTTE
SFP - Mod.	57/61531-00-000	PARADISE UNIFIED	BUTTE
SFP - Mod.	57/61531-00-008	PARADISE UNIFIED	BUTTE

Program	Application No.	School District	County Name
SFP - Mod.	57/61531-00-009	PARADISE UNIFIED	BUTTE
SFP - Mod.	57/75101-00-019	PLEASANTON UNIFIED	ALAMEDA
SFP - Mod.	57/64907-00-044	POMONA UNIFIED	LOS ANGELES
SFP - Mod.	57/64907-00-045	POMONA UNIFIED	LOS ANGELES
SFP - Mod.	57/64907-00-043	POMONA UNIFIED	LOS ANGELES
SFP - Mod.	57/64907-00-046	POMONA UNIFIED	LOS ANGELES
SFP - Mod.	57/64907-00-047	POMONA UNIFIED	LOS ANGELES
FDK - New Constr.	70/75523-00-003	PORTERVILLE UNIFIED	TULARE
FDK - New Constr.	70/71621-00-002	RED BLUFF UNION ELEMENTARY	TEHAMA
SFP - Mod.	57/67843-00-017	REDLANDS UNIFIED	SAN BERNARDINO
SFP - Mod.	57/67843-00-018	REDLANDS UNIFIED	SAN BERNARDINO
SFP - Mod.	57/67843-00-019	REDLANDS UNIFIED	SAN BERNARDINO
SFP - Mod.	57/67843-00-020	REDLANDS UNIFIED	SAN BERNARDINO
SFP - Mod.	57/67843-00-000	REDLANDS UNIFIED	SAN BERNARDINO
FDK - New Constr.	70/71647-00-001	REEDS CREEK ELEMENTARY	TEHAMA
SFP - Mod.	57/68478-00-000	SAN FRANCISCO UNIFIED	SAN FRANCISCO
SFP - Mod.	57/68478-00-067	SAN FRANCISCO UNIFIED	SAN FRANCISCO
SFP - Mod.	57/67447-00-000	SAN JUAN UNIFIED	SACRAMENTO

SFP - Mod. 57/68809-00-000 SAN LUIS COASTAL UNIFIED SAN LUIS OBISPO SFP - Mod. 57/65458-00-000 SAN RAFAEL CITY ELEMENTARY MARIN SFP - Mod. 57/65458-00-017 SAN RAFAEL CITY ELEMENTARY MARIN SFP - Mod. 57/64980-00-027 SANTA MONICA-MALIBU UNIFIED LOS ANGELES SFP - Mod. 57/64980-00-028 SANTA MONICA-MALIBU UNIFIED LOS ANGELES SFP - Mod. 57/71274-00-002 SHILOH ELEMENTARY STANISLAUS SFP - New Constr. 50/71274-00-000 SHILOH ELEMENTARY STANISLAUS SFP - Mod. 57/71274-00-000 SHILOH ELEMENTARY STANISLAUS Unused Sites 92/72603-00-000 SIMI VALLEY UNIFIED VENTURA SFP - Mod. 57/73957-00-000 SNOWLINE JOINT UNIFIED SAN BERNARDINO SFP - Mod. 57/72215-00-002 TIPTON ELEMENTARY TULARE SFP - Mod. 57/72215-00-002 TIPTON ELEMENTARY NEVADA SFP - Mod. 57/72256-00-003 TWIN RIDGES ELEMENTARY NEVADA SFP - Mod. 57/72256-00-004 VISALIA UNIFIED TULARE </th <th>Program</th> <th>Application No.</th> <th>School District</th> <th>County Name</th>	Program	Application No.	School District	County Name
SFP - Mod. 57/65458-00-000 SAN RAFAEL CITY ELEMENTARY MARIN SFP - Mod. 57/65458-00-017 SAN RAFAEL CITY ELEMENTARY MARIN SFP - Mod. 57/64980-00-027 SANTA MONICA-MALIBU UNIFIED LOS ANGELES SFP - Mod. 57/64980-00-028 SANTA MONICA-MALIBU UNIFIED LOS ANGELES SFP - Mod. 57/71274-00-002 SHILOH ELEMENTARY STANISLAUS SFP - New Constr. 50/71274-00-000 SHILOH ELEMENTARY STANISLAUS SFP - Mod. 57/71274-00-000 SHILOH ELEMENTARY STANISLAUS Unused Sites 92/72603-00-000 SIMI VALLEY UNIFIED VENTURA SFP - Mod. 57/73957-00-000 SNOWLINE JOINT UNIFIED SAN BERNARDINO SFP - Mod. 57/73957-00-002 SNOWLINE JOINT UNIFIED SAN BERNARDINO SFP - Mod. 57/75215-00-002 TIPTON ELEMENTARY TULARE SFP - Mod. 57/76513-00-000 TRINITY ALPS UNIFIED TRINITY FDK - New Constr. 70/66415-00-003 TWIN RIDGES ELEMENTARY NEVADA SFP - Mod. 57/72256-00-034 VISALIA UNIFIED TULARE <th></th> <th></th> <th></th> <th></th>				
SFP - Mod. 57/65458-00-017 SAN RAFAEL CITY ELEMENTARY MARIN SFP - Mod. 57/64980-00-027 SANTA MONICA-MALIBU UNIFIED LOS ANGELES SFP - Mod. 57/64980-00-028 SANTA MONICA-MALIBU UNIFIED LOS ANGELES SFP - Mod. 57/71274-00-002 SHILOH ELEMENTARY STANISLAUS SFP - New Constr. 50/71274-00-000 SHILOH ELEMENTARY STANISLAUS SFP - Mod. 57/71274-00-000 SHILOH ELEMENTARY STANISLAUS Unused Sites 92/72603-00-000 SIMI VALLEY UNIFIED VENTURA SFP - Mod. 57/73957-00-000 SNOWLINE JOINT UNIFIED SAN BERNARDINO SFP - Mod. 57/72215-00-002 TIPTON ELEMENTARY TULARE SFP - Mod. 57/76513-00-000 TRINITY ALPS UNIFIED TRINITY FDK - New Constr. 70/66415-00-003 TWIN RIDGES ELEMENTARY NEVADA SFP - Mod. 57/72256-00-034 VISALIA UNIFIED TULARE SFP - New Constr. 50/72256-00-000 VISALIA UNIFIED TULARE	SFP - Mod.	57/68809-00-000	SAN LUIS COASTAL UNIFIED	SAN LUIS OBISPO
SFP - Mod. 57/64980-00-027 SANTA MONICA-MALIBU UNIFIED LOS ANGELES SFP - Mod. 57/64980-00-028 SANTA MONICA-MALIBU UNIFIED LOS ANGELES SFP - Mod. 57/71274-00-002 SHILOH ELEMENTARY STANISLAUS SFP - New Constr. 50/71274-00-000 SHILOH ELEMENTARY STANISLAUS SFP - Mod. 57/71274-00-000 SHILOH ELEMENTARY STANISLAUS Unused Sites 92/72603-00-000 SIMI VALLEY UNIFIED VENTURA SFP - Mod. 57/73957-00-000 SNOWLINE JOINT UNIFIED SAN BERNARDINO SFP - Mod. 57/72215-00-002 TIPTON ELEMENTARY TULARE SFP - Mod. 57/76513-00-000 TRINITY ALPS UNIFIED TRINITY FDK - New Constr. 70/66415-00-003 TWIN RIDGES ELEMENTARY NEVADA SFP - Mod. 57/72256-00-034 VISALIA UNIFIED TULARE SFP - New Constr. 50/72256-00-000 VISALIA UNIFIED TULARE	SFP - Mod.	57/65458-00-000	SAN RAFAEL CITY ELEMENTARY	MARIN
SFP - Mod. 57/64980-00-028 SANTA MONICA-MALIBU UNIFIED LOS ANGELES SFP - Mod. 57/71274-00-002 SHILOH ELEMENTARY STANISLAUS SFP - New Constr. 50/71274-00-000 SHILOH ELEMENTARY STANISLAUS SFP - Mod. 57/71274-00-000 SHILOH ELEMENTARY STANISLAUS Unused Sites 92/72603-00-000 SIMI VALLEY UNIFIED VENTURA SFP - Mod. 57/73957-00-000 SNOWLINE JOINT UNIFIED SAN BERNARDINO SFP - Mod. 57/73957-00-002 SNOWLINE JOINT UNIFIED SAN BERNARDINO SFP - Mod. 57/72215-00-002 TIPTON ELEMENTARY TULARE SFP - Mod. 57/76513-00-000 TRINITY ALPS UNIFIED TRINITY FDK - New Constr. 70/66415-00-003 TWIN RIDGES ELEMENTARY NEVADA SFP - Mod. 57/72256-00-034 VISALIA UNIFIED TULARE SFP - New Constr. 50/72256-00-000 VISALIA UNIFIED TULARE	SFP - Mod.	57/65458-00-017	SAN RAFAEL CITY ELEMENTARY	MARIN
SFP - Mod. 57/71274-00-002 SHILOH ELEMENTARY STANISLAUS SFP - New Constr. 50/71274-00-000 SHILOH ELEMENTARY STANISLAUS SFP - Mod. 57/71274-00-000 SHILOH ELEMENTARY STANISLAUS Unused Sites 92/72603-00-000 SIMI VALLEY UNIFIED VENTURA SFP - Mod. 57/73957-00-000 SNOWLINE JOINT UNIFIED SAN BERNARDINO SFP - Mod. 57/72215-00-002 TIPTON ELEMENTARY TULARE SFP - Mod. 57/76513-00-000 TRINITY ALPS UNIFIED TRINITY FDK - New Constr. 70/66415-00-003 TWIN RIDGES ELEMENTARY NEVADA SFP - Mod. 57/72256-00-034 VISALIA UNIFIED TULARE SFP - New Constr. 50/72256-00-000 VISALIA UNIFIED TULARE	SFP - Mod.	57/64980-00-027	SANTA MONICA-MALIBU UNIFIED	LOS ANGELES
SFP - New Constr. 50/71274-00-000 SHILOH ELEMENTARY STANISLAUS SFP - Mod. 57/71274-00-000 SHILOH ELEMENTARY STANISLAUS Unused Sites 92/72603-00-000 SIMI VALLEY UNIFIED VENTURA SFP - Mod. 57/73957-00-000 SNOWLINE JOINT UNIFIED SAN BERNARDINO SFP - Mod. 57/73957-00-002 SNOWLINE JOINT UNIFIED TULARE SFP - Mod. 57/72215-00-002 TIPTON ELEMENTARY TULARE SFP - Mod. 57/76513-00-000 TRINITY ALPS UNIFIED TRINITY FDK - New Constr. 70/66415-00-003 TWIN RIDGES ELEMENTARY NEVADA SFP - Mod. 57/72256-00-034 VISALIA UNIFIED TULARE SFP - New Constr. 50/72256-00-000 VISALIA UNIFIED TULARE	SFP - Mod.	57/64980-00-028	SANTA MONICA-MALIBU UNIFIED	LOS ANGELES
SFP - Mod. 57/71274-00-000 SHILOH ELEMENTARY STANISLAUS Unused Sites 92/72603-00-000 SIMI VALLEY UNIFIED VENTURA SFP - Mod. 57/73957-00-000 SNOWLINE JOINT UNIFIED SAN BERNARDINO SFP - Mod. 57/73957-00-002 SNOWLINE JOINT UNIFIED SAN BERNARDINO SFP - Mod. 57/72215-00-002 TIPTON ELEMENTARY TULARE SFP - Mod. 57/76513-00-000 TRINITY ALPS UNIFIED TRINITY FDK - New Constr. 70/66415-00-003 TWIN RIDGES ELEMENTARY NEVADA SFP - Mod. 57/72256-00-034 VISALIA UNIFIED TULARE SFP - New Constr. 50/72256-00-000 VISALIA UNIFIED TULARE	SFP - Mod.	57/71274-00-002	SHILOH ELEMENTARY	STANISLAUS
Unused Sites 92/72603-00-000 SIMI VALLEY UNIFIED VENTURA SFP - Mod. 57/73957-00-000 SNOWLINE JOINT UNIFIED SAN BERNARDINO SFP - Mod. 57/73957-00-002 SNOWLINE JOINT UNIFIED SAN BERNARDINO SFP - Mod. 57/72215-00-002 TIPTON ELEMENTARY TULARE SFP - Mod. 57/76513-00-000 TRINITY ALPS UNIFIED TRINITY FDK - New Constr. 70/66415-00-003 TWIN RIDGES ELEMENTARY NEVADA SFP - Mod. 57/72256-00-034 VISALIA UNIFIED TULARE SFP - New Constr. 50/72256-00-000 VISALIA UNIFIED TULARE	SFP - New Constr.	50/71274-00-000	SHILOH ELEMENTARY	STANISLAUS
SFP - Mod. 57/73957-00-000 SNOWLINE JOINT UNIFIED SAN BERNARDINO SFP - Mod. 57/73957-00-002 SNOWLINE JOINT UNIFIED SAN BERNARDINO SFP - Mod. 57/72215-00-002 TIPTON ELEMENTARY TULARE SFP - Mod. 57/76513-00-000 TRINITY ALPS UNIFIED TRINITY FDK - New Constr. 70/66415-00-003 TWIN RIDGES ELEMENTARY NEVADA SFP - Mod. 57/72256-00-034 VISALIA UNIFIED TULARE SFP - New Constr. 50/72256-00-000 VISALIA UNIFIED TULARE	SFP - Mod.	57/71274-00-000	SHILOH ELEMENTARY	STANISLAUS
SFP - Mod. 57/73957-00-002 SNOWLINE JOINT UNIFIED SAN BERNARDINO SFP - Mod. 57/72215-00-002 TIPTON ELEMENTARY TULARE SFP - Mod. 57/76513-00-000 TRINITY ALPS UNIFIED TRINITY FDK - New Constr. 70/66415-00-003 TWIN RIDGES ELEMENTARY NEVADA SFP - Mod. 57/72256-00-034 VISALIA UNIFIED TULARE SFP - New Constr. 50/72256-00-000 VISALIA UNIFIED TULARE	Unused Sites	92/72603-00-000	SIMI VALLEY UNIFIED	VENTURA
SFP - Mod. 57/72215-00-002 TIPTON ELEMENTARY TULARE SFP - Mod. 57/76513-00-000 TRINITY ALPS UNIFIED TRINITY FDK - New Constr. 70/66415-00-003 TWIN RIDGES ELEMENTARY NEVADA SFP - Mod. 57/72256-00-034 VISALIA UNIFIED TULARE SFP - New Constr. 50/72256-00-000 VISALIA UNIFIED TULARE	SFP - Mod.	57/73957-00-000	SNOWLINE JOINT UNIFIED	SAN BERNARDINO
SFP - Mod. 57/76513-00-000 TRINITY ALPS UNIFIED TRINITY FDK - New Constr. 70/66415-00-003 TWIN RIDGES ELEMENTARY NEVADA SFP - Mod. 57/72256-00-034 VISALIA UNIFIED TULARE SFP - New Constr. 50/72256-00-000 VISALIA UNIFIED TULARE	SFP - Mod.	57/73957-00-002	SNOWLINE JOINT UNIFIED	SAN BERNARDINO
FDK - New Constr. 70/66415-00-003 TWIN RIDGES ELEMENTARY NEVADA SFP - Mod. 57/72256-00-034 VISALIA UNIFIED TULARE SFP - New Constr. 50/72256-00-000 VISALIA UNIFIED TULARE	SFP - Mod.	57/72215-00-002	TIPTON ELEMENTARY	TULARE
SFP - Mod. 57/72256-00-034 VISALIA UNIFIED TULARE SFP - New Constr. 50/72256-00-000 VISALIA UNIFIED TULARE	SFP - Mod.	57/76513-00-000	TRINITY ALPS UNIFIED	TRINITY
SFP - New Constr. 50/72256-00-000 VISALIA UNIFIED TULARE	FDK - New Constr.	70/66415-00-003	TWIN RIDGES ELEMENTARY	NEVADA
	SFP - Mod.	57/72256-00-034	VISALIA UNIFIED	TULARE
SFP - Mod. 57/72256-00-000 VISALIA UNIFIED TULARE	SFP - New Constr.	50/72256-00-000	VISALIA UNIFIED	TULARE
	SFP - Mod.	57/72256-00-000	VISALIA UNIFIED	TULARE



EXECUTIVE OFFICER STATEMENT State Allocation Board Meeting, April 23, 2025

STAKEHOLDER MEETINGS

Since the March 26, 2025 State Allocation Board (Board) meeting, the Office of Public School Construction (OPSC) has held three stakeholder meetings focused on gathering input toward implementation of various provisions of Proposition 2.

On April 3, 2025, OPSC held its seventh stakeholder meeting to discuss proposed regulatory amendments and considerations to implement the following topics from Proposition 2:

- 75-Year Old Buildings Supplemental Grant
- Minimum Essential Facilities (MEF) Supplemental Grant
- Transitional Kindergarten Supplemental Grant

At this meeting, 71 unique stakeholders joined on Zoom, and two stakeholders attended in-person at OPSC's office in West Sacramento.

On April 10, OPSC conducted an eighth stakeholder meeting to discuss the following:

- Interim Housing and Natural Disaster Assistance
- Five-Year School Facilities Master Plan

At this meeting, 59 unique stakeholders joined on Zoom, and 2 stakeholders attended in-person at OPSC's office in West Sacramento.

Stakeholders may submit feedback on this topic to OPSCCommunications@dgs.ca.gov until the close of business on April 25, 2025 to have their input considered for subsequent stakeholder meetings on this topic.

On April 17, OPSC conducted a ninth stakeholder meeting to discuss the following:

- Small Size School District Program
- Energy Efficiency Supplemental Grant for Modernization

Stakeholders may submit feedback on the Small Size School District Program and Energy Efficiency Supplemental Grant for Modernization to OPSCCommunications@dgs.ca.gov until the close of business on May 2, 2025 to have their input considered for subsequent stakeholder meetings on these topics.

In addition, the California Department of Education (CDE) discussed implementation of the state augmentation of the Federal Supporting America's School Infrastructure (SASI) Grant Program for Priority School Districts. Stakeholders may submit feedback on this topic until the close of business on May 2, 2025 to CDE's School Facilities and Transportation Services Division at priorityschoolsdistricts@cde.ca.gov.

Details of upcoming stakeholder meetings will continue to be announced in email blasts to school districts and stakeholders.

EMERGENCY REGULATORY AMENDMENTS FOR THE SCHOOL FACILITY PROGRAM/PROPOSITION 2 IMPLEMENTATION

At its meeting on March 26, 2025, the Board approved staff recommendations for the adoption of School Facility Program (SFP) regulatory amendments, on an emergency basis, specific to the Proposition 2 topics of:

- Financial Hardship
- Modernization Eligibility for Schools Located on Military Installations
- New Construction Eligibility for Small School Districts
- Eligible Expenditures

The regulatory amendments are currently in the process of submission to the Office of Administrative Law (OAL). Once OAL posts the notice of the filing, there will be an opportunity for public comment of five calendar days on its website.

CHARTER SCHOOL FACILITIES PROGRAM WEBINAR

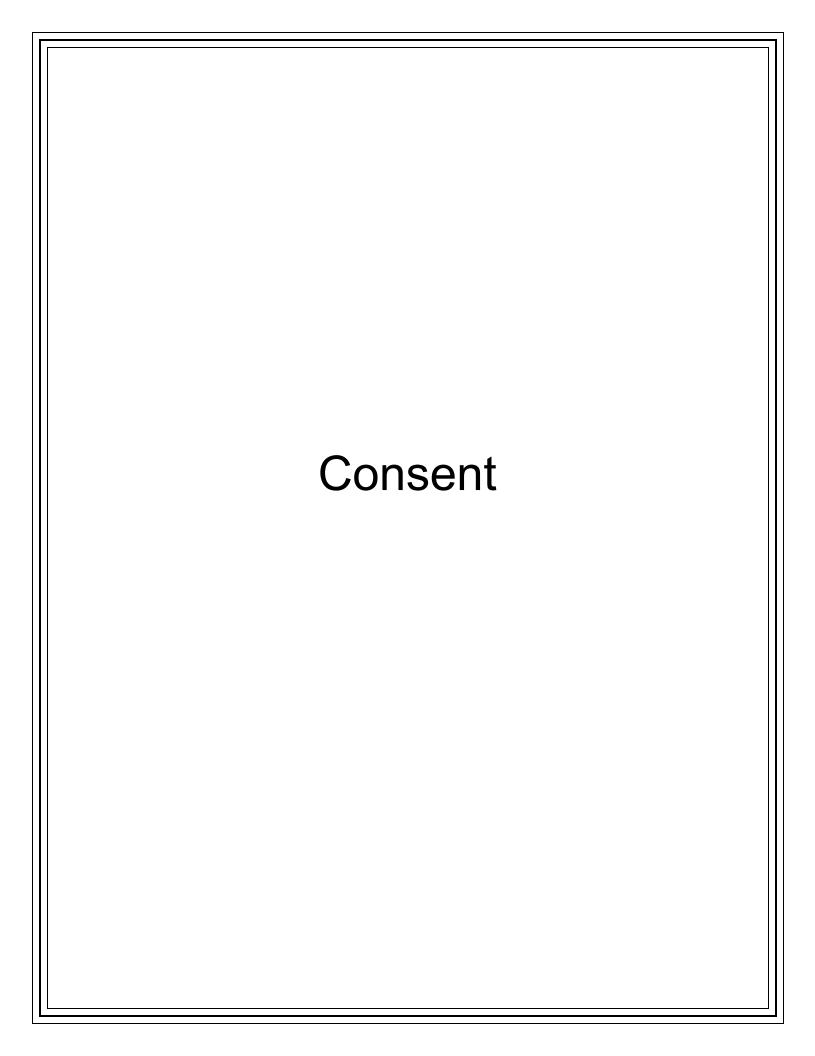
As previously announced, the Charter School Facilities Program (CSFP) filing round will open and applications will be accepted beginning **July 3, 2025**, and can be submitted until the round closes on **October 30, 2025**, **at 11:59 p.m.** Applications must be submitted through the OPSC Online Application. Applications received after 11:59 p.m. on October 30, 2025, will not be valid.

In advance of the round opening, OPSC conducted a free webinar for potential applicants on March 25, 2025. The webinar was recorded and is available on both OPSC's webpage and YouTube page.

For additional information, please refer to the <u>Charter School Facilities Program webpage</u>.

NEXT MEETING

The next meeting is scheduled for Wednesday, May 28, 2025. The time and location of the meeting will be determined and announced at a later date.



Resolution: 2025-04-07

State of California State Allocation Board

SCHOOL FACILITY PROGRAM

This Resolution of the State Allocation Board (hereafter referred to as the "Board") is applicable to the appropriate sections of the Education Code and is described and filed in the office of the Executive Officer and will be made available to all interested parties as the Resolution pertains to the documents attached hereto. Said documents were acted upon by the Board at its meeting on April 23, 2025.

WHEREAS, the Board has previously approved or determined to be approvable a number of projects for construction or modernization eligibility of facilities for school districts and is making apportionments and/or unfunded approvals for the grant amounts for projects that meet the Board's criteria for the apportionment of grants pursuant to Education Code Sections 17072.10, 17078.52, 17078.70, 17079 or 17074.10 or Board Regulations 1859.81.1 or 1859.83;

WHEREAS, Treasury Regulations Section 1.150-2 require the State (on whose behalf the Board is acting) to declare its reasonable intent to provide grant funding to school districts, in accordance with Board policy and law, for costs of the projects with proceeds of State bonds.

NOW THEREFORE, BE IT RESOLVED:

- 1. This Resolution is adopted by the Board for the purposes of establishing compliance with Treasury Regulations Section 1.150-2 and this Resolution does not bind the Board to make any additional apportionment or bind the State to incur any indebtedness.
- 2. The Board anticipates that some or all of the school districts listed on the list of "Projects" referred to in this Resolution will pay certain capital expenditures in connection with some or all of the project's cost prior to the issuance of bonds by the State to pay for the grants for the projects. The reimbursement of such costs is consistent with the State's budgetary and financial circumstances, and in accordance with Board policy, as no other funds or accounts of the State have been budgeted or are available to pay the costs of the projects on either a short-term or a long-term basis.
- 3. The Board, acting on behalf of the State, hereby declares that it is the State's official intent to use proceeds of general obligation bonds and/or General Fund proceeds that may become available for such purpose, consistent with the requirements of law that are in effect at the time the funds are available, to provide grants, in accordance with applicable, laws and regulations.
- 4. This Resolution shall be continuously available for inspection by the general public during normal business hours at the offices of the Board at 707 3rd Street, West Sacramento, California, commencing within one week after the date of enactment of this Resolution.
- 5. Any eligibility determination does not constitute a commitment of future funding by the Board.

REPORT OF THE EXECUTIVE OFFICER State Allocation Board Meeting, April 23, 2025

SCHOOL FACILITY PROGRAM ELIGIBILITY ESTABLISHMENTS

PURPOSE OF REPORT

To present the Districts' requests for School Facility Program (SFP) eligibility approval.

DESCRIPTION

The school districts shown in the following sections have complied with State Allocation Board (Board) regulations regarding new construction or modernization eligibility determinations for the projects listed.

RECOMMENDATIONS

- 1. Approve the eligibility determinations for the districts/projects shown on the Attachment.
- 2. Provide that this approval of eligibility determination for the districts/projects listed does not constitute a commitment for future funding by the Board.
- 3. For purposes of any application for funding, provide that the district must comply with all requirements of law and regulations pertaining to the SFP.

SAB Meeting: April 23, 2025

ELIGIBILITY APPROVALS MODERNIZATION

<u>District</u>	School Name	County	Application Number 57/	Justification Document Date	Site Baseline Eligibility K-6	Site Baseline Eligibility 7-8	Site Baseline Eligibility 9-12	Site Baseline Eligibility Non Severe	Site Baseline Eligibility Severe
Desert Sands Unified	Madison (James) Elementary	Riverside	57/67058-00- 000	3/17/2025	487	0	0	7	9
Desert Sands Unified	Truman (Harry S. Elementary	Riverside	57/67058-00- 000	10/27/2022	636	0	0	20	7
Downey Unified	Old River Elementary	Los Angeles	57/64451-00- 000	3/17/2025	619	0	0	38	0
Lowell Joint Elementary	Meadow Green Elementary (Lh,rs	Los Angeles	57/64766-00- 000	3/12/2025	487	0	0	25	8
Redding Elementary	Bonny View Elementary	Shasta	57/70110-00- 000	2/27/2025	235	0	0	13	0
Redwood City Elementary	Cloud (Roy) Elementary	San Mateo	57/69005-00- 000	2/20/2025	350	151	0	8	0

REPORT OF THE EXECUTIVE OFFICER State Allocation Board Meeting, April 23, 2025

SCHOOL FACILITY PROGRAM ELIGIBILITY ADJUSTMENTS

PURPOSE OF REPORT

To adjust the baseline eligibility for new construction and modernization projects under the Leroy F. Greene School Facilities Act of 1998.

DESCRIPTION

The districts listed on Attachment A have received eligibility approval for new construction. There has been a change in their baseline in accordance with the California Code of Regulations relating to the Leroy F. Greene School Facilities Act of 1998, Section 1859.51.

The districts listed on Attachment B have received eligibility approval for modernization. There has been a change in their baseline in accordance with the California Code of Regulations relating to the Leroy F. Greene School Facilities Act of 1998, Section 1859.61.

RECOMMENDATIONS

- 1. Approve an adjustment to the new construction eligibility baseline determination as shown on Attachment A.
- 2. Approve an adjustment to the modernization eligibility baseline determination as shown on Attachment B.
- 3. Provide that this approval of adjusted eligibility determination does not constitute a commitment for future funding by the State Allocation Board.

KEY TO ADJUSTMENTS

NEW CONSTRUCTION ONLY

- (a) Reduced by the number of pupils provided grants in a new construction School Facility Program (SFP) project and by the number of pupils that received a Preliminary Apportionment pursuant to Section 1859.140 or a Preliminary Charter School Apportionment pursuant to Regulation Section 1859.162.2.
- (b) Reduced by the number of pupils housed, based on the loading standards pursuant to Ed. Code Section 17071.25(a)(2)(A), in a new construction LPP project funded under the provisions of the LPP pursuant to Regulation Section 1859.12 or 1859.13.
- (c) Reduced by the number of pupils housed in additional classrooms constructed or purchased based on the loading standards, pursuant to Ed. Code Section 17071.25(a)(2)(A), in a modernization SFP project.
- (d) Adjusted as a result of audit findings made pursuant to Regulation Sections 1859.90 and 1859.105.
- (e) Increased/decreased by changes in projected enrollment in subsequent enrollment reporting years, except as provided in (j) below.
- (f) Adjusted as a result of errors or omissions by the district or by the Office of Public School Construction (OPSC).
- (g) Adjusted as result of amendments to the SFP Regulations that affect the eligibility.
- (h) Increased by the number of pupils eligible for grants pursuant to Regulation Section 1859.82.1(b)(4)(A) or 1859.82.2(b)(4)(A).
- (i) Reduced by the number of pupils housed in classrooms provided after the baseline eligibility was determined by the State Allocation Board, with 12 exceptions at Regulation Section 1859.51(i).
- (j) For Small School Districts, following a 3-year period after the district's eligibility was approved by the Board, decreased by any reduction in projected enrollment, and by any increase in pupils in the latest CDE operational grant report per Ed. Code Sec. 42268.
- (k) Adjusted for any changes in classroom inventory as a result of a reorganization election.
- (I) For classroom loading standards adopted by the Board for non-severely and severely disabled individuals with exceptional needs.
- (m) As directed by the SAB due to finding a Material Inaccuracy pursuant to Section 1859.104.1.
- (n) Increased by the number of pupils that received a Preliminary Apportionment that was rescinded pursuant to Section 1859.148 or a Preliminary Charter School Apportionment that was rescinded pursuant to Section 1859.166.
- (o) Adjusted for operational grant changes as determined/provided by the California Department of Education.
- (p) For High School Attendance Area (HSAA) districts with Preliminary Apportionments within the 2002 or 2004 Critically Overcrowded School Facilities Account, adjusted in accordance with Regulation Section 1859.51(p)(1), (2), or (3).
- (q) Adjusted by the difference between the Alternative Enrollment Projection for the current enrollment reporting year and the projected enrollment determined pursuant to Section 1859.42 for the current enrollment reporting year, or by the eligibility remaining from this calculation that can no longer be utilized if the funds made available pursuant to EC Section 17071.75(a)(1)(A) have been exhausted.
- (r) Adjusted per Ed. Code Sec. 17071.75(b)(2) by the number of pupils housed, based on the loading standards per Ed. Code Sec. 17071.25(a)(2)(A), in any classroom(s) where title was relinquished to the School District receiving the transferred classrooms.
- (s) Increased by the capacity of classrooms included in an approved application, with two qualifiers that must be met in Regulation Section 1859.51(s).

KEY TO ADJUSTMENTS

MODERNIZATION ONLY

- (a) Reduced by the number of pupils provided grants in a modernization SFP project or CSFP Rehabilitation project at the specific site.
- (b) Reduced by the number of pupils housed, based on the loading standard pursuant to EC Section 17071.25(a)(2), in a modernization LPP project funded under the LPP pursuant to Regulation Section 1859.14 and 1859.15.
- (c) Increased by changes in projected enrollment in subsequent enrollment reporting years.
- (d) (1) Increased for additional facilities not previously modernized with State funds, that become 25 years old, if permanent, or 20 years old, if portable or, (2) as a result of audit findings made pursuant to Regulation Sections 1859.90 and 1859.105.
- (e) Adjusted as a result of errors or omissions by the district or by the OPSC.
- (f) Adjusted as result of amendments to the Subgroup 5.5 Regulations that affect the eligibility.
- (g) For classroom loading standards adopted by the Board for non-severely and severely disabled individuals with exceptional needs.
- (h) As directed by the SAB due to finding a Material Inaccuracy pursuant to Regulation Section 1859.104.1.
- (i) Increased for facilities previously modernized with State funds, which qualify for an additional modernization apportionment pursuant to Regulation Section 1859.78.8.
- (j) Adjusted as a result of the Reconfiguration of an existing high school under the Small High School Program.
- (k) Decreased for facilities that were deemed eligible for modernization pursuant to Regulation Sections 1859.60 and 1859.61(d) and subsequently replaced, or will be replaced under a signed contract for construction or acquisition of facilities, in a project funded by the district without participation from the State.
- (I) Adjusted as a result of replaced eligible portables funded with the Overcrowding Relief Grant, per Ed. Code Section 17079 et seq.
- (m) Adjusted upon Board approval of the local school board resolution acknowledging that the buildings have been removed from K-12 use.
- (n) (1) Adjusted for a Facility Hardship or Seismic Mitigation replacement project pursuant to Regulation Section 1859.61(I)(1) or,
 - (2) Adjusted for a Facility Hardship or Seismic Mitigation replacement project pursuant to Regulation Section 1859.61(I)(2).

District: <u>Desert Sands Unified</u> Attendance Area: <u>District-Wide</u>

County: Riverside

Application Number: <u>50/67058-00-000</u>

	Type of Adj.	K-6	7-8	9-12	Non-Severe	Severe
Current Baseline Eligibility		975	-939	455	-1,302	369
Adjustment Per This Item	i	-25	0	0	0	0
Net Baseline Eligibility		950	-939	455	-1,302	369

District: Fremont Union High Attendance Area: Fremont County: Santa Clara

Application Number: <u>50/69468-02-000</u>

	Type of Adj.	K-6	7-8	9-12	Non-Severe	Severe
Current Baseline Eligibility		0	0	-2129	49	22
Adjustment Per This Item	i	0	0	-135	0	0
Net Baseline Eligibility		0	0	-2,264	49	22

District: <u>Irvine Unified</u>

Attendance Area: HSAA 01 - Woodbridge

County: Orange

Application Number: 50/73650-01-000

	Type of Adj.	K-6	7-8	9-12	Non-Severe	Severe
Current Baseline Eligibility		1,271	-692	-929	-47	131
Adjustment Per This Item	е	-1,262	-213	-335	-11	-4
Net Baseline Eligibility		9	-905	-1,264	-58	127

District: <u>Natomas Unified</u> Attendance Area: District-Wide

County: Sacramento

Application Number: <u>50/75283-00-000</u>

	Type of Adj.	K-6	7-8	9-12	Non-Severe	Severe
Current Baseline Eligibility		0	-317	844	63	360
Adjustment Per This Item	е	1,393	607	-410	448	50
Net Baseline Eligibility		1,393	290	434	511	410

District: <u>Riverside Unified</u> Attendance Area: <u>District-Wide</u>

County: Riverside

Application Number: <u>50/67215-00-000</u>

	Type of Adj.	K-6	7-8	9-12	Non-Severe	Severe
Current Baseline Eligibility		2,583	-342	2,526	539	397
Adjustment Per This Item	f	250	0	0	0	0
Adjustment Per This Item	f	200	0	0	0	0
Net Baseline Eligibility		3,033	-342	2,526	539	397

District: San Marcos Unified Attendance Area: District-Wide

County: San Diego
Application Number: 50/73791-00-000

	Type of Adj.	K-6	7-8	9-12	Non-Severe	Severe
Current Baseline Eligibility		1,737	0	710	-273	128
Adjustment Per This Item	f	0	0	0	28	-28
Adjustment Per This Item	е	642	-859	-1,998	-37	238
Net Baseline Eligibility	_	2,379	-859	-1,288	-282	338

District: Anaheim Union High

School Name: Sycamore Junior High

County: Orange

Application Number: <u>57/66431-00-000</u>

	Type of Adj.	K-6	7-8	9-12	Non-Severe	Severe
Current Baseline Eligibility		0	270	0	37	4
Adjustment Per This Item	d1	0	372	0	17	1
Net Baseline Eligibility		0	642	0	54	5

District: Corona-Norco Unified

School Name: Washington (George) Elementary

County: Riverside

Application Number: <u>57/67033-00-000</u>

	Type of Adj.	K-6	7-8	9-12	Non-Severe	Severe
Current Baseline Eligibility		0	0	0	0	0
Adjustment Per This Item	e	-44	0	0	0	0
Adjustment Per This Item	g	-43	0	0	43	0
Adjustment Per This Item	d1	440	0	0	29	0
Net Baseline Eligibility		353	0	0	72	0

District: <u>Fremont Union High</u> School Name: <u>Fremont High</u>

County: Santa Clara

Application Number: <u>57/69468-00-000</u>

	Type of Adj.	K-6	7-8	9-12	Non-Severe	Severe
Current Baseline Eligibility		0	0	7	15	2
Adjustment Per This Item	С	0	0	10	-6	9
Adjustment Per This Item	С	0	0	49	2	-2
Adjustment Per This Item	С	0	0	104	-3	0
Net Baseline Eligibility		0	0	170	8	9

District: <u>Fremont Union High</u> School Name: <u>Monta Vista High</u>

County: Santa Clara

Application Number: <u>57/69468-00-000</u>

	Type of Adj.	K-6	7-8	9-12	Non-Severe	Severe
Current Baseline Eligibility		0	0	0	-7	0
Adjustment Per This Item	d1	0	0	74	1	0
Net Baseline Eligibility		0	0	74	-6	0

District: Fresno Unified

School Name: <u>Jackson Elementary</u>

County: Fresno

Application Number: <u>57/62166-00-000</u>

	Type of Adj.	K-6	7-8	9-12	Non-Severe	Severe
Current Baseline Eligibility		501	0	0	0	0
Adjustment Per This Item	е	-171	0	0	0	0
Adjustment Per This Item	е	-16	0	0	0	0
Adjustment Per This Item	d1	168	0	0	0	0
Adjustment Per This Item	е	-37	0	0	0	0
Adjustment Per This Item	е	6	0	0	0	0
Adjustment Per This Item	е	-1	0	0	0	0
Net Baseline Eligibility	_	450	0	0	0	0

District: Los Angeles Unified

School Name: San Pedro Senior High

County: Los Angeles

Application Number: <u>57/64733-20-000</u>

Type of Adj.	K-6	7-8	9-12	Non-Severe	Severe
	0	0	1,281	77	0
е	0	0	0	0	0
n1	0	0	115	4	0
е	0	0	-27	0	0
е	0	0	27	0	0
i	0	0	327	137	0
	0	0	1,723	218	0
	e n1 e	0 e 0 n1 0 e 0	0 0 e 0 0 n1 0 0 e 0 0	e 0 0 1,281 e 0 0 0 n1 0 115 e 0 0 -27 e 0 0 27 i 0 0 327	0 0 1,281 77 e 0 0 0 0 0 n1 0 0 115 4 e 0 0 -27 0 e 0 0 27 0 i 0 0 327 137

District: Los Nietos Elementary

School Name: Rancho Santa Gertrudes Elementary

County: Los Angeles

Application Number: <u>57/64758-00-000</u>

	Type of Adj.	K-6	7-8	9-12	Non-Severe	Severe
Current Baseline Eligibility		0	0	0	0	0
Adjustment Per This Item	g	-47	0	0	25	10
Adjustment Per This Item	f	47	0	0	-25	-10
Adjustment Per This Item	d1	40	0	0	2	0
Adjustment Per This Item	С	-187	0	0	-27	42
Net Baseline Eligibility	-	-147	0	0	-25	42

District: <u>Natomas Unified</u> School Name: <u>Natomas High</u>

County: Sacramento

Application Number: <u>57/75283-00-000</u>

Type of Adj.	K-6	7-8	9-12	Non-Severe	Severe
	0	0	105	1	0
d1	0	0	471	1	8
С	0	0	17	8	11
е	0	0	0	0	0
d1	0	0	162	0	0
C	0	0	0	0	0
	0	0	755	10	19
	d1 c e d1	0 d1 0 c 0 e 0 d1 0	0 0 d1 0 0 c 0 0 e 0 0 d1 0 0	0 0 105 d1 0 0 471 c 0 0 17 e 0 0 0 d1 0 0 162 c 0 0 0	0 0 105 1 d1 0 0 471 1 c 0 0 17 8 e 0 0 0 0 d1 0 0 162 0 c 0 0 0 0

District: Oakland Unified

School Name: Fremont Senior High

County: Alameda

Application Number: <u>57/61259-00-000</u>

	Type of Adj.	K-6	7-8	9-12	Non-Severe	Severe
Current Baseline Eligibility		0	0	0	0	0
Adjustment Per This Item	i	0	0	235	8	0
Net Baseline Eligibility	-	0	0	235	8	0

District: Pacifica

School Name: Ortega Elementary

County: San Mateo

Application Number: <u>57/68932-00-000</u>

	Type of Adj.	K-6	7-8	9-12	Non-Severe	Severe
Current Baseline Eligibility		0	0	0	0	0
Adjustment Per This Item	С	38	0	0	19	0
Adjustment Per This Item	g	0	0	0	0	0
Net Baseline Eligibility	_	38	0	0	19	0

District: Redding Elementary

School Name: Bonny View Elementary

County: Shasta

Application Number: <u>57/70110-00-000</u>

	Type of Adj.	K-6	7-8	9-12	Non-Severe	Severe
Current Baseline Eligibility		235	0	0	13	0
Adjustment Per This Item	С	23	0	0	0	0
Net Baseline Eligibility		258	0	0	13	0

District: San Bernardino City Unified

School Name: Pacific High County: San Bernardino

Application Number: <u>51/67876-00-003</u>

	Type of Adj.	K-6	7-8	9-12	Non-Severe	Severe
Current Baseline Eligibility		0	0	0	0	0
Adjustment Per This Item	а	0	0	0	0	0
Net Baseline Eligibility		0	0	0	0	0

District: <u>Tipton Elementary</u>

School Name: <u>Tipton Elementary</u>

County: Tulare

Application Number: <u>57/72215-00-000</u>

	Type of Adj.	K-6	7-8	9-12	Non-Severe	Severe
Current Baseline Eligibility		38	0	0	0	0
Adjustment Per This Item	i	75	0	0	0	0
Net Baseline Eligibility		113	0	0	0	0

District: <u>Val Verde Unified</u> School Name: <u>Rancho Verde High</u>

County: Riverside
Application Number: 57/75242-00-000

	Type of Adj.	K-6	7-8	9-12	Non-Severe	Severe
Current Baseline Eligibility		0	0	0	0	0
Adjustment Per This Item	d1	0	0	225	6	0
Net Baseline Eligibility		0	0	225	6	0

SAB Meeting: April 23, 2025

_	J	ΡI	1)	Λ	N	7	7	A T	ГΔ	
- 4	1	PL	_ ['	L.	д	N		IJ	AI	ΙА	

Application No:51/68213-00-001County:San DiegoSchool Name:Mountain Empire HighFiling Basis:District-wide

HISTORY OF PROJECT FUNDING

						State
	Fund	Proposition		Previously	Authorized	Apportionment
	Code			Authorized	This Action	This Action
State Share						
Facility Hardship Design Grant	001-2324	GF	\$	\$	2,851,681.00 \$	2,851,681.00
Applicant Share						
District Contribution					1,136,728.00	
Financial Hardship	001-2324	GF			1,714,953.00	1,714,953.00
Total			\$ _	0.00 \$	5,703,362.00 \$	4,566,634.00
Funding Source: Genera	I Funds FY 2	023/2024	=			

APPLICATION DAT	ГА	PROGRAM GRANT DATA			
Type of Project:					
		Total Design (40% of New Const. Grant)	\$	5,703,362.00	
Addition to Existing Site:	No	Total State Share (50%)		2,851,681.00	
Fac. Hardship Replacement	4,007.00	Applicant Share (50%)		2,851,681.00	
Toilet (sq. ft.):		Total Project Cost	\$	5,703,362.00	
Fac Hardship Poplacoment	47 736 00		_		

Fac. Hardship Replacement

Other (sq.ft.):

STIPULATED TERMS & NEXT STEPS

Pursuant to School Facility Program Regulation Section 1859.90, the Office of Public School Construction will release the apportioned funds to the Applicant within 30 calendar days from the receipt of an executed Grant Agreement for the project. The executed Grant Agreement must be signed an authorized District Representative and must be received by the Office of Public School Construction within 365 calendar days and prior to 11:59p.m. of the Board's approval of the Apportionment. The signed form may be submitted electronically via OPSC Online or via email to OPSCApplicationReviewTeam@dgs.ca.gov.

Failure to submit an executed Grant Agreement within 365 days of the Board's approval will result in the Apportionment being rescinded without further Board action.

The Applicant shall ensure that it is in compliance with all applicable laws, regulations and certifications it made on the program forms.

The Applicant is responsible for ensuring that the project is compliant with Prevailing Wage Monitoring and/or Labor Compliance Program requirements at the time construction contracts are executed and/or construction commenced.

The Applicant qualifies for financial hardship pursuant to School Facility Program Regulation Section 1859.81(c)(5). The Applicant qualifies for financial hardship using other evidence of reasonable effort as approved by the Board on February 26, 2025.

REPORT OF THE EXECUTIVE OFFICER State Allocation Board Meeting, April 23, 2025

SCHOOL FACILITY PROGRAM UNFUNDED APPROVALS

(Lack of AB 55 Loans)

PURPOSE OF REPORT

To present to the State Allocation Board (Board) a list of School Facility Program (SFP) applications for unfunded approval.

DESCRIPTION

The projects listed on the Attachment represent SFP New Construction, Modernization, Charter School and/or Overcrowding Relief Grant projects in date order of a complete application being received by the Office of Public School Construction (OPSC).

AUTHORITY

SFP Regulation Section 1859.2 defines an Unfunded List (Lack of AB 55 Loans) as an information list of unfunded projects that was created due to the State's inability to provide interim financing from the Pooled Money Investment Account (AB 55 loans) to fund school construction projects as declared in the Department of Finance Budget Letter #33 issued on December 18, 2008.

SFP Regulation Section 1859.95 states:

"When the Board has no funds to apportion ..., the Board will also accept and process applications for apportionment for purposes of developing an Unfunded List based on the date the application is Ready for Apportionment, with the exception of New Construction funding applications that utilize eligibility generated by the Alternative Enrollment Projection.

. . .

An application for funding included on an Unfunded List is eligible for reimbursement subject to adjustments in the New Construction Grants amount pursuant to Section 1859.77."

BACKGROUND

At the March 11, 2009 SAB meeting, the Board requested that Staff continue to process applications to the Board for unfunded approval, up to the bonding authority. The Attachment reflects applications being presented for unfunded approval, including SFP modernization and new construction projects in date order of a complete application being received by the OPSC. The list also includes health and safety facility hardship applications for funding that have been processed and are ready for approval regardless of received date. The unfunded approval of the applications as reflected on the Attachment does not constitute a guarantee of future funding.

RECOMMENDATIONS

- 1. Approve the SFP application(s) as presented on the Attachment.
- 2. Provide that these unfunded approvals do not constitute a guarantee of future funding.

ATTACHMENT Unfunded Approvals (Lack of AB 55 Loans) State Allocation Board Meeting, April 23, 2025

County	District	School Site	Application Number	Received Date	Grant Amount
SANTA CLARA	FREMONT UNION HIGH	FREMONT HIGH	57/69468-00-018	1/25/2022	\$ 2,385,852.00
SANTA CLARA	FREMONT UNION HIGH	MONTA VISTA HIGH	57/69468-00-019	1/25/2022	\$ 1,162,384.00
RIVERSIDE	RIVERSIDE UNIFIED	ALCOTT ELEMENTARY	50/67215-00-042	2/2/2022	\$ 4,745,702.00
LOS ANGELES	LOS ANGELES UNIFIED	SAN PEDRO SENIOR HIGH	57/64733-20-023	2/11/2022	\$ 22,686,446.00
RIVERSIDE	DESERT SANDS UNIFIED	MADISON (JAMES) ELEMENTARY	57/67058-00-025	2/15/2022	\$ 3,400,612.00
RIVERSIDE	VAL VERDE UNIFIED	RANCHO VERDE HIGH	57/75242-00-012	2/23/2022	\$ 2,062,293.00
SAN LUIS OBISPO	SAN LUIS COASTAL UNIFIED	SMITH (C. L.) ELEMENTARY	57/68809-00-030	3/1/2022	\$ 480,368.00
SAN LUIS OBISPO	SAN LUIS COASTAL UNIFIED	MORRO BAY HIGH	57/68809-00-031	3/1/2022	\$ 722,405.00
LOS ANGELES	LOS ANGELES UNIFIED	SIXTH AVENUE ELEMENTARY	57/64733-00-739	3/2/2022	\$ 2,710,264.00
LOS ANGELES	LOS ANGELES UNIFIED	CLEVELAND (GROVER) HIGH	57/64733-41-008	3/2/2022	\$ 24,515,678.00
SAN MATEO	REDWOOD CITY ELEMENTARY	CLOUD (ROY) ELEMENTARY	57/69005-00-017	3/3/2022	\$ 2,903,103.00
SANTA CLARA	MORGAN HILL UNIFIED	JACKSON ACADEMY OF MUSIC AND MATH (JAMM)	57/69583-00-016	3/3/2022	\$ 3,971,895.00
ORANGE	SANTA ANA UNIFIED	RAYMOND A. VILLA FUNDAMENTAL INTERMEDIATE	57/66670-00-066	3/4/2022	\$ 11,029,890.00
RIVERSIDE	DESERT SANDS UNIFIED	TRUMAN (HARRY S.) ELEMENTARY	57/67058-00-026	3/10/2022	\$ 4,716,760.00
SAN BERNARDINO	CHAFFEY JOINT UNION HIGH	RANCHO CUCAMONGA HIGH	57/67652-00-008	3/10/2022	\$ 11,435,550.00
SACRAMENTO	NATOMAS UNIFIED	HEREDIA-ARRIAGA	50/75283-00-028	3/11/2022	\$ 14,589,390.36
LOS ANGELES	LOS NIETOS ELEMENTARY	RANCHO SANTA GERTRUDES ELEMENTARY	57/64758-00-010	3/11/2022	\$ 1,023,628.00
RIVERSIDE	CORONA-NORCO UNIFIED	WASHINGTON (GEORGE) ELEMENTARY	57/67033-00-024	3/15/2022	\$ 2,849,159.00
SAN MATEO	PACIFICA	ORTEGA ELEMENTARY	57/68932-00-011	3/15/2022	\$ 771,035.00
SACRAMENTO	NATOMAS UNIFIED	NATOMAS HIGH	57/75283-00-008	3/15/2022	\$ 2,790,450.00
FRESNO	FRESNO UNIFIED	JACKSON ELEMENTARY	57/62166-00-146	3/18/2022	\$ 3,308,043.00
RIVERSIDE	RIVERSIDE UNIFIED	FREMONT ELEMENTARY	50/67215-00-043	3/25/2022	\$ 3,809,272.00
LOS ANGELES	WALNUT VALLEY UNIFIED	DIAMOND BAR HIGH	57/73460-00-015	3/25/2022	\$ 12,756,315.00
ORANGE	ANAHEIM UNION HIGH	SYCAMORE JUNIOR HIGH	57/66431-00-027	3/28/2022	\$ 7,445,048.00
ORANGE	IRVINE UNIFIED	OAK CREEK ELEMENTARY	50/73650-01-002	4/4/2022	\$ 228,102.00
LOS ANGELES	LOWELL JOINT ELEMENTARY	MEADOW GREEN ELEMENTARY (LH, RS)	57/64766-00-005	4/4/2022	\$ 4,565,954.00
SHASTA	REDDING ELEMENTARY	BONNY VIEW ELEMENTARY	57/70110-00-010	4/6/2022	\$ 1,831,038.00
LOS ANGELES	ROWLAND UNIFIED	NOGLAES HIGH	51/73452-00-001	10/30/2024	\$ 2,933,457.00
SISKIYOU	DUNSMUIR JOINT UNION HIGH	DUNSMUIR HIGH	51/70250-00-001	11/4/2024	\$ 1,471,152.00
SANTA BARBARA	BUELLTON UNION ELEMENTARY	JONATA MIDDLE	58/69138-00-001	1/13/2025	\$ 109,853.00

Program	ļ	Amount (in Dollars)
New Construction	\$	23,372,466.36
Modernization	\$	131,524,170.00
Facility Hardship - New Construction	\$	4,404,609.00
Facility Hardship - Modernization	\$	109,853.00
Total	\$	159,411,098.36

SAB Meeting:

School Name:

April 23, 2025

APPLICANT DATA

Applicant: Free Application No: 57

Fremont Union High 57/69468-00-018

Fremont High

PTN: County: 69468 - 124

Santa Clara

HISTORY	OF PROJ	ECT FUN	IDING

	Fund Code	Proposition	Previously Authorized	Authorized This Action	Unfunded Approval This Action
State Share					
Mod/Add. Grant Applicant Share	902-570	2	\$ \$	2,385,852.00	\$ 2,385,852.00
District Contribution				1,590,568.00	
Total			\$ 0.00 \$	3,976,420.00	\$ 2,385,852.00

Funding Source: Proposition 2 Bonds/2024-Nov.

APPLICATION DATA						
Type of Project:	High School					
Pupils Assigned Under 50 Yrs:						
9-12	0					

Non-Severe: 0
Severe: 0

9-12 156 **Non-Severe**: 8

Severe: 9

Recommended Acres: Existing Acres:

Pupils Assigned Over 50 Yrs:

55.3 42.0

PROGRAM GRANT DATA							
Accessibility Fire Grant	\$	65,818.00					
Base Grant - Over 50Yr	\$	2,193,944.00					
Fire Detection	\$	38,332.00					
Small Size Project	\$	87,758.00					
Total State Share (60%)		2,385,852.00					
Applicant Share (40%)		1,590,568.00					
Total Project Cost	\$	3,976,420.00					

STIPULATED TERMS & NEXT STEPS

The Applicant shall ensure that it is in compliance with all applicable laws, regulations and certifications it made on the program forms.

The Applicant is required to submit a signed Grant Agreement for the project prior to or concurrent with a valid Fund Release Authorization (Form SAB 50-05). Failure to submit an executed Grant Agreement and valid Form SAB 50-05 prior to the deadline shall result in the Apportionment being rescinded without further board action.

The Applicant is responsible for ensuring that the project is compliant with Prevailing Wage Monitoring and/or Labor Compliance Program requirements at the time construction contracts are executed and/or construction commenced.

This application is placed on the Unfunded List (Lack of AB 55 Loans) pursuant to the Board's action on March 11, 2009. This approval does not constitute a guarantee or commitment of future state funding.

Existing Acres:

ADDI	ICANT	
AFFL	I CAN I	DAIA

Applicant:Fremont Union HighPTN:69468 - 126Application No:57/69468-00-019County:Santa ClaraSchool Name:Monta Vista High

HISTORY OF PROJECT FUNDING							
	Fund Code	Proposition	l	Previously Authorized	Authorized This Action	Unfunded Approval This Action	
State Share							
Mod/Add. Grant Applicant Share	902-570	2	\$	\$	1,162,384.00 \$	1,162,384.00	
District Contribution					774,922.67		
Total			\$	0.00 \$	1,937,306.67 \$	1,162,384.00	
Funding Source:	Proposition 2 Bor	nds/2024-Nov	/ . =				

APPLICATION DAT	APPLICATION DATA			PROGRAM GRANT DATA			
Type of Project:		High School	Accessibility Fire Grant	\$	25,765.00		
Pupils Assigned Under 50 Yrs:			Base Grant - Over 50Yr	\$	858,844.00		
	9-12	0	Fire Detection	\$	14,504.00		
			Small Size Project	\$	103,061.00		
Pupils Assigned Over 50 Yrs:			Urban / Security / Impacted Site	\$	160,210.00		
	9-12	74	Total State Share (60%)		1,162,384.00		
			Applicant Share (40%)		774,922.67		
			Total Project Cost	\$	1,937,306.67		
Recommended Acres:		52.7					

STIPULATED TERMS & NEXT STEPS

The Applicant shall ensure that it is in compliance with all applicable laws, regulations and certifications it made on the program forms.

The Applicant is required to submit a signed Grant Agreement for the project prior to or concurrent with a valid Fund Release Authorization (Form SAB 50-05). Failure to submit an executed Grant Agreement and valid Form SAB 50-05 prior to the deadline shall result in the Apportionment being rescinded without further board action.

The Applicant is responsible for ensuring that the project is compliant with Prevailing Wage Monitoring and/or Labor Compliance Program requirements at the time construction contracts are executed and/or construction commenced.

29.0

This application is placed on the Unfunded List (Lack of AB 55 Loans) pursuant to the Board's action on March 11, 2009. This approval does not constitute a guarantee or commitment of future state funding.

ADI	71 I	^ A	NIT		ATA
API	ᆫ	LΑ	NI	IJ.	AIA

Applicant:Riverside UnifiedPTN:67215 - 263Application No:50/67215-00-042County:RiversideSchool Name:Alcott ElementaryFiling Basis:District-wide

	HISTORY OF PROJECT FUNDING						
	Fund Code	Proposition		Previously Authorized		Authorized This Action	Unfunded Approval This Action
State Share NC/Add. Grant Applicant Share	902-500	2	\$		\$	4,745,702.00 \$	4,745,702.00
District Contribution Total			\$	0.0	00 \$	4,745,702.00 9,491,404.00 \$	4,745,702.00

Funding Source: Proposition 2 Bonds/2024-Nov.

APPLICATION	DATA	PROGRAM GRANT DATA				
Type of Project:	Elementary School	Automatic Sprinkler System	\$	59,625.00		
Pupils Assigned:	K-6 : 225	Base Grant	\$	3,565,575.00		
Number of Classrooms:	9	Fire Detection	\$	4,275.00		
Addition to Existing Site:	No	Multi Level Construction	\$	427,869.00		
Master Plan Acres:	13.8	Service Site Development	\$	433,354.00		
Recommended Acres:	13.7	Utilities	\$	255,004.00		
Existing Acres:	10.0	Total State Share (50%)		4,745,702.00		
Proposed Acres:	0.0	Applicant Share (50%)		4,745,702.00		
		Total Project Cost	\$	9,491,404.00		

STIPULATED TERMS & NEXT STEPS

This application is placed on the Unfunded List (Lack of AB 55 Loans) pursuant to the Board's action on March 11, 2009. This approval does not constitute a guarantee or commitment of future state funding.

The Applicant shall ensure that it is in compliance with all applicable laws, regulations and certifications it made on the program forms.

The Applicant is required to submit a signed Grant Agreement for the project prior to or concurrent with a valid Fund Release Authorization (Form SAB 50-05). Failure to submit an executed Grant Agreement and valid Form SAB 50-05 prior to the deadline shall result in the Apportionment being rescinded without further board action.

ΔΡΕ) IC	ΔΝΊ	DA	ΤΔ

Applicant:Los Angeles UnifiedPTN:64733 - 5947Application No:57/64733-20-023County:Los AngelesSchool Name:San Pedro Senior High

HISTORY OF PROJECT FUNDING						
	Fund Code	Proposition	1	Previously Authorized	Authorized This Action	Unfunded Approval This Action
State Share						
Mod/Add. Grant	902-570	2	\$	\$	22,686,446.00 \$	22,686,446.00
Applicant Share						
District Contribution					15,124,297.33	
Total			\$	0.00 \$	37,810,743.33 \$	22,686,446.00
Funding Source:	Proposition 2 Bo	onds/2024-No	v. =			

APPLICATION DATA PROGRAM GRANT DATA Type of Project: High School 2 Stop Elevator 322,430.00 \$ \$ **Pupils Assigned Under 50 Yrs: Accessibility Fire Grant** 526,924.00 9-12 0 **Additional Stop Elevator** \$ 29,021.00 Non-Severe: 17 \$ 17,345,400.00 Base Grant - Over 50Yr Base Grant - Under 50Yr \$ 218,739.00 \$ 302,938.00 **Pupils Assigned Over 50 Yrs: Fire Detection** 9-12 1396 Urban / Security / Impacted Site 3,940,994.00 22.686.446.00 Non-Severe: 64 **Total State Share (60%)**

Recommended Acres: 60.8 Existing Acres: 22.9

STIPULATED TERMS & NEXT STEPS

Applicant Share (40%)

Total Project Cost

This application is placed on the Unfunded List (Lack of AB 55 Loans) pursuant to the Board's action on March 11, 2009. This approval does not constitute a guarantee or commitment of future state funding.

The Applicant shall ensure that it is in compliance with all applicable laws, regulations and certifications it made on the program forms.

The Applicant is required to submit a signed Grant Agreement for the project prior to or concurrent with a valid Fund Release Authorization (Form SAB 50-05). Failure to submit an executed Grant Agreement and valid Form SAB 50-05 prior to the deadline shall result in the Apportionment being rescinded without further board action.

The Applicant is responsible for ensuring that the project is compliant with Prevailing Wage Monitoring and/or Labor Compliance Program requirements at the time construction contracts are executed and/or construction commenced.

15,124,297.33

37,810,743.33

3,400,612.00

State Share Mod/Add. Grant

A DDI	ICANT	
AFFL	ICANI	DAIA

 Applicant:
 Desert Sands Unified
 PTN:
 67058 - 0186

 Application No:
 57/67058-00-025
 County:
 Riverside

School Name: Madison (James) Elementary

	HISTORY OF	PRO	DJECT FUNDING	i		
Fund Code	Proposition		Previously Authorized		Authorized This Action	Unfunded Approval This Action
902-570	2	\$		\$	3,400,612.00 \$	3,400,612.00

Applicant Share

District Contribution 2,267,074.67

Total \$ 0.00 \$ 5,667,686.67 \$

Funding Source: Proposition 2 Bonds/2024-Nov.

APPLICATION DATA			PROGRAM GRANT DATA		
Type of Project:	Elementary School		Accessibility Fire Grant	\$	96,051.00
Pupils Assigned Under 50 Yrs:	K-6:	487	Base Grant - Under 50Yr	\$	3,201,715.00
Non-	Severe:	7	Fire Detection	\$	102,846.00
	Severe:	9	Total State Share (60%)		3,400,612.00
			Applicant Share (40%)		2,267,074.67
			Total Project Cost	\$	5,667,686.67
December ded Asses		7.0			

Recommended Acres: 7.2 Existing Acres: 11.6

STIPULATED TERMS & NEXT STEPS

The Applicant shall ensure that it is in compliance with all applicable laws, regulations and certifications it made on the program forms.

The Applicant is required to submit a signed Grant Agreement for the project prior to or concurrent with a valid Fund Release Authorization (Form SAB 50-05). Failure to submit an executed Grant Agreement and valid Form SAB 50-05 prior to the deadline shall result in the Apportionment being rescinded without further board action.

The Applicant is responsible for ensuring that the project is compliant with Prevailing Wage Monitoring and/or Labor Compliance Program requirements at the time construction contracts are executed and/or construction commenced.

This application is placed on the Unfunded List (Lack of AB 55 Loans) pursuant to the Board's action on March 11, 2009. This approval does not constitute a guarantee or commitment of future state funding.

1,374,862.00

State Share

ADDI	ICANT	DATA
AFFL		

Applicant: Val Verde Unified PTN: 75242 - 158 County: **Application No:** 57/75242-00-012 Riverside

School Name: Rancho Verde High

HISTORY OF PROJECT FUNDING						
Fund Code	Proposition		Previously Authorized		Authorized This Action	Unfunded Approval This Action
902-570	2	\$		\$	2,062,293.00 \$	2,062,293.00

Mod/Add. Grant 902-**Applicant Share**

District Contribution

Total 0.00 \$ 3,437,155.00 \$ 2,062,293.00

Funding Source: Proposition 2 Bonds/2024-Nov.

APPLICATION DATA	PROGRAM GRANT DATA			
Type of Project:	High School	Accessibility Fire Grant	\$	58,719.0
Pupils Assigned Under 50 Yrs:		Base Grant - Under 50Yr	\$	1,957,302.00
9-12	225	Fire Detection	\$	46,272.00
Non-Severe:	6	Total State Share (60%)		2,062,293.00
		Applicant Share (40%)		1,374,862.00
		Total Project Cost	\$	3,437,155.0
Recommended Acres:	54.7			
Frieding Asses	20.0			

Existing Acres: 39.0

STIPULATED TERMS & NEXT STEPS

The Applicant shall ensure that it is in compliance with all applicable laws, regulations and certifications it made on the program forms.

The Applicant is required to submit a signed Grant Agreement for the project prior to or concurrent with a valid Fund Release Authorization (Form SAB 50-05). Failure to submit an executed Grant Agreement and valid Form SAB 50-05 prior to the deadline shall result in the Apportionment being rescinded without further board action.

The Applicant is responsible for ensuring that the project is compliant with Prevailing Wage Monitoring and/or Labor Compliance Program requirements at the time construction contracts are executed and/or construction commenced.

This application is placed on the Unfunded List (Lack of AB 55 Loans) pursuant to the Board's action on March 11, 2009. This approval does not constitute a guarantee or commitment of future state funding.

Existing Acres:

ΔDDI	ICANT	DATA

Applicant: San Luis Coastal Unified

Application No: 57/68809-00-030

School Name: Smith (C. L.) Elementary

PTN: 68809 - 28

County: San Luis Obispo

HISTORY OF PROJECT FUNDING							
	Fund Code	Proposition	ı	Previously Authorized	Authorized This Action		Unfunded Approval This Action
State Share							
Mod/Add. Grant	902-570	2	\$	\$	480,368.00	\$	480,368.00
Applicant Share							
District Contribution					320,245.33		
Total			\$	0.00 \$	800,613.33	\$	480,368.00
Funding Courses	Drangaition 2 De		_			_	

Funding Source: Proposition 2 Bonds/2024-Nov.

APPLICATION DA	TA	PROGRAM GRANT DATA		
Type of Project:	Elementary School	Accessibility Fire Grant	\$	12,286.00
Pupils Assigned Under 50 Yrs:		Base Grant - Over 50Yr	\$	267,990.00
Non-Se	evere: 11	Base Grant - Under 50Yr	\$	141,537.00
		Fire Detection	\$	9,412.00
Pupils Assigned Over 50 Yrs:		Small Size Project	\$	49,143.00
Non-Se	evere: 15	Total State Share (60%)		480,368.00
		Applicant Share (40%)		320,245.33
		Total Project Cost	\$	800,613.33
Recommended Acres:	7.3			

STIPULATED TERMS & NEXT STEPS

The Applicant shall ensure that it is in compliance with all applicable laws, regulations and certifications it made on the program forms.

The Applicant is required to submit a signed Grant Agreement for the project prior to or concurrent with a valid Fund Release Authorization (Form SAB 50-05). Failure to submit an executed Grant Agreement and valid Form SAB 50-05 prior to the deadline shall result in the Apportionment being rescinded without further board action.

The Applicant is responsible for ensuring that the project is compliant with Prevailing Wage Monitoring and/or Labor Compliance Program requirements at the time construction contracts are executed and/or construction commenced.

12.0

This application is placed on the Unfunded List (Lack of AB 55 Loans) pursuant to the Board's action on March 11, 2009. This approval does not constitute a guarantee or commitment of future state funding.

4 5 5 :		
ΔΡΡΙ	ICANT	ΠΔΙΔ

Applicant: San Luis Coastal Unified

Application No: 57/68809-00-031 **School Name:** Morro Bay High

PTN: 68809 - 41

County: San Luis Obispo

	Fund Code	Proposition		Previously Authorized	Authorized This Action	Unfunded Approval This Action
State Share						
Mod/Add. Grant Applicant Share	902-570	2	\$	\$	722,405.00	\$ 722,405.00
District Contribution					481,603.33	
Total			\$ _	0.00 \$	1,204,008.33	\$ 722,405.00
- " 0		1 (000 4 1)	=			

Funding Source: Proposition 2 Bonds/2024-Nov.

APPLICATION DATA		PROGRAM G	RANT DATA	
Type of Project:	High School	Accessibility Fire Grant	\$	18,845.00
Pupils Assigned Under 50 Yrs:		Base Grant - Over 50Yr	\$	589,578.00
Non-Severe:	3	Base Grant - Under 50Yr	\$	38,601.00
		Small Size Project	\$	75,381.00
Pupils Assigned Over 50 Yrs:		Total State Share (60%)	·	722,405.00
Non-Severe:	33	Applicant Share (40%)		481,603.33

Total Project Cost

Recommended Acres: 33.5 Existing Acres: 55.4

STIPULATED TERMS & NEXT STEPS

The Applicant shall ensure that it is in compliance with all applicable laws, regulations and certifications it made on the program forms.

The Applicant is required to submit a signed Grant Agreement for the project prior to or concurrent with a valid Fund Release Authorization (Form SAB 50-05). Failure to submit an executed Grant Agreement and valid Form SAB 50-05 prior to the deadline shall result in the Apportionment being rescinded without further board action.

The Applicant is responsible for ensuring that the project is compliant with Prevailing Wage Monitoring and/or Labor Compliance Program requirements at the time construction contracts are executed and/or construction commenced.

This application is placed on the Unfunded List (Lack of AB 55 Loans) pursuant to the Board's action on March 11, 2009. This approval does not constitute a guarantee or commitment of future state funding.

1,204,008.33

SAB Meeting:

School Name:

April 23, 2025

APPLICANT DATA

Applicant: Los Angeles Unified **Application No:**

57/64733-00-739

Sixth Avenue Elementary

PTN: County: 64733 - 5736 Los Angeles

HISTORY OF DRO JECT ELIMINING

		HISTORYC)F PR	OJECT FUNDING		
	Fund Code	Propositio	n	Previously Authorized	Authorized This Action	Unfunded Approval This Action
State Share Mod/Add. Grant Applicant Share	902-570	2	\$	\$	2,710,264.00 \$	2,710,264.00
District Contribution Total			\$ _	0.00 \$	1,806,842.67 4,517,106.67 \$	2,710,264.00
F 0	D ''' O D	1 (0004.11			=	

Funding Source: Proposition 2 Bonds/2024-Nov.

APPLICATION D	ATA		PROGRAM GRANT DATA			
Type of Project:	Elemer	ntary School	Accessibility Fire Grant	\$	68,693.00	
Pupils Assigned Under 50 Yrs: K-6: 5		Base Grant - Over 50Yr	2,240,350.00			
Non-Severe:		0	Base Grant - Under 50Yr	\$	49,402.00	
:	Severe:	1	Urban / Security / Impacted Site	\$	351,819.00	
			Total State Share (60%)		2,710,264.00	
Pupils Assigned Over 50 Yrs:	K-6:	230	Applicant Share (40%)		1,806,842.67	
Non-Severe: 10		10	Total Project Cost	\$	4,517,106.67	

Severe: 5

Recommended Acres: 7.3 4.3 **Existing Acres:**

STIPULATED TERMS & NEXT STEPS

This application is placed on the Unfunded List (Lack of AB 55 Loans) pursuant to the Board's action on March 11, 2009. This approval does not constitute a guarantee or commitment of future state funding.

The Applicant shall ensure that it is in compliance with all applicable laws, regulations and certifications it made on the program forms.

The Applicant is required to submit a signed Grant Agreement for the project prior to or concurrent with a valid Fund Release Authorization (Form SAB 50-05). Failure to submit an executed Grant Agreement and valid Form SAB 50-05 prior to the deadline shall result in the Apportionment being rescinded without further board action.

ADDI	ICANT	$D \times T \times$
APPI	IL AIN I	11414

Applicant: Los Angeles Unified PTN: 64733 - 5602,5662 57/64733-41-008 **Application No:** County: Los Angeles

School Name: Cleveland (Grover) High

		HISTORY OF	PRO	DJECT FUNDING			
	Fund Code	Proposition		Previously Authorized	Authorized This Action		Unfunded Approval This Action
State Share Mod/Add. Grant Applicant Share	902-570	2	\$	\$	24,515,678.00	\$	24,515,678.00
District Contribution					16,343,785.33	3	
Total			\$	0.00 \$	40,859,463.33	\$ \$	24,515,678.00

Funding Source: Proposition 2 Bonds/2024-Nov.

APPLICATION DA	·ΤΑ		PROGRAM GRAM	NT DATA	1
Type of Project:		High School	Accessibility Fire Grant	\$	596,544.00
Pupils Assigned Under 50 Yrs:			Base Grant - Over 50Yr	\$	19,834,654.00
	9-12	6	Base Grant - Under 50Yr	\$	50,136.00
			Fire Detection	\$	336,140.00
Pupils Assigned Over 50 Yrs:			Urban / Security / Impacted Site	\$	3,698,204.00
	9-12	1709	Total State Share (60%)		24,515,678.00
			Applicant Share (40%)		16,343,785.33
			Total Project Cost	\$	40,859,463.33
Recommended Acres:		68.3			
Existing Acres:		33.6			

STIPULATED TERMS & NEXT STEPS

This application is placed on the Unfunded List (Lack of AB 55 Loans) pursuant to the Board's action on March 11, 2009. This approval does not constitute a guarantee or commitment of future state funding.

The Applicant shall ensure that it is in compliance with all applicable laws, regulations and certifications it made on the program forms.

The Applicant is required to submit a signed Grant Agreement for the project prior to or concurrent with a valid Fund Release Authorization (Form SAB 50-05). Failure to submit an executed Grant Agreement and valid Form SAB 50-05 prior to the deadline shall result in the Apportionment being rescinded without further board action.

4,838,505.00 \$

69005 - 43

2,903,103.00

PTN:

0.00 \$

Total

A DDI	ICANT	
AFFL	ICANI	DAIA

Applicant: Redwood City Elementary

Application No: 57/69005-00-017 County: San Mateo

School Name: Cloud (Roy) Elementary

HISTORY OF PROJECT FUNDING									
	Fund Code	Proposition		Previously Authorized		Authorized This Action	Unfunded Approval This Action		
State Share Mod/Add. Grant	902-570	2	\$		\$	2,903,103.00 \$	2,903,103.00		
Applicant Share District Contribution						1,935,402.00			

Funding Source: Proposition 2 Bonds/2024-Nov.

APPLICATION D	ATA		PROGRAM GRANT DATA			
Type of Project:	Elementary School		Accessibility Fire Grant	\$	73,145.00	
Pupils Assigned Under 50 Yrs:	K-6:	350	Base Grant - Under 50Yr	\$	2,438,171.00	
	7-8:	35	Urban / Security / Impacted Site	\$	391,787.00	
Non-	Non-Severe: 8		Total State Share (60%)		2,903,103.00	
			Applicant Share (40%)		1,935,402.00	
			Total Project Cost	\$	4,838,505.00	
Recommended Acres:		16.2				

Recommended Acres: 16.2 Existing Acres: 9.2

STIPULATED TERMS & NEXT STEPS

This application is placed on the Unfunded List (Lack of AB 55 Loans) pursuant to the Board's action on March 11, 2009. This approval does not constitute a guarantee or commitment of future state funding.

The Applicant shall ensure that it is in compliance with all applicable laws, regulations and certifications it made on the program forms.

The Applicant is required to submit a signed Grant Agreement for the project prior to or concurrent with a valid Fund Release Authorization (Form SAB 50-05). Failure to submit an executed Grant Agreement and valid Form SAB 50-05 prior to the deadline shall result in the Apportionment being rescinded without further board action.

6,619,825.00 \$

3,971,895.00

SAB Meeting:

Application No:

Total

April 23, 2025

APPLICANT DATA

Applicant: Morgan Hill Unified

 Morgan Hill Unified
 PTN:
 69583 - 111

 57/69583-00-016
 County:
 Santa Clara

0.00 \$

School Name: Jackson Academy Of Music And Math (Jamm)

HISTORY OF PROJECT FUNDING									
	Fund Code	Proposition		Previously Authorized		Authorized This Action	Unfunded Approval This Action		
State Share Mod/Add. Grant	902-570	2	\$		\$	3,971,895.00 \$	3,971,895.00		
Applicant Share						2 647 930 00			

Funding Source: Proposition 2 Bonds/2024-Nov.

APPLICATION DATA			PROGRAM GRANT DATA			
Type of Project:	Elemer	ntary School	Accessibility Fire Grant	\$	97,136.00	
Pupils Assigned Under 50 Yrs:	K-6:	360	Base Grant - Under 50Yr	\$	3,237,867.00	
	7-8:	167	Fire Detection	\$	103,292.00	
			Urban / Security / Impacted Site	\$	533,600.00	
			Total State Share (60%)		3,971,895.00	
			Applicant Share (40%)		2,647,930.00	
Recommended Acres:		16.2	Total Project Cost	\$	6,619,825.00	
Existing Acres:		9.0				

STIPULATED TERMS & NEXT STEPS

This application is placed on the Unfunded List (Lack of AB 55 Loans) pursuant to the Board's action on March 11, 2009. This approval does not constitute a guarantee or commitment of future state funding.

The Applicant shall ensure that it is in compliance with all applicable laws, regulations and certifications it made on the program forms.

The Applicant is required to submit a signed Grant Agreement for the project prior to or concurrent with a valid Fund Release Authorization (Form SAB 50-05). Failure to submit an executed Grant Agreement and valid Form SAB 50-05 prior to the deadline shall result in the Apportionment being rescinded without further board action.

SAB Meeting:

April 23, 2025

APPLICANT DATA

Applicant: Santa Ana Unified PTN: **Application No:** 57/66670-00-066

66670 - 337 County: Orange

School Name: Raymond A. Villa Fundamental Intermediate

HISTORY	OF PRO	JECT FU	NDING	
	HISTORY	HISTORY OF PRO	HISTORY OF PROJECT FU	HISTORY OF PROJECT FUNDING

Accessibility Fire Grant

	Fund Code	Proposition		Previously Authorized	Authorized This Action	Unfunded Approval This Action
State Share						
Mod/Add. Grant Applicant Share	902-570	2	\$	\$	11,029,890.00	\$ 11,029,890.00
District Contribution					7,353,260.00	
Total			\$ _	0.00 \$	18,383,150.00	\$ 11,029,890.00
F dia Ca	D					

Funding Source: Proposition 2 Bonds/2024-Nov.

APPLICATION DA	TA
Type of Project:	Middle School

Pupils Assigned Under 50 Yrs:

7-8: 1320 Non-Severe: 20

\$ Base Grant - Under 50Yr 8,680,260.00 \$ **Fire Detection** 265,960.00 **Urban / Security / Impacted Site** 1,823,262.00 **Total State Share (60%)** 11,029,890.00 Applicant Share (40%) 7,353,260.00 **Total Project Cost** 18,383,150.00

PROGRAM GRANT DATA

\$

Recommended Acres: 24.9 **Existing Acres:** 10.45

STIPULATED TERMS & NEXT STEPS

The Applicant shall ensure that it is in compliance with all applicable laws, regulations and certifications it made on the program forms.

The Applicant is responsible for ensuring that the project is compliant with Prevailing Wage Monitoring and/or Labor Compliance Program requirements at the time construction contracts are executed and/or construction commenced.

This application is placed on the Unfunded List (Lack of AB 55 Loans) pursuant to the Board's action on March 11, 2009. This approval does not constitute a guarantee or commitment of future state funding.

The Applicant is required to submit a signed Grant Agreement for the project prior to or concurrent with a valid Fund Release Authorization (Form SAB 50-05). Failure to submit an executed Grant Agreement and valid Form SAB 50-05 prior to the deadline shall result in the Apportionment being rescinded without further board action.

260,408.00

ADDI		DATA
AFFL	ICAINI	UAIA

 Applicant:
 Desert Sands Unified
 PTN:
 67058 - 193

 Application No:
 57/67058-00-026
 County:
 Riverside

School Name: Truman (Harry S.) Elementary

		HISTORY OF	PRO	DJECT FUNDING				
	Fund Code	Proposition		Previously Authorized	Authorize This Actio			Unfunded Approval This Action
State Share Mod/Add. Grant Applicant Share	902-570	2	\$	\$	4,716,7	60.00	\$	4,716,760.00
District Contribution Total			\$ _	0.00	3,144,5 7,861,2		<u>\$</u>	4,716,760.00

Funding Source: Proposition 2 Bonds/2024-Nov.

APPLICATION DATA			PROGRAM GRANT DATA			
Type of Project:	Elemer	ntary School	Accessibility Fire Grant	\$	126,888.00	
Pupils Assigned Under 50 Yrs:	K-6:	636	Base Grant - Under 50Yr	\$	4,229,588.00	
Non-	Severe:	20	Fire Detection	\$	135,676.00	
	Severe:	7	Geographic Location	\$	224,608.00	
			Total State Share (60%)		4,716,760.00	
			Applicant Share (40%)		3,144,506.67	
			Total Project Cost	\$	7,861,266.67	
Recommended Acres		12 1				

Recommended Acres: 12.1 Existing Acres: 14.0

STIPULATED TERMS & NEXT STEPS

The Applicant shall ensure that it is in compliance with all applicable laws, regulations and certifications it made on the program forms.

The Applicant is required to submit a signed Grant Agreement for the project prior to or concurrent with a valid Fund Release Authorization (Form SAB 50-05). Failure to submit an executed Grant Agreement and valid Form SAB 50-05 prior to the deadline shall result in the Apportionment being rescinded without further board action.

The Applicant is responsible for ensuring that the project is compliant with Prevailing Wage Monitoring and/or Labor Compliance Program requirements at the time construction contracts are executed and/or construction commenced.

This application is placed on the Unfunded List (Lack of AB 55 Loans) pursuant to the Board's action on March 11, 2009. This approval does not constitute a guarantee or commitment of future state funding.

APPLICAN	41 11414	

Applicant: Chaffey Joint Union High

Application No: 57/67652-00-008

School Name:

Rancho Cucamonga High

PTN: County: 67652 - 157 San Bernardino

HISTORY OF PROJECT FUNDING							
	Fund Code	Proposition		Previously Authorized	Authorized This Action	Unfunded Approval This Action	
State Share Mod/Add. Grant Applicant Share	902-570	2	\$	\$	11,435,550.00 \$	11,435,550.00	
District Contribution					7,623,700.00	44 405 550 00	
Total Funding Source:	Proposition 2 Bor	nds/2024-Nov	. ^{\$} =	0.00 \$	19,059,250.00 \$	11,435,550.00	

APPLICATION DATA		PROGRAM GRANT DATA			
Type of Project:	High School	Accessibility Fire Grant	\$	281,418.00	
Pupils Assigned Under 50 Yrs:		Base Grant - Under 50Yr	\$	9,380,609.00	
9-12:	1118	Fire Detection	\$	220,214.00	
Non-Severe:	3	Urban / Security / Impacted Site	\$	1,553,309.00	
		Total State Share (60%)	1	11,435,550.00	
		Applicant Share (40%)		7,623,700.00	
		Total Project Cost	\$	19,059,250.00	
Recommended Acres:	70.5				
Existing Acres:	39.0				

STIPULATED TERMS & NEXT STEPS

The Applicant shall ensure that it is in compliance with all applicable laws, regulations and certifications it made on the program forms.

The Applicant is responsible for ensuring that the project is compliant with Prevailing Wage Monitoring and/or Labor Compliance Program requirements at the time construction contracts are executed and/or construction commenced.

This application is placed on the Unfunded List (Lack of AB 55 Loans) pursuant to the Board's action on March 11, 2009. This approval does not constitute a guarantee or commitment of future state funding.

The Applicant is required to submit a signed Grant Agreement for the project prior to or concurrent with a valid Fund Release Authorization (Form SAB 50-05). Failure to submit an executed Grant Agreement and valid Form SAB 50-05 prior to the deadline shall result in the Apportionment being rescinded without further board action.

۸D	DI	Γ	NT	D/	ATA	
AF	ᆫ	IUA	11 12 1	UF	4 I A	

Applicant:Natomas UnifiedPTN:75283 - 145Application No:50/75283-00-028County:SacramentoSchool Name:Heredia-ArriagaFiling Basis:District-wide

	Fund Code	Proposition	Previously Authorized		Authorized This Action	Unfunded Approval This Action
State Share						
NC/Add. Grant	902-500	2	\$	\$	14,589,390.36 \$	14,589,390.36
Applicant Share District Contribution					14,589,390.36	
Total			\$ 0.0	00 \$	29,178,780.72 \$	14,589,390.36

Funding Source: Proposition 2 Bonds/2024-Nov.

APPLICATION	DATA	PROGRAM GRANT DATA				
Type of Project:	Elementary School	2% of Appraised or Actual Value	\$	51,857.90		
Pupils Assigned:	K-6 : 600	Automatic Sprinkler System	\$	159,000.00		
Number of Classrooms:	24	Base Grant	\$	9,508,200.00		
Addition to Existing Site:	No	DTSC Fees	\$	3,515.96		
Master Plan Acres:	27.9	Fire Detection	\$	11,400.00		
Recommended Acres:	10.5	General Site	\$	1,096,120.00		
Existing Acres:	0.0	NC Site Acquisition	\$	1,296,447.50		
Proposed Acres:	19.98	Off Site	\$	226,890.00		
·		Service Site Development	\$	2,175,782.00		
		Utilities	\$	60,177.00		
		Total State Share (50%)		14,589,390.36		
		Applicant Share (50%)		14,589,390.36		
		Total Project Cost	\$	29,178,780.72		
	STIPULATED	TERMS & NEXT STEPS				

This application is placed on the Unfunded List (Lack of AB 55 Loans) pursuant to the Board's action on March 11, 2009. This approval does not constitute a guarantee or commitment of future state funding.

The Applicant is required to submit a signed Grant Agreement for the project prior to or concurrent with a valid Fund Release Authorization (Form SAB 50-05). Failure to submit an executed Grant Agreement and valid Form SAB 50-05 prior to the deadline shall result in the Apportionment being rescinded without further board action.

The Applicant shall ensure that it is in compliance with all applicable laws, regulations and certifications it made on the program forms.

School Name:

AP	DI I	$C\Delta$	NT	DΔ	TΔ
Δ	ГЫ	\sim			

Applicant: Los Nietos Elementary

Application No: 57/64758-00-010

Rancho Santa Gertrudes Elementary

PTN: County: 64758 - 39 Los Angeles

		HISTORY OF	PRO	OJECT FUNDING			
	Fund Code	Proposition		Previously Authorized		Authorized This Action	Unfunded Approval This Action
State Share Mod/Add. Grant Applicant Share	902-570	2	\$		\$	1,023,628.00 \$	1,023,628.00
District Contribution			e –	0.00	·	682,418.67 1 706 046 67 \$	1 023 628 00

Funding Source: Proposition 2 Bonds/2024-Nov.

APPLICATION	DATA		PROGRAM GRANT DATA			
Type of Project:	Elemer	ntary School	Accessibility Fire Grant	\$	26,703.00	
Pupils Assigned Under 50 Yrs:			Base Grant - Over 50Yr	\$	293,920.00	
	Severe:	31	Base Grant - Under 50Yr	\$	596,192.00	
			Small Size Project	\$	106,813.00	
Pupils Assigned Over 50 Yrs:			Total State Share (60%)		1,023,628.00	
	Severe:	11	Applicant Share (40%)		682,418.67	
			Total Project Cost	\$	1,706,046.67	
Recommended Acres:		8.3				
Existing Acres:		13.29				

STIPULATED TERMS & NEXT STEPS

This application is placed on the Unfunded List (Lack of AB 55 Loans) pursuant to the Board's action on March 11, 2009. This approval does not constitute a guarantee or commitment of future state funding.

The Applicant is required to submit a signed Grant Agreement for the project prior to or concurrent with a valid Fund Release Authorization (Form SAB 50-05). Failure to submit an executed Grant Agreement and valid Form SAB 50-05 prior to the deadline shall result in the Apportionment being rescinded without further board action.

The Applicant shall ensure that it is in compliance with all applicable laws, regulations and certifications it made on the program forms.

AP	DI I	$C\Delta$	NT	DΔ	TΔ
Δ	ГЫ	\sim			

 Applicant:
 Corona-Norco Unified
 PTN:
 67033 - 313

 Application No:
 57/67033-00-024
 County:
 Riverside

School Name: Washington (George) Elementary

	HISTORY OF PROJECT FUNDING							
	Fund Code	Proposition		Previously Authorized	Authorized This Action		Unfunded Approval This Action	
State Share								
Mod/Add. Grant	902-570	2	\$	\$	2,849,159.00	\$	2,849,159.00	
Applicant Share								
District Contribution					1,899,439.33			
Total			\$	0.00 \$	4,748,598.33	\$	2,849,159.00	
Funding Courses	Proposition 2 Pa	anda/2024 Nas	. =			-		

Funding Source: Proposition 2 Bonds/2024-Nov.

APPLICATION DATA			PROGRAM GRANT DATA			
Type of Project:	Elemer	ntary School	Accessibility Fire Grant	\$	81,154.00	
Pupils Assigned Under 50 Yrs:	K-6:	18	Base Grant - Over 50Yr	\$	2,377,774.00	
Non-	Severe:	17	Base Grant - Under 50Yr	\$	327,351.00	
			Fire Detection	\$	62,880.00	
Pupils Assigned Over 50 Yrs:	K-6:	192	Total State Share (60%)		2,849,159.00	
Non-	Severe:	43	Applicant Share (40%)		1,899,439.33	
			Total Project Cost	\$	4,748,598.33	
Recommended Acres:		14.0				
Existing Acres:		10.0				

STIPULATED TERMS & NEXT STEPS

This application is placed on the Unfunded List (Lack of AB 55 Loans) pursuant to the Board's action on March 11, 2009. This approval does not constitute a guarantee or commitment of future state funding.

The Applicant shall ensure that it is in compliance with all applicable laws, regulations and certifications it made on the program forms.

The Applicant is required to submit a signed Grant Agreement for the project prior to or concurrent with a valid Fund Release Authorization (Form SAB 50-05). Failure to submit an executed Grant Agreement and valid Form SAB 50-05 prior to the deadline shall result in the Apportionment being rescinded without further board action.

APPLICANT DATA

Applicant: Pacifica

PTN: 68932 - 37 57/68932-00-011 County: **Application No:** San Mateo

School Name: Ortega Elementary

HISTORY	OF PR	OJECT	FUNDING
---------	-------	-------	---------

	Fund Code	Proposition	Previously Authorized	Authorized This Action	Unfunded Approval This Action
State Share					
Mod/Add. Grant Applicant Share	902-570	2	\$ \$	771,035.00	\$ 771,035.00
District Contribution				514,023.33	
Total			\$ 0.00 \$	1,285,058.33	\$ 771,035.00

Funding Source: Proposition 2 Bonds/2024-Nov.

APPLICATION D	ATA		PROGRAM (RANT DATA	
Type of Project:	Elemen	tary School	Accessibility Fire Grant	\$	19,740.00
Pupils Assigned Under 50 Yrs:	K-6:	0	Base Grant - Over 50Yr	\$	658,008.00
Non-	Severe:	0	Fire Detection	\$	14,326.00
			Small Size Project	\$	78,961.00
Pupils Assigned Over 50 Yrs:	K-6:	38	Total State Share (60%)		771,035.00
Non-	Severe:	19	Applicant Share (40%)		514,023.33
			Total Project Cost	\$	1,285,058.33

Recommended Acres: 10.2 21.9 **Existing Acres:**

STIPULATED TERMS & NEXT STEPS

The Applicant shall ensure that it is in compliance with all applicable laws, regulations and certifications it made on the program forms.

The Applicant is required to submit a signed Grant Agreement for the project prior to or concurrent with a valid Fund Release Authorization (Form SAB 50-05). Failure to submit an executed Grant Agreement and valid Form SAB 50-05 prior to the deadline shall result in the Apportionment being rescinded without further board action.

The Applicant is responsible for ensuring that the project is compliant with Prevailing Wage Monitoring and/or Labor Compliance Program requirements at the time construction contracts are executed and/or construction commenced.

This application is placed on the Unfunded List (Lack of AB 55 Loans) pursuant to the Board's action on March 11, 2009. This approval does not constitute a guarantee or commitment of future state funding.

API	ol I	CAI	T I	DΔ.	ГΔ
\neg r		-	4 I	$\boldsymbol{\mathcal{L}}$. ~

Applicant:Natomas UnifiedPTN:75283 - 154Application No:57/75283-00-008County:SacramentoSchool Name:Natomas High

		HISTORY OF	PRO	DJECT FUNDING		
	Fund Code	Proposition		Previously Authorized	Authorized This Action	Unfunded Approval This Action
State Share						
Mod/Add. Grant Applicant Share	902-570	2	\$	\$	2,790,450.00	\$ 2,790,450.00
District Contribution					1,860,300.00	
Total			\$	0.00 \$	4,650,750.00	\$ 2,790,450.00
Funding Source:	Proposition 2 Bo	onds/2024-Nov	. =			

APPLICATION DAT	APPLICATION DATA			PROGRAM GRANT DATA			
Type of Project:		High School	Accessibility Fire Grant	\$	79,466.00		
Pupils Assigned Under 50 Yrs:			Base Grant - Under 50Yr	\$	2,648,852.00		
	9-12	317	Fire Detection	\$	62,132.00		
			Total State Share (60%)		2,790,450.00		
			Applicant Share (40%)		1,860,300.00		
			Total Project Cost	\$	4,650,750.00		
Recommended Acres:		36.0					
Existing Acres:		52.0					

STIPULATED TERMS & NEXT STEPS

This application is placed on the Unfunded List (Lack of AB 55 Loans) pursuant to the Board's action on March 11, 2009. This approval does not constitute a guarantee or commitment of future state funding.

The Applicant is required to submit a signed Grant Agreement for the project prior to or concurrent with a valid Fund Release Authorization (Form SAB 50-05). Failure to submit an executed Grant Agreement and valid Form SAB 50-05 prior to the deadline shall result in the Apportionment being rescinded without further board action.

The Applicant shall ensure that it is in compliance with all applicable laws, regulations and certifications it made on the program forms.

APPLICANT DATA

 Applicant:
 Fresno Unified
 PTN:
 62166 - 444

 Application No:
 57/62166-00-146
 County:
 Fresno

School Name: Jackson Elementary

		HISTORY OF	PRO	DJECT FUNDING			
	Fund Code	Proposition		Previously Authorized	Authorized This Action		Unfunded Approval This Action
State Share							
Mod/Add. Grant Applicant Share	902-570	2	\$	\$	3,308,043.00	\$	3,308,043.00
District Contribution					2,205,362.00		
Total			\$	0.00 \$	5,513,405.00	\$	3,308,043.00
Funding Source:	Proposition 2 Bo	nds/2024-Nov	. –			_	

APPLICATION DATA PROGRAM GRANT DATA Type of Project: Elementary School **Accessibility Fire Grant** 76,028.00 \$ \$ **Pupils Assigned Under 50 Yrs:** K-6: 420 Base Grant - Under 50Yr 2,534,280.00 \$ 82,320.00 **Fire Detection** Urban / Security / Impacted Site \$ 615,415.00 **Total State Share (60%)** 3,308,043.00 9.9 2,205,362.00 **Recommended Acres:** Applicant Share (40%) **Total Project Cost** 5,513,405.00 **Existing Acres:** 3.18

STIPULATED TERMS & NEXT STEPS

This application is placed on the Unfunded List (Lack of AB 55 Loans) pursuant to the Board's action on March 11, 2009. This approval does not constitute a guarantee or commitment of future state funding.

The Applicant is required to submit a signed Grant Agreement for the project prior to or concurrent with a valid Fund Release Authorization (Form SAB 50-05). Failure to submit an executed Grant Agreement and valid Form SAB 50-05 prior to the deadline shall result in the Apportionment being rescinded without further board action.

The Applicant shall ensure that it is in compliance with all applicable laws, regulations and certifications it made on the program forms.

Funding Source:

ΔΡ	PI I	ICA	NT	DA	ATA
AF		-		$\boldsymbol{\omega}_{F}$	11 A

Applicant:Riverside UnifiedPTN:67215 - 268Application No:50/67215-00-043County:RiversideSchool Name:Fremont ElementaryFiling Basis:District-wide

Proposition 2 Bonds/2024-Nov.

	HISTORY OF PROJECT FUNDING									
	Fund Code	Proposition		Previously Authorized		Authorized This Action	Unfunded Approval This Action			
State Share NC/Add. Grant Applicant Share District Contribution	902-500	2	\$		\$	3,809,272.00 \$ 3,809,272.00	3,809,272.00			
Total			\$	0.00) \$	7,618,544.00 \$	3,809,272.00			

APPLICATIO	ON DATA	PROGRAM GRANT DATA			
Type of Project: Elementary Sci		Automatic Sprinkler System	\$	53,681.00	
Pupils Assigned:	K-6 : 175	Base Grant	\$	3,160,391.00	
	Non-Severe: 13	Fire Detection	\$	4,053.00	
Number of Classrooms:	8	Service Site Development	\$	438,326.00	
Addition to Existing Site:	No	Small Size Project	\$	126,416.00	
Master Plan Acres:	10.7	Utilities	\$	26,405.00	
Recommended Acres:	10.7	Total State Share (50%)		3,809,272.00	
Existing Acres:	9.75	Applicant Share (50%)		3,809,272.00	
		Total Project Cost	\$	7,618,544.00	

STIPULATED TERMS & NEXT STEPS

This application is placed on the Unfunded List (Lack of AB 55 Loans) pursuant to the Board's action on March 11, 2009. This approval does not constitute a guarantee or commitment of future state funding.

The Applicant shall ensure that it is in compliance with all applicable laws, regulations and certifications it made on the program forms.

The Applicant is required to submit a signed Grant Agreement for the project prior to or concurrent with a valid Fund Release Authorization (Form SAB 50-05). Failure to submit an executed Grant Agreement and valid Form SAB 50-05 prior to the deadline shall result in the Apportionment being rescinded without further board action.

AP	PI I	CΔ	NT	DΔ.	ΤΔ
\neg		\sim		-	. ~

Applicant:Walnut Valley UnifiedPTN:73460 - 94Application No:57/73460-00-015County:Los AngelesSchool Name:Diamond Bar High

		HISTORY OF	PRO	DJECT FUNDING			
	Fund Code	Proposition		Previously Authorized	Authorized This Action		Unfunded Approval This Action
State Share							
Mod/Add. Grant	902-570	2	\$	\$	12,756,315.00	\$	12,756,315.00
Applicant Share							
District Contribution					8,504,210.00		
Total			\$ _	0.00 \$	21,260,525.00	\$	12,756,315.00
Funding Source:	Proposition 2 Bo	nds/2024-Nov	, =			_	

APPLICATION DATA		PROGRAM GRAM	NT DATA	
Type of Project:	High School	2 Stop Elevator	\$	161,215.00
Pupils Assigned Under 50 Yrs:		Accessibility Fire Grant	\$	307,008.00
9-12	1217	Base Grant - Under 50Yr	\$	10,233,587.00
Non-Severe:	5	Fire Detection	\$	240,342.00
		Urban / Security / Impacted Site	\$	1,814,163.00
		Total State Share (60%)		12,756,315.00
		Applicant Share (40%)		8,504,210.00
Recommended Acres:	60.8	Total Project Cost	\$	21,260,525.00
Existing Acres:	31.5			

STIPULATED TERMS & NEXT STEPS

This application is placed on the Unfunded List (Lack of AB 55 Loans) pursuant to the Board's action on March 11, 2009. This approval does not constitute a guarantee or commitment of future state funding.

The Applicant shall ensure that it is in compliance with all applicable laws, regulations and certifications it made on the program forms.

The Applicant is required to submit a signed Grant Agreement for the project prior to or concurrent with a valid Fund Release Authorization (Form SAB 50-05). Failure to submit an executed Grant Agreement and valid Form SAB 50-05 prior to the deadline shall result in the Apportionment being rescinded without further board action.

Applicant: Anaheim Union High PTN: 66431 - 120 57/66431-00-027 **Application No:** County: Orange

School Name: Sycamore Junior High

HISTORY	OF PRO	DJECT F	FUNDING
---------	--------	---------	---------

	Fund Code	Proposition		Previously Authorized	Authorized This Action	Unfunded Approval This Action
State Share						
Mod/Add. Grant Applicant Share	902-570	2	\$	\$	7,445,048.00	\$ 7,445,048.00
District Contribution					4,963,365.33	
Total			\$ _	0.00 \$	12,408,413.33	\$ 7,445,048.00

Funding Source: Proposition 2 Bonds/2024-Nov.

APPLICATION DATA								
Type of Project:	М	iddle School						
Pupils Assigned Under 50 Yrs:								
	7-8:	0						

0 Non-Severe: Severe: 1

Pupils Assigned Over 50 Yrs:

7-8: 54 Non-Severe:

> Severe: 4

642

19.9 Recommended Acres: **Existing Acres:** 21.99

PROGRAM GRANT DATA								
Accessibility Fire Grant	\$	203,485.00						
Base Grant - Over 50Yr	\$	6,763,616.00						
Base Grant - Under 50Yr	\$	19,232.00						
Fire Detection	\$	148,080.00						
Utilities	\$	310,635.00						
Total State Share (60%)		7,445,048.00						
Applicant Share (40%)		4,963,365.33						
Total Project Cost	\$	12,408,413.33						

STIPULATED TERMS & NEXT STEPS

The Applicant shall ensure that it is in compliance with all applicable laws, regulations and certifications it made on the program forms.

The Applicant is required to submit a signed Grant Agreement for the project prior to or concurrent with a valid Fund Release Authorization (Form SAB 50-05). Failure to submit an executed Grant Agreement and valid Form SAB 50-05 prior to the deadline shall result in the Apportionment being rescinded without further board action.

The Applicant is responsible for ensuring that the project is compliant with Prevailing Wage Monitoring and/or Labor Compliance Program requirements at the time construction contracts are executed and/or construction commenced.

This application is placed on the Unfunded List (Lack of AB 55 Loans) pursuant to the Board's action on March 11, 2009. This approval does not constitute a guarantee or commitment of future state funding.

APPLICANT DATA

 Applicant:
 Irvine Unified
 PTN:
 73650 - 285

 Application No:
 50/73650-01-002
 County:
 Orange

School Name: Oak Creek Elementary Filing Basis: HSAA 01 - Woodbridge

HISTORY	OF PRO	JECT	FUNDING
---------	--------	------	---------

	Fund Code	Proposition		Previously Authorized		Authorized This Action	Unfunded Approval This Action
State Share							
NC/Add. Grant	902-500	2	\$		\$	228,102.00 \$	228,102.00
Applicant Share							
District Contribution						228,102.00	
Total			\$		0.00 \$	456,204.00 \$	228,102.00
Francisco Correct	D	0 Danda/0004	=			· -	,

Funding Source: Proposition 2 Bonds/2024-Nov.

APPLICATION	DATA	PROGRAM GRANT DATA		
Type of Project:	Elementary School	Automatic Sprinkler System	\$	2,385.00
Pupils Assigned:	K-6: 9	Base Grant	\$	142,623.00
Number of Classrooms:	1	Fire Detection	\$	171.00
Addition to Existing Site:	No	Service Site Development	\$	54,237.00
Master Plan Acres:	13.8	Small Size Project	\$	17,115.00
Recommended Acres:	9.5	Utilities	\$	11,571.00
Existing Acres:	9.28	Total State Share (50%)		228,102.00
Proposed Acres:	0.0	Applicant Share (50%)		228,102.00
		Total Project Cost	\$	456,204.00

STIPULATED TERMS & NEXT STEPS

The Applicant shall ensure that it is in compliance with all applicable laws, regulations and certifications it made on the program forms.

The Applicant is responsible for ensuring that the project is compliant with Prevailing Wage Monitoring and/or Labor Compliance Program requirements at the time construction contracts are executed and/or construction commenced.

This application is placed on the Unfunded List (Lack of AB 55 Loans) pursuant to the Board's action on March 11, 2009. This approval does not constitute a guarantee or commitment of future state funding.

The Applicant is required to submit a signed Grant Agreement for the project prior to or concurrent with a valid Fund Release Authorization (Form SAB 50-05). Failure to submit an executed Grant Agreement and valid Form SAB 50-05 prior to the deadline shall result in the Apportionment being rescinded without further board action.

SAB Meeting:

April 23, 2025

APPLICANT DATA

Applicant: Lowell Joint Elementary

PTN: 64766 - 15 **Application No:** 57/64766-00-005 County: Los Angeles

School Name: Meadow Green Elementary (Lh,Rs

	Fund Code	Proposition		Previously Authorized	Authorized This Action	Unfunded Approval This Action
State Share						
Mod/Add. Grant	902-570	2	\$	\$	4,565,954.00	\$ 4,565,954.00
Applicant Share						
District Contribution					3,043,969.33	
Total			\$ _	0.00 \$	7,609,923.33	\$ 4,565,954.00

Funding Source: Proposition 2 Bonds/2024-Nov.

APPLICATION D	AIA	
Type of Project:	Elemer	ntary School
Pupils Assigned Under 50 Yrs:	K-6:	116
Non-	Severe:	6

1 Severe:

Pupils Assigned Over 50 Yrs: 371 K-6:

Non-Severe: 19

7 Severe:

Recommended Acres: 9.9 **Existing Acres:** 9.89

PROGRAM GRANT DATA								
Accessibility Fire Grant	\$	132,989.00						
Base Grant - Over 50Yr	\$	3,636,587.00						
Base Grant - Under 50Yr	\$	796,378.00						
Total State Share (60%)		4,565,954.00						
Applicant Share (40%)		3,043,969.33						
Total Project Cost	\$	7,609,923.33						

STIPULATED TERMS & NEXT STEPS

This application is placed on the Unfunded List (Lack of AB 55 Loans) pursuant to the Board's action on March 11, 2009. This approval does not constitute a guarantee or commitment of future state funding.

The Applicant is required to submit a signed Grant Agreement for the project prior to or concurrent with a valid Fund Release Authorization (Form SAB 50-05). Failure to submit an executed Grant Agreement and valid Form SAB 50-05 prior to the deadline shall result in the Apportionment being rescinded without further board action.

The Applicant is responsible for ensuring that the project is compliant with Prevailing Wage Monitoring and/or Labor Compliance Program requirements at the time construction contracts are executed and/or construction commenced.

The Applicant shall ensure that it is in compliance with all applicable laws, regulations and certifications it made on the program forms.

AP	DI I	CA	NT	ח	ΛTΛ	
Δ	ГЫ			$\boldsymbol{\nu}$	~ I ~	

Applicant:Redding ElementaryPTN:70110 - 43Application No:57/70110-00-010County:Shasta

School Name: Bonny View Elementary

HISTORY OF PROJECT FUNDING							
	Fund Code	Proposition		Previously Authorized	Authorized This Action		Unfunded Approval This Action
State Share Mod/Add. Grant Applicant Share	902-570	2	\$	\$	1,831,038	.00 \$	1,831,038.00
District Contribution					1,220,692		
Total			\$ =	0.00 \$	3,051,730	.00 \$	1,831,038.00

Funding Source: Proposition 2 Bonds/2024-Nov.

APPLICATION DATA			PROGRAM GRANT DATA			
Type of Project:	Elemer	ntary School	Accessibility Fire Grant	\$	51,721.00	
Pupils Assigned Under 50 Yrs:	K-6:	258	Base Grant - Under 50Yr	\$	1,724,043.00	
Non-S	Severe:	13	Fire Detection	\$	55,274.00	
			Total State Share (60%)		1,831,038.00	
			Applicant Share (40%)		1,220,692.00	
			Total Project Cost	\$	3,051,730.00	
Recommended Acres:		5.7				

Recommended Acres: 5.7
Existing Acres: 11.2

STIPULATED TERMS & NEXT STEPS

This application is placed on the Unfunded List (Lack of AB 55 Loans) pursuant to the Board's action on March 11, 2009. This approval does not constitute a guarantee or commitment of future state funding.

The Applicant is required to submit a signed Grant Agreement for the project prior to or concurrent with a valid Fund Release Authorization (Form SAB 50-05). Failure to submit an executed Grant Agreement and valid Form SAB 50-05 prior to the deadline shall result in the Apportionment being rescinded without further board action.

The Applicant is responsible for ensuring that the project is compliant with Prevailing Wage Monitoring and/or Labor Compliance Program requirements at the time construction contracts are executed and/or construction commenced.

The Applicant shall ensure that it is in compliance with all applicable laws, regulations and certifications it made on the program forms.

REPORT OF THE EXECUTIVE OFFICER State Allocation Board Meeting, April 23, 2025

FACILITY HARDSHIP / REHABILITATION PROGRAM

SCHOOL DISTRICT DATA

School District: Rowland Unified
Application Number: 51/73452-00-001
Total District Enrollment: 13,052

County: Los Angeles

School Name: Nogales High Project Grade Level: 9-12 Financial Hardship: No

TYPE OF REQUEST

State Allocation Board (Board) for placement on the Unfunded List (Lack of AB 55 Loans) for a School Facility Program (SFP) Facility Hardship Program (FHP) Replacement project.

Total Project Cost: \$5,866,914.00 Cost to the State: \$2,933,457.00

DESCRIPTION

DESCRIPTION OF HEALTH AND SAFETY THREAT

A structural evaluation of Building F on the Nogales High Site, prepared by Hohbach-Lewin, Inc., Structural and Civil Engineers, and dated April 8, 2020, reported several structural deficiencies including signs of structural distress and foundation settlement, significant cracks and distortion of the interior floor slab in several locations, and exterior walks that appear to be sloping excessively away from the building, apparently due to differential settlement, as well as a potential stability deficiency in the supporting brick walls. The report notes that the differential settlement causes internal stresses in the framing and foundations of the building that may lead to excessive stress and displacement and even collapse during strong earthquakes. It concludes that the cost to retrofit the building would be excessive and that the end result would still not meet current building standards. A supplemental geotechnical investigation prepared by Harrington Geotechnical Engineering, Inc., dated March 15, 2022, also concludes that the rehabilitation of the existing Building F is not feasible from a geotechnical engineering standpoint.

SCOPE OF PROJECT

The scope of this project includes the demolition of Building F and the construction of a new classroom and shower/locker room building.

The plan set for this project includes work beyond the scope of this FHP Replacement application and is associated with SFP modernization application 57/73452-00-035 as well as a net gain of 1,544 square feet. Therefore, the grants provided in this application are limited to the replacement square footage eligible for FHP funding.

STATUS OF SCHOOL SITE

The District awarded the construction contract for this project in May 2024 and the Notice to Proceed has been issued. Construction of the new building is expected to be complete no later than January 2026. The District received the hazards assessment for the demolition of Building F in December of 2024 and expects to contract for demolition in 2025.

QUALIFYING CRITERIA

GOVERNMENT/STATE LEVEL OCCURENCE

In a letter dated July 18, 2023, DSA provided concurrence that Building F in its current condition is a health and safety risk to those using the building and that repair and rehabilitation of Building F is not feasible.

Staff Supports the District's Request: Yes

SITE VISIT COMPLETED BY STAFF

Staff accepted detailed reports from an industry specialist and photographs in lieu of a site visit.

AUTHORITY

See Attachment A

RECOMMENDATIONS

- 1. Approve the District's request for an unfunded approval for Replacement funding for the replacement of Building F at the Nogales High School site, pursuant to SFP Regulation Section 1859.82.1(b) as shown on Attachment B.
- 2. Provide that the District's Modernization eligibility will be reset for Building F to the date of Apportionment for this project.

ATTACHMENT A

AUTHORITY

Facility Hardship Program - Replacement Project

SFP Regulation Section 1859.82 states, "A school district may apply for Facility Hardship, including Seismic Mitigation, Program assistance in cases of extraordinary circumstances that have caused an imminent health and safety threat."

SFP Regulation Section 1859.82.1 states that "a district is eligible for Facility Hardship funding to repair, replace, or construct School Buildings or related required components that are currently causing a health and safety threat to the students and/or staff. Projects solely to replace components that have reached the end of their useful life, perform routine maintenance or repair, issues resulting from the deferment of routine maintenance or repair, lack of current code compliance, or the addition of components that were not previously existing, do not meet the qualifying criteria of the program. However, this work may be incorporated into a qualifying Facility Hardship application if it is required to be completed to gain DSA approval."

SFP Regulation Section 1859.82.1(b) states in part, "To qualify for replacement funding for School Buildings, the district must submit an Approved Application for funding and either (1) or (2) below:

- (1) For School Buildings that are lost, destroyed, or unable to be repaired, ...
- (2) For permanent School Buildings where the cost to rehabilitate the School Building(s) exceeds 50 percent of the Current Replacement Cost, or for Portable Classrooms where the cost to rehabilitate exceeds the Portable Classroom Replacement Grant or Portable Toilet Replacement Grant...."

SFP Regulation Section 1859.82.1(b) further states, "If the district qualifies to replace some but not all School Buildings on the project site, funding will be based on the Square Footage of the School Buildings replaced and is capped by the lesser of the amount provided in accordance to the chart below...:"

ATTACHMENT A

Facility	Elementary	Middle School	High School
	School Pupils	Pupils	Pupils
Multi-Purpose (includes food service)	5.3 sq. ft. per	5.3 sq. ft. per	6.3 sq. ft. per
	pupil minimum	pupil minimum	pupil minimum
	4,000 sq. ft.	5,000 sq. ft.	8,200 sq. ft.
Toilet	3 sq. ft. per	4 sq. ft. per pupil	5 sq. ft. per pupil
	pupil minimum	minimum 300 sq.	minimum 300 sq.
	300 sq. ft.	ft.	ft.
Gymnasium (includes shower/locker area)	N/A	12.9 sq. ft. per pupil minimum 6,828 sq. ft. maximum 16,000 sq. ft.	15.3 sq. ft. per pupil minimum 8,380 sq. ft. maximum 18,000 sq. ft.
School Administration	3 sq. ft. per	3 sq. ft. per pupil	4 sq. ft. per pupil
	pupil minimum	minimum 600 sq.	minimum 800 sq.
	600 sq. ft.	ft.	ft.
Library/Media Center	2.3 sq. ft. per	3.3 sq. ft. per	4.3 sq. ft. per
	pupil plus 600	pupil plus 600	pupil plus 600
	sq. ft.,	sq. ft.	sq. ft.
	minimum 960	minimum 960 sq.	minimum 960 sq.
	sq. ft.	ft.	ft.
Kindergarten Classrooms (including Transitional Kindergarten)	1,350 sq. ft. for each replacement classroom.	NA	NA
Classrooms (1 st -12 th grade)	960 sq. ft. for each replacement classroom	960 sq. ft. for each replacement classroom	960 sq. ft. for each replacement classroom
Computer instructional support area, Industrial and Technology/Education Laboratory	960 sq. ft. for each replacement classroom.	960 sq. ft. for each replacement classroom.	960 sq. ft. for each replacement classroom.
Laboratory Classrooms (including science and consumer home economics. (Does not include Industrial and Technology/Education Laboratory)	1,300 sq. ft. for each replacement classroom.	1,300 sq. ft. for each replacement classroom.	1,300 sq. ft. for each replacement classroom.

SFP Regulation Section 1859.82.1(f) states that "Districts that qualify for Financial Hardship assistance may file an application for design funding, site funding, and determination of program eligibility in advance of construction funding."

ATTACHMENT A

SFP Regulation Section 1859.82.1(f) further states in part:

. . .

- (5) The district is required to submit an Approved Application for funding and an updated Form SAB 58-01 for projects funded in accordance to 1859.82.1(c) or site development worksheet for projects funded in accordance
- to 1859.82.1(b), that reflects the final approved drawings for the project within:
- (A) 18 months from the date of Apportionment if the project scope will be for repair or replacement on the same site.
- (B) 24 months from the date of Apportionment if the project scope is for the replacement of School Building(s) which will be located on a replacement site.
- (6) If the district does not submit the Approved Application for funding within the timelines required by Section (2) above, the application will be reduced to eligible costs incurred.
- (7) Upon receipt of the Approved Application, the application will be reviewed for conformance with all program laws and regulations.

SAB Meeting: April 23, 2025 Facility Hardship Replacement - Adjusted Grant

APPLICANT DATA						
Applicant:	Rowland Unified		PTN:	73452 - 180		
Application No:	51/73452-00-001		County:	Los Angeles		
School Name:	Nogales High		Filing Basis:	District-wide		
HISTORY OF PROJECT FUNDING						

	Fund Code	Proposition		Previously Authorized		Authorized This Action	Unfunded Approval This Action
State Share							
Facility Hardship Grant	902-500	2	\$		\$	2,933,457.00 \$	2,933,457.00
Applicant Share							
District Contribution						2,933,457.00	
Total			\$	0.00	\$	5,866,914.00 \$	2,933,457.00
Funding Source: Propos	sition 2 Bond	ls/2024-Nov.	=		-		

APPLICATION DATA		PROGRAM GRANT DATA				
Type of Project:	High School	Facility Hardship Replacement Other	\$	2,409,160.00		
		Facility Hardship Replacement Toilets	\$	102,054.00		
Number of Classrooms:	6	Service Site Development	\$	290,954.00		
Addition to Existing Site:	No	Small Size Project	\$	100,449.00		
Recommended Acres:	47.0	Utilities	\$	30,840.00		
Existing Acres:	42.0	Total State Share (50%)	_	2,933,457.00		
Fac. Hardship Replacement	219.00	Applicant Share (50%)		2,933,457.00		
Toilet (sq. ft.):		Total Project Cost	\$	5,866,914.00		
Fac. Hardship Replacement	9,266.00					

Other (sq.ft.):

STIPULATED TERMS & NEXT STEPS

The Applicant shall ensure that it is in compliance with all applicable laws, regulations and certifications it made on the program forms.

The Applicant is required to submit a signed Grant Agreement for the project prior to or concurrent with a valid Fund Release Authorization (Form SAB 50-05). Failure to submit an executed Grant Agreement and valid Form SAB 50-05 prior to the deadline shall result in the Apportionment being rescinded without further board action.

The Applicant is responsible for ensuring that the project is compliant with Prevailing Wage Monitoring and/or Labor Compliance Program requirements at the time construction contracts are executed and/or construction commenced.

This application is placed on the Unfunded List (Lack of AB 55 Loans) pursuant to the Board's action on March 11, 2009. This approval does not constitute a guarantee or commitment of future state funding.

FACILITY HARDSHIP / REHABILITATION PROGRAM

SCHOOL DISTRICT DATA

School District: <u>Dunsmuir Joint Union High</u>

Application Number: <u>51/70250-00-001</u> Total District Enrollment: 65

County: Siskiyou

School Name: <u>Dunsmuir High</u> Project Grade Level: <u>9-12</u> Financial Hardship: No

TYPE OF REQUEST

State Allocation Board (Board) Apportionment for a School Facility Program (SFP) Facility Hardship Program (FHP) Replacement project.

Total Project Cost: \$2,942,304.00 Cost to the State: \$1,471,152.00

DESCRIPTION

DESCRIPTION OF HEALTH AND SAFETY THREAT

A structural evaluation report conducted by Nichols, Melberg & Rossetto Architects, dated September 10, 2024, identifies several structural deficiencies in the Gymnasium Court Building located at the Dunsmuir High School site. The report states that in February 2023, an extremely heavy snowfall event caused severe damage to the gymnasium roof trusses as well as additional damage and splitting of the ceiling. The report also notes that the bottom chord of all the trusses was split and concluded that the entire roof structure needed replacement. The compromised structural integrity of the roof system presented an imminent health and safety threat to occupants of the building. The building qualifies for FHP based on the qualifying criteria in Education Code Section 17075.10 and SFP Regulation Section 1859.82.1.

SCOPE OF PROJECT

Mitigation work consists of replacement of the entire roof system of the Gymnasium Court Building. This includes the removal of the existing truss/roof system and replacement with standard double thick, metal plate connected wood trusses at 16-inch on center. The initial project scope of replacing the damaged roof structure also triggered several additional scope items including hazardous material abatement, shoring, accessibility upgrades, and dry rot repair.

STATUS OF SCHOOL SITE

The District received plan approval for this project from the Division of the State Architect (DSA) on February 9, 2024. The District entered into construction contracts for the repair work in April 2024, and the project is ongoing. The required access compliance work is planning to be bid and completed over the coming year.

QUALIFYING CRITERIA

GOVERNMENT/STATE LEVEL CONCURRENCE

The DSA has provided written concurrence that supports the industry specialist's findings and recommended work to mitigate the health and safety threat.

Staff Supports the District's Request: Yes

SITE VISIT COMPLETED BY STAFF

Staff accepted detailed reports from an industry specialist and photographs in lieu of a site visit.

<u>AUTHORITY</u>

See Attachment A

RECOMMENDATIONS

- 1. Approve the District's request for an unfunded approval for Replacement funding for the replacement of the Gymnasium Court Building at Dunsmuir High School site, pursuant to SFP Regulation Section 1859.82.1(b) as shown on Attachment B.
- 2. Provide that the District's Modernization eligibility will be reset for the Gymnasium Court Building of the Gymnasium Complex.
- 3. Approve the District's request with an allowance to make a Local Funding Adjustment pursuant to Education Code Sections 17070.59 and 17072.30 at the next available Board meeting.
- 4. Approve the District's request with the condition that the District submits a five-year school facilities master plan, or an updated five-year school facilities master plan, approved by the governing board of the District within 18 months of funds being released for this application, or by the time of submittal of the 100 percent complete Expenditure Report (Form SAB 50-06), whichever occurs first pursuant to Education Code Section 17070.54 and Board policy adopted on December 3, 2024.

<u>AUTHORITY</u>

Facility Hardship Program – Replacement Project

(as of August 31, 2020)

Education Code (EC) Section 17075.10(a) states:

A school district may apply for hardship assistance in cases of extraordinary circumstances. Extraordinary circumstances may include, but are not limited to, the need to repair, reconstruct, or replace the most vulnerable school facilities that are identified as a Category 2 building, as defined in the report submitted pursuant to Section 17317, determined by the department to pose an unacceptable risk of injury to its occupants in the event of a seismic event.

SFP Regulation Section 1859.82 states, "A school district may apply for Facility Hardship, including Seismic Mitigation, Program assistance in cases of extraordinary circumstances that have caused an imminent health and safety threat."

SFP Regulation Section 1859.82.1 states that "a district is eligible for Facility Hardship funding to repair, replace, or construct School Buildings or related required components that are currently causing a health and safety threat to the students and/or staff. Projects solely to replace components that have reached the end of their useful life, perform routine maintenance or repair, issues resulting from the deferment of routine maintenance or repair, lack of current code compliance, or the addition of components that were not previously existing, do not meet the qualifying criteria of the program. However, this work may be incorporated into a qualifying Facility Hardship application if it is required to be completed to gain DSA approval."

SFP Regulation Section 1859.82.1(b) states in part, "To qualify for replacement funding for School Buildings, the district must submit an Approved Application for funding and either (1) or (2) below:

- (1) For School Buildings that are lost, destroyed, or unable to be repaired, ...
- (2) For permanent School Buildings where the cost to rehabilitate the School Building(s) exceeds 50 percent of the Current Replacement Cost, or for Portable Classrooms where the cost to rehabilitate exceeds the Portable Classroom Replacement Grant or Portable Toilet Replacement Grant...."

SFP Regulation Section 1859.82.1(b) further states, "If the district qualifies to replace some but not all School Buildings on the project site, funding will be based on the Square Footage of the School Buildings replaced and is capped by the lesser of the amount provided in accordance to the chart below...:"

Facility	Elementary	Middle School	High School
	School Pupils	Pupils	Pupils
Multi-Purpose (includes food service)	5.3 sq. ft. per	5.3 sq. ft. per	6.3 sq. ft. per
	pupil minimum	pupil minimum	pupil minimum
	4,000 sq. ft.	5,000 sq. ft.	8,200 sq. ft.
Toilet	3 sq. ft. per	4 sq. ft. per pupil	5 sq. ft. per pupil
	pupil minimum	minimum 300 sq.	minimum 300 sq.
	300 sq. ft.	ft.	ft.
Gymnasium (includes shower/locker area)	N/A	12.9 sq. ft. per pupil minimum 6,828 sq. ft. maximum 16,000 sq. ft.	15.3 sq. ft. per pupil minimum 8,380 sq. ft. maximum 18,000 sq. ft.
School Administration	3 sq. ft. per	3 sq. ft. per pupil	4 sq. ft. per pupil
	pupil minimum	minimum 600 sq.	minimum 800 sq.
	600 sq. ft.	ft.	ft.
Library/Media Center	2.3 sq. ft. per	3.3 sq. ft. per	4.3 sq. ft. per
	pupil plus 600	pupil plus 600	pupil plus 600
	sq. ft.,	sq. ft.	sq. ft.
	minimum 960	minimum 960 sq.	minimum 960 sq.
	sq. ft.	ft.	ft.
Kindergarten Classrooms (including Transitional Kindergarten)	1,350 sq. ft. for each replacement classroom.	NA	NA
Classrooms (1 st -12 th grade)	960 sq. ft. for each replacement classroom	960 sq. ft. for each replacement classroom	960 sq. ft. for each replacement classroom
Computer instructional support area, Industrial and Technology/Education Laboratory Laboratory Classrooms	960 sq. ft. for each replacement classroom. 1,300 sq. ft. for	960 sq. ft. for each replacement classroom. 1,300 sq. ft. for	960 sq. ft. for each replacement classroom.
(including science and consumer home economics. (Does not include Industrial and Technology/Education Laboratory)	each	each	each
	replacement	replacement	replacement
	classroom.	classroom.	classroom.

SFP Regulation Section 1859.82.1(f) states that "Districts that qualify for Financial Hardship assistance may file an application for design funding, site funding, and determination of program eligibility in advance of construction funding."

SFP Regulation Section 1859.82.1(f) further states, "(5) The district is required to submit an Approved Application for funding and an updated Form SAB 58-01 for projects funded in accordance to 1859.82.1(c) or site development worksheet for projects funded in accordance to 1859.82.1(b), that reflects the final approved drawings for the project within:

- (A) 18 months from the date of Apportionment if the project scope will be for repair or replacement on the same site.
- (B) 24 months from the date of Apportionment if the project scope is for the replacement of School Building(s) which will be located on a replacement site.
- (6) If the district does not submit the Approved Application for funding within the timelines required by Section (2) above, the application will be reduced to eligible costs incurred.
- (7) Upon receipt of the Approved Application, the application will be reviewed for conformance with all program laws and regulations."

SAB Meeting: April 23, 2025 Facility Hardship Replacement - Adjusted Grant

ΔΙ	DD	1 14	$\cap \Delta$	NIT	ם ד	Δ٦	ГΑ
A	-		-	17 1	···	\boldsymbol{H}	_

Applicant:Dunsmuir Joint Union HighPTN:70250 - 4Application No:51/70250-00-001County:SiskiyouSchool Name:Dunsmuir HighFiling Basis:District-wide

HISTORY OF PROJECT FUNDING

						Unfunded
	Fund	Proposition	Previously		Authorized	Approval
	Code		Authorized		This Action	This Action
State Share						
Facility Hardship Grant	902-500	2	\$	\$	1,471,152.00 \$	1,471,152.00
Applicant Share						
District Contribution					1,471,152.00	
Total			\$ 0.00	\$	2,942,304.00 \$	1,471,152.00
Funding Source: Propos	sition 2 Bond	1e/2024-Nov		=		

Funding Source: Proposition 2 Bonds/2024-Nov.

APPLICATION DA	TA	PROGRAM GRANT DA	ATA	
Type of Project:	High School	Facility Hardship Replacement Other	\$	1,461,460.00
		Project Assistance	\$	9,692.00
Addition to Existing Site:	No	Total State Share (50%)	_	1,471,152.00
Recommended Acres:	19.2	Applicant Share (50%)		1,471,152.00
Existing Acres:	5.0	Total Project Cost	\$	2,942,304.00
Geographic Location:	5		_	
Fac. Hardship Replacement	t 0.00			

Toilet (sq. ft.):

Fac. Hardship Replacement 5,621.00

Other (sq.ft.):

STIPULATED TERMS & NEXT STEPS

The Applicant shall ensure that it is in compliance with all applicable laws, regulations and certifications it made on the program forms.

The Applicant is responsible for ensuring that the project is compliant with Prevailing Wage Monitoring and/or Labor Compliance Program requirements at the time construction contracts are executed and/or construction commenced.

This application is placed on the Unfunded List (Lack of AB 55 Loans) pursuant to the Board's action on March 11, 2009. This approval does not constitute a guarantee or commitment of future state funding.

The Applicant is required to submit a signed Grant Agreement for the project prior to or concurrent with a valid Fund Release Authorization (Form SAB 50-05). Failure to submit an executed Grant Agreement and valid Form SAB 50-05 prior to the deadline shall result in the Apportionment being rescinded without further board action.

This application is approved with an allowance to make a Local Funding Adjustment pursuant to Education Code Sections 17070.59 and 17072.30 at the next available Board meeting.

This application is approved with the condition that the District submits a five-year school facilities master plan, or an updated five-year school facilities master plan, approved by the governing board of the District within 18 months of funds being released for this application, or by the time of submittal of the 100 percent complete Expenditure Report (Form SAB 50-06), whichever occurs first pursuant to Education Code Section 17070.54 and Board policy adopted on December 3, 2024.

FACILITY HARDSHIP / REHABILITATION PROGRAM

SCHOOL DISTRICT DATA

School District: <u>Buellton Union Elementary</u> Application Number: 58/69138-00-001

Total District Enrollment: 545

County: Santa Barbara

School Name: <u>Jonata Middle</u> Project Grade Level: <u>6-8</u> Financial Hardship: <u>No</u>

TYPE OF REQUEST

State Allocation Board (Board) approval for placement on the Unfunded List (Lack of AB 55 Loans) for a School Facility Program (SFP) Facility Hardship Program rehabilitation project.

Total Project Cost: \$ 183,088.00 Cost to the State: \$ 109,853.00

DESCRIPTION

DESCRIPTION OF HEALTH AND SAFETY THREAT

A structural evaluation by NineteenSix Architects and Engineers, dated May 3, 2024, finds issues with the covered walkways at 6 locations in the central area of the Jonata Middle campus. The findings include deterioration of the walkway beams supported by cantilever beams at numerous locations, including end connections and also along the spans and delamination and loss of cross-section that appears to have been caused by a combination of pest infestation, dry rot, and water exposure. The report states that the current condition of the framing could lead to collapse of the walkway roofs and therefore poses an imminent health and safety threat to students and staff.

SCOPE OF PROJECT

The minimum work necessary to mitigate the health and safety threat includes shoring adjacent roof framing and replacing the damaged beams with exterior grade glue-laminated wood beams.

STATUS OF SCHOOL SITE

The project has been completed.

QUALIFYING CRITERIA

GOVERNMENT/STATE LEVEL CONCURRENCE

The Division of the State Architect has provided written concurrence that the conditions detailed in the industry specialist's report pose a threat to the health and safety of students and must be corrected and that the work included in the approved project plans is the minimum work necessary to mitigate the identified issues.

Staff Supports the District's Request: Yes

SITE VISIT COMPLETED BY STAFF

Staff accepted a detailed report and photographs from an industry specialist in lieu of a site visit.

<u>AUTHORITY</u>

See Attachment A

RECOMMENDATIONS

- 1. Approve the District's request for an unfunded approval to rehabilitate the covered walkways on the Jonata Middle campus, pursuant to SFP Regulation Section 1859.82.1 and as shown on Attachment B.
- 2. Approve the District's request with an allowance to make a Local Funding Adjustment pursuant to Education Code Sections 17070.59 and 17074.16 at the next available Board meeting.
- 3. Approve the District's request with the condition that the District submits a five-year school facilities master plan, or an updated five-year school facilities master plan, approved by the governing board of the District within 18 months of funds being released for this application, or by the time of submittal of the 100 percent complete Expenditure Report (Form SAB 50-06), whichever occurs first pursuant to Education Code Section 17070.54 and Board policy adopted on December 3, 2024.

<u>AUTHORITY</u>

Facility Hardship Program – Rehabilitation Projects

(as of August 31, 2020)

Education Code (EC) Section 17075.10(a) states:

A school district may apply for hardship assistance in cases of extraordinary circumstances. Extraordinary circumstances may include, but are not limited to, the need to repair, reconstruct, or replace the most vulnerable school facilities that are identified as a Category 2 building, as defined in the report submitted pursuant to Section 17317, determined by the department to pose an unacceptable risk of injury to its occupants in the event of a seismic event.

SFP Regulation Section 1859.82 states, "A school district may apply for Facility Hardship, including Seismic Mitigation, Program assistance in cases of extraordinary circumstances that have caused an imminent health and safety threat."

SFP Regulation Section 1859.82.1 states that "a district is eligible for Facility Hardship funding to repair, replace, or construct School Buildings or related required components that are currently causing a health and safety threat to the students and/or staff. Projects solely to replace components that have reached the end of their useful life, perform routine maintenance or repair, issues resulting from the deferment of routine maintenance or repair, lack of current code compliance, or the addition of components that were not previously existing, do not meet the qualifying criteria of the program. However, this work may be incorporated into a qualifying Facility Hardship application if it is required to be completed to gain DSA approval."

SFP Regulation Section 1859.82.1(c) states,

Districts may qualify for funding to rehabilitate their School Buildings, components of School Buildings, or school site conditions. Factors to be considered by the Board may include (1) or (2) below:

- (1) School Buildings where the minimum cost to mitigate the health and safety threat and remain in the School Building is 50 percent or less of the Current Replacement Cost.
- (2) Components of the School Buildings or school sites conditions are causing a health and safety threat to students and/or staff.

SAB Meeting: April 23, 2025 ATTACHMENT B Facility Hardship Rehabilitation - Adjusted Grant

APPLICANT DATA

Applicant: Buellton Union Elementary

58/69138-00-001

School Name: Jonata Middle

Application No:

PTN: 69138 - 11

County: Santa Barbara

HISTORY OF PROJECT FUNDING

	Fund Code	Proposition	·	Previously Authorized		Authorized This Action	Unfunded Approval This Action
State Share							
Facility Hardship Grant	902-570	2	\$		\$	109,853.00 \$	109,853.00
Applicant Share							
District Contribution						73,235.00	
Total			\$ _	0.00	\$_	183,088.00 \$	109,853.00
Eunding Course	Droposition 2 Bo	ndo/2024 Nov	=		=		

Funding Source: Proposition 2 Bonds/2024-Nov

APPLICATION DATA		PROGRAM GR	ANT DATA	
Type of Project:	Middle School	Rehabilitation	\$	104,683.00
		Project Assistance	\$	5,170.00
		Total State Share (60%)		109,853.00
Recommended Acres:	6.7	Applicant Share (40%)		73,235.00
Existing Acres:	8.8	Total Project Cost	\$	183,088.00

STIPULATED TERMS & NEXT STEPS

The Applicant shall ensure that it is in compliance with all applicable laws, regulations and certifications it made on the program forms.

The Applicant is required to submit a signed Grant Agreement for the project prior to or concurrent with a valid Fund Release Authorization (Form SAB 50-05). Failure to submit an executed Grant Agreement and valid Form SAB 50-05 prior to the deadline shall result in the Apportionment being rescinded without further board action.

The Applicant is responsible for ensuring that the project is compliant with Prevailing Wage Monitoring and/or Labor Compliance Program requirements at the time construction contracts are executed and/or construction commenced.

This application is placed on the Unfunded List (Lack of AB 55 Loans) pursuant to the Board's action on March 11, 2009. This approval does not constitute a guarantee or commitment of future state funding.

This application is approved with an allowance to make a Local Funding Adjustment pursuant to Education Code Sections 17070.59 and 17074.16 at the next available Board meeting.

This application is approved with the condition that the District submits a five-year school facilities master plan, or an updated five-year school facilities master plan, approved by the governing board of the District within 18 months of funds being released for this application, or by the time of submittal of the 100 percent complete Expenditure Report (Form SAB 50-06), whichever occurs first pursuant to Education Code Section 17070.54 and Board policy adopted on December 3, 2024.

SAB Meeting: April 23, 2025

SCHOOL DISTRICT DATA

Application Number: 50/75085-00-014 **School District:** Rocklin Unified

County: Placer School Name: Quarry Trail Elementary

Financial Hardship: No

PURPOSE OF REPORT

To recommend accounting revisions to close out a completed project.

DESCRIPTION

A review of expenditures reported by the District has been made in accordance with School Facility Program (SFP) Regulation Section 1859.106 and the revisions indicated are necessary to close out this completed project.

The District incurred additional eligible expenditures per SFP Regulation Sections 1859.74 and 1859.106 and may receive additional Department of Toxic Substances Control (DTSC) funding in the amount of \$2,050.00. The District has concurred with these findings and is eligible for an additional apportionment of the State share in the amount of \$1,025.00.

Detail of Final Cost & Financing

Budget Item	Currently Approved	Required Change	Revised Approval
2% of Appraised or Actual Value	\$74,800.00	-	\$74,800.00
Automatic Sprinkler System	184,994.00	-	184,994.00
Base Grant	10,950,580.00	-	10,950,580.00
DTSC Fees	750.00	\$1,025.00	1,775.00
Fire Detection	13,252.00	-	13,252.00
General Site	915,756.00	-	915,756.00
NC Site Acquisition Appraised/Actual	1,870,000.00	-	1,870,000.00
Off Site	397,894.00	-	397,894.00
Service Site Development	2,666,066.00	-	2,666,066.00
Utilities	94,751.00	-	94,751.00
Total State Apportionment	\$17,168,843.00	\$1,025.00	\$17,169,868.00

Financing	Currently Approved	Required Change	Revised Approval
State (SFP)	\$17,168,843.00	\$1,025.00	\$17,169,868.00
District Contribution	17,168,843.00	1,025.00	17,169,868.00
Total Project Costs	\$34,337,686.00	\$2,050.00	\$34,339,736.00

RECOMMENDATIONS

- 1. Approve an increase of \$2,050.00 in the total project cost from \$34,337,686.00 to \$34,339,736.00.
- 2. Approve an increase of \$1,025.00 in the State Apportionment [Bonds/2016-Nov.; 051-500] from \$17,168,843.00 to \$17,169,868.00.
- 3. Approve an increase of \$1,025.00 in the District Contribution from \$17,168,843 to \$17,169,868.00.

SCHOOL DISTRICT DATA

Application Number: 50/69120-00-022 School District: Santa Maria Bonita
County: Santa Barbara School Name: Measure T Elementary

Financial Hardship: No

SAB Meeting: April 23, 2025

PURPOSE OF REPORT

To recommend accounting revisions to close out a completed project.

DESCRIPTION

A review of expenditures reported by the District has been made in accordance with School Facility Program (SFP) Regulation Section 1859.106 and the revisions indicated are necessary to close out this completed project.

A review of expenditures reported by the District indicates that per SFP Regulation Sections 1859.74 and 1859.106, the District was over-funded for Department of Toxic Substances Control (DTSC) fee costs in the amount of \$4,239.00. The District has concurred with the findings and agrees to return the State funds in the amount of \$2,119.50.

Detail of Final Cost & Financing

Budget Item	Currently Approved	Required Change	Revised Approval
2% of Appraised or Actual Value	\$117,966.46	-	\$117,966.46
Automatic Sprinkler System	202,182.00	-	202,182.00
Base Grant	12,007,857.00	-	12,007,857.00
DTSC Fees	11,615.58	\$(2,119.50)	9,496.08
Fire Detection	14,514.00	-	14,514.00
General Site	1,071,417.00	-	1,071,417.00
Multi-Level Construction	1,102,827.00	-	1,102,827.00
NC New Site Acquisition	2,949,161.50	-	2,949,161.50
Off Site	20,013.00	-	20,013.00
Service Site Development	891,599.00	-	891,599.00
Therapy/Other Area	147,506.00	-	147,506.00
Therapy/Toilet Area	46,060.00	-	46,060.00
Utilities	205,498.00	-	205,498.00
Total State Apportionment	\$18,788,216.54	\$(2,119.50)	\$18,786,097.04

Financing	Currently Approved	Required Change	Revised Approval
State (SFP)	\$18,788,216.54	\$(2,119.50)	\$18,786,097.04
District Contribution	18,788,216.54	(2,119.50)	18,786,097.04
Total Project Costs	\$37,576,433.08	\$(4,239.00)	\$37,572,194.08

RECOMMENDATIONS

- 1. Approve a decrease of \$4,239.00 in the total project cost from \$37,576,433.08 to \$37,572,194.08.
- 2. Approve a decrease of \$2,119.50 in the State Apportionment [General Funds FY 2022/2023], from \$18,788,216.54 to \$18,786,097.04.
- 3. Approve a decrease of \$2,119.50 in the District Contribution from \$18,788,216.54 to \$18,786,097.04.
- 4. Require the District to return State funds in the amount of \$2,119.50.

Resolution: 2025-04-08

State of California State Allocation Board

CALIFORNIA PRESCHOOL, TRANSITIONAL KINDERGARTEN AND FULL-DAY KINDERGARTEN FACILITIES GRANT PROGRAM

This Resolution of the State Allocation Board (hereafter referred to as the "Board") is applicable to the appropriate sections of the Education Code and is described and filed in the office of the Executive Officer and will be made available to all interested parties as the Resolution pertains to the documents attached hereto. Said documents were acted upon by the Board at its meeting on April 23, 2025.

WHEREAS, the Board has determined to be approvable a number of projects for new construction or retrofit eligibility of California preschool, transitional kindergarten and/or kindergarten facilities for school districts, it is making apportionments and/or adjustments for the grant amounts for projects that meet the Board's criteria for the apportionment of grants pursuant to Education Code Section 17375.

NOW THEREFORE, BE IT RESOLVED:

- 1. The Board anticipates that the school district(s) will pay certain capital expenditures in connection with some or all of the project(s) cost.
- 2. The Board, acting on behalf of the State, hereby declares that it is the State's official intent to use General Fund proceeds that are available for such purpose, consistent with the requirements of law that are in effect at the time the funds are available, to provide grants, in accordance with applicable laws and regulations.
- 3. This Resolution shall be continuously available for inspection by the general public during normal business hours at the office of the Board at 707 3rd Street, 4th Floor, West Sacramento, California, commencing within one week after the date of enactment of this Resolution.

SAB Meeting: April 23, 2025

SCHOOL DISTRICT DATA

Application No: 70/66985-00-002 County: Riverside

School District: Banning Unified School Name: Florida Street Discovery Center

PROJECT DATA

Type of Project:	New Construction	Application Filing Basis:	Site Specific

Total Pupils Assigned:	150	Total Classrooms:	6
Preschool:	50	Preschool:	2
Transitional K:	100	Transitional K:	4
Kindergarten:	0	Kindergarten:	0
Einancial Hardchin Poguestade	No	Pacammended Acres	

Financial Hardship Requested: No Recommended Acres:

Preference Points: 71 Existing Acres:

ADJUSTED GRANT DATA

PROJECT FINANCING

Preschool New Construction TK New Construction	\$ 731,150.00 1,462,300.00	State Share This Project	\$4,4
Automatic Fire Detection/Alarm	2,550.00	•	
Site Development	767,708.00	District Share	4.4
Conversion Grant	1,481,854.00	Cash Contribution	1,48
State Grant Total	4,445,562.00	Financial Hardship	* = 0.0
District Share	1,481,854.00	Total Project Cost	\$5,92
Total Project Cost	\$5,927,416,00		

HISTORY OF PROJECT COST AND APPORTIONMENT

	Fund Code	Previously Authorized	Authorized This Action	Apportionment This Action
State Share				
New Construction/Additional Grant	1027-2122	\$ 5,186,489.00	\$ (740,927.00)	\$ (740,927.00)
District Share				
Cash Contribution		1,491,865.00	(10,011.00)	
Financial Hardship	1027-2122	236,965.00	(236,965.00)	(236,965.00)
Total	_	\$ 6,915,319.00	\$ (987,903.00)	\$ (977,892.00)

Funding Source: General Fund California Preschool, Transitional Kindergarten and Full-Day Kindergarten Facilities Grant Program

This project is being amended as a result of the removal of the previously authorized additional grant for one preschool classroom, which was not included in the approved plans and specifications.

The District shall ensure that it is in compliance with all applicable laws, regulations and certifications it made on the program forms. This project is subject to the Grant Agreement submittal pursuant to Regulation Section 1860.17.

The District is responsible for ensuring that the project is compliant with Prevailing Wage Monitoring and/or Labor Compliance Program requirements at the time construction contracts are executed and/or construction commenced.

With this amendment, the District is no longer receiving Financial Hardship funding, as the district now has adequate local funds available to cover the matching share.

Advance funds in the amount of \$1,023,610.00 were previously released to the District. The remaining funds in the amount of \$3,421,952.00 (\$5,927,416.00 less advance funds released and available district contribution) will be released by OPSC upon the receipt of a valid, signed Grant Agreement as specified in Regulation Section 1860.17 and a complete Fund Release Request (Form SAB 70-02).

SAB Meeting: April 23, 2025

SCHOOL DISTRICT DATA

Application No: 70/63503-00-013 County: Kern

School District: Greenfield Union School Name: Raffaello Palla Elementary

PROJECT DATA

Type of Project:	New Construction	Application Filing Basis:	Site Specific

Total Classrooms: Total Pupils Assigned: 200 8 Preschool: 4 Preschool: 100 Transitional K: 4 Transitional K: 100 Kindergarten: 0 Kindergarten: 0

Financial Hardship Requested: No Recommended Acres:

Preference Points: 34 Existing Acres:

ADJUSTED GRANT DATA

PROJECT FINANCING

Preschool New Construction	\$1,462,300.00	State Share	
TK New Construction	1,462,300.00	This Project	\$5,927,415.00
Automatic Fire/Alarm	3,400.00		
Site Development	1,023,610.00	District Share	
Conversion Grant	1,975,805.00	Cash Contribution	1,975,805.00
State Grant Total	5,927,415.00	Financial Hardship	
District Share	1,975,805.00	Total Project Cost	\$7,903,220.00
Total Project Cost	\$7.903.220.00		

HISTORY OF PROJECT COST AND APPORTIONMENT

	Fund Code	Previously Authorized	Authorized This Action	Apportionment This Action
State Share				
New Construction/Additional Grant	1027-2122	\$ 6,500,991.00	\$ (573,576.00)	\$ (573,576.00)
District Share			,	,
Cash Contribution		2,500,381.00	(524,576.00)	
Total	_	\$ 9,001,372.00	\$ (1,098,152.00)	\$ (573,576.00)

Funding Source: General Fund California Preschool, Transitional Kindergarten and Full-Day Kindergarten Facilities Grant Program

This project is being amended as a result of the removal of the previously authorized grants for one full-day kindergarten classroom and automatic sprinklers, which will no longer be included in the approved plans and specifications.

The District shall ensure that it is in compliance with all applicable laws, regulations and certifications it made on the program forms.

This project is subject to the Grant Agreement submittal pursuant to Regulation Section 1860.17.

The District is responsible for ensuring that the project is compliant with Prevailing Wage Monitoring and/or Labor Compliance Program requirements at the time construction contracts are executed and/or construction commenced.

Advance funds in the amount of \$1,316,070.00 were previously released to the District. The remaining funds in the amount of \$4,611,345.00 (\$7,903,220.00 less advance funds released and available district contribution) will be released by OPSC upon the receipt of a valid, signed Grant Agreement as specified in Regulation Section 1860.17 and a complete Fund Release Request (Form SAB 70-02).

SCHOOL DISTRICT DATA

Application No: 70/71738-00-001 **County:** Trinity

School District: Junction City Elementary

School Name: Junction City Elementary

PROJECT DATA

Type of Project:	New Construction	Application Filing Basis:	Site Specific
------------------	------------------	---------------------------	---------------

Total Classrooms: 1 **Total Pupils Assigned:** 25 Preschool: Preschool: 0 0 25 Transitional K: 1 Transitional K: Kindergarten: 0 Kindergarten: 0

Financial Hardship Requested: Yes Recommended Acres:

Preference Points: 40 Existing Acres:

ADJUSTED GRANT DATA

PROJECT FINANCING

TK New Construction	\$399,575.00	State Share	
Fire Detection/Alarm	475.00	This Project	\$824,516.00
Project Assistance	9,775.00		
Site Development	139,852.00	<u>District Share</u>	
Conversion Grant	274,839.00	Cash Contribution	3,592.00
State Grant Total	824,516.00	Financial Hardship	271,247.00
District Share	274,839.00	Total Project Cost	\$1,099,355.00
Total Project Cost	\$1.099.355.00		

HISTORY OF PROJECT COST AND APPORTIONMENT

	Fund Code	Previously Authorized	Authorized This Action	Apportionment This Action
State Share				
New Construction/Additional Grant	1027-2122	\$ 834,565.00	\$ (10,049.00)	\$ (10,049.00)
District Share				
Cash Contribution		3,592.00		
Financial Hardship	1027-2122	274,596.00	(3,349.00)	(3,349.00)
Total	_	\$ 1,112,753.00	\$ (13,398.00)	\$ (13,398.00)

Funding Source: General Fund California Preschool, Transitional Kindergarten and Full-Day Kindergarten Facilities Grant Program

This project is being amended as a result of the removal of the previously authorized grant for automatic sprinklers, which will no longer be included in the approved plans and specifications.

The District shall ensure that it is in compliance with all applicable laws, regulations and certifications it made on the program forms.

This project is subject to the Grant Agreement submittal pursuant to Regulation Section 1860.17.

The District is responsible for ensuring that the project is compliant with Prevailing Wage Monitoring and/or Labor Compliance Program requirements at the time construction contracts are executed and/or construction commenced.

The District qualifies for financial hardship pursuant to Regulation Section 1860.14(a)(3). The District has demonstrated it is financially unable to provide all or a part of the matching funds and is levying the developer fees or equal alternative revenue source justified by law. The District's total bonding capacity (as of April 3, 2023) is \$5 million or less.

Advance funds in the amount of \$159,830.00 were previously released to the District. The remaining funds in the amount of \$935,933.00 (\$1,099,355.00 less advance funds released and available district contribution) will be released by OPSC upon the receipt of a valid, signed Grant Agreement as specified in Regulation Section 1860.17 and a complete Fund Release Reguest (Form SAB 70-02).

SAB Meeting: April 23, 2025

SCHOOL DISTRICT DATA

Application No: 71/62661-00-002 County: Glenn

School District: Willows Unified School Name: Murdock Elementary

PROJECT DATA

Type of Project:	Retrofit	Application Filing Basis:	Site Specific

Total Pupils Assigned:	50	Total Classrooms:	2
Preschool:	0	Preschool:	0
Transitional K:	50	Transitional K:	2
Kindergarten:	0	Kindergarten:	0

Financial Hardship Requested: No Recommended Acres:

Preference Points: 19 Existing Acres:

ADJUSTED GRANT DATA

PROJECT FINANCING

TK Retrofit	\$304,300.00	State Share	
Fire Detection/ Alarm	9,900.00	This Project	\$532,399.00
Project Assistance	5,214.00		
Site Development	106,505.00	<u>District Share</u>	
Conversion Grant	106,480.00	Cash Contribution	177,466.00
State Grant Total	532,399.00	Financial Hardship	
District Share	177,466.00	Total Project Cost	\$709,865.00
Total Project Cost	\$709 865 00		

HISTORY OF PROJECT COST AND APPORTIONMENT

	Fund Code	Previously Authorized	Authorized This Action	Apportionment This Action
State Share				
Retrofit/Additional Grant	1027-2122	\$ 953,104.00	\$ (420,705.00)	\$ (420,705.00)
District Share				
Cash Contribution		457,936.00	(280,470.00)	
Financial Hardship				
Total	-	\$ 1,411,040.00	\$ (701,175.00)	\$ (420,705.00)

Funding Source: General Fund California Preschool, Transitional Kindergarten and Full-Day Kindergarten Facilities Grant Program

This project is being amended as a result of the removal of the previously authorized grants for two full-day kindergarten classrooms, which will no longer be included in the approved plans and specifications.

The District shall ensure that it is in compliance with all applicable laws, regulations and certifications it made on the program forms.

This project is subject to the Grant Agreement submittal pursuant to Regulation Section 1860.17.

The District is responsible for ensuring that the project is compliant with Prevailing Wage Monitoring and/or Labor Compliance Program requirements at the time construction contracts are executed and/or construction commenced.

Advance funds in the amount of \$152,150.00 were previously released to the District. The remaining funds in the amount of \$380,249.00 (\$709,865.00 less advance funds released and available district contribution) will be released by OPSC upon the receipt of a valid, signed Grant Agreement as specified in Regulation Section 1860.17 and a complete Fund Release Reguest (Form SAB 70-02).

UNUSED SITES

EXHIBIT/APPL. NO. 92/68957-00-000

Las Lomitas Elementary – San Mateo County

PURPOSE OF REPORT

To present the District's request for the State Allocation Board (Board) to grant a refund of the 2023/24 Fiscal Year unused site assessment fee.

DESCRIPTION

The District was assessed an unused site fee of \$152,432 for the 2023/24 Fiscal Year at the December 3, 2024 Board meeting. This amount was deducted in installments from the District's State School Fund Apportionment during the months of February through April 2025 with the final amount scheduled to be deducted in May 2025. The District recently submitted documentation indicating that this district is a "basic aid district". Therefore, the District is eligible for a refund of the unused site assessment fee that was withheld for the 2023/24 Fiscal Year.

<u>Site</u>	<u>Year</u>	<u> Annual Payment</u>	<u>Recommendation</u>
La Loma	2023/24	\$86,770	Refund
Ladera	2023/24	\$65,662	Refund

<u>AUTHORITY</u>

Pursuant to Education Code (EC) Section 17222, in no event shall the unused site deductions from the State School Fund exceed an amount which would result in a district's receiving, in any school year, less than one hundred twenty dollars (\$120) per pupil in average daily attendance in the district during the preceding school year.

BACKGROUND

As required by law, all school districts are required to report any unused school sites to the Board annually. The school districts self-certify requests for waivers and reduction of fees based on certain criteria outlined in EC Section 17219. EC Section 17222 allows for districts to receive a waiver if the district is considered a "basic aid district". The District recently submitted documentation certifying that it is a "basic aid district", which is an allowable waiver and, therefore, should not be charged unused site assessment fees on this site.

STAFF ANALYSIS/STATEMENTS

The District has provided documentation to support its request.

RECOMMENDATION

Approve the District's request for a refund of the 2023/24 Fiscal Year unused site assessment fee in the amount of \$152,432 and notify the State Controller's Office to refund the Annual Payment.

UNUSED SITES

EXHIBIT/APPL. NO. 92/65318-00-000

Miller Creek Elementary – Marin County

PURPOSE OF REPORT

To present the District's request for the State Allocation Board (Board) to grant a refund of the 2023/24 Fiscal Year unused site assessment fee.

DESCRIPTION

The District was assessed an unused site fee of \$191,042 for the 2023/24 Fiscal Year at the December 3, 2024 Board meeting. This amount was deducted in installments from the District's State School Fund Apportionment during the months of February through April 2025 with the final amount scheduled to be deducted in May 2025. The District recently submitted documentation indicating that this district is leasing the sites for one half of the fiscal year. Therefore, the District is eligible for a refund for the unused site assessment fee withheld for the 2023/24 Fiscal Year.

<u>Site</u>	<u>Year</u>	Annual Payment	Recommendation
Don Timoteo	2023/24	\$102,522	Refund
Lucas Valley	2023/24	\$8,783	Refund
Santa Margarita	2023/24	\$79,737	Refund

AUTHORITY

Pursuant to Education Code Section 17219(f), nonuse payments shall not be required for any year with respect to a schoolsite that was leased at least one-half of the days in that year in a manner that subjected the site to property taxes equal to the taxes that would have been paid if the site had been sold.

BACKGROUND

As required by law, all school districts are required to report any unused school sites to the Board annually. The school districts self-certify requests for waivers and reduction of fees based on certain criteria outlined in EC Section 17219. EC Section 17219(e) allows for districts to receive a waiver if the site is leased for at least one-half the fiscal year. The District recently submitted documentation certifying that the site is being leased for at least one-half of the fiscal year.

STAFF ANALYSIS/STATEMENTS

The District has provided documentation to support its request.

RECOMMENDATION

Approve the District's request for a refund of the 2023/24 Fiscal Year unused site assessment fee in the amount of \$191,042 and notify the State Controller's Office to refund the Annual Payment.

UNUSED SITES

EXHIBIT/APPL. NO. 92/68312-00-000

Rancho Santa Fe Elementary – San Diego County

PURPOSE OF REPORT

To present the District's request for the State Allocation Board (Board) to grant a refund of the 2023/24 Fiscal Year unused site assessment fee.

DESCRIPTION

The District was assessed an unused site fee of \$38,099 for the 2023/24 Fiscal Year at the December 3, 2024 Board meeting. This amount was deducted in installments from the District's State School Fund Apportionment during the months of February through April 2025 with the final amount scheduled to be deducted in May 2025. The District recently submitted documentation indicating that this district is a "basic aid district". Therefore, the District is eligible for a refund of the unused site assessment fee that was withheld for the 2023/24 Fiscal Year.

<u>Site</u>	<u>Year</u>	<u> Annual Payment</u>	<u>Recommendation</u>
17017 Mimosa RSF	2023/24	\$38,099	Refund

AUTHORITY

Pursuant to Education Code (EC) Section 17222, in no event shall the unused site deductions from the State School Fund exceed an amount which would result in a district's receiving, in any school year, less than one hundred twenty dollars (\$120) per pupil in average daily attendance in the district during the preceding school year.

BACKGROUND

As required by law, all school districts are required to report any unused school sites to the Board annually. The school districts self-certify requests for waivers and reduction of fees based on certain criteria outlined in EC Section 17219. EC Section 17222 allows for districts to receive a waiver if the district is considered a "basic aid district". The District recently submitted documentation certifying that it is a "basic aid district", which is an allowable waiver and, therefore, should not be charged unused site assessment fees on this site.

STAFF ANALYSIS/STATEMENTS

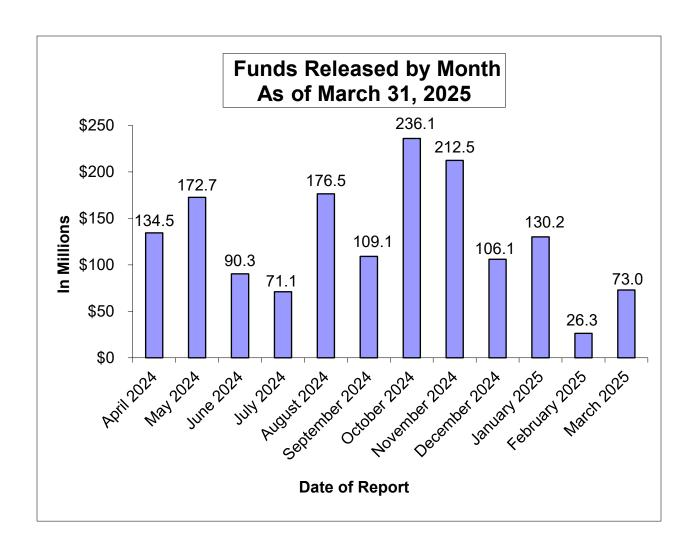
The District has provided documentation to support its request.

RECOMMENDATION

Approve the District's request for a refund of the 2023/24 Fiscal Year unused site assessment fee in the amount of \$38,099 and notify the State Controller's Office to refund the Annual Payment.



STATUS OF FUND RELEASES



SCHOOL FACILITY PROGRAM

Available Funds (in Millions) As of April 23, 2025

	Prop. 2 - \$8.5 Billion - November 2024									
Program	Original Bond Allocation	Remaining Bond Authority as of March 26, 2025	Estimated Approvals for April 23, 2025	Special Items/PIF	Remaining Bond Authority as of April 23, 2025 (excludes Unfunded Approvals)	Accumulated Unfunded Approvals as of March 26, 2025	Estimated Unfunded Approvals for April 23, 2025	Special Items/PIF	Remaining Bond Authority as of April 23, 2025 (includes Unfunded Approvals)	
New Construction	\$2,970.0	\$2,936.0			\$2,936.0	-\$47.0	-\$27.8		\$2,861.2	
Small School District	\$330.0	330.0			\$330.0				\$330.0	
Modernization	3,485.0	3,444.5			\$3,444.5	-189.5	-131.6		3,123.4	
Small School District	400.0	400.0			\$400.0				\$400.0	
Lead in Water Remediation	115.0	115.0			\$115.0				\$115.0	
Career Technical Education	600.0	594.3		•	594.3	•	•		594.3	
Charter School	600.0	594.3		•	594.3		•		594.3	
SUBTOTAL	\$8,500.0	\$8,414.1	\$0.0	\$0.0	\$8,414.1	A -\$236.5	-\$159.4	\$0.0	\$8,018.2	

	AB 181 - Leroy F. Greene School Facilities Act of 1998										
Program	Original Bond Allocation	Remaining Bond Authority as of March 26, 2025	Estimated Approvals for April 23, 2025		Remaining Bond Authority as of April 23, 2025 (excludes Unfunded Approvals)	Accumulated Unfunded Approvals as of March 26, 2025	Estimated Unfunded Approvals for April 23, 2025	Special Items/PIF	Remaining Bond Authority as of April 23, 2025 (includes Unfunded Approvals)		
General Fund FY 22/23	\$1,300.0	\$0.0			\$0.0				\$0.0		
General Fund FY 23/24	1,960.5	182.1			182.1				182.1		
SUBTOTAL	\$3,260.5	\$182.1	\$0.0	\$0.0	\$182.1	\$0.0	\$0.0	\$0.0	\$182.1		

	Prop. 51 - \$7 Billion - November 2016; General Fund - \$250 million - 2021/2022									
Program	Original Bond Allocation	Remaining Bond Authority as of March 26, 2025	Estimated Approvals for April 23, 2025		Remaining Bond Authority as of April 23, 2025 (excludes Unfunded Approvals)	Accumulated Unfunded Approvals as of March 26, 2025	Estimated Unfunded Approvals for April 23, 2025	Special Items/PIF	Remaining Bond Authority as of April 23, 2025 (includes Unfunded Approvals)	
New Construction	\$3,000.0	\$1.4			\$1.4				\$1.4 ^C	
Modernization	3,000.0	3.0			3.0				3.0 ^C	
Career Technical Education	500.0	9.9			9.9				9.9 ^C	
Charter School	500.0	98.4		-\$7.8	90.6	-\$92.4		\$7.8	6.0	
General Fund FY 21/22	250.0	0.0			0.0				0.0	
SUBTOTAL	\$7,250.0	\$112.7	\$0.0	-\$7.8	\$104.9	^ -\$92.4	\$0.0	\$7.8	\$20.3	
TOTAL PAGE 1	19,010.5	8,708.9	0.0	-7.8	8,701.∱	-\$328.9	-159.4	7.8	8,220.6	

A. Balance of bonding authority excludes unfunded approvals.

B. Remaining General Fund proceeds are reserved at this time based on SAB actions on 2/26/2025.

C. Total authority is not available at this time due to outstanding accounts receivable. General Fund FY 22/23 \$15,640, Proposition 51 \$1,376,573 for New Construction, \$113,722 for Modernization and \$105 for Career Tech.

SCHOOL FACILITY PROGRAM

Available Funds (in Millions) As of April 23, 2025

				Prop. 1D - \$7.3 Billio	n - November 2006				
Program	Original Bond Allocation	Remaining Bond Authority as of March 26, 2025	Estimated Approvals for April 23, 2025		Remaining Bond Authority as of April 23, 2025 (excludes Unfunded Approvals)	I Intunded Approvale		Special Items/PIF	Remaining Bond Authority as of April 23, 2025 (includes Unfunded Approvals)
New Construction	\$1,900.0	\$0.0			\$0.0				\$0.0 F
Seismic Repair		0.0			0.0				0.0
Modernization	3,300.0	0.0			0.0				0.0
Career Technical Education	500.0	0.1			0.1				0.1
High Performance Schools	100.0	0.0			0.0				0.0
Overcrowding Relief	1,000.0	6.4			6.4				6.4
Charter School	500.0	78.8		-\$4.3	74.5	-\$72.9		\$4.3	5.9 F
Joint Use	57.5	B 0.0	•		0.0	_	•	•	0.0
SUBTOTAL	\$7,357.5	\$85.3	\$0.0	-\$4.3	\$81.0	A -\$72.9	\$0.0	\$4.3	\$12.4

				Prop. 55 - \$10 Bill	ion - March 2004				
Program	Original Bond Allocation	Remaining Bond Authority as of March 26, 2025	Estimated Approvals for April 23, 2025	Special Items/PIF	Remaining Bond Authority as of April 23, 2025 (excludes Unfunded Approvals)	I Infunded Annrovals	Estimated Unfunded Approvals for April 23, 2025	Special Items/PIF	Remaining Bond Authority as of April 23, 2025 (includes Unfunded Approvals)
New Construction	\$4,965.8	\$1.8	D		\$1.8				\$1.8 F
Modernization	2,250.0	0.0			0.0				0.0
Critically Overcrowded Schools	2,440.0	0.0			0.0				0.0
Charter School	300.0	32.0		-\$1.7	30.3	-\$28.8		\$1.7	3.2 F
Joint Use	66.7	0.0			0.0				0.0
SUBTOTAL	\$10,022.5	\$33.8	\$0.0	-\$1.7	\$32.1	A -\$28.8	\$0.0	\$1.7	\$5.0

				Prop. 47 - \$11.4 Billi	on - November 2002				
Program	Original Bond Allocation	Remaining Bond Authority as of March 26, 2025	Estimated Approvals for April 23, 2025		Remaining Bond Authority as of April 23, 2025 (excludes Unfunded Approvals)	I Intunded Approvale	• •	Special Items/PIF	Remaining Bond Authority as of April 23, 2025 (includes Unfunded Approvals)
New Construction	\$6,250.0	\$0.0			\$0.0				\$0.0
Modernization	3,300.0	0.0			0.0				0.0
Critically Overcrowded Schools	1,700.0	0.0			0.0				0.0
Charter School	100.0	5.7		-\$0.4	5.3	-\$2.6		\$0.4	3.1
Joint Use	50.0	0.0	•	•	0.0	_			0.0
SUBTOTAL	\$11,400.0	\$5.7	\$0.0	-\$0.4	\$5.3	-\$2.6	\$0.0	\$0.4	\$3.1
TOTAL PAGE 2	28,780.0	124.8	0.0	-6.4	118.4	^A -104.3	0.0	6.4	20.5

A. Balance of Bonding Authority Excludes Unfunded Approvals.

B. The original bond allocation of \$29 million augmented by \$21 million from Prior Bond Funds to Joint Use at the 06/27/07 SAB meeting and \$7.5 million at the 7/23/08 SAB meeting pursuant to Assembly Bill 127, Chapter 35, Statutes of 2006 (Perata/Nunez).

C. The original bond allocation of \$4,960,000,000 augmented by \$5,831,911 from Prior Bonds at the 10/6/2010 SAB meeting.

D. It includes the transfer of Critically Overcrowded School Facilities Program Funds to New Construction (transfers in Prop. 55 includes: \$268.8 million approved at the 1/25/2006 SAB meeting, \$318.3 million approved at the 9/23/2009 SAB meeting, \$225 million approved at the 8/4/2010 SAB meeting, \$211.7 million approved at the 12/15/2010 SAB meeting, \$30.4 million after the 3/20/2013 SAB meeting, and \$32,297 after the 3/26/2014 SAB meeting per SFP Regulation Sections 1859.154 (c)).

E. Original bond allocation of \$50,000,000 augmented by \$15,547,233 from the State School Building Aid Fund at the 2/28/2007 SAB meeting and by \$1,232,224 from Prior Bonds at the 10/6/2010 SAB meeting.

F. Total authority is not available at this time due to outstanding accounts receivable. Proposition 1D \$24,497 for New Construction and \$94,026 for Charter School. Proposition 55 \$1,461,909 for New Construction and \$213,604 for Charter School.

SCHOOL FACILITY PROGRAM

Available Funds (in Millions) As of April 23, 2025

				Prop. 1A - \$6.7 Billio	n - November 1998				
Program	Original Bond Allocation	Remaining Bond Authority as of March 26, 2025	Estimated Approvals for April 23, 2025		Remaining Bond Authority as of April 23, 2025 (excludes Unfunded Approvals)	Accumulated Unfunded Approvals as of March 26, 2025	Estimated Unfunded Approvals for April 23, 2025	Special Items/PIF	Remaining Bond Authority as of April 23, 2025 (includes Unfunded Approvals)
New Construction	\$2,900.0	\$0.0			\$0.0				\$0.0
Modernization	2,100.0	0.0			0.0				0.0
Hardship	1,000.0	0.0			0.0				0.0
Class Size Reduction	700.0	0.0			0.0				0.0
SUBTOTAL	\$6,700.0	\$0.0	\$0.0	\$0.0	\$0.0	\$0.0	\$0.0	\$0.0	\$0.0
TOTAL PAGE 3	\$6,700.0	\$0.0	\$0.0	\$0.0	\$0.0	\$0.0	\$0.0	\$0.0	\$0.0
TOTAL PAGE 2	\$28,780.0	\$124.8	\$0.0	-\$6.4	\$118.4	-\$104.3	\$0.0	\$6.4	\$20.5
TOTAL PAGE 1	\$19,010.5	\$8,708.9	\$0.0	-\$ 7.8	\$8,701.1	-\$328.9	-\$159.4	\$7.8	\$8,220.6
GRAND TOTAL	\$54,490.5	\$8,833.7	\$0.0	-\$14.2	\$8,819.5	-\$433.2	-\$159.4	\$14.2	\$8,241.1

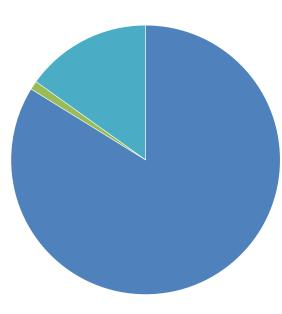
California Preschool, Transitional and Full-Day Kindergarten Facilities Grant Program

Camornia i rescribol, fransitional and i un-bay kindergarten i acinties Grant i rogram									
Program	Appropriation	Remaining Authority as of March 26, 2025	tor	Miscellaneous Adjustments for April 23, 2025	Remaining Authority as of April 23, 2025				
Chapter 32, Statutes of 2018 (AB 1808) - Full-Day Kindergarten FY 18/19	\$97.29	\$0.0			\$0.0				
Chapter 44, Statutes of 2021 (AB 130) California Preschool, Transitional and Full-Day Kindergarten FY 21-22	490.0	7.0	\$2.0		\$9.0				
Chapter 52, Statutes of 2022 (AB 181) California Preschool, Transitional and Full-Day Kindergarten FY 22-23	100.0	0.0			\$0.0				
TOTAL	\$687.2	\$7.0	\$2.0	\$0.0	\$9.0				

A. Balance of Bonding Authority Excludes Unfunded Approvals.

B. Full-Day Kindergarten FY 18/19 Appropriation reduced by \$2.8 million for unallocated funds that were reverted back to the General Fund.

AB 181, Proposition 2, 51,1D, 55, 47, and 1A Bond Authority - \$54.491 billion (in millions of dollars)

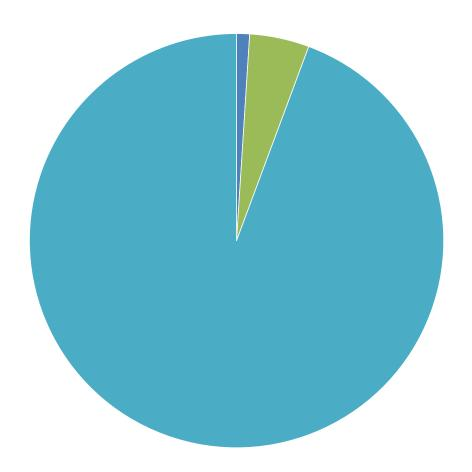


- Apportioned \$45,671.0
- Unfunded Approvals \$578.4
- Remaining Bond Authority \$8,241.1

New Construction* \$ 20,784.0 Seismic Repair \$ 199.5 NC Small School District \$ 13,987.5 Mod Small School District \$ - Lead in Water Remediation \$ 1,000.0 Class Size Reduction \$ 700.0 COS \$ 2,203.1 CTE \$ 995.7 HPI \$ 100.0 ORG \$ 993.6 Charter \$ 1,205.0 Joint Use \$ 1,74.2 General Fund FY 21/22 \$ 250.0 General Fund FY 22/23 \$ 1,300.0 General Fund FY 23/24 \$ 1,778.4 Apportioned \$ 45,671.0 \$ 83.8% New Construction \$ 74.8 \$ 321.1 Modernization \$ 74.8 \$ 3.8% New Construction \$ - - COS \$ - - Charter \$ 182.5 -	AB 181, Proposition 2, 51, 1D,	55,	47, and 1	A Totals
NC Small School District 13,987.5 Mod Small School District - Lead in Water Remediation 1,000.0 Class Size Reduction 700.0 COS 2,203.1 CTE \$ 995.7 HPI 100.0 ORG \$ 993.6 Charter 1,205.0 Joint Use \$ 174.2 General Fund FY 21/22 \$ 250.0 General Fund FY 22/23 \$ 1,300.0 General Fund FY 23/24 \$ 1,778.4 Apportioned \$ 45,671.0 83.8% New Construction \$ 74.8 \$ 3.8% New Construction \$ 74.8 \$ 3.8% New Construction \$ 74.8 \$ 3.8% New Construction \$ 321.1 \$ - Mod Small School District \$ - \$ - Lead in Water Remediation \$ - \$ - Hardship \$ - \$ - Class Size Reduction \$ - \$ - COS \$ - \$ - CTE \$ - \$ - <td></td> <td></td> <td></td> <td></td>				
NC Small School District 13,987.5 Mod Small School District - Lead in Water Remediation 1,000.0 Class Size Reduction 700.0 COS 2,203.1 CTE \$ 995.7 HPI 100.0 ORG \$ 993.6 Charter 1,205.0 Joint Use \$ 174.2 General Fund FY 21/22 \$ 250.0 General Fund FY 22/23 \$ 1,300.0 General Fund FY 23/24 \$ 1,778.4 Apportioned \$ 45,671.0 83.8% New Construction \$ 74.8 \$ 3.8% New Construction \$ 74.8 \$ 3.8% New Construction \$ 74.8 \$ 3.8% New Construction \$ 321.1 \$ - Mod Small School District \$ - \$ - Lead in Water Remediation \$ - \$ - Hardship \$ - \$ - Class Size Reduction \$ - \$ - COS \$ - \$ - CTE \$ - \$ - <td>Seismic Repair</td> <td>\$</td> <td>199.5</td> <td></td>	Seismic Repair	\$	199.5	
Modernization \$ 13,987.5 Mod Small School District \$ - Lead in Water Remediation \$ - Hardship \$ 1,000.0 COS \$ 2,203.1 CTE \$ 995.7 HPI \$ 100.0 ORG \$ 993.6 Charter \$ 1,205.0 Joint Use \$ 174.2 General Fund FY 21/22 \$ 250.0 General Fund FY 23/24 \$ 1,778.4 Apportioned \$ 45,671.0 \$ 33.8% New Construction \$ 74.8 \$ 3.8% New Construction \$ 74.8 \$ 32.1 Seismic Repair \$ - \$ 8.2 NC Small School District \$ - \$ - Modernization \$ 321.1 \$ - Modernization \$ - \$ - Mod Small School District \$ - \$ - Lead in Water Remediation \$ - \$ - Hardship \$ - \$ - CITE \$ - \$ - HORG \$ - \$ -			_	
Mod Small School District Lead in Water Remediation - Hardship \$ 1,000.0 Class Size Reduction \$ 700.0 COS \$ 2,203.1 CTE \$ 995.7 HPI \$ 100.0 ORG \$ 993.6 Charter \$ 1,205.0 Joint Use \$ 1,74.2 General Fund FY 21/22 \$ 250.0 General Fund FY 22/23 \$ 1,300.0 General Fund FY 23/24 \$ 1,778.4 Apportioned \$ 45,671.0 83.8% New Construction \$ 74.8 \$ 321.1 New Construction \$ 74.8 \$ - Seismic Repair \$ - \$ - NC Small School District \$ - \$ - Modernization \$ 321.1 \$ - Mod Small School District \$ - \$ - Lead in Water Remediation \$ - HPI \$ - \$ - ORG \$ - \$ - Charter \$ 182.5 \$ - Joint Use \$ - \$ -	Modernization	\$	13.987.5	
Lead in Water Remediation \$ - Hardship \$ 1,000.0 Class Size Reduction \$ 700.0 COS \$ 2,203.1 CTE \$ 995.7 HPI \$ 100.0 ORG \$ 993.6 Charter \$ 1,205.0 Joint Use \$ 174.2 General Fund FY 21/22 \$ 250.0 General Fund FY 22/23 \$ 1,300.0 General Fund FY 23/24 \$ 1,778.4 Apportioned \$ 45,671.0 \$ 33.8% New Construction \$ 74.8 \$ 3.8% New Construction \$ 74.8 \$ 3.8% New Construction \$ 74.8 \$ 3.8% Modernization \$ 321.1 \$ 3.8% Modernization \$ 321.1 \$ 3.8% Mod Small School District \$ - \$ - Lead in Water Remediation \$ - \$ - Lad in Water Remediation \$ - \$ - CTE \$ - \$ - HPI \$ - \$ - ORG \$ - <t< td=""><td></td><td></td><td>-</td><td></td></t<>			-	
Hardship			_	
Class Size Reduction COS \$ 2,203.1 CTE \$ 995.7 HPI \$ 100.0 ORG \$ 993.6 Charter \$ 1,205.0 Joint Use General Fund FY 21/22 \$ 250.0 General Fund FY 22/23 \$ 1,300.0 General Fund FY 23/24 \$ 1,778.4			1 000 0	
COS \$ 2,203.1 CTE \$ 995.7 HPI \$ 100.0 ORG \$ 993.6 Charter \$ 1,205.0 Joint Use \$ 174.2 General Fund FY 21/22 \$ 250.0 General Fund FY 22/23 \$ 1,300.0 General Fund FY 23/24 \$ 1,778.4 **Maportioned \$ 45,671.0 **83.8%** **New Construction \$ 74.8 Seismic Repair \$ - NC Small School District \$ - Hardship \$ - Class Size Reduction \$ - COS \$ - CTE \$ - HPI \$ - ORG \$ - Charter \$ 182.5 Joint Use \$ - General Fund FY 22/23 \$ - General Fund FY 23/24 \$ - **Unfunded Approvals \$ 578.4 ** **New Construction \$ 2,864.4 \$ Seismic Repair \$ - NC Small School District \$ - HPI \$ - ORG \$ - Charter \$ 182.5 Joint Use \$ - General Fund FY 23/24 \$ - **Unfunded Approvals \$ 578.4 ** **New Construction \$ 2,864.4 \$ Seismic Repair \$ - NC Small School District \$ 330.0 **Modernization \$ 3,126.4 \$ Mod Small School District \$ 400.0 **Lead in Water Remediation \$ 115.0 **Hardship \$ - Class Size Reduction \$ - COS \$ - CTE \$ 604.3 **HPI \$ - ORG \$ 6.4 Charter \$ 612.5 **Joint Use \$ - General Fund FY 22/23 \$ - General Fund FY 21/22 \$ - General Fund FY 21/22 \$ - CTE \$ 604.3 **HPI \$ - ORG \$ 6.4 Charter \$ 612.5 **Joint Use \$ - General Fund FY 22/23 \$ - General Fund FY 21/22 \$ - General Fund FY 21/24 \$ - General Fund FY 21/24 \$ - General Fund FY 21/24 \$ - General Fund FY 21/24 \$ - General Fund FY 21/24 \$ - General Fund FY 21/24 \$ - General Fund FY 21/24 \$ - General Fund FY 21/24 \$ - General Fund FY 21/24 \$ - General Fund FY 21/24 \$ - General Fund FY 21/24 \$	•			
CTE \$ 995.7 HPI \$ 100.0 ORG \$ 993.6 Charter \$ 1,205.0 Joint Use \$ 174.2 General Fund FY 21/22 \$ 250.0 General Fund FY 22/23 \$ 1,300.0 General Fund FY 23/24 \$ 1,778.4 Apportioned \$ 45,671.0 New Construction \$ 74.8 Seismic Repair \$ - NC Small School District \$ - Lead in Water Remediation \$ - Hardship \$ - Class Size Reduction \$ - COS \$ - CTE \$ - HPI \$ - ORG \$ - Charter \$ 182.5 Joint Use \$ - General Fund FY 21/22 \$ - General Fund FY 23/24 \$ - Work Construction \$ 2,864.4 Seismic Repair \$ - NC Small School District \$ 400.0 Lead in Water Remediation \$ 115.0 Hardship <	-			
HPI \$ 100.0 ORG \$ 993.6 Charter \$ 1,205.0 Joint Use \$ 174.2 General Fund FY 21/22 \$ 250.0 General Fund FY 22/23 \$ 1,300.0 General Fund FY 23/24 \$ 1,778.4 Apportioned \$ 45,671.0 New Construction \$ 74.8 Seismic Repair \$ - NC Small School District \$ - Lead in Water Remediation \$ - Hardship \$ - Class Size Reduction \$ - COS \$ - CTE \$ - HPI \$ - ORG \$ - Charter \$ 182.5 Joint Use \$ - General Fund FY 21/22 \$ - General Fund FY 23/24 \$ - New Construction \$ 2,864.4 Seismic Repair \$ - NC Small School District \$ 330.0 Modernization \$ 1,1% Modernization \$ 3,126.4 Modornization \$ 1,1% Modernization \$				
ORG \$ 993.6 Charter \$ 1,205.0 Joint Use \$ 174.2 General Fund FY 21/22 \$ 250.0 General Fund FY 22/23 \$ 1,300.0 General Fund FY 23/24 \$ 1,778.4 Apportioned \$ 45,671.0 83.8% New Construction \$ 74.8 \$ 32.1 New Construction \$ 74.8 \$ - Seismic Repair \$ - \$ - NC Small School District \$ - \$ - Modernization \$ 2.1 \$ - Mod Small School District \$ - \$ - Lead in Water Remediation \$ - \$ - Hardship \$ - \$ - Class Size Reduction \$ - \$ - CNS \$ - \$ - Charter \$ 182.5 \$ - Joint Use \$ - \$ - General Fund FY 21/22 \$ - \$ - General Fund FY 23/24 \$ - \$ - New Construction \$ 2,864.4 \$ 330.0 Mode				
Charter \$ 1,205.0 Joint Use \$ 174.2 General Fund FY 21/22 \$ 250.0 General Fund FY 22/23 \$ 1,300.0 General Fund FY 23/24 \$ 1,778.4 Apportioned \$ 45,671.0 Apportioned \$ 45,671.0 New Construction \$ 74.8 Seismic Repair \$ - NC Small School District \$ - Modernization \$ 321.1 Mod Small School District \$ - Lead in Water Remediation \$ - Hardship \$ - Class Size Reduction \$ - COS \$ - CTE \$ - HPI \$ - ORG \$ - Charter \$ 182.5 Joint Use \$ - General Fund FY 21/22 \$ - General Fund FY 22/23 \$ - General Fund FY 23/24 \$ - Unfunded Approvals \$ 578.4 1.1% New Construction \$ 2,864.4 \$ 330.0<				
Joint Use				
General Fund FY 21/22 \$ 250.0 General Fund FY 22/23 \$ 1,300.0 General Fund FY 23/24 \$ 1,778.4 New Construction \$ 74.8 Seismic Repair \$ -			,	
General Fund FY 22/23 \$ 1,300.0 General Fund FY 23/24 \$ 1,778.4				
Apportioned				
New Construction			,	
New Construction \$ 74.8 Seismic Repair \$ - NC Small School District \$ - Modernization \$ 321.1 Mod Small School District \$ - Lead in Water Remediation \$ - Hardship \$ - Class Size Reduction \$ - COS \$ - CTE \$ - HPI \$ - ORG \$ - Charter \$ 182.5 Joint Use \$ - General Fund FY 21/22 \$ - General Fund FY 22/23 \$ - General Fund FY 23/24 \$ - New Construction \$ 2,864.4 Seismic Repair \$ - NC Small School District \$ 330.0 Modernization \$ 3,126.4 Mod Small School District \$ 400.0 Lead in Water Remediation \$ 115.0 Hardship - Class Size Reduction \$ - COS \$ - CTE \$ 604.3 HPI \$ -				02 00/
Seismic Repair \$ - NC Small School District \$ - Modernization \$ 321.1 Mod Small School District \$ - Lead in Water Remediation \$ - Hardship \$ - Class Size Reduction \$ - COS \$ - CTE \$ - HPI \$ - ORG \$ - Charter \$ 182.5 Joint Use \$ - General Fund FY 21/22 \$ - General Fund FY 22/23 \$ - General Fund FY 23/24 \$ - Volumed Approvals \$ 578.4 1.1% New Construction \$ 2,864.4 \$ - Seismic Repair \$ - \$ - NC Small School District \$ 330.0 \$ - Modernization \$ 115.0 \$ - Modernization \$ 115.0 \$ - Hardship - - Class Size Reduction \$ - - COS \$ - - CTE				03.0 %
NC Small School District \$ 321.1 Modernization \$ 321.1 Mod Small School District \$ - Lead in Water Remediation \$ - Hardship \$ - Class Size Reduction \$ - COS \$ - CTE \$ - HPI \$ - ORG \$ - Charter \$ 182.5 Joint Use \$ - General Fund FY 21/22 \$ - General Fund FY 23/24 \$ - Toffunded Approvals \$ 578.4 1.1% New Construction \$ 2,864.4 \$ - Seismic Repair \$ - \$ - NC Small School District \$ 330.0 \$ - Modernization \$ 3,126.4 400.0 Lead in Water Remediation \$ 115.0 Hardship - - Class Size Reduction \$ - - COS \$ - - CTE \$ 604.3 + HPI - - O				
Modernization \$ 321.1 Mod Small School District \$ - Lead in Water Remediation \$ - Hardship \$ - Class Size Reduction \$ - COS \$ - CTE \$ - HPI \$ - ORG \$ - Charter \$ 182.5 Joint Use \$ - General Fund FY 21/22 \$ - General Fund FY 22/23 \$ - General Fund FY 23/24 \$ - Wew Construction \$ 2,864.4 Seismic Repair \$ - NC Small School District \$ 330.0 Modernization \$ 3,126.4 Mod Small School District \$ 400.0 Lead in Water Remediation \$ 115.0 Hardship \$ - Class Size Reduction \$ - COS \$ - CTE \$ 604.3 HPI \$ - ORG \$ 6.4 Charter \$ 612.5 Joint Use \$ - Ge	,		_	
Mod Small School District \$ - Lead in Water Remediation \$ - Hardship \$ - Class Size Reduction \$ - COS \$ - CTE \$ - HPI \$ - ORG \$ - Charter \$ 182.5 Joint Use \$ - General Fund FY 21/22 \$ - General Fund FY 22/23 \$ - General Fund FY 23/24 \$ - Unfunded Approvals \$ 578.4 1.1% New Construction \$ 2,864.4 \$ - Seismic Repair \$ - \$ - NC Small School District \$ 400.0 \$ - Lead in Water Remediation \$ 115.0 Hardship \$ - \$ - Class Size Reduction \$ - \$ - COS \$ - \$ - CTE \$ 604.3 \$ - HPI \$ - \$ - ORG \$ 6.4 \$ - Charter \$ 612.5 \$ - <		-	221.1	
Lead in Water Remediation \$ - Hardship \$ - Class Size Reduction \$ - COS \$ - CTE \$ - HPI \$ - ORG \$ - Charter \$ 182.5 Joint Use \$ - General Fund FY 21/22 \$ - General Fund FY 22/23 \$ - General Fund FY 23/24 \$ - Unfunded Approvals \$ 578.4 1.1% New Construction \$ 2,864.4 \$ - Seismic Repair \$ - \$ - NC Small School District \$ 330.0 Modernization Mod Small School District \$ 400.0 \$ 400.0 Lead in Water Remediation \$ 115.0 Hardship - C Class Size Reduction \$ - COS \$ - CTE \$ 604.3 HPI \$ - ORG \$ 6.4 Charter \$ 612.5 Joint Use \$ - General				
Hardship			-	
Class Size Reduction \$ - COS \$ - CTE \$ - COS \$ - CTE \$ - COS \$		-	-	
COS CTE S CTE S CTE S CTE S CTE CTE S CTE			-	
CTE \$ - HPI \$ - ORG \$ - Charter \$ 182.5 Joint Use \$ - General Fund FY 21/22 \$ - General Fund FY 23/24 \$ - Unfunded Approvals \$ 578.4 1.1% New Construction \$ 2,864.4 \$ - Seismic Repair \$ - \$ 330.0 Modernization \$ 3,126.4 \$ 400.0 Mod Small School District \$ 400.0 \$ 400.0 Lead in Water Remediation \$ 115.0 Hardship \$ - \$ - Class Size Reduction \$ - \$ - COS \$ - \$ - CTE \$ 604.3 \$ - HPI \$ - \$ - ORG \$ 6.4 \$ - Charter \$ 612.5 \$ - Joint Use \$ - \$ - General Fund FY 21/22 \$ - \$ - General Fund FY 22/23 \$ - \$ - General Fund FY 23/24 \$ 182.1 \$ -			-	
HPI \$ - ORG \$ - Charter \$ 182.5 Joint Use - General Fund FY 21/22 \$ - General Fund FY 22/23 \$ - General Fund FY 23/24 - Unfunded Approvals \$ 578.4 1.1% New Construction \$ 2,864.4 \$ - Seismic Repair \$ - 330.0 Modernization \$ 3,126.4 400.0 Mod Small School District \$ 400.0 115.0 Hardship \$ - C Class Size Reduction \$ - C COS \$ - C CTE \$ 604.3 HPI ORG \$ 6.4 C Charter \$ 612.5 Joint Use General Fund FY 21/22 \$ - General Fund FY 22/23 General Fund FY 23/24 \$ 182.1			-	
ORG Charter S 182.5 Joint Use General Fund FY 21/22 General Fund FY 22/23 General Fund FY 22/23 General Fund FY 23/24 Toniunded Approvals New Construction Seismic Repair NC Small School District Modernization Modernization Signal School District Lead in Water Remediation Hardship Class Size Reduction COS S T CTE S604.3 HPI ORG Gh4.3 Charter Joint Use General Fund FY 21/22 General Fund FY 21/22 General Fund FY 22/23 General Fund FY 22/23 General Fund FY 23/24 S - 182.1	-		-	
Charter \$ 182.5 Joint Use \$ - General Fund FY 21/22 \$ - General Fund FY 22/23 - General Fund FY 23/24 \$ - Unfunded Approvals \$ 578.4 1.1% New Construction \$ 2,864.4 Seismic Repair \$ - - NC Small School District \$ 330.0 Modernization \$ 3,126.4 400.0 Lead in Water Remediation \$ 115.0 Hardship - - Class Size Reduction \$ - - COS \$ - - CTE \$ 604.3 - HPI \$ - - ORG \$ 6.4 - Charter \$ 612.5 - Joint Use \$ - - General Fund FY 21/22 \$ - - General Fund FY 22/23 \$ - - General Fund FY 23/24 \$ 182.1 -			-	
Joint Use General Fund FY 21/22 \$ - General Fund FY 22/23 \$ - General Fund FY 22/23 \$ - General Fund FY 23/24 \$ - Unfunded Approvals \$ 578.4 1.1% New Construction \$ 2,864.4 Seismic Repair \$ - NC Small School District \$ 330.0 Modernization \$ 3,126.4 Mod Small School District \$ 400.0 Lead in Water Remediation \$ 115.0 Hardship \$ - Class Size Reduction \$ - COS \$ - CTE \$ 604.3 HPI \$ - ORG \$ 6.4 Charter \$ 612.5 Joint Use \$ - General Fund FY 21/22 General Fund FY 22/23 \$ - General Fund FY 23/24 \$ 182.1				
General Fund FY 21/22 \$ - General Fund FY 22/23 \$ - General Fund FY 22/23 \$ - General Fund FY 23/24 \$ - General Fund FY 23/24 \$ -			182.5	
General Fund FY 22/23 \$ - General Fund FY 23/24 \$ -			-	
Seneral Fund FY 23/24 S			-	
Unfunded Approvals 578.4 1.1% New Construction \$ 2,864.4 \$ 2,864.4 Seismic Repair \$ - \$ 330.0 Modernization \$ 3,126.4 Mod Small School District \$ 400.0 Lead in Water Remediation \$ 115.0 Hardship - Class Size Reduction \$ - COS \$ - CTE \$ 604.3 HPI \$ - ORG \$ 6.4 Charter \$ 612.5 Joint Use \$ - General Fund FY 21/22 \$ - General Fund FY 22/23 \$ - General Fund FY 23/24 \$ 182.1			-	
New Construction \$ 2,864.4 Seismic Repair \$ - NC Small School District \$ 330.0 Modernization \$ 3,126.4 Mod Small School District \$ 400.0 Lead in Water Remediation \$ 115.0 Hardship - Class Size Reduction - COS \$ - CTE \$ 604.3 HPI \$ - ORG \$ 6.4 Charter \$ 612.5 Joint Use \$ - General Fund FY 21/22 \$ - General Fund FY 22/23 \$ - General Fund FY 23/24 \$ 182.1		_		
Seismic Repair \$ - NC Small School District \$ 330.0 Modernization \$ 3,126.4 Mod Small School District \$ 400.0 Lead in Water Remediation \$ 115.0 Hardship - Class Size Reduction - COS \$ - CTE \$ 604.3 HPI \$ - ORG \$ 6.4 Charter \$ 612.5 Joint Use \$ - General Fund FY 21/22 \$ - General Fund FY 22/23 \$ - General Fund FY 23/24 \$ 182.1				1.1%
NC Small School District \$ 330.0 Modernization \$ 3,126.4 Mod Small School District \$ 400.0 Lead in Water Remediation \$ 115.0 Hardship \$ - Class Size Reduction \$ - COS \$ - CTE \$ 604.3 HPI \$ - ORG \$ 6.4 Charter \$ 612.5 Joint Use \$ - General Fund FY 21/22 \$ - General Fund FY 22/23 \$ - General Fund FY 23/24 \$ 182.1			2,864.4	
Modernization \$ 3,126.4 Mod Small School District \$ 400.0 Lead in Water Remediation \$ 115.0 Hardship \$ - Class Size Reduction \$ - COS \$ - CTE \$ 604.3 HPI \$ - ORG \$ 6.4 Charter \$ 612.5 Joint Use \$ - General Fund FY 21/22 \$ - General Fund FY 22/23 \$ - General Fund FY 23/24 \$ 182.1				
Mod Small School District \$ 400.0 Lead in Water Remediation \$ 115.0 Hardship \$ - Class Size Reduction \$ - COS \$ - CTE \$ 604.3 HPI \$ - ORG \$ 6.4 Charter \$ 612.5 Joint Use \$ - General Fund FY 21/22 \$ - General Fund FY 22/23 \$ - General Fund FY 23/24 \$ 182.1				
Lead in Water Remediation \$ 115.0 Hardship \$ - Class Size Reduction \$ - COS \$ - CTE \$ 604.3 HPI \$ - ORG \$ 6.4 Charter \$ 612.5 Joint Use \$ - General Fund FY 21/22 \$ - General Fund FY 22/23 \$ - General Fund FY 23/24 \$ 182.1				
Hardship \$ - Class Size Reduction \$ - COS \$ - CTE \$ 604.3 HPI \$ - ORG \$ 6.4 Charter \$ 612.5 Joint Use \$ - General Fund FY 21/22 General Fund FY 22/23 \$ - General Fund FY 23/24 \$ 182.1				
Class Size Reduction \$ - COS \$ - CTE \$ 604.3 HPI \$ - ORG \$ 6.4 Charter \$ 612.5 Joint Use \$ - General Fund FY 21/22 \$ - General Fund FY 22/23 \$ - General Fund FY 23/24 \$ 182.1			115.0	
COS \$ - CTE \$ 604.3 HPI \$ - ORG \$ 6.4 Charter \$ 612.5 Joint Use \$ - General Fund FY 21/22 \$ - General Fund FY 22/23 \$ - General Fund FY 23/24 \$ 182.1	Hardship	\$	-	
CTE \$ 604.3 HPI \$ - ORG \$ 6.4 Charter \$ 612.5 Joint Use \$ - General Fund FY 21/22 \$ - General Fund FY 22/23 \$ - General Fund FY 23/24 \$ 182.1	Class Size Reduction	\$	-	
HPI \$ - ORG \$ 6.4 Charter \$ 612.5 Joint Use \$ - General Fund FY 21/22 \$ - General Fund FY 22/23 \$ - General Fund FY 23/24 \$ 182.1	COS	\$	-	
ORG \$ 6.4 Charter \$ 612.5 Joint Use \$ - General Fund FY 21/22 \$ - General Fund FY 22/23 \$ - General Fund FY 23/24 \$ 182.1	CTE	\$	604.3	
ORG \$ 6.4 Charter \$ 612.5 Joint Use \$ - General Fund FY 21/22 \$ - General Fund FY 22/23 \$ - General Fund FY 23/24 \$ 182.1	HPI	\$	-	
Charter \$ 612.5 Joint Use \$ - General Fund FY 21/22 \$ - General Fund FY 22/23 \$ - General Fund FY 23/24 \$ 182.1	ORG	\$	6.4	
Joint Use \$ - General Fund FY 21/22 \$ - General Fund FY 22/23 \$ - General Fund FY 23/24 \$ 182.1	Charter	\$	612.5	
General Fund FY 21/22 \$ - General Fund FY 22/23 \$ - General Fund FY 23/24 \$ 182.1	Joint Use		-	
General Fund FY 22/23 \$ - General Fund FY 23/24 \$ 182.1			-	
General Fund FY 23/24 \$ 182.1			-	
			182.1	
	Remaining Bond Authority	\$	8,241.1	15.1%
Grand Total \$ 54,491 100.0%		_		

^{*}Includes Energy Efficiency, Small High Schools, Seismic Repair, and the transfer of Critically Overcrowded School Facilities Program Funds to New Construction (\$700 million and \$68.1 million from Prop. 47; \$288.8 million, \$318.3 million, \$215.3 million, \$215.7 million,

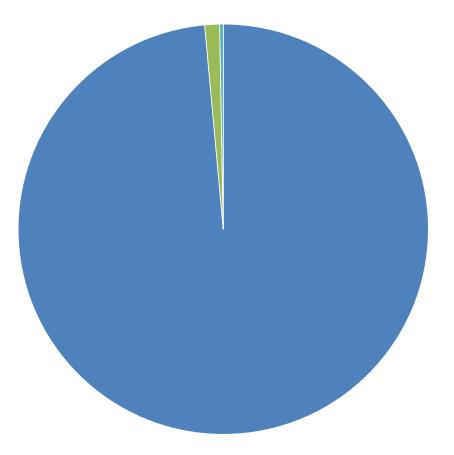
Proposition 2 Bond Authority - \$8.500 billion (in millions of dollars)



.	- 1		
Proposition 2			
New Construction	\$	34.0	
Small School District	\$	-	
Modernization	\$	40.5	
Small School District	\$	-	
Lead in Water Remediation	\$	-	
CTE	\$	5.7	
Charter	\$	5.7	
Apportioned	\$	85.9	1.0%
New Construction	\$	74.8	
Small School District	\$	-	
Modernization	\$	321.1	
Small School District	\$	-	
Lead in Water Remediation	\$	-	
CTE	\$	-	
Charter	\$	-	
Unfunded Approvals	\$	395.9	4.7%
New Construction	\$	2,861.2	
Small School District	\$	330.0	
Modernization	\$	3,123.4	
Small School District	\$	400.0	
Lead in Water Remediation	\$	115.0	
CTE	\$	594.3	
Charter	\$	594.3	
Remaining Bond Authority	\$	8,018.2	94.3%
Grand Total	\$	8,500	100.0%

- Apportioned \$85.9
- Unfunded Approvals \$395.9
- Remaining Bond Authority \$8,018.2

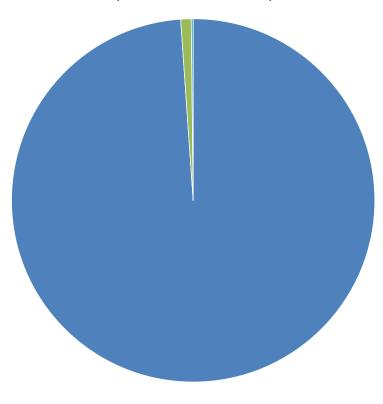
Proposition 51 Bond Authority - \$7.250 billion (in millions of dollars)



	_		
Proposition 51 T	ota	als	
New Construction	\$	2,998.6	
Modernization	\$	2,997.0	
CTE	\$	490.1	
Charter	\$	409.4	
General Fund FY 21/22	\$	250.0	
Apportioned	\$	7,145.1	98.6%
New Construction	\$	-	
Modernization	\$	-	
CTE	\$	-	
Charter	\$	84.6	
General Fund FY 21/22	\$	-	
Unfunded Approvals	\$	84.6	1.2%
New Construction	\$	1.4	
Modernization	\$	3.0	
CTE	\$	9.9	
Charter	\$	6.0	
General Fund FY 21/22	\$	-	
Remaining Bond Authority	\$	20.3	0.3%
Grand Total	\$	7,250	100.0%

- Apportioned \$7,145.1
- Unfunded Approvals \$84.6
- Remaining Bond Authority \$20.3

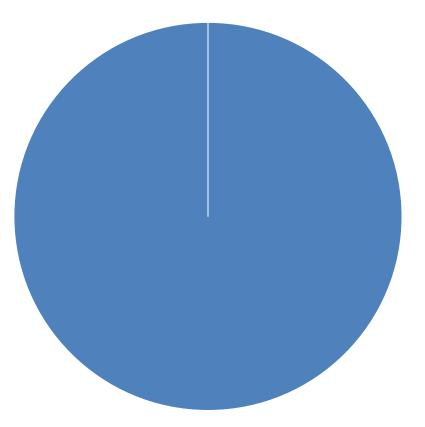
Proposition 1D Bond Authority - \$7.358 billion (in millions of dollars)



Proposition 1D Totals						
New Construction	\$	1,700.5				
Seismic Repair	\$	199.5				
Modernization	\$	3,300.0				
CTE	\$	499.9				
HPI	\$	100.0				
ORG	\$	993.6				
Charter	\$	425.5				
Joint Use	\$ \$	57.5				
Apportioned		7,276.5	98.9%			
New Construction	\$ \$ \$ \$ \$ \$ \$ \$	-				
Seismic Repair	\$	-				
Modernization	\$	-				
CTE	\$	-				
HPI	\$	-				
ORG	\$	-				
Charter	\$	68.6				
Joint Use	\$	-				
Unfunded Approvals	\$ \$	68.6	0.9%			
New Construction	\$	-				
Seismic Repair	\$	-				
Modernization	\$	-				
CTE	\$	0.1				
HPI	\$	-				
ORG	\$ \$	6.4				
Charter	\$	5.9				
Joint Use	\$ \$	-				
Remaining Bond Authority		12.4	0.2%			
Grand Total	\$	7,358	100.0%			

- Apportioned \$7,276.5
- Unfunded Approvals \$68.6
- Remaining Bond Authority \$12.4

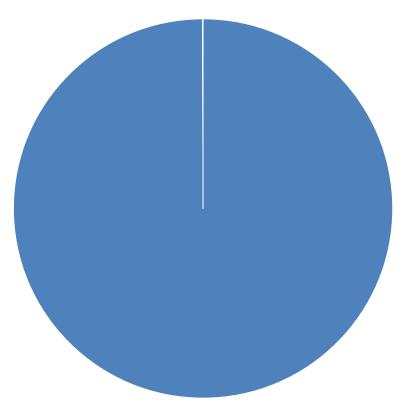
Proposition 55
Bond Authority - \$10.023 billion
(in millions of dollars)



	_						
Proposition 55 Totals							
New Construction	\$	6,132.8					
Modernization	\$	2,250.0					
COS	\$	1,271.2					
Charter	\$	269.7					
Joint Use	\$	66.7					
Apportioned	\$	9,990.4	99.7%				
New Construction	\$	-					
Modernization	\$	_					
COS	\$	_					
Charter	\$	27.1					
Joint Use	\$	-					
Unfunded Approvals	\$	27.1	0.3%				
New Construction	\$	1.8					
Modernization	\$	-					
COS	\$	_					
Charter	\$	3.2					
Joint Use	\$	-					
Remaining Bond Authority	\$	5.0	0.0%				
Grand Total	\$	10,023	100.0%				

- Apportioned \$9,990.4
- Unfunded Approvals \$27.1
- Remaining Bond Authority \$5.0

Proposition 47
Bond Authority - \$11.400 billion (in millions of dollars)

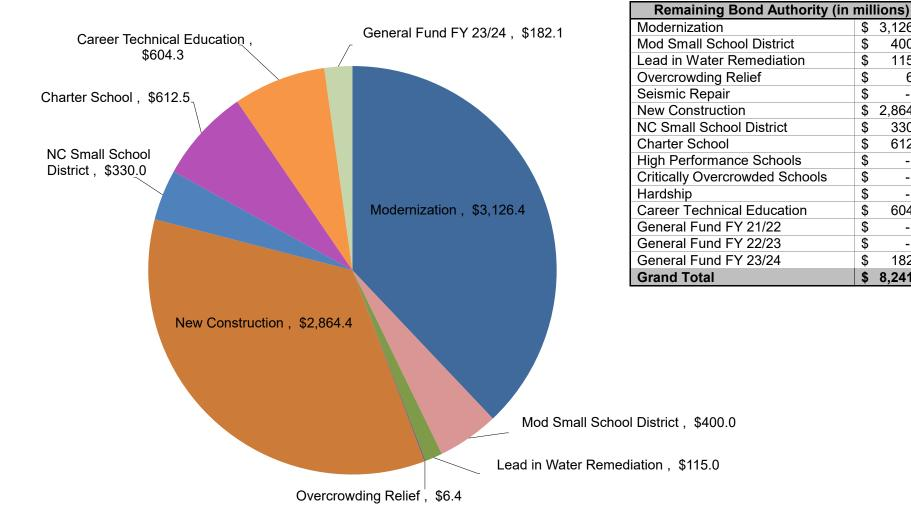


Proposition 47 Totals						
New Construction	\$	7,018.1				
Modernization	\$	3,300.0				
COS	\$	931.9				
Charter	\$	94.7				
Joint Use	\$	50.0				
Apportioned	\$	11,394.7	100.0%			
New Construction	\$	-				
Modernization	\$	-				
COS	\$	-				
Charter	\$	2.2				
Joint Use	\$	-				
Unfunded Approvals	\$	2.2	0.0%			
New Construction	\$	-				
Modernization	\$	-				
COS	\$	-				
Charter	\$	3.1				
Joint Use	\$	-				
Remaining Bond Authority	\$	3.1	0.0%			
Grand Total	\$	11,400	100.0%			

- Apportioned \$11,394.7
- Unfunded Approvals \$2.2
- Remaining Bond Authority \$3.1

Remaining Bond Authority - \$8,241.1 million

(by program, in millions) As of April 23, 2025 SAB



\$ 3,126.4

\$ 2,864.4

\$

\$

\$

\$

\$

\$

\$

\$

\$

\$

\$

400.0

115.0

330.0

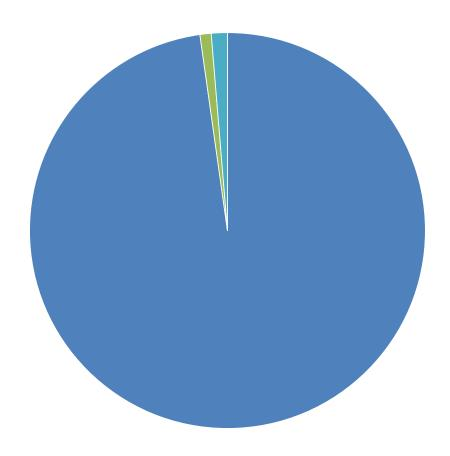
612.5

604.3

182.1 \$ 8,241.1

6.4

California Preschool, Transitional and Full-Day Kindergarten Facilities Grant Program - \$687.2 million (in millions of dollars)

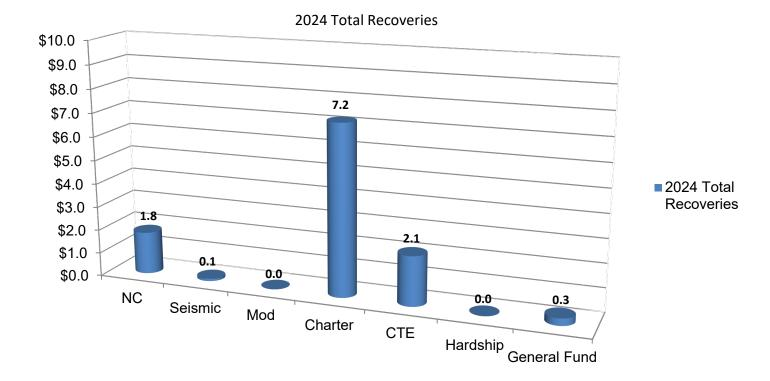


California Preschool, Transitional and Full-Day Kindergarten Facilities Grant Program Totals						
FY 2018/2019	\$	96.7				
FY 2021/2022	\$	477.7				
FY 2022/2023	\$	97.5				
Apportioned	\$	671.9	97.8%			
FY 2018/2019	\$	0.5				
FY 2021/2022	\$	3.3				
FY 2022/2023	\$	2.5				
Administrative Costs	\$	6.3	0.9%			
FY 2018/2019	\$	-				
FY 2021/2022	\$	9.0				
FY 2022/2023	\$					
Remaining Authority	\$	9.0	1.3%			
Grand Total	\$	687.2	100.0%			

- Apportioned \$671.9
- Administrative Costs \$6.3
- Remaining Authority \$9.0

Fund Recoveries* - 2024

(Totals represented in millions of dollars)



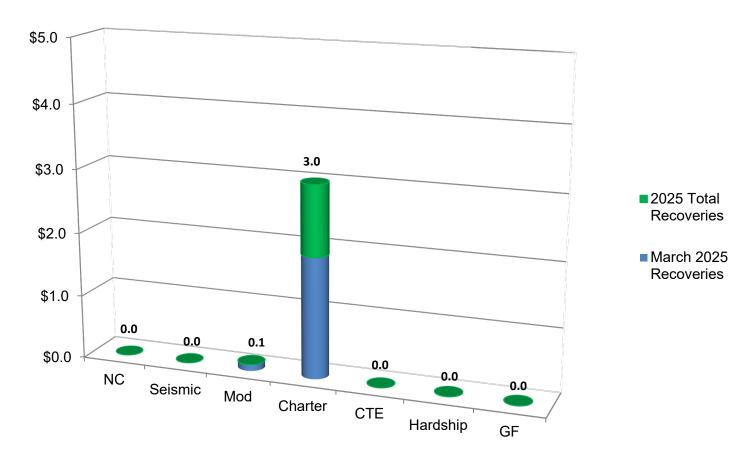
	2024
	Totals**
NC	\$1,801,476
Seismic	\$140,410
Modernization	\$19,631
Charter	\$7,178,989
CTE	\$2,104,561
Hardship	\$15,463
General Fund	\$340,346
Total	\$11,600,876

^{*}Includes bond proceeds returned (authority may not be available) to the program through reductions to cost incurred, close-outs, loan repayments, rescissions, and special education local plan area transfers.

^{** 2024} Totals does not reflect any reallocation of authority. For current availability of bond authority, see Status of Funds.

Fund Recoveries* - as of March 26, 2025

(Chart totals represented in millions of dollars)



(Amounts below are whole dollars)

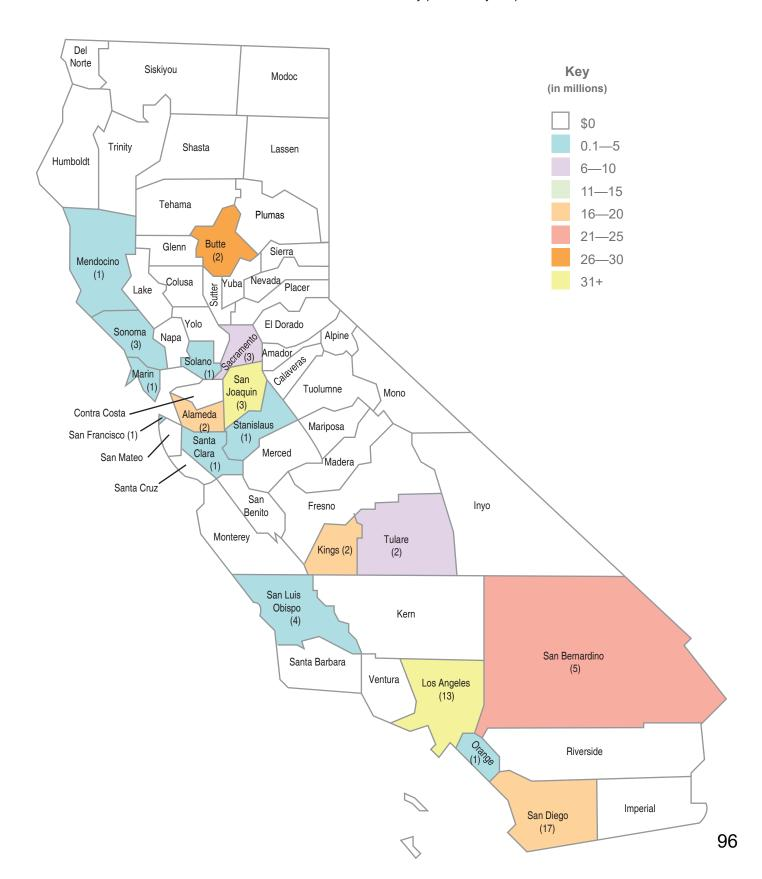
March	1A	47	55	1D	51	General	March	2025
2025						Fund	Totals	Totals**
NC	\$0	\$0	\$0	\$0	\$0	\$0	\$0	\$0
Seismic	\$0	\$0	\$0	\$0	\$0	\$0	\$0	\$0
Modernization	\$0	\$0	\$0	\$0	\$113,722	\$0	\$113,722	\$113,722
Charter	\$0	\$255,239	\$978,075	\$611,835	\$31,958	\$0	\$1,877,107	\$3,014,333
CTE	\$0	\$0	\$0	\$0	\$105	\$0	\$105	\$46,375
Hardship	\$0	\$0	\$0	\$0	\$0	\$0	\$0	\$0
General Fund	\$0	\$0	\$0	\$0	\$0	\$0	\$0	\$0
Total							\$1,990,934	\$3,174,430

*Includes bond proceeds returned (authority may not be available) to the program through reductions to cost incurred, close-outs, loan repayments, rescissions, and special education local plan area transfers.

^{** 2025} Totals does not reflect any reallocation of authority. For current availability of bond authority, see Status of Funds.

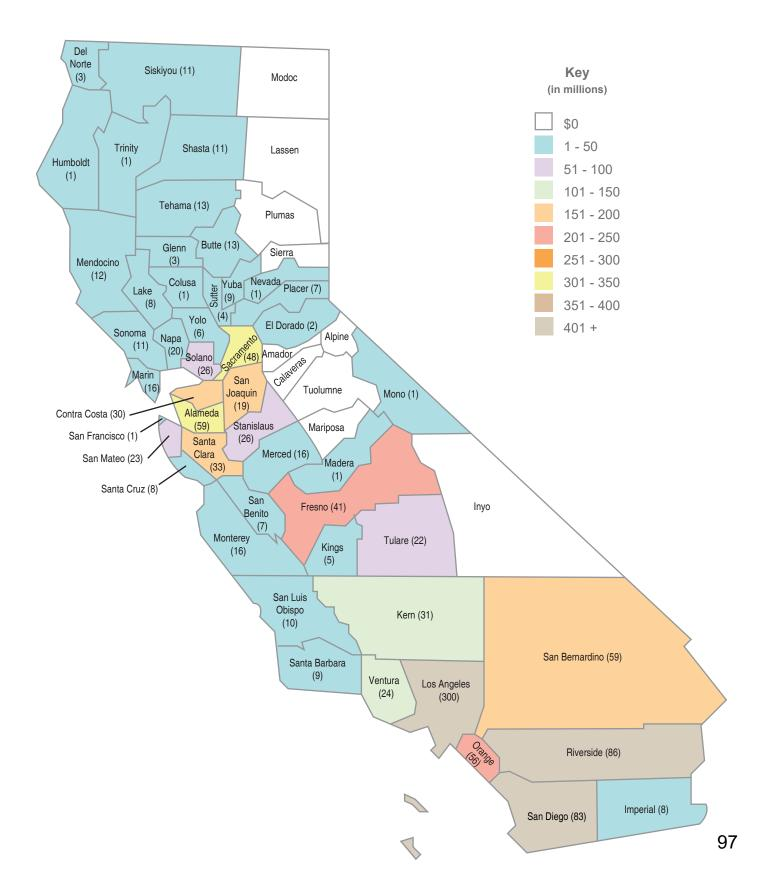
School Facility Program Proposition 2 Unfunded Approvals by County

The graphic below displays the amount of Unfunded Approvals (\$236.5 million) for 56 School Facility Program projects from 30 school districts as of March 31, 2025. The data includes bond authority provided by Proposition 2.



School Facility Program Proposition 2 Current Workload by County

The graphic below displays the Office of Public School Construction's Workload List for New Construction and Modernization (\$4.8 billion) for 1,200 School Facility Program projects from 287 school districts as of March 31, 2025. The projects are being allocated from bond authority provided by Proposition 2.



Proposition 2 Distribution As of 3/31/2025

County		Δnn	ortioned	Unfunded		Workload List	
Alameda 0 \$. 2 \$ 17,800,935.00 \$9 \$ 314,516,573.00 Alameda 0 \$. 0 \$. 0 \$. 0 \$ 1. 0 \$ 1. 1 \$ 1. 1,600,673.00 Arnador 0 \$ \$. 0 \$ \$. 0 \$ \$. 0 \$ \$ 0 \$ \$ 0 \$ \$ 0 \$ \$ 0 \$ \$	County						
Alpine 0 S -	•	•		-		•	
Amadar							
Butte 0	'		'			_	
Calaverás O S - O							
Colusa 0 S - 0 S - 1 S 1,844,972,00 Contra Costra 0 S - 0 S - 30 S 167,750,105.08 Pel Norte 0 S - 0 S - 33 S 167,750,105.08 Pel Norte 0 Del Norte 0 S - 0 S - 33 S 167,750,105.08 Pel Norte 0 Del Norte 0 D S - 0 S - 2 S 787,663.01.93 (Sentence of the Norte O S - 0 S - 2 S 787,663.01.93 (Sentence of the Norte O S - 0 S - 2 S 787,663.01.93 (Sentence of the Norte O S - 0 S - 41 S 200,653,005.01.01 (Sentence of the Norte O S - 0 S - 41 S 200,653,005.01.01 (Sentence of the Norte O S - 0 S - 1 S S 6,052,493.00 (Sentence of the Norte O S - 0 S - 1 S S 5,053,005.01 (Sentence of the Norte O S - 0 S			·				
Contra Costal 0 S - 0 S - 30 S 16,7750,105,08 Del Royte 0 S - 0 S - 3 S 6,756,996,00 El Dorrado 0 S - 0 S - 2 S 78,7683,00 Preseno 0 S - 0 S - 2 S 78,7683,00 Preseno 0 S - 0 S - 41 S 208,635,001 99 Rumboldt 0 S - 0 S - 1 S 539,7680 Preseno 0 S - 0 S - 1 S 539,7768,00 Preseno 0 S - 0 S - 1 S 539,7768,00 Preseno 0 S - 0 S - 1 S 539,7768,00 Preseno 0 S - 0 S - 1 S 539,7768,00 Preseno 0 S - 0 S - 1 S 539,7768,00 Preseno 0 S - 0 S - 1 S 539,7768,00 Preseno 0 S - 0 S - 1 S 539,7768,00 Preseno 0 S - 0 S - 0 S - 0 S - 1 S 539,7768,00 Preseno 0 S -			'				·
Del Nortre 0							, , , , , , , , , , , , , , , , , , ,
El Dorado							· · · · · ·
Fresno					·		
Glenn 0 S - 0 S - 1 S - 3 S 6,052,043.00 mignerial 0 S - 0 S - 1 S S 37,755,517.00 mignerial 0 S - 0 S - 1 S S 37,755,517.00 mignerial 0 S - 0 S							
Humboldt							· · · · · ·
Imperial 0 S S							, , ,
Impo			'				· · · · · · · · · · · · · · · · · · ·
Kern 0 S - 0 S - 31 S 107,504,913.99 Kings 0 S - 2 S 18,433,914.00 S S 5,589,663.00 Lassen 0 S - 0 S - 8 S 10,773,730.00 Lassen 0 S - 0 S - 8 S 10,773,730.00 Lassen 0 S - 0 S - 0 S - 0 S - 1 S 1,532,82,876.00 Madera 0 S - 0 S - 1 S 1,532,82,876.00 Madera 0 S - 0 S - 1 S 1,532,82,876.00 Madera 0 S - 0 S - 1 S 1,532,82,876.00 Madera 0 S - 0 S - 1 S 1,532,82,876.00 Madera 0 S - 0 S - 1 S 1,532,82,876.00 Madera 0 S - 0 S - 1 S 1,532,82,876.00 Madera 0 S - 0 S - 1 S 1,532,82,876.00 Madera 0 S - 0 S - 0 S - 1 S 1,331,086.00 Madera 0 S - 0 S - 0 S - 1 S 1,593,672.00 Madera 0 S - 0 S - 0 S - 1 S 1,593,672.00 Mendocino 0 S - 1 S 1,693,672.00 Merced 0 S - 0 S - 1 S 1,693,672.00 Mono 0 S - 0 S - 1 S 1,245,947.00 Mono 0 S - 0 S - 1 S 1,245,947.00 Mono 0 S - 1 S 1,245,947.00 Mono 0 S - 1 S 1,245,947.00 Mono 0 S - 1 S 1,569,447.00 Mevada 0 S - 0 S - 1 S 1,569,447.00 Merced 0 S - 0 S - 7 S 36,682,827.00 Placer 0 S - 0 S - 7 S 36,682,827.00 Placer 0 S - 0 S - 7 S 36,682,827.00 Placer 0 S - 0 S - 7 S 36,682,827.00 Placer 0 S - 0 S - 7 S 36,682,827.00 Mono 0 S - 1 S 1,569,447.00 Mono 0 S - 1 S 1,569,447.00 Mendocino 0 S -							
Kings 0 S - 2 S 18,433,914.00 S S 5,589,663.00 lake 0 O S - 0 S - 8 S 10,971,373.00 lake 0 O S - 0 S - 8 S 10,971,373.00 lake 0 O S - 0 S - 8 S 10,971,373.00 lassem 0 O S - 0 S - 0 S - 0 S S - 1 S 1,532,828,76.00 Marinos 0 S - 11 S 1,532,828,76.00 Marinos 0 S - 11 S 954,161.00 16 S 21,774,842.00 Marinos 0 S - 1 S 5,541,61.00 16 S 21,774,842.00 Marinos 0 S - 1 S 1,693,672.00 12 S 19,200,008.00 Marinos 0 S - 1 S 1,693,672.00 12 S 19,200,008.00 Marinos 0 S - 1 S 1,693,672.00 12 S 19,200,008.00 Marinos 0 S - 1 S 1,693,672.00 12 S 19,200,008.00 Marinos 0 S - 0 S - 16 S 34,517,861.78 Modoc 0 S - 0 S - 16 S 34,517,861.78 Modoc 0 S - 0 S - 16 S 34,517,861.78 Modoc 0 S - 0 S - 16 S 34,517,861.78 Modoc 0 S - 0 S - 16 S 34,517,861.78 Modoc 0 S - 0 S - 1 S 1,245,947.00 16 S 39,393,804.34 Modoc 0 S - 0 S - 1 S 1,245,947.00 16 S 39,393,804.34 Modoc 0 S - 0 S - 1 S 1,245,947.00 16 S 39,393,804.34 Modoc 0 S - 0 S - 1 S 1,245,947.00 16 S 39,393,804.34 Modoc 0 S - 0 S - 1 S 1,245,947.00 16 S 39,393,804.34 Modoc 0 S - 0 S - 1 S 1,245,947.00 16 S 39,393,804.34 Modoc 0 S - 0 S - 1 S 1,245,947.00 16 S 39,393,804.34 Modoc 0 S - 0 S - 1 S 1,245,947.00 16 S 39,393,804.34 Modoc 0 S - 0 S - 1 S 1,245,947.00 16 S 39,393,804.34 Modoc 0 S - 0 S - 1 S 1,245,947.00 16 S 39,393,804.34 Modoc 0 S - 0 S - 1 S 1,245,947.00 16 S 39,393,804.34 Modoc 0 S - 0 S - 1 S 1,569,447.00 56 S 241,207,928.20 Modoc 0 S - 1 S 1,569,447.00 56 S 241,207,928.20 Modoc 0 S - 1 S 1,569,447.00 56 S 241,207,928.20 Modoc 0 S - 0 S - 7 S 36,568,000.00 S - 7 S 36,568,000.00 S - 7 S 36,568,000.00 S - 7 S 36,591,538.00 S - 0 S - 7 S 36,568,000.00 S - 7 S 35,591,538.00 S - 0 S - 7 S 35,591,538.00 S - 1 S 5,668,600.00 S - 7 S 35,591,538.00 S - 1 S 5,668,600.00 S - 7 S 35,591,538.00 S - 1 S 5,668,600.00 S - 7 S 35,591,538.00 S - 1 S 5,668,600.00 S - 7 S 35,591,538.00 S - 7 S 35,591,538.0	-		·				
Lake 0 \$ - 0 \$ - 0 \$ - 0 \$ - 0 \$ 8 \$ 10,971,373.00 Lassen 0 \$ - 0 \$ \$ - 0 \$ \$ - 0 \$ \$ 0 \$ \$ 10 \$							· · · · ·
Lassen O \$ - 0 \$ - 0 \$ - 0 \$ S O \$ S O \$ S Los Angeles O \$ 5 - 21 \$ 67,392,280.00 \$ 300 \$ 1,153,282,876.00 Marin O \$ 5 - 1 \$ 1,331,086.00 Marin O \$ 5 - 1 \$ 5 954,161.00 \$ 16 \$ 21,774,842.00 Mariposa O \$ 5 - 0 \$ 5 - 0 \$ 5 - 0 \$ \$ - 0 \$ \$ 1 \$ 1,331,086.00 Mariposa O \$ 5 - 1 \$ 5 1,693,672.00 \$ 12 \$ 19,093,008.00 Marced O \$ 5 - 1 \$ 5 1,693,672.00 \$ 12 \$ 19,093,008.00 Merced O \$ 5 - 0 \$ 5 - 1 \$ 1,693,672.00 \$ 12 \$ 19,093,008.00 Merced O \$ 5 - 0 \$ 5 - 1 \$ 1,693,672.00 \$ 12 \$ 19,093,008.00 Merced O \$ 5 - 0 \$ 5 - 1 \$ 1,693,672.00 \$ 12 \$ 19,093,008.00 Merced O \$ 5 - 0 \$ 5 - 1 \$ 321,989.00 Monterey O \$ 5 - 1 \$ 5 1,245,947.00 \$ 16 \$ 39,934,804.34 Monterey O \$ 5 - 1 \$ 5 1,245,947.00 \$ 16 \$ 39,934,804.34 Monterey O \$ 5 - 1 \$ 5 1,245,947.00 \$ 16 \$ 39,934,804.34 Monterey O \$ 5 - 1 \$ 5 1,569,447.00 \$ 56 \$ 241,207,928.20 Planas O \$ 5 - 1 \$ 5 1,569,447.00 \$ 56 \$ 241,207,928.20 Planas O \$ 5 - 1 \$ 5 1,569,447.00 \$ 56 \$ 241,207,928.20 Planas O \$ 5 - 0 \$ 5 - 1 \$ \$ 36,582,824.00 \$ 50 \$ 241,207,928.20 Planas O \$ 5 - 0 \$ 5 - 7 \$ 36,682,823.00 \$ 50 \$ 241,207,928.20 Planas O \$ 5 - 0 \$ 5 - 7 \$ 36,682,823.00 \$ 50 \$ 50 \$ 241,207,928.20 Planas O \$ 5 - 0 \$ 5 - 7 \$ 36,582,823.00 \$ 50 \$ 50 \$ 241,207,928.20 Planas O \$ 5 - 0 \$ 5 - 7 \$ 35,591,588.00 \$ 50 \$ 50 \$ 50 \$ 50 \$ 50 \$ 50 \$ 50 \$	_		'				· · · ·
Los Angeles			·				
Madera 0 \$ - 0 \$ - 1 \$ 1,331,086.00 Marin 0 \$ - 1 \$ 954,161.00 16 \$ 21,774,842.00 Marinosa 0 \$ - 0 \$ - 0 \$ Mendocino 0 \$ - 1 \$ 1,693,672.00 12 \$ 19,209,008.00 Mordoc 0 \$ - 0 \$ - 16 \$ 34,517,861.78 Mondoc 0 \$ - 0 \$ - 0 \$ Mono 0 \$ - 0 \$ - 1 \$ 321,939.00 Mono 0 \$ - 0 \$ - 1 \$ 321,939.00 Mono 0 \$ - 0 \$ - 1 \$ 31,939.40.43 Nevada 0 \$ - 0 \$ - 1 \$ 4199,229.00 <							•
Marin 0 \$ - 1 \$ 954,161.00 16 \$ 21,774,842.00 Mariposa 0 \$ - 0 \$ - 0 \$ Mendocino 0 \$ - 0 \$ - 16 \$ 34,517,861.78 Modoc 0 \$ - 0 \$ - 16 \$ 34,517,861.78 Mono 0 \$ - 0 \$ - 0 \$ - Monterey 0 \$ - 0 \$ - 1 \$ 31,245,947.00 16 \$ 39,934,804.34 Napa 0 \$ - 1 \$ 1,245,947.00 16 \$ 39,934,804.34 Napa 0 \$ - 0 \$ - 20 \$ 35,14,906.00 Orange 0 \$ - 0 \$ - 1 \$ 1,496,200 Orange 0 \$ - 0 \$			·				
Mariposa 0 \$ 0 \$ 0 \$ Mendocino 0 \$ - 1 \$ 1,693,672.00 12 \$ 19,209,008.00 Merced 0 \$ - 0 \$ - 16 \$ 34,517,861.78 Modoc 0 \$ - 0 \$ - 0 \$ Mono 0 \$ - 0 \$ - 1 \$ 321,989.00 Mono 0 \$ - 0 \$ - 1 \$ 321,989.00 Mono 0 \$ - 1 \$ 1,245,947.00 16 \$ 39,348.04 34 Napa 0 \$ - 0 \$ - 1 \$ 4,199,229.00 1 \$ 4,199,229.00 1 \$ 4,199,229.00 1 \$ 4,199,229.00 1 \$ 1,569,447.00 \$ 6 \$ 241,207,982.00 1 \$ 1,002,798.20 1 \$ 1,002,798.20 1 \$ 1,002,798.20 1 \$ 1,002,7			·				, ,
Mendocino 0 \$ - 1 \$ 1,693,672.00 12 \$ 1,9209,008.00 Merced 0 \$ - 0 \$ - 16 \$ 34,517,861.78 Mondor 0 \$ - 0 \$ - 0 \$ Montor 0 \$ - 0 \$ - 1 \$ 34,198.00 Monterey 0 \$ - 1 \$ 1,245,947.00 16 \$ 39,934,804.34 Napa 0 \$ - 0 \$ - 20 \$ 3,551,496.00 6 \$ 4,199,229.00 Nevada 0 \$ - 0 \$ - 1 \$ 4,199,229.00 Orange 0 \$ - 0 \$ - 1 \$ 4,199,229.00 Orange 0 \$ - 0 \$ - 1 <th< td=""><td></td><td></td><td>'</td><td></td><td></td><td></td><td></td></th<>			'				
Merced 0 \$ - 16 \$ 34,517,861.78 Modoc 0 \$ - 0 \$ - 0 \$ - 0 \$ - 0 \$ - 0 \$ - 0 \$ - 1 \$ 321,989,00 Monterey 0 \$ - 1 \$ 321,989,00 Monterey 0 \$ - 1 \$ 321,989,00 34,904,00 Monterey 0 \$ - 1 \$ 3,198,00 Monterey 0 \$ - 1 \$ 3,198,00 34,00 30,41,490,60 Monterey 0 \$ - 20 \$ - 20 \$ 3,594,90 30,40 \$ - 1 \$ 4,199,229,00 Organge 0 \$ - 1 \$ 4,199,229,00 Organge 0 \$ - 1 \$ 1,499,229,00 Organge 0 \$			·	_			,
Modoc 0 \$ - 0 \$ - 0 \$ - 0 \$ - 0 \$ - 0 \$ - 1 \$ 321,999.00 Montone 0 \$ - 1 \$ 321,999.00 16 \$ 39,934,804.34 Napa 0 \$ - 1 \$ 321,999.00 16 \$ 39,934,804.34 Napa 0 \$ - 20 \$ 35,514,906.00 Nevada 0 \$ - 20 \$ 35,514,906.00 Nevada 0 \$ - 1 \$ 4,199,229.00 O \$ - 1 \$ 4,199,229.00 O \$ - 1 \$ 4,199,229.00 O \$ - 1 \$ 1,196,006.00 S 4 4,199,229.00 O \$ - 1 \$ 1,196,006.00 \$ - 1 \$ 1,290,798,009 \$ 3 <							
Monto 0 \$ - 0 \$ - 1 \$ 321,989.00 Monterey 0 \$ - 1 \$ 1,245,947.00 16 \$ 39,934,804.34 Napa 0 \$ - 0 \$ - 20 \$ 35,514,906.00 Nevada 0 \$ - 0 \$ - 1 \$ 4,199,229.00 Orange 0 \$ - 1 \$ 1,569,447.00 56 \$ 241,207,928.20 Placer 0 \$ - 0 \$ - 7 \$ 36,682,827.00 Placer 0 \$ - 0 \$ - 7 \$ 36,682,827.00 Placer 0 \$ - 0 \$ - 7 \$ 36,682,827.00 Placer 0 \$ - 0 \$ - 7 \$ 36,682,827.00 Sarramelto 0 \$ - 0 \$ - 7			·				
Monterey 0 \$ - 1 \$ 1,245,947.00 16 \$ 39,934,804.34 Napa 0 \$ - 0 \$ - 20 \$ 35,514,906.00 Nevada 0 \$ - 0 \$ - 1 \$ 4,199,229.00 Orange 0 \$ - 1 \$ 1,569,447.00 56 \$ 241,207,928.20 Placer 0 \$ - 0 \$ - 7 \$ 36,682,827.00 Plumas 0 \$ - 0 \$ - 7 \$ 36,682,827.00 Plumas 0 \$ - 0 \$ - 0 \$ - 7 \$ 36,682,827.00 Plumas 0 \$ - 0 \$ - 0 \$ - 0 \$ - 1 \$ 142,019,219,00 9 8 10,214,20			·				· ·
Napa 0 \$ - 0 \$ - 20 \$ 35,514,906.00 Nevada 0 \$ - 0 \$ - 1 \$ 4,199,229.00 Placer 0 \$ - 1 \$ 1,569,447.00 56 \$ 241,207,928.20 Placer 0 \$ - 0 \$ - 7 \$ 36,682,827.00 Plumas 0 \$ - 0 \$ - 7 \$ 36,682,827.00 Plumas 0 \$ - 0 \$ - 0 \$ - 7 \$ 36,682,827.00 Plumas 0 \$ - 0 \$ - 0 \$ - 0 \$ - 7 \$ 36,682,827.00 Plumas 0 \$ - 0 \$ - 0 \$ - 86 \$ 442,019,870.34 Sacramento 0 \$ - 3 \$ \$ 8,998,193.00 48 \$ 310,434,829.98 San Benito 0 \$ - 3 \$ \$ 8,998,193.00 48 \$ 310,434,829.98 San Benito 0 \$ - 0 \$ - 7 \$ 35,591,538.00 San Bernardino 0 \$ - 5 \$ 21,983,001.00 59 \$ 165,562,613.33 San Diego 0 \$ - 1 \$ 17,093,009.98 83 \$ 451,528,759.73 San Joaquin 0 \$ - 1 \$ 17,093,009.98 83 \$ 451,528,759.73 San Joaquin 0 \$ - 3 \$ 43,017,497.00 19 \$ 196,068,908.00 San Mateo 0 \$ - 4 \$ 5,762,84.00 10 \$ 17,968,011.00 San Mateo 0 \$ - 0 \$ - 23 \$ 61,590,741.00 Santa Barbara 0 \$ - 0 \$ - 23 \$ 61,590,741.00 Santa Barbara 0 \$ - 0 \$ - 9 \$ 29,787,093.00 Santa Clara 0 \$ - 1 \$ 3,619,142.00 33 \$ 5154,037,706.00 Santa Clara 0 \$ - 1 \$ 3,619,142.00 33 \$ 5154,037,706.00 Santa Clara 0 \$ - 1 \$ 3,619,142.00 33 \$ 5154,037,706.00 Santa Clara 0 \$ - 1 \$ 3,619,142.00 33 \$ 5154,037,706.00 Santa Clara 0 \$ - 1 \$ 3,619,142.00 33 \$ 5154,037,706.00 Santa Clara 0 \$ - 1 \$ 3,619,142.00 33 \$ 5154,037,706.00 Santa Clara 0 \$ - 1 \$ 5,764,840.00 10 \$ 17,968,111.00 Santa Clara 0 \$ - 1 \$ 5,764,840.00 11 \$ 13,928,058.33 Solano 0 \$ - 1 \$ 5,708,161.00 26 \$ 56,105,151.00 Sonoma 0 \$ - 1 \$ 5,708,161.00 26 \$ 56,105,151.00 Sonoma 0 \$ - 1 \$ 5,708,161.00 26 \$ 56,105,151.00 Sonoma 0 \$ - 1 \$ 5,708,161.00 26 \$ 56,105,151.00 Sonoma 0 \$ - 1 \$ 5,708,161.00 26 \$ 56,105,151.00 Sonoma 0 \$ - 1 \$ 5,708,161.00 26 \$ 56,105,151.00 Sonoma 0 \$ - 1 \$ 5,708,161.00 26 \$ 56,105,151.00 Sonoma 0 \$ - 1 \$ 5,708,161.00 26 \$ 56,105,151.00 Sonoma 0 \$ - 1 \$ 5,708,161.00 26 \$ 56,105,151.00 Sonoma 0 \$ - 1 \$ 5,708,161.00 26 \$ 56,105,151.00 Sonoma 0 \$ - 1 \$ 5,708,161.00 26 \$ 56,105,151.00 Sonoma 0 \$ - 1 \$ 5,708,161.00 26 \$ 56,105,151.00 Sonoma 0 \$ - 1 \$ 5,708,161.00 26 \$ 56,105,151.00 Sonoma 0 \$ - 1 \$ 5,708,161.00 26 \$ 56,105,151.00 Sonoma 0 \$ - 1 \$ 5,708,1			·				,
Nevada 0 \$ - 0 \$ - 1 \$ 4,199,229.00 Orange 0 \$ - 1 \$ \$ 1,569,447.00 \$ 56 \$ 241,207,928.20 Placer 0 \$ - 0 \$ - 7 \$ 36,682,827.00 Plumas 0 \$ - 0 \$ - 7 \$ 36,682,827.00 Plumas 0 \$ - 0 \$ - 7 \$ 36,682,827.00 Plumas 0 \$ - 0 \$ - 7 \$ 36,682,827.00 Plumas 0 \$ - 0 \$ - 0 \$ - 7 \$ 36,682,827.00 Plumas 0 \$ - 0 \$ - 0 \$ - 7 \$ 31,092,703.40 Sacramento 0 \$ - 0 \$ - 7 \$ 310,434,829.98 Sacramento 0 \$ - 3 \$ 8,998,193.00 \$ 48 \$ 310,434,829.98 San Bernardino 0 \$ - 5 \$ 21,983,001.00 \$ 9 \$ 165,562,613.33 San Diego 0 \$ - 1 \$ 17,093,009.98 \$ 83 \$ 451,528,759.73 San Francisco 0 \$ - 1 \$ 17,093,009.98 \$ 83 \$ 451,528,759.73 San Irancisco 0 \$ - 1 \$ 5,668,600.00 \$ 5 - 2 \$ 5 \$ 61,590,741.00 \$ 5 \$ 1,7968,011.00	· · · · · · · · · · · · · · · · · · ·		'				,,,
Orange 0 \$ - 1 \$ 1,569,447.00 56 \$ 241,207,928.20 Placer 0 \$ - 0 \$ - 0 \$ - 7 \$ 36,682,827.00 Placer 0 \$ 5 - 0 \$ 5 - 7 \$ \$ 36,682,827.00 Plumas 0 \$ 5 - 0 \$ 5 - 0 \$ 5 - 0 \$ 5 - 86 \$ 442,019,870.34 \$ Sacramento 0 \$ 5 - 0 \$ 5 - 86 \$ 442,019,870.34 \$ Sacramento 0 \$ 5 - 3 \$ \$ 8,998,193.00 \$ 48 \$ 310,434,829.98 \$ San Benito 0 \$ 5 - 0 \$ 5 - 7 \$ \$ 35,591,538.00 \$ San Bernardino 0 \$ 5 - 5 \$ \$ 21,983,001.00 \$ 59 \$ 165,562,613.33 \$ San Diego 0 \$ 5 - 1 \$ \$ 17,093,009.98 \$ 33 \$ \$ 451,528,759.73 \$ San Francisco 0 \$ 5 - 1 \$ \$ 5,668,600.00 \$ 0 \$ 5 - 1 \$ \$ 5,668,600.00 \$ 0 \$ 5 - 3 \$ \$ \$ 43,017,497.00 \$ 19 \$ \$ 196,068,908.00 \$ San Luis Obispo 0 \$ 5 - 4 \$ \$ 5,762,984.00 \$ 10 \$ \$ 17,968,011.00 \$ San Mateo 0 \$ 5 - 4 \$ \$ 5,762,984.00 \$ 10 \$ \$ 17,968,011.00 \$ Santa Barbara 0 \$ 5 - 0 \$ 5 - 23 \$ \$ 61,590,741.00 \$ Santa Clara 0 \$ 5 - 0 \$ 5 - 9 \$ 29,787,093.00 \$ Santa Clara 0 \$ 5 - 1 \$ \$ 3,619,142.00 \$ 33 \$ \$ 154,037,706.00 \$ Santa Clara 0 \$ 5 - 0 \$ 5 - 8 \$ \$ 14,424,253.87 \$ Shasta 0 \$ 5 - 0 \$ 5 - 8 \$ \$ 14,424,253.87 \$ Shasta 0 \$ 5 - 0 \$ 5 - 11 \$ \$ 1,708,161.00 \$ 26 \$ 56,105,151.00 \$ Shanta Clara 0 \$ 5 - 0 \$ 5 - 11 \$ \$ 1,708,161.00 \$ 26 \$ 56,105,151.00 \$ Stanta Clara 0 \$ 5 - 0 \$ 5 - 11 \$ \$ 1,708,161.00 \$ 26 \$ 56,105,151.00 \$ Stanta Clara 0 \$ 5 - 0 \$ 5 - 11 \$ \$ 1,708,161.00 \$ 26 \$ 56,105,151.00 \$ Stanta Clara 0 \$ 5 - 1 \$ \$ 1,708,161.00 \$ 26 \$ 56,105,151.00 \$ Stanta Clara 0 \$ 5 - 1 \$ \$ 1,708,161.00 \$ 26 \$ 56,105,151.00 \$ Stanta Clara 0 \$ 5 - 1 \$ \$ 1,708,161.00 \$ 26 \$ 56,105,151.00 \$ Stanta Clara 0 \$ 5 - 1 \$ \$ 1,708,161.00 \$ 26 \$ 56,105,151.00 \$ Stanta Clara 0 \$ 5 - 1 \$ \$ 1,708,161.00 \$ 26 \$ 56,105,151.00 \$ Stanta Clara 0 \$ 5 - 1 \$ \$ 1,708,161.00 \$ 26 \$ 56,105,151.00 \$ Stanta Clara 0 \$ 5 - 1 \$ \$ 1,708,161.00 \$ 26 \$ 56,105,151.00 \$ Stanta Clara 0 \$ 5 - 1 \$ \$ 1,708,161.00 \$ 26 \$ 56,105,151.00 \$ Stanta Clara 0 \$ 5 - 1 \$ \$ 1,708,161.00 \$ 26 \$ 56,105,151.00 \$ Stanta Clara 0 \$ 5 - 1 \$ \$ 1,708,161.00 \$ 26 \$ 56,105,151.00 \$ Stanta Clara 0 \$ 5 - 1 \$ \$ 1,708,161.00 \$ 26 \$ 56,105,151.00 \$ Stanta Clara 0 \$ 5 - 1 \$ \$ 1,708,161.00 \$ 26 \$ 56,105,151.00 \$ \$							
Placer 0 \$ - 0 \$ - 7 \$ 36,682,827.00 Plumas 0 \$ - 0 \$ - 0 \$ - 0 \$ - 0 Riverside 0 \$ 5 - 0 \$ 5 - 0 \$ 5 - 0 Riverside 0 \$ 5 - 0 \$ 5 - 0 \$ 5 - 0 Riverside 0 \$ 5 - 0 \$ 5 - 0 \$ 5 - 0 Riverside 0 \$ 5 - 0 \$ 5 - 0 \$ 5 - 0 Riverside 0 \$ 5 - 0 \$ 5 - 0 \$ 5 - 0 Riverside 0 \$ 5 - 0 \$ 5 - 0 \$ 5 - 0 Riverside 0 \$ 5 - 0 \$ 5 - 7 \$ 66 \$ 442,019,870.34 Sacaramento 0 \$ 5 - 3 \$ 8,998,193.00 Residentia 0 \$ 5 - 0 \$ 5 - 7 \$ \$ 35,591,538.00 Residentia 0 \$ 5 - 0 \$ 5 - 7 \$ \$ 35,591,538.00 Residentia 0 \$ 5 - 1 \$ 5 \$ 21,983,001.00 Residentia 0 \$ 5 - 1 \$ 5 \$ 21,983,001.00 Residentia 0 \$ 5 - 1 \$ 5 \$ 5 \$ 21,983,001.00 Residentia 0 \$ 5 - 1 \$ 5 \$ 5 \$ 21,983,001.00 Residentia 0 \$ 5 - 1 \$ 5 \$ 5 \$ 5 \$ 21,983,001.00 Residentia 0 \$ 5 - 1 \$ 5 \$ 5 \$ 5 \$ 5 \$ 5 \$ 5 \$ 5 \$ 5 \$ 5 \$			·				
Plumas 0 \$ - 0 \$ - 0 \$ - 0 \$ 4 4 \$ \$ 5,762,984.00 \$ 10 \$ 17,968,011.00 \$ 5 anta Cruz 0 \$ - 0 \$ 5 - 23 \$ 5 61,590,741.00 \$ 5 anta Cruz 0 \$ 5 - 0 \$ 5 - 23 \$ 5 14,424,253.87 \$ 5 5 anta Cruz 0 \$ 5 - 0 \$ 5 - 1 \$ 5 \$ 21,983,020 \$ 3 \$ 5,987,325.00 \$ 3 \$ 5,987,325.00 \$ 3 \$ 5,987,325.00 \$ 3 \$ 5,988,514.73 \$ 5 5 \$ 21,983,000 \$ 5 \$ 21,983,000 \$ 5 \$ 21,983,000 \$ 5 \$ 21,983,000 \$ 5 \$ 21,983,000 \$ 5 \$ 21,983,000 \$ 5 \$ 21,983,000 \$ 5 \$ 21,983,000 \$ 5 \$ 21,983,000 \$ 5 \$ 21,983,000 \$ 5 \$ 21,983,000 \$ 5 \$ 21,983,000 \$ 5 \$ 21,983,000 \$ 5 \$ 21,983,000 \$ 5 \$ 21,983,000 \$ 5 \$ 21,983,000 \$ 5 \$ 21,983,000 \$ 5 \$ 21,983,000 \$ 21,	_		·				, ,
Riverside 0							
Sacramento 0 \$ - 3 \$8,998,193.00 48 \$310,434,829.98 San Benito 0 \$ - 0 \$ - 7 \$35,591,538.00 San Bernardino 0 \$ - 5 \$21,983,001.00 59 \$165,562,613.33 San Diego 0 \$ - 1 \$17,093,009.98 83 \$451,528,759.73 San Francisco 0 \$ - 1 \$5,668,600.00 0 \$ - San Joaquin 0 \$ - 3 \$43,017,497.00 19 \$196,068,908.00 San Lis Obispo 0 \$ - 4 \$5,762,984.00 10 \$17,968,011.00 Sant Barbara 0 \$ - 0 \$ - 23 \$61,590,741.00 Santa Clara 0 \$ - 0 \$ - 9 \$2,9787,093.00 Santa Clara 0 \$ - 1 \$3,619,142.00							,
San Benito 0 \$ - 0 \$ - 7 \$35,591,538.00 San Bernardino 0 \$ - 5 \$21,983,001.00 59 \$165,562,613.33 San Diego 0 \$ - 1 \$17,093,009.98 83 \$451,528,759.73 San Francisco 0 \$ - 1 \$5,668,600.00 0 \$ - San Joaquin 0 \$ - 1 \$5,668,600.00 0 \$ - 1 \$19,608,908.00 \$36,008.00 \$30,009.00							
San Bernardino 0 \$ - 5 \$ 21,983,001.00 59 \$ 165,562,613.33 San Diego 0 \$ - 1 \$ 17,093,009.98 83 \$ 451,528,759.73 San Francisco 0 \$ - 1 \$ 5,668,600.00 0 \$ - San Juis Obispo 0 \$ - 3 \$ 43,017,497.00 19 \$ 196,068,908.00 San Luis Obispo 0 \$ - 4 \$ 5,762,984.00 10 \$ 17,968,011.00 San Luis Obispo 0 \$ - 0 \$ - 23 \$ 61,590,741.00 San Luis Obispo 0 \$ - 0 \$ - 23 \$ 61,590,741.00 San Luis Obispo 0 \$ - 0 \$ - 23 \$ 61,590,741.00 San Luis Obispo 0 \$ - 0 \$ - 20 \$ 29,787,093.00 San Luis Obispo 0 \$ -			·				
San Diego							, ,
San Francisco 0 \$ - 1 \$ 5,668,600.00 0 \$ - - 3 \$ 43,017,497.00 19 \$ 196,068,908.00 San Luis Obispo 0 \$ - 4 \$ 5,762,984.00 10 \$ 17,968,011.00 San Mateo 0 \$ - 0 \$ - 23 \$ 61,590,741.00 Sant Barbara 0 \$ - 0 \$ - 23 \$ 61,590,741.00 Santa Clara 0 \$ - 0 \$ - 9 \$ 29,787,093.00 Santa Clara 0 \$ - 1 \$ 3,619,142.00 33 \$ 154,037,706.00 Santa Cruz 0 \$ - 0 \$ - 8 \$ 14,424,253.87 Shata Cruz 0 \$ - 0 \$ - 11 \$ 9,890,514.73 Shata Cruz Shata Cruz 0 \$ - 11 \$			'				
San Joaquin 0 \$ - 3 \$ 43,017,497.00 19 \$ 196,068,908.00 San Luis Obispo 0 \$ - 4 \$ 5,762,984.00 10 \$ 17,968,011.00 San Mateo 0 \$ - 0 \$ - 23 \$ 61,590,741.00 Santa Barbara 0 \$ - 0 \$ - 9 \$ 29,787,093.00 Santa Clara 0 \$ - 1 \$ 3,619,142.00 33 \$ 154,037,706.00 Santa Cruz 0 \$ - 0 \$ - 8 \$ 14,424,253.87 Shasta 0 \$ - 0 \$ - 11 \$ 9,890,514.73 Shasta 0 \$ - 0 \$ - 11 \$ 9,890,514.73 Shasta 0 \$ - 0 \$ - 11 \$ 13,928,058.33 Slear 0 \$ - 0 \$ -	_						
San Luis Obispo 0 \$ - 4 \$ 5,762,984.00 10 \$ 17,968,011.00 San Mateo 0 \$ - 0 \$ - 23 \$ 61,590,741.00 Santa Barbara 0 \$ - 0 \$ - 9 \$ 29,787,093.00 Santa Clara 0 \$ - 1 \$ 3,619,142.00 33 \$ 154,037,706.00 Santa Clara 0 \$ - 0 \$ - 8 \$ 14,424,253.87 Shasta 0 \$ - 0 \$ - 8 \$ 14,224,253.87 Shasta 0 \$ - 0 \$ - 11 \$ 9,890,514.73 Sierra 0 \$ - 0 \$ - 11 \$ 13,928,058.33 Solaria 0 \$ - 1 \$ 1,708,161.00 26							
San Mateo 0 \$ - 0 \$ - 23 \$ 61,590,741.00 Santa Barbara 0 \$ - 0 \$ - 9 \$ 29,787,093.00 Santa Clara 0 \$ - 1 \$ 3,619,142.00 33 \$ 154,037,706.00 Santa Cruz 0 \$ - 0 \$ - 8 \$ 14,242,253.87 Shasta 0 \$ - 0 \$ - 11 \$ 9,890,514.73 Sierra 0 \$ - 0 \$ - 0 \$ - 0 \$ - 0 \$ - 0 \$ - 0 \$ - 11 \$ 1,928,058.33 \$ \$ - 11 \$ 1,928,058.33 \$ \$ - 11 \$ 1,928,058.33 \$ \$ - 11 \$ 1,928,058.33			'				· · · · ·
Santa Barbara 0 \$ - 0 \$ - 9 \$ 29,787,093.00 Santa Clara 0 \$ - 1 \$ 3,619,142.00 33 \$ 154,037,706.00 Santa Cruz 0 \$ - 0 \$ - 8 \$ 14,242,253.87 Shasta 0 \$ - 0 \$ - 11 \$ 9,890,514.73 Sierra 0 \$ - 0 \$ - 0 \$ - Siskiyou 0 \$ - 0 \$ - 0 \$ - Siskiyou 0 \$ - 0 \$ - 11 \$ 13,928,058.33 Solano 5 - 11 \$ 13,928,058.33 Solano 5 - 11 \$ 13,928,058.33 Solano 5 - 11 \$ 13,928,058.33 Solano 11 \$							
Santa Clara 0 \$ - 1 \$ 3,619,142.00 33 \$ 154,037,706.00 Santa Cruz 0 \$ - 0 \$ - 8 \$ 14,424,253.87 Shasta 0 \$ - 0 \$ - 11 \$ 9,890,514.73 Shasta 0 \$ - 0 \$ - 0 \$ - 0 \$ - 0 \$ - 0 \$ - 0 \$ - 0 \$ - 0 \$ - 1 \$ 1,708,161.00 26 \$ 56,105,151.00 \$ \$ 5,387,325.00 11 \$ 27,553,244.00 \$ \$ 5,387,325.00 11 \$ 27,553,244.00 \$ 20,442,053.00 \$ 3 \$ 5,387,325.00 11 \$ 27,553,244.00 \$ 20,442,053.00 \$ 20,442,053.00 \$ 20,442,053.00 \$ 20,442,053.00 \$ 20,442,053.00 \$ 20,442,053.00 \$ 20,442,053.00 \$ 20,442,053.00 \$ 20,442,059.00 \$ 20,442,053.00 \$ 20,442,053.00 \$ 20,442,053.00 \$ 20,44							, , ,
Santa Cruz 0 \$ - 0 \$ - 8 \$ 14,424,253.87 Shasta 0 \$ - 0 \$ - 11 \$ 9,890,514.73 Shasta 0 \$ - 0 \$ - 0 \$ - 11 \$ 9,890,514.73 \$ - - 0 \$ - - 0 \$ - - 0 \$ - - 0 \$ - - 0 \$ - - 11 \$ 13,928,058.33 \$ - - 11 \$ 13,928,058.33 \$ - - 11 \$ 13,928,058.33 \$ - <t< td=""><td></td><td></td><td>·</td><td></td><td></td><td></td><td></td></t<>			·				
Shasta 0 \$ - 0 \$ - 11 \$ 9,890,514.73 Sierra 0 \$ - 0 \$ - 0 \$ - Siskiyou 0 \$ - 0 \$ - 11 \$ 13,928,058.33 Solano 0 \$ - 1 \$ 1,708,161.00 26 \$ 56,105,151.00 Sonoma 0 \$ - 1 \$ 1,708,161.00 26 \$ 56,105,151.00 Sonoma 0 \$ - 3 \$ 5,387,325.00 11 \$ 27,553,244.00 Stanislaus 0 \$ - 1 \$ 864,783.00 26 \$ 63,983,577.67 Stutter 0 \$ - 0 \$ - 4 \$ 6,324,053.00 Tehama 0 \$ - 0 \$ - 13 \$ <	Santa Clara	•				33	
Sierra 0 \$ - 0 \$ - 0 \$ - 0 \$ - 11 \$ 13,928,058.33 Solano 0 \$ - 11 \$ 13,928,058.33 Solano 0 \$ - 1 \$ 1,708,161.00 26 \$ 56,105,151.00 500 500 500 500 11 \$ 27,553,244.00 20 11 \$ 27,553,244.00 20 \$ 20 \$ 3,387,325.00 11 \$ 27,553,244.00 20 \$ 11 \$ 27,553,244.00 20 \$ 20	Santa Cruz		·				
Siskiyou 0 \$ - 0 \$ - 11 \$ 13,928,058.33 Solano 0 \$ - 1 \$ 1,708,161.00 26 \$ 56,105,151.00 Sonoma 0 \$ - 3 \$ 5,387,325.00 11 \$ 27,553,244.00 Stanislaus 0 \$ - 1 \$ 864,783.00 26 \$ 63,983,577.67 Sutter 0 \$ - 4 \$ 6,324,053.00 Tehama 0 \$ - 0 \$ - 4 \$ 6,324,053.00 Tehama 0 \$ - 0 \$ - 13 \$ 20,442,609.00 Trinity 0 \$ - 0 \$ - 1 \$ 2,527,093.33 Tulare 0 \$ - 2 \$ 9,850,165.52 22 \$ 80,467,197.67 Tuolumne 0 \$ - 0 \$ - 0 \$ Yolo	Shasta		·			11	
Solano 0 \$ - 1 \$ 1,708,161.00 26 \$ 56,105,151.00 Sonoma 0 \$ - 3 \$ 5,387,325.00 11 \$ 27,553,244.00 Stanislaus 0 \$ - 1 \$ 864,783.00 26 \$ 63,983,577.67 Sutter 0 \$ - 0 \$ - 4 \$ 6,324,053.00 Tehama 0 \$ - 0 \$ - 13 \$ 20,442,609.00 Trinity 0 \$ - 0 \$ - 1 \$ 2,527,093.33 Tulare 0 \$ - 2 \$ 9,850,165.52 22 \$ 80,467,197.67 Tuolumne 0 \$ - 0 \$ - 0 \$ - 0 \$ - 0 \$ - 0 \$ - 0 \$ <td>Sierra</td> <td>0</td> <td></td> <td>0</td> <td></td> <td>0</td> <td></td>	Sierra	0		0		0	
Sonoma 0 \$ - 3 \$ 5,387,325.00 11 \$ 27,553,244.00 Stanislaus 0 \$ - 1 \$ 864,783.00 26 \$ 63,983,577.67 Sutter 0 \$ - 0 \$ - 4 \$ 6,324,053.00 Tehama 0 \$ - 0 \$ - 13 \$ 20,442,609.00 Trinity 0 \$ - 0 \$ - 1 \$ 2,527,093.33 Tulare 0 \$ - 2 \$ 9,850,165.52 22 \$ 80,467,197.67 Tuolumne 0 \$ - 0 \$ - 0 \$ - Ventura 0 \$ - 0 \$ - 24 \$ 148,309,218.00 Yolo 0 \$ - 0 \$ - 9 \$ 18,875,796	Siskiyou			0		11	
Stanislaus 0 \$ - 1 \$ 864,783.00 26 \$ 63,983,577.67 Sutter 0 \$ - 0 \$ - 4 \$ 6,324,053.00 Tehama 0 \$ - 0 \$ - 13 \$ 20,442,609.00 Trinity 0 \$ - 0 \$ - 1 \$ 2,527,093.33 Tulare 0 \$ - 2 \$ 9,850,165.52 22 \$ 80,467,197.67 Tuolumne 0 \$ - 0 \$ - 0 \$ - Ventura 0 \$ - 0 \$ - 24 \$ 148,309,218.00 Yolo 0 \$ - 0 \$ - 9 \$ 18,875,796.67	Solano	0		1		26	
Sutter 0 \$ - 0 \$ - 4 \$ 6,324,053.00 Tehama 0 \$ - 0 \$ - 13 \$ 20,442,609.00 Trinity 0 \$ - 0 \$ - 1 \$ 2,527,093.33 Tulare 0 \$ - 2 \$ 9,850,165.52 22 \$ 80,467,197.67 Tuolumne 0 \$ - 0 \$ - 0 \$ - Ventura 0 \$ - 0 \$ - 24 \$ 148,309,218.00 Yolo 0 \$ - 0 \$ - 6 \$ 7,647,349.00 Yuba 0 \$ - 0 \$ - 9 \$ 18,875,796.67	Sonoma	0		3		11	\$ 27,553,244.00
Tehama 0 \$ - 0 \$ - 13 \$ 20,442,609.00 Trinity 0 \$ - 0 \$ - 1 \$ 2,527,093.33 Tulare 0 \$ - 2 \$ 9,850,165.52 22 \$ 80,467,197.67 Tuolumne 0 \$ - 0 \$ - 0 \$ - 0 Ventura 0 \$ - 0 \$ - 24 \$ 148,309,218.00 Yolo 0 \$ - 0 \$ - 6 \$ 7,647,349.00 Yuba 0 \$ - 0 \$ - 9 \$ 18,875,796.67	Stanislaus	0		1		26	
Trinity 0 \$ - 0 \$ - 1 \$ 2,527,093.33 Tulare 0 \$ - 2 \$ 9,850,165.52 22 \$ 80,467,197.67 Tuolumne 0 \$ - 0 \$ - 0 \$ - 0 Ventura 0 \$ - 0 \$ - 24 \$ 148,309,218.00 Yolo 0 \$ - 0 \$ - 6 \$ 7,647,349.00 Yuba 0 \$ - 0 \$ - 9 \$ 18,875,796.67	Sutter	0	\$ -	0	\$ -	4	\$ 6,324,053.00
Tulare 0 \$ - 2 \$ 9,850,165.52 22 \$ 80,467,197.67 Tuolumne 0 \$ - 0 \$ - 0 \$ - Ventura 0 \$ - 0 \$ - 24 \$ 148,309,218.00 Yolo 0 \$ - 0 \$ - 6 \$ 7,647,349.00 Yuba 0 \$ - 0 \$ - 9 \$ 18,875,796.67	Tehama	0	\$ -	0		13	\$ 20,442,609.00
Tuolumne 0 \$ - 0 \$ - Ventura 0 \$ - 0 \$ - 24 \$ 148,309,218.00 Yolo 0 \$ - 0 \$ - 6 \$ 7,647,349.00 Yuba 0 \$ - 0 \$ - 9 \$ 18,875,796.67	Trinity	0	·	0		1	
Ventura 0 \$ - 0 \$ - 24 \$ 148,309,218.00 Yolo 0 \$ - 0 \$ - 6 \$ 7,647,349.00 Yuba 0 \$ - 0 \$ - 9 \$ 18,875,796.67	Tulare	0	\$ -	2	\$ 9,850,165.52	22	\$ 80,467,197.67
Yolo 0 \$ - 0 \$ - 6 \$ 7,647,349.00 Yuba 0 \$ - 0 \$ - 9 \$ 18,875,796.67	Tuolumne	0	'	0		0	\$ -
Yuba 0 \$ - 0 \$ - 9 \$ 18,875,796.67	Ventura	0	\$ -	0	\$ -	24	\$ 148,309,218.00
	Yolo	0	\$ -	0	\$ -	6	\$ 7,647,349.00
Total 0 \$ - 56 \$ 236,519,596.50 1,200 \$ 4,821,053,105.97	Yuba	0	\$ -	0	\$ -	9	\$ 18,875,796.67
Total 0 \$ - 56 \$ 236,519,596.50 1,200 \$ 4,821,053,105.97							
	Total	0	\$ -	56	\$ 236,519,596.50	1,200	\$ 4,821,053,105.97



REPORT OF THE EXECUTIVE OFFICER State Allocation Board Meeting, April 23, 2025

SCHOOL DISTRICT APPEAL REQUEST

SCHOOL DISTRICT DATA

School District: <u>Los Angeles Unified</u> County: <u>Los Angeles</u>

Charter School: Bright Star Schools School Name: Rise Kohyang Middle

Application Number: <u>54/64733-00-103</u> Project Grade Levels: <u>K-8</u> Total Charter Enrollment (2023/2024): <u>3,647</u> Financial Hardship: <u>No</u>

PURPOSE OF REPORT

To present Bright Star Schools' (Bright Star) request for the State Allocation Board (Board) to postpone the rescission of the Priority Funding apportionment related to a Charter School Facilities Program (CSFP) project at Rise Kohyang Middle School.

DESCRIPTION

At the May 31, 2023 State Allocation Board (Board) meeting, the Board approved an unfunded approval for Bright Star's CSFP application for Rise Kohyang Middle, which was placed on the Unfunded List (Lack of AB 55 Loans). During the subsequent Priority Funding filing round, Bright Star submitted a certification to convert to a final apportionment and submit a *Fund Release Authorization* (Form SAB 50-05), but did not meet all the conditions necessary for fund release. Therefore, the project received one occurrence of non-participation in a priority funding round. A subsequent occurrence would result in the rescission of the unfunded approval (or apportionment).

At the September 25, 2024 meeting, the Board approved a School Facility Program (SFP) Priority Funding Apportionment for the adjusted grant for Bright Star's CSFP application for Rise Kohyang Middle. The project's deadline to submit a Form SAB 50-05 was December 24, 2024; otherwise, the CSFP apportionment would be rescinded without further Board action.

Bright Star submitted a *School District Appeal Request* (Form SAB 189) (Attachment A) on December 23, 2024, requesting that the Board postpone the rescission of the Priority Funding apportionment related to the CSFP project at Rise Kohyang Middle School. According to Bright Star, it has initiated a lawsuit against the Los Angeles Unified School District (LAUSD) regarding its request for a zoning exemption that would have allowed Bright Star to proceed with meeting the conditions necessary to commence with the project and submit a Form SAB 50-05 by December 24, 2024.

Bright Star previously received an advance design and site acquisition apportionment for \$16,680,600 and these funds were released. Bright Star additionally received a final apportionment of \$22,208,730.04, but has not met the conditions for fund release. If the Board approves the Appeal Request, the project's apportionment will be maintained until Bright Star resolves its lawsuit with LAUSD. If the Board denies the Appeal Request, the final apportionment of \$22,208,730.04 would be rescinded and staff would present an item in a future

DESCRIPTION (cont.)

Board meeting to reduce the previous advance design and site acquisition apportionment of \$16,680,600 to costs incurred.

AUTHORITY

See Attachment B.

BACKGROUND

Bright Star is a charter school organization with a total of nine sites. Rise Kohyang Middle, previously housed in a commercial center located at 3020 Wilshire Boulevard in Los Angeles, was relocated to Rise Kohyang Elementary's campus after the former property owner decided to redevelop the site and Bright Star's lease came to an end. Due to space constraints at the elementary campus, Bright Star is restricted in its ability to enroll additional students and provide additional amenities.

Development of the CSFP project to construct a new facility for Rise Kohyang Middle began in 2019. According to Bright Star, it selected and purchased the site at 1700 West Olympic Boulevard in Los Angeles with the understanding that LAUSD would provide an exemption from local zoning, as it had with a previous Bright Star project, the Rise Kohyang High School. In August 2020, LAUSD approved an augmentation grant to fund the balance of the project. The augmentation grant was subject to several conditions, including transfer of the property from Bright Star to LAUSD and waiver of Bright Star's Proposition 39 facilities rights for Rise Kohyang Middle School. In July 2022, Bright Star transferred the property to LAUSD. By mid-2022, Bright Star was prepared to convert to a full funding application with the exception of one final step, which was for the LAUSD Board of Education to act pursuant to Government Code Section 53094, exempting the project site from local land use regulation. The LAUSD Board of Education delayed the exemption and indicated that it will not grant the exemption, which prevents construction from commencing on the site for which Bright Star previously received CSFP design and site acquisition funding.

In response, Bright Star filed a Government Code claim to LAUSD, a prerequisite for filing suit against a public agency, on December 21, 2023. This claim was rejected, and as a result, Bright Star filed a lawsuit against LAUSD on August 2, 2024.

Charter School Facilities Program

The CSFP permits a charter school or school district filing on behalf of a charter to apply for funding to construct new charter school facilities and/or rehabilitate existing school district-owned facilities that are at least 15 years old for charter school use. Under the CSFP, title to the facility may be held by the school district, a local governmental entity, or the charter school (with certain provisions including the filing

BACKGROUND (cont.)

of a lien and Covenants, Conditions, and Restrictions associated with the usage of the property, as required under Education Code Section 17078.63).

Applicants compete for funding through competitive filing rounds, and successful applicants are awarded a reservation of bond authority (preliminary apportionments). Applicants that receive a preliminary apportionment may access advance funding for design and site acquisition costs, as needed, through the priority funding process. Once a preliminary apportionment is awarded, the applicant has four years (with the ability to request a single one-year extension) to submit an *Application for Funding* (Form SAB 50-04) to convert the preliminary apportionment to a final apportionment. After a preliminary apportionment is converted to a final apportionment, applicants may access the remaining funds through the priority funding process.

Priority Funding Process

Pursuant to SFP Regulations, applicants choosing to participate in the priority funding process must submit a request to convert an Unfunded Approval to an Apportionment. As part of the request, applicants are required to make the following acknowledgements:

- The applicant understands that the time limit on fund release shall be no more than 90 calendar days from the date of Apportionment.
- The applicant acknowledges that failure to submit a valid *Fund Release Authorization* (Form SAB 50-05) within the 90-day period will result in the
 project being rescinded without further Board action. A rescinded application
 will revert to an Unfunded Approval with a new date on the Unfunded List
 (Lack of AB 55 Loans) that is 90 calendar days from the date of
 Apportionment and cannot be guaranteed bond authority.
- In the case that multiple rescissions are made by the SAB, each separate application will be placed on the Unfunded List (Lack of AB 55 Loans) with a new date that is 90 calendar days from the date of Apportionment, in the order of the original unfunded approval date. The district or charter school will not be required to resubmit the application, and no further application review will be required.
- The applicant acknowledges that by participating in the priority funding process, the applicant is waiving its right to the timeline for fund release submittal described in Section 1859.90.
- The applicant acknowledges that a Grant Agreement must be submitted pursuant to SFP Regulation Section 1859.90.4 and received by the Office of Public School Construction (OPSC) prior to, or concurrently with, the Form SAB 50-05.

STAFF ANALYSIS/STATEMENTS

Charter Position

Bright Star requests that the Board postpone rescission of this project's funding approval. The steps taken by Bright Star have included direct engagement with LAUSD, filing of a Government Code claim, and initiation of a lawsuit against LAUSD. Without a zoning exemption, Bright Star is unable to award construction contracts, which prevents them from meeting the requirements to submit a Form SAB 50-05.

Bright Star indicates the following:

"The foundation of Bright Star's action is impossibility. That is, the project cannot be built in the absence of either a zoning exemption or entitlements from the City of Los Angeles, both of which have been blocked by LAUSD."

The full text of Bright Star's request is included as Attachment A.

Staff Position

Project Site Selection and Property Land Use Restrictions
Bright Star selected a site to provide Rise Kohyang Middle School its first purposebuilt facility with desired amenities and greater enrollment capacity after their prior
location's lease ended. However, the site that was acquired by Bright Star is zoned
for commercial use and does not allow for school uses, therefore preventing
construction of the school. The project can only be built if approvals and
entitlements are secured from the City of Los Angeles, or if LAUSD exercises its
power under Government Code Section 53094 to exempt the project from City land
use restrictions. Bright Star selected this site with the understanding that LAUSD
would provide the exemption, and that at the time the Charter was required to
submit a Form SAB 50-05, the exemption would be in place.

The collaborative efforts between Bright Star and LAUSD preceding the rejection of the zoning exemption are outlined as follows:

•	Spring 2017	Bright Star notifies LAUSD of its intent to apply for CSFP funds.
•	August 2020	LAUSD approves an augmentation grant to fund the balance of the project.
•	November 2020	Bright Star buys the property with CSFP grant and loan funds.

STAFF ANALYSIS/STATEMENTS (cont.)

• 2021

Bright Star and LAUSD coordinate on project planning, design, and construction based on an understanding that LAUSD would provide the exemption to City land use restrictions on the site.

2022

Bright Star and LAUSD approve development and lease agreements to implement augmentation grant, the California Department of Education (CDE) grants final site and plan approval, and LAUSD and the Division of the State Architect approve project plans. Bright Star transfers property to LAUSD, which was a condition of LAUSD's augmentation grant for the project.

In April of 2023, LAUSD staff presented the LAUSD Board of Education with the proposal to approve the zoning exemption resolution (Attachment C). LAUSD Board of Education members voted three "No," three "Yes," and one abstention, halting the approval of the zoning exemption with the motion to reconsider within a month.

In May of 2023, OPSC's Deputy Executive Officer issued a letter to the California Charter Schools Association's Managing Director, outlining issues with the existing zoning of the property preventing construction of a school on the site and implications for the associated CSFP funding, noting that if the zoning issue were not resolved, the appropriate remedy would be to transfer the title back to Bright Star from LAUSD so that OPSC may present the application to the Board for revocation (see Attachment D).

In June of 2023, LAUSD issued a letter to Bright Star indicating that the zoning exemption for the project was already considered by the District's Board of Education, and the necessary two-thirds affirmative vote was not obtained (Attachment E). The letter indicated that Bright Star would need to seek the necessary entitlements from the City of Los Angeles. Bright Star notes that it has consulted with the City and determined that the Department of City Planning would likely not favor approval of a school on the property. In addition, due to the transfer of the property title to LAUSD, Bright Star no longer owns the property. Therefore, an entitlement application to the City would require action by LAUSD, which has indicated that it would not play a role in the application.

Conclusion

Staff supports Bright Star's request.

STAFF ANALYSIS/STATEMENTS (cont.)

Due to unforeseen circumstances related to the zoning issue preventing the submittal of a Form SAB 50-05, and through no negligence on the part of Bright Star, OPSC finds the request to postpone the rescission of the charter's CSFP apportionment for Rise Kohyang Middle reasonable.

Approval of this appeal would allow the Charter to maintain its full adjusted grant apportionment of \$22,208,730.04, with a state share of \$16,549,030.04, and loan of \$5,659,700.00, until the current litigation is resolved.

If the Board approves this request, staff recommends that the Board postpone the rescission of the CSFP apportionment for Rise Kohyang Middle until Bright Star's lawsuit with LAUSD is resolved and the zoning exemption may be addressed. OPSC recommends that the Board requires Bright Star to provide an update once the lawsuit is resolved and all options for legal appeals are considered closed. At that time, the Board can consider options depending on the outcome of the lawsuit and the status of the zoning restriction.

BOARD OPTION

Pursuant to the Rules and Operating Procedures of the State Allocation Board, "Staff is providing the following option for the Board's consideration. A positive vote by six members is required for the Board to take action that is an alternative to staff's administrative action. Absent a positive vote by six members of the Board, staff's administrative action will stand, and the school district's appeal will be considered closed."

Option: Approve the Charter's appeal.

If the Board grants the Charter's appeal, staff recommends the following conditions:

- 1. Defer rescission of the Charter's apportionment until the ongoing lawsuit between LAUSD and the Charter is resolved.
- Require the Charter to provided written updates to OPSC every six months on the status of the lawsuit and provide an update once the lawsuit is resolved and all options for legal appeals are considered closed.

SCHOOL DISTRICT APPEAL REQUEST

SAB 189 (REV 10/09) Page 1 of 2

GENERAL INSTRUCTIONS

School districts are required to use this form to initiate an appeal for consideration by the State Allocation Board (SAB). The district must state specifically the purpose and description of the district's request. The district must submit all supporting documentation to the Office of Public School Construction (OPSC). Requests for SAB consideration are processed to the Board upon receipt by the OPSC of all required documentation and upon completion of a thorough analysis by the OPSC.

SPECIFIC INSTRUCTIONS

Purpose of Request

Provide a brief statement of the district's request and number the components of the request if it has multiple parts.

Basis of Request

Site the applicable references in law, regulation, or other basis.

Description

Include the following in the description:

- 1. The background and circumstances which prompted the district's request.
- 2. Information relevant to the issues of the request.
- 3. The sequence of events and participants pertinent to the issues.
- 4. A statement explaining why the SAB should grant the district's request based on law, regulation, or other basis, as cited in above.

Attachments

Attach substantiating documentation as necessary to support the district's request. Note that all supporting documentation must be received by the OPSC prior to presentation to the SAB.

STATE OF CALIFORNIA

SCHOOL DISTRICT APPEAL REQUEST

STATE ALLOCATION BOARD OFFICE OF PUBLIC SCHOOL CONSTRUCTION

SAB 189 (REV 10/09)			Page 2 of 2
SCHOOL DISTRICT	APPLICATION NUMBER		
SCHOOL NAME	COUNTY		
DISTRICT REPRESENTATIVE	E-MAIL ADDRESS		
Purpose of Request:			
Port of Possesset			
Basis of Request: Law (Statute)			
Regulation			
Other (specify)			
Description:			
SIGNATURE OF AUTHORIZED DISTRICT REPRESENTATIVE		DATE	



December 23, 2024

Addressee: The Office of Public School Construction

Re: State Allocation Board Appeal Request - SAB Application No. 54/64733-00-103

Rise Kohyang Middle School Project

To whom it may concern:

This correspondence accompanies Bright Star Schools' ("Bright Star") December 23, 2024, School District Appeal Request (Form SAB 189) concerning State Allocation Board Application Number 54/64733-00-103. The appeal pertains to the State Allocation Board's ("SAB") 2020 approval of an apportionment for development of the Rise Kohyang Middle School ("RKMS") project through the Charter School Facilities Program ("CSFP"). The \$31,093,996 apportionment, split evenly between a grant and a loan, represents half the anticipated cost of the project. The balance of the project funding is anticipated to come from an augmentation grant approved by the Los Angeles Unified School District ("LAUSD"), the authorizing school district for RKMS, under development and lease agreements under which LAUSD will owner the project site and improvements.

Development of the project took several years and involved a multitude of steps. By mid-2022, all of the steps necessary to make the project eligible for funding disbursement, with the exception of one, were complete. That final step was for the LAUSD Board of Education to act pursuant to Government Code section 53094 to exempt the project site from local land use regulation. LAUSD has delayed taking that step, leaving the project at a standstill. LAUSD's decision not to follow through on the land use exemption has delayed Bright Star's ability to certify for disbursement of funds. The State Allocation Board is consequently scheduled to rescind its apportionment for the project. As explained in greater detail below, Bright Star is working diligently to resolve the land use issue and allow the move project to move forward. The steps taken by Bright Star have included direct engagement with LAUSD, filing of a Government Code claim, and initiation of a lawsuit against LAUSD. Bright Star has also coordinated with Office of Public School Construction ("OPSC") staff and the California

Mailing Address: 5101 Santa Monica Blvd Ste 8, PMB 93, Los Angeles, CA 90029 Physical Address: 3435 Wilshire Blvd., Suite 2460, Los Angeles, CA 90010



Charter School Association. In view of Bright Star's continuing efforts, we request that the SAB postpone its action to rescind the project's funding approval.

I. BACKGROUND

Bright Star seeks to give RKMS its first purpose-built facility. The school was previously housed in a commercial center located at 3020 Wilshire Boulevard, and relocated to the campus of Rise Kohyang Elementary School after the former property owner decided to redevelop the site and Bright Star's lease came to an end. Space constraints at the elementary school restrict the number of students Bright Star can enroll in RKMS and make it impossible for Bright Star to provide RKMS with its desired amenities.

Bright Star had two options to achieve its goal of securing a suitable facility for RKMS. The first was to relocate the school to an LAUSD facility under Proposition 39 and Education Code section 47614; the second was to build a new school. Bright Star chose the latter option and began a site selection process while negotiating funding arrangements with LAUSD and the CSFP, a common solution chosen by multiple LAUSD-based charter schools in recent years, including those operated by Bright Star.

The site selected by Bright Star is an approximately one-acre parcel located at 1700 West Olympic Boulevard and currently developed with a surface parking lot. The existing zoning of the property prevents construction of a school on the site. The project can therefore only be built if approvals and entitlements are secured from the City of Los Angeles, or LAUSD exercises its power under Government Code section 53094 to exempt the project from City land use restrictions. Consistent with past practice with other LAUSD-based charter schools including Bright Star's Rise Kohyang High School project. Bright Star selected and purchased the site on the understanding that LAUSD would provide the exemption. Bright Star's reliance on that understanding, and LAUSD's subsequent reversal of course on the exemption, underly this appeal.

Mailing Address: 5101 Santa Monica Blvd Ste 8, PMB 93, Los Angeles, CA 90029 Physical Address: 3435 Wilshire Blvd., Suite 2460, Los Angeles, CA 90010



A. Project and Dispute Timeline.

The RKMS project-planning process took over three years to complete. By the end of 2022, the only hurdle yet to be cleared was the property's zoning restrictions. The following is a timeline for reference of major milestones in the project's development and pending litigation:

- 2019 Bright Star analyzes potential sites and begins work with LAUSD staff to develop the project.
- January 2020 The CSFP approves grant and loan funding to finance half of the RKMS project.
- August 2020 LAUSD approves an augmentation grant to fund the balance of the project. The augmentation grant is subject to several conditions, including transfer of the property from Bright Star to LAUSD and waiver of Bright Star's Proposition 39 facilities rights for RKMS.
- November 2020 Bright Star buys the property with CSFP grant and loan funds.
- 2021 Staff from Bright Star and LAUSD coordinate on project planning, design, and construction documents based on a mutual understanding that LAUSD will exempt the project from City of Los Angeles land use regulations pursuant to Government Code section 53094.
- Early 2022 LAUSD and Bright Star approve development and lease agreements to implement the augmentation grant, CDE grants final site approval, and LAUSD and the California Division of the State Architect approve the project plans.
- July 2022 Bright Star transfers the property to LAUSD.
- April 2023 The LAUSD Board tables the zoning exemption resolution.

Mailing Address: 5101 Santa Monica Blvd Ste 8, PMB 93, Los Angeles, CA 90029 Physical Address: 3435 Wilshire Blvd., Suite 2460, Los Angeles, CA 90010



- June 2023 LAUSD staff notifies Bright Star that the zoning exemption resolution will
 not be reconsidered, and that Bright Star must seek entitlements for the project from the
 City.
- December 2023 Bright Star submits a Government Code claim to LAUSD due to LAUSD's failure to approve the zoning exemption.
- February 2024 LAUSD rejects the Government Code claim, triggering a six-month deadline to sue.
- August 2024 Bright Star files suit against LAUSD.

B. Property Land Use Restrictions.

The site selected by Bright Star is zoned for commercial uses and does not allow for school uses. In the absence of a zoning exemption, the necessary entitlements for the RKMS project would be substantial, including a general plan amendment, a zone change, and a conditional use permit. Bright Star has consulted with the City and determined that the Department of City Planning would likely not favor approval of a school on the property. More importantly, Bright Star no longer owns the property. That means any entitlement application would require action by LAUSD. LAUSD has indicated it would not play a role in prosecuting such an application. The entitlement process is therefore an infeasible option, making the zoning exemption indispensable to the project.

C. Project Funding.

The estimated cost of the project, including land acquisition, is \$62,187,992.00. Outside funding for the project will come from two sources. Approximately half of the project cost will come from LAUSD in the form of an augmentation grant approved on August 13, 2020. The augmentation grant comes with several conditions. The most significant of these is a requirement that Bright Star transfer title to the property to LAUSD. Bright Star would occupy

Mailing Address: 5101 Santa Monica Blvd Ste 8, PMB 93, Los Angeles, CA 90029 Physical Address: 3435 Wilshire Blvd., Suite 2460, Los Angeles, CA 90010



the site under a 40-year lease agreement with LAUSD, after which time LAUSD would take possession of the property and the facilities.

The other half of the project cost will come from the CSFP, split evenly between grant and a loan which Bright Star is obligated to repay. The CSFP grant and loan are governed by a funding agreement entered into between Bright Star and the California School Finance Authority on

January 8, 2020. Part of the CSFP grant and loan has already been apportioned to fund Bright Star's acquisition of the project site, which closed in November of 2020. The approximately \$8,000,000 loan component of the site acquisition apportionment is expected to repaid after completion of the project.

Apportionment of the balance of the CSFP grant and loan requires the applicant to certify that all conditions necessary to commence the project have been completed. Applicants typically have two chances at certification, allowing for a second opportunity if any unexpected problems arise after the applicant first certifies that the project is ready for funding.

Bright Star has already taken this action once with respect to the RKMS project. It did so when it believed the final step in the process, LAUSD's exemption of the project from local zoning, was soon to take place. The window on Bright Star's apportionment closed when the zoning issue was left unresolved. As mentioned above, Bright Star's second opportunity at apportionment occurred, and failed, this month due to the ongoing lack of a zoning exemption.

II. GOVERNMENT CLAIM AND LITIGATION

LAUSD's refusal to follow through with the zoning exemption left Bright Star unable to proceed with the project and faced with the prospect of losing funding. Moreover, Bright Star may have already incurred a debt obligation to the state because half of its site acquisition apportionment came in the form of a loan.

In addition, the lease agreement between Bright Star and LAUSD was conditioned upon a waiver of Bright Star's rights under Proposition 39 and Education Code section 17614 to request LAUSD facilities for RKMS. Under the terms of the lease agreement and statutes, LAUSD may

Mailing Address: 5101 Santa Monica Blvd Ste 8, PMB 93, Los Angeles, CA 90029 Physical Address: 3435 Wilshire Blvd., Suite 2460, Los Angeles, CA 90010



be entitled to keep the property if the project is not built. The title to the project site has already been transferred to LAUSD. Section 17.2 of the lease agreement provides that LAUSD will retain the property if no project is constructed. In the event LAUSD is unable to find another charter school to assume Bright Star's position in the project, LAUSD may dispose of the property as surplus and keep the proceeds. In 2023, OPSC staff opined in a letter to the

California Charter School Association that LAUSD's actions with respect to the RKMS project violate CSFP principles. (See attached.)

Bright Star submitted a Government Code claim to LAUSD, a prerequisite for filing suit against a public agency, on December 21, 2023. The timing of the Government Code claim was based on LAUSD's June 27, 2023, letter notifying Bright Star that the zoning exemption was no longer under consideration. LAUSD rejected Bright Star's claim on February 2, 2024.

Pursuant to Government Code section 945.6, Bright Star had six months from the date LAUSD rejected the Government Code claim to bring lawsuit on that claim in Los Angeles Superior Court. Bright Star filed its action on August 2, 2024.

The foundation of Bright Star's action is impossibility. That is, the project cannot be built in the absence of either a zoning exemption or entitlements from the City of Los Angeles, both of which have been blocked by LAUSD.

Bright Star has repeatedly requested meetings with LAUSD leadership to no avail. Following a recent adverse legal ruling against LAUSD in an unrelated case involving similar issues, counsel for LAUSD has reached out to counsel for Bright Star. It is our hope that this gesture will lead to open dialogue and a resolution of the impasse. Bright remains committed to the project and will continue to explore all avenues for resolution. We therefore respectfully request that SAB's decision to rescind apportionment be postponed. Please do not hesitate to contact us with any questions.

Mailing Address: 5101 Santa Monica Blvd Ste 8, PMB 93, Los Angeles, CA 90029 Physical Address: 3435 Wilshire Blvd., Suite 2460, Los Angeles, CA 90010



Mailing Address: 5101 Santa Monica Blvd Ste 8, PMB 93, Los Angeles, CA 90029 Physical Address: 3435 Wilshire Blvd., Suite 2460, Los Angeles, CA 90010

AUTHORITY

Education Code (EC) Section 17078.63 states:

- (a) Prior to the release of funds for an application submitted pursuant to paragraph (2) of subdivision (b) of Section 17078.53 for site acquisition or new construction final apportionments, applicants shall provide one of the following:
- (1) Documentary evidence that the school district in which the facility is to be physically located holds title to the project facilities in trust for the benefit of the state public school system.
- (2) Documentary evidence that a local governmental entity, including, but not limited to, a county board of education, a city, a county, or a city and county, holds title to the project facilities in trust for the benefit of the state public school system, subject to both of the following conditions:
- (A) Consistent with the prohibition in Section 6 of Article IX of the California Constitution regarding governance of public schools, a city, county, city and county, or other local governmental entity not included within the public school system that holds title pursuant to this paragraph shall not exercise any control over the operation of the charter school.
- (B) The following shall be recorded in the chain of title for the property:
- (i) A restrictive covenant specifying that the facility shall be used only for public school purposes as authorized in the California Constitution and statute.
- (ii) A remainder interest to the school district in which the facility is physically located or, if the school district disclaims the interest to the facility, to the board. The remainder interest shall be triggered when the facility is no longer needed for charter school purposes and shall then be subject to paragraphs (2) to (6), inclusive, of subdivision (b) of Section 17078.62.
- (3) (A) A request that the charter school be authorized to hold fee simple title to the subject property in trust for the benefit of the state public school system, on which a lien shall be recorded in favor of the board for the total amount of funds allocated pursuant to this article, including any loan received in lieu of a local matching share pursuant to Section 17078.57. The charter school shall include with the request a statement outlining the reasons why ownership of the project facilities is not vested with an entity set forth in paragraph (1) or (2). Prior to releasing any project funds, the board shall make findings that the applicant has submitted all of the information required by this paragraph.
- (B) The following shall be recorded in the chain of title for the property:
- (i) A restrictive covenant specifying that the facility shall be used only for public school purposes as authorized in the California Constitution and statute.
- (ii) A remainder interest to the school district in which the facility is physically located or, if the school district disclaims the interest to the facility, to the board. The remainder interest shall be triggered when the facility is no longer needed for charter school purposes and shall then be subject to paragraphs (2) to (6), inclusive, of subdivision (b) of Section 17078.62.
- (b) A charter school may request a school district to transfer title to project facilities to an entity authorized by paragraph (2) or (3) of subdivision (a) if the school district entered into an agreement, prior to January 1, 2010, to hold title to those facilities. A school district that receives a request pursuant to this subdivision may transfer the title to the entity designated in the request pursuant to terms and conditions mutually agreed upon by the district and the charter school.

(c) The board may adopt regulations to implement this section.

School Facility Program (SFP) Regulation Section 1859.90.2. Priority Funding Process.

The priority funding process allows the Board to distribute available funds to districts or charter schools that request, pursuant to (a) or (b) below, as applicable, an Apportionment or an advance release of funds from a Preliminary Apportionment or Preliminary Charter School Apportionment, during specific 30calendar day filing periods beginning with July 27, 2011 and continuing with the 2nd Wednesday of January and the 2nd Wednesday of July of 2012. Requests submitted during the filing periods described above are valid until the next filing period begins. The specific 30-calendar day filing periods subsequent to 2012 begin with January 9, 2013 and continue with the 2nd Wednesday of May and the 2nd Wednesday of November, each calendar year. Requests submitted during the filing period beginning with January 9, 2013 are valid until June 30, 2013. Requests submitted during a filing period beginning with the 2nd Wednesday of May are valid from July 1 until December 31 of that year. Requests submitted during a filing period beginning with the 2nd Wednesday in November are valid from January 1 until June 30 of the following year. Requests must be physically received by the OPSC by the 30th calendar day of each filing period to be considered valid.

- (a) In order to be considered for an Apportionment, approved advance release of design funds from a Preliminary Charter School Apportionment, or approved advance release of environmental hardship site acquisition funds from a Preliminary Apportionment, the district or charter school must provide a priority funding request in the form of a written statement signed by an authorized representative that includes each of the project Application numbers, and the type of Apportionment request (e.g., Apportionment, separate Apportionment for design or site acquisition), within the 30calendar day filing period, and shall contain the following:
- Statement that the request is to convert the unfunded approval to an Apportionment or to receive an approved advance release of funds; and
- (2) Acknowledgement that a valid, original signature Form SAB 50-05 must be submitted and physically received by the OPSC within 90 calendar days of Apportionment or approved advance release of funds request, except for a Career Technical Education Facilities Project in (a)(5), and that failure to do so will result in the rescission of the Apportionment or approved advance release of funds request without further Board action; and
- (3) Acknowledgement that a Grant Agreement must be submitted pursuant to Section 1859.90.4 and physically received by the OPSC prior to, or concurrently with, the Form SAB 50-05 referenced in (a)(2); and
- (4) Acknowledgement that, if the district submits the Form SAB 50-05 on or after July 1, 2013 and is required to submit an LCP third party report, pursuant to Section 1859.97(b), the report will be submitted to the OPSC and the DIR at least 60 days prior to submitting the Form SAB 50-05; and
- (5) For those receiving an Apportionment, acknowledgement that by participating in the priority funding process, the district or charter school is

waiving its right to the timeline for fund release submittal described in Section 1859.90.

. . . .

- (c) If a district or charter school receives an Apportionment or approved advance release of funds request through the priority funding process, the OPSC must receive a valid, original signature copy of the Form SAB 50-05 within the specified time period, pursuant to (a)(2), (a)(6) or (b)(2), as applicable, and a Grant Agreement, pursuant to (a)(3), (a)(6)(C), or (b)(3), as applicable. Upon submittal of the original signature copy of the Form SAB 50-05, if OPSC determines that the Form SAB 50-05 is not valid, the district will have ten business days to amend the Form SAB 50-05 in order to make the Form SAB 50-05 valid. If the OPSC does not receive a valid, original signature copy of the Form SAB 50-05 within the time period:
- (1) The priority funding Apportionment or approved advance release of funds request shall be rescinded without further Board action, and
- (2) If the Application is not subject to rescission pursuant to Section 1859.90.3(c) as defined in Section 1859.90.3(d), the Application shall return to the Unfunded List (Lack of AB 55 Loans) with a new unfunded approval date that is 90 calendar days from the date of Apportionment or approval of the advance release of funds request.

. . . .

(f) For purposes of this section "rescinded" or "rescission" shall mean that the Apportionment or approved advance release of funds request returns to unfunded approval status with a new unfunded approval date, except for (a)(5)(A). The new unfunded approval date will be 90 calendar days from the Apportionment date. The district or charter school will not be required to re-submit the Application and no further Application review will be required.

Note: Authority cited: Section 17070.35, Education Code.

Reference: Sections 17070.41, 17071.75, 17072.12, 17072.30, 17073.10, 17074.16, 17076.10, 17077.40, 17077.42 and 17077.45, Education Code.

- SFP Regulation Section 1859.90.3. Participation in the Priority Funding Process.

 This section applies to Applications for funding for new construction,
 modernization, Overcrowding Relief Grant, Career Technical Education Facilities
 Program, Facility Hardship pursuant to Sections 1859.82.1 and 1859.82.2, and
 Charter School Facilities Program, excluding advance release of design and/or
 site acquisition funds from a Preliminary Charter School Apportionment.
 - (a) For each Application on the Unfunded List (Lack of AB 55 Loans) for new construction, modernization, Facility Hardship pursuant to Sections 1859.82.1 or 1859.82.2, the occurrences of (1) or (2) below shall be limited after the effective date of this regulation section [March 25, 2013]. For each Application on the Unfunded List (Lack of AB 55 Loans) for Overcrowding Relief Grant, Career Technical Education Facilities Program, and Charter School Facilities Program, excluding advance release of design and/or site acquisition funds from a Preliminary Charter School Apportionment, the occurrences of (1) or (2) below shall be limited after the effective date of this regulation section [October 1, 2014]:

- (1) The district abstains from participating in a priority funding 30-calendar day filing period described in Section 1859.90.2 for the Application on the Unfunded List (Lack of AB 55 Loans).
- (2) The Application receives a priority funding Apportionment pursuant to Section 1859.90.2(a), and the district fails to meet the fund release requirements pursuant to Section 1859.90.2(c).
- (b) The first occurrence of (a)(1) or (a)(2) shall result in the following, as applicable:
- (1) If (a)(1) occurs, the Application shall retain its place on the Unfunded List (Lack of AB 55 Loans).
- (2) If (a)(2) occurs, the priority funding Apportionment shall be rescinded and the Application shall be returned to the Unfunded List (Lack of AB 55 Loans) pursuant to Section 1859.90.2(c)(2).
- (c) If subsection (b) has occurred, a subsequent occurrence of either (a)(1) or (a)(2) shall result in the rescission of the Application's Apportionment and/or unfunded approval, as applicable, and the removal of the Application from the Unfunded List (Lack of AB 55 Loans) without further Board action. The Application shall be returned to the applicant.
- (d) For purposes of subsection (c), "rescinded" or "rescission" of an unfunded approval shall mean that the bond authority associated with the Apportionment or unfunded approval, as applicable, returns to the appropriate School Facility Program bond authority source for reallocation. If applicable, the pupils housed in the project will be added back to the district's baseline eligibility pursuant to Sections 1859.51(d) for new construction or 1859.61(d) for modernization.

Note: Authority cited: Section 17070.35, Education Code.

Reference: Sections 17072.12, 17072.30, 17074.16 and 17076.10, Education Code.

Fund Release Authorization (Form SAB 50-05) (Rev 06/17) states:

GENERAL INFORMATION

(Refer to title 2, California Code of Regulations, sections 1859.90 and 1859.91)

. . . .

The following documents must be submitted with this form (as appropriate):

- 1. Signature page of the contract(s) that meets the requirement for a fund release (Part v and/or vII).
- 2. Notice(s) to Proceed.

. .

- 4. For new construction projects that complete Part V attach:
 - Accepted bid documents including additive/deductive alternates.
- 5. A Grant Agreement for the project signed by an authorized District Representative.

For the purposes of completing this form to obtain a fund release for a Final Charter School Apportionment, a charter school shall be treated as a school district.

٠.

SPECIFIC INSTRUCTIONS

. . . .

Part V. New Construction/Modernization/Charter School Rehabilitation

Check the box(es) for release of new construction, modernization or rehabilitation funds and enter the following:

- a. Date of written approval by the Division of the State Architect (DSA).
- b. Enter the percent of the construction the district has under binding contract(s).
- Issue date of the Notice to Proceed for the construction phase of the project(s); and,
- d. Award date(s) of the construction contract(s) entered into by the district for this project. (If the space provided is not sufcient for all applicable contract dates, please list all dates on a separate attachment to this form.)

For Final Charter School Apportionment attach to this form the Charter School Agreements if not previously submitted or if since revised.

. . .

Part V. New Construction/Modernization/Charter School Rehabilitation

District/Charter School must be able to check all boxes:

- □ The district certifies that its applicable matching share has either:
 - been deposited in the County School Facility Fund
 - has already been expended by the district for the project
 - will be expended by the district prior to the Notice of Completion for the project
- □ The district certifies it has entered into a binding contract(s) for _____ percent of the construction (must be at least 50 percent of the construction included in the plans and specifications applicable to the state funded project), which received written DSA approval on ______, and has issued the Notice(s) to Proceed on ______ for that contract(s) awarded on _______. (If the space provided is not sufficient for all applicable contract dates, please list all dates on a separate attachment to this form.)
- If the district certified compliance with Education Code Section 17070.955 on its Application for Funding (Form SAB 50-04) and if it was not previously sent with the Form SAB 50-04, then the district must submit written confirmation from the district's career technical advisory committee indicating that the need for vocational and career technical facilities is being adequately met within the district consistent with Education Code Sections 51224, 51225.3(b), 51228(b), and 52336.1.

The Charter School must also be able to check the following box:

The Charter School certifies it has entered into the Charter School Agreements pursuant to Section 1859.164.2. The amount of State funds released for new construction shall be 100 percent of the total SFP New Construction Adjusted Grant, less any site acquisition funds previously released in Part III.....

New Business for Action

1. Board of Education Report No. 188 – 22/23 Office of Labor Relations

(Service Employees International Union (SEIU) Local 99, Units B, C, F and G 2020-2021 Memorandums of Understanding and 2021-2024 Memorandums of Understanding) Recommends adoption of the SEIU 2020-2021 and 2021-2024 Memorandums of Understanding for Units B, C, F, and G (Attachment A-D) with SEIU, Local 99 (SEIU).

2. Board of Education Report No. 187 – 22/23 Procurement Services Division

(Procurement Actions) Recommends approval of procurement contracts: Ratification of delegated authority as detailed in Attachment A, not exceeding \$250,000, including nine new contracts, amendments, and assignments already awarded totaling \$985,976; and low value professional service contracts for February 2023 totaling approximately \$5 million; and goods and general services totaling for February 2023 totaling approximately \$34 million.

Additionally, recommends approval of procurement contracts not under delegated authority, as detailed in Attachment B, including various new contracts, amendments, authorization to increase contract capacity exceeding \$250,000 for approximately \$81 million; revenue new contracts, amendments, authorization to increase contract capacity; seven goods and general services contracts totaling approximately \$11 million; and one goods and general services contract authorizing the utilization of piggyback contract in effect for approximately \$2.5 million.

3. Board of Education Report No. 132 – 22/23
Procurement Services Division – Facilities Contracts

(Facilities Contract Actions) Recommends approval of actions executed within the delegated authority of the Board of Education, as detailed in Attachment A, including the approval of the award of six advertised construction contracts for approximately \$8.6 million; four job order contract amendments totaling \$3.5 million; the approval of 241 change orders for approximately \$3.6 million; the completion of 18 contracts; the award of 20 informal contracts for \$892,691; assignment and assumption of rights and delegation of duties – professional services agreement; and extra services and amendments for architectural and engineering contracts for approximately \$2.2 million.

Additionally, recommends approval of contracts not under the delegated authority, as detailed in Attachment B, including the approval of 3 technical services task order contracts for \$6 million; 15 architectural and engineering contract capacity increase amendments for \$15 million; and one contract for installation of electric bus charging stations for approximately \$2 million.

4. Board of Education Report No. 006 – 22/23 **REQUIRES 2/3 VOTE** Facilities Services Division

(Adoption of a Resolution to Exempt the Proposed Bright Star Schools Rise Kohyang Middle School Project From Local Land Use Regulations Under Government Code Section 53094) Recommends the adoption of a resolution which makes the necessary findings of fact pursuant to the requirements of Government Code Section 53094, to exempt from the City of Los Angeles (City) zoning ordinances, including City redevelopment plans, the proposed Bright Star Schools project known as Rise Kohyang Middle School to be located at 1700 West Olympic Boulevard.

TAB 4

ATTACHMENT C Los Angeles Unified School District

333 South Beaudry Ave, Los Angeles, CA 90017



Board of Education Report

Back to Order of Business

File #: Rep-006-22/23, Version: 1

Adoption of a Resolution to Exempt the Proposed Bright Star Schools Rise Kohyang Middle School Project From Local Land Use Regulations Under Government Code Section 53094 (Requires 2/3 Vote) April 18, 2023

Facilities Services Division

Action Proposed:

Adopt, by a two-thirds vote of its members, the Resolution in Attachment A which makes the necessary findings of fact pursuant to the requirements of Government Code Section 53094, to exempt from the City of Los Angeles (City) zoning ordinances, including City redevelopment plans, the proposed Bright Star Schools (Bright Star) project known as Rise Kohyang Middle School (Rise Kohyang MS) (Project) to be located at the southwest corner of West Olympic Boulevard and Beacon Avenue, commonly known as 1700 West Olympic Boulevard (Project Site).

Background:

The Project is funded by State of California Charter School Facilities Program (CSFP) and Los Angeles Unified School District's (Los Angeles Unified) Augmentation Grant. The CSFP funds are comprised of a grant and a loan, subject to final apportionment by the State. In accordance with CSFP, Los Angeles Unified has executed the CSFP Memorandum of Understanding and has issued a 40-year lease to Bright Star (Lease). Since 2020, the Board of Education (Board) has adopted three proposals to support the implementation of the Bright Star Rise Kohyang MS Project. On August 25, 2020, the Board amended the Facilities Services Division (FSD) Strategic Execution Plan (SEP) to approve a \$32,793,996 charter augmentation grant for the Project and authorized staff to negotiate and execute agreements for the financing of the Project, which included taking title of the property, in accordance with the Los Angeles Unified Charter Augmentation Grant Program Guidelines (Guidelines). Subsequently, on February 8, 2022, the Board adopted the Mitigated Negative Declaration (MND) and Mitigated Monitoring and Reporting Plan pursuant to the California Environmental Quality Act and approved the Rise Kohyang MS Project.

In accordance with the Guidelines, Bright Star transferred title to the Project Site to Los Angeles Unified on July 15, 2022. Bright Star obtained Division of the State Architect (DSA) approval of the construction plans for the Project. The proposed Project requires exemption from local zoning ordinances in order to construct the school facilities. The proposed Resolution makes the necessary findings of fact pursuant to the requirements of Government Code Section 53094, to make local city and county zoning ordinances, including city and county redevelopment plans, inapplicable to the Project Site, which is owned by Los Angeles Unified. The Project Site includes one single parcel (Assessor's Parcel Number 5137-017-014) comprised of five smaller lots, two of which have commercial zoning designations, which allow for school use. The remaining three lots are zoned for residential purposes and use for a school would require a Conditional Use Permit. The proposed zoning exemption will allow Bright Star to construct the Project and use the facilities for school use as Rise Kohyang MS (all five lots) and thereby securing a long-term facility for its 6th - 8th middle school.

The Project is being developed by Bright Star and will provide school facilities for approximately 450 students in 6th through 8th grades. The Project Site is located on a 1.01-acre property acquired by Bright Star in November 2020 located at the property commonly known as 1700 West Olympic Boulevard in the Pico-Union neighborhood in the City of Los Angeles. The property consists of a dirt parking lot with several planting areas, enclosed by concrete block walls and fencing.

Bright Star will construct an approximately 69,200 square foot school which consists of a four-story classroom building with 21 classrooms, including a science lab, collaborative spaces, administrative offices, restrooms, support spaces, a lunch and food service area, a multipurpose room, an outdoor basketball court and synthetic turf area for assemblies, physical education, and free play, outdoor learning spaces, and an underground parking lot with 48 parking spaces.

Rise Kohyang MS currently serves 347 students in 6th through 8th grades at its private leased site. The Project, once completed, will provide a long-term location for Rise Kohyang MS for approximately 450 students in 6th through 8th grades, as established under its approved charter petition, and allows Rise Kohyang MS to relocate the students it serves to the newly constructed school facility. Bright Star will waive its rights under Proposition 39 for the term of the Lease.

The Charter Schools Division has determined that Bright Star is in good standing and compliance with the terms of its renewal charter petition for Rise Kohyang MS which was approved by the Board on December 8, 2020 ("Charter Petition") for five years beginning July 1, 2021 until June 30, 2026. With regards to its financial standing, a review of Bright Star's financial audit on Rise Kohyang MS indicates the organization is in overall good financial standing.

The proposed Project is anticipated to start construction during the fourth quarter of 2023 and be completed by the fourth quarter of 2025.

The proposed Project is located within the boundaries of MacArthur Park Community of Schools, Region East and Board District 2 (Rocio Rivas).

Expected Outcomes:

Adoption of this Resolution will exempt the proposed Project from applicable City zoning ordinances and redevelopment plans. This will allow Bright Star to construct the proposed Project for school use.

Board Options and Consequences:

Adoption of staff's proposal would exempt the proposed Project from applicable City zoning ordinances, thereby allowing Bright Star to construct the facilities for school use.

If the proposal is not adopted, Bright Star will be required to comply with City zoning ordinances and seek a conditional use permit, which would likely impact the proposed Project's schedule and budget, and may jeopardize the proposed Project's feasibility as currently approved by DSA.

Policy Implications:

The proposal supports the implementation of the proposed Project, for which the Board has approved and adopted the MND on February 8, 2022 (Board Report Nos. 134-21/22 and 135-21/22), and allocated funding for, under Los Angeles Unified's Charter Augmentation Grant Program on August 25, 2020 (Board Report No. 014-20/21). Moreover, this action helps facilitate the Board-adopted FSD SEP and is consistent with Los Angeles Unified's Charter School Facilities Expansion Program Policy, adopted on July 10, 2007, which

designated program requirements for projects that provide long-term facility solutions as an alternative to the annual Proposition 39 allocation of District facilities (Board Report No. 304-06/07).

Budget Impact:

This action does not have a budget impact. The Board previously authorized funding in the amount of \$32,793,996 for the proposed Project (Board Report No. 014-20/21), comprised of \$31,093,996 as an augmentation grant to Bright Star for the construction of the Project, with the balance covering Los Angeles Unified's oversight to ensure compliance with Los Angeles Unified's guidelines and approvals, including, but not limited to, DSA inspection during construction, environmental review, design review, and development of necessary agreements and instruments. Funding for the Project will be provided from Bond Program funds earmarked specifically for charter school facilities upgrades and expansions. Bright Star anticipates funding it's portion of \$31,093,996 with funds provided through the State CSFP.

Student Impact:

The proposed Project, once completed, will help ensure that the students attending Rise Kohyang MS are provided with a safe and healthy environment, and up-to-date facilities that promote learning.

Equity Impact:

Not Applicable.

Issues and Analysis:

Local cities and counties adopt zoning ordinances and anticipate compliance by proposed new developments within their jurisdiction. Government Code Section 53094 provides that by a two-thirds vote of its members the governing board of a school district may render a city or county zoning ordinance inapplicable for use of property as classroom facilities.

Rise Kohyang MS serves approximately 347students in a private leased office facility, with a term through the Summer of 2023. Bright Star has indicated their lease will not be extended and are trying to find a new interim facility. In case Bright Star is unsuccessful in locating an interim facility, and as a back-up measure, Bright Star has applied for Los Angeles Unified facilities under Proposition 39 for the 2023-24 school year and may require facilities until the completion of the Project. If the proposal is not approved, Bright Star will need to comply with City zoning ordinances and would seek a conditional use permit. This is anticipated to take an additional one and a half to two years. A schedule delay would likely result in additional costs and further utilization of Los Angeles Unified facilities through Proposition 39.

If the construction bid comes in higher than anticipated, Bright Star may request that Los Angeles Unified fund 50% of the additional cost increase. If so, staff will return to the Board to request authorization for funding the requested increase.

The Resolution has been reviewed by the Office of General Counsel and there are no significant legal issues in adopting this Resolution.

Attachments:

- Attachment A Resolution
 - o Previously adopted Board reports referenced in policy implications section:
 - o Adopted August 25, 2020: <u>Board Report No. 014-20/21</u> https://drive.google.com/file/d/12eu0pi5T45rBbWmjp1jSHPXE9tqiqm7m/view?usp=sharing

- o Adopted February 8, 2022: <u>'Board Report Nos 134-21/22</u> https://drive.google.com/file/d/1ZWtY8aV9qXU2UtKzEOuVL5y8k4Xetw3H/view? and 135-21/22
- o Adopted July 7, 2007: <u>Board Report No. 304-06/07</u> https://drive.google.com/file/d/1pXjA2pxIjU2gQtA6sdJ6XxPYfNzA0zPO/view?usp=sharing

Informatives:

Not Applicable

Submitted:

03/08/2023

RESPECTFULLY SUBMITTED,

APPROVED BY:

ALBERTO M. CARVALHO

Superintendent

PEDRO SALCIDO

APPROVED BY:

Deputy Superintendent,

Business Services and Operations

REVIEWED BY:

DEVORA NAVERA REED

General Counsel

Approved as to form.

MARK HOVATTER
Chief Facilities Executive
Facilities Services Division

REVIEWED BY:

PRESENTED BY:

TONY ATIENZA

Director, Budget Services and Financial Planning

Approved as to budget impact statement.

Director of Facilities Planning & Development

Facilities Services Division

LOS ANGELES UNIFIED SCHOOL DISTRICT Board of Education Report

Attachment A

A RESOLUTION BY THE LOS ANGELES UNIFIED SCHOOL DISTRICT (LOS ANGELES UNIFIED) RENDERING CITY OF LOS ANGELES ZONING ORDINANCES, INCLUDING REDEVELOPMENT PLANS, INAPPLICABLE TO THE BRIGHT STAR SCHOOLS' USE OF PROPERTY LOCATED AT THE SOUTHWEST CORNER OF WEST OLYMPIC BOULEVARD AND BEACON AVENUE, COMMONLY KNOWN AS 1700 WEST OLYMPIC BOULEVARD IN LOS ANGELES FOR THE RISE KOHYANG MIDDLE SCHOOL PROJECT PURSUANT TO CALIFORNIA GOVERNMENT CODE SECTION 53094 AND MAKING FINDINGS OF FACT RELATED THERETO.

Whereas, Bright Star Schools (Bright Star), the operator of Rise Kohyang Middle School (Rise Kohyang MS), proposes to construct a school facility for approximately 450 students in 6th through 8th grades (Project) located at 1700 West Olympic Boulevard in Los Angeles (Project Site), within the geographical jurisdiction of the Los Angeles Unified;

Whereas, the Project Site includes one single parcel (Assessor's Parcel Number 5137-017-014) comprised of five smaller lots, two of which have commercial zoning designations, which allow for school use. The remaining three lots are zoned for residential purposes, and use for a school would require a Conditional Use Permit;

Whereas, the Project Site consists of an asphalt and concrete parking lot with several planting areas, enclosed by concrete block walls and fencing;

Whereas, on August 25, 2020, the Board of Education (Board) amended the Facilities Services Division (FSD) Strategic Execution Plan (SEP) to approve a charter augmentation grant for the Rise Kohyang MS Project for up to \$32,793,996 and authorized staff to negotiate and execute agreements for the financing of the Project (Board Report No. 014-20/21), which included taking title of the property per Los Angeles Unified's Charter Augmentation Grant Program Guidelines (Guidelines);

Whereas, On February 8, 2022, the Board adopted the Mitigated Negative Declaration and the Mitigated Monitoring and Reporting Plan pursuant to the California Environmental Quality Act and subsequently approved the Rise Kohyang MS Project (Board Report Nos. 134-21/22 and 135-21/22).

Whereas, the State of California through the California State Allocation Board has provided a preliminary apportionment of capital funding for the design and construction of the Rise Kohyang MS Project through the Charter School Facilities Program and such funding requires Los Angeles Unified hold title to the Project Site in trust for the benefit of the public school system;

Whereas, Bright Star transferred title of the Project Site to Los Angeles Unified on July 15, 2022;

Whereas, pursuant to the Charter Schools Act, Rise Kohyang MS has been chartered by the Los Angeles Unified through 2026, and is currently in good standing;

LOS ANGELES UNIFIED SCHOOL DISTRICT Board of Education Report

Attachment A

Whereas, the demolition of a vacant parking lot and the construction of facilities for charter school operation will provide the surrounding community with the benefit of increased educational options;

Whereas, Bright Star has presented the Rise Kohyang MS Project to the Los Angeles City Council District 1 Office and its Board of Directors and has not received any opposition for the proposed Project;

Whereas, no local jurisdiction with authority over the property has denied the Rise Kohyang MS a variance, conditional use permit, or other permit requiring discretionary action related to the property;

Whereas, Bright Star has complied, and will continue to comply, with all provisions of environmental review as required by Los Angeles Unified policy and applicable State law;

Whereas, no portion of the site may be occupied without a corresponding form of substantial completion, through which process the Division of the State Architect must ensure that the site is safe for school use;

Whereas, Bright Star has agreed and acknowledged in writing that by granting a zoning exemption, Los Angeles Unified does not make any representation or warranty, express or implied, regarding the condition, safety, or fitness of the property for school use or any other use or purpose;

Whereas, Bright Star has agreed to waive its Proposition 39 rights for the period coterminous with their occupancy of the exempted property;

Whereas, pursuant to California Government Code Section 53094, which provides that by a two-thirds vote of its members, the governing board of a school district may render a city or county zoning ordinances, including city redevelopment plans inapplicable for use of property as classroom facilities; now, therefore, be it;

<u>Resolved</u>, that each of the above recitals reflects a finding of fact by the Board which forms a part of this Resolution;

Resolved, that the Board finds that the Los Angeles Unified has complied with Government Code Section 53094 and Public Resources Code Section 21151.2 with respect to the Rise Kohyang MS Project; and be it

<u>Resolved</u>, that the Board hereby invokes its authority under California Government Code Sec. 53094 to exempt the proposed Rise Kohyang MS Project from the City of Los Angeles zoning ordinances, including city redevelopment plans as inapplicable;

<u>Resolved</u>, that the Board finds that Los Angeles Unified has complied with California Government Code Section 53094 with respect to the proposed use of property for school purposes; and be it finally

LOS ANGELES UNIFIED SCHOOL DISTRICT Board of Education Report

Attachment A

<u>Resolved</u>, that the Board specifies that the record of proceedings on which the Board's decision is based includes all documents, records (written, electronic or otherwise), comments (both oral and in writing), and testimony submitted in response to or prepared in connection with the proposed Project, and all actions, proceedings, and other matters relating thereto. The record of proceedings is located at the Los Angeles Unified School District Facilities Services Division, 333 S. Beaudry Avenue, 23rd Floor, Los Angeles, California, and the custodian of record of proceedings is the Facilities Services Division.

PASSED, APPROVED AND ADOPTED this 18th da	ny of April 2023, by the following vote:
AYES: NOES:	
ABSENT: ABSTAIN:	
Michael McLean	Date
Executive Officer of the Board of Education	



Governor Gavin Newsom

May 8, 2023

Mr. Nicolas Watson Managing Director, Regulatory Affairs California Charter Schools Association

RE: Options for use of land acquired using Charter School Facilities Program Funding

Dear Mr. Watson:

On behalf of Bright Star Schools, you asked the Office of Public School Construction to opine whether the Los Angeles Unified School District (District) could propose alternate uses for the 1700 W. Olympic Boulevard property, which was originally acquired by Bright Star Schools for the Rise Kohyang Middle School project and received funding from the Charter School Facilities Program as Application Number 54/64733-00-103.

Bright Star Schools is the applicant for this project and the entity to which the project funds were awarded. Under the Charter School Facilities Program, title to the facility may be held by the school district, a local governmental entity, or the charter school (with certain provisions including the filing of a lien and Covenants, Conditions, and Restrictions associated with the usage of the property as required under Education Code section 17078.63). Bright Star Schools was approved by the State Allocation Board to hold title to the project facilities on August 28, 2019.

In December 2021 the District and Bright Star Schools requested that the Office of Public School Construction allow the transfer of title back to the District. It was our understanding that the purpose of transferring the property back to the District was to enable Bright Star Schools to access local bond funds through the Augmentation Program in further support of the planned construction project, and that the District holding title to the property was a condition of that local program. In reliance on these representations, the Office of Public School Construction released the conditions on title so that the property could be transferred back to the District.

It is now our understanding that the District is now considering utilizing all or a portion of the 1700 W. Olympic Boulevard property for non-charter school purposes and is contemplating denying a zoning exemption for Bright Star Schools project. In the event that the project is unable to move forward because the District voluntarily chooses not to approve a necessary zoning exemption to the planned project site, the Office of Public School Construction does not believe that that the successor provisions in Education Code section 17078.62 would be the proper next steps in disposition of the property. The intent of the Charter School Facilities Program is to construct facilities for charter school purposes. The succession provisions maintain that priority, with facilities only being made available for general school district usage if

the original charter school is no longer using them for charter school purposes and no other appropriate successor charter school can be found.

The appropriate remedy in the event that the zoning issue is not resolved and the project does not move forward would be for the District to transfer the title back to Bright Star Schools so that the Office of Public School Constriction may present the application to the State Allocation Board for revocation, and Bright Star Schools may close out the application and address the disposition of the land to make the state bond funds whole. Setting aside the multi-year process Bright Star Schools has undertaken to bring this project to fruition, a scenario in which the District would obtain title to land acquired with bond funds for charter school purposes only to prevent the project from moving forward solely to trigger the succession provisions in statute seems contrary to voter intent for the bond funds and is not an acceptable program outcome.

Should you have further questions concerning this matter or need additional information, you may contact me at Barbara.Kampmeinert@dgs.ca.gov or (279) 946-8432.

Sincerely,

BARBARA KAMPMEINERT Deputy Executive Officer

Office of Public School Construction

cc: Hrag Hamalian, Bright Star Schools

Keith Dell'Aquiala, California Charter Schools Association Katrina Johantgen, California School Finance Authority Erin Cunneen, Office of Public School Construction

Kevin Fok, Office of Public School Construction

File: Correspondence - 54/64733-00-103



Alberto M. Carvalho

Superintendent

Members of the Board

Jackie Goldberg, President Scott M. Schmerelson, Vice President Dr. George J. McKenna III Dr. Rocío Rivas Nick Melvoin Kelly Gonez Tanya Ortiz Franklin

Los Angeles Unified School District

Administrative Offices

333 S. Beaudry Avenue, 24th Floor Los Angeles, California 90017 Phone (213) 241-7000

June 27, 2023

Mr. Hrag Hamalian **Executive Director Bright Star Schools** 600 S. La Fayette Park Place - Third Floor Los Angeles, CA 90057

Sent via email: hhamalian@brightstarschools.org

Dear Mr. Hamalian:

I am writing with regard to the Bright Star Schools Rise Kohyang Middle School Project (Project), proposed to be constructed on vacant land at 1700 Olympic Boulevard in the City of Los Angeles with a combination of State Charter School Facilities Program (CSFP) funding (grant and loan), and Los Angeles Unified School District (LA Unified) Charter Augmentation Grant local bond funds.

With a two-thirds vote of its board members, a school district may render a local agency's zoning ordinance inapplicable to a proposed use of property. This Spring a zoning exemption for the Project was considered by LA Unified's Board of Education (Board), and the necessary two-thirds affirmative vote was not obtained. Please be advised that the zoning exemption will not return to the Board for reconsideration. In order to proceed with the Project, it appears that Bright Star Schools will need to seek a zoning exemption from the City of Los Angeles. I ask that you please notify LA Unified's Facilities Services Division as to how Bright Star Schools intends to proceed. Isela Lopez Facilities Development Manager, can be reached via e-mail at isela.lopez@lausd.net or by phone at 213-241-6461.

Thank you for your continued support of Los Angeles public school students.

Sincerely,

Mark Hovatter

Chief Facilities Executive **Facilities Services Division**

Alberto M. Carvalho C: Pedro Salcido Kristen Murphy

Krisztina Tokes Veronica Arreguin José Cole-Gutiérrez **Amanda Wherritt** Al Grazioli Isela Lopez



REPORT OF THE EXECUTIVE OFFICER State Allocation Board Meeting, April 23, 2025

PRIORITY FUNDING SCHOOL CONSTRUCTION APPORTIONMENTS

PURPOSE OF REPORT

To provide priority School Facility Program (SFP) funding Apportionments totaling approximately \$14.2 million for the projects that submitted a valid certification.

DESCRIPTION

SFP regulations establish two annual filing periods to prioritize school construction funding as cash proceeds become available to provide Apportionments. Specifically, the regulations provide two 30 calendar day periods in which school districts can request to receive an Apportionment upon meeting certain criteria, including acknowledgement that a *Fund Release Authorization* (Form SAB 50-05) must be submitted within 90 calendar days of receiving an Apportionment.

Based on SFP regulations, the recent filing period began on November 13, 2024, and closed on December 12, 2024. Requests must have been received by the Office of Public School Construction (OPSC) on or before December 12, 2024, and are valid from January 1, 2025, through June 30, 2025.

By approving this item, the State Allocation Board (Board) will provide approximately \$14.2 million in Apportionments for four projects from three school districts and qualifying applicants.

AUTHORITY

See Attachment A.

BACKGROUND

Requests/Acknowledgements

Pursuant to SFP Regulations, applicants choosing to participate in the priority funding process must submit a request to convert an Unfunded Approval to an Apportionment. As part of the request, applicants are required to make the following acknowledgements:

• The applicant understands that the time limit on fund release shall be no more than 90 calendar days from the date of Apportionment.

BACKGROUND (cont.)

- The applicant acknowledges that failure to submit a valid Fund Release Authorization (Form SAB 50-05) within the 90-day period will result in the project being rescinded without further Board action. A rescinded application will revert to an Unfunded Approval with a new date on the Unfunded List (Lack of AB 55 Loans) that is 90 calendar days from the date of Apportionment and cannot be guaranteed bond authority.
- In the case that multiple rescissions are made by the SAB, each separate
 application will be placed on the Unfunded List (Lack of AB 55 Loans) with
 a new date that is 90 calendar days from the date of Apportionment, in the
 order of the original unfunded approval date. The district will not be required
 to resubmit the application and no further application review will be required.
- The applicant acknowledges that by participating in the priority funding process, the applicant is waiving its right to the timeline for fund release submittal described in Section 1859.90.
- The applicant acknowledges that a Grant Agreement must be submitted pursuant to SFP Regulation Section 1859.90.4 and received by OPSC prior to, or concurrently with, the Form SAB 50-05.

Current Priority Funding Round and the Unfunded List (Lack of AB 55 Loans)

Requests submitted during the period that ended on December 12, 2024, will expire on June 30, 2025. This priority funding round generated approximately \$14.2 million in Apportionment requests from three applicants for four out of eight unique Charter School Facilities Program projects, which represents 50.0 percent of the projects on the Unfunded List (Lack of AB 55 Loans) that could have submitted requests. The four remaining projects that could have submitted requests during this priority funding round represent unfunded approvals for site or design funding for the Charter School Facilities Program that are not subject to rescission after two occurrences of non-participation in the priority funding process.

The attachments provide detailed lists of the Apportionment requests received during this filing period, as well as projects that remain on the Unfunded List (Lack of AB 55 Loans). The applications receiving an Apportionment are highlighted in Attachments B and C. In addition, Attachment C includes sixty projects that will remain on the Unfunded List (Lack of AB 55 Loans).

STAFF ANALYSIS/STATEMENTS

Fund Release Requirements

Applicants receiving Apportionments are required to submit a valid Form SAB 50-05 containing an original or electronic signature for each approved application. The Form SAB 50-05 must be signed by the designated District Representative and must be received by OPSC prior to 11:59 p.m. on July 22, 2025. The form may be submitted electronically via **OPSC** Online or via OPSCApplicationReviewTeam@dgs.ca.gov. OPSC will continue to accept hard copy versions that are mailed or hand delivered to the Office of Public School Construction at 707 Third Street, 4th Floor, West Sacramento, CA 95605. If a district fails to submit a valid Form SAB 50-05 within the allotted time frame, the project will be rescinded without further Board action and will receive a new unfunded approval date of July 22, 2025, on the Unfunded List (Lack of AB 55 Loans).

Grant Agreement

For all projects approved for placement on the Unfunded List (Lack of AB 55 Loans) on or after June 5, 2017, a Grant Agreement for the project with an original or electronic signature by an authorized District Representative must be submitted prior to, or concurrently with, the Form SAB 50-05 in order for the Form SAB 50-05 to be considered valid.

Non-Participation in the Priority Funding Process

SFP regulations effective on March 25, 2013, limit the number of times a district can choose not to participate in the priority funding process for a project on the Unfunded List (Lack of AB 55 Loans). Projects receiving an Apportionment in this item that do not submit a valid Form SAB 50-05 prior to 11:59 p.m. on July 22, 2025, will receive one non-participation occurrence. If this is the project's second non-participation occurrence, the project will be fully rescinded without further Board action and will not return to the Unfunded List (Lack of AB 55 Loans). The bond authority associated with rescinded projects will return to the SFP.

New Priority Funding Round

A new 30-day priority funding request filing period will begin on May 14, 2025, and will end on June 12, 2025. Requests submitted during that period will be valid from July 1, 2025, through December 31, 2025.

¹ An exception exists for unfunded approvals for site or design funding for the Charter School Facilities Program, which are not subject to rescission after two occurrences of non-participation in the priority funding process.

STAFF ANALYSIS/STATEMENTS (cont.)

<u>Listing of Attachments</u>

Attachment A Authority

Attachment B Unfunded Approvals Receiving Priority Funding Apportionments

Attachment C All Unfunded Approvals as of March 26, 2025

RECOMMENDATION

Approve Apportionments for the projects as shown on Attachment B in the amount of approximately \$14.2 million.

ATTACHMENT A

AUTHORITY

Education Code Section 17070.35(a) states, "In addition to all other powers and duties as are granted to the board by this chapter, other statutes, or the California Constitution, the board shall do all of the following:

- (1) Adopt rules and regulations, pursuant to the rulemaking provisions of the Administrative Procedure Act, Chapter 3.5 (commencing with Section 11340) of Part 1 of Division 3 of Title 2 of the Government Code, for the administration of this chapter...
- (2) Establish and publish any procedures and policies in connection with the administration of this chapter as it deems necessary...."

Government Code Section 15503 states:

Whenever the board is required to make allocations or apportionments under this part, it shall prescribe rules and regulations for the administration of, and not inconsistent with, the act making the appropriation of funds to be allocated or apportioned. The board shall require the procedure, forms, and the submission of any information it may deem necessary or appropriate. Unless otherwise provided in the appropriation act, the board may require that applications for allocations or apportionments be submitted to it for approval.

Budget Letter 10-09 requires that if there are insufficient bond proceeds, departments and agencies are responsible for prioritizing the projects that will be funded consistent with the prioritization criteria outlined (including job creation). It also indicates that if bond proceeds are not managed efficiently, additional bonds may not be sold for the program.

School Facility Program (SFP) Regulation Section 1859.2 states:

"For the purpose of these regulations, the terms set forth below shall have the following meanings, subject to the provisions of the Act:

. . .

"Unfunded List" means an information list of unfunded projects, with the exception of the unfunded list defined below as "Unfunded List (Lack of AB 55 Loans)". "Unfunded List (Lack of AB 55 Loans)" means an information list of unfunded projects that was created due to the State's inability to provide interim financing from the Pooled Money Investment Account (AB 55 loans) to fund school construction projects as declared in the Department of Finance Budget Letter #33 issued on December 18, 2008.

. . . "

SFP Regulation Section 1859.90.2, "Priority Funding Process" states:

"The priority funding process allows the Board to distribute available funds to districts or charter schools that request, pursuant to (a) or (b) below, as applicable, an Apportionment or an advance release of funds from a Preliminary Apportionment or Preliminary Charter School Apportionment, during specific 30-calendar day filing periods beginning with July 27, 2011 and continuing with the 2nd Wednesday of January and the 2nd Wednesday of July of 2012. Requests submitted during the filing periods described above are valid until the next filing period begins. The specific 30-

calendar day filing periods subsequent to 2012 begin with January 9, 2013 and continue with the 2nd Wednesday of May and the 2nd Wednesday of November, each calendar year. Requests submitted during the filing period beginning with January 9, 2013 are valid until June 30, 2013. Requests submitted during a filing period beginning with the 2nd Wednesday of May are valid from July 1 until December 31 of that year. Requests submitted during a filing period beginning with the 2nd Wednesday in November are valid from January 1 until June 30 of the following year. Requests must be physically received by the OPSC by the 30th calendar day of each filing period to be considered valid.

- (a) In order to be considered for an Apportionment, approved advance release of design funds from a Preliminary Charter School Apportionment, or approved advance release of environmental hardship site acquisition funds from a Preliminary Apportionment, the district or charter school must provide a priority funding request in the form of a written statement signed by an authorized representative that includes each of the project Application numbers, and the type of Apportionment request (e.g., Apportionment, separate Apportionment for design or site acquisition), within the 30-calendar day filing period, and shall contain the following: (1) Statement that the request is to convert the unfunded approval to an Apportionment or to receive an approved advance release of funds; and
- (2) Acknowledgement that a valid, original signature Form SAB 50-05 must be submitted and physically received by the OPSC within 90 calendar days of Apportionment or approved advance release of funds request, except for a Career Technical Education Facilities Project in (a)(5), and that failure to do so will result in the rescission of the Apportionment or approved advance release of funds request without further Board action; and
- (3) Acknowledgement that a Grant Agreement must be submitted pursuant to Section 1859.90.4 and physically received by the OPSC prior to, or concurrently with, the Form SAB 50-05 referenced in (a)(2); and
- (4) Acknowledgement that, if the district submits the Form SAB 50-05 on or after July 1, 2013 and is required to submit an LCP third party report, pursuant to Section 1859.97(b), the report will be submitted to the OPSC and the DIR at least 60 days prior to submitting the Form SAB 50-05; and
- (5) For those receiving an Apportionment, acknowledgement that by participating in the priority funding process, the district or charter school is waiving its right to the timeline for fund release submittal described in Section 1859.90.
- (6) For a Career Technical Education Facilities Project that was granted an unfunded approval without the required CDE plan approval and/or required DSA-approved plans and specifications, the applicant's request must include: (A) Acknowledgement that the applicant must submit the required approval(s) to the OPSC within 12 months from the date of the Apportionment. If the required submittal(s) is not received within 12 months, the Apportionment shall be rescinded without further Board action pursuant to Section 1859.197(c)(1); and
- (B) Acknowledgement that a valid, original signature Form SAB 50-05 must be submitted and physically received by the OPSC within 90 calendar days of the submittal described in (6)(A) and that failure to do so will result in the rescission of the Apportionment without further Board action; and
- (C) Acknowledgement that a Grant Agreement must be submitted pursuant to Section 1859.90.4 and physically received by the OPSC prior to, or concurrently with, the Form SAB 50-05 referenced in (a)(6)(B).

- (b) In order to be considered for an approved advance release of site acquisition funds from a Preliminary Charter School Apportionment, the district or charter school must provide a priority funding request in the form of a written statement signed by an authorized representative within the 30-calendar day filing period, and shall contain all of the following: (1) Statement that the request is to convert the advance release of funds to an approved advance release of funds request; and,
- (2) Acknowledgement that a valid, original signature Form SAB 50-05 must be submitted and physically received by the OPSC within 180 calendar days of the approved advance release of funds request and that failure to do so will result in the rescission of the approved advance release of funds request without further Board action; and
- (3) Acknowledgement that a Grant Agreement must be submitted pursuant to Section 1859.90.4 and physically received by the OPSC prior to, or concurrently with, the Form SAB 50-05 referenced in (b)(2); and
- (4) Acknowledgement that it must provide evidence that it has entered into the Charter School Agreements within 90 calendar days of approval of the advance release of funds request and that failure to do so will result in the rescission of the approval without further Board action.
- (c) If a district or charter school receives an Apportionment or approved advance release of funds request through the priority funding process, the OPSC must receive a valid, original signature copy of the Form SAB 50-05 within the specified time period, pursuant to (a)(2), (a)(6) or (b)(2), as applicable, and a Grant Agreement, pursuant to (a)(3), (a)(6)(C), or (b)(3), as applicable. Upon submittal of the original signature copy of the Form SAB 50-05, if OPSC determines that the Form SAB 50-05 is not valid, the district will have ten business days to amend the Form SAB 50-05 in order to make the Form SAB 50-05 valid. If the OPSC does not receive a valid, original signature copy of the Form SAB 50-05 within the time period: (1) The priority funding Apportionment or approved advance release of funds request shall be rescinded without further Board action, and
- (2) If the Application is not subject to rescission pursuant to Section 1859.90.3(c) as defined in Section 1859.90.3(d), the Application shall return to the Unfunded List (Lack of AB 55 Loans) with a new unfunded approval date that is 90 calendar days from the date of Apportionment or approval of the advance release of funds request.
- (d) In the event that the amount of requests received during a specific 30-calendar day filing period exceeds the funds available, the Board shall apportion based on the unfunded approval date and the Application received date up to the available cash from each bond source. Projects that have requested to participate in the priority funding process for which an Apportionment cannot be provided shall retain their date order position on the Unfunded List (Lack of AB 55 Loans). Requests not converted to Apportionments will not be returned to the district or kept by the OPSC. In the event that unexpected cash proceeds from sources other than bond funds become available for use for priority funding Apportionments, at a public meeting the Board may, based on considerations relevant to the amount of time available to effect a distribution of funds, waive the 30-calendar day filing provision specified in this section for impacted school districts to provide funds more rapidly. (1) OPSC shall identify and invite impacted school districts to submit a priority funding request that meets all other criteria in (a) above.

- (2) Requests submitted under this provision shall be valid from the date the priority funding request is submitted until the end of the regularly scheduled filing period specified above.
- (3) Requests submitted under this provision must comply with all other requirements of the priority funding process in this Section and Section 1859.90.3.
- (4) Districts may decline to submit a request outside the normal 30-calendar day filing period without consequence. If the option to submit a request is declined, the requirements to participate in the standard 30-calendar day filing periods specified in (a) above remain in effect.
- (5) Unexpected cash proceeds from sources other than bond funds include, but are not limited to, the \$250 million appropriated from the General Fund to the 2016 State School Facilities Fund as a result of the enactment of Statutes of 2021, Chapter 44, Section 163 (Assembly Bill 130).
- (f) For purposes of this section "rescinded" or "rescission" shall mean that the Apportionment or approved advance release of funds request returns to unfunded approval status with a new unfunded approval date, except for (a)(5)(A). The new unfunded approval date will be 90 calendar days from the Apportionment date. The district or charter school will not be required to re-submit the Application and no further Application review will be required."

SFP Regulation Section 1859.90.3, "Participation in the Priority Funding Process" states:

This section applies to Applications for funding for new construction, modernization, Overcrowding Relief Grant, Career Technical Education Facilities Program, Facility Hardship pursuant to Sections 1859.82.1 and 1859.82.2, and Charter School Facilities Program, excluding advance release of design and/or site acquisition funds from a Preliminary Charter School Apportionment.

- (a) For each Application on the Unfunded List (Lack of AB 55 Loans) for new construction, modernization, Facility Hardship pursuant to Sections 1859.82.1 or 1859.82.2, the occurrences of (1) or (2) below shall be limited after the effective date of this regulation section [March 25, 2013]. For each Application on the Unfunded List (Lack of AB 55 Loans) for Overcrowding Relief Grant, Career Technical Education Facilities Program, and Charter School Facilities Program, excluding advance release of design and/or site acquisition funds from a Preliminary Charter School Apportionment, the occurrences of (1) or (2) below shall be limited after the effective date of this regulation section [October 1, 2014]: (1) The district abstains from participating in a priority funding 30-calendar day filing period described in Section 1859.90.2 for the Application on the Unfunded List (Lack of AB 55 Loans).
- (2) The Application receives a priority funding Apportionment pursuant to Section 1859.90.2(a), and the district fails to meet the fund release requirements pursuant to Section 1859.90.2(c).
- (b) The first occurrence of (a)(1) or (a)(2) shall result in the following, as applicable: (1) If (a)(1) occurs, the Application shall retain its place on the Unfunded List (Lack of AB 55 Loans).
- (2) If (a)(2) occurs, the priority funding Apportionment shall be rescinded and the Application shall be returned to the Unfunded List (Lack of AB 55 Loans) pursuant to Section 1859.90.2(c)(2).

- (c) If subsection (b) has occurred, a subsequent occurrence of either (a)(1) or (a)(2) shall result in the rescission of the Application's Apportionment and/or unfunded approval, as applicable, and the removal of the Application from the Unfunded List (Lack of AB 55 Loans) without further Board action. The Application shall be returned to the applicant.
- (d) For purposes of subsection (c), "rescinded" or "rescission" of an unfunded approval shall mean that the bond authority associated with the Apportionment or unfunded approval, as applicable, returns to the appropriate School Facility Program bond authority source for reallocation. If applicable, the pupils housed in the project will be added back to the district's baseline eligibility pursuant to Sections 1859.51(d) for new construction or 1859.61(d) for modernization.

SFP Regulation Section 1859.129(b) states, in part:

"(b) If the district received an apportionment for a Type II Joint-Use Project, not part of a qualifying SFP Modernization project, the district:

. . .

- (2) Has 18 months from the date the DSA and CDE approved plans were submitted to the OPSC to submit a completed Form SAB 50-05 or the apportionment will be rescinded without further Board action. If the district is requesting an Apportionment pursuant to Section 1859.90.1 or 1859.90.2, the Board will require that this time limit be reduced to no more than 90 days from the date of the apportionment."
- SFP Regulation Section 1859.197 (b) states, in part:
- (b) If Career Technical Education Facilities funds were reserved for the applicant pursuant to Section 1859.193(d) of these Regulations, the applicant:

. . .

(2) Has 18 months from the date the CDE plan approval and DSA-approved plans and specifications, as needed, are submitted to the OPSC to submit a completed Form SAB 50-05 or the Apportionment shall be rescinded without further Board action. If the district is requesting an Apportionment pursuant to Section 1859.90.1 or 1859.90.2, the Board will require that this time limit be reduced to no more than 90 days from the date of the Apportionment."

Attachment B Unfunded Approvals Receiving Priority Funding Apportionments

SCHOOL FACILITY PROGRAM State Allocation Board Meeting, APRIL 23, 2025

County	School District	Application Number	Program	Approval	Received Date	SAB Unfunded Approval	Financial Hardship Apportionment	Loan	State Share	Total Apportionment	Cumulative Amount	Prop. 1A	Prop. 47	Prop. 55	Prop. 1D	Prop. 51	Prop. 2	Submitted Certification Letter November 2024	
SACRAMENTO	SACRAMENTO CITY UNIFIED	54/67439-00-009	Charter	D	6/3/2022	10/26/2022	0.00	538,007.10	538,007.10	1,076,014.20	1,076,014.20	0.00	0.00	0.00	0.00	1,076,014.20	0.00	Yes	No
SHASTA		54/70136-02-001	Charter	S	5/2/2022	6/1/2024	0.00	4,477,168.00	4,477,168.00	8,954,336.00	10,030,350.20	0.00	0.00	0.00	4,304,969.00	4,649,367.00	0.00	Yes	Yes
SANTA CLARA	GILROY UNIFIED	54/69484-00-003	Charter	G	7/17/2024	12/3/2024	0.00	1,235,229.30	1,235,229.30	2,470,458.60	12,500,808.80	0.00	367,931.30	867,298.00	0.00	1,235,229.30	0.00	Yes	Yes
SANTA CLARA	GILROY UNIFIED	54/69484-00-004	Charter	G	7/17/2024	12/3/2024	0.00	829,725.90	829,725.90	1,659,451.80	14,160,260.60	0.00	0.00	829,725.90	0.00	829,725.90	0.00	Yes	Yes
				•		Total	\$0.00	\$7,080,130,30	\$7,080,130,30	\$14,160,260,60		\$0.00	\$367.931.30	\$1,697,023.90	\$4,304,969.00	\$7,790,336,40			

D = Design grant only
S = Site grant only
J = Site and Design grant only
G = Full funding grant
L = Closeout

Attachment C All Unfunded Approvals as of MARCH 26, 2025

SCHOOL FACILITY PROGRAM State Allocation Board Meeting, APRIL 23, 2025

County	School District	Application Number	Program	Approva	Received Date	SAB Unfunded Approval	Financial Hardship Apportionment	Loan	State Share	Total Apportionment	Cumulative Amount	Prop. 1A	Prop. 47	Prop. 55	Prop. 1D	Prop. 51	Prop. 2	Submitted Certification Letter November 2024	Grant Agreement Received as of March 20, 2025
SACRAMENTO	SACRAMENTO CITY UNIFIED	54/67439-00-009	Charter	D	6/3/2022	10/26/2022	0.00		538,007.10	1,076,014.20	1,076,014.20	0.00		0.00	0.00		0.00		No
SAN DIEGO	SAN DIEGO UNIFIED	54/68338-02-003	Charter	D	6/3/2022	7/25/2023	0.00	0.00	836,553.50	836,553.50	1,912,567.70	0.00		0.00			0.00	No	Yes
SAN DIEGO	SAN DIEGO UNIFIED	54/68338-02-004 54/68338-06-001	Charter	D	6/3/2022	7/25/2023	0.00	0.00		715,159.50 1,258,718,70	2,627,727.20 3.886.445.90	0.00		0.00	715,159.50 1.258.718.70		0.00		Yes
SAN DIEGO SAN DIEGO	SAN DIEGO UNIFIED SAN DIEGO UNIFIED	54/68338-06-002	Charter Charter	D D	6/3/2022	12/4/2023 12/4/2023	0.00	0.00		376.548.00	4.262.993.90	0.00		0.00	376.548.00		0.00		No No
SHASTA	SHASTA UNION HIGH	54/70136-02-001	Charter	S	5/2/2022	6/1/2024	0.00			8.954.336.00	13.217.329.90	0.00		0.00	4,304,969.00		0.00		Yes
SANTA CLARA	GILROY UNIFIED	54/69484-00-003	Charter	Ğ		12/3/2024	0.00			2,470,458.60	15,687,788.50	0.00		867,298.00		1,235,229.30	0.00		Yes
SANTA CLARA	GILROY UNIFIED	54/69484-00-004	Charter	G		12/3/2024	0.00			1,659,451.80	17,347,240.30	0.00		829,725.90	0.00		0.00		Yes
LOS ANGELES	LOS ANGELES UNIFIED	57/64733-05-019	Modernization	G		2/26/2025	0.00		11,027,565.00	11,027,565.00	28,374,805.30	0.00		0.00	0.00		11,027,565.00		No
	PASO ROBLES JOINT UNIFIED	50/75457-00-006	New Construction		12/14/2021	2/26/2025	0.00	0.00		608,000.00	28,982,805.30	0.00		0.00	0.00		608,000.00	No	No
LOS ANGELES SACRAMENTO	GLENDALE UNIFIED SAN JUAN UNIFIED	57/64568-00-050 57/67447-00-074	Modernization Modernization	G	12/17/2021	2/26/2025 2/26/2025	0.00	0.00	3,507,709.00	3,507,709.00 3,642,424.00	32,490,514.30 36.132.938.30	0.00	0.00	0.00	0.00		3,507,709.00	No No	No No
LOS ANGELES	HERMOSA BEACH CITY ELEMENTARY	57/64600-00-011	Modernization	G		2/26/2025	0.00		1.420.911.00	1,420,911.00	30,132,938.30	0.00		0.00	0.00		1,420,911,00	No No	No No
LOS ANGELES	LONG BEACH UNIFIED	57/64725-00-048	Modernization	G	12/20/2021	2/26/2025	0.00		5.723.734.00	5.723.734.00	43.277.583.30	0.00		0.00	0.00		5.723.734.00	No.	No
SAN JOAQUIN	STOCKTON UNIFIED	57/68676-00-043	Modernization	G	12/20/2021	2/26/2025	0.00		5,189,557.00	5,189,557.00	48,467,140,30	0.00		0.00	0.00		5,189,557.00	No	No
LOS ANGELES	LOS ANGELES UNIFIED	57/64733-00-737	Modernization	G	12/23/2021	2/26/2025	0.00		3,900,332.00	3,900,332.00	52,367,472.30	0.00		0.00	0.00		3,900,332.00	No	No
LOS ANGELES	LOS ANGELES UNIFIED	57/64733-38-024	Modernization	G	12/23/2021	2/26/2025	0.00		20,946,910.00	20,946,910.00	73,314,382.30	0.00		0.00	0.00		20,946,910.00	No	No
KINGS	HANFORD JOINT UNION HIGH	57/63925-00-006	Modernization	G		2/26/2025	0.00		7,512,044.00	7,512,044.00	80,826,426.30	0.00		0.00	0.00		7,512,044.00	No	Yes
SONOMA	CLOVERDALE UNIFIED	50/70656-00-001	New Construction		1/4/2022	2/26/2025	0.00		3,868,341.00	3,868,341.00	84,694,767.30	0.00		0.00	0.00		3,868,341.00	No	Yes
SONOMA	CLOVERDALE UNIFIED	50/70656-00-002	New Construction		1/4/2022	2/26/2025	0.00	0.00		588,068.00	85,282,835.30	0.00		0.00	0.00			No	Yes
KINGS SACRAMENTO	HANFORD JOINT UNION HIGH SAN JUAN UNIFIED	57/63925-00-007 57/67447-00-075	Modernization Modernization	G	1/4/2022	2/26/2025 2/26/2025	0.00	0.00	10,921,870.00	10,921,870.00 3.312.233.00	96,204,705.30 99,516.938.30	0.00		0.00	0.00		10,921,870.00	No No	Yes No
SONOMA	CLOVERDALE UNIFIED	57/70656-00-004	Modernization	G		2/26/2025	0.00	0.00		930.916.00	100.447.854.30	0.00		0.00	0.00			No No	Yes
LOS ANGELES	SOUTH PASADENA UNIFIED	50/65029-00-006	New Construction		1/6/2022	2/26/2025	0.00	0.00		567.654.00	101,015,508.30	0.00		0.00	0.00			No.	No
LOS ANGELES	SOUTH PASADENA UNIFIED	50/65029-00-007	New Construction		1/6/2022	2/26/2025	0.00		1.477.763.00	1.477.763.00	102.493.271.30	0.00		0.00	0.00		1,477,763.00	No	No
	SOUTH PASADENA UNIFIED	50/65029-00-008	New Construction	G	1/6/2022	2/26/2025	0.00	0.00		586.619.00	103.079.890.30	0.00		0.00	0.00			No	No
LOS ANGELES	SOUTH PASADENA UNIFIED	57/65029-00-008	Modernization	G	1/6/2022	2/26/2025	0.00	0.00	1,607,429.00	1,607,429.00	104,687,319.30	0.00		0.00	0.00	0.00	1,607,429.00	No	No
LOS ANGELES	SANTA MONICA-MALIBU UNIFIED	57/64980-00-024	Modernization	G	1/7/2022	2/26/2025	0.00		2,883,388.00	2,883,388.00	107,570,707.30	0.00		0.00	0.00		2,883,388.00	No	Yes
SAN JOAQUIN	LODI UNIFIED	57/68585-00-020	Modernization	G	1/7/2022	2/26/2025	0.00		15,577,871.00	15,577,871.00	123,148,578.30	0.00		0.00	0.00		15,577,871.00	No	Yes
LOS ANGELES	SANTA MONICA-MALIBU UNIFIED	57/64980-00-025	Modernization	G		2/26/2025	0.00	0.00		265,712.00	123,414,290.30	0.00		0.00	0.00			No	Yes
LOS ANGELES SACRAMENTO	SANTA MONICA-MALIBU UNIFIED SAN JUAN UNIFIED	57/64980-00-026 57/67447-00-076	Modernization Modernization	G	1/10/2022	2/26/2025 2/26/2025	0.00	0.00	317,569.00 2.043.536.00	317,569.00 2.043.536.00	123,731,859.30 125,775,395.30	0.00		0.00	0.00		317,569.00 2.043.536.00	No No	Yes No
SOLANO	VACAVILLE UNIFIED	57/70573-00-018	Modernization	G	1/11/2022	2/26/2025	0.00		1,708,161.00	1,708,161.00	125,775,395.30	0.00		0.00	0.00		1,708,161.00	No No	Yes
	LUCIA MAR UNIFIED	57/68759-00-020	Modernization	G	1/13/2022	2/26/2025	0.00		1.837.750.00	1.837.750.00	129.321.306.30	0.00	0.00	0.00	0.00		1.837.750.00	No.	No
	SNOWLINE JOINT UNIFIED	57/73957-00-002	Modernization	G	12/20/2021	3/26/2025	0.00		17.703.653.00	17.703.653.00	147.024.959.30	0.00		0.00	0.00		17.703.653.00	No	No
SAN JOAQUIN	LODI UNIFIED	50/68585-00-030	New Construction	G	1/7/2022	3/26/2025	0.00		22,250,069.00	22,250,069.00	169,275,028.30	0.00		0.00	0.00		22,250,069.00	No	No
SAN DIEGO	CHULA VISTA ELEMENTARY	50/68023-04-002	New Construction	G	1/11/2022	3/26/2025	0.00		17,093,009.98	17,093,009.98	186,368,038.28	0.00		0.00	0.00		17,093,009.98	No	No
	SAN FRANCISCO UNIFIED	57/68478-00-067	Modernization	G	1/14/2022	3/26/2025	0.00		5,668,600.00	5,668,600.00	192,036,638.28	0.00		0.00	0.00		5,668,600.00	No	No
TULURE	VISALIA UNIFIED	57/72256-00-034	Modernization	G	1/18/2022	3/26/2025	0.00		5,685,434.00	5,685,434.00	197,722,072.28	0.00		0.00	0.00		5,685,434.00	No	No
MENDOCINO ALAMEDA	MENDOCINO UNIFIED OAKI AND UNIFIED	57/65581-00-007	Modernization	G	1/19/2022	3/26/2025	0.00	0.00		1,693,672.00	199,415,744.28	0.00		0.00	0.00			No	No
SANTA CLARA	FREMONT UNION HIGH	57/61259-00-072 57/69468-00-017	Modernization Modernization	G	1/20/2022	3/26/2025 3/26/2025	0.00		16,578,600.00 3,619,142.00	16,578,600.00 3,619,142,00	215,994,344.28 219,613,486.28	0.00		0.00	0.00		16,578,600.00 3,619,142.00	No No	No No
	LUCIA MAR UNIFIED	57/68759-00-021	Modernization	G		3/26/2025	0.00		1.726.973.00	1.726.973.00	221.340.459.28	0.00		0.00	0.00		1.726.973.00	No.	No.
	LUCIA MAR UNIFIED	57/68759-00-022	Modernization	G		3/26/2025	0.00		1,590,261.00	1.590.261.00	222,930,720,28	0.00		0.00	0.00		1,590,261.00	No	No
STANISLAUS	SHILOH ELEMENTARY	57/71274-00-002	Modernization	G		3/26/2025	322,335.00	0.00		864,783.00	223,795,503.28	0.00		0.00	0.00			No	No
LOS ANGELES	SANTA MONICA-MALIBU UNIFIED	57/64980-00-027	Modernization	G	2/2/2022	3/26/2025	0.00	0.00		501,303.00	224,296,806.28	0.00	0.00	0.00	0.00	0.00	501,303.00	No	No
LOS ANGELES	SANTA MONICA-MALIBU UNIFIED	57/64980-00-028	Modernization	G		3/26/2025	0.00	0.00		875,504.00	225,172,310.28	0.00		0.00	0.00			No	No
	REDLANDS UNIFIED	57/67843-00-017	Modernization	G		3/26/2025	0.00	0.00		523,802.00	225,696,112.28	0.00		0.00	0.00			No	No
SAN BERNARDINO		57/67843-00-018	Modernization	G		3/26/2025	0.00	0.00		1,402,626.00	227,098,738.28	0.00		0.00	0.00			No	No
	REDLANDS UNIFIED REDLANDS UNIFIED	57/67843-00-019 57/67843-00-020	Modernization Modernization	G	2/2/2022	3/26/2025 3/26/2025	0.00	0.00	670,113.00 1.682.807.00	670,113.00 1.682.807.00	227,768,851.28 229.451.658.28	0.00		0.00	0.00		670,113.00 1.682.807.00	No No	No No
LOS ANGELES	POMONA LINIFIED	57/6/843-00-020	Modernization	G	2/3/2022	3/26/2025	0.00	0.00		1,082,807.00	229,451,058.28	0.00		0.00	0.00		1,984,341,00	No No	No No
LOS ANGELES	LONG BEACH UNIFIED	57/64725-00-049	Modernization	G		3/26/2025	0.00		2.788.593.00	2 788 593 00	234.224.592.28	0.00		0.00	0.00		2.788.593.00	No.	No No
LOS ANGELES	POMONA UNIFIED	57/64907-00-044	Modernization	G	2/8/2022	3/26/2025	0.00		1,019,456.00	1,019,456.00	235,244,048.28	0.00		0.00	0.00		1,019,456.00	No	No
LOS ANGELES	POMONA UNIFIED	57/64907-00-045	Modernization	G	2/8/2022	3/26/2025	0.00	0.00		4,266,825.00	239,510,873.28	0.00	0.00	0.00	0.00		4,266,825.00	No	No
	POMONA UNIFIED	57/64907-00-046	Modernization	G	2/10/2022	3/26/2025	0.00	0.00	906,705.00	906,705.00	240,417,578.28	0.00	0.00	0.00	0.00	0.00	906,705.00	No	No
BUTTE	PARADISE UNIFIED	57/61531-00-008	Modernization	G		3/26/2025	0.00	0.00		1,593,229.00	242,010,807.28	0.00		0.00	0.00		1,593,229.00	No	No
BUTTE	PARADISE UNIFIED	57/61531-00-009	Modernization	G		3/26/2025	0.00	0.00		1,883,150.00	243,893,957.28	0.00		0.00	0.00		1,883,150.00	No	No
LOS ANGELES	POMONA UNIFIED	57/64907-00-047	Modernization	G	2/15/2022	3/26/2025	0.00	0.00		816,258.00	244,710,215.28	0.00		0.00	0.00			No	No
ALAMEDA MONTEREY	PLEASANTON UNIFIED MONTEREY PENINSUI A UNIFIED	57/75101-00-019 57/66092-00-041	Modernization Modernization	G	2/15/2022	3/26/2025	0.00		1,222,335.00	1,222,335.00 1,245,947,00	245,932,550.28 247.178.497.28	0.00		0.00	0.00		1,222,335.00	No No	No No
ORANGE	ANAHEIM UNION HIGH	57/66092-00-041	Modernization Modernization	G	2/17/2022	3/26/2025	0.00	0.00	1,245,947.00	1,245,947.00	247,178,497.28	0.00		0.00	0.00		1,245,947.00	No No	No No
MARIN	SAN RAFAEL CITY ELEMENTARY	57/65458-00-017	Modernization	G	2/22/2022	3/26/2025	0.00	0.00		954.161.00	249,702,105.28	0.00		0.00	0.00		954.161.00	No No	No No
TULARE	TIPTON ELEMENTARY	57/72215-00-002	Modernization	G		3/26/2025	1,675,253.52	0.00		4,164,731.52	253,866,836.80	0.00		0.00	0.00		4,164,731.52	No	No
,	•					Total		\$7,080,130.30	\$244,789,117,98	\$253,866,836.80	,					\$7,790,336.40	\$236,519,596,50		

D = Design grant only
S = Site grant only
J = Site and Design grant only
G = Full funding grant
L = Closeout

Proposition 1A Proposition 47 Proposition 55 Proposition 1D Proposition 51 Proposition 2

Charter School Facilities Program
Rehabilitation - Preliminary Apportionment

			Renabilitation - Fremilinary Apportionment
		APPLICANT DATA	
Applicant:	California Montessori Project	PTN:	67439-415
Application No:	54/67439-00-009	County:	Sacramento
School Name:	California Montessori Project - Capitol Campus	District:	Sacramento City Unified

HISTORY OF PROJECT FUNDING

							State
	Fund	Proposition	on	Previously		Authorized	Apportionment
	Code			Authorized		This Action	This Action
State Share							
CSFP Grant	951-540	51	\$	5,380,071.00	\$	(538,007.10)	
CSFP Grant	051-540	51				538,007.10 \$	538,007.10
Applicant Share							
CSFA Lease Amount	951-544	51		2,690,035.50		(538,007.10)	
CSFA Lease Amount	051-544	51				538,007.10	538,007.10
Cash Contribution				2,690,035.50			
Total			\$	10,760,142.00	\$	0.00 \$	1,076,014.20
Funding Source:	Proposition ¹	51 Ronds/201	16-Nov		=		

Funding Source:	Proposition 51 Bonds/2016-N	ov.					
APP	LICATION DATA	PROGRAM GRANT DATA					
Type of Project:	Middle School	Base Grant	\$	4,882,244.00			
Toilet Square Feet:	1,362	Inflator Factor	\$	1,269,383.00			
Other Square Feet:	22,359	Off-Set for 57/67439-00-050	\$	(771,556.00)			
Number of Classroom	s : 13	Total State Share (50%)	\$	5,380,071.00			
Recommended Acres	14.3	Applicant Share (50%)	\$	5,380,071.00			
Existing Acres:	9.95	Total Project Cost	\$	10,760,142.00			

STIPULATED TERMS & NEXT STEPS

Pursuant to the Board's action on April 23, 2025, the Applicant is required to submit a complete Fund Release Authorization (Form SAB 50-05) on or before July 22, 2025, otherwise, the apportionment will be rescinded without further Board action and will receive a new Unfunded Approval date of July 22, 2025.

The Form SAB 50-05 must be signed by the designated Applicant Representative and must be received by the Office of Public School Construction prior to 11:59 p.m. on July 22, 2025. The form may be submitted electronically via OPSC Online or via email to OPSCApplicationReviewTeam@dgs.ca.gov. OPSC will continue to accept hard copy versions that are mailed or hand delivered to the Office of Public School Construction at 707 Third Street, 4th Floor, West Sacramento, CA 95605.

The Applicant is required to submit a signed Grant Agreement pursuant to School Facility Program Regulation Section 1859.90.4 for the project prior to or concurrent with a request for the release of funds.

The Applicant is responsible for ensuring that the project is compliant with Prevailing Wage Monitoring and/or Labor Compliance Program requirements at the time construction contracts are executed and/or construction commenced.

The base grant was capped at the new construction capacity of the project as required by School Facility Program Regulation Section 1859.163.5.

The Applicant is receiving \$1,076,014.20 for advance design costs.

		11011	America Temminary Apperation
		APPLICANT DATA	
Applicant:	California Heritage YouthBuild Academy II	PTN:	10538-1
Application No:	54/70136-02-001	County:	Shasta
School Name:	California Heritage YouthBuild	District:	Shasta Union High
	Academy II	Filing Basis:	Enterprise High School Attendance Area

HISTORY OF PROJECT FUNDING

	Fund Code	Proposition		Previously Authorized		Authorized This Action	State Apportionment This Action
State Share							
CSFP NC/Add. Grant	051-540	51	\$		\$	172,199.00 \$	172,199.00
CSFP NC/Add. Grant	047-510	47		549,050.00			
CSFP NC/Add. Grant	955-540	55		2,400,721.20			
CSFP NC/Add. Grant	055-540	55		423,473.80			
CSFP NC/Add. Grant	957-540	1D		10,837,749.00		(4,304,969.00)	
CSFP NC/Add. Grant	057-540	1D				4,304,969.00 \$	4,304,969.00
CSFP NC/Add. Grant	951-540	51		721,503.00		(172,199.00)	
Applicant Share							
CSFA Lease Amount	951-544	51		13,959,973.20		(4,477,168.00)	
CSFA Lease Amount	051-544	51		972,523.80		4,477,168.00	4,477,168.00
Total			\$	29,864,994.00	\$_	0.00 \$	8,954,336.00
Funding Sources:	Prop. 47 Bond	s/2002-Nov.; Pro	р. 5 <mark>5 Во</mark>	nds/2004-Mar.; Prop. 1D Bor	nds/20	06-Nov.; Prop. 51 Bond	ds/2016-Nov.

APPL	ICATION DATA		PROGRAM	GRANT DATA	
Type of Project:		High School	Base Grant	\$	6,220,804.00
Pupils Assigned:	9-12	270	Site Acquisition	\$	4,304,969.00
	Non-Severe	13	2 Percent	\$	172,199.00
Number of Classrooms	:	11	DTSC	\$	645,745.00
Addition to an Existing	ddition to an Existing Site:		Hazardous Waste	\$	84,346.00
Recommended Acres:		7.2	Site Development	\$	707,000.00
Proposed Acres:		10.1	General Site	\$	496,042.00
Existing Acres:			Inflator Factor	\$	2,301,392.00
			Total State Share (50%)	\$	14,932,497.00
			Applicant Share (50%)	\$	14,932,497.00
			Total Project Cost	\$	29,864,994.00
		STIPULAT	ED TERMS & NEXT STEPS		

Pursuant to the Board's action on April 23, 2025, the Applicant is required to submit a complete Fund Release Authorization (Form SAB 50-05) on or before October 20, 2025; otherwise, the apportionment will be rescinded without further Board action and will receive a new Unfunded Approval date of October 20, 2025.

The Form SAB 50-05 must be signed by the designated Applicant Representative and must be received by the Office of Public School Construction prior to 11:59 p.m. on October 20, 2025. The form may be submitted electronically via OPSC Online or via email to OPSCApplicationReviewTeam@dgs.ca.gov. OPSC will continue to accept hard copy versions that are mailed or hand delivered to the Office of Public School Construction at 707 Third Street, 4th Floor, West Sacramento, CA 95605.

The Applicant shall ensure that it is in compliance with all applicable laws, regulations and certifications it made on the program forms.

The Applicant is required to submit a signed Grant Agreement pursuant to School Facility Program Regulation Section 1859.90.4 for the project requirements prior to or concurrent with a request for the release of funds.

The Applicant is responsible for ensuring that the project is compliant with Prevailing Wage Monitoring and/or Labor Compliance Program at the time construction contracts are executed and/or construction commenced.

The Applicant is receiving \$8,954,336.00 for advance site costs. The applicant previously received \$1,945,047.60 for advance design costs.

District Wide

SAB Meeting:

April 23, 2025

HISTORY OF PROJECT FUNDING

Filing Basis:

·	_	·		·		·		State
	Fund	Proposition		Previously		Authorized		Apportionment
	Code			Authorized		This Action		This Action
State Share								
CSFP Grant	951-540	51						
CSFP Grant	051-540	51	:	186,440.70				
CSFP Grant	947-510	47		367,931.30	\$	(367,931.30)		
CSFP Grant	955-540	55		867,298.00		(867,298.00)		
CSFP Grant	047-510	47				367,931.30	\$	367,931.30
CSFP Grant	055-540	55				867,298.00		867,298.00
Applicant Share								
CSFA Lease Amount	951-544	51		1,235,229.30		(1,235,229.30)		
CSFA Lease Amount	051-544	51		186,440.70		1,235,229.30		1,235,229.30
Total			<u> </u>	2,843,340.00	\$	0.00	\$	2,470,458.60
Funding Source:	Duamasitian	47 Pands (2002 Nov. Pres	nacition FF Panda	/2004 Mar . Dranasi	4:am F1	Panda/2016 Na	=	

Funding Source: Proposition 47 Bonds/2002-Nov.; Proposition 55 Bonds/2004-Mar.; Proposition 51 Bonds/2016-Nov.

APPLICATION DATA
PROGRAM GRANT DATA

APPLIC	CATION DATA		PI	ROGRAM GRANT DATA	
Type of Project:		Middle School	Base Grant	\$	788,500.00
Pupils Assigned:	K-6	50	Service Site	\$	472,090.00
Number of Classrooms:		2	Utilities	\$	65,510.00
Addition to an Existing Site:		Yes	Small Size	\$	94,620.00
Recommended Acres:		14.6	Fire Alarm	\$	950.00
Master Plan Acres		14.6	Total State Share	\$	1,421,670.00
Proposed Acres:			Applicant Share	\$	1,421,670.00
Existing Acres:		7.38	Total Project Cost	\$	2,843,340.00

STIPULATED TERMS & NEXT STEPS

Pursuant to the Board's action on April 23, 2025, the Applicant is required to submit a complete Fund Release Authorization (Form SAB 50-05) on or before July 22, 2025, otherwise, the apportionment will be rescinded without further Board action and will receive a new Unfunded Approval date of July 22, 2025.

The Form SAB 50-05 must be signed by the designated Applicant Representative and must be received by the Office of Public School Construction prior to 11:59 p.m. on July 22, 2025. The form may be submitted electronically via OPSC Online or via email to OPSCApplicationReviewTeam@dgs.ca.gov. OPSC will continue to accept hard copy versions that are mailed or hand delivered to the Office of Public School Construction at 707 Third Street, 4th Floor, West Sacramento, CA 95605.

The Applicant shall ensure that it is in compliance with all applicable laws, regulations and certifications it made on the program forms

The Applicant is required to submit a signed Grant Agreement for the project prior to or concurrent with a valid Fund Release Authorization (Form SAB 50-05). Failure to submit SAB 50-05). Failure to submit an executed Grant Agreement and valid Form SAB 50-05 prior to the deadline shall result in the Apportionment being rescinded without further board action.

The Applicant is responsible for ensuring that the project is compliant with Prevailing Wage Monitoring and/or Labor Compliance Program requirements at the time construction contracts are executed and/or construction commenced.

The Applicant previously received \$372,881.40 for advance funding for design costs.

This approval is pending a current financial soundness determination by the California School Finance Authority at their next regularly scheduled board meeting.

SAB Meeting:

April 23, 2025

APPLICANT DATA Applicant: Navigator Schools PTN: 69484-131 **Application No:** 54/69484-00-004 County: Santa Clara **School Name:** Gilroy Prep District: Gilroy Unified Filing Basis: District Wide HISTORY OF PROJECT FUNDING

			0.11. 0 1100201					
								State
	Fund	Proposition		Previously		Authorized		Apportionment
	Code			Authorized		This Action		This Action
State Share								
CSFP Grant	055-540	55			\$	829,725.90	\$	829,725.90
CSFP Grant	051-540	51	\$	88,864.10				
CSFP Grant	955-540	55		829,725.90		(829,725.90)		
Applicant Share								
CSFA Lease Amount	951-544	51		829,725.90		(829,725.90)		
CSFA Lease Amount	051-544	51		88,864.10		829,725.90		829,725.90
Total			\$	1,837,180.00	\$	0.00	\$	1,659,451.80
- " o					_		=	

Funding Source: Proposition 55 Bonds/2004-Mar.; Proposition 51 Bonds/2016-Nov.

APPLICATION DA	TA	PROGRA	AM GRANT DATA	
Type of Project:	Middle School	Base Grant	\$	788,500.00
Toilet Square Feet:	503	Small Size	\$	94,620.00
Other Square Feet:	4,676	Urba/Security	\$	160,265.00
Number of Classrooms:	2	Accessibility/Fire Code		23,655.00
Addition to an Existing Site:	Yes	Off-Set for 57/69484-00-	\$	(148,450.00)
Recommended Acres:	14.6	Total State Share (50%)	\$	918,590.00
Existing Acres:	7.38	Applicant Share (50%)	\$	918,590.00
		Total Project Cost	\$	1,837,180.00

STIPULATED TERMS & NEXT STEPS

Pursuant to the Board's action on April 23, 2025, the Applicant is required to submit a complete Fund Release Authorization (Form SAB 50-05) on or before July 22, 2025, otherwise, the apportionment will be rescinded without further Board action and will receive a new Unfunded Approval date of July 22, 2025.

The Form SAB 50-05 must be signed by the designated Applicant Representative and must be received by the Office of Public School Construction prior to 11:59 p.m. on July 22, 2025. The form may be submitted electronically via OPSC Online or via email to OPSCApplicationReviewTeam@dgs.ca.gov. OPSC will continue to accept hard copy versions that are mailed or hand delivered to the Office of Public School Construction at 707 Third Street, 4th Floor, West Sacramento, CA 95605.

The Applicant shall ensure that it is in compliance with all applicable laws, regulations and certifications it made on the program forms.

The Applicant is required to submit a signed Grant Agreement for the project prior to or concurrent with a valid Fund Release Authorization (Form SAB 50-05). Failure to submit an executed Grant Agreement and valid Form SAB 50-05 prior to the deadline shall result in the Apportionment being rescinded without further board action.

SAB 50-05). Failure to submit an executed Grant Agreement and valid Form SAB 50-05 prior to the deadline shall result in the Apportionment being rescinded without further board action

The Applicant is responsible for ensuring that the project is compliant with Prevailing Wage Monitoring and/or Labor Compliance Program requirements at the time construction contracts are executed and/or construction commenced.

The Applicant previously received \$177,728.20 for advance funding for design costs.

This approval is pending a current financial soundness determination by the California School Finance Authority at their next regularly scheduled board meeting.

REPORT OF THE EXECUTIVE OFFICER State Allocation Board Meeting, April 23, 2025

CAREER TECHNICAL EDUCATION FACILITIES PROGRAM FUNDING CYCLES

PURPOSE OF REPORT

To present the State Allocation Board (Board) with recommendations to establish an additional funding cycle for the Career Technical Education Facilities Program (CTEFP).

DESCRIPTION

The Kindergarten through Grade 12 Schools and Local Community College Public Education Facilities Modernization, Repair, and Safety Bond Act of 2024 (Proposition 2) provided the CTEFP \$600 million in bond authority. Therefore, the Board must consider establishing additional CTEFP funding cycles to allocate the funds. In collaboration with the California Department of Education (CDE), staff is presenting options to the Board for future CTEFP funding cycles.

AUTHORITY

Education Code (EC) Section 101412(a)(4) indicates that Proposition 2 authorizes: "The amount of six hundred million dollars (\$600,000,000) for facilities for career technical education programs pursuant to Article 13 (commencing with Section 17078.70) of Chapter 12.5 of Part 10 of Division 1 of Title 1."

School Facility Program (SFP) Regulation Section 1859.191 states in part:

- (a) The Board shall accept Approved Applications for Career Technical Education Facilities Project Funding and make apportionments as follows:
- (1) All applications received in a six-month cycle will be processed and prioritized for career technical education funding in the manner described in Section 1859.194.
- (2) The funding cycles are established as follows:

- (C) At the discretion of the Board, subsequent funding cycles may continue every six months thereafter until the Career Technical Education Facilities Program funds are exhausted or other funds become available.
- (3) The Career Technical Education Facilities funds will be apportioned at the next available Board meeting after the end of each application cycle.

BACKGROUND

Funding Cycle History

On November 8, 2006, the Kindergarten-University Public Education Facilities Bond Act of 2006 (Proposition 1D) took effect and established the CTEFP within the SFP, authorizing \$500 million for the CTEFP. Due to anticipated high interest in the program and to make it accessible to as many applicants as possible, the Board

BACKGROUND (cont.)

established funding cycles with specified amounts of funding allocated to each cycle. The Board also established a funding matrix

system to ensure that the funds were divided among different geographic locales and service regions. Within the first two established funding cycles, funds were distributed by Service Region, and projects were funded in order of CDE score and geographic locale. For the third and subsequent cycles, regulations prescribed that projects will be ordered by CDE score and geographic locale. The first cycle had \$350 million allotted, and the second cycle had \$150 million allotted. At the end of the second cycle, sufficient funds remained to hold a third funding cycle due to project recissions, for a total of \$29.4 million.

Subsequently, the Kindergarten through Community College Public Education Facilities Bond Act of 2016 (Proposition 51) provided the CTEFP \$500 million in bond authority. The Board established the fourth (\$125 million), and fifth (\$125 million) funding cycles on August 23, 2017, and the sixth (\$250 million) funding cycle on June 23, 2019.

The November 2024 passage of Proposition 2 provided \$600 million in bond authority for the CTEFP.

STAFF ANALYSIS/STATEMENTS

Staff is presenting two options described below for either one or two future funding cycles for the Board's consideration. Staff recommends Option 1 to establish a seventh funding cycle and allocate \$300 million, and direct staff to bring back a future item for Board consideration to establish an eighth CTEFP funding cycle to allocate the remaining \$300 million authorized by Proposition 2.

Proposed Funding Cycles: Allotment and Schedule

Funding cycles for CTEFP occur in two steps. First, applicants must submit a grant application to CDE and receive a score. The Career Technical Education plans must contain all mandatory elements required by CDE and must have received a score of at least 105 points to be eligible for funding. If a minimum passing score is achieved, the applicant is eligible to submit a funding application to the Office of Public School Construction (OPSC).

In considering the timing of funding cycles, some applicants may have viable projects that are prepared for the steps described above, and others may need additional time to develop complete grant and funding applications. The Board could consider adopting funding cycle schedules to accommodate these considerations. Under Propositions 1D and 51, the Board established three funding cycles each and allocated a maximum amount of bond authority per cycle. This created a broader opportunity for all potential applicants to prepare applications and achieve the minimum required application score; however it also means that when the program

STAFF ANALYSIS/STATEMENTS (cont.)

is oversubscribed, only applications receiving the highest scores will be funded. Although three CTEFP funding cycles were held for program bond authority provided by Propositions 1D and 51, OPSC and CDE recommend that the Board establish two funding cycles for Proposition 2 CTEFP bond authority based on anticipated high demand for the program and the desire to make available resources for CTEFP projects available expeditiously. In the event that additional funds remain or return to the program, the Board could opt to add additional funding cycles.

Seventh Funding Cycle Proposed Requirements and Key Dates

Staff recommends that all applicants be required to obtain new scores from CDE to be considered for Proposition 2 CTEFP funding. Applications from the most recent cycle were submitted to CDE in late 2019 and received scores in early 2020, more than five years ago. OPSC staff collaborated with CDE on the proposed schedule below for the seventh funding cycle:

- Applicants would submit Grant Applications to CDE by December 1, 2025.
- CDE would publish Grant Application scores by March 31, 2026.
- Upon receipt of a passing score from CDE, applicants would submit the *Application for Career Technical Education Facility Funding* (Form SAB 50-10) to OPSC by close of business on June 30, 2026.
- OPSC would present applications to the Board for funding consideration by December 2026.

To ensure that school districts are aware of the submittal process, OPSC, CDE, and the Division of the State Architect anticipate holding a joint workshop on May 22, 2025. Future details of this workshop will be forthcoming.

If the Board selects Option 1, staff will propose specific dates for the eighth funding cycle at a future meeting.

Options for Future Funding Cycle(s)

For Proposition 2, staff proposes the following options for Board consideration:

Option 1 – Two Funding Cycles, \$300 Million Each

Option 1 would allocate Proposition 2 funds for CTEFP across two funding cycles with \$300 million each. The Board would establish the seventh funding cycle and allocate \$300 million, and direct staff to bring back a future item for the Board's consideration to establish an eighth funding cycle with an allocation of \$300 million (less administrative costs of the program).

Considerations

 School districts would have time to prepare and submit applications prior to December 1, 2025.

STAFF ANALYSIS/STATEMENTS (cont.)

- This option is consistent with past Board actions to establish multiple funding cycles with a maximum allocation of bond authority.
- A potential applicant that is not ready for the proposed seventh filing cycle could develop a competitive application for the eighth filing cycle.
- OPSC and CDE staff will provide more specific dates regarding the eighth cycle at a future Board date.
- If the filing cycle is oversubscribed, funding is more likely to be provided to the highest scoring applicants.

Option 2 – One \$600 Million Funding Cycle

Under Option 2, the Board would allocate all of the \$600 million from Proposition 2 to the seventh funding cycle.

Considerations

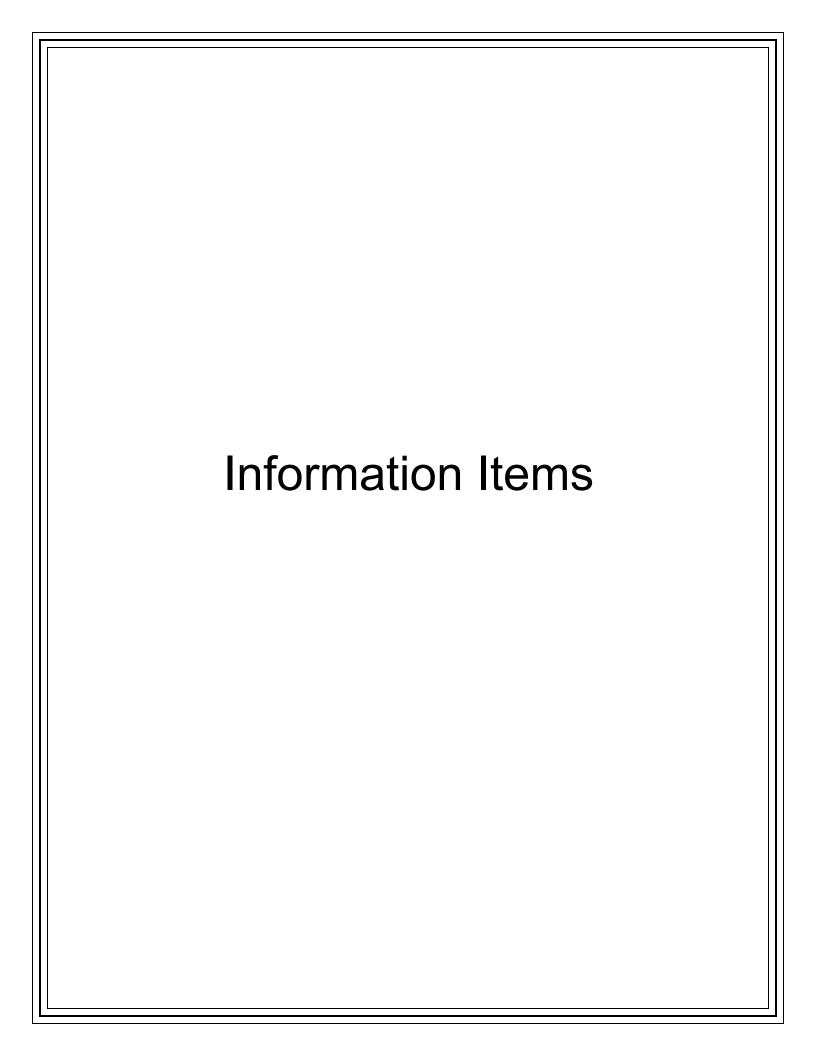
- Applicants would need to be prepared quickly with no second opportunity to submit applications.
- Unprepared applicants may receive lower scores when, with additional time, they may have received higher scores from CDE and thus had more competitive applications if a future cycle were available.
- If the filing cycle is oversubscribed, it allows applicants with passing yet less competitive scores, to be funded.

RECOMMENDATIONS

- 1. Require that applicants obtain new CDE scores by submitting CDE Grant Applications to CDE by December 1, 2025.
- 2. Require that applications for CTEFP project funding for the seventh funding cycle be submitted to OPSC by June 30, 2026.
- 3. Specify that the maximum funding allocation for eligible projects received in the seventh CTEFP funding cycle will be \$300 million.
- 4. Specify that applications submitted to OPSC by school districts and county offices of education for CTEFP project funding for the seventh funding cycle must include a governing board resolution acknowledging the following requirements:
 - a. If the application receives an apportionment, the applicant must submit a five-year school facilities master plan with the substantial progress certification for construction of the project or the 100 percent complete *Expenditure Report* (Form SAB 50-06), whichever occurs first; and
 - b. The apportionment may be rescinded for failure to submit a five-year school facilities master plan with the required components by the deadline specified above.

RECOMMENDATIONS (cont.)

5. Direct staff to bring back a future item for Board consideration to establish an eighth CTEFP funding cycle.



TENTATIVE WORKLOAD

May 2025

ACTION ITEMS

REPORTS, DISCUSSION and INFORMATION ITEMS

Standard Information Items

FINANCIAL REPORTS
Status of Fund Releases
Status of Funds

TENTATIVE WORKLOAD

June 2025

ACTION ITEMS Proposed SFP Regulations Matching Shares

REPORTS, DISCUSSION and INFORMATION ITEMS

Standard Information Items

FINANCIAL REPORTS
Status of Fund Releases
Status of Funds

TENTATIVE WORKLOAD

July 2025

ACTION ITEMS

REPORTS, DISCUSSION and INFORMATION ITEMS

Standard Information Items

FINANCIAL REPORTS Status of Fund Releases Status of Funds

APPEALS Received as of March 31, 2025

Appeal Received Date	<u>District/County</u>	<u>Tentative</u> SAB Date*	<u>Description</u>
2/16/2024	Alpaugh USD/Tulare	TBD	District requests reconsideration of audit findings for two Facility Hardship Program applications.
12/10/2024	Weed Union ESD/Siskiyou	TBD	District requests to receive Financial Hardship status based upon other evidence of reasonable effort as approved by the State Allocation Board for a Facility Hardship Program application.
2/5/2025	Pioneer Union ESD/Butte	5/28/2025	District requests natural disaster assistance pursuant to Education Code Section 17075.20(e).

^{*}Please note: Tentative SAB Date is not a guaranteed meeting date and may be subject to change.

STATE ALLOCATION BOARD MEETING DATES

The State Allocation Board (SAB) meeting dates for the 2025 calendar year are as follows:

Board Date*	Type of Meeting
May 28, 2025	Monthly (Consent/Appeals/Action)
June 25, 2025	Monthly (Consent/Appeals/Action)
July 23, 2025	Monthly (Consent/Appeals/Action)
August 19, 2025	Monthly (Consent/Appeals/Action)
September 24, 2025	Monthly (Consent/Appeals/Action)
October 22, 2025	Monthly (Consent/Appeals/Action)
December 3, 2025	Monthly (Consent/Appeals/Action)

^{*}The projected board dates and time will be determined upon the discussion with the Chair based on workload.

The SAB meets at 4:00 p.m. when the State Legislature is in session and at 3:00 p.m. when the State Legislature is out on recess.

Due to scheduling changes within the Legislature, some of the SAB meetings may be canceled or changed with short notice.

INFORMATION ITEM

SCHOOL FACILITY PROGRAM NEW CONSTRUCTION AND MODERNIZATION UNFUNDED LIST

(as of March 26, 2025)

The New Construction and Modernization projects on this list have received an "unfunded" approval by the State Allocation Board (SAB). Note than an "unfunded" approval does not guarantee a future apportionment by the SAB.

Published monthly in the SAB Agenda.

This report is also located on the **OPSC Website**

County	School District	Application Number	Program	Approval	Received Date	SAB Unfunded Approval	Financial Hardship Apportionment	Loan	State Share	Total Apportionment	Cumulative Amount	Submitted Certification Letter November 2024	Grant Agreement Received as of 04/04/2025
SACRAMENTO	SACRAMENTO CITY UNIFIED	54/67439-00-009	Charter	D	6/3/2022	10/26/2022	0.00	538,007.10	538,007.10	1,076,014.20	1,076,014.20	Yes	No
SAN DIEGO	SAN DIEGO UNIFIED	54/68338-02-003	Charter	D	6/3/2022	7/25/2023	0.00	0.00	836,553.50	836,553.50	1,912,567.70	No	Yes
SAN DIEGO	SAN DIEGO UNIFIED	54/68338-02-004	Charter	D	6/3/2022	7/25/2023	0.00	0.00	715,159.50	715,159.50	2,627,727.20	No	Yes
SAN DIEGO	SAN DIEGO UNIFIED	54/68338-06-001	Charter	D	6/3/2022	12/4/2023	0.00	0.00	1,258,718.70	1,258,718.70	3,886,445.90	No	No
SAN DIEGO	SAN DIEGO UNIFIED	54/68338-06-002	Charter	D	6/3/2022	12/4/2023	0.00	0.00	376,548.00	376,548.00	4,262,993.90	No	No
SHASTA	SHASTA UNION HIGH	54/70136-02-001	Charter	S	5/2/2022	6/1/2024	0.00	4,477,168.00	4,477,168.00	8,954,336.00	13,217,329.90	Yes	Yes
SANTA CLARA	GILROY UNIFIED	54/69484-00-003	Charter	G	7/17/2024	12/3/2024	0.00	1,235,229.30	1,235,229.30	2,470,458.60	15,687,788.50	Yes	Yes
SANTA CLARA	GILROY UNIFIED	54/69484-00-004	Charter	G	7/17/2024	12/3/2024	0.00	829,725.90	829,725.90	1,659,451.80	17,347,240.30	Yes	Yes
LOS ANGELES	LOS ANGELES UNIFIED	57/64733-05-019	Modernization	G	11/15/2021	2/26/2025	0.00	0.00	11,027,565.00	11,027,565.00	28,374,805.30	No	No
SAN LUIS OBISPO	PASO ROBLES JOINT UNIFIED	50/75457-00-006	New Construction	G	12/14/2021	2/26/2025	0.00	0.00	608,000.00	608,000.00	28,982,805.30	No	Yes
LOS ANGELES	GLENDALE UNIFIED	57/64568-00-050	Modernization	G	12/17/2021	2/26/2025	0.00	0.00	3,507,709.00	3,507,709.00	32,490,514.30	No	No
SACRAMENTO	SAN JUAN UNIFIED	57/67447-00-074	Modernization	G	12/17/2021	2/26/2025	0.00	0.00	3,642,424.00	3,642,424.00	36,132,938.30	No	No
LOS ANGELES	HERMOSA BEACH CITY ELEMENTA		Modernization	G	12/20/2021	2/26/2025	0.00	0.00	1,420,911.00	1,420,911.00	37,553,849.30	No	No
LOS ANGELES	LONG BEACH UNIFIED	57/64725-00-048	Modernization	G	12/20/2021	2/26/2025	0.00	0.00	5,723,734.00	5,723,734.00	43,277,583.30	No	No
SAN JOAQUIN	STOCKTON UNIFIED	57/68676-00-043	Modernization	G	12/20/2021	2/26/2025	0.00	0.00	5,189,557.00	5,189,557.00	48,467,140.30	No	No
LOS ANGELES	LOS ANGELES UNIFIED	57/64733-00-737	Modernization	G	12/23/2021	2/26/2025	0.00	0.00	3,900,332.00	3,900,332.00	52,367,472.30	No	No
LOS ANGELES	LOS ANGELES UNIFIED	57/64733-38-024	Modernization	G	12/23/2021	2/26/2025	0.00	0.00	20,946,910.00	20,946,910.00	73,314,382.30	No	No
KINGS	HANFORD JOINT UNION HIGH	57/63925-00-006	Modernization	G	1/3/2022	2/26/2025	0.00	0.00	7,512,044.00	7,512,044.00	80,826,426.30	No	Yes
SONOMA	CLOVERDALE UNIFIED	50/70656-00-001	New Construction	G	1/4/2022	2/26/2025	0.00	0.00	3,868,341.00	3,868,341.00	84,694,767.30	No	Yes
SONOMA	CLOVERDALE UNIFIED	50/70656-00-002	New Construction	G	1/4/2022	2/26/2025	0.00	0.00	588,068.00	588,068.00	85,282,835.30	No	Yes
KINGS	HANFORD JOINT UNION HIGH	57/63925-00-007	Modernization	G	1/4/2022	2/26/2025	0.00	0.00	10,921,870.00	10,921,870.00	96,204,705.30	No	Yes
SACRAMENTO	SAN JUAN UNIFIED	57/67447-00-075	Modernization	G	1/4/2022	2/26/2025	0.00	0.00	3,312,233.00	3,312,233.00	99,516,938.30	No	No
SONOMA	CLOVERDALE UNIFIED	57/70656-00-004	Modernization	G	1/4/2022	2/26/2025	0.00	0.00	930,916.00		100,447,854.30	No	Yes
LOS ANGELES	SOUTH PASADENA UNIFIED	50/65029-00-006	New Construction	G	1/6/2022	2/26/2025	0.00	0.00	567,654.00	567,654.00	101,015,508.30	No	Yes
LOS ANGELES	SOUTH PASADENA UNIFIED	50/65029-00-007	New Construction	G	1/6/2022	2/26/2025	0.00	0.00	1,477,763.00		102,493,271.30	No	Yes
LOS ANGELES	SOUTH PASADENA UNIFIED	50/65029-00-008	New Construction	G	1/6/2022	2/26/2025	0.00	0.00	586,619.00	,	103,079,890.30	No	Yes
LOS ANGELES	SOUTH PASADENA UNIFIED	57/65029-00-008	Modernization	G	1/6/2022	2/26/2025	0.00	0.00	1,607,429.00		104,687,319.30	No	Yes
LOS ANGELES	SANTA MONICA-MALIBU UNIFIED	57/64980-00-024	Modernization	G	1/7/2022	2/26/2025	0.00	0.00	2,883,388.00		107,570,707.30	No	Yes
SAN JOAQUIN	LODI UNIFIED	57/68585-00-020	Modernization	G	1/7/2022	2/26/2025	0.00	0.00	15,577,871.00		123,148,578.30	No	Yes
LOS ANGELES	SANTA MONICA MALIBU UNIFIED	57/64980-00-025	Modernization	G	1/10/2022	2/26/2025	0.00	0.00	265,712.00		123,414,290.30	No	Yes
LOS ANGELES	SANTA MONICA-MALIBU UNIFIED	57/64980-00-026	Modernization	G	1/10/2022	2/26/2025	0.00	0.00	317,569.00		123,731,859.30	No	Yes
SACRAMENTO	SAN JUAN UNIFIED	57/67447-00-076	Modernization	G	1/11/2022	2/26/2025	0.00	0.00	2,043,536.00		125,775,395.30	No	No
SOLANO SAN LUIS OBISPO	VACAVILLE UNIFIED	57/70573-00-018	Modernization	G	1/12/2022	2/26/2025	0.00	0.00	1,708,161.00		127,483,556.30	No	Yes
	LUCIA MAR UNIFIED	57/68759-00-020	Modernization	G	1/13/2022	2/26/2025			1,837,750.00		129,321,306.30	No	Yes
SAN JOACHINI	SNOWLINE JOINT UNIFIED	57/73957-00-002	Modernization	G	12/20/2021	3/26/2025	0.00	0.00	17,703,653.00		147,024,959.30	No	No
SAN JOAQUIN SAN DIEGO	LODI UNIFIED	50/68585-00-030 50/68023-04-002	New Construction	G G	1/11/2022	3/26/2025 3/26/2025	0.00	0.00	22,250,069.00 17,093,009.98	22,250,069.00	169,275,028.30 186,368,038.28	No No	No No
SAN FRANCISCO	CHULA VISTA ELEMENTARY SAN FRANCISCO UNIFIED		New Construction	G	1/11/2022	3/26/2025	0.00	0.00	5,668,600.00			No	No
TULURE	VISALIA UNIFIED	57/68478-00-067 57/72256-00-034	Modernization	G	1/14/2022	3/26/2025	0.00	0.00	5,685,434.00		192,036,638.28 197,722,072.28		Yes
MENDOCINO	MENDOCINO UNIFIED	57/65581-00-007	Modernization Modernization	G	1/19/2022	3/26/2025	0.00	0.00	1,693,672.00		197,722,072.28	No No	Yes
ALAMEDA	OAKLAND UNIFIED	57/61259-00-072	Modernization	G	1/20/2022	3/26/2025	0.00	0.00	16,578,600.00		215,994,344.28	No	Yes
SANTA CLARA	FREMONT UNION HIGH	57/69468-00-017	Modernization	G	1/25/2022	3/26/2025	0.00	0.00	3,619,142.00		219,613,486.28	No	Yes
SAN LUIS OBISPO	LUCIA MAR UNIFIED	57/68759-00-021	Modernization	G	1/26/2022	3/26/2025	0.00	0.00	1,726,973.00		221,340,459.28	No	Yes
SAN LUIS OBISPO	LUCIA MAR UNIFIED	57/68759-00-021	Modernization	G	1/26/2022	3/26/2025	0.00	0.00	1,590,261.00		222.930.720.28	No	Yes
STANISLAUS	SHILOH ELEMENTARY	57/71274-00-002	Modernization	G	1/26/2022	3/26/2025	322,335.00	0.00	542,448.00	,,	223,795,503.28	No	Yes
LOS ANGELES	SANTA MONICA-MALIBU UNIFIED	57/64980-00-027	Modernization	G	2/2/2022	3/26/2025	0.00	0.00	501,303.00		224,296,806.28	No	Yes
LOS ANGELES	SANTA MONICA-MALIBU UNIFIED	57/64980-00-028	Modernization	G	2/2/2022	3/26/2025	0.00	0.00	875,504.00	<u> </u>	225,172,310.28	No	Yes
SAN BERNARDINO	REDLANDS UNIFIED	57/67843-00-017	Modernization	G	2/2/2022	3/26/2025	0.00	0.00	523,802.00		225,696,112.28	No	No Yes
SAN BERNARDINO	REDLANDS UNIFIED	57/67843-00-018	Modernization	G	2/2/2022	3/26/2025	0.00	0.00	1,402,626.00		227,098,738.28	No	No
SAN BERNARDINO	REDLANDS UNIFIED	57/67843-00-019	Modernization	G	2/2/2022	3/26/2025	0.00	0.00	670,113.00		227,768,851.28	No	No
SAN BERNARDINO	REDLANDS UNIFIED	57/67843-00-019	Modernization	G	2/2/2022	3/26/2025	0.00	0.00	1,682,807.00	<u> </u>	229,451,658.28	No	No
LOS ANGELES	POMONA UNIFIED	57/64907-00-043	Modernization	G	2/3/2022	3/26/2025	0.00	0.00	1,984,341.00		231,435,999.28	No	No
LOS ANGELES	LONG BEACH UNIFIED	57/64725-00-049	Modernization	G	2/4/2022	3/26/2025	0.00	0.00	2,788,593.00		231,435,999.28	No	No
LOS ANGELES	POMONA UNIFIED	57/64907-00-044	Modernization	G	2/8/2022	3/26/2025	0.00	0.00	1,019,456.00		235,244,048.28	No	No
LOS ANGELES	POMONA UNIFIED	57/64907-00-045	Modernization	G	2/8/2022	3/26/2025	0.00	0.00	4,266,825.00		239,510,873.28	No	No
LOS ANGELES	POMONA UNIFIED	57/64907-00-045	Modernization	G	2/10/2022	3/26/2025	0.00	0.00	906,705.00		240,417,578.28	No	No
BUTTE	PARADISE UNIFIED	57/61531-00-008	Modernization	G	2/14/2022	3/26/2025	0.00	0.00	1,593,229.00		242,010,807.28	No	Yes
BUTTE	PARADISE UNIFIED	57/61531-00-008	Modernization	G	2/14/2022	3/26/2025	0.00	0.00	1,883,150.00		243,893,957.28	No	Yes
DOTTE	I AIMDIOL UNII IED	31/01331-00-009	IVIOUEITIIZALIUIT	G	211412022	3/20/2023	0.00	0.00	1,000,100.00	1,000,100.00	∠+3,053,531.20	INU	162

Unfunded Approvals as of March 26, 2025 SAB

County	School District	Application Number	Program	Approval	Received Date	SAB Unfunded Approval	Financial Hardship Apportionment	Loan	State Share	Total Apportionment	Cumulative Amount	Submitted Certification Letter November 2024	Grant Agreement Received as of 04/04/2025
LOS ANGELES	POMONA UNIFIED	57/64907-00-047	Modernization	G	2/15/2022	3/26/2025	0.00	0.00	816,258.00	816,258.00	244,710,215.28	No	No
ALAMEDA	PLEASANTON UNIFIED	57/75101-00-019	Modernization	G	2/15/2022	3/26/2025	0.00	0.00	1,222,335.00	1,222,335.00	245,932,550.28	No	Yes
MONTEREY	MONTEREY PENINSULA UNIFIED	57/66092-00-041	Modernization	G	2/17/2022	3/26/2025	0.00	0.00	1,245,947.00	1,245,947.00	247,178,497.28	No	No
ORANGE	ANAHEIM UNION HIGH	57/66431-00-026	Modernization	G	2/17/2022	3/26/2025	0.00	0.00	1,569,447.00	1,569,447.00	248,747,944.28	No	No
MARIN	SAN RAFAEL CITY ELEMENTARY	57/65458-00-017	Modernization	G	2/22/2022	3/26/2025	0.00	0.00	954,161.00	954,161.00	249,702,105.28	No	Yes
TULARE	TIPTON ELEMENTARY	57/72215-00-002	Modernization	G	2/24/2022	3/26/2025	1,675,253.52	0.00	2,489,478.00	4,164,731.52	253,866,836.80	No	Yes

Total \$1,997,588.52 \$7,080,130.30 \$244,789,117.98 \$253,866,836.80

^{*}This Unfunded List (Lack of AB 55 Loans) includes \$13.2 million for 6 projects for Charter School Facilities Program Preliminary Apportionments for Design and Site Funding.

County	School District	Application Number	Program	Approval	Received Date	SAB Date	Financial Hardship Apportionment	Loan	State Share	Total Apportionment	Prop. 47	Prop. 55	Prop. 1D	Prop. 51
BUTTE	CHICO UNIFIED	54/61424-00-006	Charter	Р	5/30/2017	2/26/2020	0.00	1,877,635.40	3,175,079.40	5,052,714.80	0.00	0.00	5,052,714.80	0.00
BUTTE	CHICO UNIFIED	54/61424-00-007	Charter	P	5/30/2017	2/26/2020	0.00	2,555,059.80	4,584,394.80	7,139,454.60	0.00	0.00	4,847,001.60	2,292,453.00
LOS ANGELES	LOS ANGELES UNIFIED	54/64733-00-104	Charter	Р	5/2/2022	10/26/2022	0.00	18,499,799.40	18,499,799.40	36,999,598.80	0.00	0.00	18,499,799.40	18,499,799.40
SHASTA	CASCADE UNION ELEMENTARY	54/69914-00-002	Charter	P	5/11/2022	10/26/2022	0.00	1,139,625.00	1,139,625.00	2,279,250.00	0.00	0.00	0.00	2,279,250.00
SACRAMENTO	NATOMAS UNIFIED	54/75283-00-009	Charter	Р	6/1/2022	10/26/2022	0.00	1,780,934.50	9,780,934.50	11,561,869.00	984,158.50	8,796,776.00	0.00	1,780,934.50
SACRAMENTO	NATOMAS UNIFIED	54/75283-00-010	Charter	P	6/1/2022	10/26/2022	0.00	2,033,351.80	4,033,351.80	6,066,703.60	0.00	4,033,351.80	0.00	2,033,351.80
ALAMEDA	OAKLAND UNIFIED	54/61259-00-012	Charter	P	6/3/2022	10/26/2022	0.00	12,912,733.80	12,912,733.80	25,825,467.60	0.00	9,358,923.80	3,553,810.00	12,912,733.80
SACRAMENTO	SACRAMENTO CITY UNIFIED	54/67439-00-009	Charter	P	6/3/2022	10/26/2022	0.00	2,152,028.40	4,842,063.90	6,994,092.30	0.00	0.00	0.00	6,994,092.30
SAN DIEGO	SAN DIEGO UNIFIED	54/68338-02-003	Charter	P	6/3/2022	10/26/2022	0.00	0.00	7,528,981.50	7,528,981.50	0.00	0.00	7,528,981.50	0.00
SAN DIEGO	SAN DIEGO UNIFIED	54/68338-02-004	Charter	P	6/3/2022	10/26/2022	0.00	0.00	6,436,435.50	6,436,435.50	0.00	0.00	5,134,935.50	1,301,500.00
SHASTA	SHASTA UNION HIGH	54/70136-02-001	Charter	P	5/2/2022	5/31/2023	0.00	9,482,805.20	9,482,805.20	18,965,610.40	0.00	2,400,721.20	6,532,780.00	10,032,109.20
SACRAMENTO	NATOMAS UNIFIED	54/75283-00-012	Charter	P	6/3/2022	9/27/2023	0.00	0.00	10,310,778.00	10,310,778.00	1,287,425.00	2,381,006.00	2,040,920.00	4,601,427.00
SACRAMENTO	NATOMAS UNIFIED	54/75283-00-013	Charter	Р	6/3/2022	9/27/2023	0.00	0.00	2,820,834.90	2,820,834.90	0.00	0.00	0.00	2,820,834.90
SAN DIEGO	SAN DIEGO UNIFIED	54/68338-06-001	Charter	P	6/3/2022	12/4/2023	0.00	0.00	11,328,468.30	11,328,468.30	0.00	0.00	11,328,468.30	0.00
SAN DIEGO	SAN DIEGO UNIFIED	54/68338-06-002	Charter	Р	6/3/2022	12/4/2023	0.00	0.00	3,388,932.00	3,388,932.00	0.00	0.00	876,071.00	2,512,861.00
SACRAMENTO	TWIN RIVERS UNIFIED	54/76505-00-009	Charter	P	6/3/2022	2/28/2024	0.00	8,260,128.00	8,260,128.00	16,520,256.00	0.00	0.00	0.00	16,520,256.00
						Total	0.00	60,694,101.30	118,525,346.00	179,219,447.30	2,271,583.50	26,970,778.80	65,395,482.10	84,581,602.90

^{*}This Charter Unfunded Preliminary list does not include \$13.2 million for 6 projects for Charter School Facilities Program Preliminary Apportionments for Design and Site Funding.

INFORMATION ITEM

SCHOOL FACILITY PROGRAM OFFICE OF PUBLIC SCHOOL CONSTRUCTION FUNDING WORKLOAD LISTING

(Applications Received Through March 31, 2025)

The New Construction and Modernization projects on this list represent complete applications awaiting the Office of Public School Construction (OPSC) processing and scheduling to the State Allocation Board.

This list includes projects that are being presented for approval in this month's State Allocation Board Agenda.

Inclusion on this list does not constitute a guarantee of future funding.

This list is also available on the OPSC Website and is updated the beginning of each month.

				OPSC Date	Estimated State	Financial	Notification
District	County	Site Name	Application Number	Received	Grant (a)***	Hardship (b)	Occurred**
San Marcos Unified	San Diego	Richland Elementary	50/73791-00-021	01/20/22	\$ 15,715,309		01/02/24
Riverside Unified	Riverside	Alcott Elementary	50/67215-00-042	02/02/22	\$ 3,792,255		02/01/24
Butteville Union Elementary	Siskiyou	Butteville Elementary	50/70201-00-003	02/22/22	\$ 3,142,834		02/01/24
Natomas Unified	Sacramento	Northpointe Elementary	50/75283-00-028	03/11/22	\$ 13,437,152	\$ -	02/01/24
Corona-Norco Unified	Riverside	George Washington Elementary	50/67033-01-001	03/15/22	\$ 1,916,904	\$ -	03/04/24
Riverside Unified	Riverside	Fremont Elementary	50/67215-00-043	03/25/22	\$ 3,768,997	\$ -	03/04/24
Clovis Unified	Fresno	Dry Creek Elementary	50/62117-00-030	04/04/22	\$ 2,573,050	\$ -	03/04/24
Irvine Unified	Orange	Oak Creek Elementary	50/73650-01-002	04/04/22	\$ 469,128		03/04/24
Marysville Joint Unified	Yuba	Arboga Elementary	50/72736-00-034	04/07/22	\$ 5,348,981		03/04/24
Standard Elementary	Kern	Highland Elementary	50/63792-00-004	04/27/22	\$ 3,036,485	\$ -	10/01/24
Standard Elementary	Kern	Wingland Elementary	50/63792-00-005	04/27/22	\$ 2,064,789		10/01/24
Elk Grove Unified	Sacramento	Miwok Village	50/67314-00-052	05/04/22	\$ 18,870,984		10/01/24
Etiwanda Elementary	San Bernardino	Grapeland Elementary	50/67702-00-019	05/06/22	\$ 2,977,000		10/01/24
McFarland Unified	Kern	McFarland High School Early College	50/73908-00-012	05/10/22	\$ 2,291,506		10/01/24
Robla Elementary	Sacramento	Bell Avenue Elementary	50/67421-00-004	05/13/22	\$ 3,708,068		10/01/24
Pittsburg Unified	Contra Costa	Los Medanos Elementary	50/61788-00-012	05/16/22	\$ 1,793,322		10/01/24
Corcoran Joint Unified	Kings	Corcoran High	50/63891-00-003	05/25/22	\$ 3,569,653		10/01/24
Fresno Unified	Fresno	Juan Felipe Herrera Elementary	50/62166-10-002	05/26/22	\$ 16,479,378		10/01/24
Manteca Unified	San Joaquin	French Camp Elementary	50/68593-00-028	06/13/22	\$ 819,738		01/02/25
Paradise Unified	Butte	Paradise Senior High	50/61531-00-003	06/14/22	\$ 6,147,080		01/02/25
San Bernardino City Unified	San Bernardino	Paakuma K-8	50/67876-00-087		\$ 2,871,307		01/02/25
Center Joint Unified	Sacramento	Rex Fortune Elementary	50/73973-00-004	06/17/22	\$ 13,713,610		01/02/25
Firebaugh-Las Deltas Unified	Fresno	Arthur E. Mills Intermediate	50/73809-00-006	06/22/22	\$ 1,256,925		01/02/25
Hilmar Unified	Merced	Hilmar Elementary	50/65698-00-006	06/29/22	\$ 10,834,354		01/02/25
Beaumont Unified	Riverside	Beaumont Senior High	50/66993-00-023	06/29/22	\$ 10,420,773		01/02/25
Patterson Joint Unified	Stanislaus	Patterson High	50/71217-00-012	06/29/22	\$ 7,500,512		01/02/25
Plumas Lake Elementary	Yuba	Rio Del Oro Elementary	50/72744-00-004	07/20/22	\$ 962,762		01/02/25
Plumas Lake Elementary	Yuba	Cobblestone Elementary	50/72744-00-004	07/20/22	\$ 864,934		01/02/25
Santa Clara Unified	Santa Clara	Kathleen MacDonald High	50/69674-00-003	07/21/22	\$ 73,905,753		01/02/23
Patterson Joint Unified	Stanislaus	Apricot Valley Elementary	50/71217-00-013	07/22/22	\$ 1,826,140		01/31/25
Patterson Joint Unified	Stanislaus	Las Palmas Elementary	50/71217-00-013	07/22/22	\$ 2,134,604		01/31/25
		Sundale Elementary					
Sundale Union Elementary	Tulare		50/72173-00-007	07/22/22 07/26/22			01/31/25 03/03/25
Jurupa Unified	Riverside	Del Sol Academy	50/67090-00-019 50/63503-00-014	07/26/22			03/03/25
Greenfield Union	Kern	Crescent Elementary			\$ 16,697,641		
Banta Elementary	San Joaquin	EPIC Academy	50/68486-00-005	07/29/22	\$ 23,721,425		03/03/25
Lodi Unified	San Joaquin	Clyde W. Needham Elementary	50/68585-00-031	07/31/22	\$ 5,871,784		03/03/25
San Benito High	San Benito	Hollister High	50/67538-00-004	08/09/22	\$ 929,349		03/03/25
Del Mar Union Elementary	San Diego	Pacific Sky Elementary	50/68056-00-005	08/09/22	\$ 29,146,296		03/03/25
Milpitas Unified	Santa Clara	Mabel Mattos Elementary	50/73387-00-002	08/09/22	\$ 9,037,821		03/03/25
Imperial County Office of Education	Imperial	Imperial Valley Center	50/10132-03-009	08/11/22	\$ 889,058		04/01/25
Fresno Unified	Fresno	Ewing Elementary	50/62166-00-034	08/12/22	\$ 2,576,321		04/01/25
Los Alamitos Unified	Orange	Los Alamitos High	50/73924-00-007	08/12/22	\$ 1,573,276		04/01/25
Sanger Unified	Fresno	Lincoln Elementary	50/62414-00-032	08/15/22	\$ 1,107,227		04/01/25
Sanger Unified	Fresno	Lone Star Elementary	50/62414-00-033	08/15/22	\$ 1,160,842		04/01/25
Sanger Unified	Fresno	Centerville Elementary	50/62414-00-034	08/15/22	\$ 1,499,177		04/01/25
Tulare City	Tulare	Mulcahy Middle	50/72231-00-007	08/15/22	\$ 2,176,943		04/01/25
Fremont Unified	Alameda	Centerville Junior High	50/61176-07-001	08/16/22	\$ 11,130,087		04/01/25
Fremont Unified	Alameda	William Hopkins Junior High	50/61176-07-002	08/16/22	\$ 7,048,216	- \$	04/01/25

				OPSC Date	Estimated State	Financial	Notification
District	County	Site Name	Application Number	Received	Grant (a)***	Hardship (b)	Occurred**
Vacaville Unified	Solano	Buckingham Collegiate Charter Academy	50/70573-00-003	08/16/22	\$ 4,713,697		04/01/25
Sanger Unified	Fresno	Sanger Educational Complex	50/62414-00-035	08/17/22	\$ 27,665,415		04/01/25
Greenfield Union	Kern	Crescent Elementary	50/63503-00-018	08/17/22	\$ 5,124,000		04/01/25
Hayward Unified	Alameda	Winton Middle	50/61192-00-001		\$ 687,147		04/01/25
Porterville Unified	Tulare	West Putnam Elementary	50/75523-00-012	09/23/22	\$ 7,808,353	\$ -	
Pleasanton Unified	Alameda	Thomas S. Hart Middle	50/75101-00-013	10/03/22	\$ 2,974,786	\$ -	
Liberty Union High	Contra Costa	Liberty High	50/61721-00-010	11/16/22	\$ 5,887,612	\$ -	
Lamont Elementary	Kern	Myrtle Avenue Elementary	50/63560-00-002	11/21/22	\$ 4,358,375	\$ -	
Lamont Elementary	Kern	Lamont Elementary	50/63560-00-003	11/21/22	\$ 1,009,250	\$ -	
Lamont Elementary	Kern	Alicante Avenue Elementary	50/63560-00-004	11/21/22	\$ 2,125,625	\$ -	
San Bernardino City Unified	San Bernardino	Indian Springs High	50/67876-00-088	12/01/22	\$ 540,567		
Jefferson Elementary	San Joaquin	Coral Hollow Elementary	50/68544-00-006	12/09/22	\$ 22,212,742		
Lammersville Joint Unified	San Joaquin	Evelyn Costa Elementary	50/76760-00-010	12/09/22	\$ 16,172,546	\$ -	
San Juan Unified	Sacramento	Earl Legette Elementary	50/67447-00-003	01/09/23	\$ 4,050,597		
Brentwood Union Elementary	Contra Costa	William B. Bristow Middle	50/61655-00-014	01/26/23	\$ 10,030,671	\$ -	
Hemet Unified	Riverside	Little Lake Elementary	50/67082-00-018	01/27/23	\$ 1,898,820		
San Juan Unified	Sacramento	Starr King K-8	50/67447-00-004	02/08/23	\$ 2,458,433		
Dublin Unified	Alameda	Emerald High	50/75093-00-015	02/09/23	\$ 59,893,861		
Templeton Unified	San Luis Obispo	Templeton Middle	50/68841-00-003	02/10/23	\$ 342,643	\$ -	
Menifee Union Elementary	Riverside	Chester W. Morrison Elementary	50/67116-00-019	02/15/23	\$ 2,055,701		
Menifee Union Elementary	Riverside	Evans Ranch Elementary	50/67116-00-020		\$ 3,200,446		
Menifee Union Elementary	Riverside	Harvest Hill STEAM Academy	50/67116-00-021	02/15/23	\$ 2,802,167		
Menifee Union Elementary	Riverside	Southshore Elementary	50/67116-00-022	02/15/23	\$ 3,020,750		
Menifee Union Elementary	Riverside	Taawila Elementary	50/67116-00-023	02/15/23	\$ 2,041,333		
Ventura County Office of Education	Ventura	Gateway Community	50/10561-00-004	02/13/23	\$ 9,970,488		
San Benito High	San Benito	Hollister High	50/67538-00-005	02/24/23	\$ 5,382,725		
Martinez Unified	Contra Costa	John Swett Elementary	50/61739-00-006	02/27/23	\$ 11,343,679		
San Marcos Unified	San Diego	Double Peak	50/73791-00-022	02/27/23	\$ 2,294,128		
Kerman Unified	Fresno	New Elementary	50/73999-00-010	03/06/23	\$ 20,195,769		
Riverside Unified	Riverside	Longfellow Elementary	50/67215-00-044	03/00/23	\$ 6,185,370		
Walnut Valley Unified	Los Angeles	Walnut Elementary	50/73460-00-014	04/05/23	\$ 2,097,761		
El Segundo Unified	Los Angeles	El Segundo Middle	50/64535-00-001	04/03/23	\$ 11,957,476		
Capistrano Unified	Orange	Rienda Elementary	50/66464-00-026	04/14/23	\$ 58,390,961		
Modesto City Elementary	Stanislaus	Tuolumne Elementary	50/71167-00-020	04/18/23	\$ 1,414,214		
Santa Maria Joint Union High	Santa Barbara	Santa Maria High	50/69310-00-009	04/16/23	\$ 20,800,489		
Encinitas Union Elementary	San Diego	Flora Vista Elementary	50/68080-00-002	04/24/23	\$ 1,174,480		
Jurupa Unified	Riverside	Troth Street Elementary	50/67090-00-020	05/03/23	\$ 7,241,504		
Twin Rivers Unified	Sacramento	Northlake Elementary	50/76505-04-001	05/03/23			
		Walnut High	50/73460-00-015	05/10/23	\$ 32,389,035 \$ 432,054		
Walnut Valley Unified Buellton Union Elementary	Los Angeles Santa Barbara	Oak Valley Elementary	50/69138-00-003	05/12/23	\$ 1,018,185		
Patterson Joint Unified	Stanislaus	Patterson High	50/71217-00-015	06/12/23	\$ 4,181,436		
Hemet Unified	Riverside	Ramona Elementary	50/67082-00-019	06/23/23	\$ 5,758,822		
Sanger Unified	Fresno	Centerville Elementary	50/62414-00-036	07/18/23	\$ 842,358		
Oxnard Union High	Ventura	Del Sol High	50/72546-00-002	07/20/23	\$ 73,674,294		
Sanger Unified	Fresno	Lone Star Elementary	50/62414-00-037	08/04/23	\$ 1,282,290		
Sanger Unified	Fresno	Lincoln Elementary	50/62414-00-038	08/04/23	\$ 2,047,844		
Sanger Unified	Fresno	John S. Wash Elementary	50/62414-00-039	08/04/23	\$ 2,406,642		
Coachella Valley Unified	Riverside	Northshore Elementary	50/73676-00-001	08/04/23	\$ 19,738,249	- \$	

				OPSC Date	Estimated	State	Financial	Notification
District	County	Site Name	Application Number	Received	Grant (a	a)***	Hardship (b)	Occurred**
Willows Unified	Glenn	Willows Intermediate	50/62661-00-002	08/08/23		52,131		
Moreno Valley Unified	Riverside	Moreno Elementary	50/67124-00-005	08/08/23		89,457		
Palo Alto Unified	Santa Clara	Ellen Fletcher Middle	50/69641-00-004	08/08/23		86,786		
Palo Alto Unified	Santa Clara	Palo Verde Elementary	50/69641-00-005			64,097		
Lake Elsinore Unified	Riverside	Railroad Canyon Elementary	50/75176-00-023	08/08/23	\$ 3,0	68,859	\$ -	
Menifee Union Elementary	Riverside	Kathryn Newport Middle	50/67116-00-024	08/09/23	\$ 28,6	20,323	\$ -	
Romoland Elementary	Riverside	Harvest Valley Elementary	50/67231-00-004	08/09/23	\$ 1,3	43,997	\$ -	
Atwater Elementary	Merced	Juniper Elementary	50/65631-00-006	08/10/23	\$ 13,7	68,328	\$ -	
Hemet Unified	Riverside	Harmony Elementary	50/67082-00-020	08/11/23	\$ 1,6	15,252	\$ -	
Hemet Unified	Riverside	McSweeny Elementary	50/67082-00-021	08/11/23	\$ 1,7	95,969	\$ -	
Temecula Valley Unified	Riverside	Summit Academy	50/75192-00-041	08/11/23		78,694		
Rio Bravo-Greeley Union Elementary	Kern	Rio Bravo Elementary	50/73544-00-004	08/22/23		25,224		
Rio Bravo-Greeley Union Elementary	Kern	Rio Bravo-Greeley Elementary	50/73544-00-005	08/22/23		67,500		
Fowler Unified	Fresno	Fowler High	50/62158-00-003	08/31/23		00,103		
Greenfield Union Elementary	Monterey	Mary Chapa Academy	50/66035-00-004	09/20/23	+ 7-	86,451		
Central Unified	Fresno	Shields and Brawley Elementary	50/73965-00-020	11/15/23		98,608		
Fallbrook Union High	San Diego	Fallbrook High	50/68122-00-001	11/27/23		19,592		
Sulphur Springs Union	Los Angeles	Pinetree Community Elementary	50/65045-00-012	12/07/23		16,003		
Millville Elementary	Shasta	Millville Elementary	50/70052-00-003	12/08/23		28,813		
Alhambra Unified	Los Angeles	Garfield Elementary	50/75713-00-015	12/12/23		32,733		
Tehama County Department of Education		Gerber Elementary	50/10520-00-004			04,199		
Roseville City Elementary	Placer	Creekview Elementary	50/66910-00-017	12/13/23		21,411		
Irvine Unified	Orange	Loma Ridge Elementary	50/73650-00-053	12/27/23		11,349		
Chowchilla Union High	Madera	Gateway High	50/65201-00-005	01/11/24		31,086		
Delphic Elementary	Siskiyou	Delphic Elementary	50/70227-00-001	01/11/24		41,556		
Flournoy Union Elementary	Tehama	Flournoy Elementary	50/71530-00-002	01/10/24		28,769		
San Jacinto Unified	Riverside	Rose Salgado Elementary	50/67249-00-018	01/24/24		06,174		
Riverside Unified	Riverside	John W. North High	50/67215-00-045	01/24/24		20,683		
Corona-Norco Unified	Riverside	Victress Bower School for Exceptional Students	50/67033-00-050	01/25/24		10,239		
Waterford Unified	Stanislaus	Waterford High	50/75572-00-002	02/05/24		40,990		
Desert Sands Unified	Riverside	James Earl Carter Elementary	50/67058-00-028	02/05/24		00.767		
						95,042		
Riverside Unified	Riverside	Riverside Adult	50/67215-00-046	02/08/24		77,397		
Manteca Unified	San Joaquin	New Haven Elementary	50/68593-00-029	02/13/24				
Banta Unified	San Joaquin	River Islands High	50/77388-00-002	02/13/24	\$ 36,5	09,959	-	
Temecula Valley Unified	Riverside	Chaparral High	50/75192-01-002	03/12/24		62,378		
Manteca Unified	San Joaquin	East Union High	50/68593-00-030	03/13/24		12,177		
Ukiah Unified	Mendocino	Nokomis Elementary	50/65615-00-002	03/15/24		17,052		
Ukiah Unified	Mendocino	Yokayo Elementary	50/65615-00-003	03/15/24		14,322		
Folsom-Cordova Unified	Sacramento	Alder Creek Elementary	50/67330-21-013	04/01/24		48,399	<u> </u>	
Ducor Union Elementary	Tulare	Ducor Union Elementary	50/71894-00-003	04/02/24		47,767		
Riverside Unified	Riverside	Casa Blanca Elementary	50/67215-00-047	04/11/24		19,501		
Central Unified	Fresno	Justin Garza High	50/73965-00-021	04/12/24		55,465		
Semitropic Elementary	Kern	Semitropic Elementary	50/63768-00-002	04/15/24		90,067		
Gridley Unified	Butte	Gridley High	50/75507-00-001	04/16/24		58,308		
Durham Unified	Butte	Durham Intermediate	50/61432-00-001	04/17/24		17,569		
Tulare City	Tulare	Pleasant Elementary	50/72231-00-010	04/17/24		78,091		
Greenfield Union	Kern	Greenfield Middle	50/63503-00-019	04/26/24		95,394		
Lammersville Joint Unified	San Joaquin	Mountain House High	50/76760-00-011	05/06/24	\$ 10,3	33,993	- \$	

District	County	Site Name	Application Number	OPSC Date Received	_	timated State Grant (a)***	inancial dship (b)	Notification Occurred**
Pacific Elementary	Santa Cruz	Pacific Elementary	50/69781-00-001	05/10/24	\$	991,010	\$ 991,010	
Cutler-Orosi Joint Unified	Tulare	Orosi High	50/71860-00-007	05/13/24	\$	2,780,938	\$ 2,780,938	
Ukiah Unified	Mendocino	Oak Manor Elementary	50/65615-00-004	05/14/24	\$	1,365,687	\$ -	
Taft City	Kern	Jefferson Elementary	50/63800-00-001	05/17/24	\$	2,872,170	\$ -	
Pond Union Elementary	Kern	Pond Elementary	50/63719-00-002	05/23/24	\$	752,723	\$ 752,723	
Capistrano Unified	Orange	Esencia K-8	50/66464-00-027	05/30/24	\$	2,830,802	-	
Brentwood Union Elementary	Contra Costa	Isaac Montanez Elementary (New Middle #4)	50/61655-00-012	06/07/24	\$	24,314,465	\$ -	
Fairfield-Suisun Unified	Solano	Mary Bird Early Childhood Education Center	50/70540-00-034	06/10/24	\$	2,331,923	-	
Mountain Empire Unified	San Diego	Mountain Empire High	51/68213-00-001*	06/10/24	\$	2,844,574	\$ 2,844,574	
Weaver Union	Merced	Pioneer Elementary	50/65862-00-003	07/22/24	\$	106,152	\$ -	
Weaver Union	Merced	Pioneer Elementary	50/65862-00-004	07/22/24	\$	70,726	-	
Weaver Union	Merced	Pioneer Elementary	50/65862-00-005	07/22/24	\$	70,726	-	
Weaver Union	Merced	Farmdale Elementary	50/65862-00-006	07/22/24	\$	88,407	-	
Weaver Union	Merced	Farmdale Elementary	50/65862-00-007	07/22/24	\$	88,407	-	
Weaver Union	Merced	Farmdale Elementary	50/65862-00-008	07/22/24	\$	88,407	-	
Monterey Peninsula Unified	Monterey	George C. Marshall Elementary	50/66092-00-001	07/24/24	\$	499,185	_	
Dublin Unified	Alameda	Emerald High	50/75093-00-016	07/30/24	\$	28,700,534	_	
Corona-Norco Unified	Riverside	Highland Elementary	50/67033-00-051	07/31/24	\$	3,200,202	-	
Hemet Unified	Riverside	Hemet Dual Language Academy	50/67082-00-022	08/01/24	\$	1,923,761	_	
Jefferson Union High	San Mateo	Adult Education Division	50/68924-00-001	08/02/24	\$	3,248,909	 	
Martinez Unified	Contra Costa	Morello Park Elementary	50/61739-00-007	08/03/24	\$	1,954,676	_	
Hemet Unified	Riverside	Winchester Elementary	50/67082-00-023	08/05/24	\$	3,846,204		
Paradise Unified	Butte	Cedarwood Elementary	50/61531-00-004	08/06/24	\$	3,450,913		
Monterey Peninsula Unified	Monterey	Marina Vista Elementary	50/66092-00-002	08/06/24	\$	925,406	-	
San Juan Unified	Sacramento	Arcade Fundamental Middle	50/67447-00-005	08/06/24	\$	6,614,256	-	
Rocklin Unified	Placer				\$		-	
		Quarry Trail Elementary	50/75085-00-017	08/06/24	_	2,273,020	-	
Hemet Unified	Riverside	Cawston Elementary	50/67082-00-024	08/07/24	\$	2,039,396	-	
Hemet Unified	Riverside	Harmony Elementary	50/67082-00-025	08/07/24	\$	2,039,396	-	
Hemet Unified	Riverside	McSweeny Elementary	50/67082-00-026	08/07/24	\$	818,206	-	
Menifee Union Elementary	Riverside	Sally Buselt Elementary	50/67116-00-025	08/07/24	\$	13,892,798	-	
Menifee Union Elementary	Riverside	Ridgemoor Elementary	50/67116-00-026	08/07/24	\$	3,172,731	 -	
Palermo Union Elementary	Butte	Helen M. Wilcox Elementary	50/61523-00-003	08/08/24	\$	905,770	-	
Live Oak Unified	Sutter	Live Oak Alternative	50/71399-00-003	08/08/24	\$	2,791,449	-	
Live Oak Unified	Sutter	Luther Elementary	50/71399-00-004	08/08/24	\$	3,140,368	-	
Franklin-McKinley Elementary	Santa Clara	Windmill Springs Elementary	50/69450-00-003	08/11/24	\$	902,016	-	
Newport-Mesa Unified	Orange	Victoria Elementary	50/66597-00-020	08/14/24	\$	1,781,472	-	
Newport-Mesa Unified	Orange	Eastbluff Elementary	50/66597-00-021	08/14/24	\$	2,070,216	-	
Newport-Mesa Unified	Orange	Newport Heights Elementary	50/66597-00-022	08/14/24	\$	1,328,765	-	
Newport-Mesa Unified	Orange	Killybrooke Elementary	50/66597-00-023	08/14/24	\$	1,849,628	-	
Newport-Mesa Unified	Orange	California Elementary	50/66597-00-024	08/14/24	\$	897,786	-	
Irvine Unified	Orange	Greentree Elementary	50/73650-00-054	08/15/24	\$	794,381	\$ -	
Irvine Unified	Orange	Santiago Hills Elementary	50/73650-00-055	08/15/24	\$	876,324	\$ -	
Clovis Unified	Fresno	Hirayama Elementary	50/62117-00-031	08/16/24	\$	18,077,911	\$ -	
Hemet Unified	Riverside	Whittier Elementary	50/67082-00-027	08/16/24	\$	8,528,919	\$ -	
Vallecitos Elementary	San Diego	Vallecitos Elementary	50/68437-00-001	08/23/24	\$	166,790	\$ 166,790	
Sanger Unified	Fresno	Sanger Educational Complex	50/62414-00-040	08/26/24	\$	7,218,329	\$ -	
Palermo Union Elementary	Butte	Golden Hills Elementary	50/61523-00-004	09/05/24	\$	1,354,405	-	
Palermo Union Elementary	Butte	Palermo Middle	50/61523-00-005	09/05/24	\$	1,435,036	-	

					Estimated State	Financial	Notification
District	County	Site Name	Application Number	Received	Grant (a)***	Hardship (b)	Occurred**
Mountain View-Los Altos Union High	Santa Clara	Los Altos High	50/69609-01-002	09/06/24	\$ 1,335,549		
Corona-Norco Unified	Riverside	Auburndale Intermediate	50/67033-00-052	09/12/24	\$ 905,437		
Banning Unified	Riverside	Florida Street Discovery Center	50/66985-00-007	09/13/24	\$ 2,802,039		
Anaheim Elementary	Orange	Edison (Thomas) Elementary	50/66423-00-012	09/19/24	\$ 2,049,399		
Willows Unified	Glenn	Murdock Elementary	50/62661-00-003	09/22/24	\$ 1,654,930		
Taft City	Kern	Parkview Elementary	50/63800-00-002	09/23/24	\$ 1,438,083		
Valley Home Joint Elementary	Stanislaus	Valley Home Elementary	50/71324-00-002	09/24/24	\$ 78,850		
Valley Home Joint Elementary	Stanislaus	Valley Home Elementary	50/71324-00-003	09/24/24	\$ 247,867	\$ 247,867	
Los Angeles Unified	Los Angeles	Grant (Ulysses S.) Sr. High	51/64733-00-009*	09/30/24	\$ 4,825,641	\$ -	
Los Angeles Unified	Los Angeles	Grant (Ulysses S.) Sr. High	51/64733-00-010*	09/30/24	\$ 3,804,643	\$ -	
Los Angeles Unified	Los Angeles	Grant (Ulysses S.) Sr. High	51/64733-00-011*	09/30/24	\$ 1,615,581	\$ -	
Los Angeles Unified	Los Angeles	Grant (Ulysses S.) Sr. High	51/64733-00-012*	09/30/24	\$ 2,884,504		
Los Angeles Unified	Los Angeles	Grant (Ulysses S.) Sr. High	51/64733-00-013*	09/30/24	\$ 1,076,976	\$ -	
Sequoia Union Elementary	Tulare	Sequoia Union Elementary	50/72116-00-002	10/08/24	\$ 7,813,994		
Hesperia Unified	San Bernardino	Lime Street Elementary	50/75044-00-039	10/09/24	\$ 1,064,808		
Hesperia Unified	San Bernardino	Mission Crest Elementary	50/75044-00-040	10/09/24	\$ 898,461		
Hesperia Unified	San Bernardino	Maple Elementary	50/75044-00-041	10/09/24	\$ 863,763		
Irvine Unified	Orange	Irvine High	50/73650-00-056	10/14/24	\$ 2,154,995		
Los Angeles Unified	Los Angeles	Jefferson (Thomas) Sr. High	51/64733-13-001*	10/21/24	\$ 15,672,037		
Los Angeles Unified	Los Angeles	Jefferson (Thomas) Sr. High	51/64733-13-002*	10/21/24	\$ 1,128,722		
Los Angeles Unified	Los Angeles	Jefferson (Thomas) Sr. High	51/64733-13-003*	10/21/24	\$ 2,897,433		
Los Angeles Unified	Los Angeles	Jefferson (Thomas) Sr. High	51/64733-13-004*	10/21/24	\$ 4,765,910		
Weaver Union	Merced	Weaver Middle	50/65862-00-009	10/21/24	\$ 312,777		
Weaver Union	Merced	Weaver Middle	50/65862-00-010	10/22/24	\$ 348,804		
Weaver Union	Merced	Weaver Middle	50/65862-00-011	10/22/24	\$ 348,804		
Weaver Union	Merced	Weaver Middle	50/65862-00-012	10/22/24	\$ 348,804		
Weaver Union	Merced	Weaver Middle	50/65862-00-013	10/22/24	\$ 348,804		
Beaumont Unified	Riverside	Glen View High	50/66993-00-024	10/22/24	\$ 2,605,808		
North Cow Creek Elementary	Shasta	North Cow Creek Elementary	50/70078-00-024	10/23/24	\$ 2,003,808		
Palm Springs Unified		Landau Elementary	50/67173-00-017	10/23/24	\$ 6,644,225		
Lemon Grove	Riverside	Lemon Grove Early Childhood Education Center	50/68205-00-017	10/28/24	\$ 0,644,225		
	San Diego						
Irvine Unified	Orange	Portola High	50/73650-00-057	10/28/24	\$ 9,709,270		
Calistoga Joint Unified	Napa	Calistoga Junior/Senior High	50/66241-00-001	10/29/24	\$ 2,556,089		
Palm Springs Unified	Riverside	Sunny Sands Elementary	50/67173-00-018	10/29/24	\$ 8,122,687		
Big Springs Union Elementary	Siskiyou	Big Springs Elementary	50/70185-00-001	10/29/24	\$ 170,316		
El Centro Elementary	Imperial	Victoria Ranch Elementary	50/63123-00-004	10/30/24	\$ 25,579,425		
King City Union	Monterey	King City Arts Magnet	50/66050-00-004	10/30/24	\$ 1,846,471		
Sacramento City Unified	Sacramento	Nicholas Elementary	50/67439-00-005	10/30/24	\$ 11,140,107		
Mountain View-Los Altos Union High	Santa Clara	Mountain View High	50/69609-02-002	10/30/24	\$ 7,919,815		
Irvine Unified	Orange	Eastwood Elementary	50/73650-04-003	10/30/24	\$ 3,662,924		
Rowland Unified	Los Angeles	Nogales High	51/73452-00-001	10/30/24	\$ 2,936,079		
Konocti Unified	Lake	Lower Lake High	50/64022-00-003	10/31/24	\$ 1,588,243		
San Luis Coastal Unified	San Luis Obispo	Del Mar Elementary	50/68809-00-001	10/31/24	\$ 448,635		
Wheatland Union High	Yuba	Wheatland Union High	50/72769-00-001	10/31/24	\$ 3,402,278		
Dunsmuir Joint Union High	Siskiyou	Dunsmuir High	51/70250-00-001	11/04/24	\$ 1,563,023		
Pond Union Elementary	Kern	Pond Elementary	50/63719-00-003****	11/15/24	\$ 752,723		
Valley Home Joint Elementary	Stanislaus	Valley Home Elementary	50/71324-00-004****	11/15/24	\$ 78,850		
Valley Home Joint Elementary	Stanislaus	Valley Home Elementary	50/71324-00-005****	11/15/24	\$ 247,767	\$ 247,767	

New Construction and Charter School Facilities Program

- Workload as of March 31, 2025 -

Chico Unified Chico Unified Chico Unified Ukiah Unified Ukiah Unified Ukiah Unified Ukiah Unified Ukiah Unified Ukiah Unified Ukestern Placer Unified Grant Elementary Unified Ganger Unified Ganger Unified Greenfield Union Maple Elementary Grenada Elementary Grenada Elementary Greenfield Union Elementary Greenfield Union Elementary Gran Juan Unified Hermosa Beach City Elementary Gan Benito High Vallecitos Elementary Stanislaus Union Elementary	Butte Butte Mendocino Mendocino Mendocino Placer	Inspire School of the Arts Inspire School of the Arts Grace Hudson Elementary	Application Number 54/61424-00-006 54/61424-00-007	Received 11/19/24		Grant (a)***	Hardship (b)	Occurred**
Chico Unified Ukiah Unified Ukiah Unified Ukiah Unified Ukiah Unified Ukiah Unified Western Placer Unified Grant Elementary Uublin Unified Ganger Unified Ganger Unified Greenfield Union Maple Elementary Grenada Elementary Alisal Union Greenfield Union Elementary Gan Juan Unified Hermosa Beach City Elementary San Benito High Vallecitos Elementary Stanislaus Union Elementary	Butte Mendocino Mendocino Mendocino	Inspire School of the Arts Grace Hudson Elementary		11/19/24	Φ.			300000
Ukiah Unified Ukiah Unified Ukiah Unified Ukiah Unified Western Placer Unified Grant Elementary Uublin Unified Banger Unified Banger Unified Greenfield Union Maple Elementary Grenada Elementary Alisal Union Greenfield Union Elementary Greenfield Union Elementary Greenfield Union Elementary Greenfield Union Elementary Gran Juan Unified Hermosa Beach City Elementary San Benito High Vallecitos Elementary Stanislaus Union Elementary	Mendocino Mendocino Mendocino	Grace Hudson Elementary	54/61424-00-007		\$	9,974,922		
Ukiah Unified Ukiah Unified Western Placer Unified Grant Elementary Dublin Unified Banger Unified Banger Unified Greenfield Union Maple Elementary Grenada Elementary Alisal Union Greenfield Union Elementary Greenfield Union Elementary Greenfield Union Elementary Greenfield Union Elementary San Juan Unified Hermosa Beach City Elementary San Benito High Vallecitos Elementary	Mendocino Mendocino			11/19/24	\$	4,112,857		
Ukiah Unified Western Placer Unified Grant Elementary Dublin Unified Banger Unified Banger Unified Greenfield Union Maple Elementary Grenada Elementary Alisal Union Greenfield Union Elementary Greenfield Union Elementary Greenfield Union Elementary Ban Juan Unified Hermosa Beach City Elementary San Benito High Vallecitos Elementary Stanislaus Union Elementary	Mendocino	Calmalla Flamantami	50/65615-00-005	11/22/24	\$	911,577		
Western Placer Unified Grant Elementary Dublin Unified Sanger Unified Sanger Unified Greenfield Union Maple Elementary Grenada Elementary Alisal Union Greenfield Union Elementary Greenfield Union Elementary Greenfield Union Elementary San Juan Unified Hermosa Beach City Elementary San Benito High Vallecitos Elementary Stanislaus Union Elementary		Calpella Elementary	50/65615-00-006	11/22/24	\$	1,365,687	\$	
Grant Elementary Dublin Unified Sanger Unified Sanger Unified Greenfield Union Maple Elementary Grenada Elementary Alisal Union Greenfield Union Elementary Greenfield Union Elementary Greenfield Union Elementary San Juan Unified Hermosa Beach City Elementary San Benito High Vallecitos Elementary Stanislaus Union Elementary	Placer	Frank Zeek Elementary	50/65615-00-007	11/22/24	\$	1,625,082	\$	
Dublin Unified Sanger Unified Sanger Unified Greenfield Union Maple Elementary Grenada Elementary Alisal Union Greenfield Union Elementary Greenfield Union Elementary Greenfield Union Elementary San Juan Unified Hermosa Beach City Elementary San Benito High Vallecitos Elementary Stanislaus Union Elementary		Phoenix High (Continuation)	50/66951-00-014	11/22/24	\$	7,170,495	\$	
Sanger Unified Sanger Unified Greenfield Union Maple Elementary Grenada Elementary Alisal Union Greenfield Union Elementary Greenfield Union Elementary Greenfield Union Elementary San Juan Unified Hermosa Beach City Elementary San Benito High Vallecitos Elementary Stanislaus Union Elementary	Shasta	Grant Elementary	50/70003-00-004	11/22/24	\$	825,185	\$ 825,185	,
Sanger Unified Greenfield Union Maple Elementary Grenada Elementary Alisal Union Greenfield Union Elementary Greenfield Union Elementary Gran Juan Unified Hermosa Beach City Elementary San Benito High Vallecitos Elementary	Alameda	Emerald High	50/75093-00-017****	11/22/24	\$	32,234,098	\$	
Greenfield Union Maple Elementary Grenada Elementary Alisal Union Greenfield Union Elementary Greenfield Union Elementary Gran Juan Unified Hermosa Beach City Elementary San Benito High Vallecitos Elementary Stanislaus Union Elementary	Fresno	Sanger Educational Complex	50/62414-00-041****	12/03/24	\$	7,218,329	\$	
Greenfield Union Maple Elementary Grenada Elementary Alisal Union Greenfield Union Elementary Greenfield Union Elementary Gran Juan Unified Hermosa Beach City Elementary San Benito High Vallecitos Elementary Stanislaus Union Elementary	Fresno	Sanger Educational Complex	50/62414-00-042****	12/03/24	\$	29,319,678	\$	
Grenada Elementary Alisal Union Greenfield Union Elementary Greenfield Union Elementary San Juan Unified Hermosa Beach City Elementary San Benito High Vallecitos Elementary Stanislaus Union Elementary	Kern	Greenfield Middle	50/63503-00-020****	12/03/24	\$	5,297,697	\$	
Grenada Elementary Alisal Union Greenfield Union Elementary Greenfield Union Elementary San Juan Unified Hermosa Beach City Elementary San Benito High Vallecitos Elementary Stanislaus Union Elementary	Kern	New Elementary	50/63610-00-005	12/03/24	\$	644,869		
Alisal Union Greenfield Union Elementary Greenfield Union Elementary San Juan Unified Hermosa Beach City Elementary San Benito High Vallecitos Elementary Stanislaus Union Elementary	Siskiyou	Grenada Elementary	50/70326-00-003	12/11/24	\$	239,704		
Greenfield Union Elementary San Juan Unified Hermosa Beach City Elementary San Benito High Vallecitos Elementary Stanislaus Union Elementary	Monterey	Buckhorn Early Learning Center	50/65961-00-013	12/13/24	\$	2,678,544		
Greenfield Union Elementary San Juan Unified Hermosa Beach City Elementary San Benito High Vallecitos Elementary Stanislaus Union Elementary	Monterey	Arroyo Seco Academy	50/66035-00-005	12/20/24	\$	1,816,189	\$ 1,816,189	,
San Juan Unified Hermosa Beach City Elementary San Benito High Vallecitos Elementary Stanislaus Union Elementary	Monterey	Cesar Chavez Elementary	50/66035-00-006	12/26/24	\$	1,909,398		
San Benito High Vallecitos Elementary Stanislaus Union Elementary	Sacramento	Katherine Johnson Middle	50/67447-05-001	01/06/25	\$	8,253,033		
San Benito High Vallecitos Elementary Stanislaus Union Elementary	Los Angeles	Hermosa Valley Elementary	50/64600-00-002	01/10/25	\$	157,700		,
Vallecitos Elementary Stanislaus Union Elementary	San Benito	New High	50/67538-00-006	01/13/25	\$	10,187,040		
	San Diego	Vallecitos Elementary	50/68437-00-002	01/16/25	\$	166,790		
	Stanislaus	Agnes M. Baptist Elementary	50/71282-00-003	01/17/25	\$	897,270		
	Stanislaus	Mary Lou Dieterich Elementary	50/71282-00-004	01/17/25	\$	897,270		
Konocti Unified	Lake	Lower Lake High	51/64022-00-001	01/24/25	\$	1,388,404	\$	
Tehama County Department of Education	Tehama	Gerber Elementary	50/10520-00-004	01/27/25	\$	-	\$	
Oakland Unified	Alameda	Coz Academy	54/61259-00-012	01/30/25	\$	12,769,207	\$	
Santa Rosa High	Sonoma	Montgomery High	50/70920-00-002	02/03/25	\$	6,066,281		
Hesperia Unified	San Bernardino	Cottonwood Elementary	50/75044-00-042	02/06/25	\$	907,132	\$	
Hesperia Unified	San Bernardino	Eucalyptus Elementary	50/75044-00-043	02/06/25	\$	907,132	\$	
Hesperia Unified	San Bernardino	Kingston Elementary	50/75044-00-044	02/06/25	\$	904,046		
Hesperia Unified	San Bernardino	Mesquite Trails Elementary	50/75044-00-045	02/06/25	\$	911,900	\$	
Tulare City	Tulare	Roosevelt Elementary	50/72231-00-011	02/11/25	\$	3,140,050	\$	
River Delta Joint Unified	Sacramento	Riverview Middle	50/67413-00-001	02/20/25	\$	516,087		
Konocti Unified	Lake	Obsidian Middle	50/64022-00-004	03/03/25	\$	2,916,371		
Oak Park Unified	Ventura	Oak Hills Elementary	50/73874-00-002	03/03/25	\$	2,407,132		
Red Bluff Union Elementary	Tehama	Red Bluff Community Day	50/71621-00-004	03/14/25	\$	1,389,182		
Washington Unified	Fresno	Washington High	50/76778-00-002	03/18/25	\$	1,964,836		. †
Kirkwood Elementary	Tehama	Kirkwood Elementary	50/71555-00-002	03/24/25	\$	158,470		
North Cow Creek Elementary	Shasta	North Cow Creek Elementary	50/70078-00-003****	03/25/25	\$	389,836		
,		,			\$ 1	1,581,635,593		
		Total (doe	es not include duplicate	submittals)			1,630,919,527	

NEW CONSTRUCTION FUNDING SUB-TOTALS	\$ 1,507,375,079	\$	46,439,361
NEW CONSTRUCTION FACILITY HARDSHIP - NON SEISMIC	\$ 5,887,506		
NEW CONSTRUCTION FUNDING TOTAL		\$1	,559,701,946
NEW CONSTRUCTION FACILITY HARDSHIP - SEISMIC	\$ 41,516,021	\$	2,844,574
CHARTER SCHOOLS	\$ 26,856,986	\$	-

⁽a) Represents estimated state share of project including excessive cost grants. Amounts shown have not been reviewed by OPSC for compliance with all School Facility Program requirements.

New Construction and Charter School Facilities Program

- Workload as of March 31, 2025 -

				OPSC Date	Estimated State	Financial	Notification
District	County	Site Name	Application Number	Received	Grant (a)***	Hardship (b)	Occurred**

(b) Represents estimated financial hardship. Amounts shown have not been reviewed by OPSC for compliance with all School Facility Program requirements.

^{*}Facility Hardship project requesting Seismic Mitigation Program funding.

^{**} School districts have been notified that the Office of Public School Construction will begin processing the district's application in the near future.

^{***} Estimated State Grant is equal to the estimated State Share at the time the application was submitted.

^{****} This application has been identified as a duplicate submittal to a previously received application that has not yet been processed.

Pietrict County Site Name Application Number Received Grant (a)*** Hardship (in Fremont Union High Santa Clara Fremont High 57/69468-00-018 01/25/22 \$ 1,831,159 \$ Fremont Union High Santa Clara Monta Vista High 57/69468-00-019 01/25/22 \$ 1,831,159 \$ San Ramon Valley Unified Contra Costa San Ramon Valley High 57/61740-00-046 01/31/22 \$ 13,278,135 \$ San Ramon Valley Unified Riverside Palm Springs High 57/617430-00-013 02/01/22 \$ 20,259,661 \$ \$ \$ \$ \$ \$ \$ \$ \$	Occurred** - 01/02/24 - 01/02/24 - 01/02/24 - 01/02/24 - 02/01/24 - 03/01/24
Feremont Union High	- 01/02/24 - 01/02/24 - 02/01/24 - 02/01/24
Feremont Union High	- 01/02/24 - 02/01/24 - 02/01/24
Palm Springs Unified	- 02/01/24 - 02/01/24
Los Angeles Unified	- 02/01/24 - 02/01/24
Desert Sands Unified	- 02/01/24 - 02/01/24
Desert Sands Unified	- 02/01/24 - 02/01/24
Val Verde Unified	- 02/01/24 - 02/01/24
San Luis Coastal Unified	- 02/01/24 - 02/01/24
San Luis Coastal Unified	- 02/01/24 - 02/01/24 - 02/01/24 - 02/01/24 - 02/01/24 - 02/01/24 - 02/01/24 - 02/01/24 - 02/01/24 - 02/01/24
Los Angeles Unified	- 02/01/24 - 02/01/24 - 02/01/24 - 02/01/24 - 02/01/24 - 02/01/24 - 02/01/24 - 02/01/24 - 02/01/24
Los Angeles Unified	- 02/01/24 - 02/01/24 - 02/01/24 - 02/01/24 - 02/01/24 - 02/01/24 - 02/01/24 - 02/01/24
Redwood City Elementary San Mateo Roy Cloud Elementary 57/69005-00-017 03/03/22 \$ 3,943,536 \$ Morgan Hill Unified Santa Clara Jackson Academy of Music and Math (JAMM) 57/69583-00-016 03/03/22 \$ 3,815,943 \$ Santa Ana Unified Orange Raymond A. Villa Fundamental Intermediate 57/66070-00-066 03/04/22 \$ 9,953,855 \$ Desert Sands Unified Riverside Harry S. Truman Elementary 57/67058-00-026 03/10/22 \$ 4,124,664 \$ Chaffey Joint Union High San Bernardino Rancho Cucamonga High 57/67652-00-008 03/10/22 \$ 10,643,989 \$ Los Nietos Los Angeles Rancho Santa Gertrudes Elementary 57/64758-00-010 03/11/22 \$ 1,901,647 \$ Corona-Norco Unified Riverside George Washington Elementary 57/67033-00-010 03/11/22 \$ 3,081,248 \$ Pacifica San Mateo Ortega Elementary 57/68932-00-011 03/15/22 \$ 711,463 \$ Natomas Unified Sacramento Natomas High 57/75283-00-008 03/15/22	- 02/01/24 - 02/01/24 - 02/01/24 - 02/01/24 - 02/01/24 - 02/01/24
Morgan Hill Unified	- 02/01/24 - 02/01/24 - 02/01/24 - 02/01/24 - 02/01/24
Santa Ana Unified Orange Raymond A. Villa Fundamental Intermediate 57/6670-00-066 03/04/22 \$ 9,953,855 \$ Desert Sands Unified Riverside Harry S. Truman Elementary 57/67058-00-026 03/10/22 \$ 4,124,664 \$ Chaffey Joint Union High San Bernardino Rancho Cucamonga High 57/67652-00-008 03/10/22 \$ 10,643,989 \$ Los Nietos Los Angeles Rancho Santa Gertrudes Elementary 57/64758-00-010 03/11/22 \$ 1,901,647 \$ Corona-Norco Unified Riverside George Washington Elementary 57/67033-00-004 03/15/22 \$ 3,081,248 \$ Pacifica San Mateo Ortega Elementary 57/68932-00-011 03/15/22 \$ 711,463 \$ Natomas Unified Sacramento Natomas High 57/75283-00-008 03/15/22 \$ 2,785,949 \$ Newport-Mesa Unified Orange Estancia High 57/66597-00-055 03/17/22 \$ 971,307 \$ Fresno Unified Fresno Jackson Elementary 57/62166-00-0146 03/18/22 \$ 2,662,218 \$	- 02/01/24 - 02/01/24 - 02/01/24 - 02/01/24
Santa Ana Unified Orange Raymond A. Villa Fundamental Intermediate 57/6670-00-066 03/04/22 \$ 9,953,855 \$ Desert Sands Unified Riverside Harry S. Truman Elementary 57/67058-00-026 03/10/22 \$ 4,124,664 \$ Chaffey Joint Union High San Bernardino Rancho Cucamonga High 57/67652-00-008 03/10/22 \$ 10,643,989 \$ Los Nietos Los Angeles Rancho Santa Gertrudes Elementary 57/64758-00-010 03/11/22 \$ 1,901,647 \$ Corona-Norco Unified Riverside George Washington Elementary 57/67033-00-004 03/15/22 \$ 3,081,248 \$ Pacifica San Mateo Ortega Elementary 57/68932-00-011 03/15/22 \$ 711,463 \$ Natomas Unified Sacramento Natomas High 57/75283-00-008 03/15/22 \$ 2,785,949 \$ Newport-Mesa Unified Orange Estancia High 57/66597-00-055 03/17/22 \$ 971,307 \$ Fresno Unified Fresno Jackson Elementary 57/62166-00-0146 03/18/22 \$ 2,662,218 \$	- 02/01/24 - 02/01/24 - 02/01/24
Desert Sands Unified Riverside Harry S. Truman Elementary 57/67058-00-026 03/10/22 \$ 4,124,664 \$	- 02/01/24 - 02/01/24
Chaffey Joint Union High San Bernardino Rancho Cucamonga High 57/67652-00-008 03/10/22 \$ 10,643,989 \$ Los Nietos Los Angeles Rancho Santa Gertrudes Elementary 57/64758-00-010 03/11/22 \$ 1,901,647 \$ Corona-Norco Unified Riverside George Washington Elementary 57/67033-00-024 03/15/22 \$ 3,081,248 \$ Pacifica San Mateo Ortega Elementary 57/68932-00-011 03/15/22 \$ 711,463 \$ Natomas Unified Sacramento Natomas High 57/75283-00-008 03/15/22 \$ 2,785,949 \$ Newport-Mesa Unified Orange Estancia High 57/66597-00-055 03/17/22 \$ 971,307 \$ Fresno Unified Fresno Jackson Elementary 57/66597-00-055 03/17/22 \$ 971,307 \$ Walnut Valley Unified Los Angeles Diamond Bar High 57/73460-00-015 03/18/22 \$ 2,662,218 \$ Anaheim Union High Orange Sycamore Junior High 57/66431-00-020 03/28/22 7,672,618 \$	- 02/01/24
Corona-Norco Unified Riverside George Washington Elementary 57/67033-00-024 03/15/22 \$ 3,081,248 \$ Pacifica San Mateo Ortega Elementary 57/68932-00-011 03/15/22 \$ 711,463 \$ Natomas Unified Sacramento Natomas High 57/75283-00-008 03/15/22 \$ 2,785,949 \$ Newport-Mesa Unified Orange Estancia High 57/66597-00-055 03/17/22 \$ 971,307 \$ Fresno Unified Fresno Jackson Elementary 57/62166-00-146 03/18/22 \$ 2,662,218 \$ Walnut Valley Unified Los Angeles Diamond Bar High 57/73460-00-015 03/25/22 \$ 12,510,472 \$ Anaheim Union High Orange Sycamore Junior High 57/66431-00-027 03/28/22 7,672,618 \$ Anaheim Union High Orange Magnolia High 57/66431-00-030 04/01/22 4,943,593 \$ Lowell Joint Los Angeles Meadow Green Elementary 57/64766-00-005 04/04/22 4,454,043 \$ Irvine Unified	
Corona-Norco Unified Riverside George Washington Elementary 57/67033-00-024 03/15/22 \$ 3,081,248 \$ Pacifica San Mateo Ortega Elementary 57/68932-00-011 03/15/22 \$ 711,463 \$ Natomas Unified Sacramento Natomas High 57/75283-00-008 03/15/22 \$ 2,785,949 \$ Newport-Mesa Unified Orange Estancia High 57/66597-00-055 03/17/22 \$ 971,307 \$ Fresno Unified Fresno Jackson Elementary 57/62166-00-146 03/18/22 \$ 2,662,218 \$ Walnut Valley Unified Los Angeles Diamond Bar High 57/73460-00-015 03/25/22 \$ 12,510,472 \$ Anaheim Union High Orange Sycamore Junior High 57/66431-00-027 03/28/22 7,672,618 \$ Anaheim Union High Orange Magnolia High 57/66431-00-030 04/01/22 4,943,593 \$ Lowell Joint Los Angeles Meadow Green Elementary 57/64766-00-005 04/04/22 4,454,043 \$ Irvine Unified	- 03/01/24
Pacifica San Mateo Ortega Elementary 57/68932-00-011 03/15/22 \$ 711,463 \$ Natomas Unified Sacramento Natomas High 57/75283-00-008 03/15/22 \$ 2,785,949 \$ Newport-Mesa Unified Orange Estancia High 57/66597-00-055 03/17/22 \$ 971,307 \$ Fresno Unified Fresno Jackson Elementary 57/62166-00-146 03/18/22 \$ 2,662,218 \$ Walnut Valley Unified Los Angeles Diamond Bar High 57/73460-00-015 03/25/22 \$ 12,510,472 \$ Anaheim Union High Orange Sycamore Junior High 57/66431-00-027 03/28/22 7,672,618 \$ Anaheim Union High Orange Magnolia High 57/66431-00-030 04/01/22 4,943,593 \$ Lowell Joint Los Angeles Meadow Green Elementary 57/64766-00-005 04/04/22 4,454,043 \$ Irvine Unified Orange Canyon View Elementary 57/73650-00-038 04/04/22 919,860 \$ Redding Elementary Shasta	
Natomas Unified Sacramento Natomas High 57/75283-00-008 03/15/22 \$ 2,785,949 \$ Newport-Mesa Unified Orange Estancia High 57/66597-00-055 03/17/22 \$ 971,307 \$ Fresno Unified Fresno Jackson Elementary 57/62166-00-146 03/18/22 \$ 2,662,218 \$ Walnut Valley Unified Los Angeles Diamond Bar High 57/73460-00-015 03/25/22 \$ 12,510,472 \$ Anaheim Union High Orange Sycamore Junior High 57/66431-00-027 03/28/22 \$ 7,672,618 \$ Anaheim Union High Orange Magnolia High 57/66431-00-030 04/01/22 \$ 4,943,593 \$ Lowell Joint Los Angeles Meadow Green Elementary 57/64766-00-005 04/04/22 \$ 4,454,043 \$ Irvine Unified Orange Canyon View Elementary 57/73650-00-038 04/04/22 \$ 919,860 \$ Redding Elementary Shasta Bonny View Elementary 57/70110-00-010 04/06/22 \$ 1,689,660 \$	- 03/01/24
Newport-Mesa Unified Orange Estancia High 57/66597-00-055 03/17/22 \$ 971,307 \$ Fresno Unified Fresno Jackson Elementary 57/62166-00-146 03/18/22 \$ 2,662,218 \$ Walnut Valley Unified Los Angeles Diamond Bar High 57/73460-00-015 03/25/22 \$ 12,510,472 \$ Anaheim Union High Orange Sycamore Junior High 57/66431-00-027 03/28/22 \$ 7,672,618 \$ Anaheim Union High Orange Magnolia High 57/66431-00-030 04/01/22 \$ 4,943,593 \$ Lowell Joint Los Angeles Meadow Green Elementary 57/64766-00-005 04/04/22 \$ 4,454,043 \$ Irvine Unified Orange Canyon View Elementary 57/73650-00-038 04/04/22 \$ 919,860 \$ Redding Elementary Shasta Bonny View Elementary 57/70110-00-010 04/06/22 \$ 1,689,660 \$	- 03/01/24
Fresno Unified Fresno Jackson Elementary 57/62166-00-146 03/18/22 \$ 2,662,218 \$ Walnut Valley Unified Los Angeles Diamond Bar High 57/73460-00-015 03/25/22 \$ 12,510,472 \$ Anaheim Union High Orange Sycamore Junior High 57/66431-00-027 03/28/22 \$ 7,672,618 \$ Anaheim Union High Orange Magnolia High 57/66431-00-030 04/01/22 \$ 4,943,593 \$ Lowell Joint Los Angeles Meadow Green Elementary 57/64766-00-005 04/04/22 \$ 4,454,043 \$ Irvine Unified Orange Canyon View Elementary 57/73650-00-038 04/04/22 \$ 919,860 \$ Redding Elementary Shasta Bonny View Elementary 57/70110-00-010 04/06/22 \$ 1,689,660 \$	- 03/01/24
Walnut Valley Unified Los Angeles Diamond Bar High 57/73460-00-015 03/25/22 \$ 12,510,472 \$ Anaheim Union High Orange Sycamore Junior High 57/66431-00-027 03/28/22 \$ 7,672,618 \$ Anaheim Union High Orange Magnolia High 57/66431-00-030 04/01/22 \$ 4,943,593 \$ Lowell Joint Los Angeles Meadow Green Elementary 57/64766-00-005 04/04/22 \$ 4,454,043 \$ Irvine Unified Orange Canyon View Elementary 57/73650-00-038 04/04/22 \$ 919,860 \$ Redding Elementary Shasta Bonny View Elementary 57/70110-00-010 04/06/22 \$ 1,689,660 \$	- 03/01/24
Anaheim Union High Orange Sycamore Junior High 57/66431-00-027 03/28/22 \$ 7,672,618 \$ Anaheim Union High Orange Magnolia High 57/66431-00-030 04/01/22 \$ 4,943,593 \$ Lowell Joint Los Angeles Meadow Green Elementary 57/64766-00-005 04/04/22 \$ 4,454,043 \$ Irvine Unified Orange Canyon View Elementary 57/73650-00-038 04/04/22 \$ 919,860 \$ Redding Elementary Shasta Bonny View Elementary 57/70110-00-010 04/06/22 \$ 1,689,660 \$	- 03/01/24
Anaheim Union High Orange Magnolia High 57/66431-00-030 04/01/22 \$ 4,943,593 \$ Lowell Joint Los Angeles Meadow Green Elementary 57/64766-00-005 04/04/22 \$ 4,454,043 \$ Irvine Unified Orange Canyon View Elementary 57/73650-00-038 04/04/22 \$ 919,860 \$ Redding Elementary Shasta Bonny View Elementary 57/70110-00-010 04/06/22 \$ 1,689,660 \$	- 03/01/24
Lowell Joint Los Angeles Meadow Green Elementary 57/64766-00-005 04/04/22 \$ 4,454,043 \$ Irvine Unified Orange Canyon View Elementary 57/73650-00-038 04/04/22 \$ 919,860 \$ Redding Elementary Shasta Bonny View Elementary 57/70110-00-010 04/06/22 \$ 1,689,660 \$	- 03/01/24
Irvine Unified Orange Canyon View Elementary 57/73650-00-038 04/04/22 \$ 919,860 \$ Redding Elementary Shasta Bonny View Elementary 57/70110-00-010 04/06/22 \$ 1,689,660 \$	- 03/01/24
Redding Elementary Shasta Bonny View Elementary 57/70110-00-010 04/06/22 \$ 1,689,660 \$	- 03/01/24
	- 03/01/24
Marysville Joint Unified Yuba Arboga Elementary 57/72736-00-018 04/07/22 \$ 3,148,614 \$	- 03/01/24
Brawley Elementary Imperial Barbara Worth Junior High 57/63073-00-009 04/08/22 \$ 709,172 \$ 472,7	1 03/01/24
Brawley Elementary Imperial Miguel Hidalgo Elementary 57/63073-00-010 04/08/22 \$ 1,947,050 \$ 1,298,0	3 03/01/24
Brawley Elementary Imperial Phil D Swing Elementary 57/63073-00-011 04/08/22 \$ 128,779 \$ 85,8	3 03/01/24
Brawley Elementary Imperial Myron D Witter Elementary 57/63073-00-012 04/08/22 \$ 387,465 \$ 258,50	
Brawley Elementary Imperial J. W. Oakley Elementary 57/63073-00-013 04/08/22 \$ 885,734 \$ 590,4	
Napa Valley Unified Napa McPherson Elementary 57/66266-00-033 04/08/22 \$ 991,174 \$	- 03/01/24
Napa Valley Unified Napa Browns Valley Elementary 57/66266-00-034 04/08/22 \$ 828,732 \$	- 03/01/24
Napa Valley Unified	- 03/01/24
Konocti Unified Lake Lower Lake High 57/64022-00-017 04/11/22 \$ 1,478,323 \$	- 03/01/24
Lucia Mar Unified San Luis Obispo Grover Heights Elementary 57/68759-00-023 04/11/22 \$ 2,512,552 \$	- 03/01/24
Fremont Unified Alameda G. M. Walters Middle 57/61176-00-056 04/12/22 \$ 2,067,993 \$	- 03/01/24
San Lorenzo Unified Alameda Lorenzo Manor Elementary 57/61309-00-019 04/12/22 \$ 725,024 \$	- 03/01/24
Natomas Unified Sacramento Natomas Pacific Pathways Prep Elementary 57/75283-00-009 04/13/22 \$ 1,371,220 \$	- 03/01/24
Anaheim Union High Orange Anaheim High 57/66431-00-028 04/14/22 \$ 976,302 \$	
Anaheim Union High Orange Ball Junior High 57/66431-00-029 04/14/22 \$ 1,180,348 \$	- 03/01/24
South Pasadena Unified Los Angeles South Pasadena Middle 57/65029-00-010 04/19/22 \$ 1,380,396 \$	- 03/01/24
Chino Valley Unified San Bernardino Eagle Canyon Elementary 57/67678-00-036 04/25/22 \$ 3,570,964 \$	- 03/01/24
Del Norte County Unified Del Norte Del Norte High 57/61820-00-018 04/26/22 \$ 5,094,741 \$	- 03/01/24 - 03/01/24

				OPSC Date	Estimated Sta	te Financial	Notification
District	County	Site Name	Application Number	Received	Grant (a)***	Hardship (b)	Occurred**
Redwood City Elementary	San Mateo	Garfield Elementary	57/69005-00-018	04/26/22	\$ 2,259,9		03/01/24
Redwood City Elementary	San Mateo	Hoover Elementary	57/69005-00-019	04/26/22	\$ 5,111,6		03/01/24
Paradise Unified	Butte	Cedarwood Elementary	57/61531-00-010	04/27/22	\$ 1,362,0		
Los Angeles Unified	Los Angeles	North Hollywood Senior High	57/64733-22-015	04/27/22	\$ 37,353,2		10/01/24
Pacifica	San Mateo	Vallemar Elementary	57/68932-00-012	04/29/22	\$ 623,9		-
Pacifica	San Mateo	Sunset Ridge Elementary	57/68932-00-013		\$ 250,8		10/01/24
Pacifica	San Mateo	Ingrid B. Lacy Middle	57/68932-00-014	04/29/22	\$ 342,5		-
Castaic Union	Los Angeles	Live Oak Elementary	57/64345-00-001	05/02/22	\$ 3,406,4		10/01/24
Pacifica	San Mateo	Cabrillo Elementary	57/68932-00-015	05/06/22	\$ 834,0		
Vallejo City Unified	Solano	Loma Vista Elementary	57/70581-00-023	05/06/22	\$ 366,2		10/01/24
San Leandro Unified	Alameda	Roosevelt Elementary	57/61291-00-026	05/09/22	\$ 689,7		
Capistrano Unified	Orange	Tesoro High	57/66464-00-022	05/10/22	\$ 1,938,9		10/01/24
Robla Elementary	Sacramento	Robla Elementary	57/67421-00-004	05/13/22	\$ 1,035,3		
Robla Elementary	Sacramento	Glenwood Elementary	57/67421-00-005	05/13/22	\$ 2,218,5		10/01/24
Robla Elementary	Sacramento	Bell Avenue Elementary	57/67421-00-006	05/13/22	\$ 1,183,2		
Pittsburg Unified	Contra Costa	Los Medanos Elementary	57/61788-00-013	05/16/22	\$ 2,143,3		
San Bernardino City Unified	San Bernardino	Oehl Elementary	57/67876-00-120	05/16/22	\$ 628,6		10/01/24
San Bernardino City Unified	San Bernardino	San Bernardino High	57/67876-00-121	05/16/22	\$ 5,335,0		
Napa Valley Unified	Napa	Shearer Elementary	57/66266-00-036		\$ 810,8		10/01/24
San Juan Unified	Sacramento	Mira Loma High	57/67447-00-077	05/17/22	\$ 7,352,0		
Butteville Union Elementary	Siskiyou	Butteville Elementary	57/70201-00-003	05/17/22	\$ 2,404,0		10/01/24
Santa Barbara Unified	Santa Barbara	Adams Elementary	57/76786-00-019	05/17/22	\$ 2,404,0		
Galt Joint Union Elementary	Sacramento	River Oaks Elementary	57/67348-00-005	05/26/22	\$ 1,503,9		10/01/24
		Oak Valley Elementary		05/26/22	\$ 4,062,3		-
Oak Valley Union Elementary Fallbrook Union High	Tulare San Diego	Fallbrook High	57/72017-00-003 57/68122-00-002	06/07/22	\$ 4,062,3		10/01/24
Desert Sands Unified	Riverside	James Earl Carter Elementary	57/67058-00-027	06/07/22	\$ 3,563,9		
Manteca Unified	San Joaquin	French Camp Elementary	57/68593-00-016	06/09/22	\$ 4,638,1		
-							
Napa Valley Unified	Napa	Vintage High	57/66266-00-037	06/13/22 06/13/22			
Napa Valley Unified	Napa	Napa High	57/66266-00-038		\$ 865,3		
Oxnard	Ventura	Emilie Ritchen Elementary	57/72538-00-032	06/13/22	\$ 4,841,2		01/02/25
Oxnard	Ventura	Christa McAuliffe Elementary	57/72538-00-033	06/13/22	\$ 5,265,2		0.1702720
Napa Valley Unified	Napa	Bel Aire Park Elementary	57/66266-00-039	06/16/22	\$ 1,753,5		01/02/25
Napa Valley Unified	Napa	Northwood Elementary	57/66266-00-040	06/16/22	\$ 1,336,2		01/02/25
Napa Valley Unified	Napa	Napa Valley Language Academy	57/66266-00-041	06/16/22	\$ 807,7		01/02/25
Napa Valley Unified	Napa	Donaldson Way Elementary	57/66266-00-042	06/16/22	\$ 1,439,8		
Washington Unified	Yolo	Westmore Oaks Elementary	57/72694-00-020	06/17/22	\$ 1,414,4		01/02/25
San Ramon Valley Unified	Contra Costa	Monte Vista High	57/61804-00-050	06/21/22	\$ 2,013,0	96 \$ -	0 17 0 27 2 0
Long Beach Unified	Los Angeles	Twain Elementary	57/64725-00-050	06/21/22	\$ 7,379,3		01/02/25
Firebaugh-Las Deltas Unified	Fresno	Hazel M. Bailey Primary	57/73809-00-007	06/22/22	\$ 2,665,1		0 11 0 - 1 - 0
Long Beach Unified	Los Angeles	Holmes Elementary	57/64725-00-051	06/30/22	\$ 5,242,7		
Napa Valley Unified	Napa	Shearer Elementary	57/66266-00-043	07/06/22	\$ 825,9	35 \$ -	
Fresno Unified	Fresno	McLane High	57/62166-00-147	07/07/22	\$ 1,973,3		
Fresno Unified	Fresno	Roosevelt High	57/62166-00-148		\$ 4,761,0		01/02/25
Los Angeles Unified	Los Angeles	Elizabeth Learning Center	57/64733-00-740	07/08/22	\$ 23,153,5		0 11 0 - 1 - 0
Folsom-Cordova Unified	Sacramento	Natoma Station Elementary	57/67330-21-008	07/08/22	\$ 2,887,5		01/02/25
Anaheim Union High	Orange	Magnolia High	57/66431-05-002	07/15/22	\$ 1,175,6		0.,0=,=0
La Canada Unified	Los Angeles	Palm Crest Elementary	57/64659-00-009	07/18/22	\$ 1,690,8		01/02/25
Temecula Valley Unified	Riverside	Vintage Hills Elementary	57/75192-00-020	07/18/22	\$ 4,976,6	50 \$ -	01/02/25

				OPSC Date	Es	timated State	Financial	Notification
District	County	Site Name	Application Number	Received		Grant (a)***	Hardship (b)	Occurred**
Pomona Unified	Los Angeles	Allison Elementary	57/64907-00-048	07/19/22	\$	699,903	\$ -	01/02/25
Capistrano Unified	Orange	Tesoro High	57/66464-00-026	07/19/22	\$	1,827,518	\$ -	01/02/25
Pomona Unified	Los Angeles	Harrison Elementary	57/64907-00-049	07/20/22	\$	1,021,809	\$ -	01/02/25
Napa County Office of Education	Napa	Napa County Community	57/10280-00-001	07/26/22	\$	1,522,528	\$ -	03/03/25
Los Angeles Unified	Los Angeles	Ninety-Second Street Elementary	57/64733-00-741	07/27/22	\$	6,510,147	\$ -	03/03/25
San Juan Unified	Sacramento	San Juan High	57/67447-00-078	07/27/22	\$	4,489,464	\$ -	03/03/25
Yuba County Office of Education	Yuba	Spring Valley School	57/10587-00-004	07/28/22	\$	421,270	\$ 280,847	03/03/25
Waterford Unified	Stanislaus	Waterford Junior High	57/75572-00-005	07/28/22	\$	1,964,525	\$ -	03/03/25
Waterford Unified	Stanislaus	Richard M. Moon Primary	57/75572-00-006	07/28/22	\$	3,469,242	\$ 2,312,828	03/03/25
Greenfield Union	Kern	Fairview Elementary	57/63503-00-011	07/29/22	\$	4,546,409	\$ 3,030,939	03/03/25
Mountain View Whisman	Santa Clara	Amy Imai Elementary	57/69591-00-006	08/01/22	\$	1,933,212	\$ -	03/03/25
Mountain View Whisman	Santa Clara	Edith Landels Elementary	57/69591-00-007	08/01/22	\$	2,042,065	\$ -	03/03/25
Mountain View Whisman	Santa Clara	Isaac Newton Graham Middle	57/69591-00-008	08/01/22	\$	3,546,225	\$ -	03/03/25
Mountain View Whisman	Santa Clara	Benjamin Bubb Elementary	57/69591-00-009	08/01/22	\$	2,494,672		03/03/25
Mountain View-Los Altos Union High	Santa Clara	Mountain View High	57/69609-00-007	08/03/22	\$	1,952,607		03/03/25
Hanford Elementary	Kings	Lee Richmond Elementary	57/63917-00-011	08/05/22	\$	620,015		03/03/25
Hanford Elementary	Kings	Roosevelt Elementary	57/63917-00-012	08/05/22	\$	1,227,752	\$ -	03/03/25
San Benito High	San Benito	Hollister High	57/67538-00-007	08/09/22	\$	1,489,873	\$ -	03/03/25
San Benito High	San Benito	Hollister High	57/67538-00-008	08/09/22	\$	6,029,189		03/03/25
San Benito High	San Benito	Hollister High	57/67538-00-009	08/10/22	\$	1,148,465		04/01/25
Waukena Joint Union Elementary	Tulare	Waukena Joint Union Elementary	57/72264-00-001	08/10/22	\$	2,496,045		04/01/25
Lammersville Joint Unified	San Joaquin	Lammersville Elementary	57/76760-00-002	08/10/22	\$	2,363,198		04/01/25
Imperial County Office of Education	Imperial	Imperial Valley Center	57/10132-00-002	08/11/22	\$	4,543,368		04/01/25
Pomona Unified	Los Angeles	Golden Springs Elementary	57/64907-00-050	08/11/22	\$	973,417		04/01/25
Santa Barbara Unified	Santa Barbara	Harding University Partnership	57/76786-00-020	08/11/22	\$	1,721,568		04/01/25
Anaheim Union High	Orange	Anaheim High	57/66431-01-003	08/15/22	\$	937,125		04/01/25
Yuba County Office of Education	Yuba	Agnes Weber Meade (SdI)	57/10587-00-001	08/16/22	\$	1,065,828		04/01/25
Vacaville Unified	Los Angeles	Buckingham Collegiate Charter Academy	57/70573-00-019	08/16/22	\$	3,058,512		04/01/25
Alhambra Unified	Los Angeles	Marguerita Elementary	57/75713-00-030	08/16/22	\$	4,081,175		04/01/25
Alhambra Unified	Los Angeles	Monterey Highlands Elementary	57/75713-00-031	08/16/22	\$	3,341,620		04/01/25
Alhambra Unified	Los Angeles	Brightwood Elementary	57/75713-00-032	08/16/22	\$	4,689,655		04/01/25
Alhambra Unified	Los Angeles	Emery Park Elementary	57/75713-00-033	08/16/22	\$	1,280,632		04/01/25
Riverdale Joint Unified	Fresno	Fipps Primary	57/75408-00-007	08/17/22	\$	974,694		04/01/25
Riverdale Joint Unified	Fresno	Riverdale Elementary	57/75408-00-008	08/17/22	\$	230,325		04/01/25
Riverdale Joint Unified	Fresno	Riverdale High	57/75408-00-009	08/17/22	\$	1,269,522		04/01/25
San Luis Coastal Unified	San Luis Obispo	San Luis Obispo High	57/68809-00-032	08/18/22	\$	2,952,034		04/01/25
Windsor Unified	Sonoma	Cali Calmecac Language Academy	57/75358-00-006	08/24/22	\$	2,514,317		04/01/25
Visalia Unified	Tulare	La Joya Middle	57/72256-00-035	08/25/22	\$	4,459,387		04/01/25
Havward Unified	Alameda	Winton Middle	57/61192-00-006	08/29/22	\$	3,817,884		04/01/25
Del Norte County Unified	Del Norte	Redwood Elementary	57/61820-00-019	08/31/22	\$	954,538		04/01/25
Del Norte County Unified	Del Norte	Smith River Elementary	57/61820-00-020	08/31/22	\$	707,717		04/01/25
Los Angeles Unified	Los Angeles	One Hundred Sevents Street Elementary	57/64733-00-742	08/31/22	\$	1,907,510		04/01/25
San Mateo Union High	San Mateo	San Mateo High	57/69047-00-007	08/31/22	\$	1,722,665		04/01/25
San Mateo Union High	San Mateo	Capuchino High	57/69047-00-008	08/31/22	\$	1,825,976		04/01/25
San Mateo Union High	San Mateo	Mills High	57/69047-00-009	09/01/22	\$	865,538		0 1/0 1/20
San Mateo Union High	San Mateo	Burlingame High	57/69047-00-010	09/01/22	\$	4,655,344		
San Mateo Union High	San Mateo	Hillsdale High	57/69047-00-011		\$	5,337,097		
San Mateo Union High	San Mateo	Aragon High	57/69047-00-011		\$	3,113,529		
Carr Mateo Officit Flight	Can Mateu	Alagon riigii	37703047-00-012	03/01/22	Ψ	5,115,528	Ψ -	

				OPSC Date	Es	stimated State	Financial	Notification
District	County	Site Name	Application Number	Received		Grant (a)***	Hardship (b)	Occurred**
Redding Elementary	Shasta	Juniper Elementary	57/70110-00-011		\$	1,275,879		
Visalia Unified	Tulare	Redwood High	57/72256-00-036	09/07/22	\$	8,601,516		
Vista Unified	San Diego	Rancho Buena Vista High	57/68452-00-013	09/09/22	\$	1,462,014		
Vista Unified	San Diego	Vista Academy of Visual and Performing Arts	57/68452-00-014	09/09/22	\$	693,680		
Vista Unified	San Diego	Vista Magnet Middle School of Technology, Science		09/09/22	\$	1,253,731		
Redding Elementary	Shasta	Turtle Bay	57/70110-00-012	09/09/22	\$	1,467,178		
Visalia Unified	Tulare	Valley Oak Middle	57/72256-00-037	09/13/22	\$	2,894,248		
Long Beach Unified	Los Angeles	Burcham Elementary	57/64725-00-052	09/20/22	\$	6,470,500		
Long Beach Unified	Los Angeles	Burcham Elementary	57/64725-00-053	09/20/22	\$	7,193,025		
Long Beach Unified	Los Angeles	Bryant Elementary	57/64725-00-054	09/20/22	\$	4,721,657		
Lucia Mar Unified	San Luis Obispo	Arroyo Grande High	57/68759-00-024	09/20/22	\$	5,001,927		
San Juan Unified	Sacramento	Del Paso Manor Elementary	57/67447-00-079	09/21/22	\$	662,218		
Colton Joint Unified	San Bernardino	Terrace Hills Middle	57/67686-00-027	09/22/22	\$	952,923		
Snowline Joint Unified	San Bernardino	Baldy Mesa Elementary	57/73957-00-003	09/23/22	\$	5,059,475		
Snowline Joint Unified	San Bernardino	Chaparral High	57/73957-00-004	09/23/22	\$	2,121,725		
Lucia Mar Unified	San Luis Obispo	Fairgrove Elementary	57/68759-00-025	09/29/22	\$	1,496,985		
Vallejo City Unified	Solano	Jesse M. Bethel High	57/70581-00-024	09/29/22	\$	2,775,937		
Los Angeles Unified	Los Angeles	One Hundred Fifty-Third Street	57/64733-00-743	10/05/22	\$	578,191	\$ -	
Ocean View	Orange	Star View Elementary	57/66613-00-025		\$	858,917		
Castro Valley Unified	Alameda	Chabot Elementary	57/61150-00-032	10/07/22	\$	510,060		
San Juan Unified	Sacramento	Greer Elementary	57/67447-00-080	10/10/22	\$	474,022		
Castro Valley Unified	Alameda	Independent Elementary	57/61150-00-033	10/10/22	\$	2,053,061		
East Side Union High		Independent Elementary		10/13/22		1,129,027		
	Santa Clara	Lichen K-8	57/69427-00-042	10/14/22	\$	2,127,194		
San Juan Unified	Sacramento		57/67447-00-081		\$	2,127,194		
Los Angeles Unified	Los Angeles	Garvanza Elementary	57/64733-00-744	10/18/22	\$			
Capistrano Unified	Orange	Aliso Niguel High	57/66464-00-027	10/18/22	\$	1,874,147		
Natomas Unified	Sacramento	American Lakes	57/75283-00-010	10/18/22	\$	3,340,838		
San Diego Unified	San Diego	Balboa Elementary	57/68338-00-273	10/19/22	\$	9,474,093		
Val Verde Unified	Riverside	Vista Verde Middle	57/75242-00-013	10/19/22	\$	549,789		
Los Angeles Unified	Los Angeles	Aragon Avenue Elementary	57/64733-00-745	10/20/22	\$	3,468,406		
Los Angeles Unified	Los Angeles	Belvedere Middle	57/64733-09-012	10/20/22	\$	8,317,822		
Los Angeles Unified	Los Angeles	Thomas Jefferson Senior High	57/64733-13-011	10/20/22	\$	26,205,856		
Castro Valley Unified	Alameda	Castro Valley Elementary	57/61150-00-034	10/25/22	\$	889,525		
Castro Valley Unified	Alameda	Marshall Elementary	57/61150-00-035	10/25/22	\$	1,000,074		
Castro Valley Unified	Alameda	Stanton Elementary	57/61150-00-036	10/25/22	\$	1,006,248		
Castro Valley Unified	Alameda	Proctor Elementary	57/61150-00-037	10/25/22	\$	1,517,774		
Monterey Peninsula Unified	Monterey	Martin Luther King	57/66092-00-043	10/25/22	\$	329,990		
Pomona Unified	Los Angeles	Simons Middle	57/64907-00-051	10/26/22	\$	2,993,985		
Pittsburg Unified	Contra Costa	Parkside Elementary	57/61788-00-014	10/27/22	\$	139,907		
Los Angeles Unified	Los Angeles	Second Street Elementary	57/64733-00-746	11/03/22	\$	3,357,743		
San Dieguito Union High	San Diego	Diegueno Middle	57/68346-00-010	11/04/22	\$	6,378,380		
Los Angeles Unified	Los Angeles	Belvedere Middle	57/64733-09-013	11/07/22	\$	8,317,822		
Los Angeles Unified	Los Angeles	Daniel Webster Middle	57/64733-24-009	11/07/22	\$	2,502,777		
Los Angeles Unified	Los Angeles	Twenty-Fourth Street Elementary	57/64733-00-747	11/09/22	\$	3,530,518		
Ocean View	Orange	Vista View Middle	57/66613-00-026	11/09/22	\$	834,256		
Nevada Joint Union High	Nevada	Bear River High	57/66357-00-015	11/11/22	\$	4,199,229	\$ -	
Los Angeles Unified	Los Angeles	Castelar Street Elementary	57/64733-00-748	11/15/22	\$	2,108,585		
Morongo Unified	San Bernardino	Twentynine Palms High	57/67777-00-010	11/17/22	\$	2,382,390		

				OPSC Date	l Es	timated State	Financial	Notification
District	County	Site Name	Application Number	Received		Grant (a)***	Hardship (b)	Occurred**
Chula Vista Elementary	San Diego	Feaster (Mae L.) Charter	57/68023-00-020	11/17/22	\$	5,419,613		
Benicia Unified	Solano	Benicia High	57/70524-00-018	11/18/22	\$	2,930,340		
Benicia Unified	Solano	Matthew Turner Elementary	57/70524-00-019	11/18/22	\$	1,143,890		
Lamont Elementary	Kern	Alicante Avenue Elementary	57/63560-00-005	11/21/22	\$	1,331,109		
Lamont Elementary	Kern	Lamont Elementary	57/63560-00-006	11/21/22	\$	2,852,292		
Ocean View	Orange	Marine View Middle	57/66613-00-027		\$	767,590		
Los Angeles Unified	Los Angeles	James Madison Middle	57/64733-00-749	11/22/22	\$	2,451,838		
Los Angeles Unified	Los Angeles	Ambler Avenue Elementary	57/64733-00-750	11/22/22	\$	1,158,703		
Jurupa Unified	Riverside	Jurupa Middle	57/67090-00-017	11/22/22	\$	4,566,713		
Los Angeles Unified	Los Angeles	Anatola Avenue Elementary	57/64733-00-751	12/02/22	\$	1,845,345		
Los Angeles Unified	Los Angeles	Bancroft (Hubert Howe) Junior	57/64733-31-009	12/02/22	\$	5,340,325		
San Mateo Union High	San Mateo	Capuchino High	57/69047-00-013	12/02/22	\$	935,967		
Los Angeles Unified	Los Angeles	Canfield Avenue Elementary	57/64733-00-752	12/05/22	\$	2,026,799		
Sunnyvale	Santa Clara	Ellis Elementary	57/69690-00-014	12/06/22	\$	2,178,244		
Sequoia Union High	San Mateo	Woodside High	57/69062-00-039	12/07/22	\$	1,935,008		
Capistrano Unified	Orange	Dana Hills High	57/66464-00-028	12/08/22	\$	796,991		
Natomas Unified	Sacramento	Natomas High	57/75283-00-011	12/08/22	\$	4,513,367		
Santa Barbara Unified	Santa Barbara	Monroe Elementary	57/76786-00-021	12/09/22	\$	999,273		
San Ramon Valley Unified	Contra Costa	Alamo Elementary	57/61804-00-047		\$	837,192	\$ -	
Vista Unified	San Diego	Vista High	57/68452-00-016	12/15/22	\$	9,424,252		
Albany City Unified	Alameda	Marin Elementary	57/61127-00-007	12/13/22	\$	1,578,838		
Los Angeles Unified	Los Angeles	Sixth Avenue Elementary	57/64733-00-753	01/03/23	\$	2,637,353		
Ravenswood City Elementary	San Mateo	Cesar Chavez Ravenswood Middle	57/68999-00-018	01/05/23	\$	3,985,647		
Santa Ana Unified				01/05/23	\$	2,361,364		
Visalia Unified	Orange	McFadden Institute of Technology	57/66670-00-068			1,390,315		
	Tulare	Pinkham Elementary	57/72256-00-038	01/09/23	\$			
Los Angeles Unified	Los Angeles Marin	John A. Sutter Middle Sinaloa Middle	57/64733-00-754	01/10/23	\$	157,444 566,114		
Novato Unified		1	57/65417-00-027	01/10/23	\$			
San Bernardino City Unified	San Bernardino	San Gorgonio High	57/67876-00-122	01/10/23	\$	2,010,909		
Novato Unified	Marin	Rancho Elementary	57/65417-00-028	01/17/23	\$	408,328		
Arcadia Unified	Los Angeles	Baldwin Stocker Elementary	57/64261-00-001		\$	5,336,064		
Ukiah Unified	Mendocino	Nokomis Elementary	57/65615-00-009	01/18/23	\$	1,673,124		
Ukiah Unified	Mendocino	Oak Manor Elementary	57/65615-00-010	01/18/23	\$	1,989,893		
San Juan Unified	Sacramento	San Juan High	57/67447-00-082	01/18/23	\$	5,326,686		
Vallejo City Unified	Solano	Solano Widenmann Leadership Academy	57/70581-00-025	01/18/23	\$	2,649,036		
Arcadia Unified	Los Angeles	Camino Grove Elementary	57/64261-00-002	01/19/23	\$	5,335,432		
Los Angeles Unified	Los Angeles	Luther Burbank Middle	57/64733-00-755		\$	1,971,135		
Arcadia Unified	Los Angeles	First Avenue Middle	57/64261-00-003	01/20/23	\$	5,620,528		
Arcadia Unified	Los Angeles	Hugo Reid Elementary	57/64261-00-004	01/20/23	\$	3,809,130		
Arcadia Unified	Los Angeles	Highland Oaks Elementary	57/64261-00-005	01/20/23	\$	4,210,379		
Cutten Elementary	Humboldt	Cutten Elementary	57/62745-00-002	01/23/23	\$	539,768	\$ -	
San Juan Unified	Sacramento	John Barrett Middle	57/67447-00-083	01/23/23	\$	4,282,903	\$ -	
Lakeside Union Elementary	San Diego	Lakeside Farms Elementary	57/68189-00-010	01/23/23	\$	916,671		
Alhambra Unified	Los Angeles	Martha Baldwin Elementary	57/75713-00-034	01/23/23	\$	5,183,132		
Alhambra Unified	Los Angeles	Ramona Elementary	57/75713-00-035	01/23/23	\$	6,086,692		
Alhambra Unified	Los Angeles	Ynez Elementary	57/75713-00-036	01/23/23	\$	5,358,027		
Los Angeles Unified	Los Angeles	Andrew Carnegie Middle	57/64733-00-756	01/25/23	\$	2,135,675		
Los Angeles Unified	Los Angeles	Ascot Avenue Elementary	57/64733-00-757		\$	8,993,561		
Los Angeles Unified	Los Angeles	Westchester Cont High	57/64733-61-010	01/26/23	\$	3,352,088	\$ -	

		- Workload as of March 3	.,	OPSC Date	ΙFα	stimated State	Financial	Notification
District	County	Site Name	Application Number	Received		Grant (a)***	Hardship (b)	Occurred**
Gravenstein Union Elementary	Sonoma	Hillcrest Middle	57/70714-00-004		\$	858,950	,	Occurred
Meridian Elementary	Sutter	Meridian Elementary	57/71415-00-002		\$	254,933		
Arcadia Unified	Los Angeles	Hugo Reid Elementary	57/64261-00-006		\$	1,268,194		
Arcadia Unified	Los Angeles	Richard Henry Dana Middle	57/64261-00-007	01/31/23	\$	4,458,083		
					_	3,971,635		
Arcadia Unified	Los Angeles	Longley Way Elementary	57/64261-00-008	01/31/23	\$			
San Diego Unified	San Diego	De Portola Middle	57/68338-00-274	01/31/23	_	2,671,782 4,571,969		
Arcadia Unified	Los Angeles	Foothills Middle	57/64261-00-009	02/01/23	\$			
El Monte Union High	Los Angeles	South El Monte High	57/64519-00-005	02/02/23	\$	9,804,468	\$ -	
Riverside Unified	Riverside	Sierra Middle	57/67215-00-050	02/05/23	\$	5,509,454		
Riverside Unified	Riverside	Jefferson Elementary	57/67215-00-051	02/06/23	\$	6,168,873		
San Juan Unified	Sacramento	Starr King K-8	57/67447-00-084	02/08/23	\$	27,083,703		
Lakeside Union Elementary	San Diego	Lindo Park Elementary	57/68189-00-011	02/08/23	\$	21,825,459		
Durham Unified	Butte	Durham High	57/61432-00-002	02/10/23	\$	1,062,186	\$ -	
Waugh Elementary	Sonoma	Corona Creek Elementary	57/70995-00-002	02/13/23	\$	1,166,047		
San Leandro Unified	Alameda	Bancroft Middle	57/61291-00-027	02/14/23	\$	979,589	\$ -	
Los Angeles Unified	Los Angeles	Glenwood Elementary	57/64733-38-025	02/14/23	\$	816,656	\$ -	
Santa Ana Unified	Orange	Sierra Intermediate	57/66670-00-069	02/14/23	\$	1,404,162	\$ -	
Alameda Unified	Alameda	Bay Farm Elementary	57/61119-00-025	02/16/23	\$	4,754,593		
Ventura County Office of Education	Ventura	Gateway Community	57/10561-00-005	02/21/23	\$	1,901,205		
Los Angeles Unified	Los Angeles	Carson Senior High	57/64733-54-028	02/21/23	\$	6,751,761		
Riverside Unified	Riverside	John W. North high	57/67215-00-052	02/21/23	\$	9,280,102		
Lawndale Elementary	Los Angeles	Jane Addams Middle	57/64691-00-011	02/22/23	\$	1,326,156		
Arcohe Union Elementary	Sacramento	Arcohe Elementary	57/67280-00-002	02/22/23	\$	1,309,477		
Los Angeles Unified	Los Angeles	Robert Frost Middle	57/64733-00-758	02/23/23	\$	250,670		
Los Angeles Unified	Los Angeles	Fries Avenue Elementary	57/64733-00-759	02/23/23	\$	2,868,656		
Los Angeles Unified	Los Angeles	Richard Henry Dana Middle	57/64733-20-024	02/27/23	\$	2,346,635		
Novato Unified	Marin	San Jose Middle	57/65417-00-029		\$	1,111,888		
El Segundo Unified		El Segundo Middle	57/64535-00-008	02/21/23	\$	714,173		
	Los Angeles				_			
El Segundo Unified	Los Angeles	Center Street Elementary	57/64535-00-009	03/01/23	\$	1,100,404		
Los Angeles Unified	Los Angeles	Christopher Dena Elementary	57/64733-00-760	03/02/23	\$	1,541,397		
Los Angeles Unified	Los Angeles	Calabash Charter Academy	57/64733-00-761	03/02/23	\$	1,938,220		
Los Angeles Unified	Los Angeles	Charles Leroy Lowman Special Education and Car	57/64733-00-762	03/03/23	\$	802,995		
Lakeside Union Elementary	San Diego	Lakeside Farms Elementary	57/68189-00-012	03/08/23	\$	2,185,152		
Snowline Joint Unified	San Bernardino	Pinon Hills Elementary	57/73957-00-001	03/08/23	\$	5,231,587	\$ -	
Snowline Joint Unified	San Bernardino	Quail Valley Middle	57/73957-00-006	03/08/23	\$	11,746,585		
San Juan Unified	Sacramento	Rio Americano High	57/67447-00-085	03/09/23	\$	546,350		
El Segundo Unified	Los Angeles	El Segundo High	57/64535-00-010	03/10/23	\$	2,175,522		
Merced Union High	Merced	Merced High	57/65789-00-011	03/10/23	\$	887,781		
Lawndale Elementary	Los Angeles	William Anderson Elementary	57/64691-00-012	03/13/23	\$	1,290,478	\$ -	
Lawndale Elementary	Los Angeles	William Green Elementary	57/64691-00-013	03/13/23	\$	1,487,579	\$ -	
Lawndale Elementary	Los Angeles	Billy Mitchell Elementary	57/64691-00-014	03/13/23	\$	1,027,578	\$ -	
Lawndale Elementary	Los Angeles	Will Rogers Middle	57/64691-00-015	03/13/23	\$	1,585,565		
Lawndale Elementary	Los Angeles	F. D. Roosevelt Elementary	57/64691-00-016	03/13/23	\$	1,238,677		
Lawndale Elementary	Los Angeles	Mark Twain Elementary	57/64691-00-017	03/13/23	\$	606,652		
Riverside Unified	Riverside	Jackson Elementary	57/67215-00-053	03/13/23	\$	5,678,847		
San Diego Unified	San Diego	Ralph Waldo Emerson Elementary	57/68338-00-275	03/15/23	\$	2,774,042	\$ -	
San Diego Unified	San Diego	Kimbrough Elementary	57/68338-00-276	03/15/23	\$	3,416,897		
	San Bernardino	Carmel Elementary	57/75044-00-008	03/16/23	\$	912,900		
Hesperia Unified	Joan Demardino	Carrier Elementary	31/13044-00-008	03/10/23	Φ	912,900	φ -	

				OPSC Date	I Esti	imated State	Financial	Notification
District	County	Site Name	Application Number	Received		Frant (a)***	Hardship (b)	Occurred**
Hesperia Unified	San Bernardino	Mojave High	57/75044-00-009	03/16/23	\$	1,221,915		
Hesperia Unified	San Bernardino	Cottonwood Elementary	57/75044-00-010	03/16/23	\$	1,109,665		
Hesperia Unified	San Bernardino	Mesa Grande Elementary	57/75044-00-011	03/16/23	\$	1,795,370		
Hesperia Unified	San Bernardino	Cypress School of the Arts	57/75044-00-012	03/16/23	\$	1,612,790		
Hesperia Unified	San Bernardino	Mesquite Trails Elementary	57/75044-00-013	03/16/23	\$	882,470		
Hesperia Unified	San Bernardino	Kingston Elementary	57/75044-00-014	03/16/23	\$	1,734,510		
Hesperia Unified	San Bernardino	Hollyvale Elementary	57/75044-00-015	03/16/23	\$	876,384		
Hesperia Unified	San Bernardino	Hesperia High	57/75044-00-016	03/16/23	\$	5,182,605		
Hesperia Unified	San Bernardino	Hesperia Junior High	57/75044-00-017	03/16/23	\$	2,638,760		
Hesperia Unified	San Bernardino	Joshua Circle Elementary	57/75044-00-018	03/16/23	\$	1,399,780		
Hesperia Unified	San Bernardino	Juniper Elementary	57/75044-00-019	03/16/23	\$	1,156,340	\$ -	
Hesperia Unified	San Bernardino	Lime Street Elementary	57/75044-00-020	03/16/23	\$	1,430,210		
Hesperia Unified	San Bernardino	Maple Elementary	57/75044-00-021	03/16/23	\$	518,040		
Hesperia Unified	San Bernardino	Cedar Middle	57/75044-00-022	03/16/23	\$	2,123,880	\$ -	
Hesperia Unified	San Bernardino	Eucalyptus Elementary	57/75044-00-023	03/16/23	\$	821,610		
Hesperia Unified	San Bernardino	Sultana High	57/75044-00-024	03/16/23	\$	4,466,310		
Hesperia Unified	San Bernardino	Canyon Ridge High	57/75044-00-025	03/16/23	\$	2,359,560		
Hesperia Unified	San Bernardino	Mission Crest Elementary	57/75044-00-026	03/16/23	\$	2,130,100		
Hesperia Unified	San Bernardino	Krystal School of Science, Math & Technology	57/75044-00-027	03/16/23	\$	1,977,950		
Hesperia Unified	San Bernardino	Ranchero Middle	57/75044-00-028	03/16/23	\$	3,218,000		
Hesperia Unified	San Bernardino	Topaz Preparatory Academy	57/75044-00-029	03/16/23	\$	1,673,650		
San Diego Unified	San Diego	Bell Middle	57/68338-00-277	03/17/23	\$	10,540,822		
Turlock Unified	Stanislaus	Wakefield Elementary	57/75739-00-018	03/17/23	\$	2,812,962		
Downey Unified	Los Angeles	Old River Elementary	57/64451-00-034	03/17/23	\$	467,316		03/01/24
Los Angeles Unified	Los Angeles	Vinedale College Preparatory Academy	57/64733-38-026	03/20/23	\$	2,321,950		03/01/24
Greenfield Union Elementary	Monterey	Mary Chapa Academy	57/66035-00-005	03/20/23	\$	6,429,682		
Los Angeles Unified	Los Angeles	Third Street Elementary	57/64733-00-763	03/20/23	\$	2,288,158		
San Diego Unified	San Diego	Standley Middle	57/68338-00-278	03/21/23	\$	838,047		
Turlock Unified	Stanislaus	Turlock Junior High	57/75739-00-019	03/21/23	\$	10,297,025		
San Diego Unified	San Diego	Cadman Elementary	57/68338-00-279	03/21/23	\$	644,690	\$ -	
Los Angeles Unified	Los Angeles	Seventy-Fifth Street Elementary	57/64733-15-013	03/23/23	\$	1,796,785		
Porterville Unified	Tulare	Porterville High	57/75523-00-017	03/23/23	\$	1,105,787		
San Diego Unified	San Diego	Bird Rock Elementary	57/68338-00-280	03/23/23	\$	800,953		
San Diego Unified	San Diego	Correia Middle	57/68338-00-281	03/24/23	\$	385,679		
Los Angeles Unified		Union Avenue Elementary	57/64733-11-015	03/24/23	\$	2,723,732		
San Diego Unified	Los Angeles San Diego	Whitman Elementary	57/68338-00-282	03/29/23	\$	693,968		
San Diego Unified	San Diego	Walker Elementary	57/68338-00-283	04/03/23	\$	693,968		
Los Angeles Unified		Amestoy Elementary				3,197,802		
	Los Angeles	Sandburg Elementary	57/64733-33-023	04/04/23	\$	817,380		
San Diego Unified	San Diego San Diego	Pacific Beach Elementary	57/68338-00-284	04/04/23	\$			
San Diego Unified			57/68338-00-285	04/04/23 04/05/23		468,926		
Los Angeles Unified	Los Angeles	Canoga Park Senior High	57/64733-00-764		\$	6,080,588		
San Diego Unified	San Diego	Wangenheim Middle	57/68338-00-286	04/05/23	\$	6,446,535		
San Diego Unified	San Diego	Knox Middle	57/68338-00-287	04/05/23	\$	5,656,867		
Los Angeles Unified	Los Angeles	Crenshaw Science, Technology, Engineering, Math		04/10/23	\$	3,112,554		
Los Angeles Unified	Los Angeles	John Marshall Senior High	57/64733-12-011	04/10/23	\$	3,677,823		
San Juan Unified	Sacramento	San Juan High	57/67447-00-086	04/10/23	\$	1,741,614		
Anaheim Union High	Orange	Anaheim High	57/66431-01-004	04/11/23	\$	6,467,598		
Los Angeles Unified	Los Angeles	Reseda Elementary	57/64733-00-766	04/12/23	\$	573,961	\$ -	

				OPSC Date	l Es	timated State	Financial	Notification
District	County	Site Name	Application Number	Received		Grant (a)***	Hardship (b)	Occurred**
Los Angeles Unified	Los Angeles	West Hollywood Elementary	57/64733-00-767	04/12/23	\$	3,127,116	,	
Los Angeles Unified	Los Angeles	Delevan Drive Elementary	57/64733-00-768	04/12/23	\$	1,728,760		
Los Angeles Unified	Los Angeles	El Sereno Middle	57/64733-34-017	04/12/23	\$	3,953,360		
Los Angeles Unified	Los Angeles	Verdugo Hills Senior High	57/64733-00-769	04/13/23	\$	11,877,649		
Los Angeles Unified	Los Angeles	Glassell Park ES Science, Technology, Engineerin		04/13/23	\$	5,016,138		
Los Angeles Unified	Los Angeles	John A. Sutter Middle	57/64733-00-770	04/18/23	\$	1,607,414		
Los Angeles Unified	Los Angeles	Thomas A. Edison Middle	57/64733-00-771	04/24/23	\$	4,853,716		
Los Angeles Unified	Los Angeles	Franklin Avenue Elementary	57/64733-12-012	04/24/23	\$	1,477,456		
Monterey Peninsula Unified	Monterey	Del Monte Elementary	57/66092-00-044	04/24/23	\$	367,044		
Benicia Unified	Solano	Benicia Middle	57/70524-00-020	04/24/23	\$	764,404		
Castro Valley Unified	Alameda	Marshall Elementary	57/61150-00-038	04/27/23	\$	340,892	· ·	
San Juan Unified	Sacramento	Earl Legette Elementary	57/67447-00-087	04/27/23	\$	4,322,499		
Arcadia Unified	Los Angeles	Holly Avenue Elementary	57/64261-00-010	04/28/23	\$	6,062,517		
Encinitas Union Elementary	San Diego	Flora Vista Elementary	57/68080-00-005	04/28/23	\$	1,409,714		
Escondido Union	San Diego	Del Dios Academy of Arts and Sciences	57/68098-00-016	05/02/23	\$	2,529,394		
Pajaro Valley Unified	Santa Cruz	Watsonville High	57/69799-00-026	05/02/23	\$	3,239,243		
Temecula Valley Unified	Riverside	Temecula Valley High	57/75192-00-021	05/02/23	\$	1,909,558		
Long Beach Unified	Los Angeles	Bancroft Middle	57/64725-00-055	05/03/23	\$	6,036,771		
Jurupa Unified	Riverside	Troth Street Elementary	57/67090-00-018	05/03/23	\$	4,862,874		
Pajaro Valley Unified	Santa Cruz	Pajaro Middle	57/69799-00-027	05/03/23	\$	1,161,861		
Los Angeles Unified	Los Angeles	Fifty-Second Street Elementary	57/64733-14-006	05/04/23	\$	1,759,023		
Anaheim Union High	Orange	Magnolia High	57/66431-00-003	05/08/23	\$	3,855,164	· ·	
Cascade Union Elementary	Shasta	Meadow Lane Elementary	57/69914-00-006	05/08/23	\$	413,493		
Novato Unified	Marin	Pleasant Valley Elementary	57/65417-00-030	05/09/23	\$	337,283		
Sweetwater Union High	San Diego	Bonita Vista Senior High	57/68411-00-050	05/09/23	\$	7,363,101		
Sweetwater Union High	San Diego	Mar Vista Senior High	57/68411-00-051	05/09/23	\$	7,796,172		
Anaheim Union High	Orange	Western High	57/66431-07-001	05/09/23	\$	8,253,521		
Santa Cruz City Elementary	Santa Cruz	Gault Elementary	57/69815-00-011	05/11/23	\$	1,798,942		
Los Angeles Unified	Los Angeles	Nestle Avenue Charter	57/64733-00-772	05/15/23	\$	688,832		
Los Angeles Unified	Los Angeles	Point Fermin Elementary	57/64733-20-025	05/16/23	\$	1,308,963		
Los Angeles Unified	Los Angeles	Angeles Mesa Elementary	57/64733-00-773	05/16/23	\$	1,268,963		
		Chatsworth Charter High	57/64733-00-774	05/17/23	\$	1,805,509		
Los Angeles Unified Los Angeles Unified	Los Angeles	South Shores/CSUDH Visual and Performing Arts	57/64733-42-019	05/17/23	\$	1,110,412		
Los Angeles Unified	Los Angeles	Ulysses S. Grant Senior High	57/64733-00-775	05/17/23	-	27,997,883	· ·	
	Los Angeles Santa Clara	· ·	57/69534-00-003	05/16/23	\$	1,377,679		
Los Gatos-Saratoga Union High Sweetwater Union High	San Diego	Saratoga High Eastlake High	57/68411-00-052	05/16/23	\$	5,859,355		
Los Angeles Unified		Shenandoah Street Elementary	57/64733-30-004	05/23/23	\$	2,114,572		
	Los Angeles	Wrightwood Elementary		05/25/23		5,492,195	ф -	
Snowline Joint Unified	San Bernardino	Chapman Elementary	57/73957-00-007		\$	472,885		
Los Angeles Unified	Los Angeles Los Angeles	Phineas Banning Senior High	57/64733-00-776	05/31/23 05/31/23	\$			
Los Angeles Unified			57/64733-32-027		-	1,959,242		
Los Angeles Unified	Los Angeles	Sierra Vista Elementary	57/64733-00-777	06/01/23	\$	2,203,043		
Los Angeles Unified	Los Angeles	Dixie Canyon Community Charter	57/64733-40-006	06/01/23	\$	4,018,955		
Los Angeles Unified	Los Angeles	Orville Wright Engineering and Design Magnet	57/64733-61-011	06/01/23	\$	3,037,889		
Los Angeles Unified	Los Angeles	Benjamin Franklin Senior High	57/64733-00-778	06/06/23	\$	10,010,518		
Los Angeles Unified	Los Angeles	Bonita Street Elementary	57/64733-54-029	06/06/23	\$	2,002,753		
Pomona Unified	Los Angeles	Pomona High	57/64907-00-052	06/07/23	\$	10,068,962		
Los Angeles Unified	Los Angeles	Dahlia Heights Elementary	57/64733-26-002		\$	4,255,015		
San Benito High	San Benito	Hollister High	57/67538-00-010	06/08/23	\$	237,857	\$ -	

District County Pajaro Valley Unified Santa Cruz Pajaro Valley Unified Santa Cruz Los Angeles Unified Los Angeles San Diego Unified Los Angeles San Diego Unified San Diego Hemet Unified Riverside Pomona Unified Los Angeles East Side Union High Santa Clar Los Angeles Unified Los Angeles Chino Valley Unified San Berna Lucia Mar Unified San Luis O Moreno Valley Unified Riverside Los Angeles Unified Los Angeles Saugus Union Los Angeles Los Angeles Unified Los Angeles Franklin-McKinley Elementary Santa Clar Encinitas Union Elementary San Diego Benicia Unified Solano Los Angeles Unified Los Angeles	Aptos High Castle Heights Elementary Sherman Elementary Ses Seventy-Fourth Street Elementary Challenger Middle Ramona Elementary Es Ganesha High William C. Overfelt High South Gate Middle rdino Oak Ridge Elementary Dispo Judkins Middle Sunnymead Middle Sunnymead Middle Haddon Avenue Elementary Charles Helmers Elementary Wonderland Avenue Elementary Sylvandale Middle	Application Number 57/69799-00-028 57/69799-00-029 57/64733-00-779 57/68338-00-288 57/64733-00-780 57/68338-00-289 57/67082-00-013 57/64907-00-053 57/69427-00-043 57/6778-00-037 57/68759-00-026 57/67124-00-029 57/64733-28-018 57/64998-00-012 57/64733-00-781 57/68080-00-006 57/70524-00-021	Received 06/08/23 06/08/23 06/09/23 06/13/23 06/14/23 06/15/23 06/23/23 06/27/23 06/27/23 06/28/23 07/03/23 07/05/23 07/06/23 07/07/23 07/10/23 07/13/23 07/14/23	\$ \$ \$ \$ \$ \$ \$ \$ \$ \$ \$ \$ \$ \$ \$ \$ \$ \$ \$	Grant (a)*** 1,418,559 1,765,933 766,494 3,765,815 789,462 6,275,509 2,361,103 7,000,534 1,365,875 1,611,380 244,695 2,898,458 2,282,722 3,502,291 1,420,485 5,030,116	\$ - \$ - \$ - \$ - \$ - \$ - \$ - \$ - \$ - \$ -	Occurred**
Pajaro Valley Unified Los Angeles Unified Los Angeles Unified San Diego Unified Los Angeles Unified San Diego Los Angeles Unified Los Angeles Unified San Diego Unified San Diego Unified Riverside Pomona Unified Los Angeles East Side Union High Santa Clar. Los Angeles Unified Los Angeles Unified Los Angeles Unified San Berna Unified San Unified San Berna Unified San Unified San Unified Riverside Los Angeles Unified Riverside Los Angeles Unified San Unified Solano Benicia Unified Solano Los Angeles Unified Los Angeles Unified Solano Los Angeles Unified Los Angeles Unified Los Angeles Unified Solano Los Angeles Unified Los Angeles Un	Aptos High Castle Heights Elementary Sherman Elementary Ses Seventy-Fourth Street Elementary Challenger Middle Ramona Elementary Ses Ganesha High William C. Overfelt High South Gate Middle rdino Oak Ridge Elementary Dispo Judkins Middle Sunnymead Middle Sunnymead Middle Ses Haddon Avenue Elementary Ses Charles Helmers Elementary Wonderland Avenue Elementary Sylvandale Middle Capri Elementary Mary Farmar Elementary	57/69799-00-029 57/64733-00-779 57/68338-00-288 57/64733-00-780 57/68338-00-289 57/67082-00-013 57/64907-00-053 57/69427-00-043 57/67678-00-037 57/68759-00-026 57/67124-00-029 57/64733-28-018 57/64998-00-012 57/64733-00-781 57/69450-00-006	06/08/23 06/09/23 06/13/23 06/14/23 06/15/23 06/23/23 06/27/23 06/27/23 06/28/23 07/03/23 07/05/23 07/05/23 07/06/23 07/07/23 07/10/23 07/13/23	\$ \$ \$ \$ \$ \$ \$ \$ \$ \$ \$ \$ \$ \$ \$ \$ \$ \$ \$	1,765,933 766,494 3,765,815 789,462 6,275,509 2,361,103 7,000,534 1,365,875 1,611,380 244,695 2,898,458 2,282,722 3,502,291 1,420,485	\$ - \$ - \$ - \$ - \$ - \$ - \$ - \$ - \$ - \$ -	
Los Angeles Unified San Diego Unified San Diego Unified Los Angeles Unified San Diego Unified San Diego Unified San Diego Unified San Diego Unified Riverside Pomona Unified East Side Union High Los Angeles Unified Los Angeles Unified Chino Valley Unified San Berna Lucia Mar Unified San Luis O Moreno Valley Unified Los Angeles Unified Saugus Union Los Angeles Unified Los Angeles Unified Franklin-McKinley Elementary Encinitas Union Elementary San Diego Benicia Unified Solano Los Angeles Unified Los Angeles Unified Solano Los Angeles Unified Los Angeles Unified Solano Los Angeles Unified Los Angeles Unified Solano Los Angeles Unified	es Castle Heights Elementary Sherman Elementary es Seventy-Fourth Street Elementary Challenger Middle Ramona Elementary es Ganesha High a William C. Overfelt High es South Gate Middle rdino Oak Ridge Elementary Dispo Judkins Middle Sunnymead Middle es Haddon Avenue Elementary es Charles Helmers Elementary es Wonderland Avenue Elementary a Sylvandale Middle Capri Elementary Mary Farmar Elementary	57/64733-00-779 57/68338-00-288 57/64733-00-780 57/68338-00-289 57/67082-00-013 57/64907-00-053 57/69427-00-043 57/67678-00-037 57/68759-00-026 57/67124-00-029 57/64733-28-018 57/64998-00-012 57/64733-00-781 57/69450-00-006	06/09/23 06/13/23 06/14/23 06/15/23 06/23/23 06/27/23 06/27/23 06/28/23 07/03/23 07/05/23 07/06/23 07/07/23 07/10/23 07/13/23	\$ \$ \$ \$ \$ \$ \$ \$ \$ \$ \$ \$ \$ \$ \$	766,494 3,765,815 789,462 6,275,509 2,361,103 7,000,534 1,365,875 1,611,380 244,695 2,898,458 2,282,722 3,502,291 1,420,485	\$ - \$ - \$ - \$ - \$ - \$ - \$ - \$ - \$ - \$ -	
San Diego Unified Los Angeles Unified San Diego Los Angeles Unified San Diego Hemet Unified Pomona Unified East Side Union High Los Angeles Chino Valley Unified Los Angeles Unified San Berna Lucia Mar Unified San Luis O Moreno Valley Unified Los Angeles Los Angeles Los Angeles Unified Los Angeles Saugus Union Los Angeles Franklin-McKinley Elementary Encinitas Union Elementary San Diego Benicia Unified Solano Los Angeles Unified Los Angeles Solano Los Angeles Unified Los Angeles Solano Los Angeles Unified Los Angeles	Sherman Elementary Ses Seventy-Fourth Street Elementary Challenger Middle Ramona Elementary Ses Ganesha High Ses Ganesha High South Gate Middle rdino Oak Ridge Elementary Dispo Judkins Middle Sunnymead Middle Sunnymead Middle Ses Haddon Avenue Elementary Ses Charles Helmers Elementary Sylvandale Middle Capri Elementary Mary Farmar Elementary Mary Farmar Elementary	57/68338-00-288 57/64733-00-780 57/68338-00-289 57/67082-00-013 57/64907-00-053 57/69427-00-043 57/64733-16-013 57/67678-00-037 57/68759-00-026 57/67124-00-029 57/64733-28-018 57/64998-00-012 57/69450-00-015 57/68080-00-006	06/13/23 06/14/23 06/15/23 06/23/23 06/27/23 06/27/23 06/28/23 07/03/23 07/05/23 07/06/23 07/07/23 07/10/23 07/13/23	\$ \$ \$ \$ \$ \$ \$	3,765,815 789,462 6,275,509 2,361,103 7,000,534 1,365,875 1,611,380 244,695 2,898,458 2,282,722 3,502,291 1,420,485	\$ - \$ - \$ - \$ - \$ - \$ - \$ - \$ - \$ -	
Los Angeles Unified San Diego Unified San Diego Unified Riverside Pomona Unified East Side Union High Los Angeles Chino Valley Unified Los Angeles Unified San Berna Lucia Mar Unified San Luis O Moreno Valley Unified Los Angeles Unified Los Angeles Saugus Union Los Angeles Franklin-McKinley Elementary Encinitas Union Elementary San Diego Benicia Unified Solano Los Angeles Unified Solano Los Angeles Unified Los Angeles Solano Los Angeles Unified Los Angeles Solano Los Angeles Unified Los Angeles	Seventy-Fourth Street Elementary Challenger Middle Ramona Elementary Ses Ganesha High a William C. Overfelt High ses South Gate Middle rdino Oak Ridge Elementary Dispo Judkins Middle Sunnymead Middle Sunnymead Middle ses Haddon Avenue Elementary Ses Charles Helmers Elementary ses Wonderland Avenue Elementary Sylvandale Middle Capri Elementary Mary Farmar Elementary	57/64733-00-780 57/68338-00-289 57/67082-00-013 57/64907-00-053 57/69427-00-043 57/64733-16-013 57/67678-00-037 57/68759-00-026 57/67124-00-029 57/64733-28-018 57/64998-00-012 57/64733-00-781 57/69450-00-015 57/68080-00-006	06/14/23 06/15/23 06/23/23 06/27/23 06/27/23 06/28/23 07/03/23 07/05/23 07/06/23 07/07/23 07/10/23 07/13/23	\$ \$ \$ \$ \$ \$ \$	789,462 6,275,509 2,361,103 7,000,534 1,365,875 1,611,380 244,695 2,898,458 2,282,722 3,502,291 1,420,485	\$ - \$ - \$ - \$ - \$ - \$ - \$ - \$ - \$ -	
San Diego Unified Riverside Pomona Unified Los Angele East Side Union High Santa Clar. Los Angeles Unified Los Angele Chino Valley Unified San Berna Lucia Mar Unified San Luis O Moreno Valley Unified Riverside Los Angeles Unified Los Angele Saugus Union Los Angele Saugus Union Los Angele Franklin-McKinley Elementary Santa Clar. Encinitas Union Elementary San Diego Benicia Unified Solano Los Angeles Unified Los Angele Santa Clar.	Challenger Middle Ramona Elementary es Ganesha High a William C. Overfelt High es South Gate Middle rdino Oak Ridge Elementary Dispo Judkins Middle Sunnymead Middle es Haddon Avenue Elementary es Charles Helmers Elementary es Wonderland Avenue Elementary a Sylvandale Middle Capri Elementary Mary Farmar Elementary	57/68338-00-289 57/67082-00-013 57/64907-00-053 57/69427-00-043 57/64733-16-013 57/67678-00-037 57/68759-00-026 57/67124-00-029 57/64733-28-018 57/64998-00-012 57/64733-00-781 57/69450-00-015 57/68080-00-006	06/15/23 06/23/23 06/27/23 06/27/23 06/28/23 07/03/23 07/05/23 07/06/23 07/07/23 07/10/23 07/13/23	\$ \$ \$ \$ \$ \$ \$	6,275,509 2,361,103 7,000,534 1,365,875 1,611,380 244,695 2,898,458 2,282,722 3,502,291 1,420,485	\$ - \$ - \$ - \$ - \$ - \$ - \$ - \$ -	
Hemet Unified Riverside Pomona Unified Los Angele East Side Union High Santa Clar Los Angeles Unified Los Angele Chino Valley Unified San Berna Lucia Mar Unified San Luis O Moreno Valley Unified Riverside Los Angeles Unified Los Angele Saugus Union Los Angele Franklin-McKinley Elementary Santa Clar Encinitas Union Elementary San Diego Benicia Unified Solano Los Angeles Unified Los Angele	Ramona Elementary es Ganesha High a William C. Overfelt High es South Gate Middle rdino Oak Ridge Elementary bispo Judkins Middle Sunnymead Middle es Haddon Avenue Elementary es Charles Helmers Elementary es Wonderland Avenue Elementary a Sylvandale Middle Capri Elementary Mary Farmar Elementary	57/67082-00-013 57/64907-00-053 57/69427-00-043 57/64733-16-013 57/67678-00-037 57/68759-00-026 57/67124-00-029 57/64733-28-018 57/64998-00-012 57/64733-00-781 57/69450-00-015 57/68080-00-006	06/23/23 06/27/23 06/27/23 06/28/23 07/03/23 07/03/23 07/05/23 07/06/23 07/07/23 07/10/23	\$ \$ \$ \$ \$ \$	2,361,103 7,000,534 1,365,875 1,611,380 244,695 2,898,458 2,282,722 3,502,291 1,420,485	\$ - \$ - \$ - \$ - \$ - \$ - \$ -	
Pomona Unified Los Angele East Side Union High Santa Clar. Los Angeles Unified Los Angele Chino Valley Unified San Berna Lucia Mar Unified San Luis O Moreno Valley Unified Riverside Los Angeles Unified Los Angele Saugus Union Los Angele Franklin-McKinley Elementary Santa Clar. Encinitas Union Elementary San Diego Benicia Unified Solano Benicia Unified Solano Los Angeles Unified Los Angele	es Ganesha High a William C. Overfelt High es South Gate Middle rdino Oak Ridge Elementary Dispo Judkins Middle Sunnymead Middle es Haddon Avenue Elementary es Charles Helmers Elementary es Wonderland Avenue Elementary a Sylvandale Middle Capri Elementary Mary Farmar Elementary	57/64907-00-053 57/69427-00-043 57/64733-16-013 57/67678-00-037 57/68759-00-026 57/67124-00-029 57/64733-28-018 57/64998-00-012 57/64733-00-781 57/69450-00-015 57/68080-00-006	06/27/23 06/27/23 06/28/23 07/03/23 07/03/23 07/05/23 07/06/23 07/07/23 07/10/23	\$ \$ \$ \$ \$ \$	7,000,534 1,365,875 1,611,380 244,695 2,898,458 2,282,722 3,502,291 1,420,485	\$ - \$ - \$ - \$ - \$ - \$ -	
East Side Union High Los Angeles Unified Chino Valley Unified Lucia Mar Unified Los Angeles Lucia Mar Unified Moreno Valley Unified Los Angeles Los Angeles Los Angeles Los Angeles Saugus Union Los Angeles Los Angeles Franklin-McKinley Elementary Encinitas Union Elementary San Diego Benicia Unified Solano Los Angeles Unified Solano Los Angeles Unified Solano Los Angeles Los Angeles Los Angeles Los Angeles Solano Los Angeles	a William C. Overfelt High es South Gate Middle rdino Oak Ridge Elementary Dispo Judkins Middle Sunnymead Middle es Haddon Avenue Elementary es Charles Helmers Elementary es Wonderland Avenue Elementary a Sylvandale Middle Capri Elementary Mary Farmar Elementary	57/69427-00-043 57/64733-16-013 57/67678-00-037 57/68759-00-026 57/67124-00-029 57/64733-28-018 57/64998-00-012 57/64733-00-781 57/69450-00-015 57/68080-00-006	06/27/23 06/28/23 07/03/23 07/03/23 07/05/23 07/06/23 07/07/23 07/10/23 07/13/23	\$ \$ \$ \$ \$	1,365,875 1,611,380 244,695 2,898,458 2,282,722 3,502,291 1,420,485	\$ - \$ - \$ - \$ - \$ -	
Los Angeles Unified Chino Valley Unified San Berna Lucia Mar Unified San Luis C Moreno Valley Unified Riverside Los Angeles Unified Franklin-McKinley Elementary Encinitas Union Elementary San Diego Benicia Unified Solano Los Angeles Unified Los Angeles Unified Solano Los Angeles Unified Los Angeles	es South Gate Middle rdino Oak Ridge Elementary Dispo Judkins Middle Sunnymead Middle es Haddon Avenue Elementary es Charles Helmers Elementary es Wonderland Avenue Elementary a Sylvandale Middle Capri Elementary Mary Farmar Elementary	57/64733-16-013 57/67678-00-037 57/68759-00-026 57/67124-00-029 57/64733-28-018 57/64998-00-012 57/64733-00-781 57/69450-00-015 57/68080-00-006	06/28/23 07/03/23 07/03/23 07/05/23 07/06/23 07/07/23 07/10/23 07/13/23	\$ \$ \$ \$ \$	1,611,380 244,695 2,898,458 2,282,722 3,502,291 1,420,485	\$ - \$ - \$ - \$ -	
Chino Valley Unified San Berna Lucia Mar Unified San Luis C Moreno Valley Unified Riverside Los Angeles Unified Los Angele Saugus Union Los Angele Los Angeles Unified Los Angele Franklin-McKinley Elementary Santa Clar Encinitas Union Elementary San Diego Benicia Unified Solano Benicia Unified Solano Los Angeles Unified Los Angeles Los Angeles Unified Los Angeles Los Angeles Unified Los Angeles	rdino Oak Ridge Elementary Dispo Judkins Middle Sunnymead Middle es Haddon Avenue Elementary es Charles Helmers Elementary es Wonderland Avenue Elementary a Sylvandale Middle Capri Elementary Mary Farmar Elementary	57/67678-00-037 57/68759-00-026 57/67124-00-029 57/64733-28-018 57/64998-00-012 57/64733-00-781 57/69450-00-015 57/68080-00-006	07/03/23 07/03/23 07/05/23 07/06/23 07/07/23 07/10/23 07/13/23	\$ \$ \$ \$ \$	244,695 2,898,458 2,282,722 3,502,291 1,420,485	\$ - \$ - \$ -	
Lucia Mar Unified San Luis C Moreno Valley Unified Riverside Los Angeles Unified Los Angele Saugus Union Los Angele Los Angeles Unified Los Angele Franklin-McKinley Elementary Santa Clar Encinitas Union Elementary San Diego Benicia Unified Solano Benicia Unified Solano Los Angeles Unified Los Angeles Los Angeles Unified Los Angeles	Dispo Judkins Middle Sunnymead Middle BS Haddon Avenue Elementary BS Charles Helmers Elementary BS Wonderland Avenue Elementary BS Sylvandale Middle Capri Elementary Mary Farmar Elementary	57/68759-00-026 57/67124-00-029 57/64733-28-018 57/64998-00-012 57/64733-00-781 57/69450-00-015 57/68080-00-006	07/03/23 07/05/23 07/06/23 07/07/23 07/10/23 07/13/23	\$ \$ \$ \$	2,898,458 2,282,722 3,502,291 1,420,485	\$ - \$ - \$	
Moreno Valley Unified Riverside Los Angeles Unified Los Angele Saugus Union Los Angele Los Angeles Unified Los Angele Franklin-McKinley Elementary Santa Clar Encinitas Union Elementary San Diego Benicia Unified Solano Benicia Unified Solano Los Angeles Unified Los Angeles	Sunnymead Middle es Haddon Avenue Elementary es Charles Helmers Elementary es Wonderland Avenue Elementary a Sylvandale Middle Capri Elementary Mary Farmar Elementary	57/67124-00-029 57/64733-28-018 57/64998-00-012 57/64733-00-781 57/69450-00-015 57/68080-00-006	07/05/23 07/06/23 07/07/23 07/10/23 07/13/23	\$ \$ \$ \$	2,282,722 3,502,291 1,420,485	\$ - \$ -	
Los Angeles Unified Saugus Union Los Angeles Los Angeles Los Angeles Los Angeles Franklin-McKinley Elementary Encinitas Union Elementary San Diego Benicia Unified Solano Benicia Unified Los Angeles Los Angeles Los Angeles Los Angeles Los Angeles	es Haddon Avenue Elementary es Charles Helmers Elementary es Wonderland Avenue Elementary a Sylvandale Middle Capri Elementary Mary Farmar Elementary	57/64733-28-018 57/64998-00-012 57/64733-00-781 57/69450-00-015 57/68080-00-006	07/06/23 07/07/23 07/10/23 07/13/23	\$	3,502,291 1,420,485	\$ -	
Saugus Union Los Angeles Los Angeles Unified Los Angeles Franklin-McKinley Elementary Santa Clare Encinitas Union Elementary San Diego Benicia Unified Solano Benicia Unified Solano Los Angeles Unified Los Angeles	es Charles Helmers Elementary es Wonderland Avenue Elementary a Sylvandale Middle Capri Elementary Mary Farmar Elementary	57/64998-00-012 57/64733-00-781 57/69450-00-015 57/68080-00-006	07/07/23 07/10/23 07/13/23	\$	1,420,485		
Saugus Union Los Angeles Los Angeles Unified Los Angeles Franklin-McKinley Elementary Santa Clare Encinitas Union Elementary San Diego Benicia Unified Solano Benicia Unified Solano Los Angeles Unified Los Angeles	es Charles Helmers Elementary es Wonderland Avenue Elementary a Sylvandale Middle Capri Elementary Mary Farmar Elementary	57/64733-00-781 57/69450-00-015 57/68080-00-006	07/10/23 07/13/23	\$		\$ -	
Los Angeles Unified Los Angeles Franklin-McKinley Elementary Santa Clar. Encinitas Union Elementary San Diego Benicia Unified Solano Benicia Unified Solano Los Angeles Unified Los Angeles	es Wonderland Avenue Elementary a Sylvandale Middle Capri Elementary Mary Farmar Elementary	57/69450-00-015 57/68080-00-006	07/13/23				1
Franklin-McKinley Elementary Encinitas Union Elementary Benicia Unified Benicia Unified Benicia Unified Los Angeles Unified Solano Los Angeles Unified Solano Los Angeles Unified	a Sylvandale Middle Capri Elementary Mary Farmar Elementary	57/69450-00-015 57/68080-00-006	07/13/23				
Benicia Unified Solano Benicia Unified Solano Los Angeles Unified Los Angele	Mary Farmar Elementary		07/14/23	ıΨ	1,281,822	\$ -	
Benicia Unified Solano Benicia Unified Solano Los Angeles Unified Los Angele	Mary Farmar Elementary	57/70524-00-021		\$	952,330		
Benicia Unified Solano Los Angeles Unified Los Angele	Robert Semple Flementary		07/14/23	\$	559,912		
		57/70524-00-022	07/14/23	\$	580,909		
		r 57/64733-00-782	07/17/23	\$	1,191,248		
Los Gatos-Saratoga Union High Santa Clar		57/69534-00-004	07/17/23	\$	1,547,225		
Sanger Unified Fresno	Lone Star Elementary	57/62414-00-020	07/18/23	\$	1,317,455		
Sanger Unified Fresno	Washington Academic Middle	57/62414-00-021	07/18/23	\$	2,029,081		
Sanger Unified Fresno	Jackson Elementary	57/62414-00-022	07/18/23	\$	1,598,146		
Los Angeles Unified Los Angele			07/18/23	\$	6,517,957		
Los Angeles Unified Los Angele		57/64733-00-784	07/18/23	\$	2,544,023		
Arcadia Unified Los Angele		57/64261-00-011	07/20/23	\$	25,554,341	\$ -	
Walnut Creek Elementary Contra Cos		57/61812-00-007	07/24/23	\$	2,434,208		
Walnut Creek Elementary Contra Cos		57/61812-00-008	07/24/23	\$	814,031		
Los Angeles Unified Los Angele		57/64733-00-785	07/24/23	\$	1,382,777		
Perris Elementary Riverside	Palms Elementary	57/67199-00-003	07/24/23	\$	968,667		
Perris Elementary Riverside	Good Hope Elementary	57/67199-00-004	07/25/23	\$	857,917	\$ -	
Perris Elementary Riverside	Enchanted Hills Elementary	57/67199-00-005	07/25/23	\$	1,635,165		
Los Angeles Unified Los Angele	·	57/64733-34-018	07/26/23	\$	437,576		
Los Angeles Unified Los Angele		57/64733-42-020	07/27/23	\$	812,007		
Encinitas Union Elementary San Diego	<u>'</u>	57/68080-00-007	07/31/23	\$	1,914,708		
Hueneme Elementary Ventura	Fred L. Williams Elementary	57/72462-00-009	07/31/23	\$	2,630,498		
Hueneme Elementary Ventura	Charles Blackstock Junior High	57/72462-00-010	07/31/23	\$	2,996,966		
Los Angeles Unified Los Angele		57/64733-39-010	08/01/23	\$	14,055,510		
Los Angeles Unified Los Angele		57/64733-00-786	08/02/23	\$	4,683,474		
Hemet Unified Riverside	West Valley High	57/67082-00-014	08/02/23	\$	3,471,924		
Encinitas Union Elementary San Diego		57/68080-00-008	08/02/23	\$	3,454,587		
Encinitas Union Elementary San Diego		57/68080-00-009	08/02/23	\$	532,571		
Fresno Unified Fresno	Columbia Elementary	57/62166-00-149	08/03/23	\$	793,404		
Saugus Union Los Angele		57/64998-00-013	08/03/23	\$	3,266,549		
Sanger Unified Fresno	Lincoln Elementary	57/62414-00-023	08/04/23	\$	1,998,341		
Sanger Unified Fresno	Wilson Elementary	57/62414-00-024	08/04/23	\$	1,587,589		

				OPSC Date	l Est	timated State	Financial	Notification
District	County	Site Name	Application Number	Received		Grant (a)***	Hardship (b)	Occurred**
Los Angeles Unified	Los Angeles	Chatsworth Charter High	57/64733-00-787	08/04/23	\$	3.084.925		
Saddleback Valley Unified	Orange	Foothill Ranch Elementary	57/73635-00-043	08/07/23	\$	12,547,828	•	
Saugus Union	Los Angeles	Rosedell Elementary	57/64998-00-014	08/08/23	\$	2,832,373		
Fowler Unified	Fresno	John Sutter Middle	57/62158-00-008	08/09/23	\$	4,008,267		
Romoland Elementary	Riverside	Harvest Valley Elementary	57/67231-00-004	08/09/23	\$	2,502,566		
Elk Grove Unified	Sacramento	Elk Grove High	57/67314-00-040	08/09/23	\$	6,947,875		
Snowline Joint Unified	San Bernardino	Pinon Mesa Middle	57/73957-00-008	08/14/23	\$	5,696,765		
Los Angeles Unified	Los Angeles	One Hundred Fifty-Sixth Street Elementary	57/64733-33-024	08/16/23	\$	153,984		
Roseville Joint Union High	Placer	Granite Bay High	57/66928-00-008	08/16/23	\$	3,124,732	\$ -	
Sutter Union High	Sutter	Butte View High	57/71449-00-002	08/17/23	\$	82,382	\$ 54,921	
Los Angeles Unified	Los Angeles	Paul Revere Charter Middle	57/64733-21-037	08/18/23	\$	1,320,665		
Monterey Peninsula Unified	Monterey	J. C. Crumpton Elementary	57/66092-00-045	08/18/23	\$	737,296		
Los Angeles Unified	Los Angeles	Venice Senior High	57/64733-00-788	08/23/23	\$	8,494,608		
Lowell Joint	Orange	Rancho-Starbuck Intermediate	57/64766-00-006	08/24/23	\$	6,981,766		
Long Beach Unified	Los Angeles	Birney Elementary	57/64725-00-056	08/25/23	\$	6,173,097		
Liberty Union High	Contra Costa	Liberty High	57/61721-00-006	08/28/23	\$	10,352,277		
Los Angeles Unified	Los Angeles	Millikan Midsite	57/64733-00-789	08/28/23	\$	5,549,744		
Los Angeles Unified	Los Angeles	Belmont Senior High	57/64733-11-016	08/28/23	\$	5,853,097		
Fallbrook Union High	San Diego	Ivy High (Continuation)	57/68122-00-003	08/29/23	\$	1,120,216		
Encinitas Union Elementary	San Diego	Ocean Knoll Elementary	57/68080-00-010	08/30/23	\$	922,570		
Los Angeles Unified	Los Angeles	First Street Elementary	57/64733-00-790	08/31/23	\$	339,185		
Santa Ynez Valley Union High	Santa Barbara	Santa Ynez Valley Union High	57/69328-00-004	08/31/23	\$	2,224,667	·	
Hueneme Elementary	Ventura	Art Haycox Elementary	57/72462-00-011	09/05/23	\$	3,217,155		
Hueneme Elementary	Ventura	Julien Hathaway Elementary	57/72462-00-012	09/05/23	\$	2,712,663		
Hueneme Elementary	Ventura	E. O. Green Junior High	57/72462-00-013	09/05/23	\$	1,485,671		
Hueneme Elementary	Ventura	Ansgar Larsen Elementary	57/72462-00-014	09/05/23	\$	2,204,141		
Hueneme Elementary	Ventura	Parkview Elementary	57/72462-00-015	09/05/23	\$	1,931,062		
Long Beach Unified	Los Angeles	Emerson Parkside Academy	57/64725-00-057	09/06/23	\$	1,299,606		
Kern County Office of Education	Kern	Claude W. Richardson Center	57/10157-00-001	09/08/23	\$	2,203,188		
Castro Valley Unified	Alameda	Stanton Elementary	57/61150-00-039	09/08/23	\$	464,430		
Wheatland Union High	Yuba	Wheatland Union High	57/72769-00-004	09/08/23	\$	3,249,771		
Encinitas Union Elementary	San Diego	La Costa Heights Elementary	57/68080-00-011	09/11/23	\$	4,269,864		
Encinitas Union Elementary	San Diego	Flora Vista Elementary	57/68080-00-012	09/11/23	\$	1,274,904		
Encinitas Union Elementary	San Diego	Mission Estancia Elementary	57/68080-00-013	09/11/23	\$	2,868,523		
Los Angeles Unified	Los Angeles	Hooper Avenue Elementary	57/64733-00-791	09/14/23	\$	3,146,167		
Los Angeles Unified	Los Angeles	John F. Kennedy High	57/64733-00-792	09/14/23	\$	21,141,957		
Compton Unified	Los Angeles	Compton High	57/73437-01-045	09/14/23	\$	819,525		
Pleasanton Unified	Alameda	Henry P. Mohr Elementary	57/75101-00-020	09/15/23	\$	1,049,800		
Pleasanton Unified	Alameda	Walnut Grove Elementary	57/75101-00-021	09/15/23	\$	585,286		
Los Angeles Unified	Los Angeles	Rudecinda Sepulveda Dodson Middle	57/64733-20-026	09/19/23	\$	7,637,674		
Pleasanton Unified	Alameda	Harvest Park Middle	57/75101-00-022	09/19/23	\$	1,262,968		
El Rancho Unified	Los Angeles	El Rancho High	57/64527-00-017	09/20/23	\$	2,417,247		
San Leandro Unified	Alameda	John Muir Middle	57/61291-00-028	09/21/23	\$	431,416		
Templeton Unified	San Luis Obispo	Templeton High	57/68841-00-007	09/25/23	\$	750,950		
Vallejo City Unified	Solano	Annie Pennycook Elementary	57/70581-00-026	09/25/23	\$	476,165		
Vallejo City Unified	Solano	Federal Terrace Elementary	57/70581-00-027	09/25/23	\$	452,945		
Vallejo City Unified	Solano	Johnston Cooper Elementary	57/70581-00-028	09/25/23	\$	1,693,927		
Vallejo City Unified	Solano	Dan Mini Elementary	57/70581-00-029	09/25/23	\$	2,840,893		

				OPSC Date	l Estim	ated State	Financial	Notification
District	County	Site Name	Application Number	Received		ant (a)***	Hardship (b)	Occurred**
Los Angeles Unified	Los Angeles	University High School Charter	57/64733-21-038	09/27/23	\$	3,568,880	\$ -	
Los Angeles Unified	Los Angeles	Grand View Boulevard Elementary	57/64733-00-793	09/29/23	\$	3,083,406	\$ -	
Palm Springs Unified	Riverside	Della S. Lindley Elementary	57/67173-00-014	10/03/23	\$	4,931,233	\$ -	
Los Angeles Unified	Los Angeles	Robert F. Kennedy Elementary	57/64733-00-794	10/04/23	\$	4,301,306		
Ukiah Unified	Mendocino	Pomolita Middle	57/65615-00-011	10/04/23	\$	3,192,858		
Ukiah Unified	Mendocino	South Valley High	57/65615-00-012	10/04/23	\$	1,521,639		
Pierce Joint Unified	Colusa	Pierce High	57/61614-00-010	10/05/23	\$	1,844,997		
Ukiah Unified	Mendocino	Eagle Peak Middle	57/65615-00-013	10/06/23	\$	2,231,715		
Los Angeles Unified	Los Angeles	Downtown Business High	57/64733-00-795	10/11/23	\$	1,872,302		
Red Bluff Union Elementary	Tehama	Jackson Heights Elementary	57/71621-00-003	10/11/23	\$	2,333,183		
Red Bluff Union Elementary	Tehama	William M. Metteer Elementary	57/71621-00-004	10/11/23	\$	1,298,530	\$ -	
Red Bluff Union Elementary	Tehama	Vista Preparatory Academy	57/71621-00-005	10/11/23	\$	3,055,438		
Temecula Valley Unified	Riverside	Chaparral High	57/75192-00-022	10/13/23	\$	9,321,701		
Val Verde Unified	Riverside	Vista Verde Middle	57/75242-00-014	10/13/23	\$	1,437,270	\$ -	
Novato Unified	Marin	Novato High	57/65417-00-031	10/16/23	\$	600,562		
Novato Unified	Marin	Lu Sutton Elementary	57/65417-00-031	10/16/23	\$	396,046		
					\$			
Los Angeles Unified	Los Angeles	Sunland Elementary	57/64733-00-796	10/18/23 10/18/23		1,149,668 1,359,206		
Greenfield Union Elementary	Monterey	Oak Avenue Elementary	57/66035-00-006		\$			
Martinez Unified	Contra Costa	John Swett Elementary	57/61739-00-013	10/19/23	\$	1,570,807		
Fontana Unified	San Bernardino	Sequoia Middle	57/67710-00-029	10/19/23	\$	1,761,468		
Beverly Hills Unified	Los Angeles	Beverly Hills High	57/64311-00-008	10/20/23	\$	590,432		
Chico Unified	Butte	McManus (John A.) Elementary	57/61424-00-012	10/23/23	\$	3,544,236		
Beverly Hills Unified	Los Angeles	Beverly Vista Middle	57/64311-00-009	10/26/23	\$	1,236,723		
Los Angeles Unified	Los Angeles	Paseo del Rey Fundamental	57/64733-42-021	10/26/23	\$	1,896,897		
Santa Rosa High	Sonoma	Santa Rosa High	57/70920-00-015	10/27/23	\$	3,909,074	- \$	
Saucelito Elementary	Tulare	Saucelito Elementary	57/72108-00-001	10/27/23	\$	61,164	\$ 40,776	
Alameda Unified	Alameda	Amelia Earhart Elementary	57/61119-00-026	10/30/23	\$	844,135		
Azusa Unified	Los Angeles	Center Middle	57/64279-00-031	10/30/23	\$	2,378,515		
Fountain Valley Elementary	Orange	Plavan (Urbain H.) Elementary	57/66498-00-022	10/30/23	\$	1,981,595	\$ -	
Santa Rosa Elementary	Sonoma	Brook Hill Elementary	57/70912-00-012	10/30/23	\$	1,166,636	\$ -	
Los Angeles Unified	Los Angeles	Griffith Junior High School Magnet	57/64733-00-797	10/31/23	\$	802,408	\$ -	
Fresno Unified	Fresno	Yosemite Middle	57/62166-00-150	11/06/23	\$	2,442,457	\$ -	
El Rancho Unified	Los Angeles	Rio Vista Elementary	57/64527-00-018	11/08/23	\$	416,644	\$ -	
Lynwood Unified	Los Angeles	Rosa Parks Elementary	57/64774-00-018	11/08/23	\$	695,448	\$ -	
Lynwood Unified	Los Angeles	Mark Twain Elementary	57/64774-00-019	11/08/23	\$	1,066,904	\$ -	
El Rancho Unified	Los Angeles	North Park Academy of the Arts	57/64527-00-019	11/09/23	\$	1,757,869		
Los Angeles Unified	Los Angeles	Taft Charter High	57/64733-00-798	11/09/23		15,964,764		
Los Angeles Unified	Los Angeles	Woodlake Avenue Elementary	57/64733-00-799	11/09/23	\$	2,695,889		
Santa Ana Unified	Orange	Jefferson Elementary	57/66670-00-070	11/09/23	\$	1,805,345		
Los Angeles Unified	Los Angeles	Balboa Gifted/High Ability Magnet Elementary	57/64733-00-800	11/13/23	\$	894,338		
Benicia Unified	Solano	Benicia High	57/70524-00-023	11/14/23	\$	3,516,129		
El Rancho Unified	Los Angeles	Rivera Middle	57/64527-00-020	11/15/23	\$	1,994,551		
Mill Valley Elementary	Marin	Strawberry Point Elementary	57/65391-00-010	11/16/23	\$	734,372		
Moreno Valley Unified	Riverside	Valley View High	57/67124-00-030	11/16/23		25,711,427		
		Box Springs Elementary			\$			
Moreno Valley Unified	Riverside		57/67124-00-031	11/16/23		184,697		
Moreno Valley Unified	Riverside	Sugar Hill Elementary	57/67124-00-032	11/16/23	\$	4,445,489		
Santa Rosa High	Sonoma	Maria Carrillo High	57/70920-00-016	11/16/23	\$	4,961,408		
Pleasanton Unified	Alameda	Donlon Elementary	57/75101-00-023	11/16/23	\$	832,752	- \$	

				OPSC Date	Es	stimated State	Financial	Notification
District	County	Site Name	Application Number	Received		Grant (a)***	Hardship (b)	Occurred**
Pleasanton Unified	Alameda	Harvest Park Middle	57/75101-00-024	11/16/23	\$	462,792		
Los Angeles Unified	Los Angeles	Andasol Avenue Elementary	57/64733-00-801	11/17/23	\$	962,271	\$ -	
Siskiyou Union High	Siskiyou	Mount Shasta High	57/70466-00-004	11/20/23	\$	1,141,342	\$ -	
Siskiyou Union High	Siskiyou	Weed High	57/70466-00-005	11/20/23	\$	1,154,394	\$ -	
Los Angeles Unified	Los Angeles	Fair Avenue Elementary	57/64733-22-016	11/21/23	\$	1,803,265	\$ -	
Lynwood Unified	Los Angeles	Janie P. Abbott Elementary	57/64774-00-020	11/21/23	\$	1,174,953	\$ -	
Lynwood Unified	Los Angeles	Will Rogers Elementary	57/64774-00-021	11/21/23	\$	2,875,684	\$ -	
El Rancho Unified	Los Angeles	Valencia Academy of the Arts	57/64527-00-021	11/22/23	\$	833,288	\$ -	
Los Angeles Unified	Los Angeles	Thomas Starr King Middle School Film and Media I	57/64733-00-802	11/22/23	\$	2,382,521		
Los Angeles Unified	Los Angeles	Second Street Elementary	57/64733-00-803	11/28/23	\$	636,900	\$ -	
Anaheim Union High	Orange	Orangeview Junior High	57/66431-07-002	11/29/23	\$	7,413,986		
Mt. Diablo Unified	Contra Costa	Ayers Elementary	57/61754-00-097	11/30/23	\$	547,893		
Mt. Diablo Unified	Contra Costa	Seguoia Elementary	57/61754-00-098	11/30/23	\$	133,683		
Mt. Diablo Unified	Contra Costa	Sun Terrace Elementary	57/61754-00-099	11/30/23	\$	549,138		
Mt. Diablo Unified	Contra Costa	Valley View Middle	57/61754-00-100	11/30/23	\$	270,227		
Anaheim Union High	Orange	Cypress High	57/66431-08-001	12/06/23	\$	6,930,180		
Los Angeles Unified	Los Angeles	Albion Street Elementary	57/64733-00-804	12/07/23	\$	1,288,082		
San Lorenzo Valley Unified	Santa Cruz	SLVUSD Charter	57/69807-00-005	12/08/23	\$	800,489		
Millville Elementary	Shasta	Millville Elementary	57/70052-00-004	12/08/23	\$	8,875		
Fontana Unified	San Bernardino	Oleander Elementary	57/67710-00-030	12/11/23	\$	1,241,353		
Alhambra Unified	Los Angeles	Garfield Elementary	57/75713-00-037	12/12/23	\$	5,425,980		
Hueneme Elementary	Ventura	Sunkist Elementary	57/72462-00-016	12/13/23	\$	1,965,916		
Hueneme Elementary	Ventura	Hollywood Beach Elementary	57/72462-00-017	12/13/23	\$	714,248		
West Contra Costa Unified	Contra Costa	Lake Elementary	57/61796-00-056	12/14/23	\$	3,027,337		
West Contra Costa Unified West Contra Costa Unified	Contra Costa	Hercules High	57/61796-00-057	12/14/23	\$	2,397,009	\$ -	
West Contra Costa Unified	Contra Costa	Hercules Middle	57/61796-00-058	12/14/23	\$	2,512,365	\$ -	
Tehama County Department of Education		Gerber Elementary	57/10520-00-001	12/15/23	\$	130,923		
Palo Alto Unified	Santa Clara	Palo Verde Elementary	57/69641-00-034	12/20/23	\$	732,592		
Palo Alto Unified	Santa Clara	Ellen Fletcher Middle	57/69641-00-035	12/20/23	\$	1,113,846		
Colton Joint Unified	San Bernardino	Terrace Hills Middle	57/67686-00-028	12/26/23	\$	2,877,321		
Capistrano Unified	Orange	Dana Hills High	57/66464-00-029	01/02/24	\$	13,307,712		
Hueneme Elementary	Ventura	Richard Bard Elementary	57/72462-00-018	01/03/24	\$	992,010		
Fremont Union High	Santa Clara	Homestead High	57/69468-00-020	01/03/24	\$	3,071,357		
Temecula Valley Unified	Riverside	Chaparral High	57/75192-00-023	01/09/24	\$	5,415,464		
Murrieta Valley Unified	Riverside	Avaxat Elementary	57/75200-00-013	01/09/24	\$	633.127		
Murrieta Valley Unified	Riverside	Alta Murrieta Elementary	57/75200-00-013	01/12/24	\$	1,139,604	*	
Vacaville Unified	Solano	Alamo Elementary	57/70573-00-020	01/15/24	\$	3,297,274		
Los Angeles Unified	Los Angeles	Thomas Starr King Middle School Film and Media I	57/64733-00-805	01/15/24	\$	2,366,078		
Los Angeles Unified	Los Angeles	Alexandria Avenue Elementary	57/64733-00-806	01/16/24	\$	953,663		
Delphic Elementary	Siskiyou	Delphic Elementary	57/70227-00-001	01/16/24	\$	45,645		
		Norwood Street Elementary	57/64733-00-807	01/10/24	\$	4,762,209		
Los Angeles Unified Middletown Unified	Los Angeles Lake	Coyote Valley Elementary	57/64055-00-004	01/17/24	\$			
Waterford Unified			57/75572-00-007	01/18/24	\$	1,390,315 4,013,253		
	Stanislaus	Richard M. Moon Primary			-			
Flournoy Union Elementary	Tehama	Flournoy Elementary	57/71530-00-001	01/22/24	\$	41,763		
Fresno Unified	Fresno	Addams Elementary	57/62166-00-151	01/25/24	\$	1,505,136	\$ -	
Newman-Crows Landing Unified	Stanislaus	Orestimba High	57/73601-00-005	01/25/24	\$	1,432,425	\$ -	
Los Angeles Unified	Los Angeles	Annandale Elementary	57/64733-00-808	01/26/24	\$	1,473,555		
Fremont Unified	Alameda	William Hopkins Junior High	57/61176-00-057	01/29/24	\$	1,017,944	\$ -	

Chula Vista Elementary					OPSC Date	Es	stimated State	Financial	Notification
Chuls Vista Elementary	District			Application Number			Grant (a)***	Hardship (b)	Occurred**
Mammoth Unified	Chula Vista Elementary			57/68023-00-021		\$			
Red Bluff Union Elementary	Chula Vista Elementary	San Diego	Vista Square Elementary	57/68023-00-022		\$	2,233,053	\$ -	
Red Bluff Union Elementary		Mono			01/31/24	\$			
Red Bliff Union Elementary Tehana Jackson Heights Elementary 57771621-00-008 2020124 \$ 1,086,504 \$ - Los Angeles Unified Cresno Elementary 5777677-00-005 2020124 \$ 1,086,504 \$ - Los Angeles Unified Los Angeles Emerson (Ralph Waldo) Junior M 5778773-21-039 2020524 \$ 6.658,638 \$ - Alhambra Unified Los Angeles Mark Keppel High 57778713-00-005 2020524 \$ 6.658,638 \$ - Alhambra Unified Los Angeles Mark Keppel High 57778713-00-008 2020524 \$ 1.886,638 \$ - Alhambra Unified Los Angeles Alhambra High 5778713-00-008 2020524 \$ 1.886,612 \$ - Alhambra Unified Alameda Alameda Alameda Glassbrook Elementary 57761192-00-010 2020724 \$ 3.079,636 \$ - Alayward Unified Alameda Glassbrook Elementary 57761192-00-011 2020727 \$ 3.074,191 \$ - Hayward Unified Alameda Alameda Marin Luther King, Jr. Middle 57761192-00-011 2020724 \$ 3.693,003 \$ - Hayward Unified Alameda Alameda Tyrrell Elementary 57761192-00-013 2020724 \$ 3.693,003 \$ - Hayward Unified Alameda Alameda Hayward High 57761192-00-013 2020724 \$ 3.693,003 \$ - Hayward Unified Alameda Hayward High 57761192-00-013 2020724 \$ 1,581,567 \$ - Hayward Unified Alameda Alameda Hayward High 57761192-00-010 2020724 \$ 1,581,567 \$ - Hayward Unified Alameda Alameda Cesar Chavez Middle 57761192-00-017 2020724 \$ 1,581,567 \$ - Hayward Unified Alameda Cesar Chavez Middle 57761192-00-017 2020724 \$ 1,581,567 \$ - Hayward Unified Alameda Glassbrook Cesar Chavez Middle 57761192-00-017 2020724 \$ 1,587,678 \$ - Hayward Unified Alameda Eden Garden Elementary 57761192-00-018 2020724 \$ 3,686,822 \$ - Hayward Unified Alameda Eden Garden Elementary 57761192-00-019 2020724 \$ 3,686,822 \$ - Hayward Unified Alameda Eden Garden Elementary 57761192-00-019 2020724 \$ 3,686,822 \$ - Hayward Unified Alameda El	Red Bluff Union Elementary	Tehama	Vista Preparatory Academy	57/71621-00-006	02/01/24	\$	4,316,865	\$ -	
Washington Unified	Red Bluff Union Elementary	Tehama		57/71621-00-007	02/01/24	\$	3,220,508	\$ -	
Los Angeles Unified	Red Bluff Union Elementary	Tehama	Jackson Heights Elementary	57/71621-00-008	02/01/24	\$			
Snowline Joint Unified San Bernardino Phelan Elementary 577/3957-90-005 20/05/24 \$ 6.686,838 \$. Alhambra Unified Los Angeles Mark Keppel High 577/513-00-038 20/05/24 \$ 13,898,152 \$. Alhambra Unified Los Angeles Alhambra High 577/513-00-039 20/05/24 \$ 13,898,152 \$. Hayward Unified Alameda Fairwew Elementary 577/61192-00-011 20/07/24 \$ 3,074,191 \$. Hayward Unified Alameda Glassbrook Elementary 57/61192-00-011 20/07/24 \$ 3,024,191 \$. Hayward Unified Alameda Martin Luther King, 17. Middle 57/61192-00-012 20/07/24 \$ 3,639,030 \$. Hayward Unified Alameda Park Elementary 57/61192-00-013 20/07/24 \$ 3,639,030 \$. Hayward Unified Alameda Park Elementary 57/61192-00-014 20/07/24 \$ 3,639,030 \$. Hayward Unified Alameda Park Elementary 57/61192-00-015 20/07/24 \$ 3,639,030 \$. Hayward Unified Alameda Hayward High 57/61192-00-015 20/07/24 \$ 15,819,567 \$. Hayward Unified Alameda Hayward High 57/61192-00-016 20/07/24 \$ 15,819,567 \$. Hayward Unified Alameda Eldridge Elementary 57/61192-00-016 20/07/24 \$ 1,807,505 \$. Hayward Unified Alameda Casar Chavez Middle 57/61192-00-017 20/07/24 \$ 1,807,505 \$. Hayward Unified Alameda Southqate Elementary 57/61192-00-019 20/07/24 \$ 3,898,272 \$. Hayward Unified Alameda Eddridge Elementary 57/61192-00-019 20/07/24 \$ 3,898,272 \$. Hayward Unified Alameda Eddridge Elementary 57/61192-00-019 20/07/24 \$ 3,898,272 \$. Hayward Unified Alameda Eddridge Elementary 57/61192-00-019 20/07/24 \$ 3,898,272 \$. Hayward Unified Alameda Eddridge Elementary 57/61192-00-019 20/07/24 \$ 3,898,272 \$. Hayward Unified Alameda Southqate Elementary 57/61192-00-020 20/07/24 \$ 3,898,272 \$. Hayward Unified Alameda Eddridge Elementary 57/61192-00-020 20/07/24 \$ 3,698,682 \$. Los Angeles Unified	Washington Unified	Fresno	West Fresno Elementary	57/76778-00-005	02/01/24	\$	1,068,504	\$ -	
Alhambra Unified	Los Angeles Unified	Los Angeles		57/64733-21-039		\$			
Alhambra Unified	Snowline Joint Unified	San Bernardino	Phelan Elementary	57/73957-00-005	02/05/24	\$	6,658,638	\$ -	
Hayward Unified Alameda Gairview Elementary 576/1192.00-010 02/07/24 \$ 3,324,810 \$ - Hayward Unified Alameda Martin Luther King, Jr. Middle 576/1192.00-012 02/07/24 \$ 3,024,910 \$ - Hayward Unified Alameda Martin Luther King, Jr. Middle 576/1192.00-013 02/07/24 \$ 3,639,300 \$ - Hayward Unified Alameda Park Elementary 576/1192.00-014 02/07/24 \$ 3,639,300 \$ - Hayward Unified Alameda Park Elementary 576/1192.00-014 02/07/24 \$ 3,639,300 \$ - Hayward Unified Alameda Park Elementary 576/1192.00-016 02/07/24 \$ 15,819,567 \$ - Hayward Unified Alameda Fernyson High 576/1192.00-016 02/07/24 \$ 12,937,700 \$ - Hayward Unified Alameda Elifidge Elementary 576/1192.00-016 02/07/24 \$ 12,937,700 \$ - Hayward Unified Alameda Elifidge Elementary 576/1192.00-017 02/07/24 \$ 13,807,505 \$ - Hayward Unified Alameda Elifidge Elementary 576/1192.00-017 02/07/24 \$ 3,246,511 \$ - Hayward Unified Alameda Southgate Elementary 576/1192.00-019 02/07/24 \$ 3,088,272 \$ - Hayward Unified Alameda Russ Elementary 576/1192.00-019 02/07/24 \$ 3,088,272 \$ - Hayward Unified Alameda Russ Elementary 576/1192.00-019 02/07/24 \$ 3,088,272 \$ - Hayward Unified Alameda Russ Elementary 576/1192.00-002 02/07/24 \$ 3,088,272 \$ - Hayward Unified Alameda Russ Elementary 576/1192.00-002 02/07/24 \$ 3,088,272 \$ - Hayward Unified Alameda Brenkwitz High 576/1192.00-002 02/07/24 \$ 4,096,066 \$ - Hayward Unified Alameda Brenkwitz High 576/1192.00-002 02/07/24 \$ 1,587,781 \$ - Hayward Unified Alameda Brenkwitz High 576/1192.00-008 02/07/24 \$ 1,587,781 \$ - Hayward Unified Alameda Brenkwitz High 576/1192.00-008 02/07/24 \$ 1,587,781 \$ - Hayward Unified Alameda Brenkwitz High 576/1192.00-008 02/07/24 \$ 1,587,781 \$ - Hayward Unified Alameda Brenkwitz High 576/1192.00-009 02/08/24 \$ 1,587,900 \$ - Ha	Alhambra Unified	Los Angeles	Mark Keppel High	57/75713-00-038	02/05/24	\$	3,759,536	\$ -	
Hayward Unified	Alhambra Unified	Los Angeles	Alhambra High	57/75713-00-039	02/05/24	\$	13,898,152	\$ -	
Hayward Unified Alameda Martin Luther King, Jr. Middle 57/61192-00-012 02/07/24 \$.4,814.850 \$.	Hayward Unified	Alameda	Fairview Elementary	57/61192-00-010	02/07/24	\$	3,374,810	\$ -	
Hayward Unified Alameda Tyrrell Elementary 57/61192-00-013 02/07/24 \$ 3,639.030 \$	Hayward Unified	Alameda	Glassbrook Elementary	57/61192-00-011	02/07/24	\$	3,024,191	\$ -	
Hayward Unified Alameda Tyrrell Elementary 57/61192-00-013 02/07/24 \$ 3,639.030 \$	Hayward Unified	Alameda	Martin Luther King, Jr. Middle	57/61192-00-012	02/07/24	\$	4,514,850	\$ -	
Hayward Unified		Alameda		57/61192-00-013	02/07/24	\$			
Hayward Unified		Alameda				\$			
Hayward Unified									
Hayward Unified	Havward Unified	Alameda		57/61192-00-016		\$			
Hayward Unified						_			
Hayward Unified									
Hayward Unified		Alameda	Southgate Elementary	57/61192-00-019		\$			
Hayward Unified		Alameda			02/07/24	_			
Halyward Unified	•								
Los Angeles Unified									
Anderson Valley Unified Mendocino Anderson Valley Junior-Senior High 57/65540-00-005 02/07/24 \$ 600,372 \$ -	·								
Hayward Unified						-			
Hayward Unified									
Hayward Unified	•	Alameda		57/61192-00-008	02/08/24	\$			
Los Angeles Unified						-			
Los Angeles Unified						-			
Castle Rock Union Elementary Shasta Castle Rock Elementary 57/69922-00-002 02/08/24 \$ 75,539 \$ 50,359 Visalia Unified Tulare Redwood High 57/72256-00-039 02/08/24 \$ 5,255,670 \$ - Campbell Union High Santa Clara Westmont High 57/69401-00-027 02/09/24 \$ 965,178 \$ - Lynwood Unified Los Angeles Washington Elementary 57/65151-00-003 02/14/24 \$ 1,721,061 \$ - Wilsona Elementary Los Angeles Vista San Gabriel Elementary 57/65151-00-003 02/15/24 \$ 987,711 \$ - Tulare City Tulare Maple Elementary 57/72231-00-008 02/15/24 \$ 987,711 \$ - Fontana Unified San Bernardino Palmetto Elementary 57/67710-00-031 02/21/24 \$ 1,548,431 \$ - El Rancho Unified Los Angeles Birney Tech Academy 57/667710-00-022 02/23/24 \$ 225,131 \$ - Vacaville Unified Orange Robinson Elementary 57/7635-00-042 02/27/24 \$ 6,088,356 \$ - <t< td=""><td></td><td></td><td></td><td></td><td></td><td></td><td></td><td></td><td></td></t<>									
Visalia Unified Tulare Redwood High 57/72256-00-039 02/08/24 \$ 5,255,670 \$ - Campbell Union High Santa Clara Westmont High 57/69401-00-027 02/09/24 \$ 965,178 \$ - Lynwood Unified Los Angeles Washington Elementary 57/64774-00-022 02/14/24 \$ 1,721,061 \$ - Lynwood Unified Los Angeles Vista San Gabriel Elementary 57/65151-00-003 02/15/24 \$ 4,656,489 \$ - Lyndroid \$ - Lyndroid						-			
Campbell Union High Santa Clara Westmont High 57/69401-00-027 02/09/24 \$ 965,178 \$ - Lynwood Unified Los Angeles Washington Elementary 57/64774-00-022 02/14/24 \$ 1,721,061 \$ - Wilsona Elementary Los Angeles Vista San Gabriel Elementary 57/65151-00-003 02/15/24 \$ 4,656,489 \$ - Tulare City Tulare Maple Elementary 57/72231-00-008 02/15/24 \$ 987,711 \$ - Fontana Unified San Bernardino Palmetto Elementary 57/67710-00-031 02/21/24 \$ 1,548,431 \$ - El Rancho Unified Los Angeles Birney Tech Academy 57/64527-00-022 02/23/24 \$ 225,131 \$ - Saddleback Valley Unified Orange Robinson Elementary 57/73635-00-044 02/23/24 \$ 6,088,356 \$ - Vacaville Unified Solano Sierra Vista Elementary 57/70573-00-021 02/27/24 \$ 1,212,050 \$ - Pittsburg Unified Contra Costa Parkside Elementary 57/61788-00-015 03/04/24 \$ 3,885,927 \$ -									
Lynwood Unified						_			
Wilsona Elementary Los Angeles Vista San Gabriel Elementary 57/65151-00-003 02/15/24 \$ 4,656,489 \$ - Tulare City Tulare Maple Elementary 57/72231-00-008 02/15/24 \$ 987,711 \$ - Fontana Unified San Bernardino Palmetto Elementary 57/67710-00-031 02/21/24 \$ 1,548,431 \$ - El Rancho Unified Los Angeles Birney Tech Academy 57/64527-00-022 02/23/24 \$ 225,131 \$ - Saddleback Valley Unified Orange Robinson Elementary 57/73635-00-044 02/23/24 \$ 6,088,356 \$ - Vacaville Unified Solano Sierra Vista Elementary 57/70573-00-021 02/27/24 \$ 1,212,050 \$ - Pittsburg Unified Contra Costa Parkside Elementary 57/61788-00-015 03/04/24 \$ 3,885,927 \$ - Pittsburg Unified Contra Costa Pittsburg Senior High 57/61788-00-015 03/04/24 \$ 3,885,927 \$ - Pittsburg Unified Contra Costa Pittsburg Senior High 57/761788-00-016 03/04/24 \$ 3,496,268 <td< td=""><td></td><td></td><td></td><td></td><td></td><td></td><td></td><td></td><td></td></td<>									
Tulare City Tulare Maple Elementary 57/72231-00-008 02/15/24 \$ 987,711 \$ - Fontana Unified San Bernardino Palmetto Elementary 57/67710-00-031 02/21/24 \$ 1,548,431 \$ - El Rancho Unified Los Angeles Birney Tech Academy 57/64527-00-022 02/23/24 \$ 225,131 \$ - Saddleback Valley Unified Orange Robinson Elementary 57/73635-00-044 02/23/24 \$ 6,088,356 \$ - Vacaville Unified Solano Sierra Vista Elementary 57/70573-00-021 02/27/24 \$ 1,212,050 \$ - Pittsburg Unified Contra Costa Parkside Elementary 57/61788-00-015 03/04/24 \$ 3,885,927 \$ - Pittsburg Unified Contra Costa Pittsburg Senior High 57/61788-00-016 03/04/24 \$ 39,357,439 \$ - Yreka Union High Siskiyou Yreka High 57/70516-00-005 03/05/24 \$ 3,496,268 \$ - Tulare City Tulare Garden Elementary 57/70516-00-005 03/06/24 \$ 1,020,315 \$ - <t< td=""><td>Wilsona Elementary</td><td></td><td></td><td>57/65151-00-003</td><td>02/15/24</td><td>\$</td><td></td><td></td><td></td></t<>	Wilsona Elementary			57/65151-00-003	02/15/24	\$			
Fontana Unified San Bernardino Palmetto Elementary 57/67710-00-031 02/21/24 \$ 1,548,431 \$ - EI Rancho Unified Los Angeles Birney Tech Academy 57/64527-00-022 02/23/24 \$ 225,131 \$ - Saddleback Valley Unified Orange Robinson Elementary 57/73635-00-044 02/23/24 \$ 6,088,356 \$ - Vacaville Unified Solano Sierra Vista Elementary 57/70573-00-021 02/27/24 \$ 1,212,050 \$ - Pittsburg Unified Contra Costa Parkside Elementary 57/61788-00-015 03/04/24 \$ 3,885,927 \$ - Pittsburg Unified Contra Costa Pittsburg Senior High 57/61788-00-016 03/04/24 \$ 39,357,439 \$ - Yreka Union High Siskiyou Yreka High 57/70516-00-005 03/05/24 \$ 3,496,268 \$ - Tulare City Tulare Garden Elementary 57/72231-00-009 03/06/24 \$ 1,020,315 \$ - Saint Helena Unified Napa Saint Helena Primary 57/66290-00-005 03/07/24 \$ 537,701 \$ -			<u>, </u>			-			
El Rancho Unified Los Angeles Birney Tech Academy 57/64527-00-022 02/23/24 \$ 225,131 \$ - Saddleback Valley Unified Orange Robinson Elementary 57/73635-00-044 02/23/24 \$ 6,088,356 \$ - Vacaville Unified Solano Sierra Vista Elementary 57/70573-00-021 02/27/24 \$ 1,212,050 \$ - Pittsburg Unified Contra Costa Parkside Elementary 57/61788-00-015 03/04/24 \$ 3,885,927 \$ - Pittsburg Unified Contra Costa Pittsburg Senior High 57/61788-00-016 03/04/24 \$ 39,357,439 \$ - Yreka Union High Siskiyou Yreka High 57/70516-00-005 03/05/24 \$ 3,496,268 \$ - Tulare City Tulare Garden Elementary 57/72231-00-009 03/06/24 \$ 1,020,315 \$ - Saint Helena Unified Napa Saint Helena Primary 57/66290-00-005 03/07/24 \$ 537,701 \$ - Val Verde Unified Riverside Mead Valley Elementary 57/75242-00-016 03/12/24 \$ 557,508 \$ -									
Saddleback Valley Unified Orange Robinson Elementary 57/73635-00-044 02/23/24 \$ 6,088,356 \$ - Vacaville Unified Solano Sierra Vista Elementary 57/70573-00-021 02/27/24 \$ 1,212,050 \$ - Pittsburg Unified Contra Costa Parkside Elementary 57/61788-00-015 03/04/24 \$ 3,885,927 \$ - Pittsburg Unified Contra Costa Pittsburg Senior High 57/61788-00-016 03/04/24 \$ 39,357,439 \$ - Yreka Union High Siskiyou Yreka High 57/70516-00-005 03/05/24 \$ 3,496,268 \$ - Tulare City Tulare Garden Elementary 57/72231-00-009 03/06/24 \$ 1,020,315 \$ - Saint Helena Unified Napa Saint Helena Primary 57/66290-00-005 03/07/24 \$ 537,701 \$ - Val Verde Unified Riverside Mead Valley Elementary 57/75242-00-016 03/12/24 \$ 557,508 \$ -									
Vacaville Unified Solano Sierra Vista Elementary 57/70573-00-021 02/27/24 \$ 1,212,050 \$ - Pittsburg Unified Contra Costa Parkside Elementary 57/61788-00-015 03/04/24 \$ 3,885,927 \$ - Pittsburg Unified Contra Costa Pittsburg Senior High 57/61788-00-016 03/04/24 \$ 39,357,439 \$ - Yreka Union High Siskiyou Yreka High 57/70516-00-005 03/05/24 \$ 3,496,268 \$ - Tulare City Tulare Garden Elementary 57/72231-00-009 03/06/24 \$ 1,020,315 \$ - Saint Helena Unified Napa Saint Helena Primary 57/66290-00-005 03/07/24 \$ 537,701 \$ - Val Verde Unified Riverside Mead Valley Elementary 57/75242-00-016 03/12/24 \$ 557,508 \$ -									
Pittsburg Unified Contra Costa Parkside Elementary 57/61788-00-015 03/04/24 \$ 3,885,927 \$ - Pittsburg Unified Contra Costa Pittsburg Senior High 57/61788-00-016 03/04/24 \$ 39,357,439 \$ - Yreka Union High Siskiyou Yreka High 57/70516-00-005 03/05/24 \$ 3,496,268 \$ - Tulare City Tulare Garden Elementary 57/72231-00-009 03/06/24 \$ 1,020,315 \$ - Saint Helena Unified Napa Saint Helena Primary 57/66290-00-005 03/07/24 \$ 537,701 \$ - Val Verde Unified Riverside Mead Valley Elementary 57/75242-00-016 03/12/24 \$ 557,508 \$ -									
Pittsburg Unified Contra Costa Pittsburg Senior High 57/61788-00-016 03/04/24 \$ 39,357,439 \$ - Yreka Union High Siskiyou Yreka High 57/70516-00-005 03/05/24 \$ 3,496,268 \$ - Tulare City Tulare Garden Elementary 57/72231-00-009 03/06/24 \$ 1,020,315 \$ - Saint Helena Unified Napa Saint Helena Primary 57/66290-00-005 03/07/24 \$ 537,701 \$ - Val Verde Unified Riverside Mead Valley Elementary 57/75242-00-016 03/12/24 \$ 557,508 \$ -						_			
Yreka Union High Siskiyou Yreka High 57/70516-00-005 03/05/24 \$ 3,496,268 \$ - Tulare City Tulare Garden Elementary 57/72231-00-009 03/06/24 \$ 1,020,315 \$ - Saint Helena Unified Napa Saint Helena Primary 57/66290-00-005 03/07/24 \$ 537,701 \$ - Val Verde Unified Riverside Mead Valley Elementary 57/75242-00-016 03/12/24 \$ 557,508 \$ -									
Tulare City Tulare Garden Elementary 57/72231-00-009 03/06/24 \$ 1,020,315 \$ - Saint Helena Unified Napa Saint Helena Primary 57/66290-00-005 03/07/24 \$ 537,701 \$ - Val Verde Unified Riverside Mead Valley Elementary 57/75242-00-016 03/12/24 \$ 557,508 \$ -						-			
Saint Helena Unified Napa Saint Helena Primary 57/66290-00-005 03/07/24 \$ 537,701 \$ - Val Verde Unified Riverside Mead Valley Elementary 57/75242-00-016 03/12/24 \$ 557,508 \$ -						-			
Val Verde Unified Riverside Mead Valley Elementary 57/75242-00-016 03/12/24 \$ 557,508 \$ -									
IVal Verde Unitied IRiverside I Lomas Rivera Middle 1 57/75242-00-017 03/12/24 \$ 1 373 397 \$ -	Val Verde Unified	Riverside	Tomas Rivera Middle	57/75242-00-017		\$	1,373,397		

				OPSC Date	Es	stimated State	Financial	Notification
District	County	Site Name	Application Number	Received		Grant (a)***	Hardship (b)	Occurred**
San Bernardino City Unified	San Bernardino	Sierra High	57/67876-00-123		\$	4,096,904		
Sausalito Marin City	Marin	Martin Luther King, Jr., Academy	57/65474-00-002	03/14/24	\$	988,217		
Albany City Unified	Alameda	Cornell Elementary	57/61127-00-008	03/15/24	\$	1,734,546		
Wilsona Elementary	Los Angeles	Challenger Middle	57/65151-00-004	03/20/24	\$	6,682,198		
Moreno Valley Unified	Riverside	Canyon Springs High	57/67124-00-033	03/21/24	\$	7,131,205		
New Haven Unified	Alameda	Hillview Crest Elementary	57/61242-00-010	03/22/24	\$	2,934,869		
Palm Springs Unified	Riverside	Nellie N. Coffman Middle	57/67173-00-015	03/22/24	\$	1,767,322	\$ -	
Manteca Unified	San Joaquin	Neil Hafley Elementary	57/68593-00-017	03/25/24	\$	921,677		
El Monte Union High	Los Angeles	El Monte High	57/64519-00-006	03/26/24	\$	3,503,780		
Lawndale Elementary	Los Angeles	Will Rogers Middle	57/64691-00-018	03/26/24	\$	3,504,719		
Hemet Unified	Riverside	West Valley High	57/67082-00-015	03/27/24	\$	1,077,493	\$ -	
Hemet Unified	Riverside	Hemet High	57/67082-00-016	03/27/24	\$	3,553,024		
Greenfield Union	Kern	Greenfield Middle	57/63503-00-012	03/28/24	\$	2,673,425	\$ 1,782,283	
Jefferson Union High	San Mateo	Oceana High	57/68924-00-010	03/28/24	\$	374,506	\$ -	
Napa Valley Unified	Napa	American Canyon Middle	57/66266-00-044	03/29/24	\$	4,071,676	\$ -	
Folsom-Cordova Unified	Sacramento	Folsom Middle	57/67330-21-010	04/01/24	\$	9,915,860	\$ -	
Kings County Office of Education	Kings	Lincoln Elementary	57/10165-00-004	04/02/24	\$	80,380		
Saugus Union	Los Angeles	Cedarcreek Elementary	57/64998-00-015	04/02/24	\$	1,633,732		
Ducor Union Elementary	Tulare	Ducor Union Elementary	57/71894-00-002	04/02/24	\$	223,634		
Konocti Unified	Lake	Obsidian Middle	57/64022-00-018	04/05/24	\$	873,339		
Acalanes Union High	Contra Costa	Las Lomas High	57/61630-00-008	04/08/24	\$	2,661,903		
Acalanes Union High	Contra Costa	Miramonte High	57/61630-00-009	04/08/24	\$	1,459,851		
Kings County Office of Education	Kings	Armona Elementary	57/10165-00-005	04/09/24	\$	22,966		
Lynwood Unified	Los Angeles	Lindbergh Elementary	57/64774-00-023	04/11/24	\$	1,409,398		
Long Beach Unified	Los Angeles	Avalon K-12	57/64725-00-058	04/12/24	\$	3,601,143		
Saint Helena Unified	Napa	Robert Louis Stevenson Intermediate	57/66290-00-006	04/12/24	\$	3,329,611		
Semitropic Elementary	Kern	Semitropic Elementary	57/63768-00-002	04/15/24	\$	30.058		
Beverly Hills Unified	Los Angeles	Beverly Vista Middle	57/64311-00-010	04/15/24	\$	3,508,908		
Anaheim Union High	Orange	Western High	57/66431-07-003	04/15/24	\$	5,170,035		
Manteca Unified	San Joaquin	Sierra High	57/68593-00-018	04/15/24	\$	875,945		
Manteca Unified	San Joaquin	McParland (George) Elementary	57/68593-00-019	04/16/24	\$	6,438,816		
Hayward Unified	Alameda	Bret Harte Middle	57/61192-00-023	04/17/24	\$	3,670,848		
Hayward Unified	Alameda	Longwood Elementary	57/61192-00-024	04/17/24	\$	3,394,240		
Hayward Unified	Alameda	Palma Ceia Elementary	57/61192-00-025	04/17/24	\$	3,056,092		
Durham Unified	Butte	Durham Intermediate	57/61432-00-003	04/17/24	\$	2,079,663		
El Monte Union High	Los Angeles	Mountain View High	57/64519-00-007	04/17/24	\$	1,667,215		
Novato Unified	Marin	Hamilton Meadow Park Elementary	57/65417-00-033	04/17/24	\$	1,633,447		
Novato Unified	Marin	San Marin High	57/65417-00-034	04/17/24	\$	835,534		
Parlier Unified	Fresno	Parlier High	57/62364-00-013	04/18/24	\$	6,572,710		
Gridley Unified	Butte	Gridley High	57/75507-00-006	04/18/24	\$	4,476,843		
Saugus Union	Los Angeles	Plum Canyon Elementary	57/64998-00-016	04/23/24	\$	5,416,747		
French Gulch-Whiskeytown Elementary	Shasta	French Gulch-Whiskeytown Elementary	57/69997-00-001	04/25/24	\$	240,064		
Folsom-Cordova Unified	Sacramento	Gold Ridge Elementary	57/67330-00-012	04/29/24	\$	3,877,955		
Forestville Union Elementary	Sonoma	Forestville Elementary	57/70680-00-002	04/30/24	\$	1,510,556		
Duarte Unified	Los Angeles	Duarte High	57/64469-00-016	05/01/24	\$	3,157,570		
Simi Valley Unified	Ventura	Santa Susana High	57/72603-00-037	05/02/24	\$	6,045,235		
El Monte Union High	Los Angeles	El Monte High	57/64519-00-008	05/06/24	\$	3,093,022		
Jefferson Union High	San Mateo	Jefferson High	57/68924-00-011		\$	8,040,163		
Delicison Othon High	Joan Maleo	Jenerson i ligh	37/00924-00-011	03/00/24	Ψ	0,040,103	φ -	

				OPSC Date	E	stimated State	Financial	Notification
District	County	Site Name	Application Number	Received		Grant (a)***	Hardship (b)	Occurred**
Jefferson Union High	San Mateo	Terra Nova High	57/68924-00-012	05/06/24	\$	3,046,798		
Hueneme Elementary	Ventura	Hueneme Elementary	57/72462-00-019	05/06/24	\$	3,277,648		
Hueneme Elementary	Ventura	Sunkist Elementary	57/72462-00-020	05/06/24	\$	745,494		
Roseville Joint Union High	Placer	Oakmont High	57/66928-00-009	05/08/24	\$	1,267,795		
Roseville Joint Union High	Placer	Woodcreek High	57/66928-00-010	05/08/24	\$	1,545,649		
Chino Valley Unified	San Bernardino	Hidden Trails Elementary	57/67678-00-038	05/08/24	\$	784,814		
Pomona Unified	Los Angeles	La Verne Science and Technology Charter	57/64907-00-054	05/10/24	\$	1,497,730		
Pacific Elementary	Santa Cruz	Pacific Elementary	57/69781-00-001	05/10/24	\$	1,354,324		
William S. Hart Union High	Los Angeles	William S. Hart High	57/65136-00-014	05/13/24	\$	3,834,269		
William S. Hart Union High	Los Angeles	Saugus High	57/65136-00-015	05/13/24	\$	1,482,891		
San Juan Unified	Sacramento	Mariemont Elementary	57/67447-00-088	05/13/24	\$	3,770,648	\$ -	
San Juan Unified	Sacramento	Sierra Oaks K-8	57/67447-00-089	05/13/24	\$	1,726,825		
Cutler-Orosi Joint Unified	Tulare	Orosi High	57/71860-00-014	05/13/24	\$	5,045,443		
Middletown Unified	Lake	Middletown High	57/64055-00-005	05/14/24	\$	743,650		
Pomona Unified	Los Angeles	Emerson Middle	57/64907-00-055	05/16/24	\$	1,763,835		
Greenfield Union	Kern	Leon H. Ollivier Middle	57/63503-00-013	05/17/24	\$	3,769,899		
Manteca Unified	San Joaquin	New Haven Elementary	57/68593-00-020	05/20/24	\$	786,049		
Manteca Unified	San Joaquin	East Union High	57/68593-00-021	05/20/24	\$	8,104,373		
William S. Hart Union High	Los Angeles	Valencia High	57/65136-00-016	05/21/24	\$	3,109,605		
Lemon Grove	San Diego	San Miguel Elementary	57/68205-00-011	05/21/24	\$	1,187,773		
Manteca Unified	San Joaquin	Nile Garden Elementary	57/68593-00-022	05/21/24	\$	5,076,021		
Fontana Unified	San Bernardino	West Randall Elementary	57/67710-00-032	05/22/24	\$	1,484,436		
Fallbrook Union High	San Diego	Fallbrook High	57/68122-00-004	05/22/24	\$	16,521,287		
Pond Union Elementary	Kern	Pond Elementary	57/63719-00-001	05/23/24	\$	262,227		
Los Angeles Unified	Los Angeles	Abraham Lincoln Senior High	57/64733-08-009	05/24/24	\$	5,034,667		
Mill Valley Elementary	Marin	Edna Maguire Elementary	57/65391-00-011	05/28/24	\$	926,360		
Palm Springs Unified	Riverside	Desert Learning Academy	57/67173-00-016	05/28/24	\$	3,414,378		
Simi Valley Unified	Ventura	Simi Valley High	57/72603-00-038	05/28/24	\$	3,748,046	\$ -	
Vineland Elementary	Kern	Vineland Elementary	57/63834-00-003	05/29/24	\$	311,060		
Vineland Elementary	Kern	Sunset	57/63834-00-004	05/29/24	\$	296,228		
Downey Unified	Los Angeles	Doty (Wendy Lopour) Middle	57/64451-00-041	05/29/24	\$	1,095,892		
Lynwood Unified	Los Angeles	Lynwood High	57/64774-00-024	05/29/24	\$	3,260,471		
Forestville Union Elementary	Sonoma	Forestville Elementary	57/70680-00-003	05/29/24	\$	2,518,003		
Piner-Olivet Union Elementary	Sonoma	Olivet Elementary	57/70870-00-005	05/29/24	\$	802,069	\$ -	
Sundale Union Elementary	Tulare	Sundale Elementary	57/72173-00-003	05/29/24	\$	234,308	\$ 156,205	
Elk Grove Unified	Sacramento	James Rutter Middle	57/67314-00-041	05/30/24	\$	1,255,601		
Los Nietos	Los Angeles	Aeolian Elementary	57/64758-00-011	05/31/24	\$	6,393,454	\$ -	
Elk Grove Unified	Sacramento	Pleasant Grove Elementary	57/67314-00-042	06/03/24	\$	978,830		
Perris Elementary	Riverside	Perris Elementary	57/67199-00-006	06/04/24	\$	5,272,533		
Elk Grove Unified	Sacramento	Isabelle Jackson Elementary	57/67314-00-043	06/05/24	\$	2,480,163	\$ -	
Long Beach Unified	Los Angeles	Gompers Elementary	57/64725-00-059	06/07/24	\$	5,768,462	\$ -	
Long Beach Unified	Los Angeles	Stanford Middle	57/64725-00-060	06/11/24	\$	1,870,286	\$ -	
Pomona Unified	Los Angeles	Ganesha High	57/64907-00-056	06/12/24	\$	3,424,380		
San Bruno Park Elementary	San Mateo	Allen (Decima M.) Elementary	57/69013-00-009	06/12/24	\$	4,211,221		
Vacaville Unified	Solano	Jean Callison Elementary	57/70573-00-022	06/13/24	\$	1,537,616		
Vacaville Unified	Solano	Browns Valley Elementary	57/70573-00-023	06/13/24	\$	1,515,009	\$ -	
Vacaville Unified	Solano	Cooper Elementary	57/70573-00-024		\$	1,268,706		
Santa Rosa Elementary	Sonoma	Luther Burbank Elementary	57/70912-00-013	06/13/24	\$	2,079,903		

				OPSC Date	E٤	stimated State	Financial	Notification
District	County	Site Name	Application Number	Received		Grant (a)***	Hardship (b)	Occurred**
Calistoga Joint Unified	Napa	Calistoga Elementary	57/66241-00-004	06/20/24	\$	1,561,034		
Anaheim Union High	Orange	Western High	57/66431-07-004	06/20/24	\$	5,742,973	\$ -	
Los Angeles Unified	Los Angeles	Thirty-Second Street USC Performing Arts	57/64733-00-812	06/24/24	\$	689,422		
Los Angeles Unified	Los Angeles	Cienega Elementary	57/64733-00-813	06/24/24	\$	2,801,053	\$ -	
Los Angeles Unified	Los Angeles	John Marshall Senior High	57/64733-12-013	06/24/24	\$	8,447,399	\$ -	
Pomona Unified	Los Angeles	Kingsley Elementary	57/64907-00-057	06/24/24	\$	713,214		
Pomona Unified	Los Angeles	Alcott Elementary	57/64907-00-058	06/24/24	\$	1,240,321	\$ -	
Pomona Unified	Los Angeles	Kellogg Polytechnic Elementary	57/64907-00-059	06/24/24	\$	1,518,633	\$ -	
Pomona Unified	Los Angeles	Harrison Elementary	57/64907-00-060	06/24/24	\$	2,140,524		
Pomona Unified	Los Angeles	Philadelphia Elementary	57/64907-00-061	06/24/24	\$	813,922	\$ -	
Pomona Unified	Los Angeles	Simons Middle	57/64907-00-062	06/24/24	\$	1,848,017	\$ -	
Pomona Unified	Los Angeles	Golden Springs Elementary	57/64907-00-063	06/24/24	\$	888,951	\$ -	
Pomona Unified	Los Angeles	Arroyo Elementary	57/64907-00-065	06/24/24	\$	780,697	\$ -	
Elk Grove Unified	Sacramento	Isabelle Jackson Elementary	57/67314-00-044	06/24/24	\$	1,868,364	\$ -	
Modesto City High	Stanislaus	Thomas Downey High	57/71175-00-004	06/27/24	\$	2,175,074	\$ -	
Hacienda la Puente Unified	Los Angeles	William Workman High	57/73445-00-034	06/27/24	\$	1,632,759		
Hacienda la Puente Unified	Los Angeles	Glen A. Wilson High	57/73445-00-035	07/01/24	\$	2,681,714		
Saugus Union	Los Angeles	Highlands Elementary	57/64998-00-017	07/02/24	\$	3,745,954	\$ -	
Los Angeles Unified	Los Angeles	Academy for Enriched Sciences	57/64733-00-814	07/03/24	\$	1,874,241		
Los Angeles Unified	Los Angeles	Langdon Avenue Elementary	57/64733-00-815	07/08/24	\$	6,860,282		
Los Angeles Unified	Los Angeles	Ivanhoe Elementary	57/64733-00-816	07/08/24	\$	1,944,064		
Los Angeles Unified	Los Angeles	Harbor City Elementary	57/64733-00-817	07/08/24	\$	1,915,874	\$ -	
San Mateo-Foster City	San Mateo	Foster City Elementary	57/69039-00-014	07/08/24	\$	4,214,401	\$ -	
Vista Unified	San Diego	Bobier Elementary	57/68452-00-017	07/09/24	\$	3,937,478	\$ -	
Roseville Joint Union High	Placer	Granite Bay High	57/66928-00-011	07/10/24	\$	4,379,725		
Los Angeles Unified	Los Angeles	Johnnie Cochran Jr. Middle	57/64733-00-818	07/15/24	\$	2,193,744	\$ -	
Los Angeles Unified	Los Angeles	Robert Hill Lane Elementary	57/64733-00-819	07/17/24	\$	1,679,909	\$ -	
Rio Bravo-Greeley Union Elementary	Kern	Rio Bravo-Greeley Elementary	57/73544-00-003	07/18/24	\$	2,041,912	\$ -	
East Whittier City Elementary	Los Angeles	East Whittier Middle	57/64485-00-014	07/22/24	\$	1,872,627	\$ -	
Fremont Unified	Alameda	Centerville Junior High	57/61176-00-058	07/25/24	\$	8,982,793	\$ -	
Fremont Unified	Alameda	Thornton Junior High	57/61176-00-059	07/25/24	\$	11,164,649	\$ -	
San Jacinto Unified	Riverside	San Jacinto Leadership Academy - Magnet	57/67249-00-009	07/25/24	\$	1,199,898	\$ -	
Fontana Unified	San Bernardino	Fontana High	57/67710-00-033	07/26/24	\$	9,893,532	\$ -	
Tamalpais Union High	Marin	Archie Williams High	57/65482-00-006	07/29/24	\$	2,783,339	\$ -	
Tamalpais Union High	Marin	Tamalpais High	57/65482-00-007	07/29/24	\$	2,057,916	\$ -	
Los Angeles Unified	Los Angeles	Bandini Street Elementary	57/64733-00-820	07/31/24	\$	1,643,219	\$ -	
Vallejo City Unified	Solano	Glen Cove Elementary	57/70581-00-030	07/31/24	\$	3,224,387	\$ -	
Vallejo City Unified	Solano	Grace Patterson Elementary	57/70581-00-031	07/31/24	\$	2,048,028	\$ -	
Vallejo City Unified	Solano	Joseph H. Wardlaw Elementary	57/70581-00-032	07/31/24	\$	5,244,483	\$ -	
Vallejo City Unified	Solano	Steffan Manor Elementary	57/70581-00-033	07/31/24	\$	1,194,843	\$ -	
Konocti Unified	Lake	East Lake Elementary	57/64022-00-019	08/01/24	\$	592,728	\$ -	
Standard Elementary	Kern	Highland Elementary	57/63792-00-004	08/05/24	\$	967,094	\$ -	
Paradise Unified	Butte	Cedarwood Elementary	57/61531-00-011	08/06/24	\$	288,465	\$ -	
Los Angeles Unified	Los Angeles	Hillside Elementary	57/64733-00-821	08/06/24	\$	3,084,957		
San Juan Unified	Sacramento	Arcade Fundamental Middle	57/67447-00-090	08/06/24	\$	6,434,207		
Standard Elementary	Kern	Wingland Elementary	57/63792-00-005	08/07/24	\$	1,414,998		
Long Beach Unified	Los Angeles	Gant Elementary	57/64725-00-061	08/07/24	\$	6,868,245		
Santa Paula Unified	Ventura	Santa Paula High	57/76828-00-007	08/07/24	\$	9,397,683		

				OPSC Date	Es	stimated State	Financial	Notification
District	County	Site Name	Application Number	Received		Grant (a)***	Hardship (b)	Occurred**
Los Angeles Unified	Los Angeles	Montara Avenue Elementary	57/64733-00-822	08/08/24	\$	1,605,657		
Placerville Union Elementary	El Dorado	Edwin Markham Middle	57/61952-00-004	08/09/24	\$	243,181		
Long Beach Unified	Los Angeles	Helen Keller Middle	57/64725-00-062	08/12/24	\$	487,338		
Keyes Union	Stanislaus	Barbara Spratling Middle	57/71134-00-003	08/14/24	\$	922,403	\$ -	
Keyes Union	Stanislaus	Keyes Elementary	57/71134-00-004	08/14/24	\$	1,701,513	\$ -	
Pomona Unified	Los Angeles	Ganesha High	57/64907-00-066	08/16/24	\$	2,810,590		
Hemet Unified	Riverside	Whittier Elementary	57/67082-00-017	08/16/24	\$	4,553,992		
Pleasanton Unified	Alameda	Amador Valley High	57/75101-00-025	08/16/24	\$	1,815,491		
Pleasanton Unified	Alameda	Thomas S. Hart Middle	57/75101-00-026	08/16/24	\$	754,866	\$ -	
Grossmont Union High	San Diego	Chaparral High	57/68130-00-040	08/20/24	\$	280,075		
Grossmont Union High	San Diego	Helix High	57/68130-00-041	08/20/24	\$	2,098,020	\$ -	
Willows Unified	Glenn	Willows Intermediate	57/62661-00-008	08/21/24	\$	2,345,432	\$ -	
Manteca Unified	San Joaquin	Manteca High	57/68593-00-023	08/22/24	\$	22,038,683		
Pleasanton Unified	Alameda	Foothill High	57/75101-00-027	08/22/24	\$	2,033,494	\$ -	
Fresno Unified	Fresno	Del Mar Elementary	57/62166-00-152	08/23/24	\$	1,384,886		
Vallecitos Elementary	San Diego	Vallecitos Elementary	57/68437-00-001	08/23/24	\$	173,627		
Los Angeles Unified	Los Angeles	Heliotrope Avenue Elementary	57/64733-00-823	08/26/24	\$	806,160		
Los Angeles Unified	Los Angeles	Chase Street Elementary	57/64733-00-824	08/26/24	\$	842,267		
Greenfield Union Elementary	Monterey	Mary Chapa Academy	57/66035-00-007	08/28/24	\$	1,860,000		
Los Angeles Unified	Los Angeles	Eagle Rock High	57/64733-00-825	08/29/24	\$	13,016,714		
Sweetwater Union High	San Diego	Eastlake High	57/68411-00-053	08/29/24	\$	9,197,423		
Simi Valley Unified	Ventura	Royal High	57/72603-00-039	08/29/24	\$	1,172,443		
Woodland Joint Unified	Yolo	Beamer Elementary	57/72710-00-017	08/29/24	\$	873,886		
Woodland Joint Unified	Yolo	Cache Creek High	57/72710-00-018	08/29/24	\$	1,491,096		
Woodland Joint Unified	Yolo	Dingle Elementary	57/72710-00-019	08/29/24	\$	1,118,839		
Woodland Joint Unified	Yolo	Woodland Prairie Elementary	57/72710-00-020	08/29/24	\$	2,379,796		
Grossmont Union High	San Diego	Granite Hills High	57/68130-00-042	08/30/24	\$	310,348		
Placerville Union Elementary	El Dorado	Louisiana Schnell Elementary	57/61952-00-005	09/04/24	\$	544.482		
Woodland Joint Unified	Yolo	Plainfield Elementary	57/72710-00-021	09/04/24	\$	369,239		
Dixon Unified	Solano	Anderson (Linford L.) Elementary	57/70532-00-006	09/05/24	\$	4,707,886		
Hacienda la Puente Unified	Los Angeles	Los Altos High	57/73445-00-036	09/05/24	\$	5,295,626		
El Rancho Unified	Los Angeles	Durfee Elementary	57/64527-00-023	09/06/24	\$	1,313,415		
El Rancho Unified	Los Angeles	South Ranchito Dual Language Academy	57/64527-00-024	09/06/24	\$	1,112,755		
El Rancho Unified	Los Angeles	Rivera Elementary	57/64527-00-025	09/06/24	\$	753,699		
Los Angeles Unified	Los Angeles	Joseph Le Conte Middle	57/64733-00-826	09/09/24	\$	940.271		
Merced Union High	Merced	Golden Valley High	57/65789-00-012	09/11/24	\$	3,459,983	•	
Elk Grove Unified	Sacramento	Samuel Jackman Middle	57/67314-00-045	09/13/24	\$	2,517,320		
Elk Grove Unified	Sacramento	Prairie Elementary	57/67314-00-046	09/13/24	\$	2,371,975		
Los Angeles Unified	Los Angeles	Betty Plasencia Elementary	57/64733-11-017	09/17/24	\$	6,516,759		
Los Angeles Unified	Los Angeles	Barton Hill Elementary	57/64733-00-827	09/18/24	\$	768,590		
Monterey Peninsula Unified	Monterey	Marina Vista Elementary	57/66092-00-046	09/18/24	\$	636,606		
Los Angeles Unified	Los Angeles	Patrick Henry Middle	57/64733-00-828	09/20/24	\$	4,340,766		
Mount Pleasant Elementary	Santa Clara	Mt. Pleasant Elementary	57/69617-00-001	09/23/24	\$	3,829,286		
Valley Home Joint Elementary	Stanislaus	Valley Home Elementary	57/71324-00-001	09/23/24	\$	307,978		
Anaheim Union High	Orange	South Junior High	57/66431-02-001	09/25/24	\$	1,898,130		
Modesto City Elementary	Stanislaus	La Loma Junior High	57/71167-00-008	09/25/24	\$	1,554,310		
Dublin Unified	Alameda	Frederiksen Elementary	57/75093-00-017	09/25/24	\$	939,170	\$ -	
Fountain Valley Elementary		Fulton (Harry C.) Middle	57/66498-00-023	09/25/24	\$	821,918		
Fountain valley Elementary	Orange	Fullon (Harry C.) Middle	37/00490-00-023	09/20/24	ļΦ	021,918	- φ	

				OPSC Date	I Es	stimated State	Financial	Notification
District	County	Site Name	Application Number	Received		Grant (a)***	Hardship (b)	Occurred**
Fountain Valley Elementary	Orange	Gisler (Robert) Elementary	57/66498-00-024	09/26/24	\$	612.487		
Fountain Valley Elementary	Orange	Masuda (Kazuo) Middle	57/66498-00-025	09/26/24	\$	352,667	\$ -	
Fountain Valley Elementary	Orange	Tamura (Hisamatsu) Elementary	57/66498-00-026	09/26/24	\$	656,570		
Washington Colony Elementary	Fresno	Washington Colony Elementary	57/62513-00-002	09/27/24	\$	1,587,778		
Pomona Unified	Los Angeles	Lexington Elementary	57/64907-00-067	10/01/24	\$	1,125,581		
Pomona Unified	Los Angeles	Lincoln Elementary	57/64907-00-068	10/02/24	\$	732,490		
Pomona Unified	Los Angeles	La Verne Science and Technology Charter	57/64907-00-069	10/02/24	\$	340,732		
Los Angeles Unified	Los Angeles	One Hundred Ninth Street Elementary	57/64733-00-829	10/03/24	\$	746,632		
Manteca Unified	San Joaquin	East Union High	57/68593-00-024	10/03/24	\$	2,794,265		
Buellton Union Elementary	Santa Barbara	Oak Valley Elementary	57/69138-00-004	10/03/24	\$	1,119,133		
Los Angeles Unified	Los Angeles	John Burroughs Middle	57/64733-00-830	10/04/24	\$	15,434,448		
Los Angeles Unified	Los Angeles	San Miguel Elementary	57/64733-00-831	10/04/24	\$	5,817,883		
Anaheim Union High	Orange	Anaheim High	57/66431-01-005	10/04/24	\$	2,368,338		
Lewiston Elementary	Trinity	Lewiston Elementary	57/71746-00-001	10/04/24	\$	1,516,256		
Los Angeles Unified	Los Angeles	Susan Miller Dorsey Senior High	57/64733-00-832	10/07/24	\$	2,397,619		
Anaheim Union High	Orange	Brookhurst Junior High	57/66431-06-001	10/07/24	\$	1,223,163		
Anaheim Union High	Orange	Western High	57/66431-07-005	10/07/24	\$	6,929,400		
Los Angeles Unified	Los Angeles	Noble Avenue Elementary	57/64733-00-833	10/08/24	\$	1,109,450		
Los Angeles Unified	Los Angeles	Victory Boulevard Elementary	57/64733-22-017	10/08/24	\$	4,357,811		
Etiwanda Elementary	San Bernardino	Carleton P. Lightfoot Elementary	57/67702-00-004	10/08/24	\$	3,828,090		
Etiwanda Elementary	San Bernardino	East Heritage Elementary	57/67702-00-005	10/08/24	\$	3,349,579		
Los Angeles Unified	Los Angeles	San Fernando Senior High	57/64733-73-007	10/09/24	\$	904,088		
Los Angeles Unified	Los Angeles	Russell Elementary	57/64733-15-014	10/03/24	\$	2,345,384		
Elk Grove Unified	Sacramento	Elk Grove High	57/67314-00-047	10/11/24	\$	23,428,076		
Los Angeles Unified	Los Angeles	Normandie Avenue Elementary	57/64733-00-834	10/11/24	\$	7,547,946		
Los Angeles Unified	Los Angeles	Angeles Mesa Elementary	57/64733-00-835	10/14/24	\$	1,327,465		
Los Angeles Unified	Los Angeles	Washington Irving Middle School Math, Music and	57/64733-12-014	10/14/24	\$	3,617,871		
Los Angeles Unified	Los Angeles	Clover Avenue Elementary	57/64733-21-040	10/14/24	\$	159,829		
Pomona Unified	Los Angeles	Marshall Middle	57/64907-00-070	10/14/24	\$	1,439,170		
Los Angeles Unified	Los Angeles	Baldwin Hills Elementary	57/64733-23-007	10/14/24	\$	1,532,115		
Los Angeles Unified	Los Angeles	Amestoy Elementary	57/64733-33-025	10/15/24	\$	1,091,161		
		Alexander Hamilton Senior High	57/64733-00-837	10/18/24	\$	25,497,690		
Los Angeles Unified Los Angeles Unified	Los Angeles	Sixty-Eight Street Elementary	57/64733-00-838	10/18/24	\$	1,462,508		
Etiwanda Elementary	Los Angeles San Bernardino	Summit Intermediate	57/67702-00-006	10/18/24	_	7,455,396		
Santa Barbara Unified	Santa Barbara	Washington Elementary	57/76786-00-022	10/18/24	\$	1,580,332		
Los Angeles Unified	Los Angeles	Fishburn Avenue Elementary	57/64733-00-839	10/16/24	\$	866,424		
Modesto City Elementary	Stanislaus	Sonoma Elementary	57/71167-00-009	10/21/24	\$	3,758,432		
Modesto City Elementary		Mark Twain Junior High				3,858,419		
	Stanislaus		57/71167-00-010	10/21/24	\$			
Pomona Unified Mountain View Whisman	Los Angeles	Pantera Elementary Benjamin Bubb Elementary	57/64907-00-071	10/22/24 10/22/24	\$	1,274,141 1,792,384		
	Santa Clara		57/69591-00-010	10/22/24	_			
Mountain View Whisman	Santa Clara	Amy Imai Elementary	57/69591-00-011	10/22/24	\$	1,301,239		
Mountain View Whisman	Santa Clara	Edith Landels Elementary	57/69591-00-012		\$	1,498,791		
Mountain View Whisman	Santa Clara	Isaac Newton Graham Middle	57/69591-00-013	10/22/24	\$	3,010,805		
Long Beach Unified	Los Angeles	Lakewood High	57/64725-00-063	10/23/24	\$	8,982,170		
Los Angeles Unified	Los Angeles	Logan Academy of Global Ecology	57/64733-00-840	10/23/24	\$	1,707,000		
Monterey Peninsula Unified	Monterey	Los Arboles Middle	57/66092-00-047	10/23/24	\$	1,310,443		
Walnut Creek Elementary	Contra Costa	Walnut Creek Intermediate	57/61812-00-009	10/24/24	\$	9,933,644		
Las Virgenes Unified	Los Angeles	Round Meadow Elementary	57/64683-00-012	10/24/24	\$	5,302,901	\$ -	

				OPSC Date	Εs	stimated State	Financial	Notification
District	County	Site Name	Application Number	Received		Grant (a)***	Hardship (b)	Occurred**
Los Angeles Unified	Los Angeles	Manchester Avenue Elementary	57/64733-15-015	10/24/24	\$	743,184		
Wiseburn Unified	Los Angeles	Wiseburn Middle	57/76869-00-001	10/24/24	\$	2,209,280		
Merced Union High	Merced	Livingston High	57/65789-00-013	10/25/24	\$	3,346,598		
Saint Helena Unified	Napa	Saint Helena Elementary	57/66290-00-007	10/25/24	\$	1,355,044		
Conejo Valley Unified	Ventura	Colina Middle	57/73759-00-061	10/25/24	\$	1,754,428		
Conejo Valley Unified	Ventura	Sequoia Middle	57/73759-00-062	10/25/24	\$	3,258,224		
Wiseburn Unified	Los Angeles	Del Aire Elementary	57/76869-00-002	10/25/24	\$	1,375,538		
Wiseburn Unified	Los Angeles	Aviation Elementary	57/76869-00-003	10/25/24	\$	694,969		
Wiseburn Unified	Los Angeles	Hollyglen Elementary	57/76869-00-004	10/25/24	\$	748,202		
San Diego Unified	San Diego	Taft Middle	57/68338-00-294	10/26/24	\$	8,803,299	\$ -	
Los Angeles Unified	Los Angeles	Seventh Street Elementary	57/64733-20-027	10/28/24	\$	1,308,105		
San Rafael City Elementary	Marin	Coleman Elementary	57/65458-00-018	10/28/24	\$	3,105,103		
San Rafael City Elementary	Marin	Glenwood Elementary	57/65458-00-019	10/28/24	\$	2,839,167		
Santa Rita Union Elementary	Monterey	Gavilan View Middle	57/66191-00-006	10/28/24	\$	8,090,855		
Palm Springs Unified	Riverside	Landau Elementary	57/67173-00-017	10/28/24	\$	4,500,330		
San Diego Unified	San Diego	Miramar Ranch Elementary	57/68338-00-295	10/28/24	\$	7,011,785		
San Diego Unified	San Diego	Zamorano Elementary	57/68338-00-296	10/28/24	\$	10,495,347		
San Diego Unified	San Diego	Ericson Elementary	57/68338-00-297	10/28/24	\$	9,251,218		
Camptonville Elementary	Yuba	Camptonville Elementary	57/72728-00-001	10/28/24	\$	78,307	\$ 52,205	
Fremont Unified	Alameda	American High	57/61176-00-060	10/29/24	\$	29,874,303		
Martinez Unified	Contra Costa	Morello Park Elementary	57/61739-00-014	10/29/24	\$	3,334,095		
West Contra Costa Unified	Contra Costa	Collins Elementary	57/61796-00-059	10/29/24	\$	5,194,881		
West Contra Costa Unified West Contra Costa Unified	Contra Costa	Shannon Elementary	57/61796-00-060	10/29/24	\$	3,577,258		
Las Virgenes Unified	Los Angeles	Calabasas High	57/64683-00-013	10/29/24	\$	4,549,428	\$ -	
Long Beach Unified	Los Angeles	Tincher Preparatory	57/64725-00-064	10/29/24	\$	11,325,166	\$ -	
Los Angeles Unified	Los Angeles	Audubon Middle	57/64733-00-841	10/29/24	\$	1,085,027		
Los Angeles Unified	Los Angeles	Marianna Avenue Elementary	57/64733-00-842	10/29/24	\$	799,186		
Pomona Unified	Los Angeles	Madison Elementary	57/64907-00-072	10/29/24	\$	961,892		
San Rafael City Elementary	Marin	Venetia Valley K-8	57/65458-00-020	10/29/24	\$	2,451,166		
Calistoga Joint Unified	Napa	Calistoga Junior/Senior High	57/66241-00-005	10/29/24	\$	2,333,311		
Saint Helena Unified	Napa	Saint Helena High	57/66290-00-008	10/29/24	\$	6,461,456		
Palm Springs Unified	Riverside	Sunny Sands Elementary	57/67173-00-018	10/29/24	\$	6,176,936		
Elk Grove Unified	Sacramento	Sheldon High	57/67314-00-048	10/29/24	\$	19,343,051		
Elk Grove Unified	Sacramento	Laguna Creek High	57/67314-00-049	10/29/24	\$	14,660,158	<u>'</u>	
Fontana Unified	San Bernardino	South Tamarind Elementary	57/67710-00-034	10/29/24	\$	1,577,972		
San Diego Unified	San Diego	Boone Elementary	57/68338-00-298	10/29/24	\$	6,775,719		
San Diego Unified	San Diego	Hickman Elementary	57/68338-00-299	10/29/24	\$	5,786,796		
San Diego Unified	San Diego	San Diego High	57/68338-00-300	10/29/24	\$	30,636,323		
San Diego Unified	San Diego	Clark Middle	57/68338-00-301	10/29/24	\$	4,881,476		
San Diego Unified	San Diego	Chesterton Elementary	57/68338-00-302	10/29/24	\$	4,931,856		
San Diego Unified	San Diego	Cubberley Elementary	57/68338-00-303	10/29/24	\$	2,488,259		
San Diego Unified	San Diego	Hamilton Elementary	57/68338-00-304	10/29/24	\$	12,517,854		
San Diego Unified	San Diego			10/29/24		7,287,811		
San Diego Unified	San Diego	Correia Middle Mason Elementary	57/68338-00-305 57/68338-00-306	10/29/24	\$	2,552,060		
		Clairemont Canyons Academy		10/29/24	\$	5,997,341		
San Diego Unified	San Diego		57/68338-00-307		\$	2,552,060		
San Diego Unified	San Diego	Lewis Middle Linda Vista Elementary	57/68338-00-308	10/29/24 10/29/24	\$	5,250,863		
San Diego Unified	San Diego	· · · · · · · · · · · · · · · · · · ·	57/68338-00-309		\$			
San Diego Unified	San Diego	Dailard Elementary	57/68338-00-310	10/29/24	\$	4,619,229	\$ -	

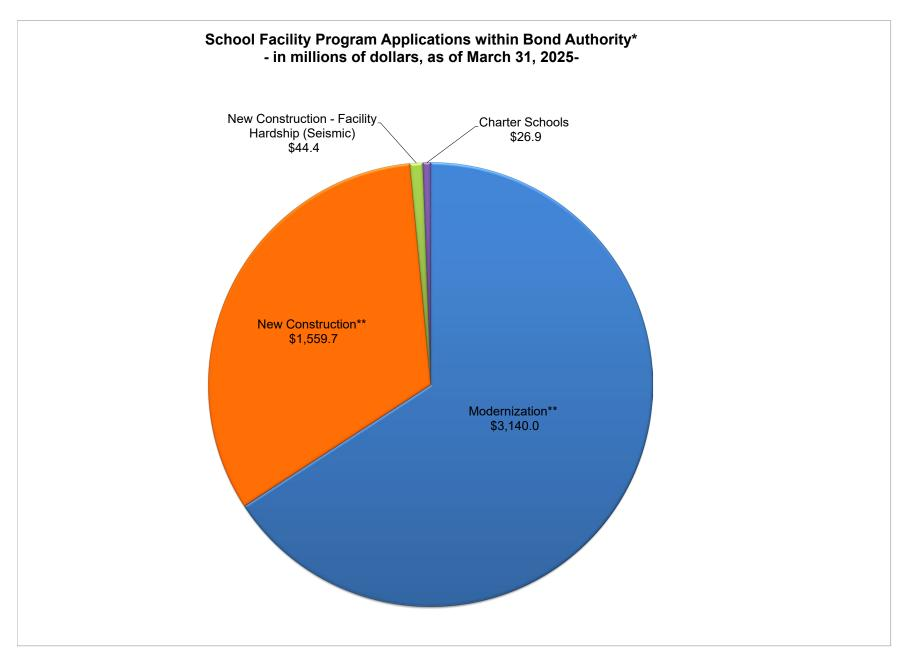
SFP APPLICATIONS Modernization School Facilities Program

- Workload as of March 31, 2025 -

				OPSC Date	Estimated State	Financial	Notification
District	County	Site Name	Application Number	Received	Grant (a)***	Hardship (b)	Occurred**
San Diego Unified	San Diego	Hoover High	57/68338-00-311	10/29/24	\$ 26,662,994	\$ -	
San Diego Unified	San Diego	Bay Park Elementary	57/68338-00-312	10/29/24	\$ 3,885,511	\$ -	
San Diego Unified	San Diego	Alcott Elementary	57/68338-00-313	10/29/24	\$ 3,885,511	\$ -	
San Diego Unified	San Diego	Holmes Elementary	57/68338-00-314	10/29/24	\$ 3,885,511	\$ -	
San Diego Unified	San Diego	Spreckels Elementary	57/68338-00-315	10/29/24	\$ 5,455,028	\$ -	
San Diego Unified	San Diego	Canyon Hills High	57/68338-00-316	10/29/24	\$ 20,628,505	\$ -	
Fremont Union High	Santa Clara	Lynbrook High	57/69468-00-021	10/29/24	\$ 2,359,856	\$ -	
Big Springs Union Elementary	Siskiyou	Big Springs Elementary	57/70185-00-003	10/29/24	\$ 28,154	\$ 18,769	
Milpitas Unified	Santa Clara	Pearl Zanker Elementary	57/73387-00-015	10/29/24	\$ 5,649,938	\$ -	
Milpitas Unified	Santa Clara	Anthony Spangler Elementary	57/73387-00-016	10/29/24	\$ 5,640,631	\$ -	
Dublin Unified	Alameda	Dublin Elementary	57/75093-00-018	10/29/24	\$ 840,119	\$ -	
Buellton Union	Santa Barbara	Jonata Middle	58/69138-00-001	01/14/25	\$ 122,464	\$ -	
Shiloh Elementary	Stanislaus	Shiloh Elementary	58/71274-00-002	03/06/25	\$ 1,019,310	\$ 679,456	
					\$ 3,116,153,402	\$ 23,829,008	
				Total	\$	3,139,982,411	

MODERNIZATION FUNDING SUBTOTALS	\$ 3,115,011,628	\$	23,149,552
MODERNIZATION FACILITY HARDSHIP - NON SEISMIC	\$ 1,141,774	\$	679,456
TOTAL MODERNIZATION FUNDING		\$3	3,139,982,411
MODERNIZATION FACILITY HARDSHIP - SEISMIC	\$ -	\$	-

- (a) Represents estimated 60% state share of project including excessive cost grants. Sesimic Mitigation Program projects represents the estimated 50% state share of project. Amounts shown have not been reviewed by OPSC for compliance with all School Facility Program requirements.
- (b) Represents estimated financial hardship. Amounts shown have not been reviewed by OPSC for compliance with all School Facility Program requirements.
- *Facility Hardship project requesting Seismic Mitigation Program funding.
- **School districts have been notified that the Office of Public School Construction will begin processing the district's application in the near future.



^{*}The projects on this report only represents completed applications that are awaiting Office of Public School Construction (OPSC) processing and scheduling to the State Allocation Board. It does not reflect the OPSC's complete workload or guarantee the project is within available bond authority.

^{**} Includes Facility Hardship Non-Seismic applications (as applicable)

REPORT OF THE EXECUTIVE OFFICER State Allocation Board Meeting, April 23, 2025

SCHOOL DISTRICT EXTENSION REQUESTS

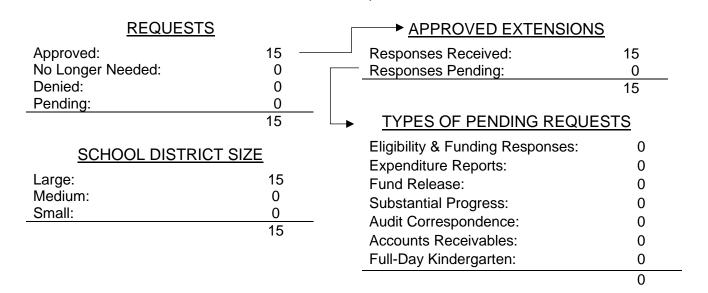
SOUTHERN CALIFORNIA WILDFIRES EXTENSION REQUESTS

On January 7, 2025, Governor Newsom proclaimed a State of Emergency in Los Angeles and Ventura Counties as a result of severe wildfires and windstorm conditions.

As a result of prior emergency proclamations, the State Allocation Board (Board) previously approved regulations to provide the Executive Officer with the authority, during a proclaimed emergency by the Governor of the State of California, to grant program extensions. The Executive Officer must inform the Board of any action taken.

A total of 15 extension requests were received and processed by OPSC in January 2025. As of March 31, 2025 all requests have been resolved and are closed.

Total Number of Requests: 15



OPSC will continue to accept and review extension requests for any ongoing state of emergency, such as wildfires, for school districts directly impacted. School districts that are requesting an extension as a result of a state of emergency shall continue to submit the School District Extension Request Form.

ATTACHMENT School District Time Extension Requests State Allocation Board, April 23, 2025

District			Type of		Category of	Description of	Original Due	Requested	Receipt Date for Requested	
Size	District Name	Project/Site Name	Request	Project Number	Request Eligibility &	Deliverable	Date	Extension Date	Documents	Status
					Funding					Approved -
Large	Los Angeles Unified	Grant (Ulysses S.) Senior High	Funding	51/64733-00-009	Responses	Site Development	1/8/25	1/15/2025	1/15/2025	Closed
					Eligibility &					
1	1 A	Occasi (I Illiano e a O.) Occasiona I Iliania	E	E4/04700 00 040	Funding	0.1. D	4/0/05	4/45/0005	4/45/0005	Approved -
Large	Los Angeles Unified	Grant (Ulysses S.) Senior High	Funding	51/64733-00-010	Responses Eligibility &	Site Development	1/8/25	1/15/2025	1/15/2025	Closed
					Funding					Approved -
Large	Los Angeles Unified	Grant (Ulysses S.) Senior High	Funding	51/64733-00-011	Responses	Site Development	1/8/25	1/15/2025	1/15/2025	Closed
					Eligibility &					
Lorgo	Los Angeles Unified	Cront (Illyanca S.) Caniar High	Funding	E1/64722 00 012	Funding	Cita Davalanment	1/0/05	1/15/2025	1/15/2025	Approved -
Large	Los Angeles Unified	Grant (Ulysses S.) Senior High	Funding	51/64733-00-012	Responses Eligibility &	Site Development	1/8/25	1/15/2025	1/15/2025	Closed
					Funding					Approved -
Large	Los Angeles Unified	Grant (Ulysses S.) Senior High	Funding	51/64733-00-013	Responses	Site Development	1/8/25	1/15/2025	1/15/2025	Closed
					Eligibility &					
Lorge	Los Angeles Unified	Jefferson Senior High	Funding	51/64733-13-001	Funding Responses	Site Development	1/9/2025	1/16/2025	1/16/2025	Approved - Closed
Large	Los Angeles Utililed	Jenerson Senior Fign	runuing	51/04/33-13-001	Eligibility &	Site Development	1/9/2025	1/10/2025	1/10/2020	Ciosea
					Funding					Approved -
Large	Los Angeles Unified	Jefferson Senior High	Funding	51/64733-13-002	Responses	Site Development	1/9/2025	1/16/2025	1/16/2025	Closed
					Eligibility &					
Lorgo	Los Angeles Unified	Jefferson Senior High	Funding	51/64733-13-003	Funding	Site Development	1/9/2025	1/16/2025	1/16/2025	Approved - Closed
Large	Los Angeles Unilled	Jellerson Senior Fign	runding	51/64/33-13-003	Responses Eligibility &	Site Development	1/9/2025	1/16/2025	1/10/2025	Ciosea
					Funding					Approved -
Large	Los Angeles Unified	Jefferson Senior High	Funding	51/64733-13-004	Responses	Site Development	1/9/2025	1/16/2025	1/16/2025	Closed
					Eligibility &					
Large	Los Angeles Unified	Sherman Oak Center for Enriched Studie	e Eundina	51/64733-00-014	Funding	Funding Eligibility	1/10/2025	1/17/2025	1/17/2025	Approved - Closed
Large	Los Angeles Utililed	Sherman Oak Center for Enriched Studie	s Fulluling	51/04/33-00-014	Responses Eligibility &	Funding Enginifity	1/10/2025	1/11/2025	1/11/2025	Ciosea
					Funding					Approved -
Large	Los Angeles Unified	Grant (Ulysses S.) Senior High	Funding	51/64733-00-009	Responses	SMP - 15 Day Response	1/10/2025	1/17/2025	1/17/2025	Closed
					Eligibility &					A
Large	Los Angeles Unified	Grant (Ulysses S.) Senior High	Funding	51/64733-00-010	Funding Responses	SMP - 15 Day Response	1/10/2025	1/17/2025	1/17/2025	Approved - Closed
Large	Los Angeles Utililed	Grant (Grysses G.) Serilor Flight	i unung	31/04/33-00-010	Eligibility &	Givii - 10 Day Nesponse	1/10/2025	1/11/2025	1/11/2023	Cioseu
					Funding					Approved -
Large	Los Angeles Unified	Grant (Ulysses S.) Senior High	Funding	51/64733-00-011	Responses	SMP - 15 Day Response	1/10/2025	1/17/2025	1/17/2025	Closed
					Eligibility &					A
Large	Los Angeles Unified	Grant (Ulysses S.) Senior High	Funding	51/64733-00-012	Funding Responses	SMP - 15 Day Response	1/10/2025	1/17/2025	1/17/2025	Approved - Closed
Larye	Los Angeles Utililed	Grant (Grysses G.) Serilor Flight	i unung	31/04/33-00-012	Eligibility &	Givii - 10 Day Nesponse	1/10/2025	1/11/2025	1/11/2023	Cioseu
					Funding					Approved -
Large	Los Angeles Unified	Grant (Ulysses S.) Senior High	Funding	51/64733-00-013	Responses	SMP - 15 Day Response	1/10/2025	1/17/2025	1/17/2025	Closed

INFORMATION ITEM

SCHOOL FACILITY PROGRAM APPLICATIONS RECEIVED BEYOND BOND AUTHORITY LIST

(as of March 31, 2025)

The applications on this list represent School Facility Program (SFP) New Construction and Modernization projects in date order received that were received on or after October 30, 2024 through March 31, 2025. These applications have been received, but not reviewed, by the Office of Public School Construction (OPSC). This list is presented to the State Allocation Board for acknowledgement, but not approval pursuant to SFP Regulation Section 1859.95.1.

Published monthly in the SAB Agenda.

This report is also on the OPSC Website at: www.dgs.ca.gov/opsc

SFP APPLICATIONS Modernization Acknowledged Applications Received Past Existing Authority as of March 31, 2025

				50-04 Date	Estimated State	Estimated Financial
District	County	Site Name	Application Number	Received	Grant (a)	Hardship (b)
Clovis Unified	Fresno	Fort Washington Elementary	57/62117-00-066	10/30/24	\$ 4,351,262	
Clovis Unified	Fresno	Dry Creek Elementary	57/62117-00-067	10/30/24	\$ 6,616,216	
Clovis Unified	Fresno	Kastner Intermediate	57/62117-00-068	10/30/24	\$ 9,275,125	
Clovis Unified	Fresno	Copper Hills Elementary	57/62117-00-069	10/30/24	\$ 6,417,827	
Clovis Unified	Fresno	Pinedale Elementary	57/62117-00-070	10/30/24	\$ 3,981,193	
Clovis Unified	Fresno	Century Elementary	57/62117-00-071	10/30/24	\$ 4,611,447	
Clovis Unified	Fresno	Clovis High	57/62117-00-072	10/30/24	\$ 28,545,797	
Fresno Unified	Fresno	Roosevelt High	57/62166-00-153	10/30/24	\$ 17,851,192	
El Monte Union High	Los Angeles	Arroyo High	57/64519-00-009	10/30/24	\$ 11,136,772	
Long Beach Unified	Los Angeles	Jordan High	57/64725-00-065	10/30/24	\$ 23,120,438	
Los Angeles Unified	Los Angeles	Ernest Lawrence Middle	57/64733-00-843	10/30/24	\$ 3,127,934	\$ -
Los Angeles Unified	Los Angeles	Rosemont Avenue Elementary	57/64733-00-844	10/30/24	\$ 4,836,951	\$ -
Los Angeles Unified	Los Angeles	Woodrow Wilson Senior High	57/64733-00-845	10/30/24	\$ 1,205,039	
Los Angeles Unified	Los Angeles	Fairfax Senior High	57/64733-00-846	10/30/24	\$ 1,293,576	\$ -
Los Angeles Unified	Los Angeles	Manual Arts Senior High	57/64733-00-847	10/30/24	\$ 1,144,270	
Los Angeles Unified	Los Angeles	Sunrise Elementary	57/64733-05-020	10/30/24	\$ 808,803	
Los Angeles Unified	Los Angeles	South Gate Middle	57/64733-16-014	10/30/24	\$ 5,008,679	
Los Angeles Unified	Los Angeles	Huntington Park Senior High	57/64733-17-013	10/30/24	\$ 20,805,275	
Los Angeles Unified	Los Angeles	Huntington Park Senior High	57/64733-17-014	10/30/24	\$ 10,742,511	
Los Angeles Unified	Los Angeles	Huntington Park Senior High	57/64733-17-015	10/30/24	\$ 7,434,222	
Los Angeles Unified	Los Angeles	Canyon Charter Elementary	57/64733-47-013	10/30/24	\$ 1,192,176	
Los Angeles Unified	Los Angeles	Palisades Charter High	57/64733-47-014	10/30/24	\$ 11,590,382	
Norwalk-La Mirada Unified	Los Angeles	La Mirada High	57/64840-00-036	10/30/24	\$ 626,237	
Salinas Union High	Monterey	Everett Alvarez High	57/66159-00-003	10/30/24	\$ 20,566,060	
Anaheim Elementary	Orange	Sunkist Elementary	57/66423-00-035	10/30/24	\$ 8,673,017	
Sacramento City Unified	Sacramento	Nicholas Elementary	57/67439-00-079	10/30/24	\$ 3,234,409	
Encinitas Union Elementary	San Diego	Ocean Knoll Elementary	57/68080-00-014	10/30/24	\$ 1,021,545	
San Luis Coastal Unified	San Luis Obispo	Laguna Middle	57/68809-00-033	10/30/24	\$ 1,031,010	
Ravenswood City Elementary	San Mateo	Belle Haven Elementary	57/68999-00-019	10/30/24	\$ 5,459,624	
Mountain View-Los Altos Union High	Santa Clara	Mountain View High	57/69609-00-008	10/30/24	\$ 5,893,518	
Piner-Olivet Union Elementary	Sonoma	Morrice Schaefer Charter	57/70870-00-006	10/30/24	\$ 673,382	
•		Grace M. Davis High		10/30/24		
Modesto City High	Stanislaus Stanislaus	Grace M. Davis High	57/71175-00-005 57/71175-00-006	10/30/24	\$ 3,820,068 \$ 2,801,664	
Modesto City High						
Modesto City High	Stanislaus	Grace M. Davis High	57/71175-00-007	10/30/24	\$ 1,510,811	
Modesto City High	Stanislaus	Peter Johansen High	57/71175-00-008	10/30/24	\$ 18,623,600	
Rockford Elementary	Tulare	Rockford Elementary	57/72090-00-005	10/30/24	\$ 1,203,660	
Milpitas Unified	Santa Clara	Rancho Milpitas Middle	57/73387-00-017	10/30/24	\$ 6,445,330	
Milpitas Unified	Santa Clara	Thomas Russell Middle	57/73387-00-018	10/30/24	\$ 8,465,541	
Rowland Unified	Los Angeles	Nogales High	57/73452-00-035	10/30/24	\$ 1,682,476	
Caruthers Unified	Fresno	Monroe Elementary	57/75598-00-005	10/30/24	\$ 2,419,504	
Konocti Unified	Lake	Lower Lake High	57/64022-00-020	10/31/24	\$ 5,309,325	
Downey Unified	Los Angeles	Griffiths (Gordon) Middle	57/64451-00-042	10/31/24	\$ 1,137,002	
Downey Unified	Los Angeles	Sussman (Edward A.) Middle	57/64451-00-043	10/31/24	\$ 2,079,323	
Vacaville Unified	Solano	Vaca Pena Middle	57/70573-00-025	10/31/24	\$ 1,436,098	\$ -

SFP APPLICATIONS Modernization Acknowledged Applications Received Past Existing Authority as of March 31, 2025

				50.04 D. 4		Estimated
District	Country	Site Name	Application Number	50-04 Date Received	Estimated State Grant (a)	Financial Hardship (b)
Vacaville Unified	County Solano	Hemlock Elementary	57/70573-00-026	10/31/24		\$ -
Vacaville Unified	Solano	Orchard Elementary	57/70573-00-027	10/31/24	\$ 847,706	
Lindsay Unified	Tulare	John J. Cairns Continuation	57/71993-00-011	10/31/24	\$ 1,064,580	
Pomona Unified		Lorbeer Middle	57/64907-00-073	11/04/24		
Pomona Unified	Los Angeles	Ranch Hills Elementary	57/64907-00-073	11/04/24	\$ 1,801,365 \$ 1,877,585	
Pomona Unified	Los Angeles		57/64907-00-075	11/04/24		
	Los Angeles	Garey High	57/69823-00-015	11/04/24		
Santa Cruz City High Los Nietos	Santa Cruz	Santa Cruz High Ada S. Nelson Elementary	57/64758-00-012	11/04/24		
	Los Angeles San Bernardino					
Chaffey Joint Union High		Chaffey High	57/67652-00-009	11/11/24	\$ 11,195,775	
Salinas Union High	Monterey	Alisal High	57/66159-00-004	11/14/24	\$ 23,380,494	
Pond Union Elementary	Kern	Pond Elementary	57/63719-00-002****	11/15/24	\$ 262,227	
Valley Home Joint Elementary	Stanislaus	Valley Home Elementary	57/71324-00-002****	11/15/24	\$ 307,978	
Fresno Unified	Fresno	Addams Elementary	57/62166-00-154****	11/21/24	\$ 8,143,960	
Fresno Unified	Fresno	Columbia Elementary	57/62166-00-155****	11/21/24	\$ 4,953,413	
Fresno Unified	Fresno	Jackson Elementary	57/62166-00-156****	11/21/24	\$ 2,871,068	
Fresno Unified	Fresno	Del Mar Elementary	57/62166-00-157****	11/21/24	\$ 5,283,286	
Fresno Unified	Fresno	McLane High	57/62166-00-158****	11/21/24	\$ 37,764,914	
Fresno Unified	Fresno	Roosevelt High	57/62166-00-159****	11/21/24	\$ 40,118,626	
Fresno Unified	Fresno	Yosemite Middle	57/62166-00-160****	11/21/24	\$ 6,694,695	
Fresno Unified	Fresno	Roosevelt High	57/62166-00-161****	11/21/24	\$ 40,279,055	
Anderson Valley Unified	Mendocino	Anderson Valley Junior-Senior High	57/65540-00-006****	11/21/24	\$ 3,029,981	
Ukiah Unified	Mendocino	Calpella Elementary	57/65615-00-014	11/22/24	\$ 1,213,000	
Ukiah Unified	Mendocino	Frank Zeek Elementary	57/65615-00-015	11/22/24	\$ 3,050,256	
Grant Elementary	Shasta	Grant Elementary	57/70003-00-003	11/22/24	\$ 242,473	
Exeter Unified	Tulare	Wilson Middle	57/76836-00-003	11/22/24	\$ 2,088,005	
Buellton Union Elementary	Santa Barbara	Jonata Middle	57/69138-00-005	11/25/24	\$ 1,517,682	
Caruthers Unified	Fresno	Monroe Elementary	57/75598-00-006****	11/25/24	\$ 2,419,504	
San Bernardino City Unified	San Bernardino	Sierra High	57/67876-00-124****	11/26/24	\$ 6,036,450	
San Bernardino City Unified	San Bernardino	San Gorgonio High	57/67876-00-125****	11/26/24	\$ 28,431,969	
Simi Valley Unified	Ventura	Royal High	57/72603-00-040****	11/26/24	\$ 25,811,268	
Simi Valley Unified	Ventura	Simi Valley High	57/72603-00-041****	11/26/24	\$ 24,852,742	
Simi Valley Unified	Ventura	Santa Susana High	57/72603-00-042****	11/26/24	\$ 13,119,375	
Sanger Unified	Fresno	Lincoln Elementary	57/62414-00-025****	12/03/24	\$ 3,812,692	
Sanger Unified	Fresno	Jackson Elementary	57/62414-00-026****	12/03/24	\$ 4,223,725	
Sanger Unified	Fresno	Washington Academic Middle	57/62414-00-027****	12/03/24	\$ 6,603,049	
Sanger Unified	Fresno	Wilson Elementary	57/62414-00-028****	12/03/24	\$ 4,571,500	
Sanger Unified	Fresno	Lone Star Elementary	57/62414-00-029****	12/03/24	\$ 4,289,466	
Greenfield Union	Kern	Leon H. Ollivier Middle	57/63503-00-014****	12/03/24	\$ 3,769,899	
Greenfield Union	Kern	Greenfield Middle	57/63503-00-015****	12/03/24	\$ 8,756,790	
El Rancho Unified	Los Angeles	North Ranchito Elementary	57/64527-00-026	12/03/24	\$ 1,286,053	\$ -
El Rancho Unified	Los Angeles	Magee Academy of Arts & Sciences	57/64527-00-027	12/03/24	\$ 994,182	
Grenada Elementary	Siskiyou	Grenada Elementary	57/70326-00-001	12/11/24	\$ 204,782	\$ 136,521
San Juan Unified	Sacramento	Katherine Johnson Middle	57/67447-05-001	01/07/25	\$ 5,557,319	
Colton Joint Unified	San Bernardino	Colton Middle	57/67686-00-029	01/08/25	\$ 3,744,938	

						Estimated
				50-04 Date	Estimated State	Financial
District	County	Site Name	Application Number		Grant (a)	Hardship (b)
Riverdale Joint Unified	Fresno	Fipps Primary	57/75408-00-010****	01/09/25	\$ 3,368,194	
Riverdale Joint Unified	Fresno	Riverdale Elementary	57/75408-00-011****	01/09/25	\$ 5,187,803	
Riverdale Joint Unified	Fresno	Riverdale High	57/75408-00-012****	01/09/25	\$ 6,586,188	
Hermosa Beach City Elementary	Los Angeles	Hermosa View Elementary	57/64600-00-012	01/10/25	\$ 147,277	
Le Grand Union Elementary	Merced	Le Grand Elementary	57/65722-00-004	01/15/25	\$ 391,338	
Vallecitos Elementary	San Diego	Vallecitos Elementary	57/68437-00-002	01/17/25	\$ 173,627	
Tamalpais Union High	Marin	Redwood High	57/65482-00-008	01/21/25	\$ 3,300,698	
River Delta Joint Unified	Sacramento	D. H. White Elementary	57/67413-00-006	01/23/25	\$ 2,583,084	
Alhambra Unified	Los Angeles	San Gabriel High	57/75713-00-040	01/31/25	\$ 8,795,807	
Santa Rosa High	Sonoma	Montgomery High	57/70920-00-017	02/03/25	\$ 7,696,282	
Fountain Valley Elementary	Orange	Courreges (Roch) Elementary	57/66498-00-027	02/05/25	\$ 353,786	
Elk Grove Unified	Sacramento	Charles E. Mack Elementary	57/67314-00-050	02/05/25	\$ 5,858,281	
Tulare City	Tulare	Roosevelt Elementary	57/72231-00-014	02/11/25	\$ 2,799,208	
Tamalpais Union High	Marin	Redwood High	57/65482-00-009	02/12/25	\$ 3,785,320	
Wheatland Union High	Yuba	Wheatland Union High	57/72769-00-005	02/13/25	\$ 1,246,978	
Dublin Unified	Alameda	Murray Elementary	57/75093-00-019	02/14/25	\$ 3,482,921	
Sausalito Marin City	Marin	Dr. Martin Luther King Jr. Academy	57/65474-00-003	02/18/25	\$ 930,166	
Palm Springs Unified	Riverside	James Workman Middle	57/67173-00-019	02/19/25	\$ 9,638,824	\$ -
River Delta Joint Unified	Sacramento	Riverview Middle	57/67413-00-007	02/20/25	\$ 1,749,721	\$ -
Corning Union Elementary	Tehama	West Street Elementary	57/71498-00-004	02/21/25	\$ 3,413,767	
Pomona Unified	Los Angeles	Pomona High	57/64907-00-076	02/27/25	\$ 1,669,223	\$ -
Mesa Union Elementary	Ventura	Mesa Elementary	57/72470-00-003	02/27/25	\$ 4,967,728	
Pleasanton Unified	Alameda	Pleasanton Middle	57/75101-00-028	02/28/25	\$ 5,292,912	
Lucia Mar Unified	San Luis Obispo	Ocean View Elementary	57/68759-00-027	03/05/25	\$ 3,896,431	\$ -
Covina-Valley Unified	Los Angeles	Ben Lomond Elementary	57/64436-00-012	03/06/25	\$ 3,183,143	\$ -
Simi Valley Unified	Ventura	Garden Grove Elementary	57/72603-00-043	03/06/25	\$ 6,404,230	
Simi Valley Unified	Ventura	Valley View Middle	57/72603-00-044	03/06/25	\$ 2,030,529	\$ -
Anaheim Union High	Orange	Anaheim High	57/66431-01-006	03/10/25	\$ 2,748,541	\$ -
San Bernardino City Unified	San Bernardino	Emmerton Elementary	57/67876-00-126	03/10/25	\$ 7,517,032	\$ -
Newport-Mesa Unified	Orange	Whittier Elementary	57/66597-00-056	03/11/25	\$ 2,043,912	\$ -
San Bernardino City Unified	San Bernardino	Davidson Elementary	57/67876-00-127	03/13/25	\$ 3,032,143	\$ -
San Bernardino City Unified	San Bernardino	Cajon High	57/67876-00-128	03/13/25	\$ 36,113,550	\$ -
Pomona Unified	Los Angeles	Barfield Elementary	57/64907-00-077	03/14/25	\$ 1,310,673	\$ -
Newport-Mesa Unified	Orange	Newport Elementary	57/66597-00-057	03/17/25	\$ 3,498,254	\$ -
Ravenswood City Elementary	San Mateo	Cesar Chavez Ravenswood Middle	57/68999-00-020****	03/19/25	\$ 3,951,375	\$ -
Ravenswood City Elementary	San Mateo	Belle Haven Elementary	57/68999-00-021****	03/19/25	\$ 5,689,176	\$ -
Gridley Unified	Butte	Gridley High	57/75507-00-007****	03/20/25	\$ 3,449,374	\$ -
Anderson Valley Unified	Mendocino	Anderson Valley Elementary	57/65540-00-007	03/24/25	\$ 428,933	\$ -
Kirkwood Elementary	Tehama	Kirkwood Elementary	57/71555-00-001	03/24/25	\$ 67,883	\$ 45,255
Ventura Unified	Ventura	Juanamaria Elementary	57/72652-00-022	03/24/25	\$ 741,184	\$ -
Ventura Unified	Ventura	E. P. Foster Elementary	57/72652-00-023	03/24/25	\$ 1,306,757	\$ -
Newport-Mesa Unified	Orange	Woodland Elementary	57/66597-00-058	03/25/25	\$ 1,932,065	\$ -
Ontario-Montclair	San Bernardino	Ray Wiltsey Middle	57/67819-00-041	03/25/25	\$ 1,698,105	
Tustin Unified	Orange	Columbus Tustin Middle	57/73643-00-029	03/25/25	\$ 4,020,134	\$ -

SFP APPLICATIONS

Modernization Acknowledged Applications Received Past Existing Authority as of March 31, 2025

						Estimated
				50-04 Date		
District	County	Site Name	Application Number	Received	Grant (a)	Hardship (b)
Black Oak Mine Unified	El Dorado	Northside Elementary	57/73783-00-010	03/25/25	\$ 791,558	\$ -
Caliente Union Elementary	Kern	Piute Mountain Elementary	57/63388-00-001	03/26/25	\$ 65,591	\$ 43,727
Ventura Unified	Ventura	Lemon Grove	57/72652-00-024	03/27/25	\$ 844,979	\$ -
Sierra Unified	Fresno	Sierra High	57/75275-00-004	03/27/25	\$ 1,728,169	\$ 1,152,113
Foresthill Union Elementary	Placer	Foresthill Divide	57/66837-00-002	03/31/25	\$ 140,282	\$ 93,521
Foresthill Union Elementary	Placer	Foresthill Elementary	57/66837-00-003	03/31/25	\$ 144,816	\$ 96,544
Ventura Unified	Ventura	Buena High	57/72652-00-025	03/31/25	\$ 2,355,930	\$ -
					\$ 511,422,646	\$ 7,931,420
		Total amount	shown does not include duplicat	e submittals		\$ 519,354,066

^{****} This application has been identified as a duplicate submittal to a previously received application that has not yet been processed.

INF	OR	MA	ΓΙΟΝ	I ITEM
-----	----	----	------	--------

FACILITY HARDSHIP/REHABILITATION APPROVALS WITHOUT FUNDING

As of March 26, 2025

FACILITY HARDSHIP/REHABILITATION CONCEPTUAL AND DESIGN APPROVALS

As of the March 26, 2025 State Allocation Board Meeting

FACILITY HARDSHIP - CONCEPTUAL APPROVAL

School District	County	Program	Application Number	School Site Name	SAB Approval Date	Funding Application Due Date	E	stimated State Grant
Mountain Empire Unified	San Diego	Facility Hardship	51/68213-00-001*	Mountain Empire High	12/4/2023	Not Applicable*	\$	14,390,122
Camptonville Union Elementary	Yuba	Facility Hardship	58/72728-00-001*	Camptonville Elementary	2/26/2025	Not Applicable*	\$	75,000
Estimated Total Need (State Share)						\$	14.465.122	

REHABILITATION - DESIGN APPROVAL

School District	County	Program	Application Number	School Site Name	SAB Approval Date	Funding Application Due Date	Estimated Sta Grant	ate
Delphic Elementary	Siskiyou	Facility Hardship	58/70227-00-001**	Delphic Elementary	9/25/2024	3/25/2026	\$ 1,145,853	
Estimated Total Need (State Share)								

Facility Hardship and Rehabilitation Estimated Total Need (State Share)	\$ 15,610,975

^{*}This project has received conceptual approval from the State Allocation Board pursuant to SFP Regulation Section 1859.82.3. The District is not subject to a timeline to submit a funding request corresponding to this project. Conceptual approval does not reserve Bond Authority.

^{**}This project has received approval for design funding which is included in the Estimated State Grant amount.