# State Allocation Board Meeting Notice and Agenda



Lisa Silverman, Executive Officer Office of Public School Construction 707 3rd Street, 4<sup>th</sup> Floor West Sacramento, CA 95605

Public Meeting Wednesday, April 26, 2023 Department of General Services Ziggurat Building 707 3<sup>rd</sup> Street, 4<sup>th</sup> Floor, Conference Room 4-221\* West Sacramento, CA 95605 4:00 p.m.\*

The upcoming meeting of the State Allocation Board will be conducted by way of Zoom meeting and teleconference. This is consistent with Senate Bill 189 (Chapter 48, Statutes of 2022) to improve and enhance public access to state and local agency meetings during the COVID-19 pandemic and future state of emergencies by allowing broader access through teleconferencing options. The physical, publicly accessible teleconference location from which members of the public may observe and offer public comment is reflected above.

Interested persons may observe the meeting by going to Zoom Meeting at:

Join from a PC, Mac, iPad, iPhone or Android device: <u>https://us06web.zoom.us/j/89855133316?pwd=cUVWZEdxYVFqQ3V3VEFqNnVEQjRpUT09</u> Passcode: 761908 Or Telephone: Dial: USA 213 787 0529 US Toll USA 888 808 6929 US Toll-free Conference code: 991990

The Board will meet in Closed Session pursuant to Government Code Section 11126(e)(1).

General Information (916) 376-1771

For further information, please contact your Project Manager.

\*Meeting location and time subject to change.

Individuals who need auxiliary aids for effective participation are invited to make their requests and preferences known to Ms. Lisa Jones at (279) 946-8459 five days prior to the meeting.

A copy of the 10-Day Meeting Notice can be found on OPSC's website.

#### **CLOSED SESSION**

Pursuant to Government Code Section 11126(e)(1), the State Allocation Board will meet in Closed Session for the purpose of conferring with and receiving advice from legal counsel regarding pending litigation.

<u>SUBJECT</u>	PRESENTER	PAGE
Call Meeting to Order	Chair	
Roll Call	Secretary	
Table of Contents		i - ii
Alphabetical Listing		iii - vii
Minutes of March 22, 2023		1 - 8
Executive Officer Statement		9 - 10
CONSENT AGENDA		
SCHOOL FACILITY PROGRAM Resolution Eligibility Approvals Funding Priority Funding Apportionments Unfunded Approval Amended Approval Closeout Charter School Request to Hold Title to P Charter School Recission Substantial Progress Reduction to Costs Facility Hardship/Rehabilitation Program		11 12 - 25 26 - 78 79 - 123 124 - 127 128 129 130 - 133 134 - 140 141 - 142 143 - 148
OTHER PROGRAMS Unused Sites Program		149 - 152

NEXT MONTHLY STATE ALLOCATION BOARD MEETING - MAY 24, 2023

\* Unfunded Approval

<u>SUBJECT</u>	PAGE
FINANCIAL REPORTS	153 - 172
REPORTS, DISCUSSIONS, AND INFORMATION ITEMS	
State Allocation Board Three-Month Projected Workload Dates for 2023 State Allocation Board Meetings School Facility Program Unfunded List (Regulation Section 1859.95) School Facility Program Workload List California Preschool, Transitional Kindergarten and Full-Day Kindergarten Facilities Grant Workload List	173 - 174 175 176 - 178 179 - 188 189 - 198
School Facility Program Acknowledged List (Regulation Section 1859.95.1) Facility Hardship/Rehabilitation Approvals Without Funding Financial Hardship Regulation Section 1859.81	199 - 222 223 - 224 225 - 228

BARSTOW UNIFIEDSAN BERNARDINOSFP - Mod.Consent 79BENICIA UNIFIEDSOLANOSFP - Career TechConsent 79BRENTWOOD UNIONCONTRA COSTAUnused SitesConsent 149CAPISTRANO UNIFIEDORANGESFP - New Constr.Consent 26CAPISTRANO UNIFIEDORANGESFP - New Constr.Consent 14CASCADE UNION ELEMENTARYSHASTASFP - CharterConsent 79CASCADE UNION ELEMENTARYSHASTASFP - CharterConsent 79COACHELLA VALLEY UNIFIEDRIVERSIDESFP - Mod.Consent 12COACHELLA VALLEY UNIFIEDRIVERSIDESFP - Mod.Consent 26COTATI-ROHNERT PARK UNIFIEDSONOMAUnused SitesConsent 79DAVIS JOINT UNIFIEDYOLOSFP - Mod.Consent 79DAVIS JOINT UNIFIEDYOLOSFP - Mod.Consent 134EAST SIDE UNION HIGHSANTA CLARASFP - CharterConsent 134ELK GROVE UNIFIEDSACRAMENTOSFP - Mod.Consent 14ELK GROVE UNIFIEDSACRAMENTOSFP - Mod.Consent 14ELK GROVE UNIFIEDSAN JOAQUINSFP - New Constr.Consent 26ESCALON UNIFIEDSAN JOAQUINSFP - New Constr.Consent 14ESCALON UNIFIEDSOLANOSFP - New Constr.Consent 26FAIRFIELD-SUISUN UNIFIEDSOLANOSFP - New Constr.Consent 26FAIRFIELD-SUISUN UNIFIEDSOLANOSFP - New Constr.Consent 26GARDEN GROVE UNIFIEDORANGESFP - Mod.Consent 14GARDEN GROVE UNIF	School District	County	Category	Page No.
BRENTWOOD UNIONCONTRA COSTAUnused SitesConsent 149CAPISTRANO UNIFIEDORANGESFP - New Constr.Consent 26CAPISTRANO UNIFIEDORANGESFP - Mod.Consent 14CASCADE UNION ELEMENTARYSHASTASFP - CharterConsent 79CASCADE UNION ELEMENTARYSHASTASFP - CharterConsent 79COACHELLA VALLEY UNIFIEDRIVERSIDESFP - Mod.Consent 12COACHELLA VALLEY UNIFIEDRIVERSIDESFP - Mod.Consent 26COTATI-ROHNERT PARK UNIFIEDSONOMAUnused SitesConsent 79DAVIS JOINT UNIFIEDTULARESFP - Mod.Consent 26EAST SIDE UNION HIGHSANTA CLARASFP - CharterConsent 134EAST SIDE UNION HIGHSANTA CLARASFP - CharterConsent 134ELK GROVE UNIFIEDSACRAMENTOSFP - Mod.Consent 14ELK GROVE UNIFIEDSAN JOAQUINSFP - New Constr.Consent 14ESCALON UNIFIEDSAN JOAQUINSFP - New Constr.Consent 26ESCALON UNIFIEDSAN JOAQUINSFP - New Constr.Consent 26FAIRFIELD-SUISUN UNIFIEDSOLANOSFP - New Constr.Consent 26FARENWATER ELEMENTARYHUMBOLDTSFP - Mod.Consent 14GARDEN GROVE UNIFIEDORANGESFP - Mod.Consent 14GARDEN GROVE UNIFIED	BARSTOW UNIFIED	SAN BERNARDINO	SFP - Mod.	Consent 79
CAPISTRANO UNIFIEDORANGESFP - New Constr.Consent 26CAPISTRANO UNIFIEDORANGESFP - Mod.Consent 14CASCADE UNION ELEMENTARYSHASTASFP - CharterConsent 79CASCADE UNION ELEMENTARYSHASTASFP - CharterConsent 79COACHELLA VALLEY UNIFIEDRIVERSIDESFP - Mod.Consent 12COACHELLA VALLEY UNIFIEDRIVERSIDESFP - Mod.Consent 26COTATI-ROHNERT PARK UNIFIEDSONOMAUnused SitesConsent 50CUTLER-OROSI JOINT UNIFIEDTULARESFP - Mod.Consent 79DAVIS JOINT UNIFIEDYOLOSFP - Mod.Consent 26EAST SIDE UNION HIGHSANTA CLARASFP - CharterConsent 134EAST SIDE UNION HIGHSANTA CLARASFP - CharterConsent 134ELK GROVE UNIFIEDSACRAMENTOSFP - Mod.Consent 14ELK GROVE UNIFIEDSAN JOAQUINSFP - New Constr.Consent 14ESCALON UNIFIEDSAN JOAQUINSFP - New Constr.Consent 26ESCALON UNIFIEDSOLANOSFP - New Constr.Consent 26FAIRFIELD-SUISUN UNIFIEDSOLANOSFP - New Constr.Consent 26FRESHWATER ELEMENTARYHUMBOLDTSFP - Mod.Consent 26FRARFIELD-SUISUN UNIFIEDSOLANOSFP - New Constr.Consent 26GARDEN GROVE UNIFIEDORANGESFP - Mod.Consent 26GARDEN GROVE UNIFIEDORANGESFP - Mod.Consent 14GARDEN GROVE UNIFIEDORANGESFP - Mod.Consent 14GARDEN GROVE U	BENICIA UNIFIED	SOLANO	SFP - Career Tech	Consent 79
CAPISTRANO UNIFIEDORANGESFP - Mod.Consent 14CASCADE UNION ELEMENTARYSHASTASFP - CharterConsent 79CASCADE UNION ELEMENTARYSHASTASFP - CharterConsent 79COACHELLA VALLEY UNIFIEDRIVERSIDESFP - Mod.Consent 12COACHELLA VALLEY UNIFIEDRIVERSIDESFP - Mod.Consent 26COTATI-ROHNERT PARK UNIFIEDRIVERSIDESFP - Mod.Consent 26COTATI-ROHNERT PARK UNIFIEDTULARESFP - Mod.Consent 79DAVIS JOINT UNIFIEDTULARESFP - Mod.Consent 26EAST SIDE UNION HIGHSANTA CLARASFP - CharterConsent 134EAST SIDE UNION HIGHSANTA CLARASFP - CharterConsent 134ELK GROVE UNIFIEDSACRAMENTOSFP - Mod.Consent 144ELK GROVE UNIFIEDSACRAMENTOSFP - New Constr.Consent 14ESCALON UNIFIEDSAN JOAQUINSFP - New Constr.Consent 26ESCALON UNIFIEDSAN JOAQUINSFP - New Constr.Consent 26ESCALON UNIFIEDSOLANOSFP - New Constr.Consent 26FAIRFIELD-SUISUN UNIFIEDSOLANOSFP - New Constr.Consent 26GARDEN GROVE UNIFIEDORANGESFP - Mod.Consent 26GARDEN GROVE UNIFIEDORANGESFP - Mod.Consent 14GARDEN GROVE UNIFIED </td <td>BRENTWOOD UNION</td> <td>CONTRA COSTA</td> <td>Unused Sites</td> <td>Consent 149</td>	BRENTWOOD UNION	CONTRA COSTA	Unused Sites	Consent 149
CASCADE UNION ELEMENTARYSHASTASFP - CharterConsent 79CASCADE UNION ELEMENTARYSHASTASFP - CharterConsent 79COACHELLA VALLEY UNIFIEDRIVERSIDESFP - Mod.Consent 12COACHELLA VALLEY UNIFIEDRIVERSIDESFP - Mod.Consent 26COTATI-ROHNERT PARK UNIFIEDSONOMAUnused SitesConsent 79DAVIS JOINT UNIFIEDTULARESFP - Mod.Consent 79DAVIS JOINT UNIFIEDYOLOSFP - Mod.Consent 26EAST SIDE UNION HIGHSANTA CLARASFP - CharterConsent 134EAST SIDE UNION HIGHSACRAMENTOSFP - CharterConsent 134ELK GROVE UNIFIEDSACRAMENTOSFP - Mod.Consent 14ELK GROVE UNIFIEDSACRAMENTOSFP - Nod.Consent 26ESCALON UNIFIEDSAN JOAQUINSFP - New Constr.Consent 26ESCALON UNIFIEDSAN JOAQUINSFP - New Constr.Consent 26ESCALON UNIFIEDSAN JOAQUINSFP - New Constr.Consent 26FAIRFIELD-SUISUN UNIFIEDSOLANOSFP - New Constr.Consent 26FRESHWATER ELEMENTARYHUMBOLDTSFP - New Constr.Consent 26FRESHWATER ELEMENTARYHUMBOLDTSFP - New Constr.Consent 26GARDEN GROVE UNIFIEDORANGESFP - Mod.Consent 14GARDEN GROVE UN	CAPISTRANO UNIFIED	ORANGE	SFP - New Constr.	Consent 26
CASCADE UNION ELEMENTARYSHASTASFP - CharterConsent 79COACHELLA VALLEY UNIFIEDRIVERSIDESFP - Mod.Consent 12COACHELLA VALLEY UNIFIEDRIVERSIDESFP - Mod.Consent 26COTATI-ROHNERT PARK UNIFIEDSONOMAUnused SitesConsent 150CUTLER-OROSI JOINT UNIFIEDTULARESFP - Mod.Consent 79DAVIS JOINT UNIFIEDYOLOSFP - Mod.Consent 26EAST SIDE UNION HIGHSANTA CLARASFP - CharterConsent 134EAST SIDE UNION HIGHSANTA CLARASFP - CharterConsent 134ELK GROVE UNIFIEDSACRAMENTOSFP - Mod.Consent 14ELK GROVE UNIFIEDSACRAMENTOSFP - Mod.Consent 26ESCALON UNIFIEDSAN JOAQUINSFP - New Constr.Consent 14ESCALON UNIFIEDSAN JOAQUINSFP - New Constr.Consent 26ESCALON UNIFIEDSAN JOAQUINSFP - New Constr.Consent 26ESCALON UNIFIEDSOLANOSFP - New Constr.Consent 14FAIRFIELD-SUISUN UNIFIEDSOLANOSFP - New Constr.Consent 14FAIRFIELD-SUISUN UNIFIEDSOLANOSFP - New Constr.Consent 26GARDEN GROVE UNIFIEDORANGESFP - Mod.Consent 14GARDEN GROVE UNIFIED	CAPISTRANO UNIFIED	ORANGE	SFP - Mod.	Consent 14
COACHELLA VALLEY UNIFIEDRIVERSIDESFP - Mod.Consent 12COACHELLA VALLEY UNIFIEDRIVERSIDESFP - Mod.Consent 26COTATI-ROHNERT PARK UNIFIEDSONOMAUnused SitesConsent 150CUTLER-OROSI JOINT UNIFIEDTULARESFP - Mod.Consent 79DAVIS JOINT UNIFIEDYOLOSFP - Mod.Consent 26EAST SIDE UNION HIGHSANTA CLARASFP - CharterConsent 134EAST SIDE UNION HIGHSANTA CLARASFP - CharterConsent 134ELK GROVE UNIFIEDSACRAMENTOSFP - Mod.Consent 14ELK GROVE UNIFIEDSACRAMENTOSFP - Mod.Consent 14ELK GROVE UNIFIEDSAN JOAQUINSFP - New Constr.Consent 14ESCALON UNIFIEDSAN JOAQUINSFP - New Constr.Consent 26ESCALON UNIFIEDSOLANOSFP - New Constr.Consent 26FAIRFIELD-SUISUN UNIFIEDSOLANOSFP - New Constr.Consent 26FARESHWATER ELEMENTARYHUMBOLDTSFP - New Constr.Consent 26GARDEN GROVE UNIFIEDORANGESFP - Mod.Consent 14GARDEN GROVE UNIFIEDORANGESFP - Mod.Consent 26GARDEN GROVE UNIFIEDORA	CASCADE UNION ELEMENTARY	SHASTA	SFP - Charter	Consent 79
COACHELLA VALLEY UNIFIEDRIVERSIDESFP - Mod.Consent 26COTATI-ROHNERT PARK UNIFIEDSONOMAUnused SitesConsent 150CUTLER-OROSI JOINT UNIFIEDTULARESFP - Mod.Consent 79DAVIS JOINT UNIFIEDYOLOSFP - Mod.Consent 26EAST SIDE UNION HIGHSANTA CLARASFP - CharterConsent 134EAST SIDE UNION HIGHSANTA CLARASFP - CharterConsent 134ELK GROVE UNIFIEDSACRAMENTOSFP - Mod.Consent 14ELK GROVE UNIFIEDSACRAMENTOSFP - Mod.Consent 14ESCALON UNIFIEDSAN JOAQUINSFP - New Constr.Consent 14ESCALON UNIFIEDSAN JOAQUINSFP - New Constr.Consent 26ESCALON UNIFIEDSAN JOAQUINSFP - New Constr.Consent 26FAIRFIELD-SUISUN UNIFIEDSOLANOSFP - New Constr.Consent 14FAIRFIELD-SUISUN UNIFIEDSOLANOSFP - New Constr.Consent 26GARDEN GROVE UNIFIEDORANGESFP - Mod.Consent 14GARDEN GROVE UNIFIEDORANGESFP - Mod.Consent 26GARDEN GROVE UNIFIEDORANGESFP - Mod.Consent 26GARDEN GROVE UNIFIEDORANGE<	CASCADE UNION ELEMENTARY	SHASTA	SFP - Charter	Consent 79
COTATI-ROHNERT PARK UNIFIEDSONOMAUnused SitesConsent 150CUTLER-OROSI JOINT UNIFIEDTULARESFP - Mod.Consent 79DAVIS JOINT UNIFIEDYOLOSFP - Mod.Consent 26EAST SIDE UNION HIGHSANTA CLARASFP - CharterConsent 134EAST SIDE UNION HIGHSANTA CLARASFP - CharterConsent 134ELK GROVE UNIFIEDSACRAMENTOSFP - Mod.Consent 14ELK GROVE UNIFIEDSACRAMENTOSFP - Mod.Consent 26ESCALON UNIFIEDSAN JOAQUINSFP - New Constr.Consent 26ESCALON UNIFIEDSAN JOAQUINSFP - New Constr.Consent 26ESCALON UNIFIEDSAN JOAQUINSFP - New Constr.Consent 26ESCALON UNIFIEDSOLANOSFP - New Constr.Consent 26FAIRFIELD-SUISUN UNIFIEDSOLANOSFP - New Constr.Consent 26FAIRFIELD-SUISUN UNIFIEDSOLANOSFP - New Constr.Consent 26GARDEN GROVE UNIFIEDORANGESFP - New Constr.Consent 26GARDEN GROVE UNIFIEDORANGESFP - Mod.Consent 14GARDEN GROVE UNIFIEDORANGESFP - Mod.Consent 26GARDEN GROVE UNIFIEDORANGESFP - Mod.Consent 26GARDEN GROVE UNIFIEDORANG	COACHELLA VALLEY UNIFIED	RIVERSIDE	SFP - Mod.	Consent 12
CUTLER-OROSI JOINT UNIFIEDTULARESFP - Mod.Consent 79DAVIS JOINT UNIFIEDYOLOSFP - Mod.Consent 26EAST SIDE UNION HIGHSANTA CLARASFP - CharterConsent 134EAST SIDE UNION HIGHSANTA CLARASFP - CharterConsent 134ELK GROVE UNIFIEDSACRAMENTOSFP - Mod.Consent 14ELK GROVE UNIFIEDSACRAMENTOSFP - Mod.Consent 26ESCALON UNIFIEDSAN JOAQUINSFP - New Constr.Consent 26ESCALON UNIFIEDSAN JOAQUINSFP - New Constr.Consent 26ESCALON UNIFIEDSAN JOAQUINSFP - New Constr.Consent 26ESCALON UNIFIEDSOLANOSFP - New Constr.Consent 26FAIRFIELD-SUISUN UNIFIEDSOLANOSFP - New Constr.Consent 26FAIRFIELD-SUISUN UNIFIEDSOLANOSFP - New Constr.Consent 26GARDEN GROVE UNIFIEDORANGESFP - New Constr.Consent 26GARDEN GROVE UNIFIEDORANGESFP - Mod.Consent 14GARDEN GROVE UNIFIEDORANGESFP - Mod.Consent 26GARDEN GROVE UNIFIEDORANGESFP - Mod.Consent 26GARDEN GROVE UNIFIEDORANGESFP - Mod.Consent 26GARDEN GROVE UNIFIEDORANGE	COACHELLA VALLEY UNIFIED	RIVERSIDE	SFP - Mod.	Consent 26
DAVIS JOINT UNIFIEDYOLOSFP - Mod.Consent 26EAST SIDE UNION HIGHSANTA CLARASFP - CharterConsent 134EAST SIDE UNION HIGHSANTA CLARASFP - CharterConsent 134ELK GROVE UNIFIEDSACRAMENTOSFP - Mod.Consent 14ELK GROVE UNIFIEDSACRAMENTOSFP - Mod.Consent 26ESCALON UNIFIEDSAN JOAQUINSFP - New Constr.Consent 14ESCALON UNIFIEDSAN JOAQUINSFP - New Constr.Consent 26ESCALON UNIFIEDSAN JOAQUINSFP - New Constr.Consent 26ESCALON UNIFIEDSAN JOAQUINSFP - New Constr.Consent 26FAIRFIELD-SUISUN UNIFIEDSOLANOSFP - New Constr.Consent 14FAIRFIELD-SUISUN UNIFIEDSOLANOSFP - New Constr.Consent 26GARDEN GROVE UNIFIEDORANGESFP - Mod.Consent 14GARDEN GROVE UNIFIEDORANGESFP - Mod.Consent 26GARDEN GROVE UNIFIEDORANGESFP - Mo	COTATI-ROHNERT PARK UNIFIED	SONOMA	Unused Sites	Consent 150
EAST SIDE UNION HIGHSANTA CLARASFP - CharterConsent 134EAST SIDE UNION HIGHSANTA CLARASFP - CharterConsent 134ELK GROVE UNIFIEDSACRAMENTOSFP - Mod.Consent 14ELK GROVE UNIFIEDSACRAMENTOSFP - Mod.Consent 26ESCALON UNIFIEDSAN JOAQUINSFP - New Constr.Consent 14ESCALON UNIFIEDSAN JOAQUINSFP - New Constr.Consent 26ESCALON UNIFIEDSAN JOAQUINSFP - New Constr.Consent 26ESCALON UNIFIEDSAN JOAQUINSFP - New Constr.Consent 26FAIRFIELD-SUISUN UNIFIEDSOLANOSFP - New Constr.Consent 14FAIRFIELD-SUISUN UNIFIEDSOLANOSFP - New Constr.Consent 26GARDEN GROVE UNIFIEDORANGESFP - New Constr.Consent 26GARDEN GROVE UNIFIEDORANGESFP - Mod.Consent 14GARDEN GROVE UNIFIEDORANGESFP - Mod.Consent 26GARDEN GROVE UNIFIEDORANGE <t< td=""><td>CUTLER-OROSI JOINT UNIFIED</td><td>TULARE</td><td>SFP - Mod.</td><td>Consent 79</td></t<>	CUTLER-OROSI JOINT UNIFIED	TULARE	SFP - Mod.	Consent 79
EAST SIDE UNION HIGHSANTA CLARASFP - CharterConsent 134ELK GROVE UNIFIEDSACRAMENTOSFP - Mod.Consent 14ELK GROVE UNIFIEDSACRAMENTOSFP - Mod.Consent 26ESCALON UNIFIEDSAN JOAQUINSFP - New Constr.Consent 14ESCALON UNIFIEDSAN JOAQUINSFP - New Constr.Consent 26ESCALON UNIFIEDSAN JOAQUINSFP - New Constr.Consent 26ESCALON UNIFIEDSAN JOAQUINSFP - New Constr.Consent 26ESCALON UNIFIEDSOLANOSFP - New Constr.Consent 26FAIRFIELD-SUISUN UNIFIEDSOLANOSFP - New Constr.Consent 26FRESHWATER ELEMENTARYHUMBOLDTSFP - New Constr.Consent 26GARDEN GROVE UNIFIEDORANGESFP - New Constr.Consent 14GARDEN GROVE UNIFIEDORANGESFP - Mod.Consent 26GARDEN GROVE UNIFIEDORANGESFP -	DAVIS JOINT UNIFIED	YOLO	SFP - Mod.	Consent 26
ELK GROVE UNIFIEDSACRAMENTOSFP - Mod.Consent 14ELK GROVE UNIFIEDSACRAMENTOSFP - Mod.Consent 26ESCALON UNIFIEDSAN JOAQUINSFP - New Constr.Consent 14ESCALON UNIFIEDSAN JOAQUINSFP - New Constr.Consent 26ESCALON UNIFIEDSAN JOAQUINSFP - New Constr.Consent 26ESCALON UNIFIEDSAN JOAQUINSFP - New Constr.Consent 26FAIRFIELD-SUISUN UNIFIEDSOLANOSFP - New Constr.Consent 14FAIRFIELD-SUISUN UNIFIEDSOLANOSFP - New Constr.Consent 26FRESHWATER ELEMENTARYHUMBOLDTSFP - New Constr.Consent 26GARDEN GROVE UNIFIEDORANGESFP - Mod.Consent 14GARDEN GROVE UNIFIEDORANGESFP - Mod.Consent 26GARDEN GROVE UNIFIEDORANGESFP - Mod. <td>EAST SIDE UNION HIGH</td> <td>SANTA CLARA</td> <td>SFP - Charter</td> <td>Consent 134</td>	EAST SIDE UNION HIGH	SANTA CLARA	SFP - Charter	Consent 134
ELK GROVE UNIFIEDSACRAMENTOSFP - Mod.Consent 26ESCALON UNIFIEDSAN JOAQUINSFP - New Constr.Consent 14ESCALON UNIFIEDSAN JOAQUINSFP - New Constr.Consent 26ESCALON UNIFIEDSAN JOAQUINSFP - Mod.Consent 26FAIRFIELD-SUISUN UNIFIEDSOLANOSFP - New Constr.Consent 14FAIRFIELD-SUISUN UNIFIEDSOLANOSFP - New Constr.Consent 26FRESHWATER ELEMENTARYHUMBOLDTSFP - New Constr.Consent 26GARDEN GROVE UNIFIEDORANGESFP - New Constr.Consent 14GARDEN GROVE UNIFIEDORANGESFP - Mod.Consent 26GARDEN GROVE UNIFIEDORANGESFP - Mod.Co	EAST SIDE UNION HIGH	SANTA CLARA	SFP - Charter	Consent 134
ESCALON UNIFIEDSAN JOAQUINSFP - New Constr.Consent 14ESCALON UNIFIEDSAN JOAQUINSFP - New Constr.Consent 26ESCALON UNIFIEDSAN JOAQUINSFP - Mod.Consent 26FAIRFIELD-SUISUN UNIFIEDSOLANOSFP - New Constr.Consent 14FAIRFIELD-SUISUN UNIFIEDSOLANOSFP - New Constr.Consent 26FRESHWATER ELEMENTARYHUMBOLDTSFP - New Constr.Consent 26GARDEN GROVE UNIFIEDORANGESFP - New Constr.Consent 14GARDEN GROVE UNIFIEDORANGESFP - Mod.Consent 26GARDEN GROVE UNIFIEDORANGESFP - Mod.Con	ELK GROVE UNIFIED	SACRAMENTO	SFP - Mod.	Consent 14
ESCALON UNIFIEDSAN JOAQUINSFP - New Constr.Consent 26ESCALON UNIFIEDSAN JOAQUINSFP - Mod.Consent 26FAIRFIELD-SUISUN UNIFIEDSOLANOSFP - New Constr.Consent 14FAIRFIELD-SUISUN UNIFIEDSOLANOSFP - New Constr.Consent 26FRESHWATER ELEMENTARYHUMBOLDTSFP - New Constr.Consent 26GARDEN GROVE UNIFIEDORANGESFP - Mod.Consent 14GARDEN GROVE UNIFIEDORANGESFP - Mod.Consent 26GARDEN GROVE UNIFIEDORANGESFP - Mod.Consent 26 </td <td>ELK GROVE UNIFIED</td> <td>SACRAMENTO</td> <td>SFP - Mod.</td> <td>Consent 26</td>	ELK GROVE UNIFIED	SACRAMENTO	SFP - Mod.	Consent 26
ESCALON UNIFIEDSAN JOAQUINSFP - Mod.Consent 26FAIRFIELD-SUISUN UNIFIEDSOLANOSFP - New Constr.Consent 14FAIRFIELD-SUISUN UNIFIEDSOLANOSFP - New Constr.Consent 26FRESHWATER ELEMENTARYHUMBOLDTSFP - New Constr.Consent 26GARDEN GROVE UNIFIEDORANGESFP - Mod.Consent 14GARDEN GROVE UNIFIEDORANGESFP - Mod.Consent 26GARDEN GROVE UNIFIEDORANGESFP - Mod.Consent 26	ESCALON UNIFIED	SAN JOAQUIN	SFP - New Constr.	Consent 14
FAIRFIELD-SUISUN UNIFIEDSOLANOSFP - New Constr.Consent 14FAIRFIELD-SUISUN UNIFIEDSOLANOSFP - New Constr.Consent 26FRESHWATER ELEMENTARYHUMBOLDTSFP - New Constr.Consent 26GARDEN GROVE UNIFIEDORANGESFP - Mod.Consent 14GARDEN GROVE UNIFIEDORANGESFP - Mod.Consent 26GARDEN GROVE UNIFIEDORANGESFP - Mod.Consent 26	ESCALON UNIFIED	SAN JOAQUIN	SFP - New Constr.	Consent 26
FAIRFIELD-SUISUN UNIFIEDSOLANOSFP - New Constr.Consent 26FRESHWATER ELEMENTARYHUMBOLDTSFP - New Constr.Consent 26GARDEN GROVE UNIFIEDORANGESFP - Mod.Consent 14GARDEN GROVE UNIFIEDORANGESFP - Mod.Consent 26GARDEN GROVE UNIFIEDORANGESFP - Mod.Consent 26	ESCALON UNIFIED	SAN JOAQUIN	SFP - Mod.	Consent 26
FRESHWATER ELEMENTARYHUMBOLDTSFP - New Constr.Consent 26GARDEN GROVE UNIFIEDORANGESFP - Mod.Consent 14GARDEN GROVE UNIFIEDORANGESFP - Mod.Consent 26GARDEN GROVE UNIFIEDORANGESFP - Mod.Consent 26	FAIRFIELD-SUISUN UNIFIED	SOLANO	SFP - New Constr.	Consent 14
GARDEN GROVE UNIFIEDORANGESFP - Mod.Consent 14GARDEN GROVE UNIFIEDORANGESFP - Mod.Consent 26GARDEN GROVE UNIFIEDORANGESFP - Mod.Consent 26	FAIRFIELD-SUISUN UNIFIED	SOLANO	SFP - New Constr.	Consent 26
GARDEN GROVE UNIFIEDORANGESFP - Mod.Consent 14GARDEN GROVE UNIFIEDORANGESFP - Mod.Consent 26GARDEN GROVE UNIFIEDORANGESFP - Mod.Consent 26	FRESHWATER ELEMENTARY	HUMBOLDT	SFP - New Constr.	Consent 26
GARDEN GROVE UNIFIEDORANGESFP - Mod.Consent 14GARDEN GROVE UNIFIEDORANGESFP - Mod.Consent 14GARDEN GROVE UNIFIEDORANGESFP - Mod.Consent 14GARDEN GROVE UNIFIEDORANGESFP - Mod.Consent 26GARDEN GROVE UNIFIEDORANGESFP - Mod.Consent 26	GARDEN GROVE UNIFIED	ORANGE	SFP - Mod.	Consent 14
GARDEN GROVE UNIFIEDORANGESFP - Mod.Consent 14GARDEN GROVE UNIFIEDORANGESFP - Mod.Consent 14GARDEN GROVE UNIFIEDORANGESFP - Mod.Consent 26GARDEN GROVE UNIFIEDORANGESFP - Mod.Consent 26	GARDEN GROVE UNIFIED	ORANGE	SFP - Mod.	Consent 14
GARDEN GROVE UNIFIEDORANGESFP - Mod.Consent 14GARDEN GROVE UNIFIEDORANGESFP - Mod.Consent 26GARDEN GROVE UNIFIEDORANGESFP - Mod.Consent 26	GARDEN GROVE UNIFIED	ORANGE	SFP - Mod.	Consent 14
GARDEN GROVE UNIFIEDORANGESFP - Mod.Consent 26GARDEN GROVE UNIFIEDORANGESFP - Mod.Consent 26GARDEN GROVE UNIFIEDORANGESFP - Mod.Consent 26GARDEN GROVE UNIFIEDORANGESFP - Mod.Consent 26	GARDEN GROVE UNIFIED	ORANGE	SFP - Mod.	Consent 14
GARDEN GROVE UNIFIEDORANGESFP - Mod.Consent 26GARDEN GROVE UNIFIEDORANGESFP - Mod.Consent 26GARDEN GROVE UNIFIEDORANGESFP - Mod.Consent 26	GARDEN GROVE UNIFIED	ORANGE	SFP - Mod.	Consent 14
GARDEN GROVE UNIFIEDORANGESFP - Mod.Consent 26GARDEN GROVE UNIFIEDORANGESFP - Mod.Consent 26	GARDEN GROVE UNIFIED	ORANGE	SFP - Mod.	Consent 26
GARDEN GROVE UNIFIED ORANGE SFP - Mod. Consent 26	GARDEN GROVE UNIFIED	ORANGE	SFP - Mod.	Consent 26
	GARDEN GROVE UNIFIED	ORANGE	SFP - Mod.	Consent 26
GARDEN GROVE UNIFIED ORANGE SFP - Mod. Consent 26	GARDEN GROVE UNIFIED	ORANGE	SFP - Mod.	Consent 26
	GARDEN GROVE UNIFIED	ORANGE	SFP - Mod.	Consent 26

GREENFIELD UNION ELEMENTARYMONTEREYSFP - Mod.Consent 12GREENFIELD UNION ELEMENTARYMONTEREYSFP - Mod.Consent 14GREENFIELD UNION ELEMENTARYMONTEREYSFP - Mod.Consent 14GREENFIELD UNION ELEMENTARYMONTEREYSFP - Mod.Consent 14GREENFIELD UNION ELEMENTARYMONTEREYSFP - Mod.Consent 26GREENFIELD UNION ELEMENTARYMONTEREYSFP - Mod.Consent 26GREENFIELD UNION ELEMENTARYMONTEREYSFP - Mod.Consent 26GREENFIELD UNION ELEMENTARYMONTEREYSFP - Mod.Consent 26HAYWARD UNIFIEDALAMEDASFP - CharterConsent 79HAYWARD UNIFIEDALAMEDASFP - CharterConsent 79IRVINE UNIFIEDORANGESFP - Mod.Consent 14IRVINE UNIFIEDORANGESFP - Mod.Consent 14IRVINE UNIFIEDORANGESFP - Mod.Consent 14IRVINE UNIFIEDORANGESFP - Mod.Consent 26IRVINE UNIFIEDCONTRA COSTASFP - Mod.Consent 26IRVINE UNIFIEDLOS ANGELESSFP - Mod.Consent 79LAFAYETTE ELEMENTARYMARINSFP - Mod.Consent 79LOS ANGELES UN	School District	County	Category	Page No.
GREENFIELD UNION ELEMENTARYMONTEREYSFP - Mod.Consent 14GREENFIELD UNION ELEMENTARYMONTEREYSFP - Mod.Consent 14GREENFIELD UNION ELEMENTARYMONTEREYSFP - Mod.Consent 26GREENFIELD UNION ELEMENTARYMONTEREYSFP - Mod.Consent 26GREENFIELD UNION ELEMENTARYMONTEREYSFP - Mod.Consent 26GREENFIELD UNION ELEMENTARYMONTEREYSFP - Mod.Consent 26HAYWARD UNIFIEDALAMEDASFP - CharterConsent 79HAYWARD UNIFIEDORANGESFP - Mod.Consent 14IRVINE UNIFIEDORANGESFP - Mod.Consent 26IRVINE UNIFIEDORANGESFP - Mod.Consent 26IRVINE UNIFIEDORANGESFP - Mod.Consent 26IRVINE UNIFIEDCONTRA COSTASFP - Mod.Consent 79LOS ANGELES UNIFIEDLOS ANGELESSFP - Mod.Consent 14LOS ANGELES UNIFIEDLOS ANGELESSFP - Mod.Consent 130LOS ANG	GREENFIELD UNION ELEMENTARY	MONTEREY	SFP - Mod.	Consent 12
GREENFIELD UNION ELEMENTARYMONTEREYSFP - Mod.Consent 14GREENFIELD UNION ELEMENTARYMONTEREYSFP - Mod.Consent 14GREENFIELD UNION ELEMENTARYMONTEREYSFP - Mod.Consent 26GREENFIELD UNION ELEMENTARYMONTEREYSFP - Mod.Consent 26GREENFIELD UNION ELEMENTARYMONTEREYSFP - Mod.Consent 26HAYWARD UNIFIEDALAMEDASFP - CharterConsent 79HAYWARD UNIFIEDALAMEDASFP - CharterConsent 79IRVINE UNIFIEDORANGESFP - Mod.Consent 14IRVINE UNIFIEDORANGESFP - Mod.Consent 26IRVINE UNIFIEDORANGESFP - Mod.Consent 26IRVINE UNIFIEDORANGESFP - Mod.Consent 26IRVINE UNIFIEDORANGESFP - Mod.Consent 26IRVINE UNIFIEDCONTRA COSTASFP - Mod.Consent 79LAFAYETTE ELEMENTARYMARINSFP - Mod.Consent 79LOS ANGELES UNIFIEDLOS ANGELESSFP - Mod.Consent 79LOS ANGELES UNIFIEDLOS ANGELESSFP - Mod.Consent 79LOS ANGELES UNIFIEDLOS ANGELESSFP - Mod.Consent 14LOS ANGELES UNIFIEDLOS ANGELESSFP - Mod.Consent 14LOS ANGELES UNIFIED	GREENFIELD UNION ELEMENTARY	MONTEREY	SFP - Mod.	Consent 14
GREENFIELD UNION ELEMENTARYMONTEREYSFP - Mod.Consent 14GREENFIELD UNION ELEMENTARYMONTEREYSFP - Mod.Consent 26GREENFIELD UNION ELEMENTARYMONTEREYSFP - Mod.Consent 26HAYWARD UNIFIEDALAMEDASFP - CharterConsent 79HAYWARD UNIFIEDALAMEDASFP - CharterConsent 79IRVINE UNIFIEDORANGESFP - Mod.Consent 14IRVINE UNIFIEDORANGESFP - Mod.Consent 26IRVINE UNIFIEDORANGESFP - Mod.Consent 26IRVINE UNIFIEDORANGESFP - Mod.Consent 26IRVINE UNIFIEDORANGESFP - Mod.Consent 26IRVINE UNIFIEDORANGESFP - Mod.Consent 26JOHN SWETT UNIFIEDCONTRA COSTASFP - Mod.Consent 26KENTFIELD ELEMENTARYMARINSFP - Mod.Consent 79LAFAYETTE ELEMENTARYCONTRA COSTASFP - Mod.Consent 79LOS ANGELES UNIFIEDLOS ANGELESSFP - CharterConsent 79LOS ANGELES UNIFIEDLOS ANGELESSFP - Mod.Consent 14LOS ANGELES UNIFIEDLOS ANGELESSFP - Mod.Consent 14LOS ANGELES UNIFIEDLOS ANGELES<	GREENFIELD UNION ELEMENTARY	MONTEREY	SFP - Mod.	Consent 14
GREENFIELD UNION ELEMENTARYMONTEREYSFP - Mod.Consent 26GREENFIELD UNION ELEMENTARYMONTEREYSFP - Mod.Consent 26GREENFIELD UNION ELEMENTARYMONTEREYSFP - Mod.Consent 26HAYWARD UNIFIEDALAMEDASFP - CharterConsent 79HAYWARD UNIFIEDALAMEDASFP - CharterConsent 79IRVINE UNIFIEDORANGESFP - Mod.Consent 14IRVINE UNIFIEDORANGESFP - Mod.Consent 26IRVINE UNIFIEDORANGESFP - Mod.Consent 26IRVINE UNIFIEDORANGESFP - Mod.Consent 26IRVINE UNIFIEDORANGESFP - Mod.Consent 26JOHN SWETT UNIFIEDCONTRA COSTASFP - Mod.Consent 14JOHN SWETT UNIFIEDCONTRA COSTASFP - Mod.Consent 26KENTFIELD ELEMENTARYMARINSFP - Mod.Consent 79LAFAYETTE ELEMENTARYCONTRA COSTASFP - Mod.Consent 79LOS ANGELES UNIFIEDLOS ANGELESSFP - CharterConsent 128LOS ANGELES UNIFIEDLOS ANGELESSFP - Mod.Consent 14LOS ANGELES UNIFIEDLOS ANGELESSFP - Mod.Consent 14LOS ANGELES UNIFIEDLOS ANGELESSFP - Mod.Consent 14LOS ANGELES UNIFIED	GREENFIELD UNION ELEMENTARY	MONTEREY	SFP - Mod.	Consent 14
GREENFIELD UNION ELEMENTARYMONTEREYSFP - Mod.Consent 26GREENFIELD UNION ELEMENTARYMONTEREYSFP - Mod.Consent 26HAYWARD UNIFIEDALAMEDASFP - CharterConsent 79HAYWARD UNIFIEDALAMEDASFP - CharterConsent 79IRVINE UNIFIEDALAMEDASFP - CharterConsent 14IRVINE UNIFIEDORANGESFP - Mod.Consent 26IRVINE UNIFIEDCONTRA COSTASFP - Mod.Consent 14JOHN SWETT UNIFIEDCONTRA COSTASFP - Mod.Consent 26KENTFIELD ELEMENTARYMARINSFP - Mod.Consent 79LOS ANGELES UNIFIEDLOS ANGELESSFP - CharterConsent 79LOS ANGELES UNIFIEDLOS ANGELESSFP - CharterConsent 14LOS ANGELES UNIFIEDLOS ANGELESSFP - Mod.Consent 14LOS ANGELES UNIFIEDLOS ANGELESSFP - Mod.Consent 14LOS ANGELES UNIFIEDLOS ANGELESSFP - Mod.Consent 14LOS ANGELES UNIFIEDLOS ANGELES	GREENFIELD UNION ELEMENTARY	MONTEREY	SFP - Mod.	Consent 14
GREENFIELD UNION ELEMENTARYMONTEREYSFP - Mod.Consent 26HAYWARD UNIFIEDALAMEDASFP - CharterConsent 79HAYWARD UNIFIEDALAMEDASFP - CharterConsent 79IRVINE UNIFIEDORANGESFP - Mod.Consent 14IRVINE UNIFIEDORANGESFP - Mod.Consent 26IRVINE UNIFIEDORANGESFP - Mod.Consent 26IRVINE UNIFIEDORANGESFP - Mod.Consent 26JOHN SWETT UNIFIEDCONTRA COSTASFP - Mod.Consent 14JOHN SWETT UNIFIEDCONTRA COSTASFP - Mod.Consent 79LAFAYETTE ELEMENTARYMARINSFP - Mod.Consent 79LOS ANGELES UNIFIEDLOS ANGELESSFP - CharterConsent 79LOS ANGELES UNIFIEDLOS ANGELESSFP - CharterConsent 14LOS ANGELES UNIFIEDLOS ANGELESSFP - Mod.Consent 14LOS ANGELES UNIFIED	GREENFIELD UNION ELEMENTARY	MONTEREY	SFP - Mod.	Consent 26
HAYWARD UNIFIEDALAMEDASFP - CharterConsent 79HAYWARD UNIFIEDALAMEDASFP - CharterConsent 79IRVINE UNIFIEDORANGESFP - Mod.Consent 14IRVINE UNIFIEDORANGESFP - Mod.Consent 26IRVINE UNIFIEDORANGESFP - Mod.Consent 26IRVINE UNIFIEDORANGESFP - Mod.Consent 26JOHN SWETT UNIFIEDCONTRA COSTASFP - Mod.Consent 14JOHN SWETT UNIFIEDCONTRA COSTASFP - Mod.Consent 26KENTFIELD ELEMENTARYMARINSFP - Mod.Consent 79LAFAYETTE ELEMENTARYCONTRA COSTASFP - Mod.Consent 79LOS ANGELES UNIFIEDLOS ANGELESSFP - CharterConsent 79LOS ANGELES UNIFIEDLOS ANGELESSFP - CharterConsent 14LOS ANGELES UNIFIEDLOS ANGELESSFP - Mod.Consent 14LOS ANGELES UNIFIED <td< td=""><td>GREENFIELD UNION ELEMENTARY</td><td>MONTEREY</td><td>SFP - Mod.</td><td>Consent 26</td></td<>	GREENFIELD UNION ELEMENTARY	MONTEREY	SFP - Mod.	Consent 26
HAYWARD UNIFIEDALAMEDASFP - CharterConsent 79IRVINE UNIFIEDORANGESFP - Mod.Consent 14IRVINE UNIFIEDORANGESFP - Mod.Consent 26IRVINE UNIFIEDORANGESFP - Mod.Consent 26IRVINE UNIFIEDORANGESFP - Mod.Consent 26IRVINE UNIFIEDORANGESFP - Mod.Consent 26JOHN SWETT UNIFIEDORANGESFP - Mod.Consent 26JOHN SWETT UNIFIEDCONTRA COSTASFP - Mod.Consent 26KENTFIELD ELEMENTARYMARINSFP - Mod.Consent 79LAFAYETTE ELEMENTARYCONTRA COSTASFP - Mod.Consent 79LOS ANGELES UNIFIEDLOS ANGELESSFP - CharterConsent 79LOS ANGELES UNIFIEDLOS ANGELESSFP - CharterConsent 14LOS ANGELES UNIFIEDLOS ANGELESSFP - Mod.Consent 14LOS ANGELES UNIFIEDLOS ANGELE	GREENFIELD UNION ELEMENTARY	MONTEREY	SFP - Mod.	Consent 26
IRVINE UNIFIEDORANGESFP - Mod.Consent 14IRVINE UNIFIEDORANGESFP - Mod.Consent 14IRVINE UNIFIEDORANGESFP - Mod.Consent 14IRVINE UNIFIEDORANGESFP - Mod.Consent 14IRVINE UNIFIEDORANGESFP - Mod.Consent 26IRVINE UNIFIEDORANGESFP - Mod.Consent 26IRVINE UNIFIEDORANGESFP - Mod.Consent 26IRVINE UNIFIEDORANGESFP - Mod.Consent 26JOHN SWETT UNIFIEDORANGESFP - Mod.Consent 26JOHN SWETT UNIFIEDCONTRA COSTASFP - Mod.Consent 26JOHN SWETT UNIFIEDCONTRA COSTASFP - Mod.Consent 26KENTFIELD ELEMENTARYMARINSFP - Mod.Consent 79LAFAYETTE ELEMENTARYCONTRA COSTASFP - Mod.Consent 79LOS ANGELES UNIFIEDLOS ANGELESSFP - CharterConsent 79LOS ANGELES UNIFIEDLOS ANGELESSFP - CharterConsent 14LOS ANGELES UNIFIEDLOS ANGELESSFP - Mod.Consent 14LYWOOD UNIFIED	HAYWARD UNIFIED	ALAMEDA	SFP - Charter	Consent 79
IRVINE UNIFIEDORANGESFP - Mod.Consent 14IRVINE UNIFIEDORANGESFP - Mod.Consent 14IRVINE UNIFIEDORANGESFP - Mod.Consent 14IRVINE UNIFIEDORANGESFP - Mod.Consent 26IRVINE UNIFIEDORANGESFP - Mod.Consent 26IRVINE UNIFIEDORANGESFP - Mod.Consent 26IRVINE UNIFIEDORANGESFP - Mod.Consent 26JOHN SWETT UNIFIEDCONTRA COSTASFP - Mod.Consent 14JOHN SWETT UNIFIEDCONTRA COSTASFP - Mod.Consent 26KENTFIELD ELEMENTARYMARINSFP - Mod.Consent 79LAFAYETTE ELEMENTARYCONTRA COSTASFP - Mod.Consent 79LOS ANGELES UNIFIEDLOS ANGELESSFP - CharterConsent 79LOS ANGELES UNIFIEDLOS ANGELESSFP - CharterConsent 14LOS ANGELES UNIFIEDLOS ANGELESSFP - Mod.Consent 14LYWOOD	HAYWARD UNIFIED	ALAMEDA	SFP - Charter	Consent 79
IRVINE UNIFIEDORANGESFP - Mod.Consent 14IRVINE UNIFIEDORANGESFP - Mod.Consent 14IRVINE UNIFIEDORANGESFP - Mod.Consent 26IRVINE UNIFIEDORANGESFP - Mod.Consent 26IRVINE UNIFIEDORANGESFP - Mod.Consent 26JOHN SWETT UNIFIEDORANGESFP - Mod.Consent 14JOHN SWETT UNIFIEDCONTRA COSTASFP - Mod.Consent 14JOHN SWETT UNIFIEDCONTRA COSTASFP - Mod.Consent 26KENTFIELD ELEMENTARYMARINSFP - Mod.Consent 79LAFAYETTE ELEMENTARYCONTRA COSTASFP - Mod.Consent 79LOS ANGELES UNIFIEDLOS ANGELESSFP - CharterConsent 79LOS ANGELES UNIFIEDLOS ANGELESSFP - CharterConsent 128LOS ANGELES UNIFIEDLOS ANGELESSFP - Mod.Consent 130LOS ANGELES UNIFIEDLOS ANGELESSFP - Mod.Consent 14LOS ANGELES UNIFIEDLOS ANGELESSFP - Mod.Consent 14 <td>IRVINE UNIFIED</td> <td>ORANGE</td> <td>SFP - Mod.</td> <td>Consent 14</td>	IRVINE UNIFIED	ORANGE	SFP - Mod.	Consent 14
IRVINE UNIFIEDORANGESFP - Mod.Consent 14IRVINE UNIFIEDORANGESFP - Mod.Consent 26IRVINE UNIFIEDORANGESFP - Mod.Consent 26IRVINE UNIFIEDORANGESFP - Mod.Consent 26JOHN SWETT UNIFIEDORANGESFP - Mod.Consent 14JOHN SWETT UNIFIEDCONTRA COSTASFP - Mod.Consent 14JOHN SWETT UNIFIEDCONTRA COSTASFP - Mod.Consent 26KENTFIELD ELEMENTARYMARINSFP - Mod.Consent 79LAFAYETTE ELEMENTARYCONTRA COSTASFP - Mod.Consent 79LOS ANGELES UNIFIEDLOS ANGELESSFP - CharterConsent 79LOS ANGELES UNIFIEDLOS ANGELESSFP - CharterConsent 128LOS ANGELES UNIFIEDLOS ANGELESSFP - Mod.Consent 14LOS ANGELESUNIFIEDLOS ANGELESSFP - Mod.Consent 14LOS ANGELESSFP - Mod.Consent 14LYNWOOD UNIFIEDLOS ANGELESSFP - Mod.Consent 14MANHATTAN BEACH	IRVINE UNIFIED	ORANGE	SFP - Mod.	Consent 14
IRVINE UNIFIEDORANGESFP - Mod.Consent 26IRVINE UNIFIEDORANGESFP - Mod.Consent 26IRVINE UNIFIEDORANGESFP - Mod.Consent 26JOHN SWETT UNIFIEDCONTRA COSTASFP - Mod.Consent 14JOHN SWETT UNIFIEDCONTRA COSTASFP - Mod.Consent 26KENTFIELD ELEMENTARYMARINSFP - Mod.Consent 79LAFAYETTE ELEMENTARYCONTRA COSTASFP - Mod.Consent 79LOS ANGELES UNIFIEDLOS ANGELESSFP - CharterConsent 79LOS ANGELES UNIFIEDLOS ANGELESSFP - CharterConsent 128LOS ANGELES UNIFIEDLOS ANGELESSFP - CharterConsent 130LOS ANGELES UNIFIEDLOS ANGELESSFP - Mod.Consent 14LOS ANGELESSFP - Mod.Consent 14LYNWOOD UNIFIEDLOS ANGELESSFP - Mod.Consent 14MAN	IRVINE UNIFIED	ORANGE	SFP - Mod.	Consent 14
IRVINE UNIFIEDORANGESFP - Mod.Consent 26IRVINE UNIFIEDORANGESFP - Mod.Consent 26JOHN SWETT UNIFIEDCONTRA COSTASFP - Mod.Consent 14JOHN SWETT UNIFIEDCONTRA COSTASFP - Mod.Consent 26KENTFIELD ELEMENTARYMARINSFP - Mod.Consent 79LAFAYETTE ELEMENTARYCONTRA COSTASFP - Mod.Consent 79LOS ANGELES UNIFIEDLOS ANGELESSFP - CharterConsent 79LOS ANGELES UNIFIEDLOS ANGELESSFP - CharterConsent 128LOS ANGELES UNIFIEDLOS ANGELESSFP - CharterConsent 130LOS ANGELES UNIFIEDLOS ANGELESSFP - Mod.Consent 14LOS ANGELES UNIFIEDLOS ANGELESSFP - Mod.Consent 14LYNWOOD UNIFIEDLOS ANGELESSFP - Mod.Consent 14MANHATTAN BEACH UNIFIEDLOS ANGELESSFP - Mod.Consent 14MANHATTAN BEACH UNIFIEDLOS ANGELESSFP - Mod.Consent 26	IRVINE UNIFIED	ORANGE	SFP - Mod.	Consent 14
IRVINE UNIFIEDORANGESFP - Mod.Consent 26JOHN SWETT UNIFIEDCONTRA COSTASFP - Mod.Consent 14JOHN SWETT UNIFIEDCONTRA COSTASFP - Mod.Consent 26KENTFIELD ELEMENTARYMARINSFP - Mod.Consent 79LAFAYETTE ELEMENTARYCONTRA COSTASFP - Mod.Consent 79LOS ANGELES UNIFIEDLOS ANGELESSFP - CharterConsent 79LOS ANGELES UNIFIEDLOS ANGELESSFP - CharterConsent 128LOS ANGELES UNIFIEDLOS ANGELESSFP - CharterConsent 130LOS ANGELES UNIFIEDLOS ANGELESSFP - Mod.Consent 14LOS ANGELES UNIFIEDLOS ANGELESSFP - Mod.Consent 14LYNWOOD UNIFIEDLOS ANGELESSFP - Mod.Consent 79MANHATTAN BEACH UNIFIEDLOS ANGELESSFP - Mod.Consent 26MANHATTAN BEACH UNIFIEDLOS ANGELESSFP - Mod.Consent 26	IRVINE UNIFIED	ORANGE	SFP - Mod.	Consent 26
JOHN SWETT UNIFIEDCONTRA COSTASFP - Mod.Consent 14JOHN SWETT UNIFIEDCONTRA COSTASFP - Mod.Consent 26KENTFIELD ELEMENTARYMARINSFP - Mod.Consent 79LAFAYETTE ELEMENTARYCONTRA COSTASFP - Mod.Consent 79LOS ANGELES UNIFIEDLOS ANGELESSFP - CharterConsent 79LOS ANGELES UNIFIEDLOS ANGELESSFP - CharterConsent 128LOS ANGELES UNIFIEDLOS ANGELESSFP - CharterConsent 130LOS ANGELES UNIFIEDLOS ANGELESSFP - Mod.Consent 144LOS ANGELES UNIFIEDLOS ANGELESSFP - Mod.Consent 144LYNWOOD UNIFIEDLOS ANGELESSFP - Mod.Consent 144MANHATTAN BEACH UNIFIEDLOS ANGELESSFP - Mod.Consent 144MANHATTAN BEACH UNIFIEDLOS ANGELESSFP - Mod.Consent 26	IRVINE UNIFIED	ORANGE	SFP - Mod.	Consent 26
JOHN SWETT UNIFIEDCONTRA COSTASFP - Mod.Consent 26KENTFIELD ELEMENTARYMARINSFP - Mod.Consent 79LAFAYETTE ELEMENTARYCONTRA COSTASFP - Mod.Consent 79LOS ANGELES UNIFIEDLOS ANGELESSFP - CharterConsent 79LOS ANGELES UNIFIEDLOS ANGELESSFP - CharterConsent 128LOS ANGELES UNIFIEDLOS ANGELESSFP - CharterConsent 130LOS ANGELES UNIFIEDLOS ANGELESSFP - Mod.Consent 14LOS ANGELES UNIFIEDLOS ANGELESSFP - Mod.Consent 14LYNWOOD UNIFIEDLOS ANGELESSFP - Mod.Consent 14MANHATTAN BEACH UNIFIEDLOS ANGELESSFP - Mod.Consent 14MANHATTAN BEACH UNIFIEDLOS ANGELESSFP - Mod.Consent 26	IRVINE UNIFIED	ORANGE	SFP - Mod.	Consent 26
KENTFIELD ELEMENTARYMARINSFP - Mod.Consent 79LAFAYETTE ELEMENTARYCONTRA COSTASFP - Mod.Consent 79LOS ANGELES UNIFIEDLOS ANGELESSFP - CharterConsent 79LOS ANGELES UNIFIEDLOS ANGELESSFP - CharterConsent 128LOS ANGELES UNIFIEDLOS ANGELESSFP - CharterConsent 130LOS ANGELES UNIFIEDLOS ANGELESSFP - Mod.Consent 14LOS ANGELES UNIFIEDLOS ANGELESSFP - Mod.Consent 14MANHATTAN BEACH UNIFIEDLOS ANGELESSFP - Mod.Consent 14MANHATTAN BEACH UNIFIEDLOS ANGELESSFP - Mod.Consent 26	JOHN SWETT UNIFIED	CONTRA COSTA	SFP - Mod.	Consent 14
LAFAYETTE ELEMENTARYCONTRA COSTASFP - Mod.Consent 79LOS ANGELES UNIFIEDLOS ANGELESSFP - CharterConsent 79LOS ANGELES UNIFIEDLOS ANGELESSFP - CharterConsent 128LOS ANGELES UNIFIEDLOS ANGELESSFP - CharterConsent 130LOS ANGELES UNIFIEDLOS ANGELESSFP - Mod.Consent 14LOS ANGELES UNIFIEDLOS ANGELESSFP - Mod.Consent 14LYNWOOD UNIFIEDLOS ANGELESSFP - Career TechConsent 79MANHATTAN BEACH UNIFIEDLOS ANGELESSFP - Mod.Consent 14MANHATTAN BEACH UNIFIEDLOS ANGELESSFP - Mod.Consent 26	JOHN SWETT UNIFIED	CONTRA COSTA	SFP - Mod.	Consent 26
LOS ANGELES UNIFIEDLOS ANGELESSFP - CharterConsent 79LOS ANGELES UNIFIEDLOS ANGELESSFP - CharterConsent 128LOS ANGELES UNIFIEDLOS ANGELESSFP - CharterConsent 130LOS ANGELES UNIFIEDLOS ANGELESSFP - Mod.Consent 14LOS ANGELES UNIFIEDLOS ANGELESSFP - Mod.Consent 14LYNWOOD UNIFIEDLOS ANGELESSFP - Mod.Consent 79MANHATTAN BEACH UNIFIEDLOS ANGELESSFP - Mod.Consent 14MANHATTAN BEACH UNIFIEDLOS ANGELESSFP - Mod.Consent 26	KENTFIELD ELEMENTARY	MARIN	SFP - Mod.	Consent 79
LOS ANGELES UNIFIEDLOS ANGELESSFP - CharterConsent 128LOS ANGELES UNIFIEDLOS ANGELESSFP - CharterConsent 130LOS ANGELES UNIFIEDLOS ANGELESSFP - Mod.Consent 14LOS ANGELES UNIFIEDLOS ANGELESSFP - Mod.Consent 14LYNWOOD UNIFIEDLOS ANGELESSFP - Career TechConsent 79MANHATTAN BEACH UNIFIEDLOS ANGELESSFP - Mod.Consent 14MANHATTAN BEACH UNIFIEDLOS ANGELESSFP - Mod.Consent 26	LAFAYETTE ELEMENTARY	CONTRA COSTA	SFP - Mod.	Consent 79
LOS ANGELES UNIFIEDLOS ANGELESSFP - CharterConsent 130LOS ANGELES UNIFIEDLOS ANGELESSFP - Mod.Consent 14LOS ANGELES UNIFIEDLOS ANGELESSFP - Mod.Consent 14LYNWOOD UNIFIEDLOS ANGELESSFP - Career TechConsent 79MANHATTAN BEACH UNIFIEDLOS ANGELESSFP - Mod.Consent 14MANHATTAN BEACH UNIFIEDLOS ANGELESSFP - Mod.Consent 26	LOS ANGELES UNIFIED	LOS ANGELES	SFP - Charter	Consent 79
LOS ANGELES UNIFIEDLOS ANGELESSFP - Mod.Consent 14LOS ANGELES UNIFIEDLOS ANGELESSFP - Mod.Consent 14LOS ANGELES UNIFIEDLOS ANGELESSFP - Mod.Consent 14LOS ANGELES UNIFIEDLOS ANGELESSFP - Mod.Consent 14LYNWOOD UNIFIEDLOS ANGELESSFP - Career TechConsent 79MANHATTAN BEACH UNIFIEDLOS ANGELESSFP - Mod.Consent 14MANHATTAN BEACH UNIFIEDLOS ANGELESSFP - Mod.Consent 14	LOS ANGELES UNIFIED	LOS ANGELES	SFP - Charter	Consent 128
LOS ANGELES UNIFIEDLOS ANGELESSFP - Mod.Consent 14LOS ANGELES UNIFIEDLOS ANGELESSFP - Mod.Consent 14LOS ANGELES UNIFIEDLOS ANGELESSFP - Mod.Consent 14LYNWOOD UNIFIEDLOS ANGELESSFP - Career TechConsent 79MANHATTAN BEACH UNIFIEDLOS ANGELESSFP - Mod.Consent 14MANHATTAN BEACH UNIFIEDLOS ANGELESSFP - Mod.Consent 14MANHATTAN BEACH UNIFIEDLOS ANGELESSFP - Mod.Consent 26	LOS ANGELES UNIFIED	LOS ANGELES	SFP - Charter	Consent 130
LOS ANGELES UNIFIEDLOS ANGELESSFP - Mod.Consent 14LOS ANGELES UNIFIEDLOS ANGELESSFP - Mod.Consent 14LYNWOOD UNIFIEDLOS ANGELESSFP - Career TechConsent 79MANHATTAN BEACH UNIFIEDLOS ANGELESSFP - Mod.Consent 14MANHATTAN BEACH UNIFIEDLOS ANGELESSFP - Mod.Consent 26	LOS ANGELES UNIFIED	LOS ANGELES	SFP - Mod.	Consent 14
LOS ANGELES UNIFIEDLOS ANGELESSFP - Mod.Consent 14LYNWOOD UNIFIEDLOS ANGELESSFP - Career TechConsent 79MANHATTAN BEACH UNIFIEDLOS ANGELESSFP - Mod.Consent 14MANHATTAN BEACH UNIFIEDLOS ANGELESSFP - Mod.Consent 26	LOS ANGELES UNIFIED	LOS ANGELES	SFP - Mod.	Consent 14
LYNWOOD UNIFIEDLOS ANGELESSFP - Career TechConsent 79MANHATTAN BEACH UNIFIEDLOS ANGELESSFP - Mod.Consent 14MANHATTAN BEACH UNIFIEDLOS ANGELESSFP - Mod.Consent 26	LOS ANGELES UNIFIED	LOS ANGELES	SFP - Mod.	Consent 14
MANHATTAN BEACH UNIFIEDLOS ANGELESSFP - Mod.Consent 14MANHATTAN BEACH UNIFIEDLOS ANGELESSFP - Mod.Consent 26	LOS ANGELES UNIFIED	LOS ANGELES	SFP - Mod.	Consent 14
MANHATTAN BEACH UNIFIED LOS ANGELES SFP - Mod. Consent 26	LYNWOOD UNIFIED	LOS ANGELES	SFP - Career Tech	Consent 79
	MANHATTAN BEACH UNIFIED	LOS ANGELES	SFP - Mod.	Consent 14
MONTEREY PENINSULA UNIFIED MONTEREY SFP - Mod. Consent 26	MANHATTAN BEACH UNIFIED	LOS ANGELES	SFP - Mod.	Consent 26
	MONTEREY PENINSULA UNIFIED	MONTEREY	SFP - Mod.	Consent 26

MORGAN HILL UNIFIEDSANTA CLARASFP - CharterConsent 79MOUNTAIN VIEW ELEMENTARYLOS ANGELESSFP - Mod.Consent 12MOUNTAIN VIEW ELEMENTARYLOS ANGELESSFP - Mod.Consent 26MOUNTAIN VIEW ELEMENTARYLOS ANGELESSFP - Mod.Consent 26MOUNTAIN VIEW ELEMENTARYLOS ANGELESSFP - Mod.Consent 26MOUNTAIN VIEW ELEMENTARYLOS ANGELESSFP - Mod.Consent 26MATOMAS UNIFIEDSACRAMENTOSFP - CharterConsent 79NATOMAS UNIFIEDSACRAMENTOSFP - CharterConsent 79NATOMAS UNIFIEDORANGESFP - Mod.Consent 14NEWPORT-MESA UNIFIEDORANGESFP - Mod.Consent 14NEWPORT-MESA UNIFIEDORANGESFP - Mod.Consent 14NEWPORT-MESA UNIFIEDORANGESFP - Mod.Consent 14NEWPORT-MESA UNIFIEDORANGESFP - Mod.Consent 26NEWPORT-MESA UNIFIEDORANGESFP - Mod.Consent 26NEWPORT-MESA UNIFIEDORANGESFP - Mod.Consent 26NEWPORT-MESA UNIFIEDORANGESFP - Mod.Consent 26NEWPORT-MESA UNIFIEDORANGESFP - Mod.Consent 26NORRISKERNSFP - Mod.Consent 12NORRISKERNSFP - Mod.Consent 12NORRISKERNSFP - Mod.Consent 161NORRISKERNSFP - CharterConsent 79OAKLAND UNIFIEDALAMEDASFP - CharterConsent 79OAKLAND UNIFIEDALAMEDA <t< th=""><th>School District</th><th>County</th><th>Category</th><th>Page No.</th></t<>	School District	County	Category	Page No.
MOUNTAIN VIEW ELEMENTARYLOS ANGELESSFP - Mod.Consent 26MOUNTAIN VIEW ELEMENTARYLOS ANGELESSFP - Mod.Consent 26MATOMAS UNIFIEDSACRAMENTOSFP - CharterConsent 79NATOMAS UNIFIEDSACRAMENTOSFP - CharterConsent 79NATOMAS UNIFIEDSACRAMENTOSFP - CharterConsent 79NATOMAS UNIFIEDSACRAMENTOSFP - CharterConsent 79NEWPORT-MESA UNIFIEDORANGESFP - Mod.Consent 14NEWPORT-MESA UNIFIEDORANGESFP - Mod.Consent 14NEWPORT-MESA UNIFIEDORANGESFP - Mod.Consent 14NEWPORT-MESA UNIFIEDORANGESFP - Mod.Consent 14NEWPORT-MESA UNIFIEDORANGESFP - Mod.Consent 26NEWPORT-MESA UNIFIEDORANGESFP - Mod.Consent 26NEWPORT-MESA UNIFIEDORANGESFP - Mod.Consent 26NEWPORT-MESA UNIFIEDORANGESFP - Mod.Consent 26NEWPORT-MESA UNIFIEDORANGESFP - Mod.Consent 26NORRISKERNSFP - Mod.Consent 26NORRISKERNSFP - Mod.Consent 12NORRISKERNSFP - Mod.Consent 79OAKLAND UNIFIEDALAMEDASFP - CharterConsent 79OAKLAND UNIFIEDALAMEDASFP - CharterConsent 79OAKLAND UNIFIEDALAMEDASFP - CharterConsent 79OAKLAND UNIFIEDALAMEDASFP - New Constr.Consent 79OAKLAND UNIFIEDALAMEDASFP - New	MORGAN HILL UNIFIED	SANTA CLARA	SFP - Charter	Consent 79
MOUNTAIN VIEW ELEMENTARYLOS ANGELESSFP - Mod.Consent 26MOUNTAIN VIEW ELEMENTARYLOS ANGELESSFP - Mod.Consent 26NATOMAS UNIFIEDSACRAMENTOSFP - CharterConsent 79NATOMAS UNIFIEDSACRAMENTOSFP - CharterConsent 79NATOMAS UNIFIEDSACRAMENTOSFP - CharterConsent 79NEWPORT-MESA UNIFIEDORANGESFP - Mod.Consent 14NEWPORT-MESA UNIFIEDORANGESFP - Mod.Consent 26NEWPORT-MESA UNIFIEDORANGESFP - Mod.Consent 26NEWPORT-MESA UNIFIEDORANGESFP - Mod.Consent 26NEWPORT-MESA UNIFIEDORANGESFP - Mod.Consent 26NORRISKERNSFP - Mod.Consent 12NORRISKERNSFP - Mod.Consent 12NORRISKERNSFP - Mod.Consent 79OAKLAND UNIFIEDALAMEDASFP - CharterConsent 79OAKLAND UNIFIEDALAMEDASFP - CharterConsent 79OAKLAND UNIFIEDALAMEDASFP - CharterConsent 79OAKLAND UNIFIEDALAMEDASFP - New Consert 79OAKLAND UNIFIEDALAMEDASFP - New Consert 79PIEDMONT CITY UNIFIEDALAMEDASFP - New Consert 79<	MOUNTAIN VIEW ELEMENTARY	LOS ANGELES	SFP - Mod.	Consent 12
MOUNTAIN VIEW ELEMENTARYLOS ANGELESSFP - Mod.Consent 26NATOMAS UNIFIEDSACRAMENTOSFP - CharterConsent 79NATOMAS UNIFIEDSACRAMENTOSFP - CharterConsent 79NATOMAS UNIFIEDSACRAMENTOSFP - CharterConsent 79NEWPORT-MESA UNIFIEDORANGESFP - Mod.Consent 14NEWPORT-MESA UNIFIEDORANGESFP - Mod.Consent 14NEWPORT-MESA UNIFIEDORANGESFP - Mod.Consent 14NEWPORT-MESA UNIFIEDORANGESFP - Mod.Consent 14NEWPORT-MESA UNIFIEDORANGESFP - Mod.Consent 26NEWPORT-MESA UNIFIEDORANGESFP - Mod.Consent 26NEWPORT-MESA UNIFIEDORANGESFP - Mod.Consent 26NEWPORT-MESA UNIFIEDORANGESFP - Mod.Consent 26NEWPORT-MESA UNIFIEDORANGESFP - Mod.Consent 26NORRISKERNSFP - Mod.Consent 12NORRISKERNSFP - Mod.Consent 12NORRISKERNSFP - Mod.Consent 79OAKLAND UNIFIEDALAMEDASFP - CharterConsent 79OAKLAND UNIFIEDALAMEDASFP - CharterConsent 79OAKLAND UNIFIEDALAMEDASFP - Mod.Consent 79OAKLAND UNIFIEDALAMEDASFP - CharterConsent 79OAKLAND UNIFIEDALAMEDASFP - CharterConsent 79OAKLAND UNIFIEDALAMEDASFP - CharterConsent 79OAKLAND UNIFIEDALAMEDASFP - CharterConsent	MOUNTAIN VIEW ELEMENTARY	LOS ANGELES	SFP - Mod.	Consent 26
NATOMAS UNIFIEDSACRAMENTOSFP - CharterConsent 79NATOMAS UNIFIEDSACRAMENTOSFP - CharterConsent 79NATOMAS UNIFIEDSACRAMENTOSFP - CharterConsent 79NEWPORT-MESA UNIFIEDORANGESFP - Mod.Consent 14NEWPORT-MESA UNIFIEDORANGESFP - Mod.Consent 14NEWPORT-MESA UNIFIEDORANGESFP - Mod.Consent 14NEWPORT-MESA UNIFIEDORANGESFP - Mod.Consent 14NEWPORT-MESA UNIFIEDORANGESFP - Mod.Consent 26NEWPORT-MESA UNIFIEDORANGESFP - Mod.Consent 26NORRISKERNSFP - Mod.Consent 26NORRISKERNSFP - Mod.Consent 12NORRISKERNSFP - Mod.Consent 151OAKLAND UNIFIEDALAMEDASFP - CharterConsent 79OAKLAND UNIFIEDALAMEDASFP - CharterConsent 79OAKLAND UNIFIEDALAMEDASFP - New Consetr.79PIEDMONT CITY UNIFIEDALAMEDASFP - New Consetr.	MOUNTAIN VIEW ELEMENTARY	LOS ANGELES	SFP - Mod.	Consent 26
NATOMAS UNIFIEDSACRAMENTOSFP - CharterConsent 79NATOMAS UNIFIEDSACRAMENTOSFP - CharterConsent 79NEWPORT-MESA UNIFIEDORANGESFP - Mod.Consent 14NEWPORT-MESA UNIFIEDORANGESFP - Mod.Consent 14NEWPORT-MESA UNIFIEDORANGESFP - Mod.Consent 14NEWPORT-MESA UNIFIEDORANGESFP - Mod.Consent 14NEWPORT-MESA UNIFIEDORANGESFP - Mod.Consent 26NEWPORT-MESA UNIFIEDORANGESFP - Mod.Consent 26NORRISKERNSFP - Mod.Consent 12NORRISKERNSFP - Mod.Consent 12NORRISKERNSFP - Mod.Consent 26NORWALK-LA MIRADA UNIFIEDLOS ANGELESUnused SitesConsent 79OAKLAND UNIFIEDALAMEDASFP - CharterConsent 79OAKLAND UNIFIEDALAMEDASFP - CharterConsent 79OAKLAND UNIFIEDALAMEDASFP - Mod.Consent 79PIEDMONT CITY UNIFIEDALAMEDASFP - Mod.Consent 26PLAZA ELEMENTARYGLENNSFP - New Constr.WithdrawnPOINT ARENA JOINT UNION HIGHMENDOCINOSFP - Mod.Consent 79RESCUE UNION ELEMENTARYEL DORADOSF	MOUNTAIN VIEW ELEMENTARY	LOS ANGELES	SFP - Mod.	Consent 26
NATOMAS UNIFIEDSACRAMENTOSFP - CharterConsent 79NEWPORT-MESA UNIFIEDORANGESFP - Mod.Consent 14NEWPORT-MESA UNIFIEDORANGESFP - Mod.Consent 14NEWPORT-MESA UNIFIEDORANGESFP - Mod.Consent 14NEWPORT-MESA UNIFIEDORANGESFP - Mod.Consent 14NEWPORT-MESA UNIFIEDORANGESFP - Mod.Consent 26NEWPORT-MESA UNIFIEDORANGESFP - Mod.Consent 26NEWPORT-MESA UNIFIEDORANGESFP - Mod.Consent 26NEWPORT-MESA UNIFIEDORANGESFP - Mod.Consent 26NEWPORT-MESA UNIFIEDORANGESFP - Mod.Consent 26NORRISKERNSFP - Mod.Consent 12NORRISKERNSFP - Mod.Consent 12NORRISKERNSFP - Mod.Consent 151OAKLAND UNIFIEDALAMEDASFP - CharterConsent 79OAKLAND UNIFIEDALAMEDASFP - CharterConsent 79OAKLAND UNIFIEDALAMEDASFP - CharterConsent 79OAKLAND UNIFIEDALAMEDASFP - CharterConsent 79OAKLAND UNIFIEDALAMEDASFP - Mod.Consent 26PLAZA ELEMENTARYRIVERSIDESFP - Mod.Consent 79PIEDMONT CITY UNIFIEDALAMEDASFP - Mod.Consent 79PIEDMONT CITY UNIFIEDALAMEDASFP - Mod.Consent 79RESCUE UNION ELEMENTARYEL DORADOSFP - Mod.Consent 79RESCUE UNION ELEMENTARYEL DORADOSFP - Mod.Con	NATOMAS UNIFIED	SACRAMENTO	SFP - Charter	Consent 79
NEWPORT-MESA UNIFIEDORANGESFP - Mod.Consent 14NEWPORT-MESA UNIFIEDORANGESFP - Mod.Consent 14NEWPORT-MESA UNIFIEDORANGESFP - Mod.Consent 14NEWPORT-MESA UNIFIEDORANGESFP - Mod.Consent 14NEWPORT-MESA UNIFIEDORANGESFP - Mod.Consent 26NEWPORT-MESA UNIFIEDORANGESFP - Mod.Consent 26NEWPORT-MESA UNIFIEDORANGESFP - Mod.Consent 26NEWPORT-MESA UNIFIEDORANGESFP - Mod.Consent 26NEWPORT-MESA UNIFIEDORANGESFP - Mod.Consent 26NORRISKERNSFP - Mod.Consent 12NORRISKERNSFP - Mod.Consent 12NORRISKERNSFP - Mod.Consent 12NORWALK-LA MIRADA UNIFIEDLOS ANGELESUnused SitesConsent 151OAKLAND UNIFIEDALAMEDASFP - CharterConsent 79OAKLAND UNIFIEDALAMEDASFP - CharterConsent 79OAKLAND UNIFIEDALAMEDASFP - CharterConsent 79OAKLAND UNIFIEDALAMEDASFP - CharterConsent 79OAKLAND UNIFIEDALAMEDASFP - Mod.Consent 26PLAZA ELEMENTARYRIVERSIDESFP - Mod.Consent 26PLAZA ELEMENTARYGLENNSFP - Mod.Consent 79RESCUE UNION ELEMENTARYEL DORADOSFP - Mod.Consent 79RESCUE UNION ELEMENTARYEL DORADOSFP - Mod.Consent 79RIVERSIDEUNISEDSFP - Mod.Consent 79 <td>NATOMAS UNIFIED</td> <td>SACRAMENTO</td> <td>SFP - Charter</td> <td>Consent 79</td>	NATOMAS UNIFIED	SACRAMENTO	SFP - Charter	Consent 79
NEWPORT-MESA UNIFIEDORANGESFP - Mod.Consent 14NEWPORT-MESA UNIFIEDORANGESFP - Mod.Consent 14NEWPORT-MESA UNIFIEDORANGESFP - Mod.Consent 14NEWPORT-MESA UNIFIEDORANGESFP - Mod.Consent 26NEWPORT-MESA UNIFIEDORANGESFP - Mod.Consent 26NEWPORT-MESA UNIFIEDORANGESFP - Mod.Consent 26NEWPORT-MESA UNIFIEDORANGESFP - Mod.Consent 26NEWPORT-MESA UNIFIEDORANGESFP - Mod.Consent 26NORRISKERNSFP - Mod.Consent 12NORRISKERNSFP - Mod.Consent 26NORWALK-LA MIRADA UNIFIEDLOS ANGELESUnused SitesConsent 151OAKLAND UNIFIEDALAMEDASFP - CharterConsent 79OAKLAND UNIFIEDALAMEDASFP - CharterConsent 79PIEDMONT CITY UNIFIEDALAMEDASFP - Nod.Consent 26PLAZA ELEMENTARYGLENNSFP - New Constr.WithdrawnPOINT ARENA JOINT UNION HIGHMENDOCINOSFP - Mod.Consent 79RESCUE UNION ELEMENTARYEL DORADOSFP - Mod.Consent 79RIVERSIDE UNIFIEDRIVERSIDEUnused SitesConsent 79RIVERSIDE UNIFIEDRIVER	NATOMAS UNIFIED	SACRAMENTO	SFP - Charter	Consent 79
NEWPORT-MESA UNIFIEDORANGESFP - Mod.Consent 14NEWPORT-MESA UNIFIEDORANGESFP - Mod.Consent 26NEWPORT-MESA UNIFIEDORANGESFP - Mod.Consent 26NEWPORT-MESA UNIFIEDORANGESFP - Mod.Consent 26NEWPORT-MESA UNIFIEDORANGESFP - Mod.Consent 26NEWPORT-MESA UNIFIEDORANGESFP - Mod.Consent 26NORRISKERNSFP - Mod.Consent 12NORRISKERNSFP - Mod.Consent 26NORWALK-LA MIRADA UNIFIEDLOS ANGELESUnused SitesConsent 151OAKLAND UNIFIEDALAMEDASFP - CharterConsent 79OAKLAND UNIFIEDALAMEDASFP - CharterConsent 79PIEDMONT CITY UNIFIEDALAMEDASFP - Nod.Consent 26PLAZA ELEMENTARYGLENNSFP - New Constr.WithdrawnPOINT ARENA JOINT UNION HIGHMENDOCINOSFP - Mod.Consent 79RESCUE UNION ELEMENTARYEL DORADOSFP - Mod.Consent 79RIVERSIDE UNIFIEDRIVERSIDEUnused SitesConsent 79RIVERSIDE UNIFIEDRIVERSIDESFP - Mod.Consent 79RIVERSIDE UNIFIEDRIVERSIDESFP - Mod.Consent 79RIVERSIDE UNIFIEDRIVER	NEWPORT-MESA UNIFIED	ORANGE	SFP - Mod.	Consent 14
NEWPORT-MESA UNIFIEDORANGESFP - Mod.Consent 14NEWPORT-MESA UNIFIEDORANGESFP - Mod.Consent 26NEWPORT-MESA UNIFIEDORANGESFP - Mod.Consent 26NEWPORT-MESA UNIFIEDORANGESFP - Mod.Consent 26NEWPORT-MESA UNIFIEDORANGESFP - Mod.Consent 26NEWPORT-MESA UNIFIEDORANGESFP - Mod.Consent 26NORRISKERNSFP - Mod.Consent 12NORRISKERNSFP - Mod.Consent 26NORWALK-LA MIRADA UNIFIEDLOS ANGELESUnused SitesConsent 151OAKLAND UNIFIEDALAMEDASFP - CharterConsent 79OAKLAND UNIFIEDALAMEDASFP - CharterConsent 79PIEDMONT CITY UNIFIEDALAMEDASFP - Mod.Consent 26PLAZA ELEMENTARYGLENNSFP - New Constr.WithdrawnPOINT ARENA JOINT UNION HIGHMENDOCINOSFP - Mod.Consent 79RESCUE UNION ELEMENTARYEL DORADOSFP - Mod.Consent 79RIVERSIDEUNISEISConsent 79RIVERSIDEUnused SitesConsent 79RIVERSIDE UNIFIEDRIVERSIDEUnused SitesConsent 79RIVERSIDEUnused SitesConsent 79RIVERSIDE UNIFIEDRIVERSIDE	NEWPORT-MESA UNIFIED	ORANGE	SFP - Mod.	Consent 14
NEWPORT-MESA UNIFIEDORANGESFP - Mod.Consent 26NEWPORT-MESA UNIFIEDORANGESFP - Mod.Consent 26NEWPORT-MESA UNIFIEDORANGESFP - Mod.Consent 26NEWPORT-MESA UNIFIEDORANGESFP - Mod.Consent 26NORRISKERNSFP - Mod.Consent 12NORRISKERNSFP - Mod.Consent 26NORWALK-LA MIRADA UNIFIEDLOS ANGELESUnused SitesConsent 151OAKLAND UNIFIEDALAMEDASFP - CharterConsent 79OAKLAND UNIFIEDALAMEDASFP - CharterConsent 79PIEDMONT CITY UNIFIEDALAMEDASFP - Mod.Consent 26PLAZA ELEMENTARYRIVERSIDESFP - Mod.Consent 79PIEDMONT CITY UNIFIEDALAMEDASFP - Mod.Consent 79PIEDMONT CITY UNIFIEDALAMEDASFP - Mod.Consent 79RESCUE UNION ELEMENTARYEL DORADOSFP - Mod.Consent 79RESCUE UNION ELEMENTARYEL DORADOSFP - Mod.Consent 79RIVERSIDE UNIFIEDRIVERSIDEUnused SitesConsent 79RIVERSIDE UNIFIEDRIVERSIDEUnused SitesConsent 152ROCKLIN UNIFIEDPLACERSFP - New Constr.Consent 14	NEWPORT-MESA UNIFIED	ORANGE	SFP - Mod.	Consent 14
NEWPORT-MESA UNIFIEDORANGESFP - Mod.Consent 26NEWPORT-MESA UNIFIEDORANGESFP - Mod.Consent 26NEWPORT-MESA UNIFIEDORANGESFP - Mod.Consent 26NORRISKERNSFP - Mod.Consent 12NORRISKERNSFP - Mod.Consent 26NORWALK-LA MIRADA UNIFIEDLOS ANGELESUnused SitesConsent 151OAKLAND UNIFIEDALAMEDASFP - CharterConsent 79OAKLAND UNIFIEDALAMEDASFP - CharterConsent 79PIEDMONT CITY UNIFIEDALAMEDASFP - Nod.Consent 26PLAZA ELEMENTARYGLENNSFP - New Constr.WithdrawnPOINT ARENA JOINT UNION HIGHMENDOCINOSFP - New Constr.WithdrawnRESCUE UNION ELEMENTARYEL DORADOSFP - Mod.Consent 79RIVERSIDE UNION ELEMENTARYEL DORADOSFP - Mod.Consent 79RIVERSIDE UNIFIEDRIVERSIDEUnused SitesConsent 79RIVERSIDE UNION ELEMENTARYEL DORADOSFP - Mod.Consent 79RIVERSIDE UNIFIEDRIVERSIDEUnused SitesConsent 152ROCKLI	NEWPORT-MESA UNIFIED	ORANGE	SFP - Mod.	Consent 14
NEWPORT-MESA UNIFIEDORANGESFP - Mod.Consent 26NEWPORT-MESA UNIFIEDORANGESFP - Mod.Consent 26NORRISKERNSFP - Mod.Consent 12NORRISKERNSFP - Mod.Consent 26NORWALK-LA MIRADA UNIFIEDLOS ANGELESUnused SitesConsent 151OAKLAND UNIFIEDALAMEDASFP - CharterConsent 79OAKLAND UNIFIEDALAMEDASFP - CharterConsent 79PIEDMONT CITY UNIFIEDALAMEDASFP - Mod.Consent 26PLAZA ELEMENTARYGLENNSFP - New Constr.WithdrawnPOINT ARENA JOINT UNION HIGHMENDOCINOSFP - Mod.Consent 79RESCUE UNION ELEMENTARYEL DORADOSFP - Mod.Consent 79RIVERSIDEUNION ELEMENTARYEL DORADOSFP - Mod.Consent 79RIVERSIDE UNIFIEDRIVERSIDEUnused SitesConsent 152ROCKLIN UNIFIEDPLACERSFP - New Constr.Consent 141	NEWPORT-MESA UNIFIED	ORANGE	SFP - Mod.	Consent 26
NEWPORT-MESA UNIFIEDORANGESFP - Mod.Consent 26NORRISKERNSFP - Mod.Consent 12NORRISKERNSFP - Mod.Consent 12NORWALK-LA MIRADA UNIFIEDLOS ANGELESUnused SitesConsent 151OAKLAND UNIFIEDALAMEDASFP - CharterConsent 79OAKLAND UNIFIEDALAMEDASFP - CharterConsent 79PIEDMONT CITY UNIFIEDALAMEDASFP - CharterConsent 79PIEDMONT CITY UNIFIEDALAMEDASFP - Mod.Consent 26PLAZA ELEMENTARYGLENNSFP - New Constr.WithdrawnPOINT ARENA JOINT UNION HIGHMENDOCINOSFP - Mod.Consent 79RESCUE UNION ELEMENTARYEL DORADOSFP - Mod.Consent 79RIVERSIDE UNIFIEDRIVERSIDEUnused SitesConsent 79RIVERSIDE UNIFIEDRIVERSIDEUnused SitesConsent 152ROCKLIN UNIFIEDPLACERSFP - New Constr.Consent 141	NEWPORT-MESA UNIFIED	ORANGE	SFP - Mod.	Consent 26
NORRISKERNSFP - Mod.Consent 12NORRISKERNSFP - Mod.Consent 26NORWALK-LA MIRADA UNIFIEDLOS ANGELESUnused SitesConsent 151OAKLAND UNIFIEDALAMEDASFP - CharterConsent 79OAKLAND UNIFIEDALAMEDASFP - CharterConsent 79PIEDMONT CITY UNIFIEDALAMEDASFP - Mod.Consent 26PLAZA ELEMENTARYGLENNSFP - Mod.Consent 26PLAZA ELEMENTARYGLENNSFP - New Constr.WithdrawnPOINT ARENA JOINT UNION HIGHMENDOCINOSFP - CharterConsent 79RESCUE UNION ELEMENTARYEL DORADOSFP - Mod.Consent 79RIVERSIDE UNIFIEDRIVERSIDEUnused SitesConsent 79RIVERSIDE UNIFIEDRIVERSIDEUnused SitesConsent 152ROCKLIN UNIFIEDPLACERSFP - New Constr.Consent 141	NEWPORT-MESA UNIFIED	ORANGE	SFP - Mod.	Consent 26
NORRISKERNSFP - Mod.Consent 26NORWALK-LA MIRADA UNIFIEDLOS ANGELESUnused SitesConsent 151OAKLAND UNIFIEDALAMEDASFP - CharterConsent 79OAKLAND UNIFIEDALAMEDASFP - CharterConsent 141PERRIS ELEMENTARYRIVERSIDESFP - CharterConsent 79PIEDMONT CITY UNIFIEDALAMEDASFP - Mod.Consent 26PLAZA ELEMENTARYGLENNSFP - New Constr.WithdrawnPOINT ARENA JOINT UNION HIGHMENDOCINOSFP - CharterConsent 79RESCUE UNION ELEMENTARYEL DORADOSFP - Mod.Consent 79RIVERSIDE UNIFIEDRIVERSIDEUnused SitesConsent 79RIVERSIDE UNIFIEDPLACERSFP - New Constr.Consent 141	NEWPORT-MESA UNIFIED	ORANGE	SFP - Mod.	Consent 26
NORWALK-LA MIRADA UNIFIEDLOS ANGELESUnused SitesConsent 151OAKLAND UNIFIEDALAMEDASFP - CharterConsent 79OAKLAND UNIFIEDALAMEDASFP - CharterConsent 79OAKLAND UNIFIEDALAMEDASFP - CharterConsent 79OAKLAND UNIFIEDALAMEDASFP - CharterConsent 79OAKLAND UNIFIEDALAMEDASFP - CharterConsent 141PERRIS ELEMENTARYRIVERSIDESFP - CharterConsent 79PIEDMONT CITY UNIFIEDALAMEDASFP - Mod.Consent 26PLAZA ELEMENTARYGLENNSFP - New Constr.WithdrawnPOINT ARENA JOINT UNION HIGHMENDOCINOSFP - CharterConsent 79RESCUE UNION ELEMENTARYEL DORADOSFP - Mod.Consent 79RIVERSIDE UNIFIEDRIVERSIDEUnused SitesConsent 79RIVERSIDE UNIFIEDRIVERSIDEUnused SitesConsent 152ROCKLIN UNIFIEDPLACERSFP - New Constr.Consent 14	NORRIS	KERN	SFP - Mod.	Consent 12
OAKLAND UNIFIEDALAMEDASFP - CharterConsent 79OAKLAND UNIFIEDALAMEDASFP - CharterConsent 79OAKLAND UNIFIEDALAMEDASFP - CharterConsent 79OAKLAND UNIFIEDALAMEDASFP - CharterConsent 141PERRIS ELEMENTARYRIVERSIDESFP - CharterConsent 79PIEDMONT CITY UNIFIEDALAMEDASFP - Mod.Consent 26PLAZA ELEMENTARYGLENNSFP - New Constr.WithdrawnPOINT ARENA JOINT UNION HIGHMENDOCINOSFP - CharterConsent 79RESCUE UNION ELEMENTARYEL DORADOSFP - Mod.Consent 79RIVERSIDE UNIFIEDRIVERSIDEUnused SitesConsent 152ROCKLIN UNIFIEDPLACERSFP - New Constr.Consent 141	NORRIS	KERN	SFP - Mod.	Consent 26
OAKLAND UNIFIEDALAMEDASFP - CharterConsent 79OAKLAND UNIFIEDALAMEDASFP - CharterConsent 79OAKLAND UNIFIEDALAMEDASFP - CharterConsent 141PERRIS ELEMENTARYRIVERSIDESFP - CharterConsent 79PIEDMONT CITY UNIFIEDALAMEDASFP - Mod.Consent 26PLAZA ELEMENTARYGLENNSFP - New Constr.WithdrawnPOINT ARENA JOINT UNION HIGHMENDOCINOSFP - CharterConsent 79RESCUE UNION ELEMENTARYEL DORADOSFP - Mod.Consent 79RIVERSIDE UNION ELEMENTARYEL DORADOSFP - Mod.Consent 79RIVERSIDE UNIFIEDRIVERSIDEUnused SitesConsent 152ROCKLIN UNIFIEDPLACERSFP - New Constr.Consent 14	NORWALK-LA MIRADA UNIFIED	LOS ANGELES	Unused Sites	Consent 151
OAKLAND UNIFIEDALAMEDASFP - CharterConsent 79OAKLAND UNIFIEDALAMEDASFP - CharterConsent 141PERRIS ELEMENTARYRIVERSIDESFP - CharterConsent 79PIEDMONT CITY UNIFIEDALAMEDASFP - Mod.Consent 26PLAZA ELEMENTARYGLENNSFP - New Constr.WithdrawnPOINT ARENA JOINT UNION HIGHMENDOCINOSFP - CharterConsent 79RESCUE UNION ELEMENTARYEL DORADOSFP - Mod.Consent 79RIVERSIDE UNION ELEMENTARYEL DORADOSFP - Mod.Consent 79RIVERSIDE UNIFIEDRIVERSIDEUnused SitesConsent 152ROCKLIN UNIFIEDPLACERSFP - New Constr.Consent 14	OAKLAND UNIFIED	ALAMEDA	SFP - Charter	Consent 79
OAKLAND UNIFIEDALAMEDASFP - CharterConsent 141PERRIS ELEMENTARYRIVERSIDESFP - CharterConsent 79PIEDMONT CITY UNIFIEDALAMEDASFP - Mod.Consent 26PLAZA ELEMENTARYGLENNSFP - New Constr.WithdrawnPOINT ARENA JOINT UNION HIGHMENDOCINOSFP - CharterConsent 79RESCUE UNION ELEMENTARYEL DORADOSFP - Mod.Consent 79RIVERSIDE UNION ELEMENTARYEL DORADOSFP - Mod.Consent 79RIVERSIDE UNIFIEDRIVERSIDEUnused SitesConsent 152ROCKLIN UNIFIEDPLACERSFP - New Constr.Consent 14	OAKLAND UNIFIED	ALAMEDA	SFP - Charter	Consent 79
PERRIS ELEMENTARYRIVERSIDESFP - CharterConsent 79PIEDMONT CITY UNIFIEDALAMEDASFP - Mod.Consent 26PLAZA ELEMENTARYGLENNSFP - New Constr.WithdrawnPOINT ARENA JOINT UNION HIGHMENDOCINOSFP - CharterConsent 79RESCUE UNION ELEMENTARYEL DORADOSFP - Mod.WithdrawnRESCUE UNION ELEMENTARYEL DORADOSFP - Mod.Consent 79RIVERSIDE UNIFIEDRIVERSIDEUnused SitesConsent 152ROCKLIN UNIFIEDPLACERSFP - New Constr.Consent 14	OAKLAND UNIFIED	ALAMEDA	SFP - Charter	Consent 79
PIEDMONT CITY UNIFIEDALAMEDASFP - Mod.Consent 26PLAZA ELEMENTARYGLENNSFP - New Constr.WithdrawnPOINT ARENA JOINT UNION HIGHMENDOCINOSFP - CharterConsent 79RESCUE UNION ELEMENTARYEL DORADOSFP - Mod.WithdrawnRESCUE UNION ELEMENTARYEL DORADOSFP - Mod.Consent 79RIVERSIDE UNIFIEDRIVERSIDEUnused SitesConsent 152ROCKLIN UNIFIEDPLACERSFP - New Constr.Consent 14	OAKLAND UNIFIED	ALAMEDA	SFP - Charter	Consent 141
PLAZA ELEMENTARYGLENNSFP - New Constr.WithdrawnPOINT ARENA JOINT UNION HIGHMENDOCINOSFP - CharterConsent 79RESCUE UNION ELEMENTARYEL DORADOSFP - Mod.WithdrawnRESCUE UNION ELEMENTARYEL DORADOSFP - Mod.Consent 79RIVERSIDE UNIFIEDRIVERSIDEUnused SitesConsent 152ROCKLIN UNIFIEDPLACERSFP - New Constr.Consent 14	PERRIS ELEMENTARY	RIVERSIDE	SFP - Charter	Consent 79
POINT ARENA JOINT UNION HIGHMENDOCINOSFP - CharterConsent 79RESCUE UNION ELEMENTARYEL DORADOSFP - Mod.WithdrawnRESCUE UNION ELEMENTARYEL DORADOSFP - Mod.Consent 79RIVERSIDE UNIFIEDRIVERSIDEUnused SitesConsent 152ROCKLIN UNIFIEDPLACERSFP - New Constr.Consent 14	PIEDMONT CITY UNIFIED	ALAMEDA	SFP - Mod.	Consent 26
RESCUE UNION ELEMENTARYEL DORADOSFP - Mod.WithdrawnRESCUE UNION ELEMENTARYEL DORADOSFP - Mod.Consent 79RIVERSIDE UNIFIEDRIVERSIDEUnused SitesConsent 152ROCKLIN UNIFIEDPLACERSFP - New Constr.Consent 14	PLAZA ELEMENTARY	GLENN	SFP - New Constr.	Withdrawn
RESCUE UNION ELEMENTARYEL DORADOSFP - Mod.Consent 79RIVERSIDE UNIFIEDRIVERSIDEUnused SitesConsent 152ROCKLIN UNIFIEDPLACERSFP - New Constr.Consent 14	POINT ARENA JOINT UNION HIGH	MENDOCINO	SFP - Charter	Consent 79
RIVERSIDE UNIFIEDRIVERSIDEUnused SitesConsent 152ROCKLIN UNIFIEDPLACERSFP - New Constr.Consent 14	RESCUE UNION ELEMENTARY	EL DORADO	SFP - Mod.	Withdrawn
ROCKLIN UNIFIEDPLACERSFP - New Constr.Consent 14	RESCUE UNION ELEMENTARY	EL DORADO	SFP - Mod.	Consent 79
	RIVERSIDE UNIFIED	RIVERSIDE	Unused Sites	Consent 152
	ROCKLIN UNIFIED	PLACER	SFP - New Constr.	Consent 14
ROCKLIN UNIFIEDPLACERSFP - New Constr.Consent 26	ROCKLIN UNIFIED	PLACER	SFP - New Constr.	Consent 26

School District	County	Category	Page No.
SACRAMENTO CITY UNIFIED	SACRAMENTO	SFP - Charter	Consent 79
SACRAMENTO CITY UNIFIED	SACRAMENTO	SFP - Charter	Consent 79
SAN DIEGO UNIFIED	SAN DIEGO	SFP - Charter	Consent 79
SAN DIEGO UNIFIED	SAN DIEGO	SFP - Charter	Consent 79
SAN DIEGO UNIFIED	SAN DIEGO	SFP - Charter	Consent 124*
SAN DIEGO UNIFIED	SAN DIEGO	SFP - Charter	Consent 141
SAN FRANCISCO UNIFIED	SAN FRANCISCO	SFP - Mod.	Consent 26
SAN FRANCISCO UNIFIED	SAN FRANCISCO	SFP - Mod.	Consent 79
SAN JOAQUIN COE	SAN JOAQUIN	SFP - New Constr.	Consent 14
SAN JOAQUIN COE	SAN JOAQUIN	SFP - New Constr.	Consent 26
SAN JOAQUIN COE	SAN JOAQUIN	SFP - Mod.	Consent 14
SAN JOAQUIN COE	SAN JOAQUIN	SFP - Mod.	Consent 26
SAN JOSE UNIFIED	SANTA CLARA	SFP - Mod.	Consent 14
SAN JOSE UNIFIED	SANTA CLARA	SFP - Mod.	Consent 26
SAN JOSE UNIFIED	SANTA CLARA	SFP - Mod.	Consent 26
SAN JUAN UNIFIED	SACRAMENTO	SFP - Charter	Consent 79
SAN RAMON VALLEY UNIFIED	CONTRA COSTA	SFP - Mod.	Consent 14
SAN RAMON VALLEY UNIFIED	CONTRA COSTA	SFP - Mod.	Consent 26
SAN RAMON VALLEY UNIFIED	CONTRA COSTA	SFP - Mod.	Consent 26
SANTA ANA UNIFIED	ORANGE	SFP - New Constr.	Consent 143
SANTA BARBARA UNIFIED	SANTA BARBARA	SFP - Mod.	Consent 14
SANTA BARBARA UNIFIED	SANTA BARBARA	SFP - Mod.	Consent 26
SANTA BARBARA UNIFIED	SANTA BARBARA	SFP - Mod.	Consent 26
SANTA BARBARA UNIFIED	SANTA BARBARA	SFP - Mod.	Consent 26
SANTA ROSA HIGH	SONOMA	SFP - Career Tech	Consent 79
SCOTTS VALLEY UNIFIED	SANTA CRUZ	SFP - New Constr.	Consent 129
SOUTH PASADENA UNIFIED	LOS ANGELES	SFP - New Constr.	Consent 26
TUSTIN UNIFIED	ORANGE	SFP - Mod.	Consent 14
TUSTIN UNIFIED	ORANGE	SFP - Mod.	Consent 14
TUSTIN UNIFIED	ORANGE	SFP - Mod.	Consent 26
TUSTIN UNIFIED	ORANGE	SFP - Mod.	Consent 26
TUSTIN UNIFIED	ORANGE	SFP - Mod.	Consent 26

School District	County	Category	Page No.
TUSTIN UNIFIED	ORANGE	SFP - Career Tech	Consent 79
WALNUT VALLEY UNIFIED	LOS ANGELES	SFP - New Constr.	Consent 26
WASCO UNION HIGH	KERN	SFP - Mod.	Consent 79
WASCO UNION HIGH	KERN	SFP - Mod.	Consent 79
WHITTIER CITY	LOS ANGELES	SFP - Mod.	Consent 14
WHITTIER CITY	LOS ANGELES	SFP - Mod.	Consent 26
YUBA COUNTY OFFICE OF ED.	YUBA	SFP - Mod.	Consent 26

### OPSC PROGRAM CODES

#### SCHOOL FACILITY PROGRAM (SFP)

- **50 NEW CONSTRUCTION**
- 51 FACILITY HARDSHIP NEW CONSTRUCTION
- 52 SFP JOINT-USE
- 53 CRITICALLY OVERCROWDED SCHOOLS
- 54 CHARTER SCHOOL FACILITIES PROGRAM
- 55 CAREER TECH NEW CONSTRUCTION
- 56 OVERCROWDING RELIEF GRANT PROGRAM
- 57 MODERNIZATION
- 58 FACILITY HARDSHIP MODERNIZATION
- 59 CAREER TECH MODERNIZATION

#### **OTHER PROGRAMS**

- 25 STATE RELOCATABLE CLASSROOM PROGRAM
- 34 AIR CONDITIONING AND/OR INSULATION PROGRAM
- 40 DEFERRED MAINTENANCE PROGRAM
- 61 EMERGENCY REPAIR PROGRAM
- 70 FULL-DAY KINDERGARTEN FACILITIES GRANT PROGRAM NEW CONSTRUCTION
- 71 FULL-DAY KINDERGARTEN FACILITIES GRANT PROGRAM RETROFIT



#### MINUTES State Allocation Board March 22, 2023

Upon notice duly given, the meeting of the State Allocation Board (SAB) was held at the Department of General Services, Ziggurat Building, located at 707 3<sup>rd</sup> Street, 4<sup>th</sup> Floor, Room 4-221, in West Sacramento, California on March 22, 2023 at 10:00 a.m.

Ms. Gayle Miller, the SAB Chair, announced that pursuant to Senate Bill 189 (Chapter 48, Statutes of 2022) this meeting would be conducted by way of teleconference/Zoom meeting. The meeting was physically webcast from Room 4-221 in West Sacramento for anyone that would have liked to provide public comment in person.

Members of the SAB were present in order to establish a quorum for the meeting as follows:

- Gayle Miller, Chief Deputy Director, Policy, Department of Finance, designated representative for Joe Stephenshaw, Director, Department of Finance
- > Ana Lasso, Director, Department of General Services
- Juan Mireles, Director, School Facilities and Transportation Services Division, California Department of Education (CDE), designated representative for Tony Thurmond, Superintendent of Public Instruction
- > Jeremy Smith, Governor's appointee
- Senator Scott Wilk
- Assembly Member Mia Bonta
- > Assembly Member Al Muratsuchi
- Assembly Member Laurie Davies

Member of the SAB absent was as follows:

- Senator John Laird
- Vacant, Senate Member

Representative of the SAB was as follows:

Lisa Silverman, Executive Officer

Representatives of the Department of General Services, Office of Public School Construction (OPSC), were as follows:

- Lisa Silverman, Executive Officer
- > Barbara Kampmeinert, Deputy Executive Officer

Representative of the Department of General Services, Office of Legal Services, was as follows:

Ephraim Egan, Staff Counsel

With a quorum present, Ms. Miller, Chair, called the meeting to order at 10:00 a.m.

#### PRIOR MINUTES

A motion was made, and seconded, to approve the February 22, 2023 meeting Minutes. The Chair called for a roll-call vote and the motion carried per the following votes:

MEMBER	AYE	NAY	ABSTAIN	ABSENT
Senator Wilk	Х			
Senator Laird				Х
VACANT				
Assembly Member Bonta	Х			
Assembly Member Muratsuchi	Х			
Assembly Member Davies	Х			
Juan Mireles	Х			
Jeremy Smith	Х			
Ana Lasso	Х			
Gayle Miller	Х			
Total	8			1

Motion:

Carried <u>X</u> Failed

#### **EXECUTIVE OFFICER'S STATEMENT**

The Executive Officer informed the SAB of the following:

### Recent Filing Round for the California Preschool, Transitional Kindergarten and Full-Day Kindergarten Facilities Grant Program

The second filing round for the expanded California Preschool, Transitional Kindergarten and Full-Day Kindergarten Facilities Grant Program opened February 1, 2023 and closed March 2, 2023. OPSC received a total of 446 applications from 208 applicants requesting an estimated \$1.48 billion as of March 14, 2023.

#### Spring Bond Sale Proceeds

The State Treasurer's Office General Obligation Bond Sale will be held April 4, 2023. From the proceeds of this sale, OPSC will continue with the existing process of providing Direct Apportionments, as well as address any remaining Priority Funding Apportionment requests. Priority Funding Apportionments will be presented at the April SAB meeting. Once the General Obligation Bond proceeds are exhausted, OPSC will resume the distribution of General Fund proceeds via Direct Apportionments. This will maximize the usage of all available cash proceeds for the School Facility Program.

#### Joint Agency Virtual Office Hours

OPSC, the CDE, and the Division of the State Architect hosted the second monthly virtual office hours session on Friday, March 17, 2023, from 11:00 a.m. to 12:00 p.m. No appointments were necessary. Staff from all three agencies were available to provide assistance in all areas of the plan review and approval process, funding application and approval process, and construction and funding closeout process that is required for state-funded programs. Future dates will be announced in the coming weeks.

#### EXECUTIVE OFFICER'S STATEMENT (cont.)

#### Next SAB Meeting

The SAB and stakeholders were reminded that the next SAB meeting would be Wednesday, April 26, 2023 at 4:00 p.m. The meeting will be conducted by way of Zoom meeting and teleconference. Senate Bill 189 (Chapter 48, Statutes of 2022) permits the SAB to resume meetings remotely through June 30, 2023.

#### CONSENT ITEMS

A motion was made, and seconded, to approve the Consent calendar as presented. The Chair called for a roll-call vote and the motion carried per the following votes:

MEMBER	AYE	NAY	ABSTAIN	ABSENT
Senator Wilk	Х			
Senator Laird				Х
VACANT				
Assembly Member Bonta	Х			
Assembly Member Muratsuchi	Х			
Assembly Member Davies	Х			
Juan Mireles	Х			
Jeremy Smith	Х			
Ana Lasso	Х			
Gayle Miller	Х			
Total	8			1

Motion:

Carried <u>X</u> Failed

#### **REPORTS, DISCUSSION, AND INFORMATION ITEMS**

The SAB acknowledged the following reports:

- State Allocation Board Three-Month Projected Workload
- State Allocation Board Meeting Dates for the 2023 Calendar Year
- School Facility Program Unfunded List as of February 22, 2023
- School Facility Program Workload List of Applications Received Through February 28, 2023
- School Facility Program Applications Received Beyond Bond Authority List as of February 28, 2023
- Facility Hardship/Rehabilitation Approvals Without Funding as of February 22, 2023

#### **CLOSED SESSION**

The Chair announced that there would be no closed session held at this meeting.

#### **ADJOURNMENT**

There being no further business to come before the SAB, the Chair adjourned the meeting at 10:08 a.m.

JuafSilverma

Program	Application No.	School District	County Name
SFP - New Constr.	50/63313-00-004	ARVIN UNION ELEMENTARY	KERN
SFP - Mod.	57/64279-00-025	AZUSA UNIFIED	LOS ANGELES
SFP - Mod.	57/66464-00-024	CAPISTRANO UNIFIED	ORANGE
SFP - Mod.	57/66464-00-025	CAPISTRANO UNIFIED	ORANGE
SFP - Mod.	57/66464-00-000	CAPISTRANO UNIFIED	ORANGE
SFP - Mod.	57/71860-00-013	CUTLER-OROSI JOINT UNIFIED	TULARE
SFP - Mod.	57/64469-00-000	DUARTE UNIFIED	LOS ANGELES
SFP - Mod.	57/64469-00-000	DUARTE UNIFIED	LOS ANGELES
SFP - Mod.	57/63438-00-005	EDISON ELEMENTARY	KERN
SFP - Mod.	57/68502-00-000	ESCALON UNIFIED	SAN JOAQUIN
SFP - New Constr.	50/68502-00-000	ESCALON UNIFIED	SAN JOAQUIN
SFP - Mod.	57/67330-21-009	FOLSOM-CORDOVA UNIFIED	SACRAMENTO
SFP - Mod.	57/67330-00-000	FOLSOM-CORDOVA UNIFIED	SACRAMENTO
SFP - Mod.	57/67330-21-000	FOLSOM-CORDOVA UNIFIED	SACRAMENTO
SFP - Mod.	57/67330-00-008	FOLSOM-CORDOVA UNIFIED	SACRAMENTO
SFP - Mod.	57/62828-00-002	FRESHWATER ELEMENTARY	HUMBOLDT
SFP - Mod.	57/68130-00-036	GROSSMONT UNION HIGH	SAN DIEGO
SFP - Mod.	57/68130-00-000	GROSSMONT UNION HIGH	SAN DIEGO

Program	Application No.	School District	County Name
SFP - Mod.	57/63933-00-002	ISLAND UNION ELEMENTARY	KINGS
FDK - New Constr.	70/63933-00-003	ISLAND UNION ELEMENTARY	KINGS
SFP - Mod.	57/61697-00-000	JOHN SWETT UNIFIED	CONTRA COSTA
FDK - New Constr.	70/71993-00-010	LINDSAY UNIFIED	TULARE
SFP - Career Tech	55/68585-00-003	LODI UNIFIED	SAN JOAQUIN
SFP - Mod.	57/64733-00-693	LOS ANGELES UNIFIED	LOS ANGELES
SFP - Mod.	57/64733-00-000	LOS ANGELES UNIFIED	LOS ANGELES
SFP - Mod.	57/64733-15-000	LOS ANGELES UNIFIED	LOS ANGELES
SFP - Mod.	57/75333-00-000	MANHATTAN BEACH UNIFIED	LOS ANGELES
SFP - Mod.	57/75333-00-008	MANHATTAN BEACH UNIFIED	LOS ANGELES
SFP - Charter	54/65532-00-001	MARIPOSA COUNTY UNIFIED	MARIPOSA
SFP - Mod.	57/72470-00-000	MESA UNION ELEMENTARY	VENTURA
SFP - Mod.	57/64816-00-000	MOUNTAIN VIEW ELEMENTARY	LOS ANGELES
SFP - Mod.	57/64816-00-009	MOUNTAIN VIEW ELEMENTARY	LOS ANGELES
SFP - Mod.	57/64816-00-012	MOUNTAIN VIEW ELEMENTARY	LOS ANGELES
SFP - Mod.	57/65417-00-023	NOVATO UNIFIED	MARIN
SFP - Mod.	57/65417-00-024	NOVATO UNIFIED	MARIN
SFP - Mod.	57/65417-00-000	NOVATO UNIFIED	MARIN

Program	Application No.	School District	County Name
SFP - Charter	54/61259-00-006	OAKLAND UNIFIED	ALAMEDA
SFP - Mod.	57/61259-00-000	OAKLAND UNIFIED	ALAMEDA
SFP - Mod.	57/67819-00-000	ONTARIO-MONTCLAIR	SAN BERNARDINO
SFP - Mod.	57/67819-00-035	ONTARIO-MONTCLAIR	SAN BERNARDINO
SFP - Mod.	57/67819-00-036	ONTARIO-MONTCLAIR	SAN BERNARDINO
SFP - Mod.	57/67819-00-037	ONTARIO-MONTCLAIR	SAN BERNARDINO
SFP - Mod.	57/67819-00-038	ONTARIO-MONTCLAIR	SAN BERNARDINO
SFP - New Constr.	50/72546-00-000	OXNARD UNION HIGH	VENTURA
SFP - Mod.	57/64873-00-000	PARAMOUNT UNIFIED	LOS ANGELES
SFP - Mod.	57/64873-00-012	PARAMOUNT UNIFIED	LOS ANGELES
SFP - New Constr.	50/61275-00-000	PIEDMONT CITY UNIFIED	ALAMEDA
SFP – Mod.	57/66894-00-000	PLACER UNION HIGH	PLACER
SFP - Mod.	57/66894-00-013	PLACER UNION HIGH	PLACER
SFP - Mod.	57/66894-00-014	PLACER UNION HIGH	PLACER
SFP - Mod.	57/70110-00-007	REDDING ELEMENTARY	SHASTA
SFP - New Constr.	50/65607-00-001	ROUND VALLEY UNIFIED	MENDOCINO
SFP - Mod.	57/73635-00-041	SADDLEBACK VALLEY UNIFIED	ORANGE
SFP - Mod.	57/73635-00-000	SADDLEBACK VALLEY UNIFIED	ORANGE

Program	Application No.	School District	County Name
SFP - Mod.	57/69666-00-049	SAN JOSE UNIFIED	SANTA CLARA
SFP - Mod.	57/69666-00-000	SAN JOSE UNIFIED	SANTA CLARA
SFP - Mod.	57/69328-00-003	SANTA YNEZ VALLEY UNION HIGH	SANTA BARBARA
SFP - New Constr.	50/72371-00-001	SONORA ELEMENTARY	TUOLUMNE
SFP - New Constr.	50/72371-00-000	SONORA ELEMENTARY	TUOLUMNE
SFP - New Constr.	50/65029-00-000	SOUTH PASADENA UNIFIED	LOS ANGELES
SFP - New Constr.	50/68841-00-000	TEMPLETON UNIFIED	SAN LUIS OBISPO
SFP - Mod.	57/68841-00-006	TEMPLETON UNIFIED	SAN LUIS OBISPO
SFP - Mod.	57/68841-00-005	TEMPLETON UNIFIED	SAN LUIS OBISPO
SFP - Mod.	57/68841-00-000	TEMPLETON UNIFIED	SAN LUIS OBISPO
SFP - Mod.	57/73643-00-000	TUSTIN UNIFIED	ORANGE
SFP - Mod.	57/73643-00-027	TUSTIN UNIFIED	ORANGE
SFP - Mod.	57/65110-00-000	WHITTIER CITY	LOS ANGELES
SFP - Mod.	57/10587-00-000	YUBA COUNTY OFFICE OF EDUCATION	YUBA

# **Executive Officer Statement**

#### SCHOOL DISTRICTS IMPACTED BY RECENT STORMS

The Office of Public School Construction (OPSC) and the California Department of Education (CDE) have been actively meeting with numerous school districts that experienced damages to their school site(s) as a result of the recent storms and severe flooding that may be beyond the costs covered by insurance, the Governor's Office of Emergency Services (CalOES), and the Federal Emergency Management Agency (FEMA). OPSC encourages school districts impacted by the recent storms to reach out to OPSC's Facility Hardship Program Team to discuss potential funding options. More information about the Facility Hardship Program may be found on OPSC's website.

#### PRIORITY FUNDING APPORTIONMENTS

To address remaining Priority Funding Apportionment Requests, this month's agenda includes \$156.4 million in priority funding apportionments for 33 projects, representing 23 school districts and qualifying applicants. The school districts and qualifying applicants that are required to submit a *Fund Release Authorization* (Form SAB 50-05) from an Authorized District Representative must do so by the end of the day on July 25, 2023 to the Office of Public School Construction (OPSC).

#### UPCOMING PRIORITY FUNDING FILING ROUND

The 25<sup>th</sup> Priority Funding filing period will begin on May 10, 2023 and will close on June 8, 2023. Applicants are encouraged to submit Priority Funding requests electronically through OPSC Online. All requests must be received by OPSC before the end of the day on June 8, 2023. These requests will be valid from July 1, 2023 through December 31, 2023.

#### RICHMOND ELEMENTARY SCHOOL GROUNDBREAKING

The Office of Public School Construction is attending Sierra Sands Unified's groundbreaking ceremony for the reconstruction of Richmond Elementary School on April 17. The current school site has been awarded \$78 million from the Department of Defense's Public Schools on Military Installations (PSMI) program. The school is currently located on Naval Air Weapons Station Base at China Lake, the school will be reconstructed outside the base fence. This is the District's third project to benefit from the PSMI program.

#### JOINT AGENCY VIRTUAL OFFICE HOURS

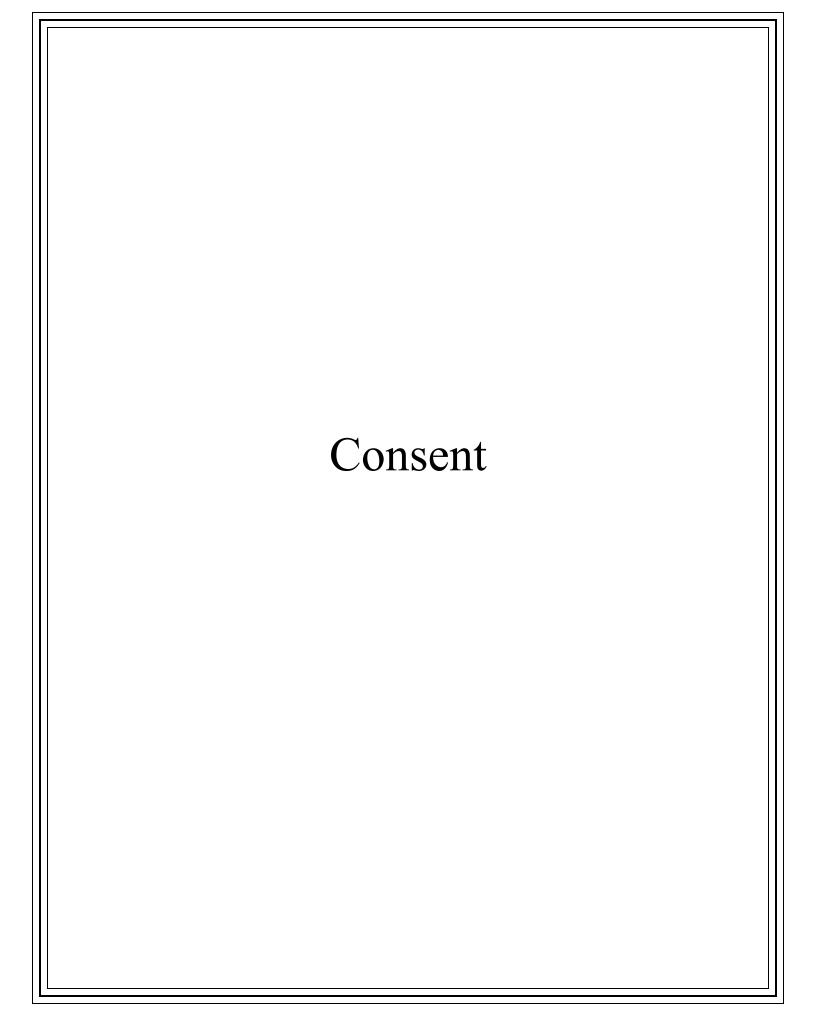
OPSC, the California Department of Education (CDE), and the Division of the State Architect (DSA) will host a third virtual office hours session on Friday, April 28, 2023 from 11:00 a.m. to 12:00 p.m., no appointments are necessary. Staff from all three agencies will be available to provide assistance in all areas of the plan review and approval process, funding application and approval process, and construction and funding closeout process that is required for state-funded programs.

This office hours session will include additional mini workshops with focus on CDE's application process, updates to DSA's publications, the School Facility Program Facility Hardship Program, and OPSC Online.

#### NEXT MEETING

As a result of Senate Bill 189 (Chapter 48, Statutes of 2022), the Board is permitted to hold meetings remotely via Zoom and teleconference through June 30, 2023.

The next meeting is scheduled for Wednesday, May 24, 2023 at 4 p.m. by way of Zoom meeting and teleconference.



#### State of California State Allocation Board School Facility Program

This Resolution of the State Allocation Board (hereafter referred to as the "Board") is applicable to the appropriate sections of the Education Code and is described and filed in the office of the Executive Officer and will be made available to all interested parties as the Resolution pertains to the documents attached hereto. Said documents were acted upon by the Board at its meeting on April 26, 2023.

WHEREAS, the Board has previously approved or determined to be approvable a number of projects for construction or modernization eligibility of facilities for school districts and is making apportionments and/or unfunded approvals for the grant amounts for projects that meet the Board's criteria for the apportionment of grants pursuant to Education Code Sections 17072.10, 17078.52, 17078.70, 17079 or 17074.10 or Board Regulations 1859.81.1 or 1859.83;

WHEREAS, Treasury Regulations Section 1.150-2 require the State (on whose behalf the Board is acting) to declare its reasonable intent to provide grant funding to school districts, in accordance with Board policy and law, for costs of the projects with proceeds of State bonds;

NOW THEREFORE, BE IT RESOLVED:

- 1. This Resolution is adopted by the Board for the purposes of establishing compliance with Treasury Regulations Section 1.150-2, and this Resolution does not bind the Board to make any additional apportionment, or bind the State to incur any indebtedness.
- 2. The Board anticipates that some or all of the school districts listed on the list of "Projects" referred to in this Resolution will pay certain capital expenditures in connection with some or all of the project costs prior to the issuance of bonds by the State to pay for the grants for the projects. The reimbursement of such costs is consistent with the State's budgetary and financial circumstances, and in accordance with Board policy, as no other funds or accounts of the State have been budgeted or are available to pay the costs of the projects on either a shortterm or a long-term basis.
- 3. The Board, acting on behalf of the State, hereby declares that it is the State's official intent to use proceeds of general obligation bonds and/or General Fund proceeds that may become available for such purpose, consistent with the requirements of law that are in effect at the time the funds are available, to provide grants in accordance with applicable laws and regulations.
- 4. This Resolution shall be continuously available for inspection by the general public during normal business hours at the offices of the Board at 707 3<sup>rd</sup> Street, West Sacramento, California, commencing within one week after the date of enactment of this Resolution.
- 5. Any eligibility determination does not constitute a commitment of future funding by the Board.

I, the undersigned, duly authorized as the Executive Officer of the State Allocation Board, do hereby certify the foregoing to be true and correct, and that this Resolution was adopted at a meeting of said Board on April 26, 2023 at West Sacramento, California.

fin filme

Lisa Silverman Executive Officer State Allocation Board

### SCHOOL FACILITY PROGRAM ELIGIBILITY ESTABLISHMENTS

#### PURPOSE OF REPORT

To present the Districts' requests for School Facility Program (SFP) eligibility approval.

#### **DESCRIPTION**

The school districts shown in the following sections have complied with State Allocation Board (Board) regulations regarding new construction or modernization eligibility determinations for the projects listed.

#### **RECOMMENDATIONS**

- 1. Approve the eligibility determinations for the districts/projects shown on the Attachment.
- 2. Provide that this approval of eligibility determination for the districts/projects listed does not constitute a commitment for future funding by the Board.
- 3. For purposes of any application for funding, provide that the district must comply with all requirements of law and regulations pertaining to the SFP.

### ELIGIBILITY APPROVALS MODERNIZATION

<u>District</u>	School Name	<u>County</u>	Application	Justification	<u>Site Baseline</u>	Site Baseline	<u>Site Baseline</u>	<u>Site Baseline</u>	<u>Site Baseline</u>
			Number	<u>Document</u>	<u>Eligibility</u>	<u>Eligibility</u>	<u>Eligibility</u>	<u>Eligibility</u>	<u>Eligibility</u>
			<u>57/</u>	<u>Date</u>	<u>K-6</u>	<u>7-8</u>	<u>9-12</u>	<u>Non Severe</u>	<u>Severe</u>
Coachella Valley	Palm View	Riverside	73676-00-000	03/09/2023	498	0	0	26	0
Unified	Elementary								
Greenfield Union	Vista Verde	Monterey	66035-00-000	02/23/2023	0	930	0	8	3
Elementary	Middle	-							
Mountain View	Charles T. Kranz	Los Angeles	64816-00-000	02/24/2023	0	726	0	21	9
Elementary	Intermediate	-							
Norris	Olive Drive	Kern	63693-00-000	03/02/2023	475	0	0	0	0
	Elementary								

### SCHOOL FACILITY PROGRAM ELIGIBILITY ADJUSTMENTS

#### PURPOSE OF REPORT

To adjust the baseline eligibility for new construction and modernization projects under the Leroy F. Greene School Facilities Act of 1998.

#### DESCRIPTION

The districts listed on Attachment A have received eligibility approval for new construction. There has been a change in their baseline in accordance with the California Code of Regulations relating to the Leroy F. Greene School Facilities Act of 1998, Section 1859.51.

The districts listed on Attachment B have received eligibility approval for modernization. There has been a change in their baseline in accordance with the California Code of Regulations relating to the Leroy F. Greene School Facilities Act of 1998, Section 1859.61.

#### RECOMMENDATIONS

- 1. Approve an adjustment to the new construction eligibility baseline determination as shown on Attachment A.
- 2. Approve an adjustment to the modernization eligibility baseline determination as shown on Attachment B.
- 3. Provide that this approval of adjusted eligibility determination does not constitute a commitment for future funding by the State Allocation Board.

#### KEY TO ADJUSTMENTS

#### NEW CONSTRUCTION ONLY

- (a) Reduced by the number of pupils provided grants in a new construction School Facility Program (SFP) project and by the number of pupils that received a Preliminary Apportionment pursuant to Section 1859.140 or a Preliminary Charter School Apportionment pursuant to Regulation Section 1859.162.2.
- (b) Reduced by the number of pupils housed, based on the loading standards pursuant to Ed. Code Section 17071.25(a)(2)(A), in a new construction LPP project funded under the provisions of the LPP pursuant to Regulation Section 1859.12 or 1859.13.
- (c) Reduced by the number of pupils housed in additional classrooms constructed or purchased based on the loading standards, pursuant to Ed. Code Section 17071.25(a)(2)(A), in a modernization SFP project.
- (d) Adjusted as a result of audit findings made pursuant to Regulation Sections 1859.90 and 1859.105.
- (e) Increased/decreased by changes in projected enrollment in subsequent enrollment reporting years, except as provided in (j) below.
- (f) Adjusted as a result of errors or omissions by the district or by the Office of Public School Construction (OPSC).
- (g) Adjusted as result of amendments to the SFP Regulations that affect the eligibility.
- (h) Increased by the number of pupils eligible for grants pursuant to Regulation Section 1859.82(a).
- (i) Reduced by the number of pupils housed in classrooms provided after the baseline eligibility was determined by the State Allocation Board, with 12 exceptions at Regulation Section 1859.51(i).
- (j) For Small School Districts, following a 3-year period after the district's eligibility was approved by the Board, decreased by any reduction in projected enrollment, and by any increase in pupils in the latest CDE operational grant report per Ed. Code Sec. 42268.
- (k) Adjusted for any changes in classroom inventory as a result of a reorganization election.
- (I) For classroom loading standards adopted by the Board for non-severely and severely disabled individuals with exceptional needs.
- (m) As directed by the SAB due to finding a Material Inaccuracy pursuant to Section 1859.104.1.
- (n) Increased by the number of pupils that received a Preliminary Apportionment that was rescinded pursuant to Section 1859.148 or a Preliminary Charter School Apportionment that was rescinded pursuant to Section 1859.166.
- (o) Adjusted for operational grant changes as determined/provided by the California Department of Education.
- (p) For High School Attendance Area (HSAA) districts with Preliminary Apportionments within the 2002 or 2004 Critically Overcrowded School Facilities Account, adjusted in accordance with Regulation Section 1859.51(p)(1), (2), or (3).
- (q) Adjusted by the difference between the Alternative Enrollment Projection for the current enrollment reporting year and the projected enrollment determined pursuant to Section 1859.42 for the current enrollment reporting year, or by the eligibility remaining from this calculation that can no longer be utilized if the funds made available pursuant to EC Section 17071.75(a)(1)(A) have been exhausted.
- (r) Adjusted per Ed. Code Sec. 17071.75(b)(2) by the number of pupils housed, based on the loading standards per Ed. Code Sec. 17071.25(a)(2)(A), in any classroom(s) where title was relinquished to the School District receiving the transferred classrooms.

#### KEY TO ADJUSTMENTS

#### **MODERNIZATION ONLY**

- (a) Reduced by the number of pupils provided grants in a modernization SFP project or CSFP Rehabilitation project at the specific site.
- (b) Reduced by the number of pupils housed, based on the loading standard pursuant to EC Section 17071.25(a)(2), in a modernization LPP project funded under the LPP pursuant to Regulation Section 1859.14 and 1859.15.
- (c) Increased by changes in projected enrollment in subsequent enrollment reporting years.
- (d) (1) Increased for additional facilities not previously modernized with State funds, that become 25 years old, if permanent, or 20 years old, if portable or, (2) as a result of audit findings made pursuant to Regulation Sections 1859.90 and 1859.105.
- (e) Adjusted as a result of errors or omissions by the district or by the OPSC.
- (f) Adjusted as result of amendments to the Subgroup 5.5 Regulations that affect the eligibility.
- (g) For classroom loading standards adopted by the Board for non-severely and severely disabled individuals with exceptional needs.
- (h) As directed by the SAB due to finding a Material Inaccuracy pursuant to Regulation Section 1859.104.1.
- (i) Increased for facilities previously modernized with State funds, which qualify for an additional modernization apportionment pursuant to Regulation Section 1859.78.8.
- (j) Adjusted as a result of the Reconfiguration of an existing high school under the Small High School Program.
- (k) Decreased for facilities that were deemed eligible for modernization pursuant to Regulation Sections 1859.60 and 1859.61(d) and subsequently replaced, or will be replaced under a signed contract for construction or acquisition of facilities, in a project funded by the district without participation from the State.
- (I) Adjusted as a result of replaced eligible portables funded with the Overcrowding Relief Grant, per Ed. Code Section 17079 et seq.
- (m) Adjusted as a result of classrooms demolished and replaced pursuant to Regulation Section 1859.82.

District: <u>Escalon Unified</u> Attendance Area: <u>District-Wide</u> County: <u>San Joaquin</u> Application Number: <u>50/68502-00-000</u>

Ac	ljustment Type	K-6	7-8	9-12	Non-Severe	Severe
Current Baseline Eligibility		-488	-393	-92	0	0
Adjustment Per This Item	i	-75	0	0	0	0
Net Baseline Eligibility		-563	393	-92	0	0

District: <u>Fairfield-Suisun Unified</u> Attendance Area: <u>District-Wide</u> County: <u>Solano</u> Application Number: <u>50/70540-00-000</u>

\_

Ac	ljustment Type	K-6	7-8	9-12	Non-Severe	Severe
Current Baseline Eligibility		-1,154	-473	-226	-383	137
Adjustment Per This Item	е	1,261	163	187	-66	284
Adjustment Per This Item	i	0	-270	0	0	0
Net Baseline Eligibility		107	-580	-39	-449	421

District: <u>Rocklin Unified</u> Attendance Area: <u>District-Wide</u> County: <u>Placer</u> Application Number: <u>50/75085-00-000</u>

Ac	ljustment Type	K-6	7-8	9-12	Non-Severe	Severe
Current Baseline Eligibility		492	811	2,311	29	81
Adjustment Per This Item	е	174	-392	-879	-63	17
Net Baseline Eligibility		666	419	1,432	-34	98

District: San Joaquin County Office of Education

Attendance Area: <u>District-Wide</u> County: <u>San Joaquin</u>

Application Number: <u>50/10397-00-000</u>

Ac	ljustment Type	K-6	7-8	9-12	Non-Severe	Severe
Current Baseline Eligibility		115	113	311	82	514
Adjustment Per This Item	f	0	0	0	-132	132
Adjustment Per This Item	f	0	0	0	-41	41
Adjustment Per This Item	е	-111	-154	-468	0	1,143
Net Baseline Eligibility		4	-41	-157	-91	1,830

District: <u>Capistrano Unified</u> School Name: <u>Aliso Niguel High</u> County: <u>Orange</u> Application Number: <u>57/66464-00-000</u>

Aa	justment Type	K-6	7-8	9-12	Non-Severe	Severe
Current Baseline Eligibility		0	0	2,777	0	0
Adjustment Per This Item	d1	0	0	28	0	0
Net Baseline Eligibility		0	0	2,805	0	0

District: <u>Elk Grove Unified</u> School Name: <u>Sheldon High</u> County: <u>Sacramento</u> Application Number: <u>57/67314-00-000</u>

Ac	ljustment Type	K-6	7-8	9-12	Non-Severe	Severe
Current Baseline Eligibility		0	0	189	0	0
Adjustment Per This Item	d1	0	0	756	0	0
Adjustment Per This Item	С	0	0	0	0	0
Adjustment Per This Item	С	0	0	0	0	0
Adjustment Per This Item	С	0	0	0	0	0
Net Baseline Eligibility		0	0	945	0	0

District: <u>Garden Grove Unified</u> School Name: <u>Faylane Elementary</u> County: <u>Orange</u> Application Number: <u>57/66522-00-000</u>

Ac	ljustment Type	K-6	7-8	9-12	Non-Severe	Severe
Current Baseline Eligibility		0	0	0	0	0
Adjustment Per This Item	d1	25	0	0	10	0
Net Baseline Eligibility	_	25	0	0	10	0

District: <u>Garden Grove Unified</u> School Name: <u>Hazard (R. F.) Elementary</u> County: <u>Orange</u> Application Number: <u>57/66522-00-000</u>

Ac	ljustment Type	K-6	7-8	9-12	Non-Severe	Severe
Current Baseline Eligibility		0	0	0	0	0
Adjustment Per This Item	d1	20	0	0	0	0
Net Baseline Eligibility	_	20	0	0	0	0

District: Garden Grove Unified
School Name: Jordan (Donald S.) Intermediate
County: Orange
Application Number: <u>57/66522-00-000</u>

Ac	ljustment Type	K-6	7-8	9-12	Non-Severe	Severe
Current Baseline Eligibility		0	0	0	0	0
Adjustment Per This Item	d1	0	31	0	1	0
Net Baseline Eligibility		0	31	0	1	0

District: <u>Garden Grove Unified</u> School Name: <u>Parkview Elementary</u> County: <u>Orange</u> Application Number: <u>57/66522-00-000</u>

Ac	djustment Type	K-6	7-8	9-12	Non-Severe	Severe
Current Baseline Eligibility		0	0	0	0	0
Adjustment Per This Item	е	0	0	0	0	0
Adjustment Per This Item	d1	55	0	0	0	6
Net Baseline Eligibility		55	0	0	0	6

District: Garden Grove Unified

School Name: Riverdale Elementary

County: Orange

Application Number: <u>57/66522-00-000</u>

Ac	ljustment Type	K-6	7-8	9-12	Non-Severe	Severe
Current Baseline Eligibility		0	0	0	0	0
Adjustment Per This Item	d1	114	0	0	0	0
Net Baseline Eligibility	_	114	0	0	0	0

#### District: Greenfield Union Elementary

School Name: Greenfield Primary (Do Not Use)

County: Monterey

Application Number: <u>57/66035-00-000</u>

Ac	ljustment Type	K-6	7-8	9-12	Non-Severe	Severe
Current Baseline Eligibility		532	0	0	13	0
Adjustment Per This Item	d1	-325	0	0	-13	0
Adjustment Per This Item	е	-25	0	0	13	0
Adjustment Per This Item	d1	-182	0	0	-13	0
Net Baseline Eligibility		0	0	0	0	0

District: <u>Greenfield Union Elementary</u> School Name: <u>Mary Chapa Academy</u> County: <u>Monterey</u> Application Number: <u>57/66035-00-000</u>

ustment Type	K-6	7-8	9-12	Non-Severe	Severe
	575	0	0	26	0
d1	-525	0	0	-26	0
е	-25	0	0	13	0
d1	-25	0	0	-13	0
d1	867	0	0	26	0
d1	0	0	0	0	0
С	11	0	0	-5	0
—	878	0	0	21	0
	d1 e d1 d1 d1 d1	575 d1 -525 e -25 d1 -25 d1 -25 d1 867 d1 0 c 11	575         0           d1         -525         0           e         -25         0           d1         -25         0           d1         -25         0           d1         0         0           d1         0         0           c         11         0	$\begin{array}{c ccccccccccccccccccccccccccccccccccc$	$\begin{array}{c ccccccccccccccccccccccccccccccccccc$

District: <u>Greenfield Union Elementary</u> School Name: <u>Oak Avenue Elementary</u> County: <u>Monterey</u> Application Number: <u>57/66035-00-000</u>

Ac	ljustment Type	K-6	7-8	9-12	Non-Severe	Severe
Current Baseline Eligibility		0	0	0	0	0
Adjustment Per This Item	d1	275	0	0	0	0
Adjustment Per This Item	d1	162	0	0	3	0
Adjustment Per This Item	С	40	0	0	10	0
Net Baseline Eligibility		477	0	0	13	0

District: <u>Greenfield Union Elementary</u> School Name: <u>Vista Verde Middle</u> County: <u>Monterey</u> Application Number: <u>57/66035-00-000</u>

Ac	ljustment Type	K-6	7-8	9-12	Non-Severe	Severe
Current Baseline Eligibility		0	930	0	8	3
Adjustment Per This Item	d1	0	16	0	0	0
Adjustment Per This Item	С	0	41	0	8	3
Net Baseline Eligibility		0	987	0	16	6

District: <u>Irvine Unified</u> School Name: <u>Bonita Canyon Elementary</u> County: <u>Orange</u> Application Number: <u>57/73650-00-000</u>

Aa	ljustment Type	K-6	7-8	9-12	Non-Severe	Severe
Current Baseline Eligibility		0	0	0	0	0
Adjustment Per This Item	d1	33	0	0	0	0
Adjustment Per This Item	С	-96	0	0	0	15
Net Baseline Eligibility	-	-63	0	0	0	15
District: Irvine Unified						
School Name: Greentree Eleme	<u>entary</u>					
County: <u>Orange</u>						

Application Number: <u>57/73650-00-000</u>

stment Type	K-6	7-8	9-12	Non-Severe	Severe
	0	0	0	0	0
d1	35	0	0	2	4
	35	0	0	2	4
	s <i>tment Type</i>	0 d1 <u>35</u>	0 0 d1 <u>35 0</u>	0 0 0 d1 <u>35 0 0</u>	0 0 0 0 d1 <u>35 0 0 2</u>

District: <u>Irvine Unified</u> School Name: <u>Lakeside Middle</u> County: <u>Orange</u> Application Number: <u>57/73650-00-000</u>

A	djustment Type	K-6	7-8	9-12	Non-Severe	Severe
Current Baseline Eligibility		0	0	0	0	0
Adjustment Per This Item	с	0	39	0	-10	3
Net Baseline Eligibility		0	39	0	-10	3

District: John Swett Unified School Name: <u>Willow High</u> County: <u>Contra Costa</u> Application Number: <u>57/61697-00-000</u>

Aa	ljustment Type	K-6	7-8	9-12	Non-Severe	Severe
Current Baseline Eligibility		0	0	49	0	0
Adjustment Per This Item	d1	1	5	0	5	0
Net Baseline Eligibility		1	5	49	5	0

District: <u>Los Angeles Unified</u> School Name: <u>Audubon Junior</u> County: <u>Los Angeles</u> Application Number: <u>57/64733-</u>								
Ac	ljustment Type	K-6	7-8	9-12	Non-Severe	Severe		
Current Baseline Eligibility		0	916	0 12	1	8		
Adjustment Per This Item	е	0	0	0	0	0		
Net Baseline Eligibility		0	916	0	1	8		
District: <u>Los Angeles Unified</u> School Name: <u>J. Cochran (Formerly Mt. Vernon Junior High)</u> County: <u>Los Angeles</u> Application Number: <u>57/64733-00-000</u>								
Ad	justment Type	K-6	7-8	9-12	Non-Severe	Severe		
Current Baseline Eligibility		0	1,459	0	63	0		
Adjustment Per This Item	e	0	-4	0	0	0		
Net Baseline Eligibility		0	1,455	0	63	0		
District: <u>Los Angeles Unified</u> School Name: <u>Tenth Street Eler</u> County: <u>Los Angeles</u> Application Number: <u>57/64733-</u>	-							
Ac	ljustment Type	K-6	7-8	9-12	Non-Severe	Severe		
Current Baseline Eligibility	jucuitorite i jipo	452	0	0	0	0		
Adjustment Per This Item	е	-4	0	0	-1	0		
Adjustment Per This Item	е	1	0	0	1	0		
Adjustment Per This Item	i	446	0	0	7	0		
Net Baseline Eligibility		895	0	0	7	0		
County: Los Angeles	School Name: South Gate Junior High							
	justment Type	K-6	7-8	9-12	Non-Severe	Severe		
Current Baseline Eligibility		0	3,463	0	55	0		

AC	изитен туре	N-0	7-0	9-12	NOII-Severe	Severe	
Current Baseline Eligibility		0	3,463	0	55	0	
Adjustment Per This Item	е	0	-114	0	-8	0	
Net Baseline Eligibility		0	3,349	0	47	0	

District: Manhattan Beach Unifie	<u>ed</u>					
School Name: Mira Costa High						
County: Los Angeles	00.000					
Application Number: <u>57/75333-</u>	00-000					
Ac	ljustment Type	K-6	7-8	9-12	Non-Severe	Severe
Current Baseline Eligibility		0	0	-91	0	0
Adjustment Per This Item	С	0	0	-9	9	11
Net Baseline Eligibility		0	0	-100	9	11
District: Newport-Mesa Unified						
School Name: Davis (Maude B)	Elementary					
County: Orange						
Application Number: 57/66597-	<u>00-000</u>					
Ac	ljustment Type	K-6	7-8	9-12	Non-Severe	Severe
Current Baseline Eligibility		-189	0	0	3	9
Adjustment Per This Item	d1	0	0	0	0	0
Adjustment Per This Item	с	-81	0	0	-28	15
Net Baseline Eligibility		-270	0	0	-25	24
District: <u>Newport-Mesa Unified</u> School Name: <u>Estancia High</u> County: <u>Orange</u> Application Number: <u>57/66597-</u>	00-000					
Ac	ljustment Type	K-6	7-8	9-12	Non-Severe	Severe
Current Baseline Eligibility		0	0	-97	0	-5
Adjustment Per This Item	С	0	0	-50	-72	18
Adjustment Per This Item	C	0	0	-134	69	54
Net Baseline Eligibility		0	0	-281	-3	67
District: <u>Newport-Mesa Unified</u> School Name: <u>Harbor View Eler</u> County: <u>Orange</u> Application Number: <u>57/66597-</u>						
Ac	ljustment Type	K-6	7-8	9-12	Non-Severe	Severe
						00,010
Current Baseline Eligibility	justitioni Type		0	0	13	16
Current Baseline Eligibility Adjustment Per This Item	d1	97		-	13 1	16 1
Adjustment Per This Item Net Baseline Eligibility			0	0 0 0	13 1 14	16 1 17

## State Allocation Board Meeting, April 26, 2023 ATTACHMENT B

District: <u>Newport-Mesa Unified</u> School Name: <u>Kaiser (Heinz) Elementary</u> County: <u>Orange</u> Application Number: <u>57/66597-00-000</u>

Ac	ljustment Type	K-6	7-8	9-12	Non-Severe	Severe
Current Baseline Eligibility		-146	0	0	42	19
Adjustment Per This Item	d1	32	0	0	2	1
Net Baseline Eligibility		-114	0	0	44	20

District: <u>San Joaquin County Office Of Education</u> School Name: <u>McFall Elementary</u> County: <u>San Joaquin</u> Application Number: <u>57/10397-00-000</u>

Ac	K-6	7-8	9-12	Non-Severe	Severe	
Current Baseline Eligibility		0	0	0	0	0
Adjustment Per This Item	е	0	0	0	0	21
Adjustment Per This Item	d1	0	0	0	0	75
Adjustment Per This Item	С	0	0	0	0	82
Net Baseline Eligibility	_	0	0	0	0	178

District: <u>San Jose Unified</u> School Name: <u>Willow Glen Middle</u> County: <u>Santa Clara</u> Application Number: <u>57/69666-00-000</u>

Ac	ljustment Type	K-6	7-8	9-12	Non-Severe	Severe
Current Baseline Eligibility		0	0	0	0	0
Adjustment Per This Item	С	0	66	0	-14	30
Net Baseline Eligibility	_	0	66	0	-14	30

District: San Ramon Valley Unified

School Name: Sycamore Valley Elementary

County: Contra Costa

Application Number: <u>57/61804-00-000</u>

Adjustment Type		K-6	7-8	9-12	Non-Severe	Severe
Current Baseline Eligibility	Current Baseline Eligibility		0	0	0	0
Adjustment Per This Item	е	50	0	0	0	0
Adjustment Per This Item	d1	3	0	0	0	0
Net Baseline Eligibility		628	0	0	0	0

## State Allocation Board Meeting, April 26, 2023 ATTACHMENT B

<u>Distri</u>ct: <u>Santa Barbara Unified</u> School Name: <u>Santa Barbara Junior High</u> County: <u>Santa Barbara</u> Application Number: <u>57/76786-00-000</u>

Aa	ljustment Type	K-6	7-8	9-12	Non-Severe	Severe
Current Baseline Eligibility		0	0	0	0	0
Adjustment Per This Item	d1	0	792	0	16	4
Net Baseline Eligibility		0	792	0	16	4

District: <u>Tustin Unified</u> School Name: <u>Foothill High</u> County: <u>Orange</u> Application Number: <u>57/73643-00-000</u>

Ac	K-6	7-8	9-12	Non-Severe	Severe	
Current Baseline Eligibility		0	0	0	0	0
Adjustment Per This Item	g	0	0	-44	38	8
Adjustment Per This Item	f	0	0	44	-38	-6
Adjustment Per This Item	С	0	0	226	7	2
Adjustment Per This Item	С	0	0	43	-4	-1
Net Baseline Eligibility		0	0	269	3	3

District: <u>Tustin Unified</u> School Name: <u>Utt (C. E.) Middle</u> County: <u>Orange</u> Application Number: <u>57/73643-00-000</u>

Aa	ljustment Type	K-6	7-8	9-12	Non-Severe	Severe
Current Baseline Eligibility		0	627	0	17	11
Adjustment Per This Item	С	0	72	0	-5	-11
Net Baseline Eligibility		0	699	0	12	0
• •						

District: Whittier City

School Name: <u>Hoover (Lou Henry) Elementary</u> County: <u>Los Angeles</u> Application Number: <u>57/65110-00-000</u>

Ac	ljustment Type	K-6	7-8	9-12	Non-Severe	Severe
Current Baseline Eligibility		0	0	0	0	0
Adjustment Per This Item	d1	252	0	0	8	6
Adjustment Per This Item	f	8	0	0	-5	-4
Adjustment Per This Item	g	-8	0	0	5	4
Net Baseline Eligibility		252	0	0	8	6

# REPORT OF THE EXECUTIVE OFFICER State Allocation Board Meeting, April 26, 2023

# SCHOOL FACILITY PROGRAM APPORTIONMENTS

## PURPOSE OF REPORT

To present to the State Allocation Board (Board) a list of School Facility Program (SFP) applications for Apportionment.

## DESCRIPTION

On September 21, 2022, the Board took action, due to the availability of General Fund proceeds, to return to making direct Apportionments while keeping the same benefits of the quick distribution of funds, as the priority funding system, by adopting proposed emergency regulations that revised the fund release deadlines from 18 months to either 180 calendar days for non-financial hardship school districts or 365 calendar days for school districts that qualify for financial hardship. The SFP new construction and modernization projects presented on the Attachment are in date order of a complete application being received by the Office of Public School Construction (OPSC) and are Ready for Apportionment. The list also includes health and safety facility hardship applications for funding that have been processed and are ready for approval regardless of received date.

## **AUTHORITY**

SFP Regulation Section 1859.90 states:

- "(a) With the exception of an apportionment made pursuant to Sections 1859.81.1(e) or 1859.81.2, apportionments provided through the Priority Funding Process and subject to 1859.90.2, or of an Inactive Apportionment subject to Section 1859.96, the OPSC will release State funds that the Board has apportioned to the district after submittal, by the district, of the Form SAB 50-05 and a Grant Agreement, pursuant to Section 1859.90.4.
- (b) With the exception of an apportionment made for a Type II Joint-Use Project, not part of a qualifying SFP Modernization project, pursuant to Article 12 of these Regulations, a district must submit the Form SAB 50-05 and Grant Agreement, within 180 calendar days of the Apportionment of the SFP grant for the project or within 365 calendar days for Apportionments that include financial hardship assistance. If the district does not submit the Form SAB 50-05 and Grant Agreement within the above specified time, the entire New Construction Adjusted Grant, or Modernization Adjusted Grant or Type I or II, part of a qualifying SFP Modernization, or Joint-Use Project apportionment shall be rescinded without further Board action, and the pupils housed in the project, if applicable, will be

added back to the district's baseline eligibility. The district may refile a new application for the project subject to district eligibility and available State funds at the time of resubmittal.

. . . . "

## BACKGROUND

As part of the Governor's approved Budget Act for the 2022-2023 fiscal year, one-time General Fund dollars were appropriated to the Board in the amount of \$1.3 billion for new construction and modernization projects under the SFP. As a result of receiving funding for the SFP that is not contingent on bond sales, the Board was able to return to using an existing regulatory process that allows for Apportionments to be made on a flow basis outside the current Priority Funding process, which is designed to accommodate twice yearly bond sales. Making Apportionments on a flow basis will enable school districts to more quickly and efficiently access much needed cash for construction projects. In order to ensure that cash moves quickly once allocated to school districts, regulations were changed to shorten the deadlines for fund release from 18 months to either 180 calendar days or 365 calendar days for districts that qualify for financial hardship.

School districts must submit the Grant Agreement and a valid *Fund Release Authorization* (Form SAB 50-05) 180 calendar days from Board approval for nonfinancial hardship projects and 365 calendar days from Board approval for financial hardship projects.

## RECOMMENDATIONS

- 1. Approve the SFP applications as presented on the Attachment.
- Specify that the projects are subject to the fund release deadlines as outlined in SFP Regulation Section 1859.90.

#### ATTACHMENT School Facility Program Apportionments State Allocation Board Meeting, April 26, 2023

County	District	School Site	Application Number	Received Date	Grant Amount
SOLANO	FAIRFIELD-SUISUN UNIFIED	SHELDON (E. RUTH) ELEMENTARY	50/70540-00-031	10/31/2018	\$2,757,977.00
LOS ANGELES	SOUTH PASADENA UNIFIED	SOUTH PASADENA SENIOR HIGH	50/65029-00-005	1/18/2019	\$668,842.00
ORANGE	CAPISTRANO UNIFIED	NEWHART MIDDLE	50/66464-00-025	4/10/2019	\$4,986,717.00
HUMBOLDT	FRESHWATER ELEMENTARY	FRESHWATER ELEMENTARY	50/62828-00-002	4/30/2019	\$381,292.00
SAN JOAQUIN	ESCALON UNIFIED	DENT ELEMENTARY	50/68502-00-001	5/3/2019	\$2,838,961.00
SAN JOAQUIN	ESCALON UNIFIED	DENT ELEMENTARY	57/68502-00-004	5/3/2019	\$6,653,646.00
LOS ANGELES	WHITTIER CITY	WALLEN L. ANDREWS ELEMENTARY	57/65110-00-015	5/6/2019	\$884,758.00
LOS ANGELES	MOUNTAIN VIEW ELEMENTARY	MONTE VISTA ELEMENTARY	57/64816-00-010	5/7/2019	\$3,126,848.00
LOS ANGELES	MOUNTAIN VIEW ELEMENTARY	CHARLES T. KRANZ INTERMEDIATE	57/64816-00-011	5/7/2019	\$5,626,563.00
LOS ANGELES	MOUNTAIN VIEW ELEMENTARY	MIRAMONTE ELEMENTARY	57/64816-00-013	5/7/2019	\$1.959.847.00
RIVERSIDE	COACHELLA VALLEY UNIFIED	PALM VIEW ELEMENTARY	57/73676-00-006	5/20/2019	\$3,414,958.00
MONTEREY	GREENFIELD UNION ELEMENTARY	VISTA VERDE MIDDLE	57/66035-00-004	5/31/2019	\$289,478.33
MONTEREY	GREENFIELD UNION ELEMENTARY	MARY CHAPA ACADEMY	57/66035-00-005	5/31/2019	\$524,233.33
MONTEREY	GREENFIELD UNION ELEMENTARY	OAK AVENUE ELEMENTARY	57/66035-00-006	5/31/2019	\$397,530.00
LOS ANGELES	MANHATTAN BEACH UNIFIED	MIRA COSTA HIGH	57/75333-00-009	5/31/2019	\$489,738.00
ORANGE	TUSTIN UNIFIED	UTT (C. E.) MIDDLE	57/73643-00-024	5/31/2019	\$2,597,654.00
ORANGE	TUSTIN UNIFIED	TUSTIN HIGH	57/73643-00-026	5/31/2019	\$1,262,364.00
ORANGE	IRVINE UNIFIED	LAKESIDE MIDDLE	57/73650-00-034	6/6/2019	\$364,925.00
ORANGE	IRVINE UNIFIED	BONITA CANYON ELEMENTARY	57/73650-00-035	6/6/2019	\$334,581.00
ORANGE	IRVINE UNIFIED	GREENTREE ELEMENTARY	57/73650-00-036	6/6/2019	\$373,866.00
CONTRA COSTA	JOHN SWETT UNIFIED	JOHN SWETT HIGH	57/61697-00-004	6/11/2019	\$3,391,403.00
ORANGE	NEWPORT-MESA UNIFIED	HARBOR VIEW ELEMENTARY	57/66597-00-047	6/12/2019	\$2,157,774.00
ORANGE	NEWPORT-MESA UNIFIED	DAVIS (MAUDE B.) ELEMENTARY	57/66597-00-048	6/12/2019	\$665,602.00
SANTA BARBARA	SANTA BARBARA UNIFIED	WASHINGTON ELEMENTARY	57/76786-00-013	6/12/2019	\$996,339.00
SANTA BARBARA	SANTA BARBARA UNIFIED	CLEVELAND ELEMENTARY	57/76786-00-013	6/12/2019	\$713,456.00
SAN JOAQUIN	SAN JOAQUIN COUNTY OFFICE OF EDUCATION	MCFALL ELEMENTARY	50/10397-00-025	6/13/2019	\$1.293.436.00
PLACER	ROCKLIN UNIFIED	ROCKLIN HIGH	50/75085-00-015	6/13/2019	\$788,521.00
SAN JOAQUIN	SAN JOAQUIN COUNTY OFFICE OF EDUCATION	MCFALL ELEMENTARY	57/10397-00-005	6/13/2019	\$863,121.67
LOS ANGELES	WALNUT VALLEY UNIFIED	DIAMOND BAR HIGH	50/73460-00-012	6/14/2019	\$2,213,628.00
KERN	NORRIS	OLIVE DRIVE ELEMENTARY	57/63693-00-002	6/14/2019	\$3.071.626.00
ALAMEDA	PIEDMONT CITY UNIFIED	PIEDMONT HIGH	57/61275-00-002	6/18/2019	\$2,697,577.00
SANTA CLARA	SAN JOSE UNIFIED	MUWEKMA OHLONE MIDDLE (AKA P. BURNETT MIDDLE)	57/69666-00-050	6/18/2019	\$1,374,316.00
SANTA CLARA	SAN JOSE UNIFIED	WILLOW GLEN ELEMENTARY	57/69666-00-051	6/18/2019	\$1,568,314.00
SACRAMENTO	ELK GROVE UNIFIED	SHELDON HIGH	57/67314-00-035	6/19/2019	\$3,462,346.00
ORANGE	NEWPORT-MESA UNIFIED	ESTANCIA HIGH	57/66597-00-049	6/21/2019	\$3,462,346.00
ORANGE	NEWPORT-MESA UNIFIED	KAISER (HEINZ) ELEMENTARY	57/66597-00-050	6/21/2019	\$1,450,440.00
ORANGE		FOOTHILL HIGH ANNA BELL KARR	57/73643-00-028 57/10587-00-002	6/24/2019	\$1,758,319.00
YUBA	YUBA COUNTY OFFICE OF EDUCATION	TWIN CREEKS ELEMENTARY	57/61804-00-043	6/25/2019 6/25/2019	\$313,058.67
CONTRA COSTA	SAN RAMON VALLEY UNIFIED				\$939,403.00
ORANGE	GARDEN GROVE UNIFIED		57/66522-00-097	6/27/2019	\$433,580.00
ORANGE	GARDEN GROVE UNIFIED		57/66522-00-098	6/27/2019	\$937,238.00
ORANGE	GARDEN GROVE UNIFIED		57/66522-00-099	6/27/2019	\$701,617.00
ORANGE	GARDEN GROVE UNIFIED	HAZARD (R. F.) ELEMENTARY	57/66522-00-100	6/27/2019	\$198,402.00
ORANGE	GARDEN GROVE UNIFIED	JORDAN (DONALD S.) ELEMENTARY	57/66522-00-101	6/27/2019	\$346,008.00
MONTEREY	MONTEREY PENINSULA UNIFIED	MONTEREY HIGH	57/66092-00-032	6/28/2019	\$2,509,899.00
SAN FRANCISCO	SAN FRANCISCO UNIFIED		57/68478-00-062	7/1/2019	\$2,288,749.00
CONTRA COSTA	SAN RAMON VALLEY UNIFIED	SYCAMORE VALLEY ELEMENTARY	57/61804-00-044	7/2/2019	\$4,061,012.00
YOLO	DAVIS JOINT UNIFIED	EMERSON (RALPH WALDO) JUNIOR HIGH	57/72678-00-019	7/3/2019	\$1,958,179.00
SANTA BARBARA	SANTA BARBARA UNIFIED	SANTA BARBARA JUNIOR HIGH	57/76786-00-015	7/3/2019	\$6,176,188.00

#### ATTACHMENT School Facility Program Apportionments State Allocation Board Meeting, April 26, 2023

County	District	School Site	Application Number	Received Date	Grant Amount
		Program	Amount (in Dollars)		,
		New Construction	\$15,929,374.00		
		Modernization	\$74,421,956.00		
		Total	\$90,351,330.00		

		A	PPLICANT DATA			
Applicant:	Fairfield-Suis	sun Unified	PTN:	705	40 - 132	
Application No:	50/70540-00	-031	County:	Sola	ano	
School Name:	ame: Sheldon (E. Ruth) Elementary		Filing Basis:	Dist	rict-wide	
		HISTORY	OF PROJECT FUNE	DING		
	Fund Code	Proposition	Previously Authorized		Authorized This Action	State Apportionment This Action
State Share						
NC/Add. Grant	051-500	51	\$	\$	2,757,977.00 \$	2,757,977.00
Applicant Share						
District Contribution					2,757,977.00	
Total			\$	0.00 \$	5,515,954.00 \$	2,757,977.00
Funding Source:	Proposition	51 Bonds/2016-	Nov.			
APPLIC	ATION DATA	A		PROGF	RAM GRANT DATA	
Type of Project:		Elementary School	Automatic Sprink	ler System	n \$	27,068.00
Pupils Assigned:		<b>K-6:</b> 101	Base Grant		\$	1,614,283.00
Number of Classrooms:		17	Fire Detection		\$	1,919.00
Addition to Existing Site	<b>)</b> :	No	Multi Level Const	ruction	\$	193,714.00
Master Plan Acres:		14.6	Service Site Deve	lopment	\$	358,998.00
Recommended Acres:		14.2	Urban/Security/Im	pacted Si	te \$	364,091.00
Existing Acres:		7.6	Utilities		\$	197,904.00
Proposed Acres:		0.0	Total State Share	(50%)		2,757,977.00
			Applicant Share (	• •		2,757,977.00
			Total Project Cos	-	\$	5,515,954.00

#### **STIPULATED TERMS & NEXT STEPS**

A valid Fund Release Authorization (Form SAB 50-05) must be signed by the designated District Representative and must be received by the Office of Public School Construction prior to 11:59 p.m. within 180 calendar days of SAB approval of the Apportionment for this project. The form may be submitted electronically via OPSC Online or via email to OPSCApplicationReviewTeam@dgs.ca.gov.

The Applicant shall ensure that it is in compliance with all applicable laws, regulations and certifications it made on the program forms.

The Applicant is required to submit a signed Grant Agreement for the project prior to or concurrent with a valid Fund Release Authorization (Form SAB 50-05). Failure to submit an executed Grant Agreement and valid Form SAB 50-05 prior to the deadline shall result in the Apportionment being rescinded without further board action.

		Α	PPLICANT DATA				
Applicant:	South Pasade	na Unified	PTN:	650	29 - 15		
Application No:	50/65029-00-0	005	County:	County: Los Ar			
School Name:	South Pasade	ena Senior High	Filing Basis:	Dist	rict-wide		
		HISTORY	OF PROJECT FUND	ING			
Fund Proposition Previously Authorized Ap Code Authorized This Action T							
	Code		Authorized		This Action	This Action	
State Share		_ /	•	•	000 040 00 4	000 040 00	
NC/Add. Grant	051-500	51	\$	\$	668,842.00 \$	668,842.00	
Applicant Share					000 040 00		
<b>District Contribution</b>					668,842.00		
Total			\$	0.00 \$	1,337,684.00 \$	668,842.00	
Funding Source:		1 Bonds/2016-	Nov.				
APPLI	CATION DATA			PROGF	AM GRANT DATA		
Type of Project:		High Schoo	Automatic Sprinkl	er System	\$	7,236.00	
Pupils Assigned:		<b>K-6</b> : 27	Base Grant		\$	431,541.00	
Number of Classroom	s:	1	Fire Detection		\$	513.00	
Addition to Existing Si	ite:	No	Multi Level Constr	ruction	\$	51,785.00	
Use of Grants 1859.77	.3(a):	No	Small Size Project	:	\$	51,785.00	
Use of Grants 1859.77.	.3(b):	Yes	Urban/Security/Im	pacted Si	te \$	125,982.00	
Master Plan Acres:		47.0	Total State Share	(50%)		668,842.00	
<b>Recommended Acres:</b>		41.2	Applicant Share (5	. ,		668,842.00	
Existing Acres:		20.81	Total Project Cost	-	\$	1,337,684.00	
Proposed Acres:		0.0	-		·		

#### **STIPULATED TERMS & NEXT STEPS**

A valid Fund Release Authorization (Form SAB 50-05) must be signed by the designated District Representative and must be received by the Office of Public School Construction prior to 11:59 p.m. within 180 calendar days of SAB approval of the Apportionment for this project. The form may be submitted electronically via OPSC Online or via email to OPSCApplicationReviewTeam@dgs.ca.gov.

The Applicant shall ensure that it is in compliance with all applicable laws, regulations and certifications it made on the program forms.

The Applicant is required to submit a signed Grant Agreement for the project prior to or concurrent with a valid Fund Release Authorization (Form SAB 50-05). Failure to submit an executed Grant Agreement and valid Form SAB 50-05 prior to the deadline shall result in the Apportionment being rescinded without further board action.

		Α	PPLICANT DATA					
Applicant:	Capistrano Ur	ified	PTN:	664	64 - 162			
Application No:	50/66464-00-0	)25	County:	Ora	nge			
School Name:	Newhart Midd	le	Filing Basis:	Dist	rict-wide			
		HISTORY	OF PROJECT FUNDI	NG				
						State		
	Fund	Proposition	Previously		Authorized	Apportionment		
	Code	-	Authorized		This Action	This Action		
State Share								
NC/Add. Grant	047-500	47	\$	\$	289,492.93 \$	289,492.93		
NC/Add. Grant	051-500	51			4,501,056.64	4,501,056.64		
NC/Add. Grant	119-501	1 <b>A</b>			90,119.79	90,119.79		
NC/Add. Grant	119-500	1 <b>A</b>			106,047.64	106,047.64		
Applicant Share								
<b>District Contribution</b>					4,986,717.00			
Total			\$	0.00 \$	9,973,434.00 \$	4,986,717.00		
Funding Sources:	Prop. 1A Bon	ds/1998-Nov.;	Prop. 47 Bonds/2002-	Nov.; Pro	p. 51 Bonds/2016-I	Nov.		
APPLI	CATION DATA		PROGRAM GRANT DATA					
Type of Project:		Middle Schoo	Automatic Sprinkle	er System	n \$	68,184.00		
Pupils Assigned:		<b>K-6:</b> 183	Base Grant		\$	3,939,129.00		
		<b>7-8:</b> 60	Fire Detection		\$	4,977.00		
Number of Classrooms	s:	9	Multi Level Constru	uction	\$	472,695.00		
Addition to Existing Sit	te:	No	Service Site Develo	opment	\$	462,222.00		
Use of Grants 1859.77.	3(a):	No	Utilities		\$	39,510.00		
Use of Grants 1859.77.	3(b):	Yes	Total State Share (	50%)		4,986,717.00		
Master Plan Acres:		24.7	Applicant Share (5	0%)		4,986,717.00		
Recommended Acres:		22.8	<b>Total Project Cost</b>		\$	9,973,434.00		
Existing Acres:		18.0						
Proposed Acres:		0.0						
		STIPULAT	ED TERMS & NEXT ST	TEPS				

A valid Fund Release Authorization (Form SAB 50-05) must be signed by the designated District Representative and must be received by the Office of Public School Construction prior to 11:59 p.m. within 180 calendar days of SAB approval of the Apportionment for this project. The form may be submitted electronically via OPSC Online or via email to OPSCApplicationReviewTeam@dgs.ca.gov.

The Applicant shall ensure that it is in compliance with all applicable laws, regulations and certifications it made on the program forms.

The Applicant is required to submit a signed Grant Agreement for the project prior to or concurrent with a valid Fund Release Authorization (Form SAB 50-05). Failure to submit an executed Grant Agreement and valid Form SAB 50-05 prior to the deadline shall result in the Apportionment being rescinded without further board action.

		4	PPLIC	ANT DATA				
Applicant:	Freshwater El	ementary	PT	N:		6282	8 - 6	
Application No:	50/62828-00-002		Co	County:		Hum	boldt	
School Name:	Freshwater Ele	ementary	Fili	ng Basis:		Distr	ict-wide	
		HISTORY	OF P		DING			
	Fund Code	Proposition		Previously Authorized			Authorized This Action	State Apportionment This Action
State Share								
NCDesign Grant	051-500	51	\$			\$	191,778.00 <b>\$</b>	191,778.00
Applicant Share								
District Contribution							2,264.00	
Financial Hardship	051-500	51					189,514.00	189,514.00
Total			\$		0.00	\$	383,556.00 \$	381,292.00
Funding Source:	<b>Proposition 5</b>	1 Bonds/2016-	Nov.					
APPLIC	CATION DATA		1 🗖		PR	OGR	AM GRANT DATA	
Type of Project:		Middle Scho	ol <b>Sep</b>	arate Design (	Grant			
Pupils Assigned:			Tot	al Design (40%	of Ba	ase G	rant) \$	383,556.00
		<b>7-8:</b> 62	Tot	al State Share	(50%)			191,778.00
Addition to Existing Sit	e:	Yes	Арр	blicant Share (	50%)		\$	191,778.00
		STIPULAT	ED TE	RMS & NEXT S	TEPS	;		

A valid Fund Release Authorization (Form SAB 50-05) must be signed by the designated District Representative and must be received by the Office of Public School Construction prior to 11:59 p.m. within 365 calendar days of SAB approval of the Apportionment for this project. The form may be submitted electronically via OPSC Online or via email to OPSCApplicationReviewTeam@dgs.ca.gov.

The Applicant shall ensure that it is in compliance with all applicable laws, regulations and certifications it made on the program forms.

The Applicant is required to submit a signed Grant Agreement for the project prior to or concurrent with a valid Fund Release Authorization (Form SAB 50-05). Failure to submit an executed Grant Agreement and valid Form SAB 50-05 prior to the deadline shall result in the Apportionment being rescinded without further board action.

The Applicant is responsible for ensuring that the project is compliant with Prevailing Wage Monitoring and/or Labor Compliance Program requirements at the time construction contracts are executed and/or construction commenced.

The Applicant qualifies for financial hardship pursuant to School Facility Program Regulation Section 1859.81(c)(1) and 1859.81(c)(4). As of March 16, 2023, the Applicant's outstanding bond indebtedness is at least 60 percent of its total bonding capacity, and its total bonding capacity is \$5 million or less.

		Α	PPLICANT DATA					
Applicant: Es	calon Unifie	ed	PTN:	685	02 - 25			
Application No: 50	/68502-00-0	001	County:	San	Joaquin	Joaquin		
School Name: De	ent Elementary		Filing Basis:	Dist	rict-wide			
		HISTORY	OF PROJECT FUNDIN	NG				
	Fund Code	Proposition	Previously Authorized		Authorized This Action	State Apportionment This Action		
State Share								
NC/Add. Grant	051-500	51	\$	\$	2,838,961.00 \$	2,838,961.00		
Applicant Share								
District Contribution					2,838,961.00			
Total			\$	0.00 \$	5,677,922.00 \$	2,838,961.00		
Funding Source: Pr	oposition 5	1 Bonds/2016-	Nov.					
APPLICAT		_		PROGR	AM GRANT DATA			
Type of Project:	E	lementary Schoo	Automatic Sprinkler	r System	\$	39,875.00		
Pupils Assigned:			Base Grant		\$	2,113,000.00		
		<b>7-8:</b> 125	Fire Detection		\$	3,125.00		
Number of Classrooms:		5	Off Site		\$	4,275.00		
Addition to Existing Site:		No	Service Site Develo	pment	\$	678,686.00		
Use of Grants 1859.77.3(a)		No	Total State Share (5	50%)		2,838,961.00		
Use of Grants 1859.77.3(b):	:	Yes	Applicant Share (50	)%)		2,838,961.00		
Master Plan Acres:		15.4	Total Project Cost	-	\$	5,677,922.00		
<b>Recommended Acres:</b>		10.1						
Existing Acres:		15.15						

#### **STIPULATED TERMS & NEXT STEPS**

A valid Fund Release Authorization (Form SAB 50-05) must be signed by the designated District Representative and must be received by the Office of Public School Construction prior to 11:59 p.m. within 180 calendar days of SAB approval of the Apportionment for this project. The form may be submitted electronically via OPSC Online or via email to OPSCApplicationReviewTeam@dgs.ca.gov.

The Applicant shall ensure that it is in compliance with all applicable laws, regulations and certifications it made on the program forms.

The Applicant is required to submit a signed Grant Agreement for the project prior to or concurrent with a valid Fund Release Authorization (Form SAB 50-05). Failure to submit an executed Grant Agreement and valid Form SAB 50-05 prior to the deadline shall result in the Apportionment being rescinded without further board action.

April 26, 2023

			APPL	ICA	NT DATA			
Applicant:	Escalon Unifie	d				P	۲N:	68502 - 25
Application No:	57/68502-00-0	04				Co	ounty:	San Joaquin
School Name:	Dent Elementa	ry						
		HISTO	RY OF	PR	OJECT FUNDING			
	Fund Code	Propo	sition		Previously Authorized		Authorized This Action	State Apportionment This Action
State Share	Coue				Authonzeu		THIS ACTION	THIS ACTION
Mod/Add. Grant	051-57	0 5	1	\$		\$	6,653,646.00 \$	6,653,646.0
Applicant Share				Ŧ		Ŧ	-,	-,
District Contribution							4,435,764.00	
Total				\$	0.0	D \$	11,089,410.00 \$	6,653,646.0
Funding Source:	Proposition 5	1 Bonds/20 <sup>-</sup>	6-Nov.			_		
APPL	ICATION DATA					PRO	GRAM GRANT DA	ТА
Type of Project:		Elementary	School		Accessibility Fire	Grant	\$	188,670.0
Pupils Assigned Under	50 Yrs: I	<b>&lt;-6:</b> 51	3	E	Base Grant - Over	<sup>-</sup> 50Yr	\$	6,289,011.0
	Non-Sev	<b>ere:</b> 12	<u>}</u>	F	Fire Detection		\$	175,965.0
				٦	Fotal State Share	(60%)	, —	6,653,646.0
Pupils Assigned Over 50	0 Yrs: I	<b>&lt;-6:</b> 33	7		Applicant Share (4	40%)		4,435,764.0
	Non-Sev	ere: 9		٦	Total Project Cost	t	\$	11,089,410.0
Recommended Acres:		10	.1					
Existing Acres:		15.	15					

A valid Fund Release Authorization (Form SAB 50-05) must be signed by the designated District Representative and must be received by the Office of Public School Construction prior to 11:59 p.m. within 180 calendar days of SAB approval of the Apportionment for this project. The form may be submitted electronically via OPSC Online or via email to OPSCApplicationReviewTeam@dgs.ca.gov.

The Applicant shall ensure that it is in compliance with all applicable laws, regulations and certifications it made on the program forms.

The Applicant is required to submit a signed Grant Agreement for the project prior to or concurrent with a valid Fund Release Authorization (Form SAB 50-05). Failure to submit an executed Grant Agreement and valid Form SAB 50-05 prior to the deadline shall result in the Apportionment being rescinded without further board action.

		APP	LIC	ANT DATA			
Applicant:	Whittier City				Р	TN:	65110 - 24,46,51
Application No:	57/65110-00-015				С	ounty:	Los Angeles
School Name:	Wallen L. Andrews	Elementary					
		HISTORY O	F P	ROJECT FUNDING			
							State
	Fund	Proposition		Previously		Authorized	Apportionment
	Code			Authorized		This Action	This Action
State Share							
Mod/Add. Grant	051-570	51	\$		\$	884,758.00 \$	884,758.00
Applicant Share							
District Contribution						589,838.67	
Total			\$	0.0	) \$	1,474,596.67 \$	884,758.00
Funding Source:	Proposition 51 Bo	nds/2016-Nov	<u>.</u>		_		
APPL	ICATION DATA				PRO	GRAM GRANT DA	TA
Type of Project:		Middle Schoo		Accessibility Fire	Gran	t \$	24,189.00
Pupils Assigned Under	50 Yrs:			Base Grant - Over	50Y	r \$	806,302.00
	7-8:	50		Fire Detection		\$	20,690.00
	Severe:	1		Prevailing Wage	<i>l</i> lonit	oring \$	1,325.00
				Small Size Project	t	\$	32,252.00
Pupils Assigned Over 5	0 Yrs:			Total State Share		-)	884,758.00
	7-8:	49		Applicant Share (	40%)		589,838.67
	Severe:	1		Total Project Cost	-	\$	1,474,596.67
Recommended Acres:		15.9					
Existing Acres:		13.1					
-		STIPULATED	TE	RMS & NEXT STEP	S		

A valid Fund Release Authorization (Form SAB 50-05) must be signed by the designated District Representative and must be received by the Office of Public School Construction prior to 11:59 p.m. within 180 calendar days of SAB approval of the Apportionment for this project. The form may be submitted electronically via OPSC Online or via email to OPSCApplicationReviewTeam@dgs.ca.gov.

The Applicant shall ensure that it is in compliance with all applicable laws, regulations and certifications it made on the program forms.

The Applicant is required to submit a signed Grant Agreement for the project prior to or concurrent with a valid Fund Release Authorization (Form SAB 50-05). Failure to submit an executed Grant Agreement and valid Form SAB 50-05 prior to the deadline shall result in the Apportionment being rescinded without further board action.

Mounta	in View Eler	nentary			PT	N:	64816 - 40
57/6481	6-00-010				Co	ounty:	Los Angeles
Monte \	/ista Eleme	ntary					
		HISTORY	OF F	ROJECT FUNDING			
	Fund Code	Propositio	on	Previously Authorized		Authorized This Action	State Apportionment This Action
	051-570	51	\$	;	\$	3,126,848.00 \$	3,126,848.00
						2,084,565.33	
			\$	0.0	) \$	5,211,413.33 \$	3,126,848.00
Propos	ition 51 Bo	nds/2016-N	lov.				
ICATION	DATA				PRO	GRAM GRANT DA	ТА
	Elen	nentary Sch	ool	Accessibility Fire	Grant	\$	77,206.00
50 Yrs:	K-6:	0		Base Grant - Over	50Yr	\$	2,573,548.00
	7-8:	30		Utilities		\$	476,094.00
				Total State Share	(60%)	—	3,126,848.00
0 Yrs:	K-6:	216		Applicant Share (	40%)		2,084,565.33
	7-8:	62		• •	-	\$	5,211,413.33
		14.2					
		9.99					
į	57/6481 Monte \ Propos ICATION 50 Yrs:	57/64816-00-010 Monte Vista Elemen Fund Code 051-570 Proposition 51 Bo ICATION DATA Elem 50 Yrs: K-6: 7-8: 0 Yrs: K-6:	57/64816-00-010 Monte Vista Elementary Fund Proposition Code 051-570 51 Proposition 51 Bonds/2016-N ICATION DATA Elementary Schur 50 Yrs: K-6: 0 7-8: 30 0 Yrs: K-6: 216 7-8: 62 14.2	57/64816-00-010 Monte Vista Elementary HISTORY OF F Fund Proposition Code 051-570 51 \$ Proposition 51 Bonds/2016-Nov. ICATION DATA Elementary School 50 Yrs: K-6: 0 7-8: 30 0 Yrs: K-6: 216 7-8: 62 14.2	57/64816-00-010         Monte Vista Elementary         HISTORY OF PROJECT FUNDING         Fund       Proposition         Code       Previously         051-570       51         051-570       51         Proposition 51 Bonds/2016-Nov.       \$         ICATION DATA       Elementary School         50 Yrs:       K-6:       0         7-8:       30       Utilities         Total State Share       Applicant Share (4         7-8:       62       Total Project Cost         14.2       14.2	57/64816-00-010 Monte Vista Elementary       HISTORY OF PROJECT FUNDING         Fund       Proposition       Previously Authorized         051-570       51       \$         051-570       51       \$         Proposition 51 Bonds/2016-Nov.       \$       0.00 \$         ICATION DATA       PROC         Elementary School       Base Grant - Over 50Yr         50 Yrs:       K-6:       0         7-8:       30         0 Yrs:       K-6:       216         7-8:       62       Total State Share (60%)         Applicant Share (40%)       Total Project Cost         14.2       14.2	S7/64816-00-010 Monte Vista Elementary       County:         HISTORY OF PROJECT FUNDING         Fund Code       Proposition       Previously Authorized       Authorized         051-570       51       \$       3,126,848.00 \$         051-570       51       \$       3,126,848.00 \$         051-570       51       \$       3,126,848.00 \$         Proposition 51 Bonds/2016-Nov.       \$       2,084,565.33 \$       \$         ICATION DATA Elementary School       \$       PROGRAM GRANT DA         50 Yrs:       K-6:       0       Base Grant - Over 50Yr       \$         7-8:       30       Utilities       \$

A valid Fund Release Authorization (Form SAB 50-05) must be signed by the designated District Representative and must be received by the Office of Public School Construction prior to 11:59 p.m. within 180 calendar days of SAB approval of the Apportionment for this project. The form may be submitted electronically via OPSC Online or via email to OPSCApplicationReviewTeam@dgs.ca.gov.

The Applicant shall ensure that it is in compliance with all applicable laws, regulations and certifications it made on the program forms.

The Applicant is required to submit a signed Grant Agreement for the project prior to or concurrent with a valid Fund Release Authorization (Form SAB 50-05). Failure to submit an executed Grant Agreement and valid Form SAB 50-05 prior to the deadline shall result in the Apportionment being rescinded without further board action.

		APPL		ANT DATA			
Applicant:	lountain View Eler	nentary		F	PTN:	64816 - 39	
Application No: 5	7/64816-00-011			(	County:	Los Angeles	
School Name: C	Charles T. Kranz In	termediate					
		HISTORY OF	P	ROJECT FUNDING			
						State	
	Fund	Proposition		Previously	Authorized	Apportionment	
	Code			Authorized	This Action	This Action	
State Share							
Mod/Add. Grant	051-570	51	\$	\$	5,626,563.00 \$	5,626,563.00	
Applicant Share							
<b>District Contribution</b>					3,751,042.00		
Total			\$	0.00 \$	9,377,605.00 \$	5,626,563.00	
	Proposition 51 Bo	nds/2016-Nov	-				
	ATION DATA				OGRAM GRANT DA		
Type of Project:		Middle School		Accessibility Fire Gra		138,962.00	
Pupils Assigned Under 50	Yrs:			Base Grant - Over 50Y	'r \$	4,632,065.00	
	7-8:	46		Utilities	\$	855,536.00	
	Non-Severe:	3		Total State Share (60%		5,626,563.00	
	Severe:	1		Applicant Share (40%)	)	3,751,042.00	
				Total Project Cost	\$	9,377,605.00	
Pupils Assigned Over 50	(rs:				-		
	7-8:	418					
	Non-Severe:	18					
	Severe:	8					
Recommended Acres:		11.9					
Existing Acres:		21.1					
	,	STIPULATED	ΤE	RMS & NEXT STEPS			

A valid Fund Release Authorization (Form SAB 50-05) must be signed by the designated District Representative and must be received by the Office of Public School Construction prior to 11:59 p.m. within 180 calendar days of SAB approval of the Apportionment for this project. The form may be submitted electronically via OPSC Online or via email to OPSCApplicationReviewTeam@dgs.ca.gov.

The Applicant shall ensure that it is in compliance with all applicable laws, regulations and certifications it made on the program forms.

The Applicant is required to submit a signed Grant Agreement for the project prior to or concurrent with a valid Fund Release Authorization (Form SAB 50-05). Failure to submit an executed Grant Agreement and valid Form SAB 50-05 prior to the deadline shall result in the Apportionment being rescinded without further board action.

			APP	LIC	ANT DATA			
Applicant: M	ountain View E	leme	ntary			P	۲N:	64816 - 45
Application No: 57	/64816-00-013	3				Co	ounty:	Los Angeles
School Name: Mi	iramonte Elem	entary	у					
		н	IISTORY OF	F P	ROJECT FUNDING			
								State
	Fund	P	roposition		Previously		Authorized	Apportionment
	Code				Authorized		This Action	This Action
State Share						•		
Mod/Add. Grant	051-570		51	\$		\$	1,959,847.00 \$	1,959,847.00
Applicant Share								
District Contribution							1,306,564.67	
Total				\$	0.00	\$	3,266,411.67 \$	1,959,847.00
•	oposition 51	Bond	s/2016-Nov					
APPLICA	TION DATA				F	PRO	GRAM GRANT DAT	
Type of Project:	E	lemer	ntary School	_	Accessibility Fire C	Grant	\$	50,681.00
Pupils Assigned Under 50	rs: K-	6:	97		Base Grant - Over	50Yr	\$	1,689,362.00
					Utilities		\$	219,804.00
Pupils Assigned Over 50 Yi	rs: K-	6:	130		Total State Share (	60%)	,	1,959,847.00
					Applicant Share (4	0%) <sup>°</sup>		1,306,564.67
					Total Project Cost	,	\$	3,266,411.67
Recommended Acres:			9.8		-			· ·
Existing Acres:			5.09					
		ST		TF	RMS & NEXT STEPS	\$		

A valid Fund Release Authorization (Form SAB 50-05) must be signed by the designated District Representative and must be received by the Office of Public School Construction prior to 11:59 p.m. within 180 calendar days of SAB approval of the Apportionment for this project. The form may be submitted electronically via OPSC Online or via email to OPSCApplicationReviewTeam@dgs.ca.gov.

The Applicant shall ensure that it is in compliance with all applicable laws, regulations and certifications it made on the program forms.

The Applicant is required to submit a signed Grant Agreement for the project prior to or concurrent with a valid Fund Release Authorization (Form SAB 50-05). Failure to submit an executed Grant Agreement and valid Form SAB 50-05 prior to the deadline shall result in the Apportionment being rescinded without further board action.

		APPI		ANT DATA					
Applicant: (	Coachella Valley U	nified			PTN:	73676 - 172			
Application No: 5	57/73676-00-006				County:	Riverside			
School Name:	Palm View Elemen	tary							
		HISTORY OF	PR	OJECT FUNDING					
	Fund	Proposition		Previously	Authorized	State Apportionment			
	Code	Proposition		Authorized	This Action	This Action			
State Share	oode			Addionzou					
Mod/Add. Grant	051-570	51	\$	\$	3,414,958.00 \$	3,414,958.00			
Applicant Share									
District Contribution					2,276,638.67				
Total			\$	0.00 \$	5,691,596.67 \$	3,414,958.00			
Funding Source:	Proposition 51 Bo	nds/2016-Nov							
APPLIC	ATION DATA			PROGRAM GRANT DATA					
Type of Project:	Elen	nentary School	_	2 Stop Elevator	\$	162,591.00			
Pupils Assigned Under 50	Yrs: K-6:	479		Accessibility Fire Gra	nt \$	87,456.00			
				Base Grant - Under 50	)Yr \$	2,915,194.00			
				Fire Detection	\$	94,842.00			
				Geographic Location	\$	154,875.00			
Recommended Acres:		9.5		Total State Share (60	~ %)	3,414,958.00			
Existing Acres:		9.13		Applicant Share (40%	)	2,276,638.67			
				Total Project Cost	\$	5,691,596.67			

### STIPULATED TERMS & NEXT STEPS

A valid Fund Release Authorization (Form SAB 50-05) must be signed by the designated District Representative and must be received by the Office of Public School Construction prior to 11:59 p.m. within 180 calendar days of SAB approval of the Apportionment for this project. The form may be submitted electronically via OPSC Online or via email to OPSCApplicationReviewTeam@dgs.ca.gov.

The Applicant shall ensure that it is in compliance with all applicable laws, regulations and certifications it made on the program forms.

The Applicant is required to submit a signed Grant Agreement for the project prior to or concurrent with a valid Fund Release Authorization (Form SAB 50-05). Failure to submit an executed Grant Agreement and valid Form SAB 50-05 prior to the deadline shall result in the Apportionment being rescinded without further board action.

		APP	LIC	ANT DATA				
Applicant:	Greenfield Union E	lementary			Р	TN:	66035 - 27	
Application No:	57/66035-00-004				С	ounty:	Monterey	
School Name:	Vista Verde Middle							
		HISTORY O	F PF	ROJECT FUNDING				
	Fund	Proposition		Previously		Authorized	State Apportionment	
	Code			Authorized		This Action	This Action	
State Share								
Mod Design Grant	051-570	51	\$		\$	233,687.00	<b>\$</b> 233,687.00	
Applicant Share								
District Contribution						100,000.00		
Financial Hardship	051-570	51				55,791.33	55,791.33	
Total			\$	0.00	\$	389,478.33	\$ 289,478.33	
Funding Source:	Proposition 51 Bo	onds/2016-Nov	1.					
APPL	CATION DATA			PROGRAM GRANT DATA				
Type of Project:		Middle Schoo		Separate Design G	rant			
Pupils Assigned Under	50 Yrs:			Total Design (25%	of N	lod Grant) \$	389,478.33	
	7-8:	233		Total State Share (	60%	-) -	233,687.00	
	Non-Severe:	3		Applicant Share (4	0%)		155,791.33	
	Severe:	1						
			TC	RMS & NEXT STEP	2			

## **STIPULATED TERMS & NEXT STEPS**

The Applicant shall ensure that it is in compliance with all applicable laws, regulations and certifications it made on the program forms.

The Applicant is responsible for ensuring that the project is compliant with Prevailing Wage Monitoring and/or Labor Compliance Program requirements at the time construction contracts are executed and/or construction commenced.

Pursuant to School Facility Program Regulation Section 1859.90, the Office of Public School Construction will release State funds to the District within 30 calendar days from the receipt of an executed Grant Agreement. The executed Grant Agreement must be signed by the designated District Representative and must be received by the Office of Public School Construction within 365 calendar days and prior to 11:59 p.m. of the board's approval of the Apportionment for this project. The form may be submitted electronically via OPSC Online or via email to OPSCApplicationReviewTeam@dgs.ca.gov.

Failure to submit an executed Grant Agreement within 365 days of the Apportionment shall result in the Apportionment being rescinded without further board action.

The District is determined to be eligible for Financial Hardship under School Facility Program Regulation Section 1859.81(c)(1). The District's outstanding bonded indebtedness (as of March 29, 2023) is at least 60 percent of its total bonding capacity.

		APP	LIC	ANT DATA				
Applicant:	Greenfield Union	Elementary			PTN:		66035 - 25	
Application No:	57/66035-00-005	5			County:		Monterey	
School Name:	Mary Chapa Aca	demy						
		HISTORY OF	P	ROJECT FUNDING				
	Fund Code	Proposition		Previously Authorized	Authorized This Action	-	State Apportionment This Action	
State Share								
Mod Design Grant	051-570	51	\$	\$	434,54	0.00 \$	434,540.00	
Applicant Share								
District Contribution					200,00	0.00		
Financial Hardship	051-570	51			89,69	3.33	89,693.33	
Total			\$	0.00 \$	724,23	3.33 \$	524,233.33	
Funding Source:	Proposition 51 I	Bonds/2016-Nov						
APPL	ICATION DATA			PROGRAM GRANT DATA				
Type of Project:	EI	ementary School		Separate Design Gran	<u>it</u>			
Pupils Assigned Under	50 Yrs: K-	<b>6:</b> 476		Total Design (25% of	Mod Grant)	\$	724,233.33	
_				Total State Share (609	%)		434,540.00	
				Applicant Share (40%	)		289,693.33	
		STIPULATED	ΤE	RMS & NEXT STEPS				

The Applicant shall ensure that it is in compliance with all applicable laws, regulations and certifications it made on the program forms.

The Applicant is responsible for ensuring that the project is compliant with Prevailing Wage Monitoring and/or Labor Compliance Program requirements at the time construction contracts are executed and/or construction commenced.

Pursuant to School Facility Program Regulation Section 1859.90, the Office of Public School Construction will release State funds to the District within 30 calendar days from the receipt of an executed Grant Agreement. The executed Grant Agreement must be signed by the designated District Representative and must be received by the Office of Public School Construction within 365 calendar days and prior to 11:59 p.m. of the board's approval of the Apportionment for this project. The form may be submitted electronically via OPSC Online or via email to OPSCApplicationReviewTeam@dgs.ca.gov.

Failure to submit an executed Grant Agreement within 365 days of the Apportionment shall result in the Apportionment being rescinded without further board action.

The District is determined to be eligible for Financial Hardship under School Facility Program Regulation Section 1859.81(c)(1). The District's outstanding bonded indebtedness (as of March 29, 2023) is at least 60 percent of its total bonding capacity.

		APP	LIC	ANT DATA			
Applicant:	Greenfield Unior	Elementary			PTN:		66035 - 24
Application No:	57/66035-00-006	3			County:		Monterey
School Name:	Oak Avenue Ele	mentary					
		HISTORY O	F P	ROJECT FUNDING			
	Fund Code	Proposition		Previously Authorized	Authorized This Actio	-	State Apportionment This Action
State Share							
Mod Design Grant	051-570	51	\$	\$	298,51	8.00 \$	298,518.00
Applicant Share							
District Contribution					100,00	0.00	
Financial Hardship	051-570	51			99,01	2.00	99,012.00
Total			\$	0.00 \$	497,53	\$ 0.00	397,530.00
Funding Source:	Proposition 51	Bonds/2016-Nov	<b>v</b> .				
APPL	CATION DATA		1	PR	OGRAM GRA	NT DA	ТА
Type of Project:	E	lementary Schoo		Separate Design Gran	<u>nt</u>		
Pupils Assigned Under	50 Yrs: K-	<b>6</b> : 327		Total Design (25% of	Mod Grant)	\$	497,530.00
				Total State Share (60	%)	_	298,518.00
				Applicant Share (40%	5)		199,012.00
		STIPULATED	TE	RMS & NEXT STEPS			

The Applicant shall ensure that it is in compliance with all applicable laws, regulations and certifications it made on the program forms.

The Applicant is responsible for ensuring that the project is compliant with Prevailing Wage Monitoring and/or Labor Compliance Program requirements at the time construction contracts are executed and/or construction commenced.

Pursuant to School Facility Program Regulation Section 1859.90, the Office of Public School Construction will release State funds to the District within 30 calendar days from the receipt of an executed Grant Agreement. The executed Grant Agreement must be signed by the designated District Representative and must be received by the Office of Public School Construction within 365 calendar days and prior to 11:59 p.m. of the board's approval of the Apportionment for this project. The form may be submitted electronically via OPSC Online or via email to OPSCApplicationReviewTeam@dgs.ca.gov.

Failure to submit an executed Grant Agreement within 365 days of the Apportionment shall result in the Apportionment being rescinded without further board action.

The District is determined to be eligible for Financial Hardship under School Facility Program Regulation Section 1859.81(c)(1). The District's outstanding bonded indebtedness (as of March 29, 2023) is at least 60 percent of its total bonding capacity.

April 26, 2023

		APPI	LIC	ANT DATA				
Applicant:	Manhattan Beach L	Jnified			P	ΓN:	75333 - 24	
Application No:	57/75333-00-009				C	ounty:	Los Angeles	
School Name:	Mira Costa High							
		HISTORY OF	P	ROJECT FUNDING				
							State	
	Fund	Proposition		Previously		Authorized	Apportionment	
	Code			Authorized		This Action	This Action	
State Share								
Mod/Add. Grant	051-570	51	\$		\$	489,738.00 \$	489,738.00	
Applicant Share								
District Contribution						326,492.00		
Total			\$	0.0	0\$	816,230.00 \$	489,738.00	
Funding Source:	Proposition 51 Bo	nds/2016-Nov						
	LICATION DATA		PROGRAM GRANT DATA					
Type of Project:		High School	_	Accessibility Fire	Grant	: <b>\$</b>	12,776.00	
Pupils Assigned Under	50 Yrs:			Base Grant - Over	r 50Yr	\$	425,859.00	
	Non-Severe:	2		Small Size Project	t	\$	51,103.00	
	Severe:	3		Total State Share	(60%)	) —	489,738.00	
				Applicant Share (	40%)		326,492.00	
Pupils Assigned Over 5	50 Yrs:			Total Project Cos		\$	816,230.00	
	Non-Severe:	7				_		
	Severe:	8						
Recommended Acres:		60.8						
Existing Acres:		37.0						
	!	STIPULATED	TE	RMS & NEXT STEP	s			

A valid Fund Release Authorization (Form SAB 50-05) must be signed by the designated District Representative and must be received by the Office of Public School Construction prior to 11:59 p.m. within 180 calendar days of SAB approval of the Apportionment for this project. The form may be submitted electronically via OPSC Online or via email to OPSCApplicationReviewTeam@dgs.ca.gov.

The Applicant shall ensure that it is in compliance with all applicable laws, regulations and certifications it made on the program forms.

The Applicant is required to submit a signed Grant Agreement for the project prior to or concurrent with a valid Fund Release Authorization (Form SAB 50-05). Failure to submit an executed Grant Agreement and valid Form SAB 50-05 prior to the deadline shall result in the Apportionment being rescinded without further board action.

April 26, 2023

		AP	PLIC	ANT DATA			
Applicant:	Tustin Unified				P٦	TN:	73643 - 168
Application No:	57/73643-00-024				Cr	ounty:	Orange
School Name:	Utt (C. E.) Middle						
[		HISTORY (	)F PF	ROJECT FUNDING	,		
							State
	Fund Code	Propositior	1	Previously Authorized		Authorized This Action	Apportionment This Action
State Share							
Mod/Add. Grant	051-570	51	\$		\$	2,597,654.00 \$	2,597,654.00
Applicant Share							
<b>District Contribution</b>						1,731,769.33	
Total			\$	0.00	0\$	4,329,423.33 \$	2,597,654.00
Funding Source:	Proposition 51 Bo	nds/2016-Nc	<i>.</i> v.				
APPL	ICATION DATA		י ך		PRO	GRAM GRANT DAT	ΓΑ
Type of Project:		Middle Schoo	اد	Accessibility Fire	Grant	t \$	73,814.00
Pupils Assigned Under	50 Yrs:			Base Grant - Over	r 50Yr	· \$	2,460,480.00
	7-8:	160		Fire Detection		\$	63,360.00
				Total State Share	( <b>60</b> %`	) —	2,597,654.00
Pupils Assigned Over 5	0 Yrs:			Applicant Share (4			1,731,769.33
	7-8:	160		Total Project Cost	t	\$	4,329,423.33
Recommended Acres:		21.9					
Existing Acres:		20.3					

#### STIPULATED TERMS & NEXT STEPS

A valid Fund Release Authorization (Form SAB 50-05) must be signed by the designated District Representative and must be received by the Office of Public School Construction prior to 11:59 p.m. within 180 calendar days of SAB approval of the Apportionment for this project. The form may be submitted electronically via OPSC Online or via email to OPSCApplicationReviewTeam@dgs.ca.gov.

The Applicant shall ensure that it is in compliance with all applicable laws, regulations and certifications it made on the program forms.

The Applicant is required to submit a signed Grant Agreement for the project prior to or concurrent with a valid Fund Release Authorization (Form SAB 50-05). Failure to submit an executed Grant Agreement and valid Form SAB 50-05 prior to the deadline shall result in the Apportionment being rescinded without further board action.

April 26, 2023

		APPI	LIC	ANT DATA			
Applicant:	Tustin Unified				P	۲N:	73643 - 127
Application No:	57/73643-00-026				Co	ounty:	Orange
School Name:	Tustin High						
		HISTORY OF	P	ROJECT FUNDING			
	Fund Code	Proposition		Previously Authorized		Authorized This Action	State Apportionment This Action
State Share							
Mod/Add. Grant	051-570	51	\$		\$	1,262,364.00 \$	1,262,364.00
Applicant Share							
District Contribution						841,576.00	
Total			\$	0.00	\$	2,103,940.00 \$	1,262,364.00
Funding Source:	Proposition 51 Bo	nds/2016-Nov	'.				
APPLI	CATION DATA				-	GRAM GRANT DA	
Type of Project:		High School		Accessibility Fire G	irant	\$	35,393.00
Pupils Assigned Under 5	60 Yrs:			Base Grant - Under	50Y	′r \$	1,179,780.00
	9-12	140		Small Size Project		\$	47,191.00
				Total State Share (	5 <b>0</b> %)	,	1,262,364.00
				Applicant Share (40	<b>)%)</b>		841,576.00
				Total Project Cost	-	\$	2,103,940.00
Recommended Acres:		55.2				_	
Existing Acres:		38.0					
	;	STIPULATED	ΤE	RMS & NEXT STEPS	;		

A valid Fund Release Authorization (Form SAB 50-05) must be signed by the designated District Representative and must be received by the Office of Public School Construction prior to 11:59 p.m. within 180 calendar days of SAB approval of the Apportionment for this project. The form may be submitted electronically via OPSC Online or via email to OPSCApplicationReviewTeam@dgs.ca.gov.

The Applicant shall ensure that it is in compliance with all applicable laws, regulations and certifications it made on the program forms.

The Applicant is required to submit a signed Grant Agreement for the project prior to or concurrent with a valid Fund Release Authorization (Form SAB 50-05). Failure to submit an executed Grant Agreement and valid Form SAB 50-05 prior to the deadline shall result in the Apportionment being rescinded without further board action.

April 26, 2023

		APPI	LICA	ANT DATA			
Applicant:	Irvine Unified				P	TN:	73650 - 226
Application No:	57/73650-00-034				Co	ounty:	Orange
School Name:	Lakeside Middle						
		HISTORY OF	- PR	OJECT FUNDING			
							State
	Fund	Proposition		Previously		Authorized	Apportionment
	Code			Authorized		This Action	This Action
State Share							
Mod/Add. Grant	051-570	51	\$		\$	364,925.00 \$	364,925.00
Applicant Share							
<b>District Contribution</b>						243,283.33	
Total			\$	0.00	0\$	608,208.33 \$	364,925.0
Funding Source:	Proposition 51 Bo	nds/2016-Nov	·		=		
APPL	ICATION DATA		1 [		PRO	GRAM GRANT DA	ГА
Type of Project:		Middle School		Accessibility Fire	Grant	t \$	9,276.00
Pupils Assigned Under	50 Yrs:			Base Grant - Unde	ər 50Y	′r \$	309,192.00
	7-8:	39		Fire Detection		\$	9,354.00
	Severe:	3		Small Size Project	t	\$	37,103.00
				Total State Share	(60%)	) —	364,925.00
				Applicant Share (4		,	243,283.33
				Total Project Cost	-	\$	608,208.3
<b>Recommended Acres:</b>		11.9		-		—	
Existing Acres:		16.85					

A valid Fund Release Authorization (Form SAB 50-05) must be signed by the designated District Representative and must be received by the Office of Public School Construction prior to 11:59 p.m. within 180 calendar days of SAB approval of the Apportionment for this project. The form may be submitted electronically via OPSC Online or via email to

OPSCApplicationReviewTeam@dgs.ca.gov.

The Applicant shall ensure that it is in compliance with all applicable laws, regulations and certifications it made on the program forms.

The Applicant is required to submit a signed Grant Agreement for the project prior to or concurrent with a valid Fund Release Authorization (Form SAB 50-05). Failure to submit an executed Grant Agreement and valid Form SAB 50-05 prior to the deadline shall result in the Apportionment being rescinded without further board action.

April 26, 2023

Modernization - Adjusted Grant Approval

		APP	LIC	ANT DATA			
Applicant:	Irvine Unified				PT	N:	73650 - 202
Application No:	57/73650-00-035				Co	unty:	Orange
School Name:	Bonita Canyon Elen	nentary					
		HISTORY O	FΡ	ROJECT FUNDING			
	Fund Code	Proposition		Previously Authorized		Authorized This Action	State Apportionment This Action
State Share							
Mod/Add. Grant	051-570	51	\$		\$	334,581.00 \$	334,581.00
Applicant Share							
District Contribution						223,054.00	
Total			\$	0.00	\$	557,635.00 \$	334,581.00
Funding Source:	Proposition 51 Bo	nds/2016-Nov	<u>/.</u>				
APPL	ICATION DATA			F	PROG	RAM GRANT DA	ТА
Type of Project:	Elem	entary Schoo		Accessibility Fire G	irant	\$	8,728.00
Pupils Assigned Under	50 Yrs:			Base Grant - Under	50Yı	• \$	290,940.00
	Severe:	15		Small Size Project		\$	34,913.00
				Total State Share (6	50%)	_	334,581.00
				Applicant Share (40	<b>)%)</b>		223,054.00
				<b>Total Project Cost</b>		\$	557,635.00
Recommended Acres:		9.5				—	
Existing Acres:		9.11					

A valid Fund Release Authorization (Form SAB 50-05) must be signed by the designated District Representative and must be received by the Office of Public School Construction prior to 11:59 p.m. within 180 calendar days of SAB approval of the Apportionment for this project. The form may be submitted electronically via OPSC Online or via email to OPSCApplicationReviewTeam@dgs.ca.gov.

The Applicant shall ensure that it is in compliance with all applicable laws, regulations and certifications it made on the program forms.

The Applicant is required to submit a signed Grant Agreement for the project prior to or concurrent with a valid Fund Release Authorization (Form SAB 50-05). Failure to submit an executed Grant Agreement and valid Form SAB 50-05 prior to the deadline shall result in the Apportionment being rescinded without further board action.

		APPI		ANT DATA			
Applicant: In	vine Unified				P	۲N:	73650 - 206
Application No: 5	7/73650-00-036				Co	ounty:	Orange
School Name: G	reentree Element	ary					
		HISTORY OF	P	ROJECT FUNDING			
							State
	Fund Code	Proposition		Previously Authorized		Authorized This Action	Apportionment This Action
State Share							
Mod/Add. Grant	051-570	51	\$		\$	373,866.00 \$	373,866.00
Applicant Share							
District Contribution						249,244.00	
Total			\$	0.00	\$	623,110.00 \$	373,866.00
Funding Source: P	roposition 51 Bo	nds/2016-Nov	•				
APPLICA	ATION DATA				PRO	GRAM GRANT DA	ГА
Type of Project:	Elen	nentary School		Accessibility Fire	Grant	\$	9,496.00
Pupils Assigned Under 50	Yrs: K-6:	35		Base Grant - Unde	r 50Y	′r \$	316,548.00
	Non-Severe:	2		Fire Detection		\$	9,836.00
	Severe:	4		Small Size Project		\$	37,986.00
				Total State Share (	(60%)	, —	373,866.00
				Applicant Share (4	0%)		249,244.00
				<b>Total Project Cost</b>		\$	623,110.00
<b>Recommended Acres:</b>		9.5				—	
Existing Acres:		9.6					

#### **STIPULATED TERMS & NEXT STEPS**

A valid Fund Release Authorization (Form SAB 50-05) must be signed by the designated District Representative and must be received by the Office of Public School Construction prior to 11:59 p.m. within 180 calendar days of SAB approval of the Apportionment for this project. The form may be submitted electronically via OPSC Online or via email to OPSCApplicationReviewTeam@dgs.ca.gov.

The Applicant shall ensure that it is in compliance with all applicable laws, regulations and certifications it made on the program forms.

The Applicant is required to submit a signed Grant Agreement for the project prior to or concurrent with a valid Fund Release Authorization (Form SAB 50-05). Failure to submit an executed Grant Agreement and valid Form SAB 50-05 prior to the deadline shall result in the Apportionment being rescinded without further board action.

April 26, 2023

		APPL		IT DATA			
Applicant:	John Swett Unified				PTN:	6	61697 - 16
Application No:	57/61697-00-004				County:	(	Contra Costa
School Name:	John Swett High						
		HISTORY OF	PRO	JECT FUNDING			
							State
	Fund	Proposition		Previously	Authoriz		Apportionment
÷	Code			Authorized	This Act	tion	This Action
State Share		-4	•		÷ 0.004	100.00 .	0.004.400.00
Mod/Add. Grant	051-570	51	\$		<b>\$</b> 3,391,	,403.00 <b>\$</b>	3,391,403.00
Applicant Share					2 0 0 0		
District Contribution			. —			,935.33	
Total		··	\$	0.00	\$ 5,652,	,338.33 \$	3,391,403.00
Funding Source:	Proposition 51 Bo	nds/2016-Nov.	. —				
	LICATION DATA	,	11		PROGRAM GR		
			• —	· · · · · · · · · · · ·		~	78,275.00
Type of Project:		High School	Α	ccessibility Fire G	Grant	\$	70,275.00
	50 Yrs:	High School		ccessibility Fire G ase Grant - Under		\$ \$	2,609,177.00
Type of Project:	50 Yrs: 9-12	High School 295	Ва	-			2,609,177.00
Type of Project:		Ū.	Ba Fi	ase Grant - Under	r 50Yr	\$	,
Type of Project:	9-12	295	Ba Fi Pi	ase Grant - Under ire Detection	r 50Yr	\$ \$ \$	2,609,177.00 61,874.00
Type of Project:	9-12 Non-Severe:	295 8	Bi Fi Pi Ui	ase Grant - Under ire Detection roject Assistance	r 50Yr Impacted Site	\$ \$ \$	2,609,177.00 61,874.00 5,214.00
Type of Project:	9-12 Non-Severe:	295 8	Bi Fi Pi Ui To	ase Grant - Under ire Detection roject Assistance rban / Security / I	r 50Yr Impacted Site 60%)	\$ \$ \$	2,609,177.00 61,874.00 5,214.00 636,863.00
Type of Project:	9-12 Non-Severe:	295 8	Bi Fi Pi Ui Ti	ase Grant - Under ire Detection roject Assistance rban / Security / I otal State Share (6	r 50Yr Impacted Site 60%)	\$ \$ \$	2,609,177.00 61,874.00 5,214.00 636,863.00 3,391,403.00
Type of Project:	9-12 Non-Severe:	295 8	Bi Fi Pi Ui Ti	ase Grant - Under ire Detection roject Assistance rban / Security / I otal State Share (4 pplicant Share (4	r 50Yr Impacted Site 60%)	\$ \$ \$ 	2,609,177.00 61,874.00 5,214.00 636,863.00 3,391,403.00 2,260,935.33

A valid Fund Release Authorization (Form SAB 50-05) must be signed by the designated District Representative and must be received by the Office of Public School Construction prior to 11:59 p.m. within 180 calendar days of SAB approval of the Apportionment for this project. The form may be submitted electronically via OPSC Online or via email to OPSCApplicationReviewTeam@dgs.ca.gov.

The Applicant shall ensure that it is in compliance with all applicable laws, regulations and certifications it made on the program forms.

The Applicant is required to submit a signed Grant Agreement for the project prior to or concurrent with a valid Fund Release Authorization (Form SAB 50-05). Failure to submit an executed Grant Agreement and valid Form SAB 50-05 prior to the deadline shall result in the Apportionment being rescinded without further board action.

		APP	LIC	ANT DATA		
Applicant:	lewport-Mesa Uni	fied		F	PTN:	66597 - 239
Application No: 5	7/66597-00-047			(	County:	Orange
School Name:	larbor View Eleme	entary				
		HISTORY OF	F PI	ROJECT FUNDING		
						State
	Fund	Proposition		Previously	Authorized	Apportionment
	Code			Authorized	This Action	This Action
State Share						
Mod/Add. Grant	051-570	51	\$	\$	2,157,774.00 \$	<b>5</b> 2,157,774.00
Applicant Share						
District Contribution					1,438,516.00	
Total			\$	0.00 \$	3,596,290.00 \$	5 2,157,774.00
Funding Source: F	Proposition 51 Bo	nds/2016-Nov	<i>'</i> .			
APPLIC	ATION DATA			PRO	OGRAM GRANT DA	TA
Type of Project:	Eler	nentary School		Accessibility Fire Gran	nt \$	60,498.00
Pupils Assigned Under 50	Yrs: K-6:	0		Base Grant - Over 50Y	′r \$	2,016,612.00
	Non-Severe:	1		Small Size Project	\$	80,664.00
	Severe:	1		Total State Share (60%		2,157,774.00
				Applicant Share (40%)		1,438,516.00
Pupils Assigned Over 50 \	/rs: K-6:	156		Total Project Cost	\$	3,596,290.00
	Non-Severe:	13			-	
	Severe:	16				
Recommended Acres:		9.5				
Existing Acres:		9.49				
			TE	RMS & NEXT STEPS		

A valid Fund Release Authorization (Form SAB 50-05) must be signed by the designated District Representative and must be received by the Office of Public School Construction prior to 11:59 p.m. within 180 calendar days of SAB approval of the Apportionment for this project. The form may be submitted electronically via OPSC Online or via email to OPSCApplicationReviewTeam@dgs.ca.gov.

The Applicant shall ensure that it is in compliance with all applicable laws, regulations and certifications it made on the program forms.

The Applicant is required to submit a signed Grant Agreement for the project prior to or concurrent with a valid Fund Release Authorization (Form SAB 50-05). Failure to submit an executed Grant Agreement and valid Form SAB 50-05 prior to the deadline shall result in the Apportionment being rescinded without further board action.

		AP	PLIC	ANT DATA			
Applicant: N	ewport-Mesa Unif	ied			P	TN:	66597 - 223
Application No: 57	7/66597-00-048				С	ounty:	Orange
School Name: Da	avis (Maude B) El	ementary					
		HISTORY (	)F Pl	ROJECT FUNDING	i		
							State
	Fund	Propositio	n	Previously		Authorized	Apportionment
	Code			Authorized		This Action	This Action
State Share							
Mod/Add. Grant	051-570	51	\$		\$	665,602.00 \$	665,602.00
Applicant Share							
District Contribution						443,734.67	
Total			\$	0.0	0 \$	1,109,336.67 \$	665,602.00
Funding Source: P	roposition 51 Bo	nds/2016-No	ov.				
APPLICA	ATION DATA				PRO	GRAM GRANT DA	ТА
Type of Project:	Elen	nentary Scho	ol	Accessibility Fire	Gran	t \$	17,364.00
Pupils Assigned Under 50	Yrs:			Base Grant - Ove	r 50Yr	· \$	578,784.00
	Severe:	9		Small Size Projec	t	\$	69,454.00
				Total State Share	(60%	) —	665,602.00
Pupils Assigned Over 50 Y	rs:			Applicant Share (	•		443,734.67
	Severe:	15		Total Project Cos	t	\$	1,109,336.67
Recommended Acres:		10.2					
Existing Acres:		15.56					
				RMS & NEXT STEP	s		

#### **STIPULATED TERMS & NEXT STEPS**

A valid Fund Release Authorization (Form SAB 50-05) must be signed by the designated District Representative and must be received by the Office of Public School Construction prior to 11:59 p.m. within 180 calendar days of SAB approval of the Apportionment for this project. The form may be submitted electronically via OPSC Online or via email to OPSCApplicationReviewTeam@dgs.ca.gov.

The Applicant shall ensure that it is in compliance with all applicable laws, regulations and certifications it made on the program forms.

The Applicant is required to submit a signed Grant Agreement for the project prior to or concurrent with a valid Fund Release Authorization (Form SAB 50-05). Failure to submit an executed Grant Agreement and valid Form SAB 50-05 prior to the deadline shall result in the Apportionment being rescinded without further board action.

			AF	PPLIC	ANT DATA			
Applicant:	Santa Ba	rbara Unif	ied			Р	TN:	76786 - 46
Application No:	57/76786	-00-013				С	ounty:	Santa Barbara
School Name:	Washingt	on Eleme	ntary					
			HISTORY	OF P	ROJECT FUNDING	i		
		Fund	Propositio	on	Previously		Authorized	State Apportionment
	(	Code			Authorized		This Action	This Action
State Share								
Mod/Add. Grant	05	51-570	51	\$		\$	996,339.00 \$	996,339.00
Applicant Share								
District Contribution							664,226.00	
Total				\$	0.0	<u>0</u> \$	1,660,565.00 \$	996,339.00
Funding Source:			onds/2016-N	ov.				
	ICATION D					-	GRAM GRANT DA	
Type of Project:		Eler	nentary Scho	loc	Accessibility Fire	Gran	t \$	27,935.00
Pupils Assigned Under	50 Yrs:	K-6:	153		Base Grant - Und	er 50`	Yr \$	931,158.00
					Small Size Projec	t	\$	37,246.00
					Total State Share	(60%		996,339.00
					Applicant Share (	40%)		664,226.00
<b>Recommended Acres:</b>			9.5		Total Project Cos	t	\$	1,660,565.00
Existing Acres:			7.88				—	
			STIPULATE	D TE	RMS & NEXT STE	°S		

A valid Fund Release Authorization (Form SAB 50-05) must be signed by the designated District Representative and must be received by the Office of Public School Construction prior to 11:59 p.m. within 180 calendar days of SAB approval of the Apportionment for this project. The form may be submitted electronically via OPSC Online or via email to OPSCApplicationReviewTeam@dgs.ca.gov.

The Applicant shall ensure that it is in compliance with all applicable laws, regulations and certifications it made on the program forms.

The Applicant is required to submit a signed Grant Agreement for the project prior to or concurrent with a valid Fund Release Authorization (Form SAB 50-05). Failure to submit an executed Grant Agreement and valid Form SAB 50-05 prior to the deadline shall result in the Apportionment being rescinded without further board action.

a Barbara Unit 5786-00-014 eland Element <b>Fund</b> Code	ary	F P	ROJECT FUNDING		N: ounty:	76786 - 45 Santa Barbara
eland Element	HISTORY O	)F P	ROJECT FUNDING	Co	ounty:	Santa Barbara
Fund	HISTORY O	F P	ROJECT FUNDING			
		F P	ROJECT FUNDING			
	Proposition					
	Proposition					State
Code	roposition	1	Previously		Authorized	Apportionment
			Authorized		This Action	This Action
051-570	51	\$	;	\$	713,456.00 <b>\$</b>	713,456.00
					475,637.33	
		\$	0.00	\$	1,189,093.33 \$	713,456.00
osition 51 Bo	onds/2016-No	<u>v.</u>				
ON DATA			F	PROC	GRAM GRANT DAT	ГА
Eler	nentary Schoo	bl	Accessibility Fire G	Grant	\$	20,003.00
: K-6:	79		Base Grant - Over	50Yr	\$	666,782.00
			Small Size Project		\$	26,671.00
K-6:	22		Total State Share (	60%)	_	713,456.00
			Applicant Share (4)	0%)		475,637.33
			Total Project Cost		\$	1,189,093.33
	8.3		-			
	6.02					
(	ON DATA Eler 5: K-6: K-6:	ON DATA Elementary Schoo s: K-6: 79 K-6: 22 8.3 6.02	Elementary School <b>K-6:</b> 79 <b>K-6:</b> 22 8.3 6.02	Doosition 51 Bonds/2016-Nov.         ON DATA         Elementary School         S:       K-6:         K-6:       79         Base Grant - Over Small Size Project         K-6:       22         K-6:       22         Total State Share (4)         Applicant Share (4)         8.3         6.02	ON DATAPROCElementary SchoolAccessibility Fire GrantS:K-6:79K-6:22Base Grant - Over 50YrK-6:22Total State Share (60%)Applicant Share (40%)Total Project Cost8.36.02	Prodection 51 Bonds/2016-Nov.         ON DATA       PROGRAM GRANT DAT         Elementary School       Accessibility Fire Grant       \$         S:       K-6:       79       Base Grant - Over 50Yr       \$         K-6:       22       Total State Share (60%)       Applicant Share (40%)       Total Project Cost       \$         8.3       8.3       8.3

A valid Fund Release Authorization (Form SAB 50-05) must be signed by the designated District Representative and must be received by the Office of Public School Construction prior to 11:59 p.m. within 180 calendar days of SAB approval of the Apportionment for this project. The form may be submitted electronically via OPSC Online or via email to OPSCApplicationReviewTeam@dgs.ca.gov.

The Applicant shall ensure that it is in compliance with all applicable laws, regulations and certifications it made on the program forms.

The Applicant is required to submit a signed Grant Agreement for the project prior to or concurrent with a valid Fund Release Authorization (Form SAB 50-05). Failure to submit an executed Grant Agreement and valid Form SAB 50-05 prior to the deadline shall result in the Apportionment being rescinded without further board action.

April 26, 2023

		4	PPLICA	NT DATA				
Applicant:	San Joaquin C	OE	PTN:	<b>PTN:</b> 10397 ·			97 - 40	
Application No:	50/10397-00-0	0/10397-00-025		County:		San	Joaquin	
School Name:	Mcfall Elemen	ntary	Filinç	Filing Basis:			rict-wide	
		HISTORY	OF PR	OJECT FUNDI	NG			
	Fund Code	Proposition		Previously Authorized			Authorized This Action	State Apportionment This Action
State Share								
NC Design Grant	051-500	51	\$			\$	646,718.00 \$	646,718.00
Applicant Share District Contribution								
Financial Hardship	051-500	51					646,718.00	646,718.00
Total			\$		0.00	\$	1,293,436.00 \$	1,293,436.00
Funding Source:	<b>Proposition 5</b>	51 Bonds/2016-	Nov.					
APPLIC	CATION DATA		1		PR	JGF	RAM GRANT DATA	
Type of Project:	E	lementary Schoo	ol <u>Sepa</u>	rate Design G	rant			
Pupils Assigned:				Design (40%		se (	Grant) \$	1,293,436.00
	S	evere: 72	Total	State Share (	50%)			646,718.00
Addition to Existing Site	ə:	No	Appli	icant Share (5	0%)		\$	646,718.00
		STIPULAT	ED TERI	MS & NEXT ST	ΓEPS			

The Applicant shall ensure that it is in compliance with all applicable laws, regulations and certifications it made on the program forms.

Pursuant to School Facility Program Regulation Section 1859.90, the Office of Public School Construction will release State funds to the District within 30 calendar days from the receipt of an executed Grant Agreement. The executed Grant Agreement must be signed by the designated District Representative and must be received by the Office of Public School Construction within 365 calendar days and prior to 11:59 p.m. of the board's approval of the Apportionment for this project. The form may be submitted electronically via OPSC Online or via email to OPSCApplicationReviewTeam@dgs.ca.gov.

Failure to submit an executed Grant Agreement within 365 days of the Apportionment shall result in the Apportionment being rescinded without further board action.

The Applicant is responsible for ensuring that the project is compliant with Prevailing Wage Monitoring and/or Labor Compliance Program requirements at the time construction contracts are executed and/or construction commenced.

The Applicant qualifies for financial hardship pursuant to School Facility Program Regulation Section 1859.81(c)(3). The Applicant qualifies as a County Superintendent of Schools.

		A	PPLICANT DATA					
Applicant:	Rocklin Unifie	d	PTN:	750	085 - 0052			
Application No:	50/75085-00-015		County:	County:PlaceFiling Basis:Distri				
School Name:	Rocklin High		Filing Basis:					
		HISTORY	OF PROJECT FUND	NG				
						State		
	Fund	Proposition	Previously		Authorized	Apportionment		
	Code		Authorized		This Action	This Action		
State Share								
NC/Add. Grant	051-500	51	\$	\$	788,521.00 \$	788,521.00		
Applicant Share								
District Contribution					788,521.00			
Total			\$	0.00 \$	1,577,042.00 \$	788,521.00		
Funding Source:	Proposition 5	1 Bonds/2016-	Nov.					
APPLIC	CATION DATA			PROGRAM GRANT DATA				
Type of Project:		High Scho	Base Grant		\$	666,779.00		
Pupils Assigned:			Fire Detection		\$	1,333.00		
		<b>9-12:</b> 31	Service Site Develo	opment	\$	20,952.00		
Number of Classrooms	:	2	Small Size Project		\$	80,013.00		
Addition to Existing Sit	te:	No	Utilities		\$	19,444.00		
Master Plan Acres:		55.3	Total State Share (	50%)		788,521.00		
Recommended Acres:		52.7	Applicant Share (5	-		788,521.00		
Existing Acres:		47.0	Total Project Cost		\$	1,577,042.00		
Proposed Acres:		0.0	-					

#### STIPULATED TERMS & NEXT STEPS

A valid Fund Release Authorization (Form SAB 50-05) must be signed by the designated District Representative and must be received by the Office of Public School Construction prior to 11:59 p.m. within 180 calendar days of SAB approval of the Apportionment for this project. The form may be submitted electronically via OPSC Online or via email to OPSCApplicationReviewTeam@dgs.ca.gov.

The Applicant shall ensure that it is in compliance with all applicable laws, regulations and certifications it made on the program forms.

The Applicant is required to submit a signed Grant Agreement for the project prior to or concurrent with a valid Fund Release Authorization (Form SAB 50-05). Failure to submit an executed Grant Agreement and valid Form SAB 50-05 prior to the deadline shall result in the Apportionment being rescinded without further board action.

		APPL		A		
Applicant:	San Joaquin Count	y Office Of Educ	ation	P	TN:	10397 - 39
Application No:	57/10397-00-005			С	ounty:	San Joaquin
School Name:	Mcfall Elementary					
		HISTORY OF	PROJECT I	UNDING		
	Fund Code	Proposition		iously orized	Authorized This Action	State Apportionment This Action
State Share						
Mod Design Grant	051-570	51	\$	\$	517,873.00 \$	517,873.00
Applicant Share						
<b>District Contribution</b>						
Financial Hardship	051-570	51			345,248.67	345,248.67
Total			\$	0.00 \$	863,121.67 \$	863,121.67
Funding Source:	Proposition 51 Bo	onds/2016-Nov.				
APP	LICATION DATA			PRO	GRAM GRANT DA	ТА
Type of Project:	Eler	nentary School	Separate	e Design Grant		
Pupils Assigned Under	r 50 Yrs:		Total De	sign (25% of M	od Grant) \$	863,121.67
	Severe:	178	Total Sta	te Share (60%	) –	517,873.00
			Applicar	t Share (40%)		345,248.67

#### **STIPULATED TERMS & NEXT STEPS**

The Applicant shall ensure that it is in compliance with all applicable laws, regulations and certifications it made on the program forms.

Pursuant to School Facility Program Regulation Section 1859.90, the Office of Public School Construction will release State funds to the District within 30 calendar days from the receipt of an executed Grant Agreement. The executed Grant Agreement must be signed by the designated District Representative and must be received by the Office of Public School Construction within 365 calendar days and prior to 11:59 p.m. of the board's approval of the Apportionment for this project. The form may be submitted electronically via OPSC Online or via email to OPSCApplicationReviewTeam@dgs.ca.gov.

Failure to submit an executed Grant Agreement within 365 days of the Apportionment shall result in the Apportionment being rescinded without further board action.

The Applicant is responsible for ensuring that the project is compliant with Prevailing Wage Monitoring and/or Labor Compliance Program requirements at the time construction contracts are executed and/or construction commenced.

The Applicant qualifies for financial hardship pursuant to School Facility Program Regulation Section 1859.81(c)(3). The Applicant qualifies as a County Superintendent of Schools.

		A	PPLICANT DATA			
Applicant:	Walnut Valley Unified		PTN:	734	160 - 68	
Application No:	50/73460-00-012		County:	County: Los Ang		
School Name:	Diamond Bar High		Filing Basis:	Filing Basis: District		
		HISTORY	OF PROJECT FUND	DING		
	Fund Code	Proposition	Previously Authorized		Authorized This Action	State Apportionment This Action
State Share						
NC/Add. Grant	051-500	51	\$	\$	2,213,628.00 \$	2,213,628.00
Applicant Share						
<b>District Contribution</b>					2,213,628.00	
Total			\$	0.00 \$	4,427,256.00 \$	2,213,628.00
Funding Source:	Proposition 5	1 Bonds/2016-	No <mark>v.</mark>			
APPLI			PROG	RAM GRANT DATA		
Type of Project:		High Schoo	Automatic Sprink	ler Syster	n \$	14,472.00
Pupils Assigned:		<b>K-6:</b> 54	Base Grant		\$	863,082.00
Number of Classrooms	s:	2	Fire Detection		\$	1,026.00
Addition to Existing Si	te:	No	Multi Level Const	ruction	\$	103,570.00
Use of Grants 1859.77.	3(a):	No	Service Site Deve	lopment	\$	789,850.00
Use of Grants 1859.77.	3(b):	Yes	Small Size Project	t	\$	103,570.00
Master Plan Acres:		66.0	Urban/Security/Im	pacted S	ite \$	283,326.00
<b>Recommended Acres:</b>		66.0	Utilities		\$	54,732.00
Existing Acres:		31.5	Total State Share	(50%)		2,213,628.00
Proposed Acres:		0.0	Applicant Share (	50%)		2,213,628.00
			Total Project Cost	t	\$	4,427,256.00
		STIPULATI	ED TERMS & NEXT S	STEPS		

A valid Fund Release Authorization (Form SAB 50-05) must be signed by the designated District Representative and must be received by the Office of Public School Construction prior to 11:59 p.m. within 180 calendar days of SAB approval of the Apportionment for this project. The form may be submitted electronically via OPSC Online or via email to OPSCApplicationReviewTeam@dgs.ca.gov.

The Applicant shall ensure that it is in compliance with all applicable laws, regulations and certifications it made on the program forms.

The Applicant is required to submit a signed Grant Agreement for the project prior to or concurrent with a valid Fund Release Authorization (Form SAB 50-05). Failure to submit an executed Grant Agreement and valid Form SAB 50-05 prior to the deadline shall result in the Apportionment being rescinded without further board action.

April 26, 2023

		AP	PLIC	ANT DATA				
Applicant:	Norris				PTN:		63693 - 43	
Application No:	57/63693-00-002				County:	1	Kern	
School Name:	Olive Drive Eleme	entary						
		HISTORY C	DF P	ROJECT FUNDING				
	Fund	Propositio	n	Previously	Auth	norized	State Apportionment	
	Code			Authorized	This	Action	This Action	
State Share								
Mod/Add. Grant	051-570	51	\$	\$	3,0	071,626.00 \$	3,071,626.00	
Applicant Share								
District Contribution					2,0	047,750.67		
Total			\$	0.00 \$	5,1	<u>119,376.67</u> \$	3,071,626.00	
Funding Source:	Proposition 51 E	Bonds/2016-No	<b>.</b>					
APPL	ICATION DATA			PR	ROGRAM	GRANT DA	ΓA	
Type of Project:	El	ementary Scho	ol	Accessibility Fire Gra	ant	\$	86,726.00	
Pupils Assigned Under	50 Yrs: K-6	<b>6:</b> 475		Base Grant - Under 5	0Yr	\$	2,890,850.00	
				Fire Detection		\$	94,050.00	
				Total State Share (60	)%)	·	3,071,626.00	
				Applicant Share (40%	-		2,047,750.67	
Recommended Acres:		10.1		Total Project Cost	-	\$	5,119,376.67	
Existing Acres:		8.7		-		·		
		STIPULATE	) TE	RMS & NEXT STEPS				

A valid Fund Release Authorization (Form SAB 50-05) must be signed by the designated District Representative and must be received by the Office of Public School Construction prior to 11:59 p.m. within 180 calendar days of SAB approval of the Apportionment for this project. The form may be submitted electronically via OPSC Online or via email to OPSCApplicationReviewTeam@dgs.ca.gov.

The Applicant shall ensure that it is in compliance with all applicable laws, regulations and certifications it made on the program forms.

The Applicant is required to submit a signed Grant Agreement for the project prior to or concurrent with a valid Fund Release Authorization (Form SAB 50-05). Failure to submit an executed Grant Agreement and valid Form SAB 50-05 prior to the deadline shall result in the Apportionment being rescinded without further board action.

April 26, 2023

		APPI	LICA	NT DATA			
Applicant:	Piedmont City Unifi	ed			PT	N:	61275 - 23
Application No:	57/61275-00-006				Co	unty:	Alameda
School Name:	Piedmont High						
		HISTORY OF	PR	OJECT FUNDING			
	Fund Code	Proposition		Previously Authorized		Authorized This Action	State Apportionment This Action
State Share							
Mod/Add. Grant	051-570	51	\$		\$	2,697,577.00	2,697,577.00
Applicant Share							
<b>District Contribution</b>						1,798,384.67	
Total			\$	0.00	\$	4,495,961.67	2,697,577.00
Funding Source:	Proposition 51 Bo	nds/2016-Nov	<u> </u>				
APPL	ICATION DATA		][		PROG	RAM GRANT DA	ATA
Type of Project:		High School	2	2 Stop Elevator		\$	162,591.00
Pupils Assigned Under	50 Yrs:			Accessibility Fire (	Grant	\$	55,131.00
	9-12	0		Additional Stop El	evato	· \$	58,536.00
				Base Grant - Over		\$	1,837,685.00
Pupils Assigned Over 5	0 Yrs:		F	Fire Detection		\$	31,086.00
	9-12	157	ę	Small Size Project		\$	73,507.00
	•			Jrban / Security /			479,041.00
				Total State Share (	-		2,697,577.00
Recommended Acres:		35.5		Applicant Share (4			1,798,384.67
Existing Acres:		10.57		otal Project Cost	-	\$	4,495,961.67

#### **STIPULATED TERMS & NEXT STEPS**

A valid Fund Release Authorization (Form SAB 50-05) must be signed by the designated District Representative and must be received by the Office of Public School Construction prior to 11:59 p.m. within 180 calendar days of SAB approval of the Apportionment for this project. The form may be submitted electronically via OPSC Online or via email to OPSCApplicationReviewTeam@dgs.ca.gov.

The Applicant shall ensure that it is in compliance with all applicable laws, regulations and certifications it made on the program forms.

The Applicant is required to submit a signed Grant Agreement for the project prior to or concurrent with a valid Fund Release Authorization (Form SAB 50-05). Failure to submit an executed Grant Agreement and valid Form SAB 50-05 prior to the deadline shall result in the Apportionment being rescinded without further board action.

		APF	PLICANT DA	TA		
Applicant:	San Jose Unified				PTN:	69666 - 374
Application No:	57/69666-00-050				County:	Santa Clara
School Name:	Muwekma Ohlone	∍ Middle (Aka B	Jurnett (Peter	r) Middle)		
Г		HISTORY C	OF PROJECT			
	Fund Code	Proposition		eviously ithorized	Authorized This Action	State Apportionment This Action
State Share						
Mod/Add. Grant	051-570	51	\$	\$	1,374,316.0	00 \$ 1,374,316.00
Applicant Share						
District Contribution					916,210.6	7ز
Total			\$	0.00 \$	2,290,526.6	67 \$ 1,374,316.00
Funding Source:	Proposition 51 B	onds/2016-No	<i>.</i>			
APPL	ICATION DATA		1	PF	ROGRAM GRANT	
Type of Project:		Middle Schoo	J Access	sibility Fire Gra	ant	\$ 37,749.00
Pupils Assigned Under	50 Yrs:		Base C	Grant - Over 50	)Yr	<b>\$</b> 1,258,316.00
	7-8	<b>3:</b> 1	Fire Dr	etection		\$ 27,918.00
			Small (	Size Project		\$ 50,333.00
Pupils Assigned Over 5	0 Yrs:			State Share (60	J%)	1,374,316.00
	7-8	<b>3:</b> 140	Applic	ant Share (40%	%)	916,210.67
			••	Project Cost	-	\$ 2,290,526.67
Recommended Acres:		14.0				
Existing Acres:		12.0				

A valid Fund Release Authorization (Form SAB 50-05) must be signed by the designated District Representative and must be received by the Office of Public School Construction prior to 11:59 p.m. within 180 calendar days of SAB approval of the

Apportionment for this project. The form may be submitted electronically via OPSC Online or via email to OPSCApplicationReviewTeam@dgs.ca.gov.

The Applicant shall ensure that it is in compliance with all applicable laws, regulations and certifications it made on the program forms.

The Applicant is required to submit a signed Grant Agreement for the project prior to or concurrent with a valid Fund Release Authorization (Form SAB 50-05). Failure to submit an executed Grant Agreement and valid Form SAB 50-05 prior to the deadline shall result in the Apportionment being rescinded without further board action.

April 26, 2023

		/		ANT DATA					
Applicant:	San Jose Unified				PT	N:	69666 - 217		
Application No:	57/69666-00-051				Co	ounty:	Santa Clara		
School Name:	Willow Glen Middle								
		HISTORY OF	P	ROJECT FUNDING					
							State		
	Fund	Proposition		Previously		Authorized	Apportionment		
	Code			Authorized		This Action	This Action		
State Share									
Mod/Add. Grant	051-570	51	\$		\$	1,568,314.00 \$	1,568,314.00		
Applicant Share									
District Contribution						1,045,542.67			
Total			\$	0.00	\$	2,613,856.67 \$	1,568,314.00		
Funding Source:	Proposition 51 Bo	nds/2016-Nov							
	LICATION DATA			PROGRAM GRANT DATA					
Type of Project:		Middle School		Accessibility Fire G	Frant	\$	40,146.00		
Pupils Assigned Under	r 50 Yrs:			Base Grant - Over &	50Yr	\$	1,338,196.00		
	7-8:	0		Fire Detection		\$	29,388.00		
	Severe:	8		Small Size Project		\$	160,584.00		
				Total State Share (	60%)	_	1,568,314.00		
Pupils Assigned Over &	50 Yrs:			Applicant Share (40	-		1,045,542.67		
	7-8:	66		Total Project Cost		\$	2,613,856.67		
	Severe:	22				· _	_,,.		
Recommended Acres:		24.9							
Existing Acres:		22.5							
<u>_</u>		STIPULATED	TE	RMS & NEXT STEPS					

A valid Fund Release Authorization (Form SAB 50-05) must be signed by the designated District Representative and must be received by the Office of Public School Construction prior to 11:59 p.m. within 180 calendar days of SAB approval of the Apportionment for this project. The form may be submitted electronically via OPSC Online or via email to OPSCApplicationReviewTeam@dgs.ca.gov.

The Applicant shall ensure that it is in compliance with all applicable laws, regulations and certifications it made on the program forms.

The Applicant is required to submit a signed Grant Agreement for the project prior to or concurrent with a valid Fund Release Authorization (Form SAB 50-05). Failure to submit an executed Grant Agreement and valid Form SAB 50-05 prior to the deadline shall result in the Apportionment being rescinded without further board action.

April 26, 2023

		APP	LIC	ANT DATA			
Applicant:	Elk Grove Unified				P	۲N:	67314 - 243
Application No:	57/67314-00-035				C	ounty:	Sacramento
School Name:	Sheldon High						
		HISTORY O	FΡ	ROJECT FUNDING			
							State
	Fund Code	Proposition		Previously Authorized		Authorized This Action	Apportionment This Action
State Share							
Mod/Add. Grant	051-570	51	\$		\$	3,462,346.00 \$	3,462,346.00
Applicant Share							
District Contribution						2,308,230.67	
Total			\$	0.0	<u> </u>	5,770,576.67 \$	3,462,346.00
Funding Source:	Proposition 51 Bo	nds/2016-Nov	/.				
	LICATION DATA				-	GRAM GRANT DA	
Type of Project:		High School		Accessibility Fire	Grant	\$	98,596.00
Pupils Assigned Under	r 50 Yrs:			Base Grant - Unde	er 50Y	′r \$	3,286,530.00
	9-12	390		Fire Detection		\$	77,220.00
				Total State Share	(60%)	) —	3,462,346.00
				Applicant Share (	40%)		2,308,230.67
				<b>Total Project Cost</b>	t	\$	5,770,576.67
<b>Recommended Acres:</b>		60.3				-	
Existing Acres:		47.45					
		STIPULATED	TE	RMS & NEXT STEP	S		

A valid Fund Release Authorization (Form SAB 50-05) must be signed by the designated District Representative and must be received by the Office of Public School Construction prior to 11:59 p.m. within 180 calendar days of SAB approval of the Apportionment for this project. The form may be submitted electronically via OPSC Online or via email to OPSCApplicationReviewTeam@dgs.ca.gov.

The Applicant shall ensure that it is in compliance with all applicable laws, regulations and certifications it made on the program forms.

The Applicant is required to submit a signed Grant Agreement for the project prior to or concurrent with a valid Fund Release Authorization (Form SAB 50-05). Failure to submit an executed Grant Agreement and valid Form SAB 50-05 prior to the deadline shall result in the Apportionment being rescinded without further board action.

April 26, 2023

		APPL		ANT DATA			
Applicant:	Newport-Mesa Unif	ied			Ρ	TN:	66597 - 211
Application No:	57/66597-00-049				С	ounty:	Orange
School Name:	Estancia High						
		HISTORY OF	PF	ROJECT FUNDING			
							State
	Fund	Proposition		Previously		Authorized	Apportionment
	Code			Authorized		This Action	This Action
State Share			•		•	4 000 000 00 +	4 000 000 00
Mod/Add. Grant	051-570	51	\$		\$	1,086,999.00 \$	1,086,999.00
Applicant Share						704 000 00	
District Contribution			•		<u> </u>	724,666.00	4 000 000 00
Total	D		\$	0.00	\$	1,811,665.00 \$	1,086,999.00
	Proposition 51 Bo	nas/2016-Nov	1			GRAM GRANT DAT	· A
	JATION DATA	High School			-		<b>A</b> 29,912.00
Type of Project:		Figh School		Accessibility Fire G			
Pupils Assigned Under 5	0 Yrs:			Base Grant - Over 5	60Yı	• \$	997,076.00
	Severe:	0		Fire Detection		\$	20,128.00
				Small Size Project		\$	39,883.00
Pupils Assigned Over 50	Yrs:			Total State Share (6	50%	)	1,086,999.00
	Severe:	37		Applicant Share (40		,	724,666.00
				Total Project Cost		\$	1,811,665.00
Recommended Acres:		38.9					
Existing Acres:		42.19					
		STIPULATED	TEF	RMS & NEXT STEPS			

A valid Fund Release Authorization (Form SAB 50-05) must be signed by the designated District Representative and must be received by the Office of Public School Construction prior to 11:59 p.m. within 180 calendar days of SAB approval of the Apportionment for this project. The form may be submitted electronically via OPSC Online or via email to OPSCApplicationReviewTeam@dgs.ca.gov.

The Applicant shall ensure that it is in compliance with all applicable laws, regulations and certifications it made on the program forms.

The Applicant is required to submit a signed Grant Agreement for the project prior to or concurrent with a valid Fund Release Authorization (Form SAB 50-05). Failure to submit an executed Grant Agreement and valid Form SAB 50-05 prior to the deadline shall result in the Apportionment being rescinded without further board action.

		API	PLIC	ANT DATA		
Applicant:	Newport-Mesa Unif	ied			PTN:	66597 - 226
Application No:	57/66597-00-050				County:	Orange
School Name:	Kaiser (Heinz) Elem	nentary				
		HISTORY C	)F P	ROJECT FUNDING		
						State
	Fund	Proposition	า	Previously	Authorized	Apportionment
	Code			Authorized	This Action	This Action
State Share						
Mod/Add. Grant	051-570	51	\$	\$	1,450,440.00	<b>\$</b> 1,450,440.00
Applicant Share						
<b>District Contribution</b>					966,960.00	
Total			\$	0.00 \$	2,417,400.00	\$ 1,450,440.00
Funding Source:	Proposition 51 Bo	nds/2016-No	ν.			
			_		ROGRAM GRANT D	
Type of Project:	Elem	entary Schoo	SI	Accessibility Fire Gr	ant \$	37,838.00
Pupils Assigned Under	50 Yrs:			Base Grant - Over 50	)Yr \$	1,261,252.00
	Non-Severe:	8		Small Size Project	\$	151,350.00
	Severe:	4		Total State Share (60	)%)	1,450,440.00
				Applicant Share (409	%)	966,960.00
Pupils Assigned Over 8	50 Yrs:			<b>Total Project Cost</b>	\$	2,417,400.00
	Non-Severe:	36				
	Severe:	16				
Recommended Acres:		13.0				
Existing Acres:		16.09				
		STIPULATED	) TE	RMS & NEXT STEPS		

A valid Fund Release Authorization (Form SAB 50-05) must be signed by the designated District Representative and must be received by the Office of Public School Construction prior to 11:59 p.m. within 180 calendar days of SAB approval of the Apportionment for this project. The form may be submitted electronically via OPSC Online or via email to OPSCApplicationReviewTeam@dgs.ca.gov.

The Applicant shall ensure that it is in compliance with all applicable laws, regulations and certifications it made on the program forms.

The Applicant is required to submit a signed Grant Agreement for the project prior to or concurrent with a valid Fund Release Authorization (Form SAB 50-05). Failure to submit an executed Grant Agreement and valid Form SAB 50-05 prior to the deadline shall result in the Apportionment being rescinded without further board action.

April 26, 2023

		APPL		AI A				
Applicant:	Tustin Unified	-			P	TN:		73643 - 117
Application No:	57/73643-00-028				C	ounty:	(	Orange
School Name:	Foothill High							
[		HISTORY OF	PROJEC	T FUNDING	;			
		-						State
	Fund	Proposition		eviously		Authorized		Apportionment
- · · · •	Code		Au	Ithorized		This Action		This Action
State Share			<b>•</b>		•	4 750 040 (	~ •	4 750 040 00
Mod/Add. Grant	051-570	51	\$		\$	1,758,319.0	)0 \$	1,758,319.00
Applicant Share						4 470 040 (		
District Contribution			<u> </u>			1,172,212.6		
Total		- 2040 No.	\$	0.0	00 \$	2,930,531.6	<u>;7</u> \$_	1,758,319.00
Funding Source:	Proposition 51 Bo	nds/2016-Nov.	i					-
	LICATION DATA		۱ <b>ل</b> ــــــــــــــــــــــــــــــــــــ		-	GRAM GRANT		
Type of Project:		High School		sibility Fire			\$	48,459.00
Pupils Assigned Under	50 Yrs:		Base (	Grant - Ove	r 50Yr	•	\$	1,615,290.00
	9-12	0	Fire D	etection			\$	27,324.00
			Prevai	iling Wage I	Monit	oring	\$	2,634.00
Pupils Assigned Over 5	0 Yrs:			Size Projec			\$	64,612.00
	9-12	138	Total :	State Share	. (60%	<b>)</b>		1,758,319.00
				ant Share (	-	,		1,172,212.67
				Project Cos			\$	2,930,531.67
Recommended Acres:		59.1	-				• —	,·,
Existing Acres:		38.42						

A valid Fund Release Authorization (Form SAB 50-05) must be signed by the designated District Representative and must be received by the Office of Public School Construction prior to 11:59 p.m. within 180 calendar days of SAB approval of the Apportionment for this project. The form may be submitted electronically via OPSC Online or via email to OPSCApplicationReviewTeam@dgs.ca.gov.

The Applicant shall ensure that it is in compliance with all applicable laws, regulations and certifications it made on the program forms.

The Applicant is required to submit a signed Grant Agreement for the project prior to or concurrent with a valid Fund Release Authorization (Form SAB 50-05). Failure to submit an executed Grant Agreement and valid Form SAB 50-05 prior to the deadline shall result in the Apportionment being rescinded without further board action.

		APPL		NT DATA		
Applicant:	Yuba County Office	Of Education		Р	TN:	10587 - 12
Application No:	57/10587-00-002			C	ounty:	Yuba
School Name:	Anna Bell Karr					
		HISTORY OF	PRC	JECT FUNDING		
		_			State	
	Fund Code	Proposition		Previously Authorized	Authorized This Action	Apportionment This Action
State Share						
Mod/Add. Grant	051-570	51	\$	23,161.00 \$	233,397.00 \$	233,397.00
Applicant Share						
District Contribution					75,936.00	
Financial Hardship	051-570	51		15,441.00	79,661.67	79,661.67
Total			\$	38,602.00 \$	388,994.67 \$	313,058.67
Funding Source:	Proposition 51 Bo	nds/2016-Nov				
APP	LICATION DATA				GRAM GRANT DA	ТА
Type of Project:		Middle School	Α	ccessibility Fire Gran	t \$	6,401.00
Pupils Assigned Under	r 50 Yrs:		В	ase Grant - Under 50	Yr \$	213,356.00
	Severe:	11	F	ire Detection	\$	5,984.00
			Р	roject Assistance	\$	5,214.00
			S	mall Size Project	\$	25,603.00
			т	otal State Share (60%	-) 	256,558.00
Recommended Acres:		0.0	Α	pplicant Share (40%)		171,038.67
Existing Acres:		2.0	т	otal Project Cost	\$	427,596.67

#### **STIPULATED TERMS & NEXT STEPS**

A valid Fund Release Authorization (Form SAB 50-05) must be signed by the designated District Representative and must be received by the Office of Public School Construction prior to 11:59 p.m. within 365 calendar days of SAB approval of the Apportionment for this project. The form may be submitted electronically via OPSC Online or via email to OPSCApplicationReviewTeam@dgs.ca.gov.

The Applicant shall ensure that it is in compliance with all applicable laws, regulations and certifications it made on the program forms.

The Applicant is required to submit a signed Grant Agreement for the project prior to or concurrent with a valid Fund Release Authorization (Form SAB 50-05). Failure to submit an executed Grant Agreement and valid Form SAB 50-05 prior to the deadline shall result in the Apportionment being rescinded without further board action.

The Applicant is responsible for ensuring that the project is compliant with Prevailing Wage Monitoring and/or Labor Compliance Program requirements at the time construction contracts are executed and/or construction commenced.

The Applicant qualifies for financial hardship pursuant to School Facility Program Regulation Section 1859.81(c)(3). The Applicant qualifies as a County Superintendent of Schools.

			AF	PLIC	ANT DATA				
Applicant:	San Ramo	on Valley	Unified				P	ΓN:	61804 - 174
Application No:	57/61804-	00-043					C	ounty:	Contra Costa
School Name:	Twin Cree	eks Eleme	entary						
			HISTORY	OF P	ROJECT FL	NDING			
	F	und	Propositio	n	Previo	uslv		Authorized	State Apportionment
		Code	riopositio	,,,,	Author	•		This Action	This Action
State Share									
Mod/Add. Grant	05	51-570	51	\$			\$	939,403.00 \$	939,403.00
Applicant Share									
District Contribution								626,268.67	
Total				\$		0.00	\$	1,565,671.67 \$	939,403.00
Funding Source:			nds/2016-N	ov.					
	CATION D						-	GRAM GRANT DA	
Type of Project:		Elen	nentary Scho	loc	Accessibil	ity Fire G	irant	t <b>\$</b>	25,561.00
Pupils Assigned Under 5	50 Yrs:	K-6:	140		Base Gran	t - Under	50Y	′r \$	852,040.00
					Fire Detec	tion		\$	27,720.00
					Small Size	Project		\$	34,082.00
					Total State	Share (6	5 <b>0%</b> )	) —	939,403.00
<b>Recommended Acres:</b>			10.1		Applicant	Share (40	<b>)%)</b>		626,268.67
Existing Acres:			9.8		Total Proje	ect Cost		\$	1,565,671.67
			STIPULATE	D TE	RMS & NEX	T STEPS	;		

A valid Fund Release Authorization (Form SAB 50-05) must be signed by the designated District Representative and must be received by the Office of Public School Construction prior to 11:59 p.m. within 180 calendar days of SAB approval of the Apportionment for this project. The form may be submitted electronically via OPSC Online or via email to OPSCApplicationReviewTeam@dgs.ca.gov.

The Applicant shall ensure that it is in compliance with all applicable laws, regulations and certifications it made on the program forms.

The Applicant is required to submit a signed Grant Agreement for the project prior to or concurrent with a valid Fund Release Authorization (Form SAB 50-05). Failure to submit an executed Grant Agreement and valid Form SAB 50-05 prior to the deadline shall result in the Apportionment being rescinded without further board action.

			APP	LICA	NT DATA				
Applicant:	Garden G	rove Unifi	ed			PTN:		66522 - 268	
Application No:	57/66522-	00-097				Co	ounty:	Orange	
School Name:	Faylane E	lementary	/						
			HISTORY O	PR(	DJECT FUNDING				
								State	
	F	und	Proposition		Previously		Authorized	Apportionment	
	C	ode			Authorized		This Action	This Action	
<u>State Share</u>									
Mod/Add. Grant	04	7-571	47	\$		\$	2,777.25 \$	2,777.2	
Mod/Add. Grant	05	1-570	51				430,802.75	430,802.7	
Applicant Share									
District Contribution							289,053.33		
Total				\$	0.0	0 \$	722,633.33 \$	433,580.0	
Funding Sources:	Propositio	on 47 Bo	nds/2002-Nov	.; P <mark>r</mark>	oposition 51 Bon	ds/20 <sup>-</sup>	16-Nov.		
APPL	ICATION D	ATA		] [	PROGRAM GRANT DATA				
Type of Project:		Elen	entary School	7	Accessibility Fire	Grant	t <b>\$</b>	11,311.00	
Pupils Assigned Under	50 Yrs:	K-6:	4	E	Base Grant - Ove	r 50Yr	\$	377,026.00	
	Non	-Severe:	1	5	Small Size Projec	t	\$	45,243.00	
				٦	otal State Share	(60%)	) —	433,580.00	
Pupils Assigned Over 5	0 Yrs:	K-6:	21		Applicant Share (			289,053.33	
	Non	-Severe:	9		otal Project Cos	-	\$	722,633.33	
Recommended Acres:			9.8						
Existing Acres:			8.6						

#### STIPULATED TERMS & NEXT STEPS

A valid Fund Release Authorization (Form SAB 50-05) must be signed by the designated District Representative and must be received by the Office of Public School Construction prior to 11:59 p.m. within 180 calendar days of SAB approval of the Apportionment for this project. The form may be submitted electronically via OPSC Online or via email to OPSCApplicationReviewTeam@dgs.ca.gov.

The Applicant shall ensure that it is in compliance with all applicable laws, regulations and certifications it made on the program forms.

The Applicant is required to submit a signed Grant Agreement for the project prior to or concurrent with a valid Fund Release Authorization (Form SAB 50-05). Failure to submit an executed Grant Agreement and valid Form SAB 50-05 prior to the deadline shall result in the Apportionment being rescinded without further board action.

			AP	PLIC	CANT DATA			
Applicant:	Garder	n Grove Unif	ied			P	TN:	66522 - 364
Application No:	57/665	22-00-098				C	ounty:	Orange
School Name:	Riverda	ale Elementa	ary					
			HISTORY	OF P	ROJECT FUNDING			
								State
		Fund	Propositio	n	Previously		Authorized	Apportionment
		Code			Authorized		This Action	This Action
<u>State Share</u>								
Mod/Add. Grant		051-570	51	\$	i	\$	937,238.00 \$	937,238.00
Applicant Share								
District Contribution							624,825.33	
Total				\$	0.00	) \$	1,562,063.33 \$	937,238.00
Funding Source:	Propos	sition 51 Bo	onds/2016-N	ov.				
APP	LICATION	N DATA				PRO	GRAM GRANT DAT	A
Type of Project:		Eler	mentary Scho	ol	Accessibility Fire	Grant	t \$	25,645.00
Pupils Assigned Unde	r 50 Yrs:	K-6:	46		Base Grant - Over	50Yr	\$	854,828.00
					Fire Detection		\$	22,572.00
Pupils Assigned Over	50 Yrs:	K-6:	68		Small Size Project		\$	34,193.00
					Total State Share	(60%)	) —	937,238.00
					Applicant Share (4	<b>i0%)</b>		624,825.33
Recommended Acres:			9.8		Total Project Cost	-	\$	1,562,063.33
Existing Acres:			9.2		-			

A valid Fund Release Authorization (Form SAB 50-05) must be signed by the designated District Representative and must be received by the Office of Public School Construction prior to 11:59 p.m. within 180 calendar days of SAB approval of the Apportionment for this project. The form may be submitted electronically via OPSC Online or via email to OPSCApplicationReviewTeam@dgs.ca.gov.

The Applicant shall ensure that it is in compliance with all applicable laws, regulations and certifications it made on the program forms.

The Applicant is required to submit a signed Grant Agreement for the project prior to or concurrent with a valid Fund Release Authorization (Form SAB 50-05). Failure to submit an executed Grant Agreement and valid Form SAB 50-05 prior to the deadline shall result in the Apportionment being rescinded without further board action.

			APF	٬LIC/	ANT DATA			
Applicant:	Garden	Grove Unifi	ied			Ρ	PTN:	66522 - 336
Application No:	57/6652	22-00-099				С	County:	Orange
School Name:	Parkviev	ew Elementa	iry					
Г			HISTORY (	JF PF	ROJECT FUNDING	;		
		Fund Code	Proposition	n	Previously Authorized		Authorized This Action	State Apportionment This Action
State Share								
Mod/Add. Grant	(	051-570	51	\$		\$	701,617.00 \$	701,617.00
Applicant Share				·		•		
District Contribution							467,744.67	
Total				\$	0.00	0\$	1,169,361.67 \$	701,617.00
Funding Source:	Propos	ition 51 Bo	onds/2016-No	<del>-</del> v.				
APPL	ICATION	DATA		יר		PRO	OGRAM GRANT DAT	ГА
Type of Project:		Elen	mentary Schoo	اد	Accessibility Fire	Gran	nt \$	17,934.00
Pupils Assigned Under	50 Yrs:	K-6:	9		Base Grant - Over	r 50Y <sup>,</sup>	′r \$	597,794.00
• -		Severe:	1		Fire Detection		\$	14,154.00
					Small Size Project	:t	\$	71,735.00
Pupils Assigned Over 5	0 Yrs:	K-6:	46		Total State Share		·	701,617.00
	-	Severe:			Applicant Share (4	•	•	467,744.67
					Total Project Cost		\$ _	1,169,361.67
Recommended Acres:			9.5					
Existing Acres:			9.8					

A valid Fund Release Authorization (Form SAB 50-05) must be signed by the designated District Representative and must be received by the Office of Public School Construction prior to 11:59 p.m. within 180 calendar days of SAB approval of the Apportionment for this project. The form may be submitted electronically via OPSC Online or via email to OPSCApplicationReviewTeam@dgs.ca.gov.

The Applicant shall ensure that it is in compliance with all applicable laws, regulations and certifications it made on the program forms.

The Applicant is required to submit a signed Grant Agreement for the project prior to or concurrent with a valid Fund Release Authorization (Form SAB 50-05). Failure to submit an executed Grant Agreement and valid Form SAB 50-05 prior to the deadline shall result in the Apportionment being rescinded without further board action.

		AF	PLI	CANT DATA			
Applicant: G	arden Grove Un	ified			P	۲N:	66522 - 342
Application No: 57	7/66522-00-100				Co	ounty:	Orange
School Name: Ha	azard (R. F.) Ele	ementary					
		HISTORY	OF F	PROJECT FUNDING			
							State
	Fund	Propositio	n	Previously		Authorized	Apportionment
	Code			Authorized		This Action	This Action
State Share							
Mod/Add. Grant	051-570	51	9	\$	\$	198,402.00 \$	198,402.00
Applicant Share							
District Contribution					_	132,268.00	
Total			9	\$ 0.00	\$	330,670.00 \$	198,402.00
Funding Source: Pi	roposition 51 B	onds/2016-N	ov.				
APPLICA	TION DATA				PRO	GRAM GRANT DAT	A
Type of Project:	Ele	ementary Scho	ol	Accessibility Fire	Grant	\$	5,072.00
Pupils Assigned Under 50	Yrs: K-6	: 0		Base Grant - Over	50Yr	\$	169,080.00
				Fire Detection		\$	3,960.00
Pupils Assigned Over 50 Y	rs: K-6	: 20		Small Size Project		\$	20,290.00
				Total State Share	(60%)		198,402.00
				Applicant Share (4	0%)		132,268.00
Recommended Acres:		9.8		Total Project Cost	-	\$	330,670.00
Existing Acres:		10.0		-			
_		STIPULATE	D TI	ERMS & NEXT STEP	s		

A valid Fund Release Authorization (Form SAB 50-05) must be signed by the designated District Representative and must be received by the Office of Public School Construction prior to 11:59 p.m. within 180 calendar days of SAB approval of the Apportionment for this project. The form may be submitted electronically via OPSC Online or via email to OPSCApplicationReviewTeam@dgs.ca.gov.

The Applicant shall ensure that it is in compliance with all applicable laws, regulations and certifications it made on the program forms.

The Applicant is required to submit a signed Grant Agreement for the project prior to or concurrent with a valid Fund Release Authorization (Form SAB 50-05). Failure to submit an executed Grant Agreement and valid Form SAB 50-05 prior to the deadline shall result in the Apportionment being rescinded without further board action.

		APP	LIC	ANT DATA			
Applicant:	Garden Grove Unifi	ed			Р	TN:	66522 - 271
Application No:	57/66522-00-101				С	ounty:	Orange
School Name:	Jordan (Donald S.)	Intermediate					
		HISTORY O	F PI	ROJECT FUNDING			
							State
	Fund	Proposition		Previously		Authorized	Apportionment
	Code			Authorized		This Action	This Action
State Share							
Mod/Add. Grant	051-570	51	\$		\$	346,008.00 \$	346,008.00
Applicant Share							
District Contribution						230,672.00	
Total			\$	0.0	<u></u> \$	576,680.00 \$	346,008.00
Funding Source:	Proposition 51 Bo	nds/2016-Nov	<i>'</i> .				
	ICATION DATA					GRAM GRANT DA	
Type of Project:		Middle Schoo		Accessibility Fire	Gran	t \$	8,857.00
Pupils Assigned Under	50 Yrs:			Base Grant - Over	50Y	r \$	295,221.00
	7-8:	0		Fire Detection		\$	6,503.00
	Non-Severe:	0		Small Size Project	t	\$	35,427.00
				Total State Share	(60%	.)	346,008.00
Pupils Assigned Over 5	0 Yrs:			Applicant Share (4	-		230,672.00
	7-8:	31		Total Project Cost	t	\$	576,680.00
	Non-Severe:	1				-	
Recommended Acres:		11.9					
Existing Acres:		17.2					
-		STIPULATED	TE	RMS & NEXT STEP	s		

A valid Fund Release Authorization (Form SAB 50-05) must be signed by the designated District Representative and must be received by the Office of Public School Construction prior to 11:59 p.m. within 180 calendar days of SAB approval of the Apportionment for this project. The form may be submitted electronically via OPSC Online or via email to OPSCApplicationReviewTeam@dgs.ca.gov.

The Applicant shall ensure that it is in compliance with all applicable laws, regulations and certifications it made on the program forms.

The Applicant is required to submit a signed Grant Agreement for the project prior to or concurrent with a valid Fund Release Authorization (Form SAB 50-05). Failure to submit an executed Grant Agreement and valid Form SAB 50-05 prior to the deadline shall result in the Apportionment being rescinded without further board action.

April 26, 2023

		APF	PLIC	ANT DATA				
Applicant:	Monterey Peninsula	Unified			PTN:		66092 - 99	
Application No:	57/66092-00-032				County:		Monterey	
School Name:	Monterey High							
		HISTORY O	F P	ROJECT FUNDING				
							State	
	Fund	Proposition	l	Previously	Authorize	d	Apportionment	
	Code			Authorized	This Actio	n	This Action	
State Share								
Mod/Add. Grant	051-570	51	\$	\$	2,509,89	9.00 \$	2,509,899.00	
Applicant Share								
District Contribution					1,673,26			
Total			\$	0.00 \$	4,183,16	<u>5.00</u> \$	2,509,899.00	
Funding Source:	Proposition 51 Bo	nds/2016-No	v.					
	LICATION DATA				OGRAM GRA			
Type of Project:		High Schoo		2 Stop Elevator		\$	162,591.00	
Pupils Assigned Under	50 Yrs:			Accessibility Fire Gra	nt	\$	55,754.00	
	9-12	0		Base Grant - Over 50	Yr	\$	1,858,473.00	
	Non-Severe:	0		Fire Detection		\$	31,859.00	
				Small Size Project		\$	74,339.00	
Pupils Assigned Over &	50 Yrs:			Urban / Security / Im	pacted Site	\$	326,883.00	
	9-12	148		Total State Share (60	%)		2,509,899.00	
	Non-Severe:	7		Applicant Share (40%	-		1,673,266.00	
				Total Project Cost	-	\$	4,183,165.00	
Recommended Acres:		40.4						
Existing Acres:		21.92						
		STIPULATED	TE	RMS & NEXT STEPS				

A valid Fund Release Authorization (Form SAB 50-05) must be signed by the designated District Representative and must be received by the Office of Public School Construction prior to 11:59 p.m. within 180 calendar days of SAB approval of the Apportionment for this project. The form may be submitted electronically via OPSC Online or via email to OPSCApplicationReviewTeam@dgs.ca.gov.

The Applicant shall ensure that it is in compliance with all applicable laws, regulations and certifications it made on the program forms.

The Applicant is required to submit a signed Grant Agreement for the project prior to or concurrent with a valid Fund Release Authorization (Form SAB 50-05). Failure to submit an executed Grant Agreement and valid Form SAB 50-05 prior to the deadline shall result in the Apportionment being rescinded without further board action.

SAB Meetir	ng:
------------	-----

			APP	LIC	ANT DATA				
Applicant:	San Fran	cisco Unif	ied		PTN:			(	68478 - 366
Application No:	57/68478	-00-062				Co	ounty:	ŝ	San Francisco
School Name:	Lafayette	Elementa	ary						
			HISTORY O	FΡ	ROJECT FUNDING				
		Turnel	Ducucciticu		Dravianala		A 4 la		State
		Fund	Proposition		Previously		Authorized	-	Apportionment
State Share	,	Code			Authorized		This Action	1	This Action
<u>State Share</u> Mod/Add. Grant	04	51-570	51	\$		\$	2,288,749	a nn ¢	2,288,749.00
Applicant Share	0.	51-570	51	ψ		Ψ	2,200,740	9.00φ	2,200,749.00
District Contribution							1,525,832	2 67	
Total				\$	0.00	\$	3,814,58		2,288,749.00
Funding Source:	Propositi	ion 51 Bo	onds/2016-Nov	<i>.</i>			-,,		
APP				1		PRO	GRAM GRAN	IT DAT	A
Type of Project:		Elen	nentary Schoo	I	Accessibility Fire	Grant	ł	\$	50,706.00
Pupils Assigned Under	r 50 Yrs:	K-6:	250		Base Grant - Unde	r 50Y	′r	\$	1,690,201.00
		-Severe:	13		Fire Detection			\$	54,245.00
					Urban / Security /	Impa	cted Site	\$	493,597.00
					Total State Share	•		·	2,288,749.00
					Applicant Share (4				1,525,832.67
Recommended Acres:			9.8		Total Project Cost	-		\$	3,814,581.67
Existing Acres:			1.7						

# STIPULATED TERMS & NEXT STEPS

A valid Fund Release Authorization (Form SAB 50-05) must be signed by the designated District Representative and must be received by the Office of Public School Construction prior to 11:59 p.m. within 180 calendar days of SAB approval of the Apportionment for this project. The form may be submitted electronically via OPSC Online or via email to OPSCApplicationReviewTeam@dgs.ca.gov.

The Applicant shall ensure that it is in compliance with all applicable laws, regulations and certifications it made on the program forms.

The Applicant is required to submit a signed Grant Agreement for the project prior to or concurrent with a valid Fund Release Authorization (Form SAB 50-05). Failure to submit an executed Grant Agreement and valid Form SAB 50-05 prior to the deadline shall result in the Apportionment being rescinded without further board action.

			APP	LIC	ANT DATA				
Applicant:	San Ramon Val	lley L	Jnified		F	PTN:	61804 - 220		
Application No:	57/61804-00-04	4			(	County:			
School Name:	Sycamore Valle	y Ele	ementary						
			HISTORY OF	P	ROJECT FUNDING				
	Fund Code		Proposition		Previously Authorized	Authorized This Action	State Apportionment This Action		
State Share	oode				Addionzed	This Action	This Action		
Mod/Add. Grant	051-570	)	51	\$	\$	4,061,012.00 \$	4,061,012.00		
Applicant Share									
District Contribution						2,707,341.33			
Total				\$	0.00 \$	6,768,353.33 \$	4,061,012.00		
Funding Source:	Proposition 51	Bor	nds/2016-Nov	-					
APPLIC	CATION DATA				PROGRAM GRANT DATA				
Type of Project:	E	Elem	entary School	_	Accessibility Fire Gran	nt \$	114,660.00		
Pupils Assigned Under 5	0 Yrs: K	-6:	628		Base Grant - Under 50	Yr \$	3,822,008.00		
					Fire Detection	\$	124,344.00		
					Total State Share (60%	~) 	4,061,012.00		
					Applicant Share (40%)	)	2,707,341.33		
Recommended Acres:			10.8		Total Project Cost	\$	6,768,353.33		
Existing Acres:			9.5						
		S	TIPULATED	ΤE	RMS & NEXT STEPS				

A valid Fund Release Authorization (Form SAB 50-05) must be signed by the designated District Representative and must be received by the Office of Public School Construction prior to 11:59 p.m. within 180 calendar days of SAB approval of the Apportionment for this project. The form may be submitted electronically via OPSC Online or via email to OPSCApplicationReviewTeam@dgs.ca.gov.

The Applicant shall ensure that it is in compliance with all applicable laws, regulations and certifications it made on the program forms.

The Applicant is required to submit a signed Grant Agreement for the project prior to or concurrent with a valid Fund Release Authorization (Form SAB 50-05). Failure to submit an executed Grant Agreement and valid Form SAB 50-05 prior to the deadline shall result in the Apportionment being rescinded without further board action.

Davis Joint Unified 57/72678-00-019						
57/72678-00-019				P	TN:	72678 - 53,54
				С	ounty:	Yolo
Emerson (Ralph Wa	aldo) Junior H	ligh				
	HISTORY C	)F P	ROJECT FUNDING			
Fund	Dropositio		Draviaualy		Authorizod	State Apportionment
Code	Proposition	1	Authorized		This Action	Apportionment This Action
051-570	51	\$		\$	1,958,179.00 \$	1,958,179.00
					1,305,452.67	
		\$	0.0	0\$	3,263,631.67 \$	1,958,179.00
Proposition 51 Bo	nds/2016-No	v.				
CATION DATA				PRO	GRAM GRANT DA	ТА
	Middle Schoo	ol	Accessibility Fire	Gran	t \$	55,495.00
50 Yrs:			Base Grant - Unde	er 50\	′r \$	1,849,818.00
7-8:	201		Fire Detection		\$	52,866.00
9-12	66		Total State Share	(60%	) —	1,958,179.00
			Applicant Share (	40%)		1,305,452.67
			••	-	\$	3,263,631.67
	17.4					
	20.0					
	051-570 Proposition 51 Bo CATION DATA 50 Yrs: 7-8: 9-12	Fund CodeProposition Code051-57051Proposition 51 Bonds/2016-NoMiddle SchoolCATION DATAMiddle School50 Yrs:7-8: 201 9-1217.4 20.0	Fund CodeProposition Code051-57051\$970position 51 Bonds/2016-Nov.\$CATION DATAMiddle SchoolMiddle School50 Yrs:7-8:2019-126617.420.0	Fund Code       Proposition       Previously Authorized         051-570       51       \$         051-570       51       \$         Proposition 51 Bonds/2016-Nov.       \$       0.00         CATION DATA       Middle School       Accessibility Fire         Middle School       Accessibility Fire       Base Grant - Under         50 Yrs:       7-8:       201       Fire Detection         9-12       66       Total State Share       Applicant Share (A Total Project Cost         17.4       20.0       17.4       20.0	CodeAuthorized051-57051\$051-57051\$Proposition 51 Bonds/2016-Nov.\$CATION DATAPROMiddle SchoolAccessibility Fire GrantMiddle SchoolBase Grant - Under 50%7-8:2019-1266Fire DetectionTotal State Share (60%)Applicant Share (40%)Total Project Cost17.417.4	Fund CodeProposition AuthorizedPreviously AuthorizedAuthorized This Action051-57051\$1,958,179.00 \$051-57051\$\$1,305,452.67Proposition 51 Bonds/2016-Nov.\$0.00 \$3,263,631.67CATION DATAMiddle SchoolPROGRAM GRANT DAMiddle SchoolAccessibility Fire Grant\$50 Yrs:7-8:201Fire Detection\$9-1266Total State Share (60%)Applicant Share (40%) Total Project Cost\$17.420.017.420.017.4

A valid Fund Release Authorization (Form SAB 50-05) must be signed by the designated District Representative and must be received by the Office of Public School Construction prior to 11:59 p.m. within 180 calendar days of SAB approval of the Apportionment for this project. The form may be submitted electronically via OPSC Online or via email to OPSCApplicationReviewTeam@dgs.ca.gov.

The Applicant shall ensure that it is in compliance with all applicable laws, regulations and certifications it made on the program forms.

The Applicant is required to submit a signed Grant Agreement for the project prior to or concurrent with a valid Fund Release Authorization (Form SAB 50-05). Failure to submit an executed Grant Agreement and valid Form SAB 50-05 prior to the deadline shall result in the Apportionment being rescinded without further board action.

		APPI	LIC	CANT DATA		
Applicant:	Santa Barbara Unif	ied		Р.	ΓN:	76786 - 44
Application No:	57/76786-00-015			C	ounty:	Santa Barbara
School Name:	Santa Barbara Juni	or High				
		HISTORY OF	P	ROJECT FUNDING		
						State
	Fund	Proposition		Previously	Authorized	Apportionment
	Code			Authorized	This Action	This Action
State Share						
Mod/Add. Grant	051-570	51	\$	\$	6,176,188.00 \$	6,176,188.00
Applicant Share						
District Contribution					4,117,458.67	
Total			\$	0.00 \$	10,293,646.67 \$	6,176,188.00
Funding Source:	Proposition 51 Bo	nds/2016-Nov				
APPLICATION DATA				-	GRAM GRANT DA	
Type of Project:		Middle School		Accessibility Fire Grant	: <b>\$</b>	175,088.00
Pupils Assigned Under	50 Yrs:			Base Grant - Over 50Yr	\$	5,836,268.00
	7-8:	622		Fire Detection	\$	164,832.00
	Non-Severe:	12		Total State Share (60%)	) –	6,176,188.00
	Severe:	3		Applicant Share (40%)		4,117,458.67
				Total Project Cost	\$	10,293,646.67
Pupils Assigned Over 5	0 Yrs:				_	
	7-8:	170				
	Non-Severe:	4				
	Severe:	1				
Recommended Acres:		14.0				
Existing Acres:		16.44				
		STIPULATED	TE	RMS & NEXT STEPS		

A valid Fund Release Authorization (Form SAB 50-05) must be signed by the designated District Representative and must be received by the Office of Public School Construction prior to 11:59 p.m. within 180 calendar days of SAB approval of the Apportionment for this project. The form may be submitted electronically via OPSC Online or via email to OPSCApplicationReviewTeam@dgs.ca.gov.

The Applicant shall ensure that it is in compliance with all applicable laws, regulations and certifications it made on the program forms.

The Applicant is required to submit a signed Grant Agreement for the project prior to or concurrent with a valid Fund Release Authorization (Form SAB 50-05). Failure to submit an executed Grant Agreement and valid Form SAB 50-05 prior to the deadline shall result in the Apportionment being rescinded without further board action.

#### REPORT OF THE EXECUTIVE OFFICER State Allocation Board Meeting, April 26, 2023

# PRIORITY FUNDING SCHOOL CONSTRUCTION APPORTIONMENTS

# PURPOSE OF REPORT

To provide priority School Facility Program (SFP) funding Apportionments for \$148.2 million for the projects that submitted a valid certification.

# DESCRIPTION

At the May 2011 State Allocation Board (Board) meeting, the Board approved proposed regulations establishing two annual filing periods for prioritizing school construction funding as cash proceeds became available to provide Apportionments. The Office of Administrative Law (OAL) then approved the regulations on July 27, 2011. The proposed regulations created two 30-day periods in which school districts could request to receive an Apportionment upon acknowledgement that a *Fund Release Authorization* (Form SAB 50-05) could be submitted within 90 days of receiving an Apportionment.

Based on SFP regulations, the recent filing period began on November 9, 2022 and closed on December 8, 2022. Requests must have been received by OPSC on or before December 8, 2022 and are valid from January 1, 2023 through June 30, 2023.

By approving this item, the Board will provide approximately \$148.2 million in Apportionments for 31 unique projects that represents 22 school districts and qualifying applicants.

# <u>AUTHORITY</u>

See Attachment A.

# BACKGROUND

### Requests/Acknowledgements

Pursuant to SFP Regulations, applicants choosing to participate in the priority funding process must submit a request to convert an Unfunded Approval to an Apportionment. As part of the request, applicants are required to make the following acknowledgements:

• The applicant understands that the time limit on fund release shall be no more than 90 days from the date of Apportionment.

## BACKGROUND (cont.)

- The applicant acknowledges that failure to submit a valid *Fund Release Authorization* (Form SAB 50-05) within the 90-day period will result in the project being rescinded without further Board action. A rescinded application will revert to an Unfunded Approval at the bottom of the Unfunded List (Lack of AB 55 Loans) and cannot be guaranteed bond authority. The application will receive a new Unfunded Approval date of July 25, 2023.
- In the case that multiple rescissions are made by the SAB, each separate application will be placed at the bottom of the Unfunded List (Lack of AB 55 Loans) in the order of the original unfunded approval date. The district will not be required to resubmit the application and no further application review will be required.
- The applicant acknowledges that by participating in the priority funding process, the applicant is waiving its right to the timeline for fund release submittal.
- The applicant acknowledges that a Grant Agreement must be submitted pursuant to SFP Regulation 1859.90.4 and received by OPSC prior to or concurrently with the Form SAB 50-05.

By approving this item, the Board will provide approximately \$148.2 million in Apportionments for 31 unique projects on the Unfunded List (Lack of AB 55 Loans) that are eligible for an Apportionment. Any requests by applicants to participate in the priority funding process that are not converted to Apportionments shall retain their date order position on the Unfunded List (Lack of AB 55 Loans) unless the applicant receives a second non-participation occurrence. Any project receiving a second non-participation occurrence will be rescinded without further Board action.

This priority funding round generated \$154.8 million in Apportionment requests from 23 applicants for 32 out of 43 unique projects, which represents 74.4 percent of the projects on the Unfunded List (Lack of AB 55 Loans) that could have submitted requests. However, one of the 32 projects will be presented to the next available Board agenda as it requires an adjustment. The attachments provide detailed lists of the Apportionment requests received during this filing period, as well as projects that remain on the Unfunded List (Lack of AB 55 Loans). The applications receiving an Apportionment are highlighted in Attachments B and C. In addition, Attachment C includes thirteen projects that will remain on the Unfunded List (Lack of AB 55 Loans). Ten of the 13 remaining projects represent unfunded approvals for site or design funding for the Charter School Facilities Program that are not subject to rescission after two occurrences of non-participation in the priority funding process.

# STAFF ANALYSIS/STATEMENTS

#### Current/Future Request Periods

Requests submitted during the period that ended on December 8, 2022 will expire on June 30, 2023. A new 30-day priority funding request filing period will begin on May 10, 2023 and will end on June 8, 2023. Requests submitted during that period will be valid from July 1, 2023 through December 31, 2023.

#### Fund Release Requirements

Applicants receiving Apportionments are required to submit a valid Form SAB 50-05 containing an original or electronic signature for each approved application. The Form SAB 50-05 must be signed by the designated District Representative and must be received by the Office of Public School Construction prior to 11:59 p.m. on July 25, 2023. The form may be submitted electronically via OPSC Online or via email to <u>OPSCApplicationReviewTeam@dgs.ca.gov</u>. OPSC will continue to accept hard copy versions that are mailed or hand delivered to the Office of Public School Construction at 707 Third Street, 4<sup>th</sup> Floor, West Sacramento, CA 95605. If a district fails to submit a valid Form SAB 50-05 within the allotted time frame, the project will be rescinded without further Board action and will receive a new unfunded approval date of July 25, 2023 on the Unfunded List (Lack of AB 55 Loans).

### Grant Agreement

Pursuant to action taken by the Board at the June 5, 2017 meeting a Grant Agreement for the project with an original or electronic signature by an authorized District Representative must be submitted prior to, or concurrently with, the Form SAB 50-05 in order for the Form SAB 50-05 to be considered valid for all projects that are approved for placement on the Unfunded List (Lack of AB 55 Loans) on or after June 5, 2017.

#### Non-Participation in Priority Funding Process

On March 25, 2013, regulation amendments regarding non-participation in the priority funding process became effective. The regulation changes limit the number of times a district can choose not to participate in the priority funding process for a project on the Unfunded List (Lack of AB 55 Loans). Projects receiving an Apportionment in this item but do not submit a valid Form SAB 50-05 prior to 11:59 p.m. on July 25, 2023 will receive one non-participation occurrence. If this is the project's second non-participation occurrence, the project will be fully rescinded without further Board action and will not return to the Unfunded List (Lack of AB 55 Loans). The bond authority associated with rescinded projects will return to the SFP.

(Rev. 1) SAB 04-26-2023 Page 4 of 4

#### STAFF ANALYSIS/STATEMENTS (cont.)

#### Listing of Attachments

Attachment A	Authority
Attachment B	Unfunded Approvals Receiving Priority Funding Apportionments
Attachment C	All Unfunded Approvals as of March 22, 2023

#### **RECOMMENDATIONS**

- 1. Approve Apportionments for the projects as shown on Attachment B in the amount of \$148.2 million.
- 2. Declare that all applications receiving Apportionments are subject to the new construction grant adjustment pursuant to EC Section 17072.11(b) and are not considered full and final until the Board has made the adjustment.

# ATTACHMENT A

# AUTHORITY

Education Code Section 17070.35(a) states, "In addition to all other powers and duties as are granted to the board by this chapter, other statutes, or the California Constitution, the board shall do all of the following:

- Adopt rules and regulations, pursuant to the rulemaking provisions of the Administrative Procedure Act, Chapter 3.5 (commencing with Section 11340) of Part 1 of Division 3 of Title 2 of the Government Code, for the administration of this chapter...
- (2) Establish and publish any procedures and policies in connection with the administration of this chapter as it deems necessary...."

Government Code Section 15503 states:

Whenever the board is required to make allocations or apportionments under this part, it shall prescribe rules and regulations for the administration of, and not inconsistent with, the act making the appropriation of funds to be allocated or apportioned. The board shall require the procedure, forms, and the submission of any information it may deem necessary or appropriate. Unless otherwise provided in the appropriation act, the board may require that applications for allocations or apportionments be submitted to it for approval.

Budget Letter 10-09 requires that if there are insufficient bond proceeds, departments and agencies are responsible for prioritizing the projects that will be funded consistent with the prioritization criteria outlined (including job creation). It also indicates that if bond proceeds are not managed efficiently, additional bonds may not be sold for the program.

School Facility Program (SFP) Regulation Section 1859.2 states:

'For the purpose of these regulations, the terms set forth below shall have the following meanings, subject to the provisions of the Act:

"Unfunded List" means an information list of unfunded projects, with the exception of the unfunded list defined below as "Unfunded List (Lack of AB 55 Loans)". "Unfunded List (Lack of AB 55 Loans)" means an information list of unfunded projects that was created due to the State's inability to provide interim financing from the Pooled Money Investment Account (AB 55 loans) to fund school construction projects as declared in the Department of Finance Budget Letter #33 issued on December 18, 2008."

SFP Regulation Section 1859.90.2, "Priority Funding Process" states: The priority funding process allows the Board to distribute available funds to districts or charter schools that request, pursuant to (a) or (b) below, as applicable, an Apportionment or an advance release of funds from a Preliminary Apportionment or Preliminary Charter School Apportionment, during specific 30-calendar day filing periods beginning with July 27, 2011 and continuing with the 2nd Wednesday of January and the 2nd Wednesday of July of 2012. Requests submitted during the filing periods described above are valid until the next filing period begins. The specific 30calendar day filing periods subsequent to 2012 begin with January 9, 2013 and continue with the 2nd Wednesday of May and the 2nd Wednesday of November, each calendar year. Requests submitted during the filing period beginning with January 9, 2013 are valid until June 30, 2013. Requests submitted during a filing period beginning with the 2nd Wednesday of May are valid from July 1 until December 31 of that year. Requests submitted during a filing period beginning with the 2nd Wednesday in November are valid from January 1 until June 30 of the following year. Requests must be physically received by the OPSC by the 30th calendar day of each filing period to be considered valid.

(a) In order to be considered for an Apportionment, approved advance release of design funds from a Preliminary Charter School Apportionment, or approved advance release of environmental hardship site acquisition funds from a Preliminary Apportionment, the district or charter school must provide a priority funding request in the form of a written statement signed by an authorized representative that includes each of the project Application numbers, and the type of Apportionment request (e.g., Apportionment, separate Apportionment for design or site acquisition), within the 30-calendar day filing period, and shall contain the following: (1) Statement that the request is to convert the unfunded approval to an Apportionment or to receive an approved advance release of funds; and

(2) Acknowledgement that a valid, original signature Form SAB 50-05 must be submitted and physically received by the OPSC within 90 calendar days of

Apportionment or approved advance release of funds request, except for a Career Technical Education Facilities Project in (a)(5), and that failure to do so will result in the rescission of the Apportionment or approved advance release of funds request without further Board action; and

(3) Acknowledgement that a Grant Agreement must be submitted pursuant to Section 1859.90.4 and physically received by the OPSC prior to, or concurrently with, the Form SAB 50-05 referenced in (a)(2); and

(4) Acknowledgement that, if the district submits the Form SAB 50-05 on or after July 1, 2013 and is required to submit an LCP third party report, pursuant to Section

1859.97(b), the report will be submitted to the OPSC and the DIR at least 60 days prior to submitting the Form SAB 50-05; and

(5) For those receiving an Apportionment, acknowledgement that by participating in the priority funding process, the district or charter school is waiving its right to the 18 month timeline for fund release submittal described in Section 1859.90.

(6) For a Career Technical Education Facilities Project that was granted an unfunded approval without the required CDE plan approval and/or required DSA-approved plans and specifications, the applicant's request must include: (A) Acknowledgement that the applicant must submit the required approval(s) to the OPSC within 12 months from the date of the Apportionment. If the required submittal(s) is not received within 12 months, the Apportionment shall be rescinded without further Board action pursuant to Section 1859.197(c)(1); and

(B) Acknowledgement that a valid, original signature Form SAB 50-05 must be submitted and physically

received by the OPSC within 90 calendar days of the submittal described in (6)(A) and that failure to do so will result in the rescission of the Apportionment without further Board action; and (C) Acknowledgement that a Grant Agreement must be submitted pursuant to Section 1859.90.4 and physically received by the OPSC prior to, or concurrently with, the Form SAB 50-05 referenced in (a)(6)(B).

(b) In order to be considered for an approved advance release of site acquisition funds from a Preliminary Charter School Apportionment, the district or charter school must provide a priority funding request in the form of a written statement signed by an authorized representative within the 30-calendar day filing period, and shall contain all of the following: (1) Statement that the request is to convert the advance release of funds to an approved advance release of funds request; and,

(2) Acknowledgement that a valid, original signature Form SAB 50-05 must be submitted and physically received by the OPSC within 180 calendar days of the approved advance release of funds request and that failure to do so will result in the rescission of the approved advance release of funds request without further Board action; and

(3) Acknowledgement that a Grant Agreement must be submitted pursuant to Section 1859.90.4 and physically received by the OPSC prior to, or concurrently with, the Form SAB 50-05 referenced in (b)(2); and

(4) Acknowledgement that it must provide evidence that it has entered into the Charter School Agreements within 90 calendar days of approval of the advance release of funds request and that failure to do so will result in the rescission of the approval without further Board action.

(c) If a district or charter school receives an Apportionment or approved advance release of funds request through the priority funding process, the OPSC must receive a valid, original signature copy of the Form SAB 50-05 within the specified time period, pursuant to (a)(2), (a)(6) or (b)(2), as applicable, and a Grant Agreement, pursuant to (a)(3), (a)(6)(C), or (b)(3), as applicable. Upon submittal of the original signature copy of the Form SAB 50-05, if OPSC determines that the Form SAB 50-05 is not valid, the district will have ten business days to amend the Form SAB 50-05 in order to make the Form SAB 50-05 valid. If the OPSC does not receive a valid, original signature copy of the Form SAB 50-05 within the time period: (1) The priority funding Apportionment or approved advance release of funds request shall be rescinded without further Board action, and

(2) If the Application is not subject to rescission pursuant to Section 1859.90.3(c) as defined in Section 1859.90.3(d), the Application shall return to the Unfunded List (Lack of AB 55 Loans) with a new unfunded approval date that is 90 calendar days from the date of Apportionment or approval of the advance release of funds request.

(d) In the event that the amount of requests received during a specific 30-calendar day filing period exceeds the funds available, the Board shall apportion based on the unfunded approval date and the Application received date up to the available cash from each bond source. Projects that have requested to participate in the priority funding process for which an Apportionment cannot be provided shall retain their date order position on the Unfunded List (Lack of AB 55 Loans). Requests not converted to Apportionments will not be returned to the district or kept by the OPSC.

(e) In the event that unexpected cash proceeds from sources other than bond funds become available for use for priority funding Apportionments, at a public meeting the Board may waive the 30-calendar day filing provision specified in this section for impacted school districts to provide funds more rapidly.

(1) OPSC shall identify and invite impacted school districts to submit a priority funding request that meets all other criteria in (a) above.

(2) Requests submitted under this provision shall be valid from the date the priority funding request is submitted until the end of the regularly scheduled filing round specified above.

(3) Requests submitted under this provision must comply with all other requirements of the priority funding process in this Section and Section 1859.90.3.

(4) District's may decline to submit a request outside the normal 30-day filing period without consequence. If the option to submit a request is declined, the requirements to participate in the standard 30-day filing periods specified in (a) above remain in effect.
(5) Unexpected proceeds from sources other than bond funds include, but are not limited to, the \$250 million in General Fund monies provided to the 2016 School Facilities Account as a result of the 2021-2022 Budget Act.

(f) For purposes of this section "rescinded" or "rescission" shall mean that the Apportionment or approved advance release of funds request returns to unfunded approval status with a new unfunded approval date, except for (a)(5)(A). The new unfunded approval date will be 90 calendar days from the Apportionment date. The district or charter school will not be required to re-submit the Application and no further Application review will be required.

SFP Regulation Section 1859.90.3, "Participation in the Priority Funding Process" states:

This section applies to Applications for funding for new construction, modernization, Overcrowding Relief Grant, Career Technical Education Facilities Program, Facility Hardship pursuant to Section 1859.82 and rehabilitation pursuant to Section 1859.83(e), and Charter School Facilities Program, excluding advance release of design and/or site acquisition funds from a Preliminary Charter School Apportionment.

(a) For each Application on the Unfunded List (Lack of AB 55 Loans) for new construction, modernization, Facility Hardship pursuant to Section 1859.82 or rehabilitation pursuant to Section 1859.83(e), the occurrences of (1) or (2) below shall be limited after the effective date of this regulation section [March 25, 2013]. For each Application on the Unfunded List (Lack of AB 55 Loans) for Overcrowding Relief Grant, Career Technical Education Facilities Program, and Charter School Facilities Program, excluding advance release of design and/or site acquisition funds from a Preliminary Charter School Apportionment, the occurrences of (1) or (2) below shall be limited after the effective date of this regulation section [October 1, 2014]:

(1) The district abstains from participating in a priority funding 30-calendar day filing period described in Section 1859.90.2 for the Application on the Unfunded List (Lack of AB 55 Loans).

(2) The Application receives a priority funding Apportionment pursuant to Section 1859.90.2(a), and the district fails to meet the fund release requirements pursuant to Section 1859.90.2(c).

(b) The first occurrence of (a)(1) or (a)(2) shall result in the following, as applicable: (1) If (a)(1) occurs, the Application shall retain its place on the Unfunded List (Lack of AB 55 Loans).

(2) If (a)(2) occurs, the priority funding Apportionment shall be rescinded and the Application shall be returned to the Unfunded List (Lack of AB 55 Loans) pursuant to Section 1859.90.2(c)(2).

(c) If subsection (b) has occurred, a subsequent occurrence of either (a)(1) or (a)(2) shall result in the rescission of the Application's Apportionment and/or unfunded

approval, as applicable, and the removal of the Application from the Unfunded List (Lack of AB 55 Loans) without further Board action. The Application shall be returned to the applicant.

(d) For purposes of subsection (c), "rescinded" or "rescission" of an unfunded approval shall mean that the bond authority associated with the Apportionment or unfunded approval, as applicable, returns to the appropriate School Facility Program bond authority source for reallocation. If applicable, the pupils housed in the project will be added back to the district's baseline eligibility pursuant to Sections 1859.51(d) for new construction or 1859.61(d) for modernization.

SFP Regulation Section 1859.129(b)(2) states:

Has 18 months from the date the DSA and CDE approved plans were submitted to the OPSC to submit a completed Form SAB 50-05 or the apportionment will be rescinded without further Board action. If the district is requesting an Apportionment pursuant to Section 1859.90.1 or 1859.90.2, the Board will require that this time limit be reduced to no more than 90 days from the date of the apportionment.

### SFP Regulation Section 1859.197 (b)(2) states:

Has 18 months from the date the CDE plan approval and DSA-approved plans and specifications, as needed, are submitted to the OPSC to submit a completed Form SAB 50-05 or the Apportionment shall be rescinded without further Board action. If the district is requesting an Apportionment pursuant to Section 1859.90.1 or 1859.90.2, the Board will require that this time limit be reduced to no more than 90 days from the date of the Apportionment.

#### Attachment B Unfunded Approvals Receiving Priority Funding Apportionments SCHOOL FACILITY PROGRAM State Allocation Board Meeting, April 26, 2023

County	School District	Application Number	Program	Approval	Received Date	SAB Unfunded Approval	Financial Hardship Apportionment	Loan	State Share	Total Apportionment	Cumulative Amount	Prop. 1A	Prop. 47	Prop. 55	Prop. 1D	Prop. 51	Submitted Certification Letter November	Grant Agreement Received as of
LOS ANGELES	LYNWOOD UNIFIED	55/64774-00-001	Career Tech New Construction	G	4/3/2020	7/27/2021	0.00	0.00	600,000.00	600,000.00	600,000.00	0.00	0.00	0.00	0.00	600,000.00	Yes	Yes
SONOMA	SANTA ROSA HIGH	55/70920-00-004	Career Tech New Construction	G	4/3/2020	7/27/2021	0.00	0.00	1,243,957.00	1,243,957.00	1,843,957.00	0.00	0.00	0.00	0.00	1,243,957.00	Yes	Yes
EL DORADO	RESCUE UNION ELEMENTARY	57/61978-00-006	Modernization	G	10/22/2018	3/23/2022	0.00	0.00	3,401,723.00	3,401,723.00	5,245,680.00	0.00	0.00	0.00	0.00	3,401,723.00	Yes	No
TULARE	CUTLER-OROSI JOINT UNIFIED	57/71860-00-013	Modernization	G	11/19/2018	6/6/2022	0.00	0.00	3,348,479.00	3,348,479.00	8,594,159.00	0.00	0.00	0.00	0.00	3,348,479.00	Yes	No
TULARE	CUTLER-OROSI JOINT UNIFIED	57/71860-00-013	Modernization	G	3/3/2023	3/22/2023	1,367,902.80	0.00	0.00	1,367,902.80	9,962,061.80	0.00	0.00	0.00	0.00	1,367,902.80	Yes	No
SOLANO	BENICIA UNIFIED	55/70524-00-003	Career Tech New Construction	G	12/11/2019	6/6/2022	0.00	0.00	2,783,347.00	2,783,347.00	12,745,408.80	0.00	0.00	0.00	0.00	2,783,347.00	Yes	No
SAN FRANCISCO	SAN FRANCISCO UNIFIED	57/68478-63-005	Modernization	G	12/13/2018	6/22/2022	0.00	0.00	1,894,178.00	1,894,178.00	14,639,586.80	0.00	0.00	0.00	0.00	1,894,178.00	Yes	No
ORANGE	TUSTIN UNIFIED	55/73643-00-004	Career Tech New Construction	G	3/9/2020	6/22/2022	0.00	0.00	2,676,042.00	2,676,042.00	17,315,628.80	0.00	0.00	0.00	0.00	2,676,042.00	Yes	No
ORANGE	TUSTIN UNIFIED	55/73643-00-004	Career Tech New Construction	G	3/9/2020	9/21/2022	0.00	0.00	323,958.00	323,958.00	17,639,586.80	0.00	0.00	0.00	145,359.32	178,598.68	Yes	No
SANTA CLARA	MORGAN HILL UNIFIED	54/69583-00-002	Charter	G	3/29/2022	6/22/2022	0.00	7,254,665.80	7,254,665.80	14,509,331.60	32,148,918.40	0.00	0.00	0.00	0.00	14,509,331.60	Yes	Yes
CONTRA COSTA	LAFAYETTE ELEMENTARY	57/61713-00-008	Modernization	G	12/6/2018	8/15/2022	0.00	0.00	555,747.00	555,747.00	32,704,665.40	0.00	0.00	0.00	0.00	555,747.00	Yes	No
MARIN	KENTFIELD ELEMENTARY	57/65334-00-004	Modernization	G	1/25/2019	8/15/2022	0.00	0.00	1,653,973.00	1,653,973.00	34,358,638.40	0.00	0.00	0.00	0.00	1,653,973.00	Yes	Yes
EL DORADO	RESCUE UNION ELEMENTARY	57/61978-00-007	Modernization	G	1/30/2019	8/15/2022	0.00	0.00	1,522,341.00	1,522,341.00	35,880,979.40	0.00	0.00	0.00	0.00	1,522,341.00	No	No
KERN	WASCO UNION HIGH	57/63859-00-001	Modernization	G	1/31/2019	9/21/2022	0.00	0.00	1,611,039.00	1,611,039.00	35,969,677.40	0.00	0.00	0.00	0.00	1,611,039.00	Yes	Yes
RIVERSIDE	PERRIS ELEMENTARY	54/67199-00-001	Charter	G	3/7/2022	9/21/2022	0.00	0.00	7.473.697.70	7.473.697.70	43,443,375,10	0.00	7.473.697.70	0.00	0.00	0.00	Yes	No
SACRAMENTO	NATOMAS UNIFIED	54/75283-00-008	Charter	G	4/13/2022	9/21/2022	0.00	0.00	1,309,299.10	1,309,299.10	44,752,674.20	0.00	1,309,299.10	0.00	0.00	0.00	Yes	Yes
KERN	WASCO UNION HIGH	57/63859-00-002	Modernization	G	2/20/2019	10/26/2022	0.00	0.00	5,550,162.00	5,550,162.00	50,302,836.20	0.00	0.00	0.00	0.00	5,550,162.00	Yes	Yes
SAN BERNARDINO	BARSTOW UNIFIED	57/67611-00-005	Modernization	G	2/25/2019	10/26/2022	0.00	0.00	640,320.00	640,320.00	50,943,156.20	0.00	0.00	0.00	0.00	640,320.00	Yes	Yes
LOS ANGELES	LOS ANGELES UNIFIED	54/64733-00-104	Charter	D	5/2/2022	10/26/2022	0.00	1,976,366.60	1,976,366.60	3,952,733.20	54,895,889.40	0.00	0.00	0.00	1,976,366.60	1,976,366.60	Yes	Yes
LOS ANGELES	LOS ANGELES UNIFIED	54/64733-00-104	Charter	S	5/2/2022	10/26/2022	0.00	4,940,000.00	4,940,000.00	9,880,000.00	64,775,889.40	0.00	0.00	0.00	4,940,000.00	4,940,000.00	Yes	Yes
SHASTA	CASCADE UNION ELEMENTARY	54/69914-00-001	Charter	D	5/11/2022	10/26/2022	0.00	406,984.80	406,984.80	813,969.60	65,589,859.00	0.00	0.00	0.00	0.00	813,969.60	Yes	Yes
SHASTA	CASCADE UNION ELEMENTARY	54/69914-00-002	Charter	D	5/11/2022	10/26/2022	0.00	126,625.00	126,625.00	253,250.00	65,843,109.00	0.00	0.00	0.00	0.00	253,250.00	Yes	Yes
SACRAMENTO	SAN JUAN UNIFIED	54/67447-00-008	Charter	D	6/1/2022	10/26/2022	0.00	159,714.00	159,714.00	319,428.00	66,162,537.00	0.00	0.00	0.00	0.00	319,428.00	Yes	No
SACRAMENTO	NATOMAS UNIFIED	54/75283-00-009	Charter	D	6/1/2022	10/26/2022	0.00	1,086,770.50	1,086,770.50	2,173,541.00	68,336,078.00	0.00	1,086,770.50	0.00	0.00	1,086,770.50	Yes	No
SACRAMENTO	NATOMAS UNIFIED	54/75283-00-010	Charter	D	6/1/2022	10/26/2022	0.00	448,150.20	448,150.20	896,300.40	69,232,378.40	0.00	0.00	448,150.20	0.00	448,150.20	Yes	No
MENDOCINO	POINT ARENA JOINT UNION HIGH	54/65599-00-001	Charter	D	6/3/2022	10/26/2022	0.00	35,765.50	35,765.50	71,531.00	69,303,909.40	0.00	0.00	0.00	0.00	71,531.00	Yes	Yes
SAN DIEGO	SAN DIEGO UNIFIED	54/68338-02-003	Charter	D	6/3/2022	10/26/2022	0.00	0.00	836,553.50	836,553.50	70,140,462.90	0.00	0.00	0.00	836,553.50	0.00	Yes	Yes
SAN DIEGO	SAN DIEGO UNIFIED	54/68338-02-004	Charter	D	6/3/2022	10/26/2022	0.00	0.00	715,159.50	715,159.50	70,855,622.40	0.00	0.00	0.00	715,159.50	0.00	Yes	Yes
ALAMEDA	HAYWARD UNIFIED	54/61192-02-003	Charter	G	3/29/2022	11/28/2022	0.00	8,200,753.40	8,200,753.40	16,401,506.80	87,257,129.20	0.00	0.00	0.00	8,200,753.40	8,200,753.40	Yes	No
ALAMEDA	HAYWARD UNIFIED	54/61192-02-004	Charter	G	3/29/2022	11/28/2022	0.00	4.886.019.60	4.886.019.60	9.772.039.20	97.029.168.40	0.00	0.00	0.00	4.886.019.60	4.886.019.60	Yes	No
ALAMEDA	OAKLAND UNIFIED	54/61259-00-011	Charter	G	7/19/2022	11/28/2022	0.00	3,923,445.70	3,923,445.70	7,846,891.40	104,876,059.80	0.00	0.00	0.00	1,147,236.00	6,699,655.40	Yes	No
ALAMEDA	OAKLAND UNIFIED	54/61259-09-008	Charter	G	7/19/2022	11/28/2022	0.00	7,999,561.30	7,999,561.30	15,999,122.60	120,875,182.40	0.00	0.00	0.00	7,999,561.30	7,999,561.30	Yes	No
ALAMEDA	OAKLAND UNIFIED	54/61259-09-009	Charter	G	7/19/2022	11/28/2022	0.00	879,528.00	879,528.00	1,759,056.00	122,634,238.40	0.00	0.00	0.00	879,528.00	879,528.00	Yes	No
SACRAMENTO	SACRAMENTO CITY UNIFIED	54/67439-00-007	Charter	G	8/8/2022	11/28/2022	0.00	6,700,840,70	6,700,840,70	13.401.681.40	136.035.919.80	0.00	0.00	0.00	0.00	13.401.681.40	Yes	Yes
SACRAMENTO	SACRAMENTO CITY UNIFIED	54/67439-00-008	Charter	G	8/8/2022	11/28/2022	0.00	6.082.527.20	6.082.527.20	12,165,054,40	148.200.974.20	0.00	0.00	0.00	0.00	12,165,054,40	Yes	Yes
						Total	\$1,367,902.80	\$55,107,718.30	\$91,725,353.10	\$148,200,974.20	148,200,974.20	\$0.00	\$9,869,767.30	\$448,150.20	\$31,726,537.22	\$106,156,519.48		

D = Design grant only S = Site grant only J = Site and Design grant only G = Full funding grant L = Closeout



#### Attachment C All Unfunded Approvals as of March 22, 2023

#### SCHOOL FACILITY PROGRAM State Allocation Board Meeting, April 26, 2023

Low         Low <thlow< th=""> <thlow< th=""> <thlow< th=""></thlow<></thlow<></thlow<>	0			2				Financial Hardship	1	0		0		D		D	D	Submitted	Grant Agreement
DATABLE         Mallacked	County	School District	Application Number	Program	Approval	Received Date	SAB Unfunded Approval	Apportionment	Loan	State Share	Total Apportionment	Cumulative Amount	Prop. 1A	Prop. 47	Prop. 55	Prop. 1D	Prop. 51	Certification Letter	Received as of
CDA AMOLE IN AMOLE NUMPER         Viel Control         A with the control         A with			54/04000 00 000	Ohartaa		0/5/0047	40/44/0040	0.00	045 455 40	045 455 40	4 000 040 00	1 000 010 00	0.00	0.00	0.00	4 000 040 00	0.00		
CALANDEL         WANDEL MURPHY         State Calance         Cale Allow         Cale Allow         State Cal																		140	
SDACAM         SMALABOA HIGL         SMALABOA HIGL        SMALABOA HIGL <td></td>																			
ELOCAL         RESOL         RESOL <t< td=""><td></td><td></td><td></td><td></td><td></td><td></td><td></td><td></td><td></td><td></td><td></td><td></td><td></td><td></td><td></td><td></td><td></td><td></td><td></td></t<>																			
DitAge         Onlight Order Soft (Large D)         Difference of the second of the sec																			
TLAME         OFFREE OFFREE OFF         Differee OFF         DiffereeOFF         Differee OFF        DiffereeOFF																			
BALAD         BERGLANDERD         Strick Loop         Control Loop																			
SMA PRANCISCO MARED																			
DRAME         UDIN LNEPED         Strate Autor         Company         Strate Autor         Strate Autor         Strate Autor         No.         No.         No.           SAMAGE         STRATE AUTOR         StrateAutor         StrateAutor																			
DBANGAUMIA         UDITILUMPED         Start LAUMA         ModeRAUMIAL																			
SMAT CARA         MOREGAN HLURPERC         MOREGAN HLURPERC         G         Synthesis         Control         Contro         Contro         Control </td <td></td>																			
BMALQALIM         COPULIFYED         Seeded-out         Col         Marca DAM         Seeded-out         Seeded-out         No         No         No           SMALTA DAM         Seeded State StateS																			
SMAT ALAMA         EAST BID LUNDXH (G)+         SMAT ALAMA         Contract         0.0         1552,588.0         1552,588.0         3.055,177.0         0.00        0.00        0.00       0																			
SMATAGARA         EAST SEC LINON HIGH         Set TSE (INION HIGH <t< td=""><td></td><td></td><td></td><td></td><td></td><td></td><td></td><td></td><td></td><td></td><td></td><td></td><td></td><td></td><td></td><td></td><td></td><td></td><td></td></t<>																			
Display         PLAZA ELEMENTARY         095858-00-02         New Commendant         6         9         9         15         232.82.00         0         0.0         3.53         100         0.00 <th< td=""><td></td><td></td><td></td><td></td><td></td><td></td><td></td><td></td><td></td><td></td><td></td><td></td><td></td><td></td><td></td><td></td><td></td><td></td><td></td></th<>																			
CONTRA COSTA         UPANET         EXAMPLANT         STRUTS 0.000         Modernization         G         192/014         91/0222         0.00         655/7.00        <																			
Methy         Extriction 2 (2003)         State (2004)         Mode (2004)																			
EL DORADO         RESULUNION ELEMENTARY         STRUBBACE         Modernation         G         1992/201         401502         20.00         1.522.41.00         1.522.41.00         1.522.41.00         0.00         0.00         0.00         1.522.41.00         0.00         0.00         0.00         1.502.41.00         0.00         0.00         0.00         1.502.41.00         0.00         0.00         0.00         1.502.41.00         0.00         0.00         1.502.41.00         0.00         0.00         1.502.41.00         0.00         0.00         0.00         1.502.51.00         0.00         0.00         0.00         1.502.51.00         0.00         0.00         0.00         1.502.51.00         0.00         0.00         0.00         1.502.51.00         0.00         1.502.51.00         0.00         1.502.50.10         0.502.51.00																			
RIVERSIDE         BANKINGLIMIFED         Stress         Modernization         G         102/2022         228/84.07         0.00         728.15.07         728.15.84.87         0.00         0.00         0.00         0.00         0.00         728.15.07         No         Yee           SAN LEPRARDNO         SAN LEPRARD																			
NVASCO UNION HIGH         0788589-0001         Modernization         6         101/02/10         92/1022         0.00         1.01 10,000         77,137,878.77         0.00         0.00         0.00         1.01 10,000         New Set Machine Machintre Machine Machi																			
SAN BERNARDING SAN BERNARDING CITY UNIFIED         5767/87-00-100         Moderization         G         24/2019         92/21/202         0.00         3.441,90.00         77.144,77.87         0.00         0.00         3.414,190.00         No           SAN BERNARDING OTY UNIFIED         547/358,00-008         Charter         G         41/30202         92/12022         0.00         0.00         1.441,90.00         1.444,190.00         1.468,297.71.467         0.00         1.00         0.00 <td></td>																			
RIVERSOED         PERRSULTARY         5467190-0001         Charter         G         9/21022         0.00         7.473.89770         7.473.89770         0.00         7.473.89770         0.00         7.473.89770         0.00         7.473.89770         0.00         7.473.89770         0.00         7.473.89770         0.00         7.473.89770         0.00         7.473.89770         0.00         7.473.89770         0.00         7.473.89770         0.00         7.473.89770         0.00         7.473.89770         0.00																			
SACRAMENTO         NATOMAS UNIFIED         SH723830-0080         Charter         0         4/1302022         0.00         0.00         1.309.299.10         0.952/77.476.7         0.00        0.00         0.00																			
VERN         WASCO LINCH HIGH         578389-00.002         Medemization         G         2020/019         10/242022         0.00         0.00         550.162.00         91.477.938.07         0.00																			
SAN BERNARDING         BARSTOW UNFED         27/9711-00-005         Modernization         G         22/2010         10/26/2022         0.00 <th< td=""><td></td><td></td><td></td><td></td><td></td><td></td><td></td><td></td><td></td><td></td><td></td><td></td><td></td><td></td><td></td><td></td><td></td><td></td><td></td></th<>																			
LOS ANGELES UNIFIED         544733-00-104         Charter         D         52/2022         10/28/062         0.00         19/73/86.00         19/73/86.00         19/73/86.00         19/73/86.00         19/73/86.00         19/73/86.00         19/73/86.00         19/73/86.00         19/73/86.00         19/73/86.00         19/73/86.00         19/73/86.00         10/73/86.0																			
LOS ANGELES INFIED         544773-00-104         Charler         S         52/2722         10/26/2022         0.00         4.940,000.00         58,800,000         105,850,989,87         0.00         0.00         4.960,0000         4.960,000.00         4.960,000.00         4.960,000.00         4.960,000.00         4.960,000.00         4.960,000.00         4.960,000.00         4.960,000.00         5.800,089,00         105,850,089,87         0.00         0.00         0.00         4.900,000         4.960,000.00         4.960,000.00         4.960,000.00         4.900,000         0.00         <																			
SHASTA         CASCADE LUNON ELEMENTARY         9469914-00-002         Charler         D         5/11/202         10/26/2022         0.00         163,568.00         107,781.599.47         0.00         0.00         0.00         283,568.00         Yes         Yes           SACRAMENTO         SAN JUAN UNFIED         54/67447-00-008         Charler         D         61/2022         10/28/2022         0.00         158,771.00         135,771.00         0.00         0.00         0.00         0.00         0.00         0.00         0.00         0.00         0.00         0.00         0.00         108,770.50         Ves         No           SACRAMENTO         NATOMAS UNFIED         54/7523-00-009         Charler         D         61/2022         10/28/2022         0.00         148,470.775.00         108,771.59         108,771.59         108,771.59         108,771.59         108,771.50         108,771.59         108,771.59         108,771.59         108,771.50         108,771.59         108,771.50         108,771.59         108,771.59         108,771.59         108,771.50         108,771.59         108,771.59         108,771.59         108,771.59         108,771.59         108,771.59         108,771.59         108,771.59         108,771.59         108,771.59         108,771.59         108,771.59																			
SHASTA         CSASADE UNION ELEMENTARY         \$4469914-00-002         Charter         D         \$f11/2022         100282022         0.00         128,625,00         100,67,17,847,00         0.00        0.00     <																			
SACRAMENTO         SAN JUAN UNIFIED         S467447-00-008         Charter         D         6/1/2022         10/28/2022         0.00         159/14.00																			
SACRAMENTO         NATOMAS UNIFIED         54/75283-00-00         Charter         D         61/2022         10/28/2022         0.00         1.086,770.50         12,72,541.00         1105,511,72.87         0.00         1.086,770.50         Ves         No           SACRAMENTO         NATOMAS UNIFIED         54/7523-00-010         Charter         D         6/1/2022         10/28/2022         0.00         186,440.70         377,281.40         110,747.363         0.00         0.00         0.00         7.77,783.0         No         No           SANTA CLARA         GLROV UNIFIED         54/69444-00-003         Charter         D         6/2/2022         10/28/2022         0.00         186,440.70         377,281.40         110,780.380.27         0.00         0.00         0.00         0.00         7.77,783.0         No         No           ALAMEDA         OAKLAND UNIFIED         54/6129-00-012         Charter         D         6/2/2022         10/28/2022         0.00         53,765.50         71,513.10         113,827,848.87         0.00         0.00         0.00         1.04,747.83         No         Yes         Yes           SAND IEGO UNIFIED         54/67439-00-010         Charter         D         6/2/2022         10/28/2022         0.00         53,655.50																			
CACRAMENTO         NATOMAS UNIFED         547/3233-00-010         Charter         D         6/1/2022         10/28/2022         0.00         448,150.20         448,150.20         10/407/47.887         0.00         0.00         448,150.20         0.00         448,150.20         10/407/47.887         0.00         0.00         448,150.20         0.00         0.					5														
SANTA CLARA         GLROY UNIFIED         54469444-00:03         Charter         D         692/022         10/28/2022         0.00         186.44/07         177.28.14.0         1107.78.38.027         0.00         0.00         0.00         377.78.81.40         No         No           SANTA CLARA         GLROY UNIFIED         5469440-0004         Charter         D         62/2022         10/28/2022         0.00         188.84.01         177.78.20         1105.80.88.7         0.00         0.00         0.00         1.04.74.83.0         No         Yes           ALAMEDA         OAKLAND UNIFIED         5461289-00-01         Charter         D         63/2022         10/28/2022         0.00         53,765.50         17.53.10.0         113.827.584.87         0.00         0.00         0.00         1.04.747.83.0         No         Yes           SAD REGO UNIFIED         5467439-00-000         Charter         D         63/2022         10/28/2022         0.00         538,051.50         115.818.53.07         0.00         0.00         0.00         836,553.50         115.818.53.07         0.00         0.00         836,553.50         115.81.85.57         0.00         0.00         0.00         836,553.50         115.81.85.57         0.00         0.00         0.00         0.00 <td></td>																			
SANTA CLARA         GLROY LINIFIED         5469464-00.004         Charter         D         6/2/2022         10/28/2022         0.00         88.864.10         177.728.20         110.986.084.7         0.00         0.00         1/33/78.20         No         No           ALAMEDA         OAKLAND LINIFED         54/05290-0012         Charter         D         63/2/2022         10/28/2022         0.00         133/748.20         11/33/748.20         0.00         0.00         1/33/748.20         No         Yes           AGRAMENTO CITY UNIFIED         54/05390-0001         Charter         D         63/2/2022         10/28/2022         0.00         357.650         77.510.0         113.899.116.87         0.00         0.00         1/07.614.40         H47473.00         No         <																			
LAMEDA         OpACAND UNIFIED         54461259-00-012         Charter         D         6/3/2022         10/28/2022         0.00         1/43/48_20         2/43/48_20         0.00         1/33/28_847         0.00         0.00         1/34/28_20         No         Yes           MENDOCINO         POINT AREN, AJONT UNINTIEH         54/67439-00-000         Charter         D         63/2022         10/28/2022         0.00         53,765.50         17.531.00         11.3827.584.87         0.00         0.00         0.00         0.00         1/34/48_20         Yes           SAAD IEGO UNIFIED         54/67439-00-000         Charter         D         63/2022         10/28/2022         0.00         538,071.0         538,053.50         115.8188.37         0.00         0.00         0.00         0.00         836,553.50         115.8188.37         0.00         0.00         836,553.50         115.8188.37         0.00         0.00         836,553.50         115.8188.37         0.00         0.00         836,553.50         115.818.53.57         0.00         0.00         836,553.50         115.818.53.57         0.00         0.00         836,553.50         115.818.53.57         0.00         0.00         836,553.50         115.818.55.50         115.825.64.307         0.00         0.00         836					-														
INSERTOCINO         POINT ARENA JOINT UNION HIGH         5465559-0-001         Charter         D         65/2022         10/28/2022         0.00         537.65.50         71.53.00         113.899.115.87         0.00         0.00         0.00         0.00         0.00         0.176.014.20         No           SACRAMENTO CITY UNIFIED         54673340-0000         Charter         D         63/2022         110/28/2022         0.00         338.007.10         538.007.10         175.519.50         115.528.43.07         0.00         0.00         0.00         0.00         97.65.94         Yes           SAN DIEGO UNIFIED         54683340-2004         Charter         D         63/2022         110/28/2022         0.00         0.00         175.159.50         115.528.43.07         0.00         0.00         0.00         87.553.60         11.61.61.56.84.01         0.00         0.00         87.555.50         97.151.95.00         11.62.228.34.94.7         0.00         0.00         87.555.95         97.00         0.00         0.00         87.653.60         11.28.222.24.66.01         11.28.222.24.65.01         11.28.222.24.66.01         16.41.568.80         11.22.228.34.94.7         0.00         0.00         0.00         8.86.519.60         11.28.222.24.67.01         11.28.222.24.65.01         12.228.24.84.67.01         0					D														
SACRAMENTO         SARAPAMENTO         State         Description         State         Description         State         Description         State         Description         State         Description         State         Stat					D														
SAN DIEGO         S440 DIEGO UNFIED         S4403334.22.003         O'Danter         D         63/2022         10/28/2022         0.00         283 553.50         115 81168.37         0.00         0.00         883 553.50         115 81168.37         0.00         0.00         883 553.50         0.00         Ves         Ves           SAN DIEGO         SAN DIEGO UNFIED         S440334.22.003         Charter         D         63/2022         11/28/2022         0.00         0.00         17.15 19.50         115.528.43.07         0.00         0.00         8.200 753.40         E3/207.201         11/28/2022         0.00         0.00         1.28/203.40         0.00         0.00         0.00         0.00         8.200 753.40         E3/207.234.01         16/401.506.80         122.228.348.97         0.00         0.00         8.200 753.40         E3/207.234.01         16/2022         11/28/2022         0.00         4.286.019.60         9.772.039.20         142.700.386.07         0.00         0.00         0.00         1.48/208.019.60         4.886.019.60         9.772.2039.20         142.700.386.07         0.00         0.00         0.00         1.48/208.01         8.46/208.01         0.00         0.00         1.48/208.01         8.46/208.01         0.00         0.00         0.00         1.48/208.01 <td< td=""><td></td><td></td><td></td><td></td><td></td><td></td><td></td><td></td><td></td><td></td><td></td><td></td><td></td><td></td><td></td><td></td><td></td><td></td><td></td></td<>																			
SAN DIEGO         SAN DIEGO         SH408338/22/044         Charter         D         69/2022         10/28/2022         0.00         715 199.50         715 199.50         116.526 84.307         0.00         0.00         785 199.50         0.00         715 199.50         715 199.50         116.526 84.307         0.00         0.00         785 199.50         2007 53.40         20.00         20.00         5.00         755 199.50         715 199.50         715 199.50         715 199.50         715 199.50         715 199.50         715 199.50         70.00         0.00         0.00         785 2007 53.40         20.00         20.																			
ALAMEDA         H47WARD UNFIED         54/61182-02-003         Charter         G         3/29/2022         11/28/2022         0.00         8,200 753.40         16,200 753.40         132/28/34.887         0.00         0.00         8,200 753.40         9,200 753.40         14/24/2022         10/2         11/28/2022         11/28/2022         11/28/2022         11/28/2022         11/28/2022         10/2         11/28/2022         11/28/2022         10/2         11/28/2022         10/2         11/28/2022         10/2         11/28/2022         10/2         11/28/2022         10/2         11/28/2022         10/2         11/28/2022         10/2         11/28/2022         10/2         11/28/2022         10/2         11/28/2022         10/2         11/28/2022         10/2         11/28/2022         10/2         11/28/2022         10/2         11/28/2022         10/2         11/28/2022         10/2         10/2         11/28/2022         10/2																			
ALAMEDA         HAYWARD UNIFIED         54461192-02-004         Charter         G         329/2022         11/28/2022         0.00         4.886.019.60         9.872.039.01         142.700.380.07         0.00         0.00         4.886.019.60         4.886.019.60         4.886.019.60         1.4270.038.007         0.00         0.00         4.886.019.60         Yes         No           ALAMEDA         OAKLAND UNIFIED         54611230-02-011         Charter         G         7/19/2022         11/28/2022         0.00         3.823.445.70         3.823.445.70         3.823.445.70         0.00         0.00         0.00         0.00         4.886.019.60         Yes         No           ALAMEDA         OAKLAND UNIFIED         5461239.09-008         Charter         G         7/19/2022         11/28/2022         0.00         7.995.613.0         1.599.956.10         156.546.403.07         0.00         0.00         0.00         0.897.558.30         9.895.543.07         9.995.558.30         9.995.528.00         1.599.956.00         168.305.459.07         0.00         0.00         0.00         7.897.558.30         9.995.528.00         1.599.558.00         1.69.305.459.07         0.00         0.00         0.00         7.897.558.00         1.599.558.50         0.597.558.558.27         0.00         0.00         <					5														
ALMEDA         OMACAND UNIFIED         54/61259-00.011         Chatter         G         7/19/2022         1/128/2022         0.00         3.823.445.70         7.846.891.40         150.547/20.47         0.00         0.00         1.1729.263.00         6.899.854.01         Yes         No           ALAMEDA         OAKCAND UNIFIED         54/61259-00.003         Chatter         G         7/19/2022         11/28/2022         0.00         7.999.561.30         15.999.122.60         168.305.455.07         0.00         0.00         7.999.851.30         Yes         No           ALAMEDA         OAKCAND UNIFIED         54/61259-00.09         Chatter         G         7/19/2022         11/28/2022         0.00         7.999.561.30         15.999.122.60         168.305.455.07         0.00         0.00         0.00         7.999.563.00         Yes         No           SACRAMENTO         SACRAMENTO CITY UNIFIED         54/67439.0-0.007         Chatter         G         8/8/2022         11/28/2022         0.00         6/700.407/0         13/40.1681.40         181.707.140.47         0.00         0.00         0.00         1.991.568.64         193.572.194.87         0.00         0.00         0.00         0.00         1.991.568.64         193.572.194.87         0.00         0.00         0.00 <t< td=""><td></td><td></td><td></td><td></td><td></td><td></td><td></td><td></td><td></td><td></td><td></td><td></td><td></td><td></td><td></td><td></td><td></td><td></td><td></td></t<>																			
ALAMEDA         OpACLAND UNIFIED         54/61259-09-008         Charter         G         7/19/2022         1/128/2022         0.00         7/99/561:30         7/99/561:30         1/59/961:226         0.00         0.00         0.00         0.097/99/561:30         7/99/561:30         7/99/561:30         7/99/561:30         1/59/96:30																			
LAMEDA         OpACAND UNIFED         54/61259-09-009         Charter         G         7/19/2022         1/128/2022         0.00         879 528 0.0         17.59 0.56 0.0         168.305 459 0.07         0.00         0.00         879 528 0.00         Yes         No           SACRAMENTO         SACRAMENTO CITY UNIFED         54/67439-00-007         Charter         G         88/2022         11/28/2022         0.00         6.700.840.70         13.401.881.40         181.707.140.47         0.00         0.00         879.528.00         Yes         Ye					0														
SACRAMENTO         SACRAMENTO CITY UNIFIED         5467439-00-007         Charter         G         88/2022         11/28/2022         0.00         6.700.840.70         13.401.681.40         181.707.140.47         0.00         0.00         10.3401.861.40         Yes           SACRAMENTO CITY UNIFIED         5467349-00-008         Charter         G         88/2022         11/28/2022         0.00         6.700.840.70         13.401.681.40         181.707.140.47         0.00         0.00         0.00         13.401.681.40         Yes           SACRAMENTO CITY UNIFIED         5467349-00-008         Charter         G         88/2022         1128/2022         0.00         10.682.572         0.082.572         0.082.572         0.082.572         0.00																			
SACRAMENTO         SACRAMENTO         Statistical																			
ALAMEDA         OAKLAND UNIFIED         54/61259-00-006         Charter         G         12/2/2022         3/22/2023         0.00         12/61,061.30         25,322,122.60         219,194.317.47         0.00         397,134.00         564,078.00         782,424.00         23,578,486.60         No         No           MARIPOSA         MARIPOSA COUNTY UNIFIED         54/65532-00-001         Charter         G         12/21/2022         3/22/2023         0.00         0.00         381,627.80         219,575,945.27         0.00         0.00         0.00         381,627.80         No         No																			
MARIPOSA MARIPOSA COUNTY UNIFIED \$465532-00-001 Charter G 12/21/2022 3/22/2023 0.00 0.00 381,827.80 381,827.80 219,575,945.27 0.00 0.00 0.00 0.00 0.00 381,827.80 No No																			
			0	Cilarto		12/21/2022	Total				\$219,575,945.27	218,075,840.27						140	NU

D = Design grant only S = Site grant only J = Site and Design grant only G = Full funding grant L = Closeout



SAB Meeting:	April 26, 2023	C	areer Technical E	ducatior	n Facilities Program	n - Grant Approval
		APF	PLICANT DATA			
Applicant:	Lynwood Unifie	ed		PT	N:	64774 - 114
Application No:	55/64774-00-0	01		Co	ounty:	Los Angeles
School Name:	MARCO ANTO	NIO FIREBAUGH	I HIGH			
Industry Sector:	Health Science	and Medical Tecl	h			
Pathways:	Patient Care					
_		HISTORY C	F PROJECT FUN	DING		
	Fund Code	Proposition	Previously Authorized		Authorized This Action	State Apportionment This Action
State Share						
CTEFP Grant	051-600	51		\$	600,000.00 \$	600,000.00
CTEFP Grant	951-600	51	\$ 600,000	.00	(600,000.00)	
Applicant Share						
District Contributic Total Funding Source:		1 Bonds/2016-No	600,000 \$ <b>1,200,000</b> v.		<u>0.00</u> \$	600,000.00
APF	PLICATION DAT	Α		PROG	RAM GRANT DAT	A
Type of Project:	Ne	ew Construction	Eligible Project	t Costs (	5 <u>0%)</u>	
Reservation of Fur	nds:	Yes	Construction C	ost	\$	345,527.00
Loan Requested:		No	Equipment Cos	st	\$	114,134.00
Number of CTE Cla	assrooms:	1	Site Developm	ent Cost	\$	140,339.00
CTE Sq. Ft.		2880.0	Total State Sha	are (50%)		600,000.00
SFP Classroom All	owance		Applicant Shar	e (50%)		600,000.00
Deduction:		\$0.00	Total Project C	ost	\$	1,200,000.00

#### **STIPULATED TERMS & NEXT STEPS**

Pursuant to the Board's action on April 26, 2023, the Applicant is required to submit a complete Fund Release Authorization (Form SAB 50-05) on or before July 25, 2023; otherwise, the apportionment will be rescinded without further Board action and will receive a new Unfunded Approval date of July 25, 2023.

The Form SAB 50-05 must be signed by the designated District Representative and must be received by the Office of Public School Construction prior to 11:59 p.m. on July 25, 2023. The form may be submitted electronically via OPSC Online or via email to OPSCApplicationReviewTeam@dgs.ca.gov. OPSC will continue to accept hard copy versions that are mailed or hand delivered to the Office of Public School Construction at 707 Third Street, 4th Floor, West Sacramento, CA 95605.

The Applicant shall ensure that it is in compliance with all applicable laws, regulations and certifications it made on the program forms.

The Applicant is required to submit a signed Grant Agreement pursuant to School Facility Program Regulation Section 1859.90.4 for the project prior to or concurrent with a request for the release of funds.

SAB Meeting:	April 26, 2023	С	are	er Technical Educ	atic	on Facilities Program	m - Grant Approval
		API	PLIC	ANT DATA			
Applicant:	Santa Rosa Hig	h			Ρ	'TN:	70920 - 82
Application No:	55/70920-00-00	4			С	ounty:	Sonoma
School Name:	SANTA ROSA H	HIGH					
Industry Sector:	Agriculture and	Natural Resource	es				
Pathways:	Agriscience,Anir	nal Science					
-		HISTORY C	)F P	ROJECT FUNDIN	G		
	Fund Code	Proposition		Previously Authorized		Authorized This Action	State Apportionment This Action
State Share							
CTEFP Grant	051-600	51			\$	1,243,957.00 \$	1,243,957.00
CTEFP Grant	951-600	51	\$	1,243,957.00		(1,243,957.00)	
Applicant Share							
<b>District Contribution</b>	n			1,243,957.00			
Total			\$	2,487,914.00	\$	0.00 \$	1,243,957.00
Funding Source:	Proposition 51	Bonds/2016-No	v.				
APPL	LICATION DATA			Р	RO	GRAM GRANT DAT	A
Type of Project:	Nev	v Construction	E	ligible Project Co	sts	<u>(50%)</u>	
<b>Reservation of Fund</b>	ds:	Yes	С	onstruction Cost		\$	974,454.00
Loan Requested:		No	S	ite Development	Cos	t \$	269,503.00
Number of CTE Classrooms:		2	Т	otal State Share (	50%	6)	1,243,957.00
CTE Sq. Ft.		5524.0	Α	pplicant Share (5	0%)		1,243,957.00
SFP Classroom Allo	owance		Т	otal Project Cost		\$	2,487,914.00
Deduction:		\$0.00					
		STIPULATED	) TE	RMS & NEXT STE	PS		

Pursuant to the Board's action on April 26, 2023, the Applicant is required to submit a complete Fund Release Authorization (Form SAB 50-05) on or before July 25, 2023; otherwise, the apportionment will be rescinded without further Board action and will receive a new Unfunded Approval date of July 25, 2023.

The Form SAB 50-05 must be signed by the designated District Representative and must be received by the Office of Public School Construction prior to 11:59 p.m. on July 25, 2023. The form may be submitted electronically via OPSC Online or via email to OPSCApplicationReviewTeam@dgs.ca.gov. OPSC will continue to accept hard copy versions that are mailed or hand delivered to the Office of Public School Construction at 707 Third Street, 4th Floor, West Sacramento, CA 95605.

The Applicant shall ensure that it is in compliance with all applicable laws, regulations and certifications it made on the program forms.

The Applicant is required to submit a signed Grant Agreement pursuant to School Facility Program Regulation Section 1859.90.4 for the project prior to or concurrent with a request for the release of funds.

		APPL		ANT DATA				
Applicant:	Rescue Union Ele	mentary		P	PTN:	6	61978 - 22	
Application No:	57/61978-00-006			C	County:	El Dorado		
School Name:	Green Valley Elem	nentary						
		HISTORY OF	P	ROJECT FUNDING				
							State	
	Fund	Proposition		Previously	Authorized		Apportionment	
	Code			Authorized	This Action		This Action	
State Share								
Mod/Add. Grant	051-570	51		\$	3,401,723.00	\$	3,401,723.00	
Mod/Add. Grant	951-570	51	\$	3,401,723.00	(3,401,723.00)			
Applicant Share								
<b>District Contribution</b>				2,267,815.33				
Total			\$	5,669,538.33 \$	0.00	\$	3,401,723.00	
Funding Source:	Proposition 51 B	onds/2016-Nov						
APPLIC	ATION DATA		1	PRC	GRAM GRANT D	AT/	4	
Type of Project:	Ele	mentary School		Accessibility Fire Gran	nt \$		96,048.00	
Pupils Assigned Under 50	Yrs: K-6	575		Base Grant - Under 50	Yr \$		3,201,600.00	
				Fire Detection	\$		104,075.00	
				Total State Share (60%	6)		3,401,723.00	
				Applicant Share (40%)	-		2,267,815.33	
Recommended Acres:		7.2		Total Project Cost	\$		5,669,538.33	
Existing Acres:		10.3		-			• •	
		STIPULATED	ΤE	RMS & NEXT STEPS				

Pursuant to the Board's action on April 26, 2023, the Applicant is required to submit a complete Fund Release Authorization (Form SAB 50-05) on or before July 25, 2023; otherwise, the apportionment will be rescinded without further Board action and will receive a new Unfunded Approval date of July 25, 2023.

The Form SAB 50-05 must be signed by the designated District Representative and must be received by the Office of Public School Construction prior to 11:59 p.m. on July 25, 2023. The form may be submitted electronically via OPSC Online or via email to OPSCApplicationReviewTeam@dgs.ca.gov. OPSC will continue to accept hard copy versions that are mailed or hand delivered to the Office of Public School Construction at 707 Third Street, 4th Floor, West Sacramento, CA 95605.

The Applicant shall ensure that it is in compliance with all applicable laws, regulations and certifications it made on the program forms.

The Applicant is required to submit a signed Grant Agreement pursuant to School Facility Program Regulation Section 1859.90.4 for the project prior to or concurrent with a request for the release of funds.

SAB Meeting:			April 26, 2023		Modernization - Adjusted Grant Approval					
				'LIC/	ANT DATA					
Applicant: C	Jutler-Or	rosi Joint U	Jnified			P	TN:	7	1860	
Application No: 5	57/71860-	-00-013				C	ounty:	Т	ulare	
School Name: C	Jutler Ele	ementary								
			HISTORY O	F PF	ROJECT FUNDING					
									State	
	F	Fund	Proposition	1	Previously		Authorized		Apportionment	
	(	Code			Authorized		This Action		This Action	
State Share										
Mod/Add. Grant	05	51-570	51			\$	3,348,479.00	\$	3,348,479.00	
Mod/Add. Grant	95	51-570	51	\$	3,348,479.00		(3,348,479.00)	)		
Applicant Share										
District Contribution					864,416.53					
Financial Hardship	05	51-570	51				1,367,902.80	)	1,367,902.80	
Financial Hardship	95	51-570	51		1,367,902.80		(1,367,902.80)	)		
Total				\$	5,580,798.33	\$	0.00	\$	4,716,381.80	
Funding Source: F	<b>'roposit</b> i	ion 51 Bo	onds/2016-Nov	<b>v</b> .		: <u> </u>				
APPLIC	ATION D	JATA		] '		PRO	GRAM GRANT D	ATA	A	
Type of Project:		Elen	nentary Schoo	J.	Accessibility Fire G	Grant	t \$		94,545.00	
Pupils Assigned Under 50	Yrs:	K-6:	566		Base Grant - Under	r 50Y	/r \$		3,151,488.00	
		7-8:	0		Fire Detection		\$		102,446.00	
					Project Assistance	)	\$		0.00	
Pupils Assigned Over 50	/rs:	K-6:	0		Urban / Security / I	Impa	acted Site \$		0.00	
		7-8:	0		Total State Share (	<b>60%</b> )	)		3,348,479.00	
					Applicant Share (40	0%)			2,232,319.33	
					<b>Total Project Cost</b>		\$		5,580,798.33	
Recommended Acres:			11.8							
Existing Acres:			27.6							

Pursuant to the Board's action on April 26, 2023, the Applicant is required to submit a complete Fund Release Authorization (Form SAB 50-05) on or before July 26, 2023; otherwise, the apportionment will be rescinded without further Board action and will receive a new Unfunded Approval date of July 26, 2023.

The Form SAB 50-05 must be signed by the designated District Representative and must be received by the Office of Public School Construction prior to 11:59 p.m. on July 26, 2023. The form may be submitted electronically via OPSC Online or via email to OPSCApplicationReviewTeam@dgs.ca.gov. OPSC will continue to accept hard copy versions that are mailed or hand delivered to the Office of Public School Construction at 707 Third Street, 4th Floor, West Sacramento, CA 95605.

The Applicant shall ensure that it is in compliance with all applicable laws, regulations and certifications it made on the program forms.

The Applicant is required to submit a signed Grant Agreement pursuant to School Facility Program Regulation Section 1859.90.4 for the project prior to or concurrent with a request for the release of funds.

The Applicant is responsible for ensuring that the project is compliant with Prevailing Wage Monitoring and/or Labor Compliance Program requirements at the time construction contracts are executed and/or construction commenced.

The Applicant qualifies for financial hardship pursuant to School Facility Program Regulation Section 1859.81(c)(1). The Applicant has demonstrated it is financially unable to provide all or a part of the matching funds and is levying the developer fees or equal alternative revenue source justified by law. The Applicant's outstanding bonded indebtedness as of October 10, 2022 is at least 60 percent of its total bonding capacity.

SAB Meeting: April 26, 2023 Career Technical Education Facilities Program - Grant A									
		AP	PLIC	CANT DATA					
Applicant:	Benicia Unified				Ρ	TN:	70524 - 30		
Application No:	55/70524-00-00	3			С	ounty:	Solano		
School Name:	<b>BENICIA HIGH</b>								
Industry Sector:	Arts, Media, and	l Entertainment							
Pathways:	Performing Arts								
		HISTORY	of f	ROJECT FUNDING	G				
	Fund Code	Proposition		Previously Authorized		Authorized This Action	State Apportionment This Action		
State Share									
CTEFP Grant	051-600	51		:	\$	2,783,347.00 \$	2,783,347.00		
CTEFP Grant	951-600	51	\$	2,783,347.00		(2,783,347.00)			
Applicant Share									
District Contributio	on			2,783,347.00					
Total			\$	5,566,694.00	\$	0.00 \$	2,783,347.00		
Funding Source:	Proposition 51	Bonds/2016-N	ov.						
APP	LICATION DATA		1 [	PI	RO	GRAM GRANT DAT	4		
Type of Project:	Nev	v Construction	Ē	Eligible Project Cos	sts	<u>(50%)</u>			
<b>Reservation of Fun</b>	ids:	Yes	C	Construction Cost		\$	2,717,340.00		
Loan Requested:		No	S	Site Development C	Cos	t \$	66,007.00		
Number of CTE Cla	issrooms:	2	٦	otal State Share (	50%	5)	2,783,347.00		
CTE Sq. Ft.		9361.0	ļ	Applicant Share (50	)%)		2,783,347.00		
SFP Classroom All	owance		٦	otal Project Cost		\$	5,566,694.00		
Deduction:		\$0.00							
		STIPULATE	) TE	RMS & NEXT STE	PS				

This application is approved as a Reservation of Funds. Pursuant to School Facility Program Regulation Section 1859.197, the Applicant is required to submit the necessary California Department of Education plan approval letter and the Division of the State Architect plan approval letter to the Office of Public School Construction prior to 11:59 p.m. on April 26, 2024. The documents may be submitted electronically via OPSC Online or via email to

OPSCApplicationReviewTeam@dgs.ca.gov. OPSC will continue to accept hard copy versions that are mailed or hand delivered to the Office of Public School Construction at 707 Third Street, 4th Floor, West Sacramento, CA 95605. If the required documents are not received prior to 11:59 p.m. on this date, the Apportionment shall be rescinded without further Board action.

The Applicant must submit a valid, complete Fund Release Authorization (Form SAB 50-05) within 90 days of the Office of Public School Construction's receipt of the Division of the State Architect approved plans and specifications and the California Department of Education plan approval. The Form SAB 50-05 must be signed by the designated District Representative and must be received by the Office of Public School Construction prior to 11:59 p.m. on the 90th day. The form may be submitted electronically via OPSC Online or via email to OPSCApplicationReviewTeam@dgs.ca.gov. OPSC will continue to accept hard copy versions that are mailed or hand delivered to the Office of Public School Construction at 707 Third Street, 4th Floor, West Sacramento, CA 95605.

The Applicant shall ensure that it is in compliance with all applicable laws, regulations and certifications it made on the program forms.

The Applicant is required to submit a signed Grant Agreement pursuant to School Facility Program Regulation Section 1859.90.4 for the project prior to or concurrent with a request for the release of funds.

The Applicant is responsible for ensuring that the project is compliant with Prevailing Wage Monitoring and/or Labor Compliance Program requirements at the time construction contracts are executed and/or construction commenced.

STATE ALLOCATION BOARDA P P R O V A L\* \* \* \* April 26, 2023

SAB Meeting:	
--------------	--

		APPI		ANT DATA				
Applicant:	San Francisco Unifi	ed			Р	TN:	6	8478 - 356
Application No:	57/68478-63-005				С	ounty:	S	San Francisco
School Name:	Wells (Ida B.) High							
		HISTORY OF	P	ROJECT FUNDING				
	Fund Code	Proposition		Previously Authorized		Authorized This Action		State Apportionment This Action
State Share								
Mod/Add. Grant	051-570	51			\$	1,894,178.00	\$	1,894,178.00
Mod/Add. Grant	951-570	51	\$	1,894,178.00		(1,894,178.00)		
Applicant Share								
District Contribution				1,262,785.33				
Total			\$	3,156,963.33	\$	0.00	\$	1,894,178.00
Funding Source:	Proposition 51 Bo	nds/2016-Nov	-					
APP	LICATION DATA				PRO	GRAM GRANT D	<b>AT</b> A	A
Type of Project:		High School	-	Accessibility Fire C	Gran	t \$		39,663.00
Pupils Assigned Under	50 Yrs:			Base Grant - Under	r 50`	(r \$		1,322,106.00
	9-12	153		Fire Detection		\$		31,701.00
	Non-Severe:	12		Small Size Project		\$		52,884.00
				Urban / Security /	Impa	acted Site \$		447,824.00
				Total State Share (	60%	)		1,894,178.00
				Applicant Share (4		-		1,262,785.33
Recommended Acres:		19.2		Total Project Cost	-	\$		3,156,963.33
Existing Acres:		1.39						

Pursuant to the Board's action on April 26, 2023, the Applicant is required to submit a complete Fund Release Authorization (Form SAB 50-05) on or before July 25, 2023; otherwise, the apportionment will be rescinded without further Board action and will receive a new Unfunded Approval date of July 25, 2023.

The Form SAB 50-05 must be signed by the designated District Representative and must be received by the Office of Public School Construction prior to 11:59 p.m. on July 25, 2023. The form may be submitted electronically via OPSC Online or via email to OPSCApplicationReviewTeam@dgs.ca.gov. OPSC will continue to accept hard copy versions that are mailed or hand delivered to the Office of Public School Construction at 707 Third Street, 4th Floor, West Sacramento, CA 95605.

The Applicant shall ensure that it is in compliance with all applicable laws, regulations and certifications it made on the program forms.

The Applicant is required to submit a signed Grant Agreement pursuant to School Facility Program Regulation Section 1859.90.4 for the project prior to or concurrent with a request for the release of funds.

The Applicant is responsible for ensuring that the project is compliant with Prevailing Wage Monitoring and/or Labor Compliance Program requirements at the time construction contracts are executed and/or construction commenced.

SAB Meeting:	April 26, 2023			er Technical Educa	ation	Facilities Progra	m - Grant Approval
		AP	PLIC	CANT DATA			
Applicant:	Tustin Unified				PT	N:	73643 - 144
Application No:	55/73643-00-00	4			Co	unty:	Orange
School Name:	LEGACY MAGN	IET ACADEMY					
Industry Sector:	Marketing, Sale	s, and Services					
Pathways:	Marketing,Entre	preneurship/Sel	f-Em	ployment			
		HISTORY	OF P		3		
							State
	Fund Code	Proposition		Previously Authorized		Authorized This Action	Apportionment This Action
State Share							
CTEFP Grant	051-600	51		\$	5	2,854,640.68 \$	2,854,640.68
CTEFP Grant	057-600	1D				145,359.32	145,359.32
CTEFP Grant	951-600	51	\$	2,854,640.68		(2,854,640.68)	
CTEFP Grant	957-600	1D		145,359.32		(145,359.32)	
Applicant Share							
District Contributior Total	ı		¢	<u>3,000,000.00</u> 6,000,000.00 \$		0.00 \$	3,000,000.00
Funding Sources:	Proposition 1D	Bonds/2006-N	φ <u>=</u> ov.:	Proposition 51 Bo			3,000,000.00
5			ΪĹ	•		RAM GRANT DAT	A
Type of Project:	Nev	v Construction	」∟ E	ligible Project Cos	sts (	50%)	
Reservation of Fund	ls:	Yes	-	Construction Cost		\$	3,000,000.00
Loan Requested:		No	Т	otal State Share (5	50%)		3,000,000.00
Number of CTE Clas	srooms:	4	A	pplicant Share (50	)%)		3,000,000.00
CTE Sq. Ft.		6236.0	Т	otal Project Cost		\$	6,000,000.00
SFP Classroom Allo	wance						
Deduction:		\$0.00					
		STIPULATE	D TE	RMS & NEXT STEP	PS		

Authorization (Form SAB 50-05) on or before July 25, 2023; otherwise, the apportionment will be rescinded without further Board action and will receive a new Unfunded Approval date of July 25, 2023.

The Form SAB 50-05 must be signed by the designated District Representative and must be received by the Office of Public School Construction prior to 11:59 p.m. on July 25, 2023. The form may be submitted electronically via OPSC Online or via email to OPSCApplicationReviewTeam@dgs.ca.gov. OPSC will continue to accept hard copy versions that are mailed or hand delivered to the Office of Public School Construction at 707 Third Street, 4th Floor, West Sacramento, CA 95605.

The Applicant shall ensure that it is in compliance with all applicable laws, regulations and certifications it made on the program forms.

The Applicant is required to submit a signed Grant Agreement pursuant to School Facility Program Regulation Section 1859.90.4 for the project prior to or concurrent with a request for the release of funds.

The Applicant is responsible for ensuring that the project is compliant with Prevailing Wage Monitoring and/or Labor Compliance Program requirements at the time construction contracts are executed and/or construction commenced.

			APPLICANT DATA				•	
Applicant:	Charter Schoo	ol of Morgan Hill	PTN:	33-97				
Application No:	54/69583-00-	002	County:			ta Clara		
School Name:	Charter Schoo	ol of Morgan Hill	Filing Basis:			Dist	rict Wide	
		Н	ISTORY OF PROJECT FU	INDI	NG			
	Fund Code	Proposition			Previously Authorized		Authorized This Action	State Apportionment This Action
State Share								
CSFP Rehab/Add. Grant	951-540	51		\$	7,254,665.80	\$	(7,254,665.80)	
CSFP Rehab/Add. Grant	051-540	51			689,971.20		7,254,665.80 \$	7,254,665.80
Applicant Share								
CSFA Lease Amount	951-544	51			7,254,665.80		(7,254,665.80)	
CSFP Lease Amount	051-544	51			689,971.20		7,254,665.80	7,254,665.80
Total				\$	15,889,274.00	\$	0.00 \$	14,509,331.60
Funding Source:	Proposition 5	51 Bonds/2016-N	ov.	_		-		
APPLIC	ATION DATA				PROGRAM G	RAN	T DATA	
Type of Project:		Middle School	Base Grant				\$	7,713,240.00
Toilet Square Feet:		900	Accessibility/Fire Code				\$	231,397.00
Other Square Feet:		30,526	Total State Share (50%)					7,944,637.00
			Applicant Share (50%)					7,944,637.00
Number of Classrooms:		26	Total Project Cost				\$	15,889,274.00
Recommended Acres:		13.9						
Existing Acres:		11.2						
		STI	PULATED TERMS & NEX	T ST	TEPS			

Pursuant to the Board's action on April 26, 2023, the Applicant is required to submit a complete Fund Release Authorization (Form SAB 50-05) on or before July 25, 2023; otherwise, the apportionment will be rescinded without further Board action and will receive a new Unfunded Approval date of July 25, 2023.

The Form SAB 50-05 must be signed by the designated Applicant Representative and must be received by the Office of Public School Construction prior to 11:59 p.m. on July 25, 2023. The form may be submitted electronically via OPSC Online or via email to OPSCApplicationReviewTeam@dgs.ca.gov. OPSC will continue to accept hard copy versions that are mailed or hand delivered to the Office of Public School Construction at 707 Third Street, 4th Floor, West Sacramento, CA 95605.

The Applicant shall ensure that it is in compliance with all applicable laws, regulations and certifications it made on the program forms.

The Applicant is required to submit a signed Grant Agreement pursuant to School Facility Program Regulation Section 1859.90.4 for the project requirements prior to or concurrent with a request for the release of funds.

The Applicant is responsible for ensuring that the project is compliant with Prevailing Wage Monitoring and/or Labor Compliance Program at the time construction contracts are executed and/or construction commenced.

The Applicant previously received \$1,379,942.40 for advance design costs.

**SAB Meeting:** 

**Charter School Facilities Program** 

**Rehabilitation - Adjusted Grant Approval** 

Item Withdrawn

# Plaza Elementary 50/62638-00-002

**Glenn County** 

SAB Meeting:	
--------------	--

		APP	LIC	ANT DATA				
Lafayett	e Elementa	ry			Ρ	TN:	6	1713 - 25
57/6171	3-00-008				С	ounty:	С	contra Costa
Springh	ill Elementa	ry						
		HISTORY OF	P	ROJECT FUNDING				
								State
	Fund Codo	Proposition		Previously Authorized		Authorized		Apportionment This Action
	Code			Authonzeu		This Action		THIS ACTION
	051-570	51			\$	555,747.00	\$	555,747.00
		51	\$	555,747.00	Ŧ	(555,747.00)	Ŧ	,
				370,498.00				
			\$	926,245.00	\$	0.00	\$	555,747.00
Propos	ition 51 Bo	nds/2016-Nov	<b>'</b> -					
ICATION	DATA				PRO	GRAM GRANT D	<b>AT</b> A	N N
	Elem	entary School	-	Accessibility Fire C	Gran	t \$		16,187.00
50 Yrs:	K-6:	82		Base Grant - Unde	r <b>50</b> 1	(r \$		539,560.00
No	on-Severe:	4		Total State Share (	60%	)		555,747.00
	Severe:	2		Applicant Share (4	0%)			370,498.00
				Total Project Cost		\$		926,245.00
		9.9						
		7.9						
	57/6171 Springh Propos ICATION 50 Yrs:	57/61713-00-008 Springhill Elementa Fund Code 051-570 951-570 951-570 Proposition 51 Bo ICATION DATA Elem 50 Yrs: K-6: Non-Severe:	Lafayette Elementary 57/61713-00-008 Springhill Elementary HISTORY OF Fund Proposition Code 051-570 51 951-570 51 951-570 51 Proposition 51 Bonds/2016-Now ICATION DATA Elementary School 50 Yrs: K-6: 82 Non-Severe: 4 Severe: 2 9.9	Lafayette Elementary 57/61713-00-008 Springhill Elementary HISTORY OF PR Fund Proposition Code 051-570 51 951-570 51 \$ Severe: 51 Severe: 4 Severe: 2	57/61713-00-008         Bringhill Elementary         HISTORY OF PROJECT FUNDING         Fund       Proposition       Previously         Code       Authorized         051-570       51       \$ 555,747.00         051-570       51       \$ 555,747.00         051-570       51       \$ 370,498.00         951-570       51       \$ 2016-Nov.         ICATION DATA       Image: Colspan="2">Accessibility Fire Colspan="2">Base Grant - Under Total State Share (Colspan="2">Accessibility Fire Colspan="2">Base Grant - Under Total State Share (Colspan="2">Applicant Share (4         Non-Severe:       2       Applicant Share (4         Severe:       2       Applicant Share (4         9.9       9.9       \$ 9.9	Lafayette Elementary 57/61713-00-008 Springhill ElementaryPHISTORY OF PROJECT FUNDINGFund CodePreviously Authorized051-57051\$951-57051\$951-57051\$951-57051\$951-57051\$951-57051\$951-57051\$951-57051\$951-57051\$951-57051\$951-57051\$95751\$95751\$95751\$95751\$91**100100100100100	Lafayette Elementary 57/61713-00-008 Springhill ElementaryPTN: County:HISTORY OF PROJECT FUNDINGFund CodeProposition AuthorizedPreviously AuthorizedAuthorized This Action051-57051\$ 555,747.00 (555,747.00)\$ 555,747.00 (555,747.00)051-57051\$ 555,747.00 (555,747.00)\$ 0.00 926,245.00Proposition 51 Bonds/2016-Nov. ICATION DATA Elementary School\$ 370,498.00 926,245.00\$ 0.00 OProposition 51 Bonds/2016-Nov. ICATION DATA Elementary School\$ 370,498.00 926,245.00\$ 0.00 OSo Yrs:K-6:82 Base Grant - Under 50Yr Total State Share (60%) Accessibility Fire Grant Severe:\$ 30,00 Project Cost9.99.9\$ 9.9\$ 9.9	Lafayette Elementary       PTN:       6         57/61713-00-008       County:       C         Springhill Elementary       HISTORY OF PROJECT FUNDING         HISTORY OF PROJECT FUNDING       Authorized         Fund       Proposition       Previously       Authorized         051-570       51       \$       555,747.00       \$         951-570       51       \$       555,747.00       \$         951-570       51       \$       555,747.00       \$         Proposition 51 Bonds/2016-Nov.       370,498.00       0.00       \$         ICATION DATA       Elementary School       \$       0.00       \$         Non-Severe:       4       Total State Share (60%)       \$       \$         Severe:       2       Applicant Share (40%)       Total Project Cost       \$         9.9       9.9       9.9       9.9

Pursuant to the Board's action on April 26, 2023, the Applicant is required to submit a complete Fund Release Authorization (Form SAB 50-05) on or before July 25, 2023; otherwise, the apportionment will be rescinded without further Board action and will receive a new Unfunded Approval date of July 25, 2023.

The Form SAB 50-05 must be signed by the designated District Representative and must be received by the Office of Public School Construction prior to 11:59 p.m. on July 25, 2023. The form may be submitted electronically via OPSC Online or via email to OPSCApplicationReviewTeam@dgs.ca.gov. OPSC will continue to accept hard copy versions that are mailed or hand delivered to the Office of Public School Construction at 707 Third Street, 4th Floor, West Sacramento, CA 95605.

The Applicant shall ensure that it is in compliance with all applicable laws, regulations and certifications it made on the program forms.

The Applicant is required to submit a signed Grant Agreement pursuant to School Facility Program Regulation Section 1859.90.4 for the project prior to or concurrent with a request for the release of funds.

The Applicant is responsible for ensuring that the project is compliant with Prevailing Wage Monitoring and/or Labor Compliance Program requirements at the time construction contracts are executed and/or construction commenced.

		APPL	IC	ANT DATA			
Applicant: K	entfield Elementa	ary		P	TN:	6	65334 - 11
Application No: 5	7/65334-00-004			C	ounty:	Ν	<i>l</i> larin
School Name: B	acich (Anthony G	6.) Elementary					
		HISTORY OF	Ρ	ROJECT FUNDING			
	Fund Code	Proposition		Previously Authorized	Authorized This Action		State Apportionment This Action
State Share							
Mod/Add. Grant	051-570	51		\$	1,653,973.00	\$	1,653,973.00
Mod/Add. Grant	951-570	51	\$	1,653,973.00	(1,653,973.00)		
Applicant Share							
District Contribution				1,102,648.67			
Total			\$	2,756,621.67 \$	0.00	\$	1,653,973.00
Funding Source: P	roposition 51 B	onds/2016-Nov	•				
APPLIC	ATION DATA			PRO	GRAM GRANT D	AT/	4
Type of Project:	Ele	mentary School	-	Accessibility Fire Gran	t \$		45,250.00
Pupils Assigned Under 50	Yrs: K-6:	0		Base Grant - Over 50Yr	\$		1,508,325.00
				Fire Detection	\$		35,295.00
Pupils Assigned Over 50 Y	′rs: K-6:	195		Project Assistance	\$		4,770.00
				Small Size Project	\$		60,333.00
				Total State Share (60%	)		1,653,973.00
Recommended Acres:		9.2		Applicant Share (40%)	•		1,102,648.67
Existing Acres:		7.0		Total Project Cost	\$		2,756,621.67
		STIPULATED	ΤE	RMS & NEXT STEPS		_	

Pursuant to the Board's action on April 26, 2023, the Applicant is required to submit a complete Fund Release Authorization (Form SAB 50-05) on or before July 25, 2023; otherwise, the apportionment will be rescinded without further Board action and will receive a new Unfunded Approval date of July 25, 2023.

The Form SAB 50-05 must be signed by the designated District Representative and must be received by the Office of Public School Construction prior to 11:59 p.m. on July 25, 2023. The form may be submitted electronically via OPSC Online or via email to OPSCApplicationReviewTeam@dgs.ca.gov. OPSC will continue to accept hard copy versions that are mailed or hand delivered to the Office of Public School Construction at 707 Third Street, 4th Floor, West Sacramento, CA 95605.

The Applicant shall ensure that it is in compliance with all applicable laws, regulations and certifications it made on the program forms.

The Applicant is required to submit a signed Grant Agreement pursuant to School Facility Program Regulation Section 1859.90.4 for the project prior to or concurrent with a request for the release of funds.

The Applicant is responsible for ensuring that the project is compliant with Prevailing Wage Monitoring and/or Labor Compliance Program requirements at the time construction contracts are executed and/or construction commenced.

Item Withdrawn

# Rescue Union Elementary 57/61978-00-007

El Dorado County

April 26, 2023

		APP	LIC	ANT DATA				
Applicant:	Wasco Union High				PT	N:	6	3859 - 8
Application No:	57/63859-00-001				Co	ounty:	K	ern
School Name:	Wasco High							
		HISTORY OF	F PF	ROJECT FUNDING				
	Fund Code	Proposition		Previously Authorized		Authorized This Action		State Apportionment This Action
State Share								
Mod/Add. Grant	051-570	51			\$	1,611,039.00	\$	1,611,039.00
Mod/Add. Grant	951-570	51	\$	1,611,039.00		(1,611,039.00)		
Applicant Share								
District Contribution				1,074,026.00				
Total			\$	2,685,065.00	\$	0.00	\$	1,611,039.00
Funding Source:	Proposition 51 Bo	nds/2016-Nov					_	
APPLIC	ATION DATA		1	F	PROC	GRAM GRANT D	ATA	
Type of Project:		High School		Accessibility Fire G	Grant	\$		44,335.00
Pupils Assigned Under 50	) Yrs:			Base Grant - Over	50Yr	\$		1,477,842.00
	9-12	0		Fire Detection		\$		24,978.00
				Project Assistance		\$		4,770.00
Pupils Assigned Over 50	Yrs:			Small Size Project		\$		59,114.00
	9-12	138		Total State Share (	60%)			1,611,039.00
	-			Applicant Share (40	-			1,074,026.00
				Total Project Cost	,	\$		2,685,065.00
Recommended Acres:		46.2		-				
Existing Acres:		50.24						

**STIPULATED TERMS & NEXT STEPS** 

Pursuant to the Board's action on April 26, 2023, the Applicant is required to submit a complete Fund Release Authorization (Form SAB 50-05) on or before July 25, 2023; otherwise, the apportionment will be rescinded without further Board action and will receive a new Unfunded Approval date of July 25, 2023.

The Form SAB 50-05 must be signed by the designated District Representative and must be received by the Office of Public School Construction prior to 11:59 p.m. on July 25, 2023. The form may be submitted electronically via OPSC Online or via email to OPSCApplicationReviewTeam@dgs.ca.gov. OPSC will continue to accept hard copy versions that are mailed or hand delivered to the Office of Public School Construction at 707 Third Street, 4th Floor, West Sacramento, CA 95605.

The Applicant shall ensure that it is in compliance with all applicable laws, regulations and certifications it made on the program forms.

The Applicant is required to submit a signed Grant Agreement pursuant to School Facility Program Regulation Section 1859.90.4 for the project prior to or concurrent with a request for the release of funds.

The Applicant is responsible for ensuring that the project is compliant with Prevailing Wage Monitoring and/or Labor Compliance Program requirements at the time construction contracts are executed and/or construction commenced.

April 26, 2023

### Charter School Facilities Program Rehabilitation - Adjusted Grant Approval

			APPLICANT DATA					er erann herera	
Applicant:	Perris Eleme	entary	PTN:			671	99-29; 67199-34		
Application No:	54/67199-00	-001	County:	erside					
School Name:	ool Name: Innovative Horizons Charter (Nan Sanders)		Filing Basis:		strict				
		HI	STORY OF PROJECT FUI	NDIN	IG				
	Fund	Proposition			Previously		Authorized	State Apportionment	
	Code	•			Authorized		This Action	This Action	
State Share									
CSFP Rehab/Add. Grant	057-540	1D		\$	1,058,160.30				
CSFP Rehab/Add. Grant	947-510	47			7,473,697.70	\$	(7,473,697.70)		
CSFP Rehab/Add. Grant	047-510	47					7,473,697.70 \$	7,473,697.70	
Applicant Share									
Cash Contribution					\$8,531,858.00				
Total				\$	17,063,716.00	\$	0.00 \$	7,473,697.70	
Funding Sources:	Proposition	1D Bonds/2006-N	ov.; Proposition 47 Bonds	/200	2-Nov.	=			
APPLIC	ATION DATA				PROGRAM GR	AN'	T DATA		
Type of Project:		Elementary School	Base Grant				\$	8,042,650.00	
			Two-Stop Elevator (2)				\$	\$247,928.00	
Toilet Square Feet:		1,146	Accessibility/Fire Code				\$	241,280.00	
Other Square Feet:		32,845	Total State Share (50%)					8,531,858.00	
			Applicant Share (50%)					8,531,858.00	
Number of Classrooms:		22	Total Project Cost				\$	17,063,716.00	
Recommended Acres:		16.5							
Existing Acres:		10							

### STIPULATED TERMS & NEXT STEPS

Pursuant to the Board's action on April 26, 2023, the Applicant is required to submit a complete Fund Release Authorization (Form SAB 50-05) on or before July 25, 2023; otherwise, the apportionment will be rescinded without further Board action and will receive a new Unfunded Approval date of July 25, 2023.

The Form SAB 50-05 must be signed by the designated Applicant Representative and must be received by the Office of Public School Construction prior to 11:59 p.m. on July 25, 2023. The form may be submitted electronically via OPSC Online or via email to

OPSCApplicationReviewTeam@dgs.ca.gov. OPSC will continue to accept hard copy versions that are mailed or hand delivered to the Office of Public School Construction at 707 Third Street, 4th Floor, West Sacramento, CA 95605.

The Applicant shall ensure that it is in compliance with all applicable laws, regulations and certifications it made on the program forms.

The Applicant is required to submit a signed Grant Agreement pursuant to School Facility Program Regulation Section 1859.90.4 for the project requirements prior to or concurrent with a request for the release of funds.

The Applicant is responsible for ensuring that the project is compliant with Prevailing Wage Monitoring and/or Labor Compliance Program at the time construction contracts are executed and/or construction commenced.

The Charter School Base Grant was capped a the new construction capacity of the project as required by School Facility Program Regulation Section 1859.163.5.

The Applicant previously received \$1,058,160.30 for advance design costs.

SΔR	м	eetina:	
360		eeung.	

### Charter School Facilities Program Rehabilitation - Adjusted Grant Approval

			APPLICANT DATA						
Applicant:	Natomas Unif	fied	PTN:			752	83-142		
Application No:	54/75283-00-	008	County:		ramento				
School Name:	Natomas Pac Elementary	ific Pathways Prep	Filing Basis:	Filing Basis: District					
		HI	STORY OF PROJECT FU	NDIN	IG				
								State	
	Fund	Proposition			Previously		Authorized	Apportionment	
	Code				Approved		This Action	This Action	
State Share									
CSFP Rehab/Add. Grant	057-540	1D		\$	285,982.90	\$			
CSFP Rehab/Add. Grant	947-510	47			1,309,299.10		(1,309,299.10) \$		
CSFP Rehab/Add. Grant	047-510	47					1,309,299.10	1,309,299.10	
Applicant Share									
Cash Contribution					\$1,595,282.00				
Total				\$	3,190,564.00	\$	0.00 \$	1,309,299.10	
Funding Sources:	Proposition 1	1D Bonds/2006-No	ov.; Proposition 47 Bonds	/200	2-Nov.				
APPLIC	ATION DATA		•		PROGRAM GR	AN	T DATA		
Type of Project:	E	lementary School	Base Grant				\$	1,096,725.00	
Toilet Square Feet:		120	Two-Stop Elevator				\$	\$123,964.00	
Other Square Feet:		5,640	Urban/Impacted Site				\$	\$210,084.00	
			Small Size				\$	\$131,607.00	
Number of Classrooms:		3	Accessibility/Fire Code				\$	32,902.00	
Recommended Acres:		7.6	Total State Share (50%)					1,595,282.00	
Existing Acres:		4.08	Applicant Share (50%)					1,595,282.00	
5			Total Project Cost				s	3,190,564.00	

### **STIPULATED TERMS & NEXT STEPS**

Pursuant to the Board's action on April 26, 2023, the Applicant is required to submit a complete Fund Release Authorization (Form SAB 50-05) on or before July 25, 2023; otherwise, the apportionment will be rescinded without further Board action and will receive a new Unfunded Approval date of July 25, 2023.

The Form SAB 50-05 must be signed by the designated Applicant Representative and must be received by the Office of Public School Construction prior to 11:59 p.m. on July 25, 2023. The form may be submitted electronically via OPSC Online or via email to

OPSCApplicationReviewTeam@dgs.ca.gov. OPSC will continue to accept hard copy versions that are mailed or hand delivered to the Office of Public School Construction at 707 Third Street, 4th Floor, West Sacramento, CA 95605.

The Applicant shall ensure that it is in compliance with all applicable laws, regulations and certifications it made on the program forms.

The Applicant is required to submit a signed Grant Agreement pursuant to School Facility Program Regulation Section 1859.90.4 for the project requirements prior to or concurrent with a request for the release of funds.

The Applicant is responsible for ensuring that the project is compliant with Prevailing Wage Monitoring and/or Labor Compliance Program at the time construction contracts are executed and/or construction commenced.

The Charter School Base Grant was capped a the new construction capacity of the project as required by School Facility Program Regulation Section 1859.163.5.

The Applicant previously received \$285,982.90 for advance design costs.

April 26, 2023

		APPL	IC/	ANT DATA				
Applicant:	Wasco Union High				Ρ	TN:	6	3859 - 10
Application No:	57/63859-00-002				С	ounty:	k	Kern
School Name:	Wasco High							
		HISTORY OF	PR	OJECT FUNDING				
								State
	Fund	Proposition		Previously		Authorized		Apportionment
	Code			Authorized		This Action		This Action
State Share								
Mod/Add. Grant	051-570	51			\$	5,550,162.00	\$	5,550,162.00
Mod/Add. Grant	951-570	51	\$	5,550,162.00		(5,550,162.00)		
Applicant Share								
District Contribution			-	3,700,108.00				
Total			\$_	9,250,270.00	\$	0.00	\$	5,550,162.00
Funding Source:	Proposition 51 Bo	nds/2016-Nov.						
	LICATION DATA				-	GRAM GRANT D	AT/	
Type of Project:		High School		Accessibility Fire G	ran	t \$		158,613.00
Pupils Assigned Under	50 Yrs:			Base Grant - Over 5	50Yı	• \$		5,287,093.00
	9-12	170		Fire Detection		\$		99,686.00
	Non-Severe:	7		Project Assistance		\$		4,770.00
				Total State Share (6	50%	)		5,550,162.00
Pupils Assigned Over	50 Yrs:			Applicant Share (40		,		3,700,108.00
	9-12	342		Total Project Cost		\$		9,250,270.00
	Non-Severe:	14				¥		0,200,210100
Recommended Acres:		46.5						
Existing Acres:		50.24						
		STIPULATED 1	ΓER	MS & NEXT STEPS				

Pursuant to the Board's action on April 26, 2023, the Applicant is required to submit a complete Fund Release Authorization (Form SAB 50-05) on or before July 25, 2023; otherwise, the apportionment will be rescinded without further Board action and will receive a new Unfunded Approval date of July 25, 2023.

The Form SAB 50-05 must be signed by the designated District Representative and must be received by the Office of Public School Construction prior to 11:59 p.m. on July 25, 2023. The form may be submitted electronically via OPSC Online or via email to OPSCApplicationReviewTeam@dgs.ca.gov. OPSC will continue to accept hard copy versions that are mailed or hand delivered to the Office of Public School Construction at 707 Third Street, 4th Floor, West Sacramento, CA 95605.

The Applicant shall ensure that it is in compliance with all applicable laws, regulations and certifications it made on the program forms.

The Applicant is required to submit a signed Grant Agreement pursuant to School Facility Program Regulation Section 1859.90.4 for the project prior to or concurrent with a request for the release of funds.

The Applicant is responsible for ensuring that the project is compliant with Prevailing Wage Monitoring and/or Labor Compliance Program requirements at the time construction contracts are executed and/or construction commenced.

April 26, 2023

		APPL	IC	ANT DATA				
Applicant:	Barstow Unified				PT	N:	6	57611 - 13
Application No:	57/67611-00-005				Co	unty:	S	San Bernardino
School Name:	Nontara Elementar	У						
		HISTORY OF	P	ROJECT FUNDING				
								State
	Fund	Proposition		Previously		Authorized		Apportionment
	Code			Authorized		This Action		This Action
State Share								
Mod/Add. Grant	051-570	51			\$	640,320.00	\$	640,320.00
Mod/Add. Grant	951-570	51	\$	640,320.00		(640,320.00)		
Applicant Share								
<b>District Contribution</b>				426,880.00				
Total			\$	1,067,200.00	\$	0.00	\$	640,320.00
Funding Source:	Proposition 51 Bo	nds/2016-Nov	-					
APPLIC	ATION DATA				PROG	RAM GRANT D	AT/	4
Type of Project:	Elen	nentary School		Accessibility Fire (	Grant	\$		16,704.00
Pupils Assigned Under 50	) Yrs: K-6:	100		Base Grant - Unde	r 50Yr	• \$		556,800.00
				Small Size Project		\$		66,816.00
				Total State Share (	60%)			640,320.00
				Applicant Share (4	0%)			426,880.00
Recommended Acres:		11.4		<b>Total Project Cost</b>		\$		1,067,200.00
Existing Acres:		12.0						
		STIPULATED	ΤE	RMS & NEXT STEP	6			

Pursuant to the Board's action on April 26, 2023, the Applicant is required to submit a complete Fund Release Authorization (Form SAB 50-05) on or before July 25, 2023; otherwise, the apportionment will be rescinded without further Board action and will receive a new Unfunded Approval date of July 25, 2023.

The Form SAB 50-05 must be signed by the designated District Representative and must be received by the Office of Public School Construction prior to 11:59 p.m. on July 25, 2023. The form may be submitted electronically via OPSC Online or via email to OPSCApplicationReviewTeam@dgs.ca.gov. OPSC will continue to accept hard copy versions that are mailed or hand delivered to the Office of Public School Construction at 707 Third Street, 4th Floor, West Sacramento, CA 95605.

The Applicant shall ensure that it is in compliance with all applicable laws, regulations and certifications it made on the program forms.

The Applicant is required to submit a signed Grant Agreement pursuant to School Facility Program Regulation Section 1859.90.4 for the project prior to or concurrent with a request for the release of funds.

The Applicant is responsible for ensuring that the project is compliant with Prevailing Wage Monitoring and/or Labor Compliance Program requirements at the time construction contracts are executed and/or construction commenced.

			APPLICA	NT DATA				
Applicant:	Magnolia Scie	ence Academy 5	PTN:		1019	9-45		
Application No:	54/64733-00-	104	County:		Los A	Los Angeles		
School Name:	Magnolia Scie	ence Academy 5	District:		Los A	Angeles Unified		
			Filing Ba	sis:		ct Wide		
		HISTO	RY OF PRO	JECT FUNDING				
	Fund Code	Proposition		Previously Authorized		Authorized This Action		State Apportionment This Action
State Share								
CSFP Grant	957-540	1D	\$	25,416,166.00	\$	(6,916,366.60)		
CSFP Grant	057-540	1D				6,916,366.60	\$	6,916,366.60
Applicant Share								
CSFA Lease Amount	951-544	51		25,416,166.00		(6,916,366.60)		
CSFA Lease Amount	051-544	51				6,916,366.60		6,916,366.60
Total			\$	50,832,332.00	\$	0.00	\$	13,832,733.20
Funding Sources:	Proposition '	1D Bonds/2006-N	lov.; Propo	sition 51 Bonds/2016-	Nov. =			
APPLIC	ATION DATA			PROG	RAM C	GRANT DATA		
Type of Project:		High School	Base	Grant		\$		8,067,060.00
Pupils Assigned:		<b>K-6</b> 75	Multil	evel Construction (17	CRs)	\$		968,047.00
		<b>7-8</b> 135	Site A	cquisition		\$		4,750,000.00
		<b>9-12</b> 243	2 Per	cent		\$		190,000.00
Number of Classrooms:		17	DTSC	;		\$		712,500.00
Addition to an Existing S	ite:	No	Site D	)evelopment		\$		121,800.00
Recommended Acres:		23.2	Gene	ral Site		\$		380,232.00
Master Plan Acres			Urbar	n Security		\$		6,148,310.00
Proposed Acres:		1.74	Inflate	or Factor		\$		4,078,217.00
Existing Acres:			Total	State Share (50%)		\$		25,416,166.00
						\$		25,416,166.00
			Appli	cant Share (50%)		Ψ		20,710,100.00

### **STIPULATED TERMS & NEXT STEPS**

Pursuant to the Board's action on April 26, 2023, the Applicant is required to submit a complete Fund Release Authorization (Form SAB 50-05) on or before July 25, 2023 for the design advance and October 23, 2023 for the site advance; otherwise, the apportionment will be rescinded without further Board action and will receive a new Unfunded Approval date of July 25, 2023 for the design advance and October 23, 2023 for the site advance.

The Form SAB 50-05 must be signed by the designated Applicant Representative and must be received by the Office of Public School Construction prior to 11:59 p.m. on July 25, 2023 for the design advance and October 23, 2023 for the site advance. The form may be submitted electronically via OPSC Online or via email to OPSCApplicationReviewTeam@dgs.ca.gov. OPSC will continue to accept hard copy versions that are mailed or hand delivered to the Office of Public School Construction at 707 Third Street, 4th Floor, West Sacramento, CA 95605.

The Applicant shall ensure that it is in compliance with all applicable laws, regulations and certifications it made on the program forms.

The Applicant is required to submit a signed Grant Agreement pursuant to School Facility Program Regulation Section 1859.90.4 for the project prior to or concurrent with a request for the release of funds.

The Applicant is responsible for ensuring that the project is compliant with Prevailing Wage Monitoring and/or Labor Compliance Program requirements at the time construction contracts are executed and/or construction commenced.

The above Charter School Grant is a maximum reservation of funding for each of the construction and site acquisition amounts (50 percent State share amount) and is not intended to reflect the actual project costs at the time the project is converted to a Final Charter School Apportionment (FCSA). The FCSA shall be based on SAB regulation allowances established at the time the project is converted and shall not exceed the maximum amounts in each category.

The Applicant is receiving \$3,952,733.20 in advance funding for design costs and \$9,880,000.00 in advance funding for site costs.

STATE ALLOCATION BOARD APPROVAL \* \* \*

April 26, 2023

			APPLICANT	DATA				
Applicant:	Tree of Life In School	ternational Charter	<b>PTN:</b>		69914-31			
Application No:	54/69914-00-	001	County:		Shast	a		
School Name:	Tree of Life In	ternational Charter	District:		Casca	ide Union Elementa	ГУ	
			Filing Basis	S:	Distric	t Wide		
		HISTOR	RY OF PROJE	ECT FUNDING				
	Fund Code	Proposition		Previously Authorized		Authorized This Action	State Apportionment This Action	
State Share								
CSFP Grant	951-540	51	\$	4,069,848.00	\$	(406,984.80)		
CSFP Grant	051-540	51				406,984.80	406,984.80	
Applicant Share								
CSFA Lease Amount	951-544	51		3,869,848.00		(406,984.80)		
CSFA Lease Amount	051-544	51				406,984.80	406,984.80	
Cash Contribution				200,000.00				
Total			\$	8,139,696.00	\$	0.00	813,969.60	
Funding Source:	Proposition 5	51 Bonds/2016-No	ov.		_			
APPLICA	TION DATA			PROC	GRAM G	RANT DATA		
Type of Project:		Middle School	Base Gr	ant		\$	2,458,638.00	
Pupils Assigned:		<b>K-6</b> 50	Site Dev	elopment		\$	771,400.00	
		<b>7-8</b> 108	Inflator I	Factor		\$	839,810.00	
Number of Classrooms:		6	Total Sta	ate Share (50%)		\$	4,069,848.00	
Addition to an Existing Site	):	Yes	Applicar	nt Share (50%)		\$	4,069,848.00	
Recommended Acres:		10.1	Total Pro	oject Cost		\$	8,139,696.00	
Master Plan Acres								
Proposed Acres:								
Existing Acres:		11.02						

#### STIPULATED TERMS & NEXT STEPS

Pursuant to the Board's action on April 26, 2023, the Applicant is required to submit a complete Fund Release Authorization (Form SAB 50-05) on or before July 25, 2023; otherwise, the apportionment will be rescinded without further Board action and will receive a new Unfunded Approval date of July 25, 2023.

The Form SAB 50-05 must be signed by the designated Applicant Representative and must be received by the Office of Public School Construction prior to 11:59 p.m. on July 25, 2023. The form may be submitted electronically via OPSC Online or via email to OPSCApplicationReviewTeam@dgs.ca.gov. OPSC will continue to accept hard copy versions that are mailed or hand delivered to the Office of Public School Construction at 707 Third Street, 4th Floor, West Sacramento, CA 95605.

The Applicant shall ensure that it is in compliance with all applicable laws, regulations and certifications it made on the program forms.

The Applicant is required to submit a signed Grant Agreement pursuant to School Facility Program Regulation Section 1859.90.4 for the project prior to or concurrent with a request for the release of funds.

The Applicant is responsible for ensuring that the project is compliant with Prevailing Wage Monitoring and/or Labor Compliance Program requirements at the time construction contracts are executed and/or construction commenced.

The above Charter School Grant is a maximum reservation of funding for each of the construction and site acquisition amounts (50 percent State share amount) and is not intended to reflect the actual project costs at the time the project is converted to a Final Charter School Apportionment (FCSA). The FCSA shall be based on SAB regulation allowances established at the time the project is converted and shall not exceed the maximum amounts in each category.

The Applicant is receiving \$813,969.60 for advacne funding for design costs.

# Charter School Facilities Program

					Reha	bilitation - Prelim	inary Apportionment
			APPLIC	CANT DATA			
Applicant:	Tree of Life In School	ternational Charter	PTN:				
Application No:	54/69914-00-	002	County:		Sha	sta	
School Name:	Tree of Life In	ternational Charter	District:		Cas	cade Union Elemei	ntary
		HISTO	RY OF P	ROJECT FUNDING			
	Fund Code	Proposition		Previously Authorized		Authorized This Action	State Apportionment This Action
State Share							
CSFP Grant	951-540	51	\$	1,266,250.00	\$	(126,625.00)	
CSFP Grant	051-540	51				126,625.00 \$	126,625.00
Applicant Share							
CSFA Lease Amount	951-544	51		1,266,250.00		(126,625.00)	
CSFA Lease Amount	051-544	51				126,625.00	126,625.00
Total			\$	2,532,500.00	\$	0.00 \$	253,250.00
Funding Source:	Proposition 5	1 Bonds/2016-No	v		=		
APPLIC	ATION DATA			PROGR	AM GF	ANT DATA	
Type of Project:		Middle School	Base	e Grant		\$	1,004,960.00
Toilet Square Feet:		512	Infla	tor Factor		\$	261,290.00
Other Square Feet:		3,270	Tota	l State Share (50%)		\$	1,266,250.00
Number of Classrooms:		4	Appl	icant Share (50%)		\$	1,266,250.00
Recommended Acres:		10.1	Tota	I Project Cost		\$	2,532,500.00
Existing Acres:		11.02					
		STIPUL	ATED TE	RMS & NEXT STEPS			

# Pursuant to the Board's action on April 26, 2023, the Applicant is required to submit a complete Fund Release Authorization (Form SAB 50-05) on or before July 25, 2023; otherwise, the apportionment will be rescinded without further Board action and will receive a new Unfunded Approval date of July 25, 2023.

The Form SAB 50-05 must be signed by the designated Applicant Representative and must be received by the Office of Public School Construction prior to 11:59 p.m. on July 25, 2023. The form may be submitted electronically via OPSC Online or via email to OPSCApplicationReviewTeam@dgs.ca.gov. OPSC will continue to accept hard copy versions that are mailed or hand delivered to the Office of Public School Construction at 707 Third Street, 4th Floor, West Sacramento, CA 95605.

The Applicant shall ensure that it is in compliance with all applicable laws, regulations and certifications it made on the program forms. The Applicant is required to submit a signed Grant Agreement pursuant to School Facility Program Regulation Section 1859.90.4 for the project prior to or concurrent with a request for the release of funds.

The Applicant is responsible for ensuring that the project is compliant with Prevailing Wage Monitoring and/or Labor Compliance Program requirements at the time construction contracts are executed and/or construction commenced.

The above Charter School Grant is a maximum reservation of funding for each of the construction and site acquisition amounts (50 percent State share amount) and is not intended to reflect the actual project costs at the time the project is converted to a Final Charter School Apportionment (FCSA). The FCSA shall be based on SAB regulation allowances established at the time the project is converted and shall not exceed the maximum amounts in each category.

The Applicant is receiving \$253,250.00 in advance funding for design costs.

SAB Meeting:		April 26, 2023	6		Charter School Facilities Program Rehabilitation - Preliminary Apportionment				
			AF	PPLICANT DATA					
Applicant:	California Mor	ntessori Project	PTN	1:	674	47-525			
Application No:	54/67447-00-	008	Οοι	inty:	Sac	ramento			
School Name:	California Moi San Juan Car	ntessori Project - mpuses	- Dist	trict:	San	Juan Unified			
		HIS	STORY	OF PROJECT FUNDING					
							State		
	Fund	Proposition		Previously		Authorized	Apportionment		
	Code			Authorized		This Action	This Action		
State Share									
CSFP Grant	951-540	51	\$	1,597,140.00	\$	(159,714.00)			
CSFP Grant	051-540	51				159,714.00 <b>\$</b>	159,714.00		
Applicant Share									
CSFA Lease Amount	951-544	51		700,000.00		(159,714.00)			
CSFA Lease Amount	051-544	51				159,714.00	159,714.00		
Cash Contribution				897,140.00					
Total			\$	3,194,280.00	\$	0.00 \$	319,428.00		
Funding Source:	Proposition 5	51 Bonds/2016-	Nov.		-				
APPLIC	ATION DATA		1	PROGR	ram gf	RANT DATA			
Type of Project:		Middle Scho	ol	Base Grant		\$	1,131,760.00		
Toilet Square Feet:		496		Small Size		\$	135,811.00		
Other Square Feet:		3,827		Inflator Factor		\$	329,569.00		
Number of Classrooms:		3		Total State Share (50%)		\$	1,597,140.00		
Recommended Acres:		10.2		Applicant Share (50%)		\$	1,597,140.00		
Existing Acres:		10		Total Project Cost		\$	3,194,280.00		

### **STIPULATED TERMS & NEXT STEPS**

Pursuant to the Board's action on April 26, 2023, the Applicant is required to submit a complete Fund Release Authorization (Form SAB 50-05) on or before July 25, 2023; otherwise, the apportionment will be rescinded without further Board action and will receive a new Unfunded Approval date of July 25, 2023.

The Form SAB 50-05 must be signed by the designated Applicant Representative and must be received by the Office of Public School Construction prior to 11:59 p.m. on July 25, 2023. The form may be submitted electronically via OPSC Online or via email to OPSCApplicationReviewTeam@dgs.ca.gov. OPSC will continue to accept hard copy versions that are mailed or hand delivered to the Office of Public School Construction at 707 Third Street, 4th Floor, West Sacramento, CA 95605.

The Applicant shall ensure that it is in compliance with all applicable laws, regulations and certifications it made on the program forms.

The Applicant is required to submit a signed Grant Agreement pursuant to School Facility Program Regulation Section 1859.90.4 for the project prior to or concurrent with a request for the release of funds.

The Applicant is responsible for ensuring that the project is compliant with Prevailing Wage Monitoring and/or Labor Compliance Program requirements at the time construction contracts are executed and/or construction commenced.

The above Charter School Grant is a maximum reservation of funding for each of the construction and site acquisition amounts (50 percent State share amount) and is not intended to reflect the actual project costs at the time the project is converted to a Final Charter School Apportionment (FCSA). The FCSA shall be based on SAB regulation allowances established at the time the project is converted and shall not exceed the maximum amounts in each category.

The Applicant is receiving \$319,428.00 in advance funding for design costs.

April 26, 2023

		Α	PPLICANT	DATA				
Applicant:	Natomas Cha	rter School	PTN:		75283	3-159		
Application No:	54/75283-00-	009	County:		Sacra	imento		
School Name:	Natomas Cha	rter	District:		Nator	nas Unified		
			Filing Ba	sis:	Distrie	ct Wide		
		HISTORY	OF PROJE	CT FUNDING				
								State
	Fund	Proposition		Previously		Authorized		Apportionment
	Code			Authorized		This Action		This Action
State Share								
CSFP Grant	047-510	47			\$	1,086,770.50	\$	1,086,770.50
CSFP Grant	947-510	47	\$	2,070,929.00		(1,086,770.50)		
CSFP Grant	955-540	55		8,796,776.00				
Applicant Share								
CSFA Lease Amount	051-544	51				1,086,770.50		1,086,770.50
CSFA Lease Amount	951-544	51		2,867,705.00		(1,086,770.50)		
Cash Contribution				8,000,000.00				
Total			\$	21,735,410.00	\$	0.00	\$	2,173,541.00
Funding Sources:	Prop. 47 Bon	ds/2002-Nov.; P	rop. 55 Bon	ds/2004-Mar.; Pr	op. 51	Bonds/2016-Nov.	=	
APPLIC	ATION DATA			PR	OGRAI	M GRANT DATA		
Type of Project:		High Schoo	Base	e Grant		\$		4,799,250.00
Pupils Assigned:		<b>9-12</b> 243	Mult	ilevel Construction	on (9 C	Rs) \$		575,910.00
Number of Classrooms:		9	Site	Development		\$		958,300.00
Addition to an Existing Sit	e:	Yes	Urba	n Security		\$		2,291,703.00
Recommended Acres:		42.9	Infla	tor Factor		\$		2,242,542.00
Master Plan Acres			Tota	I State Share		\$		10,867,705.00
Proposed Acres:			Арр (50%	licant Share		\$		10,867,705.00
Existing Acres:		13.69		l Project Cost		\$		21,735,410.00

### **STIPULATED TERMS & NEXT STEPS**

Pursuant to the Board's action on April 26, 2023, the Applicant is required to submit a complete Fund Release Authorization (Form SAB 50-05) on or before July 25, 2023; otherwise, the apportionment will be rescinded without further Board action and will receive a new Unfunded Approval date of July 25, 2023.

The Form SAB 50-05 must be signed by the designated Applicant Representative and must be received by the Office of Public School Construction prior to 11:59 p.m. on July 25, 2023. The form may be submitted electronically via OPSC Online or via email to the Office of OPSCApplicationReviewTeam@dgs.ca.gov. OPSC will continue to accept hard copy versions that are mailed or hand delivered to Public School Construction at 707 Third Street, 4th Floor, West Sacramento, CA 95605.

The Applicant shall ensure that it is in compliance with all applicable laws, regulations and certifications it made on the program forms.

The Applicant is required to submit a signed Grant Agreement pursuant to School Facility Program Regulation Section 1859.90.4 for the project prior to or concurrent with a request for the release of funds.

The Applicant is responsible for ensuring that the project is compliant with Prevailing Wage Monitoring and/or Labor Compliance Program requirements at the time construction contracts are executed and/or construction commenced.

The above Charter School Grant is a maximum reservation of funding for each of the construction and site acquisition amounts (50 percent State share amount) and is not intended to reflect the actual project costs at the time the project is converted to a Final Charter School Apportionment (FCSA). The FCSA shall be based on SAB regulation allowances established at the time the project is converted and shall not exceed the maximum amounts in each category.

The Applicant is receiving \$2,173,541.00 in advance funding for design costs

STATE ALLOCATION BOARD

APPROVAL \* \* \*

April 26, 2023

SAB	Meeting:

			APP	LICANT DATA				
Applicant:	Natomas Cha	rter School	P	YTN:	752	83-159		
Application No:	54/75283-00-0	010	C	County:	Sacramento			
School Name:	Natomas Cha	rter	C	District:	Natomas Unified			
		HISTOF	RY O	F PROJECT FUNDING				
								State
	Fund Code	Proposition		Previously Authorized		Authorized This Action		Apportionment This Action
State Share								
CSFP Grant	955-540	55	\$	4,481,502.00	\$	(448,150.20)		
CSFP Grant	055-540					448,150.20	\$	448,150.20
Applicant Share								
CSFA Lease Amount	951-544	51		2,481,502.00		(448,150.20)		
CSFA Lease Amount	051-544	51				448,150.20		448,150.20
Cash Contribution				2,000,000.00				
Total			\$	8,963,004.00	\$	0.00	\$	896,300.40
Funding Sources:	Proposition 5	55 Bonds/2004-	Mar.	; Proposition 51 Bonds/20	16-No	ov.	=	
APPLI	CATION DATA		1 [	PRO	GRA	M GRANT DATA		
Type of Project:		High Scho	ol	Base Grant		\$		2,860,191.00
Toilet Square Feet:		1,276		Urban Security		\$		696,557.00
Other Square Feet:		11,972		Inflator Factor		\$		924,754.00
Number of Classrooms:		6		Total State Share (50%)		\$		4,481,502.00
Recommended Acres:		42.9		Applicant Share (50%)		\$		4,481,502.00
Existing Acres:		13.69		Total Project Cost		\$		8,963,004.00

### **STIPULATED TERMS & NEXT STEPS**

Pursuant to the Board's action on April 26, 2023, the Applicant is required to submit a complete Fund Release Authorization (Form SAB 50-05) on or before July 25, 2023; otherwise, the apportionment will be rescinded without further Board action and will receive a new Unfunded Approval date of July 25, 2023.

The Form SAB 50-05 must be signed by the designated Applicant Representative and must be received by the Office of Public School Construction prior to 11:59 p.m. on July 25, 2023. The form may be submitted electronically via OPSC Online or via email to OPSCApplicationReviewTeam@dgs.ca.gov. OPSC will continue to accept hard copy versions that are mailed or hand delivered to the Office of Public School Construction at 707 Third Street, 4th Floor, West Sacramento, CA 95605.

The Applicant shall ensure that it is in compliance with all applicable laws, regulations and certifications it made on the program forms.

The Applicant is required to submit a signed Grant Agreement pursuant to School Facility Program Regulation Section 1859.90.4 for the project prior to or concurrent with a request for the release of funds.

The Applicant is responsible for ensuring that the project is compliant with Prevailing Wage Monitoring and/or Labor Compliance Program requirements at the time construction contracts are executed and/or construction commenced.

The above Charter School Grant is a maximum reservation of funding for each of the construction and site acquisition amounts (50 percent State share amount) and is not intended to reflect the actual project costs at the time the project is converted to a Final Charter School Apportionment (FCSA). The FCSA shall be based on SAB regulation allowances established at the time the project is converted and shall not exceed the maximum amounts in each category.

The base grant was capped at the new construction capacity of the project as required by School Facility Program Regulation Section 1859.163.5.

The Applicant is receiving \$896,300.40 in advance funding for design costs.

SAB Meeting:		April 26, 2023		Rehabilitation - Preliminary Apportionment				
				CANT DATA	Rena	Dilitation - Prelimi	nary Apportionment	
Applicant:	Pacific Comm		PTN:		6555			
Application No:	54/65599-00-		County	:		docino		
School Name:	Pacific Comm	unity Charter	District	:	Poin	t Arena Joint Union	High	
		HIST	ORY OF F	PROJECT FUNDING				
							State	
	Fund	Proposition		Previously		Authorized	Apportionment	
	Code			Approved		This Action	This Action	
State Share								
CSFP Grant	951-540	51	\$	357,655.00	\$	(35,765.50)		
CSFP Grant	051-540	51				35,765.50 \$	35,765.50	
Applicant Share								
CSFA Lease Amount	951-544	51		357,655.00		(35,765.50)		
CSFA Lease Amount	051-544	51				35,765.50	35,765.50	
Total			\$	715,310.00	\$	0.00 \$	71,531.00	
Funding Source:	Proposition 5	51 Bonds/2016-N	lov.					
APPLIC	ATION DATA			PROGR	RAM GR	ANT DATA		
Type of Project:		High School	Base	e Grant		\$	230,400.00	
Toilet Square Feet:			Geo	graphic Location		\$	25,805.00	
Other Square Feet:		960	Sma	II Size		\$	27,648.00	
Number of Classrooms:		1	Infla	tor Factor		\$	73,802.00	
Recommended Acres:		1	Tota	I State Share (50%)		\$	357,655.00	
Existing Acres:		20	Appl	licant Share (50%)		\$	357,655.00	
			Tota	I Project Cost		\$	715,310.00	

Anril 26 2023

SAR Meeting

### **STIPULATED TERMS & NEXT STEPS**

Pursuant to the Board's action on April 26, 2023, the Applicant is required to submit a complete Fund Release Authorization (Form SAB 50-05) on or before July 25, 2023; otherwise, the apportionment will be rescinded without further Board action and will receive a new Unfunded Approval date of July 25, 2023.

The Form SAB 50-05 must be signed by the designated Applicant Representative and must be received by the Office of Public School Construction prior to 11:59 p.m. on July 25, 2023. The form may be submitted electronically via OPSC Online or via email to OPSCApplicationReviewTeam@dgs.ca.gov. OPSC will continue to accept hard copy versions that are mailed or hand delivered to the Office of Public School Construction at 707 Third Street, 4th Floor, West Sacramento, CA 95605.

The Applicant shall ensure that it is in compliance with all applicable laws, regulations and certifications it made on the program forms.

The Applicant is required to submit a signed Grant Agreement pursuant to School Facility Program Regulation Section 1859.90.4 for the project prior to or concurrent with a request for the release of funds.

The Applicant is responsible for ensuring that the project is compliant with Prevailing Wage Monitoring and/or Labor Compliance Program requirements at the time construction contracts are executed and/or construction commenced.

The above Charter School Grant is a maximum reservation of funding for each of the construction and site acquisition amounts (50 percent State share amount) and is not intended to reflect the actual project costs at the time the project is converted to a Final Charter School Apportionment (FCSA). The FCSA shall be based on SAB regulation allowances established at the time the project is converted and shall not exceed the maximum amounts in each category.

The Applicant is receiving \$71,531.00 in advance funding for design costs.

Charter School Facilities Program

			APPLICA	NT DATA			
Applicant:	San Diego Un	ified	PTN:		68338	3-1694	
Application No:	54/68338-02-0	003	Cour	nty:	San D	Diego	
School Name:	King Chavez Academy of		Distr	ict:	San D	Diego Unified	
	Excellence		Filing	g Basis:	Linco	In/Morse	
		HISTOF	ry of Pr	OJECT FUNDING			
							State
	Fund	Proposition		Previously		Authorized	Apportionment
	Code			Authorized		This Action	This Action
State Share							
CSFP Grant	957-540	1D	\$	8,365,535.00	\$	(836,553.50)	
CSFP Grant	057-540	1D				836,553.50 \$	836,553.50
Applicant Share							
Cash Contribution				8,365,535.00			
Total			\$	16,731,070.00	\$	0.00 \$	836,553.50
Funding Source:	Proposition 1	D Bonds/2006-N	lov.		_		
APPLICA	TION DATA			PRC	GRAM	GRANT DATA	
Type of Project:		Middle School	Base	Grant		\$	2,257,397.00
Pupils Assigned:		<b>K-6</b> 125	Multi	level Construction (9 C	Rs)	\$	270,888.00
		<b>7-8</b> 27	Site I	Development	-	\$	2,441,400.00
Number of Classrooms:		6	Urba	n Security		\$	1,567,642.00
Addition to an Existing Sit	e:	Yes	Inflat	or Factor		\$	1,828,208.00
Recommended Acres:		12.4	Total	State Share (50%)		\$	8,365,535.00
Master Plan Acres			Appli	cant Share (50%)		\$	8,365,535.00
Proposed Acres:			Total	Project Cost		\$	16,731,070.00
Existing Acres:		1.65					
		STIPULA	TED TER	MS & NEXT STEPS			

Pursuant to the Board's action on April 26, 2023, the Applicant is required to submit a complete Fund Release Authorization (Form SAB 50-05) on or before July 25, 2023; otherwise, the apportionment will be rescinded without further Board action and will receive a new Unfunded Approval date of July 25, 2023.

The Form SAB 50-05 must be signed by the designated Applicant Representative and must be received by the Office of Public School Construction prior to 11:59 p.m. on July 25, 2023. The form may be submitted electronically via OPSC Online or via email to OPSCApplicationReviewTeam@dgs.ca.gov. OPSC will continue to accept hard copy versions that are mailed or hand delivered to the Office of Public School Construction at 707 Third Street, 4th Floor, West Sacramento, CA 95605.

The Applicant shall ensure that it is in compliance with all applicable laws, regulations and certifications it made on the program forms.

The Applicant is required to submit a signed Grant Agreement pursuant to School Facility Program Regulation Section 1859.90.4 for the project prior to or concurrent with a request for the release of funds.

The Applicant is responsible for ensuring that the project is compliant with Prevailing Wage Monitoring and/or Labor Compliance Program requirements at the time construction contracts are executed and/or construction commenced.

The above Charter School Grant is a maximum reservation of funding for each of the construction and site acquisition amounts (50 percent State share amount) and is not intended to reflect the actual project costs at the time the project is converted to a Final Charter School Apportionment (FCSA). The FCSA shall be based on SAB regulation allowances established at the time the project is converted and shall not exceed the maximum amounts in each category.

The Applicant is receiving \$836,553.50 in advance funding for design costs.

### Charter School Facilities Program Rehabilitation - Preliminary Apportionment

		4	PPLIC	ANT DATA				
Applicant:	San Diego Ur	nified	PTN:	<b>TN:</b> 68338-1694				
Application No:	54/68338-02-	004	Cour	ity:	San	Diego		
School Name:	King Chavez Excellence			ict:	San	Diego Unified		
		HISTORY	OF PF	ROJECT FUNDING				
							State	
	Fund Code	Proposition		Previously Authorized		Authorized This Action	Apportionment This Action	
State Share								
CSFP Grant	957-540	1D	\$	5,850,095.00	\$	(715,159.50)		
CSFP Grant	951-540	51		1,301,500.00				
CSFP Grant	057-540	1D				715,159.50 <b>\$</b>	715,159.50	
Applicant Share								
Cash Contribution				7,151,595.00				
Total			\$	14,303,190.00	\$	0.00 \$	715,159.50	
Funding Sources:	Proposition 1	1D Bonds/2006-N	lov.; Pr	oposition 51 Bonds/20	)16-Nc			
APPLIC	ATION DATA			PRO	I GRANT DATA			
Type of Project:		Middle School	Ba	se Grant		\$	4,252,738.00	
Toilet Square Feet:		1,276	Ur	ban Security		\$	1,299,167.00	
Other Square Feet:		17,011	Тм	o-Stop Elevator		\$	123,964.00	
Number of Classrooms:		11	Inf	lator Factor		\$	1,475,726.00	
Recommended Acres:		12.4	То	tal State Share (50%)		\$	7,151,595.00	
Existing Acres:		1.65	Ар	plicant Share (50%)		\$	7,151,595.00	
			То	tal Project Cost		\$	14,303,190.00	

### **STIPULATED TERMS & NEXT STEPS**

Pursuant to the Board's action on April 26, 2023, the Applicant is required to submit a complete Fund Release Authorization (Form SAB 50-05) on or before July 25, 2023; otherwise, the apportionment will be rescinded without further Board action and will receive a new Unfunded Approval date of July 25, 2023.

The Form SAB 50-05 must be signed by the designated Applicant Representative and must be received by the Office of Public School Construction prior to 11:59 p.m. on July 25, 2023. The form may be submitted electronically via OPSC Online or via email to OPSCApplicationReviewTeam@dgs.ca.gov. OPSC will continue to accept hard copy versions that are mailed or hand delivered to the Office of Public School Construction at 707 Third Street, 4th Floor, West Sacramento, CA 95605.

The Applicant shall ensure that it is in compliance with all applicable laws, regulations and certifications it made on the program forms.

The Applicant is required to submit a signed Grant Agreement pursuant to School Facility Program Regulation Section 1859.90.4 for the project prior to or concurrent with a request for the release of funds.

The Applicant is responsible for ensuring that the project is compliant with Prevailing Wage Monitoring and/or Labor Compliance Program requirements at the time construction contracts are executed and/or construction commenced.

The above Charter School Grant is a maximum reservation of funding for each of the construction and site acquisition amounts (50 percent State share amount) and is not intended to reflect the actual project costs at the time the project is converted to a Final Charter School Apportionment (FCSA). The FCSA shall be based on SAB regulation allowances established at the time the project is converted and shall not exceed the maximum amounts in each category.

The base grant was capped at the new construction capacity of the project as required by School Facility Program Regulation Section 1859.163.5.

The Applicant is receivign \$715,159.50 in advance funding for design costs.

					R	ehabilitation - Adjus	ted Grant Approval
			APPLICANT DATA				
Applicant:	Leadership P	ublic Schools	PTN:	PTN: 61192-100			
Application No:	54/61192-02-	003	County:		Al	ameda	
School Name:	Leadership P Hayward	ublic Schools -	District:		Ha	ayward Unified	
		H	ISTORY OF PROJECT FUN	NDIN	IG		
							State
	Fund Code	Proposition			Previously Authorized	Authorized This Action	Apportionment This Action
State Share							
CSFP Rehab/Add. Grant	957-540	1D		\$	8,200,753.40 <b>\$</b>	(8,200,753.40)	
CSFP Rehab/Add. Grant	057-540	1D			778,478.60	8,200,753.40 \$	8,200,753.40
Applicant Share							
CSFA Lease Amount	957-540	1D					
CSFA Lease Amount	057-540	1D			778,478.60		
CSFA Lease Amount	951-544	51			8,200,753.40	(8,200,753.40)	
CSFA Lease Amount	051-544	51				8,200,753.40	8,200,753.40
Total				\$	17,958,464.00 \$	0.00 \$	16,401,506.80
Funding Sources:	Proposition 1	D Bonds/2006-N	ov.; Proposition 51 Bonds,	/201	6-Nov.		
APPLIC	ATION DATA				PROGRAM GRAM	NT DATA	
Type of Project:		High School	Base Grant			\$	7,015,710.00
Toilet Square Feet:		1,041	Two-Stop Elevator			\$	123,964.00
Other Square Feet:		27,367	Urban/Impacted Site			\$	\$1,629,087.00
Number of Classrooms:		15	Accessibility/Fire Code			\$	210,471.00
Recommended Acres:		27.1	Total State Share (50%)				8,979,232.00
Existing Acres:		9.57	Applicant Share (50%)				8,979,232.00
			Total Project Cost			\$	17,958,464.00

### **STIPULATED TERMS & NEXT STEPS**

Pursuant to the Board's action on April 26, 2023, the Applicant is required to submit a complete Fund Release Authorization (Form SAB 50-05) on or before July 25, 2023; otherwise, the apportionment will be rescinded without further Board action and will receive a new Unfunded Approval date of July 25, 2023.

The Form SAB 50-05 must be signed by the designated Applicant Representative and must be received by the Office of Public School Construction prior to 11:59 p.m. on July 25, 2023. The form may be submitted electronically via OPSC Online or via email to

OPSCApplicationReviewTeam@dgs.ca.gov. OPSC will continue to accept hard copy versions that are mailed or hand delivered to the Office of Public School Construction at 707 Third Street, 4th Floor, West Sacramento, CA 95605.

The Applicant shall ensure that it is in compliance with all applicable laws, regulations and certifications it made on the program forms.

The Applicant is required to submit a signed Grant Agreement pursuant to School Facility Program Regulation Section 1859.90.4 for the project requirements prior to or concurrent with a request for the release of funds.

The Applicant is responsible for ensuring that the project is compliant with Prevailing Wage Monitoring and/or Labor Compliance Program at the time construction contracts are executed and/or construction commenced.

The Applicant previously received \$1,556,957.20 for advance design costs.

**SAB Meeting:** 

**Charter School Facilities Program** 

April 26, 2023

			APPLICANT DATA					
Applicant:	Leadership P	ublic Schools	PTN:		6	192-100		
Application No:	54/61192-02-	004	County:		Alameda			
School Name:	Leadership P	ublic Schools	District:		H	ayward Unified		
	Hayward		Filing Basis:		D	strict Wide		
		Н	IISTORY OF PROJECT FU	NDIN	IG			
							State	
	Fund	Proposition			Previously	Authorized	Apportionment	
	Code				Authorized	This Action	This Action	
State Share								
CSFP NC/Add. Grant	957-540	1D		\$	4,886,019.60 \$	(4,886,019.60)		
CSFP NC/Add. Grant	057-540	1D			505,582.40	4,886,019.60 \$	4,886,019.60	
Applicant Share								
CSFA Lease Amount	957-540	1D						
CSFA Lease Amount	057-540	1D			505,582.40			
CSFA Lease Amount	951-544	51			4,886,019.60	(4,886,019.60)		
CSFA Lease Amount	051-544	51				4,886,019.60	4,886,019.60	
Total				\$	10,783,204.00	<u> </u>	9,772,039.20	
Funding Sources:	<b>Proposition</b>	1D Bonds/2006-N	Nov.; Proposition 51 Bonds,	/201	6-Nov.			
APPLIC	ATION DATA				PROGRAM GRA	NT DATA		
Type of Project:		High School	Base Grant			\$	3,187,998.00	
Pupils Assigned:		<b>9-12</b> 162	Multilevel (6 CRs)			\$	382,560.00	
Number of Classrooms:		6	Service Ste			\$	220,925.00	
Addition to Existing Site:		Yes	Off-Site			\$	8,620.00	
Recommended Acres:		27.1	Utilities			\$	189,339.00	
Master Plan Acres		27.1	Urban/Impacted Site			\$	\$1,395,842.00	
Proposed Acres:			Fire Alarm			\$	6,318.00	
Existing Acres:		9.57	Total State Share (50%)				5,391,602.00	
			Applicant Share (50%)				5,391,602.00	
			Total Project Cost			\$	10,783,204.00	

#### **STIPULATED TERMS & NEXT STEPS**

Pursuant to the Board's action on April 26, 2023, the Applicant is required to submit a complete Fund Release Authorization (Form SAB 50-05) on or before July 25, 2023; otherwise, the apportionment will be rescinded without further Board action and will receive a new Unfunded Approval date of July 25, 2023.

The Form SAB 50-05 must be signed by the designated Applicant Representative and must be received by the Office of Public School Construction prior to 11:59 p.m. on July 25, 2023. The form may be submitted electronically via OPSC Online or via email to

OPSCApplicationReviewTeam@dgs.ca.gov. OPSC will continue to accept hard copy versions that are mailed or hand delivered to the Office of Public School Construction at 707 Third Street, 4th Floor, West Sacramento, CA 95605.

The Applicant shall ensure that it is in compliance with all applicable laws, regulations and certifications it made on the program forms.

The Applicant is required to submit a signed Grant Agreement pursuant to School Facility Program Regulation Section 1859.90.4 for the project requirements prior to or concurrent with a request for the release of funds.

The Applicant is responsible for ensuring that the project is compliant with Prevailing Wage Monitoring and/or Labor Compliance Program at the time construction contracts are executed and/or construction commenced.

The Applicant previously received \$1,011,164.80 for advance design costs.

### April 26, 2023

### Charter School Facilities Program Rehabilitation - Adjusted Grant Approval

			APPLICANT DATA						
Applicant:	Aspire Public	Schools	PTN:		61259-374				
Application No:	54/61259-00-	011	County:		Alameda				
School Name:	Aspire Berkley Maynard		District:		(	Dak	land Unified		
	Academy								
		HI	STORY OF PROJECT FUNI	DIN	G				
								State	
	Fund	Proposition			Previoulsy		Authorized	Apportionment	
	Code				Authorized		This Action	This Action	
State Share									
CSFP Rehab/Add. Grant	957-540	1D	\$	\$	1,147,236.00 \$	\$	(1,147,236.00)		
CSFP Rehab/Add. Grant	057-540	1D					1,147,236.00 \$	1,147,236.00	
CSFP Rehab/Add. Grant	951-540	51			2,776,209.70		(2,776,209.70)		
CSFP Rehab/Add. Grant	051-540	51			1,020,554.30		2,776,209.70	2,776,209.70	
Applicant Share									
CSFA Lease Amount	951-544	51			3,923,445.70		(3,923,445.70)		
CSFA Lease Amount	051-544	51			1,020,554.30		3,923,445.70	3,923,445.70	
Total			\$	\$	9,888,000.00	\$	0.00 \$	7,846,891.40	
Funding Sources:	<b>Proposition</b>	1D Bonds/2006-N	ov.; Proposition 51 Bonds/2	2016	5-Nov.				
APPLIC	ATION DATA				PROGRAM GRA	٩N	T DATA		
Type of Project:		Middle	Base Grant				\$	4,800,000.00	
Toilet Square Feet:			Accessibility/Fire Code				\$	144,000.00	
Other Square Feet:		20,000	Total State Share (50%)					4,944,000.00	
Number of Classrooms:		24	Applicant Share (50%)					4,944,000.00	
Recommended Acres:		14.2	Total Project Cost				\$	9,888,000.00	
Existing Acres:		3.4							

### **STIPULATED TERMS & NEXT STEPS**

Pursuant to the Board's action on April 26, 2023, the Applicant is required to submit a complete Fund Release Authorization (Form SAB 50-05) on or before July 25, 2023; otherwise, the apportionment will be rescinded without further Board action and will receive a new Unfunded Approval date of July 25, 2023.

The Form SAB 50-05 must be signed by the designated Applicant Representative and must be received by the Office of Public School Construction prior to 11:59 p.m. on July 25, 2023. The form may be submitted electronically via OPSC Online or via email to

OPSCApplicationReviewTeam@dgs.ca.gov. OPSC will continue to accept hard copy versions that are mailed or hand delivered to the Office of Public School Construction at 707 Third Street, 4th Floor, West Sacramento, CA 95605.

The Applicant shall ensure that it is in compliance with all applicable laws, regulations and certifications it made on the program forms.

The Applicant is required to submit a signed Grant Agreement pursuant to School Facility Program Regulation Section 1859.90.4 for the project requirements prior to or concurrent with a request for the release of funds.

The Applicant is responsible for ensuring that the project is compliant with Prevailing Wage Monitoring and/or Labor Compliance Program at the time construction contracts are executed and/or construction commenced.

The Applicant previously received \$2,041,108.60 for advance design costs.

C	
SAR.	Meeting:
360	wieeung.

Charter School Facilities Program Rehabilitation - Adjusted Grant Approval

			APPLICANT DATA						
Applicant:	Leadership P	ublic Schools	PTN:		61	259-383			
Application No:	54/61259-09-	008	County:		Alameda				
School Name:	LPS Oakland R&D		District:		0	akland Unified			
		Н	ISTORY OF PROJECT FUN	NDIN	IG				
	Fund Code	Proposition			Previously Authorized	Authorized This Action	State Apportionment This Action		
State Share									
CSFP Rehab/Add. Grant	957-540	1D		\$	7,999,561.30 \$	(7,999,561.30)			
CSFP Rehab/Add. Grant	057-540	1D				7,999,561.30 \$	7,999,561.30		
CSFP Rehab/Add. Grant	051-540	51			123,238.70				
Applicant Share									
CSFA Lease Amount	951-544	51			7,999,561.30	(7,999,561.30)			
CSFA Lease Amount	051-544	51			123,238.70	7,999,561.30	7,999,561.30		
Total				\$	16,245,600.00	<u> </u>	15,999,122.60		
Funding Sources:	Proposition 1	1D Bonds/2006-N	ov.; Proposition 51 Bonds	/201	6-Nov.				
APPLIC	ATION DATA				PROGRAM GRA	NT DATA			
Type of Project:		High School	Base Grant			\$	8,122,800.00		
Toilet Square Feet:			Total State Share (50%)				8,122,800.00		
Other Square Feet:		33,845	Applicant Share (50%)				8,122,800.00		
Number of Classrooms:		20	Total Project Cost			\$	16,245,600.00		
Recommended Acres:		25.4							
Existing Acres:		13.1							

STIPULATED TERMS & NEXT STEPS Pursuant to the Board's action on April 26, 2023, the Applicant is required to submit a complete Fund Release Authorization (Form SAB 50-05)

on or before July 25, 2023; otherwise, the apportionment will be rescinded without further Board action and will receive a new Unfunded Approval date of July 25, 2023.

The Form SAB 50-05 must be signed by the designated Applicant Representative and must be received by the Office of Public School Construction prior to 11:59 p.m. on July 25, 2023. The form may be submitted electronically via OPSC Online or via email to

OPSCApplicationReviewTeam@dgs.ca.gov. OPSC will continue to accept hard copy versions that are mailed or hand delivered to the Office of Public School Construction at 707 Third Street, 4th Floor, West Sacramento, CA 95605.

The Applicant shall ensure that it is in compliance with all applicable laws, regulations and certifications it made on the program forms.

The Applicant is required to submit a signed Grant Agreement pursuant to School Facility Program Regulation Section 1859.90.4 for the project requirements prior to or concurrent with a request for the release of funds.

The Applicant is responsible for ensuring that the project is compliant with Prevailing Wage Monitoring and/or Labor Compliance Program at the time construction contracts are executed and/or construction commenced.

The Applicant previously received \$246,477.40 for advance design costs.

April 26, 2023

			APPLICANT DATA						
Applicant:	Leadership P	ublic Schools	PTN:		61259-383				
Application No:	54/61259-09-	009	County:		Alameda				
School Name:	LPS Oakland	R&D	District:			Oak	land Unified		
			Filing Basis:			Dist	rict Wide		
		HI	STORY OF PROJECT FUI	NDIN	G				
								State	
	Fund	Proposition			Previously		Authorized	Apportionment	
	Code				Authorized		This Action	This Action	
State Share									
CSFP NC/Add. Grant	957-540	1D		\$	879,528.00	\$	(879,528.00)		
CSFP NC/Add. Grant	057-540	1D					879,528.00 \$	879,528.00	
CSFP NC/Add. Grant	051-540	51			1,282,740.00				
Applicant Share									
CSFA Lease Amount	951-544	51			879,528.00		(879,528.00)		
CSFA Lease Amount	051-544	51			1,282,740.00		879,528.00	879,528.00	
Total				\$	4,324,536.00	\$	0.00 \$	1,759,056.00	
Funding Sources:	Proposition	1D Bonds/2006-N	ov.; Proposition 51 Bonds	/201	6-Nov.				
APPLIC	ATION DATA				PROGRAM GR	AN	T DATA		
Type of Project:		High School	Base Grant				\$	2,125,332.00	
Pupils Assigned:		<b>9-12</b> 108	Fire Detection/Alarm				\$	4,212.00	
Number of Classrooms:		4	Fire Sprinkler				\$	32,724.00	
Addition to Existing Site:		Yes	Total State Share (50%)					2,162,268.00	
Recommended Acres:		25.4	Applicant Share (50%)					2,162,268.00	
Master Plan Acres		25.4	Total Project Cost				\$	4,324,536.00	
Proposed Acres:									
Existing Acres:		13.1							

### **STIPULATED TERMS & NEXT STEPS**

Pursuant to the Board's action on April 26, 2023, the Applicant is required to submit a complete Fund Release Authorization (Form SAB 50-05) on or before July 25, 2023; otherwise, the apportionment will be rescinded without further Board action and will receive a new Unfunded Approval date of July 25, 2023.

The Form SAB 50-05 must be signed by the designated Applicant Representative and must be received by the Office of Public School Construction prior to 11:59 p.m. on July 25, 2023. The form may be submitted electronically via OPSC Online or via email to

OPSCApplicationReviewTeam@dgs.ca.gov. OPSC will continue to accept hard copy versions that are mailed or hand delivered to the Office of Public School Construction at 707 Third Street, 4th Floor, West Sacramento, CA 95605.

The Applicant shall ensure that it is in compliance with all applicable laws, regulations and certifications it made on the program forms.

The Applicant is required to submit a signed Grant Agreement pursuant to School Facility Program Regulation Section 1859.90.4 for the project requirements prior to or concurrent with a request for the release of funds.

The Applicant is responsible for ensuring that the project is compliant with Prevailing Wage Monitoring and/or Labor Compliance Program at the time construction contracts are executed and/or construction commenced.

The Applicant previously received \$2,565,480.00 for advance design costs.

### April 26, 2023

### Charter School Facilities Program Rehabilitation - Adjusted Grant Approval

			APPLICANT DATA						
Applicant:	St. Hope Put	olic Schools	PTN:		67439-342				
Application No:	54/67439-00	-007	County:		Sacramento				
School Name:	St. Hope Pub Elementary	blic School 7	District:	······		d			
		Н	ISTORY OF PROJECT FU	NDIN	IG				
	Fund Code	Proposition			Previously Authorized		Authorized This Action	State Apportionment This Action	
State Share									
CSFP Rehab/Add. Grant	951-540	51		\$	6,700,840.70	\$	(6,700,840.70) \$		
CSFP Rehab/Add. Grant	051-540	51			561,060.30		6,700,840.70 \$	6,700,840.70	
Applicant Share									
CSFA Lease Amount	951-544	51			6700840.70		(6,700,840.70)		
CSFA Lease Amount	051-544	51			561,060.30		6,700,840.70	6,700,840.70	
Total				\$	14,523,802.00	\$	0.00 \$	13,401,681.40	
Funding Source:	Proposition	51 Bonds/2016-N	ov.			-			
APPLIC	ATION DATA				PROGRAM GR	AN'	Γ ΔΑΤΑ		
Type of Project:		Elementary School	Base Grant				\$	5,849,200.00	
Toilet Square Feet:		1,451	Urban/Impacted Site				\$	1,237,225.00	
Other Square Feet:		22,378	Accessibility/Fire Code				\$	175,476.00	
Number of Classrooms:		16	Total State Share (50%)					7,261,901.00	
Recommended Acres:		11.8	Applicant Share (50%)					7,261,901.00	
Existing Acres:		4.9	Total Project Cost				\$	14,523,802.00	

### **STIPULATED TERMS & NEXT STEPS**

Pursuant to the Board's action on April 26, 2023, the Applicant is required to submit a complete Fund Release Authorization (Form SAB 50-05) on or before July 25, 2023; otherwise, the apportionment will be rescinded without further Board action and will receive a new Unfunded Approval date of July 25, 2023.

The Form SAB 50-05 must be signed by the designated Applicant Representative and must be received by the Office of Public School Construction prior to 11:59 p.m. on July 25, 2023. The form may be submitted electronically via OPSC Online or via email to

OPSCApplicationReviewTeam@dgs.ca.gov. OPSC will continue to accept hard copy versions that are mailed or hand delivered to the Office of Public School Construction at 707 Third Street, 4th Floor, West Sacramento, CA 95605.

The Applicant shall ensure that it is in compliance with all applicable laws, regulations and certifications it made on the program forms.

The Applicant is required to submit a signed Grant Agreement pursuant to School Facility Program Regulation Section 1859.90.4 for the project requirements prior to or concurrent with a request for the release of funds.

The Applicant is responsible for ensuring that the project is compliant with Prevailing Wage Monitoring and/or Labor Compliance Program at the time construction contracts are executed and/or construction commenced.

The Base Grant was capped at the new construction capacity of the project as required by School Facility Program Regulation Section 1859.163.5.

The Applicant previously received \$1,122,120.60 for advance design costs.

April 26, 2023

Charter School Facilities Program New Construction - Adjusted Grant Approval

			APPLICANT DATA						
Applicant:	St. Hope Pub	lic Schools	PTN:		67439-343				
Application No:	54/67439-00-	008	County:		Sacramento				
School Name:	St. Hope Public School 7		District:			Sad	cramento City Unified	b	
	Elementary		Filing Basis:			Dis	trict Wide		
		HI	STORY OF PROJECT FUI	NDIN	IG				
								State	
	Fund	Proposition			Previously		Authorized	Apportionment	
	Code				Authorized		This Action	This Action	
State Share									
CSFP NC/Add. Grant	951-540	51		\$	6,082,527.20	\$	(6,082,527.20)		
CSFP NC/Add. Grant	051-540	51			695,626.80		6,082,527.20 \$	6,082,527.20	
Applicant Share									
CSFA Lease Amount	951-544	51			\$6,082,527.20		(6,082,527.20)		
CSFA Lease Amount	051-544	51			695,626.80		6,082,527.20	6,082,527.20	
Total				\$	13,556,308.00	\$	0.00 \$	12,165,054.40	
Funding Source:	Proposition !	51 Bonds/2016-N	ov.	_					
APPLIC	ATION DATA				PROGRAM GR	AN	T DATA		
Type of Project:		High School	Base Grant				\$	5,483,625.00	
Pupils Assigned:		<b>K-6</b> 375	Service Ste				\$	768,245.00	
Number of Classrooms:		15	Off-Site				\$	173,178.00	
Addition to Existing Site:		Yes	Utilities				\$	254,856.00	
Recommended Acres:		11.8	Fire Alarm				\$	6,375.00	
Master Plan Acres		15	Automatic Sprinkler				\$	91,875.00	
Proposed Acres:			Total State Share (50%)					6,778,154.00	
Existing Acres:		4.9	Applicant Share (50%)					6,778,154.00	
			Total Project Cost				\$	13,556,308.00	

Pursuant to the Board's action on April 26, 2023, the Applicant is required to submit a complete Fund Release Authorization (Form SAB 50-05) on or before July 25, 2023; otherwise, the apportionment will be rescinded without further Board action and will receive a new Unfunded Approval date of July 25, 2023.

The Form SAB 50-05 must be signed by the designated Applicant Representative and must be received by the Office of Public School Construction prior to 11:59 p.m. on July 25, 2023. The form may be submitted electronically via OPSC Online or via email to

OPSCApplicationReviewTeam@dgs.ca.gov. OPSC will continue to accept hard copy versions that are mailed or hand delivered to the Office of Public School Construction at 707 Third Street, 4th Floor, West Sacramento, CA 95605.

The Applicant shall ensure that it is in compliance with all applicable laws, regulations and certifications it made on the program forms.

The Applicant is required to submit a signed Grant Agreement pursuant to School Facility Program Regulation Section 1859.90.4 for the project requirements prior to or concurrent with a request for the release of funds.

The Applicant is responsible for ensuring that the project is compliant with Prevailing Wage Monitoring and/or Labor Compliance Program at the time construction contracts are executed and/or construction commenced.

The Applicant previously received \$1,391,253.60 for advance design costs.

# REPORT OF THE EXECUTIVE OFFICER State Allocation Board Meeting, April 26, 2023

# SCHOOL FACILITY PROGRAM UNFUNDED APPROVALS

(Lack of AB 55 Loans)

# PURPOSE OF REPORT

To present to the State Allocation Board (Board) a list of School Facility Program (SFP) applications for unfunded approval.

# **DESCRIPTION**

At the February 2022 Board meeting, the Board elected to provide an increase adjustment of 15.80 percent to SFP projects for calendar year 2022. The projects listed on the Attachment reflect the Board's action of the adoption of the 15.80 percent increase based on the RS Means Construction Cost Index. In addition, the project applications represent SFP New Construction, Modernization, Charter School and Overcrowding Relief Grant projects in date order of a complete application being received by the Office of Public School Construction (OPSC).

# <u>AUTHORITY</u>

SFP Regulation Section 1859.2 defines an Unfunded List (Lack of AB 55 Loans) as an information list of unfunded projects that was created due to the State's inability to provide interim financing from the Pooled Money Investment Account (AB 55 loans) to fund school construction projects as declared in the Department of Finance Budget Letter #33 issued on December 18, 2008.

SFP Regulation Section 1859.95 states:

"When the Board has no funds to apportion ..., the Board will also accept and process applications for apportionment for purposes of developing an Unfunded List based on the date the application is ready for Apportionment, with the exception of New Construction funding applications that utilize eligibility generated by the Alternative Enrollment Projection.

An application for funding included on an Unfunded List is eligible for reimbursement subject to adjustments in the New Construction Grants amount pursuant to Section 1859.77."

# BACKGROUND

At the March 11, 2009 SAB meeting, the Board requested that Staff continue to process applications to the Board for unfunded approval, up to the bonding authority. The Attachment reflects applications being presented for unfunded approval, including SFP modernization and new construction projects in date order of a complete application being received by the OPSC. The list also includes health and safety facility hardship applications for funding that have been processed and are ready for approval regardless of received date. The unfunded approval of the applications as reflected on the Attachment does not constitute a guarantee of future funding.

# RECOMMENDATIONS

- 1. Approve the SFP application(s) as presented on the Attachment.
- 2. Provide that these unfunded approvals do not constitute a guarantee of future funding.

#### ATTACHMENT UNFUNDED APPROVALS (Lack of AB 55 Loans) State Allocation Board Meeting, April 26, 2023

County	District	School Site	Application Number	Received Date	Grant Amount
SAN DIEGO	SAN DIEGO UNIFIED	ALBERT EINSTEIN CHARTER ELEMENTARY	54/68338-00-007	1/20/2023	\$15,125,975.90

Program	Amount (in Dollars)
Charter	\$15,125,975.90
Total	\$15,125,975.90

### Charter School Facilities Program Rehabilitation - Adjusted Grant Approval

			APPLICANT DATA					
Applicant:	San Diego Ur	nified	PTN:	68338-1536, 1565, 1696				
Application No:	54/68338-00-007		County:		San Diego			
School Name:		Albert Einstein Charter District:			San	Diego City Unified		
	Elementary							
		I	HISTORY OF PROJECT F	JNDING				
				Preliminary			Unfunded	
	Fund	Proposition	Preliminary	Apportionment		Authorized	Approval	
	Code		Apportionment	This Action		This Action	This Action	
State Share								
CSFP Rehab/Add. Grant	951-540	51	<b>\$</b> 11,742,390.9	0 \$ (11,742,390.90	)\$	15,125,975.90 <b>\$</b>	15,125,975.90	
CSFP Rehab/Add. Grant	051-540	51	1,304,710.1	0 (1,304,710.10	)	1,304,710.10		
Applicant Share								
Cash Contribution			13,047,101.0	0 (13,047,101.00	)	16,430,686.00		
Total			\$ 26,094,202.0	0 \$ (26,094,202.00	) \$	32,861,372.00 \$	15,125,975.90	
Funding Source:	Proposition 5	1 Bonds/2016-Nov						
APPLIC	ATION DATA			PROGRAM G	RAN <sup>-</sup>	Γ DATA		
Type of Project:	E	Elementary Schoo	Base Grant			\$	14,384,700.00	
Other Square Feet:		62,660	Urban Security				3,115,726.00	
Toilet Square Feet:		2,501	Access/Fire Code 3%				431,541.00	
Number of Classrooms:		36	Elevator				135,493.00	
Recommended Acres:		11.7	Total State Share (50%	)			18,067,460.00	
Existing Acres:		4.68	Off-Set for 57/68338-00	-085			(1,636,774.00)	
			Adjusted State Grant (	50%)			16,430,686.00	
			Applicant Share (50%)				16,430,686.00	
			Total Project Cost			\$	32,861,372.00	

### **STIPULATED TERMS & NEXT STEPS**

This application is placed on the Unfunded List (Lack of AB 55 Loans) pursuant to the Board's action on March 11, 2009. This approval does not constitute a guarantee or commitment of future state funding.

The Applicant shall ensure that it is in compliance with all applicable laws, regulations and certifications it made on the program forms.

The Applicant is responsible for ensuring that the project is compliant with Prevailing Wage Monitoring and/or Labor Compliance Program requirements at the time construction contracts are executed and/or construction commenced.

The Applicant is required to submit a signed Grant Agreement pursuant to School Facility Program Regulation Section 1859.90.4 for the project prior to or concurrent with a request for the release of funds.

The Applicant previously received \$1,304,710.10 for advance design costs.

The Base Grant was capped at the new construction capacity of the project as required by School Facility Program Regulation Section 1859.163.5.

This approval is pending a current financial soundness determination by the California School Finance Authority at their next regularly scheduled board meeting.

New Construction	- Amended	Preliminary	Apportionment
------------------	-----------	-------------	---------------

			APPLI	CANT DATA				
Applicant:	Libertas College Prep 54/64733-00-102		PTN: County:		64733-5475			
Application No:					Los Angeles			
School Name:	-		st:	Los A	Angeles Unified			
			Filing Basis:		District Wide			
		HISTO	ry of f	PROJECT FUNDING				
								Remaining
			Pre	eviously Authorized				Preliminary
	Fund	Proposition	Preliminary		Authorized			Apportionment
	Code			Apportionment		This Action		This Action
State Share								
CSFP Grant	957-540	1D	\$	12,551,498.80	\$	(12,551,498.80)		
CSFP Grant	057-540	1D		448,501.20			\$	448,501.20
Applicant Share								
CSFA Lease Amount	957-540	1D		12,551,498.80		(12,551,498.80)		
CSFA Lease Amount	057-540	1D		448,501.20				448,501.20
Total			\$	26,000,000.00	\$	(25,102,997.60)	\$	897,002.40
Funding Source:	Proposition 1	1D Bonds/2006-N	ov.		-			
APPLICATION DATA			PROGRAM GRANT DATA					
Type of Project:		Middle School	Ba	se Grant		\$		448,501.20
Pupils Assigned:		<b>K-6</b> 200	То	tal State Share (50%)		\$		448,501.20
		<b>7-8</b> 160	Ар	plicant Share (50%)		\$		448,501.20
		9-12	То	tal Project Cost		\$		897,002.40
Number of Classrooms:		15						
Addition to an Existing S	Site:	No						
Recommended Acres:		10						
Master Plan Acres								
Proposed Acres:		3						
Existing Acres:								

### **STIPULATED TERMS & NEXT STEPS**

The Applicant indicated it will not meet its May 23, 2023 deadline to convert the project to a FCSA. The deadline includes the one-time, one-year deadline extension.

This item returns \$25,102,997.60 in unreleased authority reserved for this project to the Charter School Facilities Program.

The remaining \$897,002.40, reflected above as the Remaining Preliminary Apportionment This Action, was previously released to the Applicant for advance design costs. This remaining amount is subject to a close out review and will be rescinded or reduced to costs incurred at a future State Allocation Board meeting.

# SCHOOL DISTRICT DATA

Application Number: <u>51/75432-00-001</u> County: <u>Santa Cruz</u> Financial Hardship: <u>No</u> School District: <u>Scotts Valley Unified</u> School Name: <u>Scotts Valley Middle</u>

### PURPOSE OF REPORT

To recommend accounting revisions to close out a completed project.

### **DESCRIPTION**

A review of expenditures reported by the District has been made in accordance with School Facility Program (SFP) Regulation Section 1859.106 and the revisions indicated are necessary to close out this completed project.

A review of expenditures reported by the District indicates that per SFP Regulation Sections 1859.74 and 1859.106, the District was over-funded for site acquisition, hazardous waste, and Department of Toxic Substances Control (DTSC) costs in the amount of \$48,279.00. The District has concurred with the findings and agrees to return the State funds in the amount of \$48,279.00.

# **Detail of Final Cost & Financing**

Budget Item	Currently Approved	Required Change	Revised Approval
DTSC Fees	\$386.00	\$(386.00)	-
Facility Hardship Replacement Other	1,342,978.00	-	\$1,342,978.00
Hazardous Waste Removal	17,558.00	(17,558.00)	-
NC Site Acquisition Appraised/Actual	30,335.00	(30,335.00)	-
Off Site	399.00	-	399.00
Service Site Development	60,112.00	-	60,112.00
Utilities	43,197.00	-	43,197.00
Total State Apportionment	\$1,494,965.00	\$(48,279.00)	\$1,446,686.00

Financing	Currently Approved	Required Change	Revised Approval
State (SFP)	\$1,494,965.00	\$(48,279.00)	\$1,446,686.00
District Contribution	1,494,965.00	(48,279.00)	1,446,686.00
Total Project Costs	\$2,989,930.00	\$(96,558.00)	\$2,893,372.00

### **RECOMMENDATIONS**

- 1. Approve a decrease of \$96,558.00 in the total project cost from \$2,989,930.00 to \$2,893,372.00.
- 2. Approve a decrease of \$48,279.00 in the State Apportionment [Bonds/2006-Nov; 057-505] from \$1,494,965.00 to \$1,446,686.00.
- 3. Approve a decrease of \$48,279.00 in the District Contribution from \$1,494,965.00 to \$1,446,686.00.
- 4. Require the District to return State funds in the amount of \$48,279.00. STATE ALLOCATION BOARD
- APPROVAL \* \* \*
- April 26, 2023

# REPORT OF THE EXECUTIVE OFFICER State Allocation Board Meeting, April 26, 2023

# CHARTER SCHOOL REQUEST TO HOLD TITLE TO PROJECT FACILITIES

# PURPOSE OF REPORT

To present Magnolia Science Academy 5's (Charter School) request to hold title to facilities related to the Charter School Facilities Program (CSFP) new construction project, Office of Public School Construction (OPSC) application number 54/64733-00-104.

# DESCRIPTION

In order for a charter school to hold title to the project facilities, it must submit a written request and the State Allocation Board (Board) must determine that the request contains all the necessary information required by law, including why title is not held by either the school district or a local governmental entity.

# **AUTHORITY**

Education Code (EC) Section 17078.63(a)(3)(A) lists the following as an option an applicant can submit regarding title to the facilities:

"A request that the charter school be authorized to hold fee simple title to the subject property in trust for the benefit of the state public school system, on which a lien shall be recorded in favor of the board for the total amount of funds allocated pursuant to this article, including any loan received in lieu of a local matching share pursuant to Section 17078.57. The charter school shall include with the request a statement outlining the reasons why ownership of the project facilities is not vested with an entity set forth in paragraph (1) or (2) (the school district or local governmental entity). Prior to releasing any project funds, the board shall make findings that the applicant has submitted all of the information required by this paragraph."

EC Section 17078.63(a)(3)(B) provides for the following additional security requirements when a charter school holds title:

"The following shall be recorded in the chain of title for the property:

- i. A restrictive covenant specifying that the facility shall be used only for public school purposes as authorized in the California Constitution and statute.
- ii. A remainder interest to the school district in which the facility is physically located or, if the school district disclaims the interest to the facility, to the board. The remainder interest shall be triggered when the facility is no longer needed for charter school purposes and shall then be subject to paragraphs (2) to (6), inclusive, of subdivision (b) of section 17078.62

(reverting to a successor charter school, then the local school district or the board in the event the district disclaims interest.)"

School Facility Program (SFP) Regulation Section 1859.172(a)(3) provides for the following certification requirement:

"A written request that the charter school be authorized to hold fee simple title to the subject property signed by an authorized charter school representative pursuant to all of requirements set forth in the Education Code Section 17078.63(a)(3). The written request must include a statement justifying the reasons why ownership is not vested with an entity described in (a)(1) and why ownership will not be vested with an entity described in (a)(2). The written request must also include the statement: I certify, as the charter school representative, that the information reported in this document is true and correct."

# BACKGROUND

Prior to 2010, title to CSFP project facilities was required to be held by the school district in which the project was physically located. The passage of Senate Bill 592 allowed for title to be held by the school district in which the project was located, the charter school, or a local governmental entity. The charter school must submit a written request and the Board must determine that the request contains all the necessary information required by law, including why title is not held by either the school district or a local governmental entity.

Additional security provisions required when a charter school holds title include the following:

- A lien on the property on behalf of the Board
- A restrictive covenant requiring that the facilities be used for public school purposes
- A remainder interest reverting to the local school district or the Board in the event the district disclaims the interest

The Charter School has not requested advance funding or submitted a conversion application as the title issue must be resolved prior to the receipt of any funds.

# **STAFF ANALYSIS / STATEMENTS**

The Charter School submitted a written request to hold title, signed by the authorized charter school representative. The request includes justifications as to why ownership was not vested in the local school district, or local government entity, and the request includes the required certification statement.

The Charter School's request to hold title is included as Attachment A and contains all the information required by the EC and SFP Regulation. Board approval of this request is contingent upon all the security provisions being applied, as required by the EC. If the Charter School does not allow for the recording of the lien, restrictive covenant, or remainder interest, staff will present an item to a future Board meeting recommending revocation of the original finding.

#### **RECOMMENDATIONS**

- 1. Make a finding that the Charter School has met all the requirements of EC Section 17078.63(a)(3)(A).
- 2. Direct staff to present an item recommending revocation of this Board finding should the Charter School fail to implement all the security provisions set forth in the EC Section 17078.63(a)(3)(B).



March 15, 2023

Ms. Barbara Kampmeinert Supervisor, Policy and Special Projects Office of Public School Construction 707 3<sup>rd</sup> Street West Sacramento, CA 95605

#### RE: Request to Hold Title -- Magnolia Science Academy 5 (MSA5) (OPSC Application Number 54/64733-00-104)

Dear Ms. Kampmeinert:

Magnolia Public Schools ("MPS"), on behalf of its Magnolia Science Academy-5 ("MSA-5") in Reseda, requests that, in accordance with Education Code ("EC") Section 17078.63(a)(3)(A), MPS hold title to the proposed school site property located at 7111 Winnetka Ave, Winnetka, CA 91306. MSA-5 received an award under the Charter School Facility Program ("CSFP") to acquire and build a new campus for MSA-5 (OPSC Application Number 54/64733-00-104). MSA-5 is located within the Los Angeles Unified School District ("LAUSD").

EC Section 17078.63(a)(3)(A) provides that "[t]he charter school shall include with the request a statement outlining the reasons why ownership of the project facilities is not vested with an entity set forth in paragraph (1) or (2) (the school district or local governmental entity)."

The reasons why ownership of the project facilities is not vested in the school district, in this case LAUSD is as follows:

- 1. MSA-5 is authorized by the Los Angeles County of Education and not by LAUSD.
- 2. Even with the substantial CSFP award, MPS anticipates having to contribute its own equity to supplement any funding gaps, perhaps up to 2 to 3 million dollars. MPS is not receiving any supplemental funding (aka augmentation grants) for this project. Consequently, LAUSD has no involvement or interest in this project.
- 3. Due to the sizable equity that MPS may have to contribute to fill in any funding gap, the MPS Board will require that MPS hold title to the property.

The reason why ownership of the project facilities is not vested in the City of Los Angeles is as follows:

1. MPS feels strongly that asking the City of Los Angeles to hold title will be a time consuming process that will inhibit its ability to access site acquisition funds from the State of California and complete this project in a timely manner.

I certify, as the charter school representative, that the information reported in this document is true and correct.

Sincerely,

albredo Hedralcava

Alfredo Rubalcava Chief Executive Officer and Superintendent

#### SCHOOL DISTRICT DATA

School District:East Side Union HighCoCharter School:The Foundation for HispanicSoEducationApplication Number(s):54/69427-00-005 and 006

County: <u>Santa Clara</u> School Name: <u>Luis Valdez Leadership Academy</u>

#### PURPOSE OF REPORT

To present a Charter School Facilities Program (CSFP) Preliminary Charter School Apportionment for rescission.

#### DESCRIPTION

The CSFP permits a charter school or school district filing on behalf of a charter to apply for a Preliminary Charter School Apportionment for new construction projects and rehabilitation of district owned existing facilities that are at least 15 years old. The Preliminary Charter School Apportionment for a CSFP project must be converted within a four-year period to an adjusted grant apportionment meeting all School Facility Program (SFP) criteria, unless a single one-year extension is granted. This item rescinds two CSFP Preliminary Charter School Apportionments.

#### <u>AUTHORITY</u>

See Attachment A.

#### BACKGROUND

The Foundation for Hispanic Education (Charter School) received unfunded approvals for Preliminary Charter School Apportionments for its combination rehabilitation and new construction project at the February 28, 2018, State Allocation Board meeting. The project was located on a site owned by the East Side Union High School District. The Charter School's deadline to convert to an adjusted grant apportionment was February 28, 2023, which included the eligible one-time, one-year extension. On February 27, 2023, the Charter School indicated in an email (Attachment B) that it would not be submitting conversion applications due to not having final California Department of Education and Division of State Architect plan approvals.

#### STAFF ANALYSIS/STATEMENTS

No funds were released to the Charter School. The entire amounts of the Preliminary Charter School Apportionments will be unencumbered in the Charter School Facilities Account and may be used for charter school purposes.

Application No.	State Share Unfunded Amount	CSFP Lease Unfunded Amount	Total	Bond Fund
54/69427-00-005	\$15,525,688.00	\$15,525,688.00	\$31,051,376.00	51
54/69427-00-006	\$274,297.00	\$274,297.00	\$548,594.00	51
Total	\$15,799,985.00	\$15,799,985.00	\$31,599,970.00	51

#### RECOMMENDATIONS

- 1. Rescind the SFP unfunded State Share and CSFP Lease amounts for application number 54/69427-00-005 for a total of \$31,051,376.00 [Proposition 51 Bonds/2016-Nov.].
- 2. Rescind the SFP unfunded State Share and CSFP Lease amounts for application number 54/69427-00-006 for a total of \$548,594.00 [Proposition 51 Bonds/2016-Nov.].

#### AUTHORITY

School Facility Program Regulation Section 1859.107. Amending and Withdrawal of Applications.

A funding application that received an apportionment under Chapter 12 or Chapter 12.5 may not be rescinded and re-approved under the provisions of any amended law or administrative regulation unless specifically authorized by other applicable law.

A funding application, with the exception of funding applications identified in Subsection (a) below, that has received an approval pursuant to Section 1859.95, but has not received an apportionment, may receive an adjustment as allowed under Sections 1859.71, 1859.71.2(c). 1859.78.4(b) or 1859.78 at the time the apportionment is made. If the adjustment is a result of Sections 1859.71.2(c) or 1859.78.4(b), the district must submit an amended Form SAB 50-04. The amended application shall retain its OPSC processing date. No other adjustments may be made, including those resulting from changes to the regulations prior to final funding by the SAB. As an alternative, the application may be withdrawn and resubmitted for SAB approval under the provisions of any amended or new regulation that becomes effective prior to the apportionment for the project. The district must first request from the OPSC that the application be withdrawn and removed from the Unfunded List. The district may then resubmit the application to the OPSC under the provisions of the amended or new regulation once it is effective. The resubmitted application will receive a new processing date by the OPSC. School districts that have already received a site apportionment under Section 1859.81.1(a) may withdraw the application and file as an environmental hardship pursuant to Section 1859.75.1 without forfeiting their original site apportionment, provided that the new application does not exceed the amount already apportioned.

A funding application, with the exception of funding applications identified in Subsection (a) below, submitted to the OPSC that has not received an approval will receive funding under the provisions of the regulations that were in effect when the application was submitted to the OPSC and any funding adjustment authorized by Sections 1859.71.2(c) or 1859.78.4(b). If the funding adjustment is a result of Sections 1859.71.2(c) or 1859.78.4(b), the district must submit an amended Form SAB 50-04. The amended application shall retain its OPSC processing date. At the option of the district, a funding application submitted to the OPSC that has not received an approval may be withdrawn and resubmitted for SAB approval under the provisions of any amended or new regulation once it is effective. The district must request that the application be withdrawn and removed from the OPSC workload list.

The resubmitted application will receive a new processing date by the OPSC.

At the option of the district, an Approved Application for Career Technical Education Facilities Project Funding submitted to OPSC prior to January 1, 2012 may be resubmitted for the purpose of requesting the funding as prescribed in Section 1859.71.6 or Section 1859.77.4, as applicable. To request that funding, the district must submit an amended Form SAB 50-10 at least 90 days prior to requesting an Apportionment pursuant to Section 1859.90.1 or 1859.90.2 or receiving an Apportionment pursuant to Section 1859.195. The amended application shall retain its original OPSC processing date.

(a) A district that submitted an Approved Application request for either a Modernization Adjusted Grant or a Separate Design Apportionment for a modernization project pursuant to Section 1859.81.1 that meets the criteria in (1) and (2) below must submit a new Form SAB 50-04 that meets the criteria in Subsections (b) or (c) no later than 60 calendar days after the effective date (September 16, 2002) of this Subsection:

(1) The Approved Application was received by the OPSC after April 29, 2002 but no later than the date this Subsection becomes effective (September 16, 2002).

(2) The Approved Application has not received an approval or has received an approval pursuant to Section 1859.95, but has not received an apportionment.

(b) The new Form SAB 50-04 identifies the same number of pupils assigned to the original project or a lesser amount that is not less than 37.5 percent of the pupils originally assigned to the project (round up). In this case, the district will be required to contribute additional funds to the project to meet the 40 percent district contribution required pursuant to Section 1859.79(b). If the project was approved as a financial hardship project under the provisions of Section 1859.81, the project shall maintain its financial hardship status, however, the district will be subject to a financial review pursuant to Section 1859.81(a) to determine if there are

additional district funds available for the project.

(c) The new Form SAB 50-04 identifies a lesser number of pupils assigned to the project that does not exceed an amount determined by multiplying the pupils assigned to the original project by 37.5 percent (round down). In this case, the district will not be required to contribute additional funds to the project to meet the 40 percent district contribution required pursuant to Section 1859.79(b).

(d) If a new Form SAB 50-04 is submitted under the provisions of subsection (b), the Architect of Record or Design Professional certification made on the original Form SAB 50-04 will be accepted as satisfying the requirements of the new Form SAB 50-04.

(e) Any Approved Application request that meets the requirements of Subsection (a) will be withdrawn 60 calendar days after the date Subsection (a) becomes effective (September 16, 2002) if the district does not submit a new Form SAB 50-04 conforming to either Subsections (b) or (c).

Any application for eligibility determination that has received an approval may be amended to comply with provisions of an amended or new regulation once it is effective. The amended application will receive a new processing date by the OPSC.

Any application for eligibility determination that has not received an approval may be amended at any time to conform to an amended or new regulation. The application shall retain its OPSC processing date.

Any application for new construction eligibility determination that has received an approval must be amended to conform to Regulation Section 1859.51(I) prior to submittal of Form SAB 50-04.

Any application for new construction eligibility determination that has not received an approval must be amended to conform to Form SAB 50-02 and Form SAB 50-03 prior to submittal of Form SAB 50-04.

Any application for modernization eligibility determination that has received an approval must be amended to conform to Regulation Section 1859.61(g) prior to submittal of Form SAB 50-04.

Any application for modernization eligibility determination that has not received an approval must be amended to conform to Form SAB 50-03 prior to submittal of Form SAB 50-04.

Districts that have received an approval of eligibility on a HSAA or Super HSAA are not required to re-establish eligibility under the provisions of Section 1859.41(a).

Districts that have requested eligibility determination on a HSAA or Super HSAA that have not received an approval must comply with the provisions of Section 1859.41(a) prior to submittal of Form SAB 50-04. The amended eligibility application shall retain its original OPSC processing date.

A district that has received an approval of its eligibility determination on a district-wide, HSAA or Super HSAA basis, but received no New Construction Grant(s), may re-file on another eligibility determination basis provided it withdraws all previously submitted Form SAB 50-04 requests for New Construction Grant(s), including those on the Unfunded List.

Note: Authority cited: Sections 17070.35 and 17078.72(I), Education Code. Reference: Sections 17070.35, 17070.63, 17074.15, 17074.16 and 17074.56, Education Code.

Section 1859.167.2. Preliminary Apportionment Rescissions.

(a) For projects apportioned on or before February 23, 2005 that are rescinded by the Board for purposes other than those outlined in Section 1859.166, the following will occur upon rescission:
(1) the SFP New Construction Eligibility will be increased for the pupils assigned to the Preliminary Charter School Application for the school district that physically contains the Charter School within its geographical boundaries.

(2) Those projects that have received an advanced release of funds as provided in Section 1859.164.2(a), shall be reduced to costs incurred and closed-out pursuant to Section 1859.106 with a corresponding SFP new construction baseline eligibility adjustment for the pupils assigned to the Preliminary Charter School Application.

(b) For projects apportioned on July 2, 2003 that are rescinded by the Board for purposes other than those outlined in Section 1859.166, the funds shall be returned to the program as follows: (1) A fund shall be established within the 2002 Charter School Facilities Account to be known as the Conversion Increase Fund. An amount equal to \$16,634,364 from Preliminary Charter School Apportionments rescinded on or before April 25, 2007 shall be transferred, on a one time basis, from the Unrestricted Charter School Fund to the Conversion Increase Fund established within that same account. The Conversion Increase Fund shall be used for the purposes outlined in Section 1859.167(b)(4).

(2) Funds available due to projects that rescind after April 25, 2007 shall be transferred to the Unrestricted Charter School Fund within the 2002 Charter School Facilities Account.

(c) For projects apportioned on February 23, 2005 that are rescinded by the Board for purposes other than those outlined in Section 1859.166, the funds shall be returned to the program as follows:

(1) A fund shall be established within the 2004 Charter School Facilities Account to be known as the Conversion Increase Fund. This fund shall be used for the purposes outlined in Section 1859.167(b)(4). This fund shall include all amounts from Preliminary Charter School Apportionments rescinded from the 2004 Charter School Facilities Account on or before April 25, 2007, plus the amounts initially reserved for the DTSC/Relocation Fund and the Hazardous Material/Waste Removal Fund established in Section 1859.163.3.

(2) Funds available due to project rescissions after April 25, 2007 including both the Preliminary Apportionment reservation and any amount available pursuant to subsection (c)(1) above that is not needed for a Final Charter School Apportionment, shall first be used to replenish the DTSC/Relocation Fund and the Hazardous Material/Waste Removal Fund until the cumulative deposits made back into the funds total the amount of funds initially reserved. Once these funds have been replenished, future rescinded amounts shall be returned to the Unrestricted Charter School Fund.

(d) The maximum amount available for each individual Final Charter School Apportionment from the 2002 and/or 2004 Conversion Increase Fund shall be equal to the ratio of the project's Preliminary Charter School Apportionment to the total value of preliminary charter school apportionments awarded on February 23, 2005, for those recipients eligible for these Conversion Increase Fund funds, multiplied by the sum of the amount of funds available for the Conversion Increase Fund in both the 2002 and 2004 Charter School Facilities Accounts.

(e) For projects apportioned after February 23, 2005 any rescinded amounts shall be transferred into the Unrestricted Charter School Fund in the appropriate Charter School Facilities Account. Projects shall be rescinded pursuant to the process described in subsection (a) above with the exception that any adjustments to the baseline eligibility shall be based on the ratio of the number of unhoused pupils pursuant to Section 1859.162.2 and the project capacity which generated the project funding to the eligible expenditures.

Any funds released are subject to the fifty percent local matching share requirement as required by Education Code Section 17078.54(d).

Note: Authority cited: Sections 17070.35 and 17078.64, Education Code. Reference: Section 17078.54, Education Code.



•

#### Hi Erin and Marnie,

We will not be submitting as we do not have the final CDE and DSA plan approvals at this time. Let us know if there is anything else we need to do in the meantime.

### SCHOOL FACILITY PROGRAM SUBSTANTIAL PROGRESS REDUCTION TO COSTS INCURRED

#### PURPOSE OF REPORT

To present School Facility Program (SFP) project apportionments to be reduced to eligible costs incurred.

#### DESCRIPTION

The SFP projects listed on the Attachment are Charter schools that received a preliminary apportionment or Adjusted Grant fund release. The Charter schools have either requested to have their projects reduced to costs incurred or have not met the substantial progress requirement or have indicated that they will be unable to move forward with the SFP projects listed on the Attachment. The Charter schools have requested that their apportionments be reduced to costs incurred to recognize eligible costs for the preliminary apportionment or Adjusted Grant.

#### **AUTHORITY**

Pursuant to Education Code Section 17076.10(b), sufficient evidence of substantial progress for the design, site and adjusted grant apportionments shall be due 18 months from the date any funds were released to the district. The SFP Regulation Section 1859.105 requires that when an apportionment is reduced to project costs incurred or rescinded, all State funds not used to finance eligible expenditures are to be returned to the State Allocation Board (SAB). The SFP Regulations also stipulate that interest earned on State funds, which is not used to finance eligible expenditures, is due to the SAB.

#### **RECOMMENDATIONS**

- 1. Find that the Charter schools are unable to meet the substantial progress requirements or indicated that they will be unable to move forward with the projects listed on the Attachment.
- 2. Reduce the funded apportionments to costs incurred for the projects listed on the Attachment.
- 3. Direct Staff to adjust the District baseline eligibility, according to the increases (identified in the "Pupils Returned to the District's Baseline" column) on the Attachment, once all funds due to the State have been received.

#### ATTACHMENT SCHOOL FACILITY PROGRAM SUBSTANTIAL PROGRESS REDUCTION TO COSTS INCURRED State Allocation Board Meeting, April 26, 2023

#### **Pupil Grant Adjustments**

#### Grant Adjustments

Type of Grant	District County Application Number	Type of Original Pupils Assigned to Apportionment	Assigned to	Number of Pupils Returned to the District's Baseline	State/FH Contribution	District Contribution	Interest	Amount of Eligible Expenditures	Reduction in Apportionment
Preliminary Apportionment	San Diego Unified School District* San Diego 54/68338-02-002	Na	Na	Na	\$ 303,612.20	\$ 0.00	\$ 0.00	\$ 205,109.73	\$ 98,502.47
Preliminary Apportionment	Oakland Unified School District** Alameda 54/61259-13-002	K-6 7-8	277 65	255 60	\$ 7,412,382.20	\$ 0.00	\$ 0.00	\$ 6,198,384.05	\$ 1,213,998.15

Total of Reduction in Apportionment:

\$ 1,312,500.62

\*Recognize that the Charter School has already returned State funds and the CSFA Lease in the amount of \$106,607.27. Require the Charter School to return the remaining CSFA Lease in amount of \$98,502.47 through a CSFA payment schedule.

\*\*Recognize that the Charter School has already returned State funds and the CSFA Lease in the amount of \$4,984,385.91. Require the Charter School to return the remaining CSFA Lease in amount of \$1,213,998.15.

# Facility Hardship / Rehabilitation Program

## FACILITY HARDSHIP / REHABILITATION PROGRAM

#### SCHOOL DISTRICT DATA

School District: <u>Santa Ana Unified</u> Application Number: <u>51/66670-00-002</u> Total District Enrollment: <u>44,102</u> County: <u>Orange</u> School Name: <u>Valley High</u> Project Grade Level: <u>9-12</u> Financial Hardship: <u>No</u>

#### TYPE OF REQUEST

State Allocation Board (Board) Apportionment for a School Facility Program (SFP) Seismic Mitigation Program (SMP) Replacement project.

Total Project Cost: \$1,359,780.00 Cost to the State: \$679,890.00

#### **DESCRIPTION**

#### DESCRIPTION OF HEALTH AND SAFETY THREAT

A report by KNA Structural Engineers, Inc., dated July 30, 2021, identifies several structural deficiencies in the Physical Education Building (Building 20) located at the Valley High School site. The report referenced material insufficiencies with the wall anchorage and wall support designs of the structure. All the material insufficiencies identified in this report render Building 20 at high risk of collapse in the event of seismic activity. Building 20 qualifies for the SMP and replacement funding based on the qualifying criteria in Education Code Section 17075.10 and SFP Regulation Section 1859.82.2. The replacement building area is being added to the existing Theater Building at the Valley High School.

#### SCOPE OF PROJECT

The scope of the project is the demolition of Building 20 and the construction of new square footage in the existing Theater Building at the Valley High School site.

#### STATUS OF SCHOOL SITE

The District has begun construction and anticipates completing construction of this project in late Spring of 2024.

### **QUALIFYING CRITERIA**

#### GOVERNMENT/STATE LEVEL CONCURRENCE

Building 20 was classified as a Most Vulnerable Category 2 Building type as defined in SFP regulations and has met qualifying criteria of the SMP. The Division of the State Architect (DSA) has approved the District for Phase One (Eligibility Evaluation) and Phase Two (Replacement Option Analysis) and provided final plan approval. These approvals enable the District to apply for funding from the Board.

Staff Supports the District's Request: Yes

#### SITE VISIT COMPLETED BY STAFF

Staff accepted detailed reports from industry specialists in lieu of a site visit.

#### <u>AUTHORITY</u>

See Attachment A

#### RECOMMENDATIONS

- 1. Approve the District's request for an Apportionment for replacement of Building 20 at the Valley High School Site, pursuant to SFP Regulation Section 1859.82.2(b) as shown on Attachment B.
- 2. Provide that the District's Modernization eligibility will be reset for Building 20 to the date of Apportionment for this project.

#### **AUTHORITY**

#### Seismic Mitigation Program – Replacement Projects

(as of August 31, 2020)

Education Code (EC) Section 17075.10(a) states:

A school district may apply for hardship assistance in cases of extraordinary circumstances. Extraordinary circumstances may include, but are not limited to, the need to repair, reconstruct, or replace the most vulnerable school facilities that are identified as a Category 2 building, as defined in the report submitted pursuant to Section 17317, determined by the department to pose an unacceptable risk of injury to its occupants in the event of a seismic event.

SFP Regulation Section 1859.82 states, "A school district may apply for Facility Hardship, including Seismic Mitigation, Program assistance in cases of extraordinary circumstances that have caused an imminent health and safety threat."

SFP Regulation Section 1859.82.2 states that "A school district is eligible for funding to repair, reconstruct, or replace the Most Vulnerable Category 2 Buildings which were originally constructed to be used as School Facilities and pose an unacceptable risk of injury to its occupants in the event of seismic activity. Program eligibility is determined by the Division of the State Architect while determination of grant funding is determined by the Board based on the following criteria.

Notwithstanding Sections 1859.93 and 1859.93.1, all applications for the seismic mitigation of the Most Vulnerable Category 2 Buildings shall be funded in the order of receipt of an Approved Application for funding. Any grants provided for the purpose of this section shall be provided as a new construction project and allocated on a 50 percent state share basis."

SFP Regulation Section 1859.82.2(a) states,

- (a) Seismic mitigation projects must meet all of the following requirements:
- (1) The construction contract was executed on or after May 20, 2006;

(2) The project funding provided shall be for the minimum work necessary to obtain DSA approval;

(3) The School Building is designed for occupancy by students and staff; and

(4) The DSA concurs with a report by a structural engineer, which identifies structural deficiencies that pose an unacceptable risk of injury to its occupants in a seismic event. The structural engineers report shall conform to the guidelines prepared by the DSA, in accordance with Education Code Section 17310.

If the unacceptable risk of injury is due to the presence of faulting, liquefaction or landslide, these hazards must be documented by a geological hazards report prepared by an engineering geologist in accordance with California Building Code, Part 2, Chapter 18, section 1803A and with concurrence of the California Geological Survey SFP Regulation Section 1859.82.2(b) states in part, "To qualify for replacement funding for School Buildings, the district must submit an Approved Application for funding and either (1) or (2) below:

(1) For School Buildings that are lost, destroyed, or unable to be repaired, ...

(2) For School Buildings with interior square footage to be mitigated ....."

Facility	Elementary	Middle School	High School
	School Pupils	Pupils	Pupils
Multi-Purpose (includes food service)	5.3 sq. ft. per	5.3 sq. ft. per	6.3 sq. ft. per
	pupil minimum	pupil minimum	pupil minimum
	4,000 sq. ft.	5,000 sq. ft.	8,200 sq. ft.
Toilet	3 sq. ft. per	4 sq. ft. per pupil	5 sq. ft. per pupil
	pupil minimum	minimum 300 sq.	minimum 300 sq.
	300 sq. ft.	ft.	ft.
Gymnasium (includes shower/locker area)	N/A	12.9 sq. ft. per pupil minimum 6,828 sq. ft. maximum 16,000 sq. ft.	15.3 sq. ft. per pupil minimum 8,380 sq. ft. maximum 18,000 sq. ft.
School Administration	3 sq. ft. per	3 sq. ft. per pupil	4 sq. ft. per pupil
	pupil minimum	minimum 600 sq.	minimum 800 sq.
	600 sq. ft.	ft.	ft.
Library/Media Center	2.3 sq. ft. per	3.3 sq. ft. per	4.3 sq. ft. per
	pupil plus 600	pupil plus 600 sq.	pupil plus 600 sq.
	sq. ft.,	ft.	ft.
	minimum 960	minimum 960 sq.	minimum 960 sq.
	sq. ft.	ft.	ft.
Kindergarten Classrooms (including Transitional Kindergarten)	1,350 sq. ft. for each replacement classroom.	NA	NA
Classrooms (1 <sup>st</sup> -12 <sup>th</sup> grade)	960 sq. ft. for	960 sq. ft. for	960 sq. ft. for
	each	each	each
	replacement	replacement	replacement
	classroom	classroom	classroom
Computer instructional support area, Industrial and Technology/Education Laboratory	960 sq. ft. for each replacement classroom.	960 sq. ft. for each replacement classroom.	960 sq. ft. for each replacement classroom.
Laboratory Classrooms (including science and consumer home economics. (Does not include Industrial and Technology/Education Laboratory)	1,300 sq. ft. for each replacement classroom.	1,300 sq. ft. for each replacement classroom.	1,300 sq. ft. for each replacement classroom.

Section 1859.61. Adjustments to the Modernization Baseline Eligibility.

(I) Adjusted upon Board receipt of the local school board resolution acknowledging that the buildings have been removed from K-12 classroom use, as follows:

(1) School Buildings and/or classrooms that receive replacement funding via the New Construction Grant or the Facility Hardship Square Footage Grant pursuant to Section 1859.82.1 or Section 1859.82.2.

(2) School Buildings and/or classrooms that were originally included in the district's baseline eligibility and were later demolished or removed from classroom use due to health and/or safety concerns that meet the requirements of Regulation Section 1859.82.1 or 1859.82.2 as verified by OPSC, except the district did not have the current enrollment to support the replacement and funding of those School Buildings and/or classrooms. School-Buildings and/or classrooms removed from K-12 classroom use that remain on the school site will be identified on a list published on OPSC's website.

For (I)(1) the building age shall be reset to the date of the Apportionment for the corresponding project. For (I)(2) the building shall be removed from the classroom inventory used to establish modernization eligibility at the site.

			APPLI	CAN	Γ DATA				
Applicant:	Santa A	na Unified				F	PTN:		66670 - 391
Application No:	51/6667	0-00-002				C	County:		Orange
School Name:	VALLEY	' HIGH				F	Filing Basis:		District-wide
		ŀ	IISTORY OF I	PRO	JECT FUNDING				
		Fund Code	Proposition		Previously Authorized		Authorized This Action		State Apportionment This Action
<u>State Share</u> Seismic Mitigation	Grant	051-505	51	\$		\$	679,890.00	\$	679,890.00
<u>Applicant Share</u> District Contributio	'n						679,890.00	_	
Total	Dronooi	ition Ed Dond	0/2016 Nov	\$	0.00	\$	1,359,780.00	\$	679,890.00
Funding Source: APPLICA	•	ition 51 Bond	S/2016-NOV.		PROCRA	MG	RANT DATA		
				Jak:				¢	679,890.00
Type of Project:		Figh School	•	•	Replacement (	Jthe	er	\$	679,890.00
	0.1	N	Total State		. ,				
Addition to Existing	-	No	Applicant S		. ,				679,890.00
Recommended Acr	'es:	55.2	Total Projec	t Co	st			\$	1,359,780.00
Existing Acres:		43.97							
Fac. Hardship Repl Toilet (sq. ft.):	acement	0.00							
Fac. Hardship Repl Other (sq.ft.):	acement	2,595.00							
		ST			<b>3 &amp; NEXT STEP</b>	S			

#### **STIPULATED TERMS & NEXT STEPS**

A valid Fund Release Authorization (Form SAB 50-05) must be signed by the designated District Representative and must be received by the Office of Public School Construction prior to 11:59 p.m. within 180 calendar days of SAB approval of the Apportionment for this project. The form may be submitted electronically via OPSC Online or via email to OPSCApplicationReviewTeam@dgs.ca.gov.

The Applicant shall ensure that it is in compliance with all applicable laws, regulations and certifications it made on the program forms.

The Applicant is required to submit a signed Grant Agreement for the project prior to or concurrent with a valid Fund Release Authorization (Form SAB 50-05). Failure to submit an executed Grant Agreement and valid Form SAB 50-05 prior to the deadline shall result in the Apportionment being rescinded without further board action.

The Applicant is responsible for ensuring that the project is compliant with Prevailing Wage Monitoring and/or Labor Compliance Program requirements at the time construction contracts are executed and/or construction commenced.

# **Unused Sites Program**

## UNUSED SITES

#### EXHIBIT/APPL. NO. 92/61655-00-000

Brentwood Union – Contra Costa County

#### PURPOSE OF REPORT

To present the District's request for the State Allocation Board (Board) to grant a refund of the 2021/22 Fiscal Year unused site assessment fee.

#### DESCRIPTION

The District was assessed an unused site fee of \$60,734 for the 2021/22 Fiscal Year at the November 28, 2022 Board meeting, and was scheduled to be deducted from the District's State School Fund Apportionment during the months of February through May 2023. The District recently submitted documentation indicating that this district is using the site for community purposes. Therefore, the District is eligible for a refund for the unused site assessment fee withheld for the 2021/22 Fiscal Year.

<u>Site</u>	<u>Year</u>	Annual Payment	<b>Recommendation</b>
Fourth Middle School	2021/22	\$60,734	Refund

#### **AUTHORITY**

Pursuant to Education Code (EC) Section 17219(e), nonuse payments shall not be required "for any year with respect to a schoolsite that for one-half or more of the number of days of that year has been utilized for any of the following purposes: (1) By the school district, or by any other governmental entity pursuant to agreement with the school district, for school purposes...."

#### BACKGROUND

As required by law, all school districts are required to report any unused school sites to the Board annually. The school districts self-certify requests for waivers and reduction of fees based on certain criteria outlined in EC Section 17219. EC Section 17219(e) allows for districts to receive a waiver if the site is used for public school purposes for at least one-half the fiscal year. The District recently submitted documentation certifying that the site is being used for community purposes.

#### STAFF ANALYSIS/STATEMENTS

The District has provided documentation to support its request.

#### RECOMMENDATION

Approve the District's request for a refund of the 2021/22 Fiscal Year unused site assessment fee in the amount of \$60,734 and notify the State Controller's Office to refund the Annual Payment.

## UNUSED SITES

#### EXHIBIT/APPL. NO. 92/73882-00-000

Cotati-Rohnert Park Unified – Sonoma County

#### PURPOSE OF REPORT

To present the District's request for the State Allocation Board (Board) to grant a refund of the 2021/22 Fiscal Year unused site assessment fee.

#### DESCRIPTION

The District was assessed an unused site fee of \$91,949 for the 2021/22 Fiscal Year at the November 28, 2022 Board meeting, and were scheduled to be deducted from the District's State School Fund Apportionment during the months of February through May 2023. The District recently submitted documentation indicating that this district is using the sites for community purposes. Therefore, the District is eligible for a refund for the unused site assessment fee withheld for the 2021/22 Fiscal Year.

<u>Site</u>	<u>Year</u>	Annual Payment	<b>Recommendation</b>
El Camino High	2021/22	\$9,863	Refund
Sequoia & Hayes Lot	2021/22	\$82,086	Refund

#### **AUTHORITY**

Pursuant to Education Code (EC) Section 17219(e), nonuse payments shall not be required "for any year with respect to a schoolsite that for one-half or more of the number of days of that year has been utilized for any of the following purposes: (1) By the school district, or by any other governmental entity pursuant to agreement with the school district, for school purposes...."

#### BACKGROUND

As required by law, all school districts are required to report any unused school sites to the Board annually. The school districts self-certify requests for waivers and reduction of fees based on certain criteria outlined in EC Section 17219. EC Section 17219(e) allows for districts to receive a waiver if the site is used for public school purposes for at least one-half the fiscal year. The District recently submitted documentation certifying that the site is being used for community purposes.

#### STAFF ANALYSIS/STATEMENTS

The District has provided documentation to support its request.

#### **RECOMMENDATION**

Approve the District's request for a refund of the 2021/22 Fiscal Year unused site assessment fee in the amount of \$91,949 and notify the State Controller's Office to refund the Annual Payment.

## UNUSED SITES

#### EXHIBIT/APPL. NO. 92/64840-00-000

Norwalk-La Mirada Unified – Los Angeles

#### County **PURPOSE OF REPORT**

To present the District's request for the State Allocation Board (Board) to grant a refund of the 2021/22 Fiscal Year unused site assessment fee.

#### DESCRIPTION

The District was assessed an unused site fee of \$321,125 for the 2021/22 Fiscal Year at the November 28, 2022 Board meeting, and were scheduled to be deducted from the District's State School Fund Apportionment during the months of February through May 2023. The District recently submitted documentation indicating that this district is leasing the sites for one half of the fiscal year. Therefore, the District is eligible for a refund for the unused site assessment fee withheld for the 2021/22 Fiscal Year.

<u>Site</u>	<u>Year</u>	<u>Annual Payment</u>	<b>Recommendation</b>
Hoxie Site	2021/22	\$109,599	Refund
Kling Elementary	2021/22	\$153,781	Refund
Rancho	2021/22	\$57,745	Refund

#### **AUTHORITY**

Pursuant to Education Code Section 17219(f), nonuse payments shall not be required for any year with respect to a schoolsite that was leased at least one-half of the days in that year in a manner that subjected the site to property taxes equal to the taxes that would have been paid if the site had been sold.

#### BACKGROUND

As required by law, all school districts are required to report any unused school sites to the Board annually. The school districts self-certify requests for waivers and reduction of fees based on certain criteria outlined in EC Section 17219. EC Section 17219(e) allows for districts to receive a waiver if the site is leased for at least one-half the fiscal year. The District recently submitted documentation certifying that the site is being leased for at least one-half of the fiscal year.

#### STAFF ANALYSIS/STATEMENTS

The District has provided documentation to support its request.

#### **RECOMMENDATION**

Approve the District's request for a refund of the 2021/22 Fiscal Year unused site assessment fee in the amount of \$321,125 and notify the State Controller's Office to refund the Annual Payment.

April 26, 2023

## UNUSED SITES

#### EXHIBIT/APPL. NO. 92/67215-00-000

Riverside Unified – Riverside County

#### PURPOSE OF REPORT

To present the District's request for the State Allocation Board (Board) to grant a refund of the 2021/22 Fiscal Year unused site assessment fee.

#### **DESCRIPTION**

The District was assessed an unused site fee totaling \$65,612 for the 2021/22 Fiscal Year at the November 28, 2022 Board meeting, and was deducted from the District's State School Fund Apportionment during the months of February through May in 2023. The District recently submitted documentation indicating that this district is using this site for school purposes. Therefore, the District is eligible for a refund for the unused site assessment fee withheld for the 2021/22 Fiscal Year.

<u>Site</u>	<u>Year</u>	<u>Annual Payment</u>	<b>Recommendation</b>
Gless Ranch Property	2021/22	\$65,612	Refund

#### **AUTHORITY**

Pursuant to Education Code (EC) Section 17223(a), "Whenever a school district has either begun to use an unused site or has sold that site within two years of the date the Controller, pursuant to Section 17222, has deducted a certified nonuse payment from the district's State School Fund apportionment, the State Allocation Board shall certify that fact to the Controller. The Controller shall then cease to withhold any additional payments and shall return to the district from the State School Site Utilization Fund the payments, without interest, which had been withheld for the particular site during the prior fiscal year ....."

#### BACKGROUND

As required by law, all school districts are required to report any unused school sites to the Board annually. The school districts self-certify requests for waivers and reduction of fees based on certain criteria outlined in EC Section 17219. EC Section 17223(a) allows for districts to receive a refund for sites that a district has begun to use or has sold during the previous fiscal year.

#### **STAFF ANALYSIS/STATEMENTS**

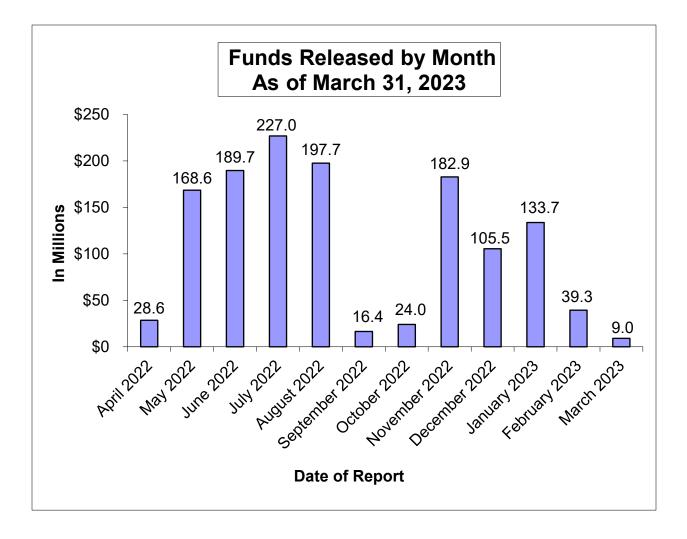
The District has provided documentation to support its request.

#### RECOMMENDATION

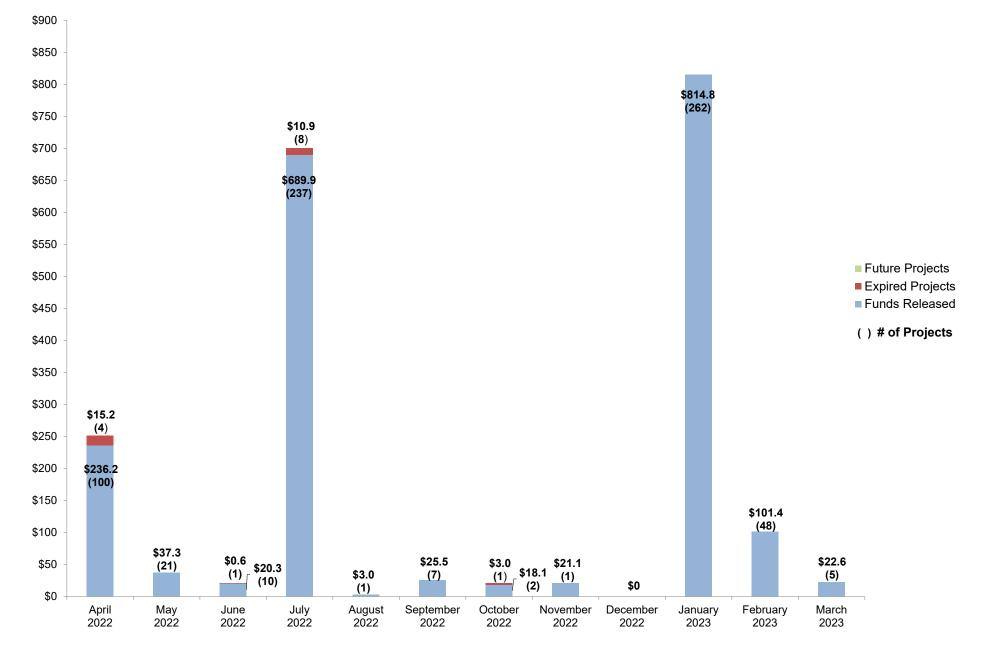
Approve the District's request for a refund of the 2021/22 Fiscal Year unused site assessment fee in the amount of \$65,612 and notify the State Controller's Office to refund the Annual Payment.

# **Financial Reports**

## STATUS OF FUND RELEASES



Status of School Facility Program Apportionments Set to Expire due to Time Limit on Fund Release, as of March 22, 2023 SAB (in millions of dollars)



#### SCHOOL FACILITY PROGRAM

Available Funds (in Millions) As of April 26, 2023

			A	B 181 - Leroy F. Gre	ene School Facilities Act of 1998				
Program	Original Bond Allocation	Remaining Authority as of March 22, 2023	Estimated Approvals for April 26, 2023	Special Items/PIF	Remaining Authority as of April 26, 2023 (excludes Unfunded Approvals)	Accumulated Unfunded Approvals as of March 22, 2023	Estimated Unfunded Approvals for April 26, 2023	Special Items/PIF	Remaining Authority as April 26, 2023 (include Unfunded Approvals)
General Fund FY 22/23	\$1,550.0	\$518.4			\$518.4				\$51
General Fund FY 23/24	2,060.5	2,060.5			2,060.50				2,060
General Fund FY 24/25	875.0	875.0		<b>*</b> 0.0	875.00	40.0	<b>40.0</b>	*0.0	875.
SUBTOTAL	\$4,485.5	\$3,453.9	\$0.0	\$0.0		\$0.0	\$0.0	\$0.0	) \$3,453
	-			Prop. 51 - \$7 I	Billion - November 2016				
Program	Original Bond Allocation	Remaining Bond Authority as of March 22, 2023	Estimated Approvals for April 26, 2023	Special Items/PIF	Remaining Bond Authority as of April 26, 2023 (excludes Unfunded Approvals)	Accumulated Unfunded Approvals as of March 22, 2023	Estimated Unfunded Approvals for April 26, 2023	Special Items/PIF	Remaining Bond Author as of April 26, 2023 (includes Unfunded Approvals)
New Construction	\$3,000.0	\$63.8	-\$16.1	-\$6.7	\$41.0	-\$6.8		\$6.7	\$4
Modernization	3,000.0	631.8	-74.4	-21.5	535.9	-33.1		21.5	52
Career Technical Education	500.0	14.0		-7.5	6.5	-9.4		7.5	j .
Charter School	500.0	328.8		-78.7	250.1	-297	\$28.2	78.7	6
General Fund FY 21/22	250.0	0.0			0.0				
SUBTOTAL	\$7,250.0	\$1,038.4	-\$90.5	-\$114.4	\$833.5	a -\$346.3	\$28.2	\$114.4	\$62
				Prop 1D \$7.3	Billion - November 2006				
				FTOP. 10 - \$7.0		1			Remaining Bond Author
Program	Original Bond Allocation	Remaining Bond Authority as of March 22, 2023	Estimated Approvals for April 26, 2023	Special Items/PIF	Remaining Bond Authority as of April 26, 2023 (excludes Unfunded Approvals)	Accumulated Unfunded Approvals as of March 22, 2023	Estimated Unfunded Approvals for April 26, 2023	Special Items/PIF	as of April 26, 2023 (includes Unfunded Approvals)
New Construction	\$1,900.0	\$0.1			\$0.1				\$
Seismic Repair		1.2			1.2				
Modernization	3,300.0	0.5			0.5				
Career Technical Education	500.0	0.2		-\$0.1	0.1	-\$0.2		\$0.1	
High Performance Schools	100.0	0.0			0.0				
Overcrowding Relief	1,000.0	6.6			6.6				
Charter School	500.0	173.6	\$0.3	-31.6	142.3	-172.8	\$25.1	31.6	2
Joint Use	57.5	в 0.0			0.0				
SUBTOTAL	\$7,357.5	\$182.2	\$0.3	-\$31.7	\$150. <b>8</b>	• -\$173.0	\$25.1	\$31.7	\$3
				Prop. 55 - \$*	10 Billion - March 2004				
Program	Original Bond Allocation	Remaining Bond Authority as of March 22, 2023	Estimated Approvals for April 26, 2023	Special Items/PIF	Remaining Bond Authority as of April 26, 2023 (excludes Unfunded Approvals)	Accumulated Unfunded Approvals as of March 22, 2023	Estimated Unfunded Approvals for April 26, 2023	Special Items/PIF	Remaining Bond Author as of April 26, 2023 (includes Unfunded Approvals)
New Construction	\$4,965.8	c \$0.3	D		\$0.3				\$
Modernization	2,250.0	0.0			0.0				(
Critically Overcrowded Schools	2,440.0	0.0			0.0				
Charter School	300.0	38.7	\$0.5	-\$0.4	38.8	-\$37.0		\$0.4	
Joint Use	66.7	e 0.0			0.0				
SUBTOTAL	\$10,022.5	\$39.0	\$0.5	-\$0.4	\$39.1	۹ -\$37.0	\$0.0	\$0.4	\$

B. The original bond allocation of \$29 million augmented by \$21 million from Prior Bond Funds to Joint Use at the 06/27/07 SAB meeting and \$7.5 million at the 7/23/08 SAB meeting pursuant to Assembly Bill 127, Chapter 35, Statutes of 2006 (Perata/Nunez).

C. The original bond allocation of \$4,960,000,000 augmented by \$5,831,911 from Prior Bonds at the 10/6/2010 SAB meeting.

D. It includes the transfer of Critically Overcrowded School Facilities Program Funds to New Construction (transfers in Prop. 55 includes: \$268.8 million approved at the 1/25/2006 SAB meeting, \$318.3 million approved at the 9/23/2009 SAB meeting, \$211.7 million approved at the 1/2/15/2010 SAB meeting, \$145 million at the 4/25/2012 SAB meeting, \$30.4 million after the 3/20/2013 SAB meeting, and \$32,297 after the 3/26/2014 SAB meeting per SFP Regulation Sections 1859.154 (c)).

E. Original bond allocation of \$50,000,000 augmented by \$15,547,233 from the State School Building Aid Fund at the 2/28/2007 SAB meeting and by \$1,232,224 from Prior Bonds at the 10/6/2010 SAB meeting.

F. Includes \$250 million for Lynwood Unified School District.

G. Total authority is not available at this time due to outstanding accounts receivable of \$128 for New Construction in Proposition 51; \$48,279 for Seismic Repair and \$340,266 for Charter in Proposition 1D. Total authority is not available at this time due to outstanding accounts receivable of \$980,565 for Charter School in Proposition 55.

#### SCHOOL FACILITY PROGRAM

#### Available Funds (in Millions) As of April 26, 2023

	Prop. 47 - \$11.4 Billion - November 2002										
Program	Original Bond Allocation	Remaining Bond Authority as of March 22, 2023	Estimated Approvals for April 26, 2023	Special Items/PIF	Remaining Bond Authority as of April 26, 2023 (excludes Unfunded Approvals)		Estimated Unfunded Approvals for April 26, 2023	Special Items/PIF	Remaining Bond Authority as of April 26, 2023 (includes Unfunded Approvals)		
New Construction	\$6,250.0	\$0.3	-\$0.3		\$0.0				\$0.0		
Modernization	3,300.0	0.0			0.0				0.0		
Critically Overcrowded Schools	1,700.0	0.0			0.0				0.0		
Charter School	100.0	15.4	0.5	-\$9.9	6.0	-\$15.0	)	\$9.9	0.9		
Joint Use	50.0	0.0			0.0				0.0		
SUBTOTAL	\$11,400.0	\$15.7	\$0.2	-\$9.9	\$6.0	<b>A</b> -\$15.0	\$0.0	\$9.9	\$0.9		

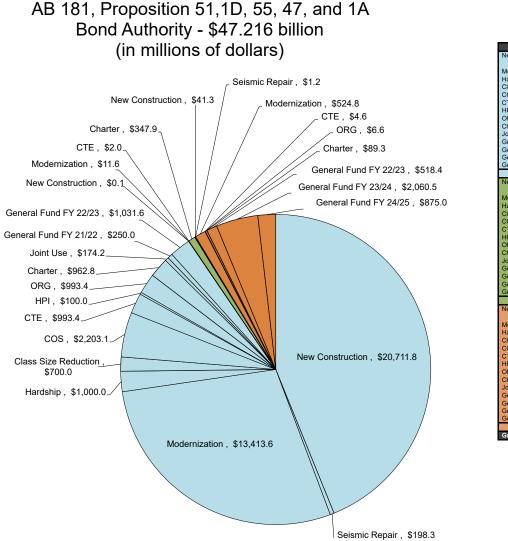
				Prop. 1A - \$6.7 Billio	n - November 1998				
Program	Original Bond Allocation	Remaining Bond Authority as of March 22, 2023	Estimated Approvals for April 26, 2023	Special Items/PIF	Remaining Bond Authority as of April 26, 2023 (excludes Unfunded Approvals)	Accumulated Unfunded Approvals as of March 22, 2023	Estimated Unfunded Approvals for April 26, 2023	Special Items/PIF	Remaining Bond Authority as of April 26, 2023 (includes Unfunded Approvals)
New Construction	\$2,900.0	\$0.2	-\$0.2		\$0.0				\$0.0
Modernization	2,100.0	0.0			0.0				0.0
Hardship	1,000.0	0.0			0.0				0.0
Class Size Reduction	700.0	0.0			0.0				0.0
SUBTOTAL	\$6,700.0	\$0.2	-\$0.2	\$0.0	\$0.0	A \$0.0	\$0.0	\$0.0	\$0.0
TOTAL PAGE 2	\$18,100.0	\$15.9	\$0.0	-\$9.9	\$6.0	-\$15.0	\$0.0	\$9.9	\$0.9
TOTAL FROM PAGE 1	\$29,115.5	\$4,713.5	-\$89.7	-\$146.5	\$4,477.3	-\$556.3	\$53.3	\$146.5	\$4,120.8
GRAND TOTAL	\$47,215.5	\$4,729.4	-\$89.7	-\$156.4	\$4,483.3	-\$571.3	\$53.3	\$156.4	\$4,121.7

California Preschool, Transitional and Full-Day Kindergarten Facilities Grant Program

Program	Appropriation	Remaining Authority as of March 22, 2023		Miscellaneous Adjustments for April 26, 2023	Remaining Authority as of April 26, 2023
Chapter 32, Statutes of 2018 (AB 1808) - Full-Day Kindergarten (FY 18/19)	\$100.0	\$0.0			\$0.0
AB 130 California Preschool, Transitional and Full-Day Kindergarten FY 21-22	\$490.0	\$263.2			\$263.2
AB 181 California Preschool, Transitional and Full-Day Kindergarten FY 22-23	\$100.0	\$99.2			\$99.2
AB 181 California Preschool, Transitional and Full-Day Kindergarten FY 23-24	\$550.0	\$550.0			\$550.0
TOTAL	\$1,240.0	\$912.4	\$0.0	\$0.0	\$912.4

A. Balance of Bonding Authority Excludes Unfunded Approvals.

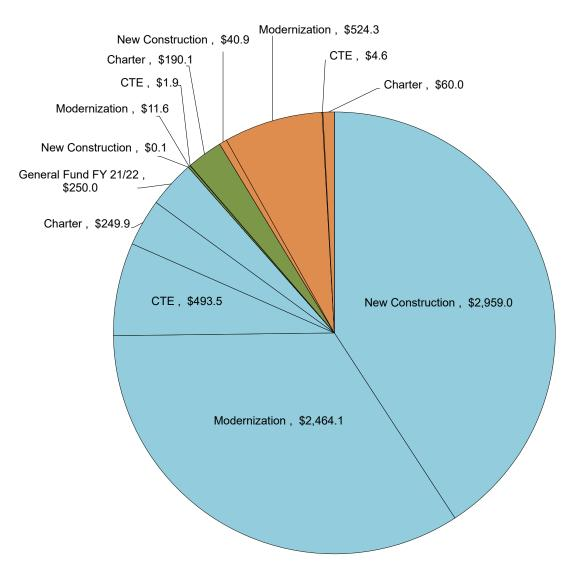
B.Total authority is not available at this time due to outstanding accounts receivable of \$483,672 for Charter in Proposition 47.



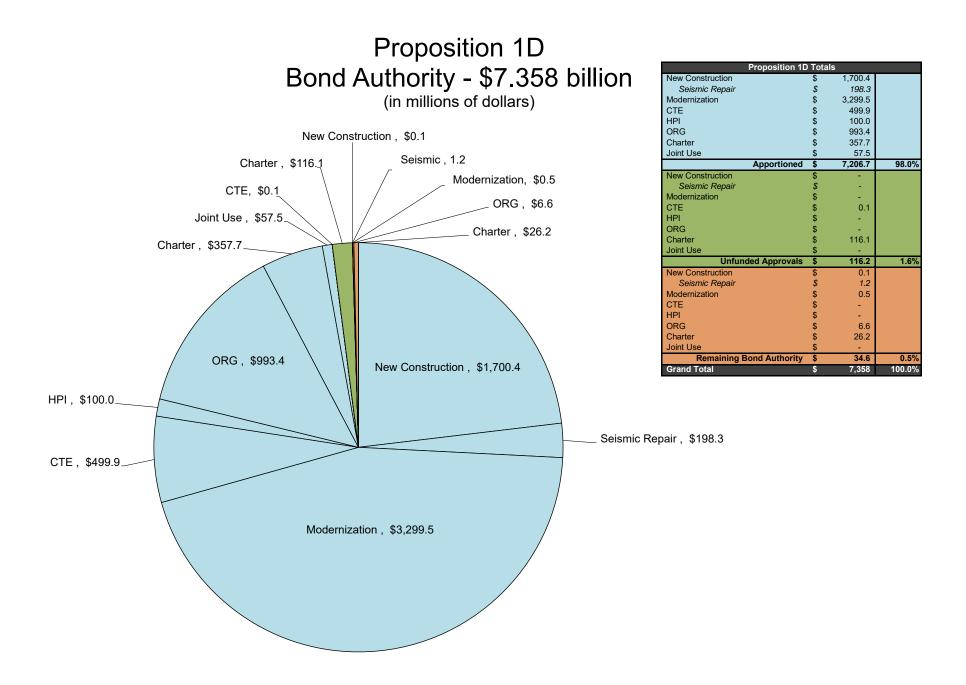
	54 4D 55 4	7	
AB 181, Proposition			ils
New Construction*	\$	20,711.8	
Seismic Repair	\$	198.3	
Modernization	\$	13,413.6	
Hardship	\$	1,000.0	
Class Size Reduction	\$	700.0	
COS	\$	2,203.1	
CTE	\$	993.4	
HPI	\$	100.0	
ORG	\$	993.4	
Charter	\$ \$ \$	962.8 174.2	
Joint Use	¢		
General Fund FY 21/22	\$ \$	250.0	
General Fund FY 22/23 General Fund FY 23/24	\$ \$	1,031.6	
	ֆ Տ	-	
General Fund FY 24/25	ortioned \$	42,732.2	90.5%
New Construction	\$	0.1	50.070
Seismic Repair	s S	0.1	
Modernization	\$	11.6	
Hardship	\$ \$	11.0	
Class Size Reduction	\$ \$		
COS	\$		
CTF	\$ \$	2.0	
HPI	\$ \$	2.0	
ORG	э \$	-	
Charter	\$ \$	347.9	
		547.5	
	¢		
Joint Use General Fund FX 21/22	\$		
General Fund FY 21/22	\$	-	
General Fund FY 21/22 General Fund FY 22/23	\$ \$	÷	
General Fund FY 21/22 General Fund FY 22/23 General Fund FY 23/24	\$ \$ \$	-	
General Fund FY 21/22 General Fund FY 22/23 General Fund FY 23/24 General Fund FY 24/25	\$ \$ \$ \$		0.8%
General Fund FY 21/22 General Fund FY 22/23 General Fund FY 23/24 General Fund FY 24/25 Unfunded Ap	\$ \$ \$ pprovals \$	- - - - - - - - - - - - - - - - - - -	0.8%
General Fund FY 21/22 General Fund FY 22/23 General Fund FY 23/24 General Fund FY 24/25 Unfunded Ap New Construction	\$ \$ pprovals \$ \$	41.3	0.8%
General Fund FY 21/22 General Fund FY 22/23 General Fund FY 23/24 General Fund FY 24/25 Unfunded Ap New Construction Seismic Repair	\$ \$ pprovals <b>\$</b> \$ \$	41.3 1.2	0.8%
General Fund FY 21/22 General Fund FY 22/23 General Fund FY 23/24 General Fund FY 23/24 New Construction Seismic Repair Modernization	s s pprovals s s s s	41.3	0.8%
General Fund FY 21/22 General Fund FY 22/23 General Fund FY 23/24 General Fund FY 24/25 Unfunded Ap New Construction Seismic Repair	s s pprovals s s s s s	41.3 1.2	0.8%
General Fund FY 21/22 General Fund FY 22/23 General Fund FY 22/24 General Fund FY 23/24 General Fund FY 24/25 Unfunded Ay New Construction Seismic Repair Modernization Hardship	s s oprovals s s s s s s s s	41.3 1.2	0.8%
General Fund FY 21/22 General Fund FY 22/23 General Fund FY 22/24 General Fund FY 23/24 Unfunded A New Construction Seismic Repair Modernization Hardship Class Size Reduction	s s pprovals s s s s s	41.3 1.2	0.8%
General Fund FY 21/22 General Fund FY 22/23 General Fund FY 23/24 General Fund FY 23/24 New Construction <i>Seismic Repair</i> Modernization Hardship Class Size Reduction COS	\$ \$ pprovals \$ \$ \$ \$ \$ \$ \$ \$ \$ \$ \$ \$ \$ \$ \$ \$ \$ \$ \$	41.3 1.2 524.8 - -	0.8%
General Fund FY 21/22 General Fund FY 22/23 General Fund FY 22/24 General Fund FY 24/25 Unfunded A New Construction Seismic Repair Modernization Hardship Class Size Reduction COS CTE	s s pprovals s s s s s s s s s s s s s s	41.3 1.2 524.8 - -	0.8%
General Fund FY 21/22 General Fund FY 22/23 General Fund FY 23/24 General Fund FY 23/24 New Construction <i>Seismic Repair</i> Modernization Hardship Class Size Reduction COS CTE HPI	\$ \$ 5 5 5 5 5 5 5 5 5 5 5 5 5 5 5 5 5 5	41.3 1.2 524.8 - - 4.6 -	0.8%
General Fund FY 21/22 General Fund FY 21/23 General Fund FY 23/24 General Fund FY 23/24 Methylic Construction Seismic Repair Modernization Hardship Class Size Reduction COS CTE HPI ORG	\$ \$ 5 5 5 5 5 5 5 5 5 5 5 5 5 5 5 5 5 5	41.3 1.2 524.8 - - 4.6 - 6.6	0.8%
General Fund FY 21/22 General Fund FY 22/23 General Fund FY 22/24 General Fund FY 23/24 New Construction <i>Seismic Repair</i> Modernization Hardship Class Size Reduction COS CTE HPI ORG Charter	\$ \$ pprovals \$ \$ \$ \$ \$ \$ \$ \$ \$ \$ \$ \$ \$ \$ \$ \$ \$ \$ \$	41.3 1.2 524.8 - - 4.6 - 6.6	0.8%
General Fund FY 21/22 General Fund FY 22/23 General Fund FY 23/24 General Fund FY 23/24 New Construction <i>Seismic Repair</i> Modernization Hardship Class Size Reduction COS CTE HPI ORG Charter Joint Use	\$ \$ pprovals \$ \$ \$ \$ \$ \$ \$ \$ \$ \$ \$ \$ \$ \$ \$ \$ \$ \$ \$	41.3 1.2 524.8 - - 4.6 - 6.6	0.8%
General Fund FY 21/22 General Fund FY 22/23 General Fund FY 22/24 General Fund FY 23/24 Mew Construction Seismic Repair Modernization Hardship Class Size Reduction COS CTE HPI ORG CTE HPI ORG Charter Joint Use General Fund FY 21/22	\$ \$ \$ \$ \$ \$ \$ \$ \$ \$ \$ \$ \$ \$	41.3 1.2 524.8 - - 4.6 - 6.6 89.3 - -	0.8%
General Fund FY 21/22 General Fund FY 22/23 General Fund FY 23/24 General Fund FY 23/24 New Construction <i>Seismic Repair</i> Modernization Hardship Class Size Reduction COS CTE HPI ORG Charter Joint Use General Fund FY 21/22 General Fund FY 21/23	\$ 5 5 5 5 5 5 5 5 5 5 5 5 5 5 5 5 5 5 5	41.3 1.2 524.8 - - 4.6 89.3 - 518.4	0.8%
General Fund FY 21/22 General Fund FY 22/23 General Fund FY 22/24 General Fund FY 23/24 Unfunded A New Construction Seismic Repair Modernization Hardship Class Size Reduction COS CTE HPI ORG Charter Joint Use General Fund FY 21/22 General Fund FY 21/22 General Fund FY 21/24	S S S S S S S S S S S S S S	41.3 1.2 524.8 - - 4.6 - 6.6 89.3 - - 518.4 2,060.5	0.8%
General Fund FY 21/22 General Fund FY 22/23 General Fund FY 22/24 General Fund FY 23/24 Mew Construction <i>Seismic Repair</i> Modernization Hardship Class Size Reduction COS CTE HPI ORG Charter Joint Use General Fund FY 21/22 General Fund FY 23/24 General Fund FY 23/24	S S S S S S S S S S S S S S	41.3 1.2 524.8 - - 4.6 - 6.6 89.3 - - 518.4 2,060.5 875.0	

\*Includes Energy Efficiency, Small High Schools, Seismic Repair, and the transfer of Critically Overcrowded School Facilities Program Funds to New Construction (\$700 million and \$68.1 million from Prop. 47; \$268.8 million, \$318.3 million, \$225 million, \$211.7 million, \$145 million, and \$30.4 million from Prop. 55). Also, Prop 55 includes \$5.8 million from the Lease Purchase Program on October 6, 2010.

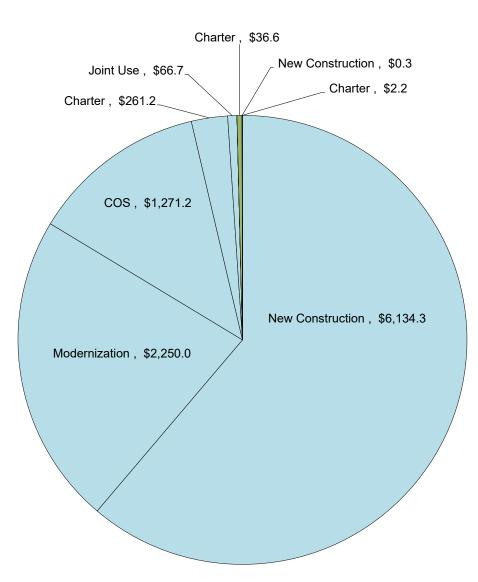
## Proposition 51 Bond Authority - \$7.250 billion (in millions of dollars)



Proposition 51 To	otal	s	
New Construction	\$	2,959.0	
Modernization	\$	2,464.1	
CTE	\$	493.5	
Charter	\$	249.9	
General Fund FY 21/22	\$	250.0	
Apportioned	\$	6,416.5	88.5%
New Construction	\$	0.1	
Modernization	\$	11.6	
CTE	\$	1.9	
Charter	\$	190.1	
General Fund FY 21/22	\$	-	
Unfunded Approvals	\$	203.7	2.8%
New Construction	\$	40.9	
Modernization	\$	524.3	
CTE	\$	4.6	
Charter	\$	60.0	
General Fund FY 21/22	\$	-	
Remaining Bond Authority	\$	629.8	8.7%
Grand Total	\$	7,250	100.0%

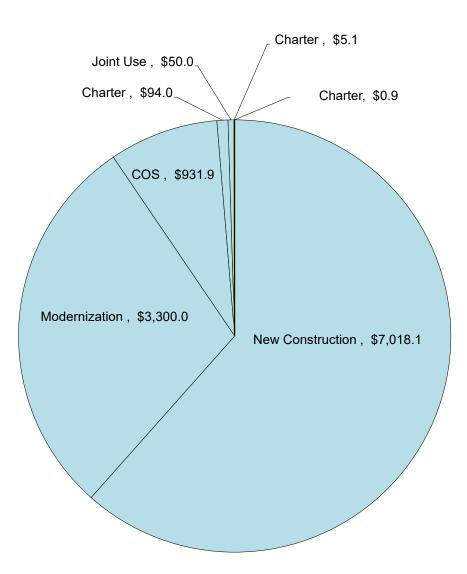


# **Proposition 55** Bond Authority - \$10.023 billion (in millions of dollars)



Proposition 55	Tota	als	
New Construction	\$	6,134.3	
Modernization	\$	2,250.0	
COS	\$	1,271.2	
Charter	\$	261.2	
Joint Use	\$	66.7	
Apportioned	\$	9,983.4	99.6%
New Construction	\$	-	
Modernization	\$	-	
COS	\$	-	
Charter	\$	36.6	
Joint Use	\$	-	
Unfunded Approvals	\$	36.6	0.4%
New Construction	\$	0.3	
Modernization	\$	-	
COS	\$	-	
Charter	\$	2.2	
Joint Use	\$	-	
Remaining Bond Authority	\$	2.5	0.0%
Grand Total	\$	10,023	100.0%

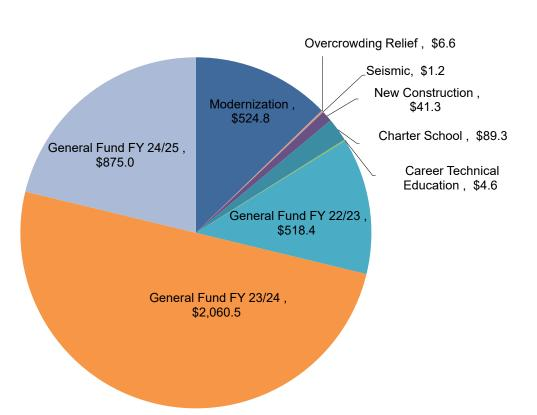
## Proposition 47 Bond Authority - \$11.400 billion (in millions of dollars )



Proposition 47	Tot	als	
New Construction	\$	7,018.1	
Modernization	\$	3,300.0	
COS	\$	931.9	
Charter	\$	94.0	
Joint Use	\$	50.0	
Apportioned	\$	11,394.0	99.9%
New Construction	\$	-	
Modernization	\$	-	
COS	\$	-	
Charter	\$	5.1	
Joint Use	\$	-	
Unfunded Approvals	\$	5.1	0.0%
New Construction	\$	-	
Modernization	\$	-	
COS	\$	-	
Charter	\$	0.9	
Joint Use	\$	-	
Remaining Bond Authority	\$	0.9	0.0%
Grand Total	\$	11,400	100.0%

## Remaining Bond Authority - \$4,121.7 million

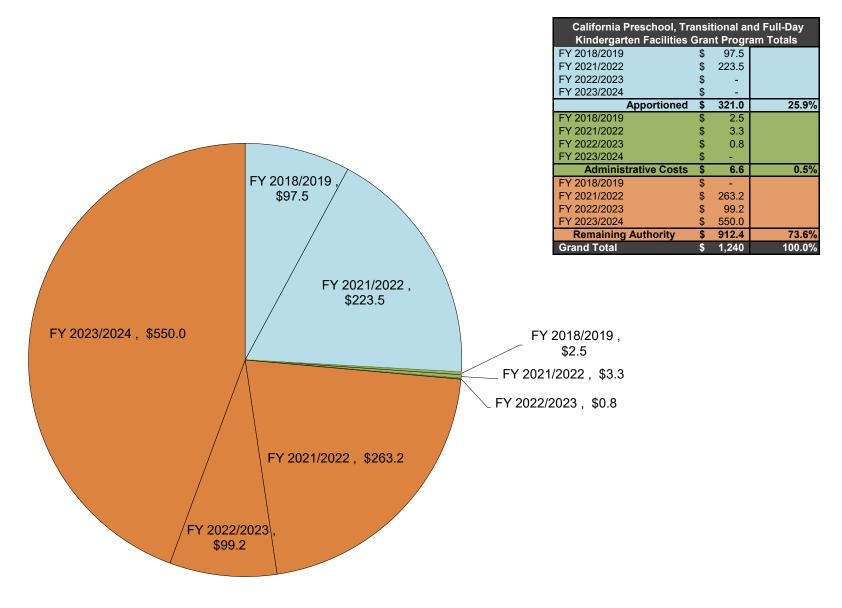
(by program, in millions) As of April 26, 2023 SAB



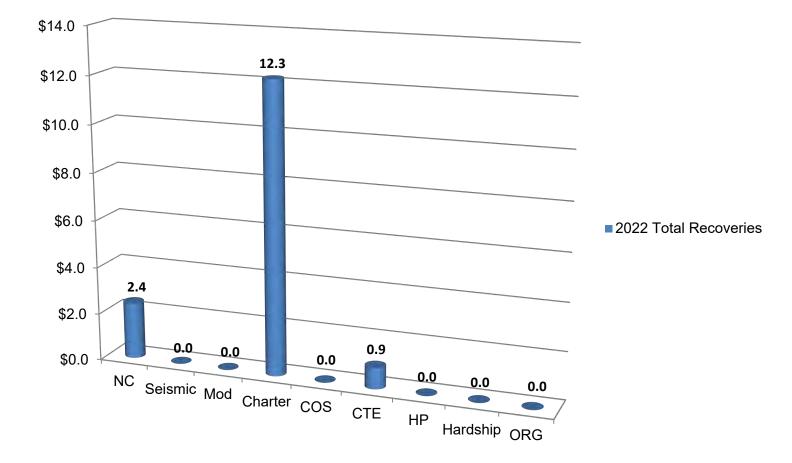
Remaining Bond Authority (in millions)			
Modernization	\$	524.8	
Overcrowding Relief	\$	6.6	
Seismic Repair	\$	1.2	
New Construction	\$	41.3	
Charter School	\$	89.3	
High Performance Schools	\$	-	
Critically Overcrowded Schools	\$	-	
Hardship	\$	-	
Career Technical Education	\$	4.6	
General Fund FY 21/22	\$	-	
General Fund FY 22/23	\$	518.4	
General Fund FY 23/24	\$	2,060.5	
General Fund FY 24/25	\$	875.0	
Grand Total	\$	4,121.7	

## California Preschool, Transitional and Full-Day Kindergarten Facilities Grant Program - \$1,240 million

(in millions of dollars )



### Fund Recoveries\* – 2022 (Totals represented in millions of dollars)



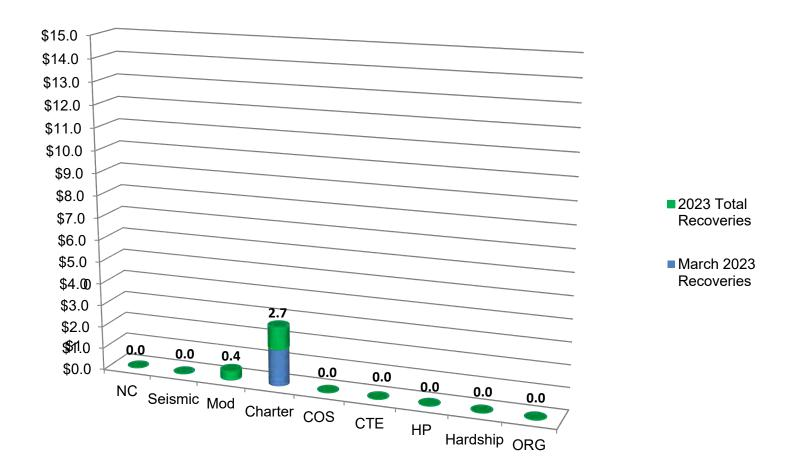
	2022 Totals**
NC	\$2,368,808
Seismic	\$0
Modernization	\$0
Charter	\$12,250,413
COS	\$0
CTE	\$867,647
HP	\$0
Hardship	\$0
ORG	\$0
Total	\$15,486,868

\*Includes bond proceeds returned (authority may not be available) to the program through reductions to cost incurred, close-outs, loan repayments, rescissions, and special education local plan area transfers.

\*\* 2022 Totals does not reflect any reallocation of authority. For current availability of bond authority, see Status of Funds.

# Fund Recoveries\* - as of March 22, 2023 SAB

(Totals represented in millions of dollars)



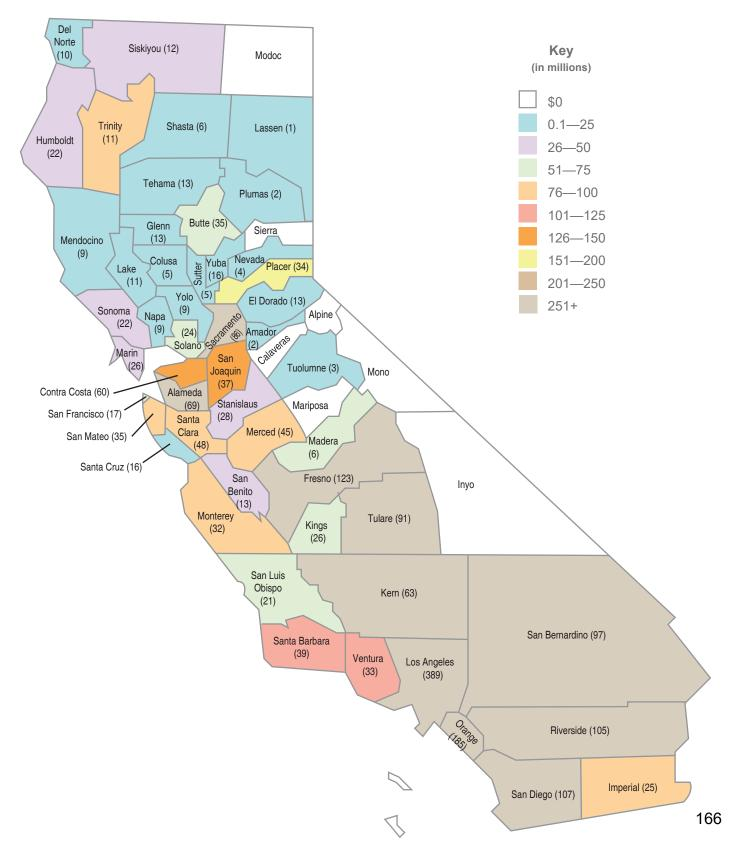
March 2023	1A	47	55	1D	51		2023
						Totals	Totals**
NC	\$0	\$0	\$0	\$0	\$48,436	\$48,436	\$48,436
Seismic	\$0	\$0	\$0	\$0	\$0	\$0	\$0
Modernization	\$0	\$0	\$0	\$0	\$0	\$0	\$402,829
Charter	\$0	\$214,690	\$928,010	\$581,593	\$4,724	\$1,729,017	\$2,725,356
COS	\$0	\$0	\$0	\$0	\$0	\$0	\$0
CTE	\$0	\$0	\$0	\$0	\$0	\$0	\$0
HP	\$0	\$0	\$0	\$0	\$0	\$0	\$0
Hardship	\$0	\$0	\$0	\$0	\$0	\$0	\$0
ORG	\$0	\$0	\$0	\$0	\$0	\$0	\$0
Total						\$1,777,453	\$3,176,621

\*Includes bond proceeds returned (authority may not be available) to the program through reductions to cost incurred, close-outs, loan repayments, rescissions, and special education local plan area transfers.

\*\* 2023 Totals does not reflect any reallocation of authority. For current availability of bond authority, see Status of Funds.

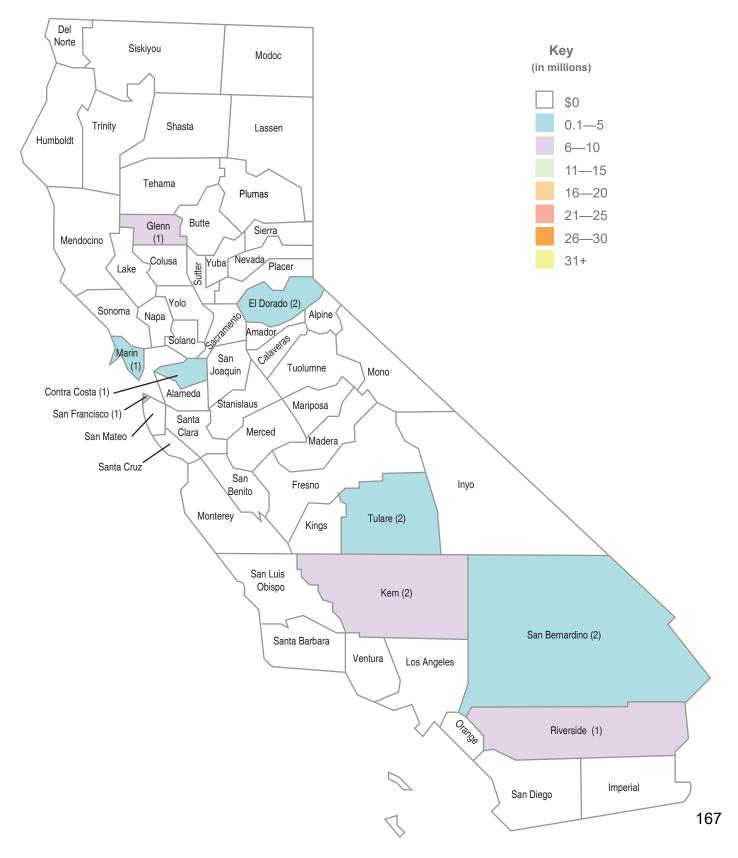
## School Facility Program Proposition 51 Apportionments by County

The graphic below displays the amount Apportioned (\$6.5 billion) for 2,113 School Facility Program projects from 448 school districts as of March 31, 2023. The data includes only bond authority provided by Proposition 51 approved by voters in November 2016.



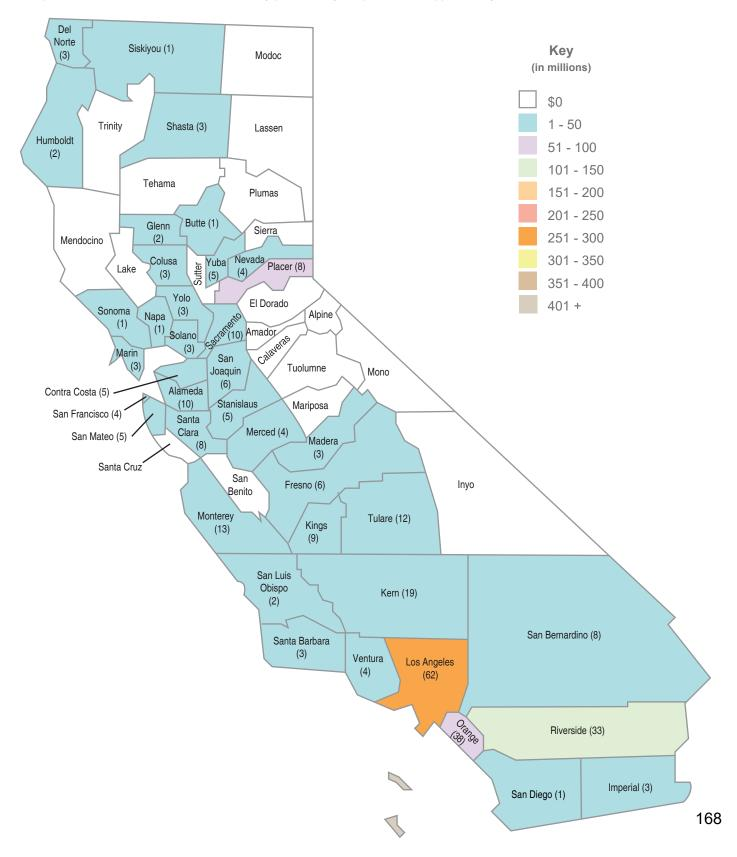
## School Facility Program Proposition 51 Unfunded Approvals by County

The graphic below displays the amount of Unfunded Approvals (\$39.6 million) for 13 School Facility Program projects from 10 school districts as of March 31, 2023. The data includes only bond authority provided by Proposition 51 approved by voters in November 2016.



## School Facility Program Proposition 51 Current Workload by County

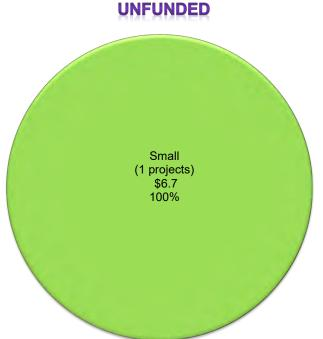
The graphic below displays the Office of Public School Construction's Workload List for New Construction and Modernization (\$966.7 million) for 314 School Facility Program projects from 137 school districts as of March 31, 2023. The projects are anticipated to be allocated from bond authority provided by Proposition 51 approved by voters in November 2016.



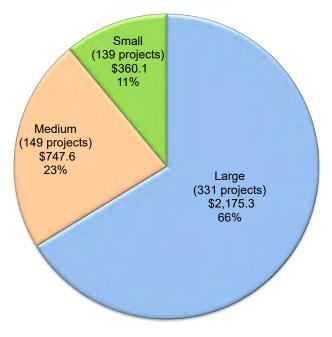
## Proposition 51 Distribution As of 3/31/2023

		oortioned	Ui	Workload List			
County	Project Count	Dollar Amount	Project Count	Dollar Amount	Project Count		Dollar Amount
Alameda	69	\$ 280,770,854.99	0	\$-	10	\$	44,413,054.60
Alpine	0	\$-	0	\$ -	0	\$	-
Amador	2	\$ 5,892,241.00	0	\$-	0	\$	-
Butte	35	\$ 71,788,790.20	0	\$-	1	\$	191,070.00
Calaveras	0	\$-	0	\$-	0	\$	-
Colusa	5	\$ 10,522,245.33	0	\$ -	3	\$	3,739,087.00
Contra Costa	60	\$ 136,913,561.45	1	\$ 555,747.00	5	\$	10,586,773.80
Del Norte	10	\$ 4,388,966.60	0	\$ -	3	\$	7,435,447.00
El Dorado	13	\$ 20,707,264.00	2	\$ 4,924,064.00	0	\$	-
Fresno	123	\$ 353,254,502.85	0	\$ 4,524,004.00	6	\$	2,036,267.00
	123	\$ 22,115,557.00	1	\$ 6,685,657.00	2	\$	
Glenn							2,292,582.80
Humboldt	22	\$ 46,149,100.93	0	\$ -	2	\$	2,471,334.80
Imperial	25	\$ 89,231,725.14	0	\$ -	3	\$	22,269,273.00
Inyo	0	\$ -	0	\$ -	0	\$	-
Kern	63	\$ 261,926,474.81	2	\$ 7,161,201.00	19	\$	42,697,941.95
Kings	26	\$ 55,126,018.37	0	\$-	9	\$	18,155,569.40
Lake	11	\$ 15,388,737.00	0	\$-	0	\$	-
Lassen	1	\$ 38,056.00	0	\$-	0	\$	-
Los Angeles	389	\$ 1,113,308,476.77	0	\$-	62	\$	256,478,102.20
Madera	6	\$ 71,414,798.50	0	\$-	3	\$	5,253,309.20
Marin	26	\$ 42,257,001.00	1	\$ 1,653,973.00	3	\$	3,174,514.60
Mariposa	0	\$ -	0	\$ -	0	\$	-
Mendocino	9	\$ 8,822,172.33	0	\$ -	0	\$	-
Merced	45	\$ 94,751,227.56	0	\$ -	4	\$	4,557,631.00
Modoc	0	\$ -	0	\$ -	0	\$	4,557,051.00
	-		-				-
Mono	0	\$ -	0	\$ -	0	\$	-
Monterey	32	\$ 86,452,812.08	0	\$ -	13	\$	11,501,344.30
Napa	9	\$ 25,723,202.78	0	\$-	1	\$	4,042,028.00
Nevada	4	\$ 7,775,511.00	0	\$-	4	\$	6,168,908.60
Orange	185	\$ 799,339,272.63	0	\$-	38	\$	85,685,517.60
Placer	34	\$ 171,108,677.31	0	\$-	8	\$	64,761,818.80
Plumas	2	\$ 2,651,823.00	0	\$-	0	\$	-
Riverside	105	\$ 481,273,352.19	1	\$ 7,984,151.67	33	\$	145,121,914.60
Sacramento	86	\$ 262,116,873.96	0	\$-	10	\$	43,626,802.00
San Benito	13	\$ 45,251,691.57	0	\$-	0	\$	-
San Bernardino	97	\$ 275,453,552.95	2	\$ 4,054,510.00	8	\$	32,448,918.00
San Diego	107	\$ 424,437,643.52	0	\$ -	1	\$	3,018,181.00
San Francisco	17	\$ 69,368,232.11	1	\$ 1,894,178.00	4	\$	21,119,956.60
San Joaquin	37	\$ 145,968,399.58	0	\$ -	6	\$	16,910,433.70
San Luis Obispo	21	\$ 52,806,983.32	0	\$ -	-	\$	4,625,336.00
				\$ -	2	ې \$	
San Mateo	35	· · ·	0			<u> </u>	4,319,245.20
Santa Barbara	39	\$ 101,531,370.21	0	\$ -	3	\$	7,457,439.00
Santa Clara	48	\$ 90,061,577.41	0	\$ -	8	\$	20,211,171.57
Santa Cruz	16	\$ 23,253,099.00	0	\$ -	0	\$	-
Shasta	6	\$ 7,366,411.00	0	\$-	3	\$	1,300,909.75
Sierra	0	\$ -	0	\$-	0	\$	-
Siskiyou	12	\$ 31,236,288.50	0	\$-	1	\$	2,036,393.00
Solano	24	\$ 54,932,441.00	0	\$-	3	\$	7,593,502.00
Sonoma	22	\$ 28,730,101.15	0	\$-	1	\$	264,042.00
Stanislaus	28	\$ 37,746,689.45	0	\$-	5	\$	6,425,627.05
Sutter	5	\$ 6,965,413.00	0	\$ -	0	\$	-
Tehama	13	\$ 25,212,542.29	0	\$ -	0	\$	-
Trinity	11	\$ 89,165,825.19	0	\$ -	0	\$	-
Tulare	91	\$ 268,470,533.45	2	T	12	\$	30,166,946.35
Tuolumne	3	\$ 6,366,544.00	0	\$-	0	\$	55,100,940.33
				\$ - \$ -	4	\$ \$	-
Ventura	33		0				10,996,214.60
Yolo	9	\$ 17,329,393.00	0	\$-	3	\$	4,625,923.20
Yuba	16	\$ 6,206,442.67	0	\$ -	5	\$	6,470,188.00

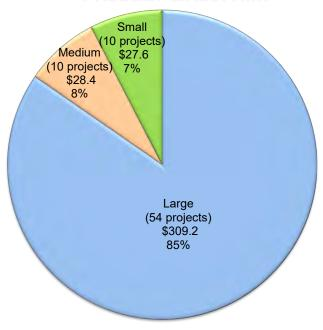





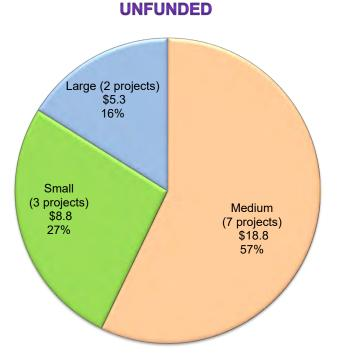
# APPORTIONED



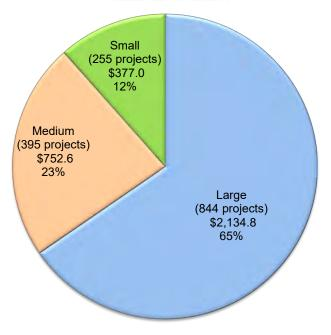
## **CURRENT WORKLOAD**



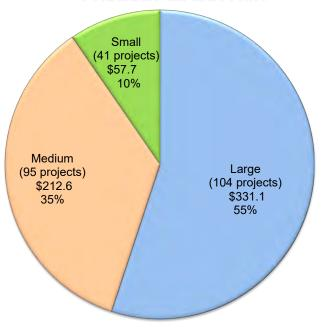




# APPORTIONED



## CURRENT WORKLOAD



## 171

## Unique School Districts (USD) Receiving Proposition 51 and General Fund Funds

(As of March 31, 2023)

## **New Construction**

2022/23 Enrollment	Schoo	ol Districts St	atewide
	#	%	Enrollment
Small – ADA < 2,500 pupils	581	57%	412,361
Medium – ADA > 2,500 pupils < 10,000 pupils	275	27%	1,435,750
Large – ADA > 10,000 pupils	162	16%	4,004,433
	1,018	100%	5,852,544

	Apportioned					
# of USD	Enrollment		\$ Amount	By Size*	Size vs. All**	Students***
74	74,234	\$	360,126,631	30.8%	7.3%	1.3%
79	427,236	\$	747,579,312	32.9%	7.8%	7.3%
87	2,500,831	\$	2,175,336,274	36.3%	8.5%	42.7%
240	3,002,301	\$	3,283,042,217	100.0%	23.6%	51.3%

		Unfunded			
# of USD	Enrollment	\$ Amount	By Size*	Size vs. All**	Students***
1	199	\$ 6,685,657	100.0%	0.1%	0.0%
0	0	\$ -	0.0%	0.0%	0.0%
0	0	\$ -	0.0%	0.0%	0.0%
1	199	\$ 6,685,657	100.0%	0.1%	0.0%

		Workload			
# of USD	Enrollment	\$ Amount	By Size*	Size vs. All**	Students***
10	6,889	\$ 27,648,670	19.6%	1.0%	0.1%
10	54,813	\$ 28,436,295	19.6%	1.0%	0.9%
31	1,412,632	\$ 309,208,568	60.8%	3.0%	24.1%
51	1,474,334	\$ 365,293,533	100.0%	5.0%	25.2%

\*Percentage of funding to small, medium or large school districts

\*\* Percentage of funding to small, medium, and large school district vs. all school districts statewide

\*\*\*Percentage of students statewide

## **Modernization**

2022/23 Enrollment	Schoo	I Districts St	atewide
	#	%	Enrollment
Small – ADA < 2,500 pupils	581	57%	412,361
Medium – ADA > 2,500 pupils < 10,000 pupils	275	27%	1,435,750
Large – ADA > 10,000 pupils	162	16%	4,004,433
	1,018	100%	5,852,544

		Apportioned			
# of USD	Enrollment	\$ Amount	By Size*	Size vs. All**	Students***
146	137,284	\$ 376,954,355	38.4%	14.3%	2.3%
128	676,616	\$ 752,599,273	33.7%	12.6%	11.6%
106	3,114,385	\$ 2,134,815,635	27.9%	10.4%	53.2%
380	3,928,285	\$ 3,264,369,263	100.0%	37.3%	67.1%

		Unfunded			
# of USD	Enrollment	\$ Amount	By Size*	Size vs. All**	Students***
2	2,910	\$ 8,815,174	22.2%	0.2%	0.0%
5	21,364	\$ 18,820,664	55.6%	0.5%	0.4%
2	105,971	\$ 5,308,368	22.2%	0.2%	1.8%
9	130,245	\$ 32,944,206	100.0%	0.9%	2.2%

		Workload			
# of USD	Enrollment	\$ Amount	By Size*	Size vs. All**	Students***
27	28,822	\$ 57,657,348	25.0%	2.7%	0.5%
45	266,493	\$ 212,615,906	41.7%	4.4%	4.6%
36	1,601,139	\$ 331,083,932	33.3%	3.5%	27.4%
108	1,896,454	\$ 601,357,186	100.0%	10.6%	32.4%

# Information Items

## **TENTATIVE WORKLOAD**

## May 2023

## ACTION ITEMS

REPORTS, DISCUSSION and INFORMATION ITEMS Standard Information Items

> <u>FINANCIAL REPORTS</u> Status of Fund Releases Status of Funds

## **TENTATIVE WORKLOAD**

June 2023

ACTION ITEMS School Facility Program – General Site

REPORTS, DISCUSSION and INFORMATION ITEMS Standard Information Items

> FINANCIAL REPORTS Status of Fund Releases Status of Funds

## **TENTATIVE WORKLOAD**

July/August 2023

## ACTION ITEMS

REPORTS, DISCUSSION and INFORMATION ITEMS Standard Information Items

> FINANCIAL REPORTS Status of Fund Releases Status of Funds

# APPEALS Received as of March 31, 2023

<u>Appeal</u> <u>Received Date</u>	District/County	<u>Tentative</u> SAB Date*	<u>Description</u>
6/23/2022	Wasco Union ESD/Kern	8/23/2023	District requests funding for a new construction project based on an enrollment period that is different from the enrollment period in which the application was processed.
10/7/2022	Los Angeles USD/Los Angeles	TBD	District requests equipment substitutions for an SAB-approved Career Technical Education Facilities Program funding application.
1/13/2023	Orcutt USD/Santa Barbara	TBD	District requests that the Board reinstate the District's application and award 40 preference points associated with qualifying for the Financial Hardship Program to its California Preschool, Transitional Kindergarten, and Full-Day Kindergarten Facilities Grant Program project.
1/17/2023	Upper Lake USD/Lake	TBD	District requests that the Board reinstate the District's application and award 40 preference points associated with qualifying for the Financial Hardship Program to its California Preschool, Transitional Kindergarten, and Full-Day Kindergarten Facilities Grant Program project.
1/31/2023	Brawley ESD/Imperial	5/24/2023	District requests a change in scope approval for a new construction project. The change involves removing the multi-use room from the project scope.

\*Please note: Tentative SAB Date is not a guaranteed meeting date and may be subject to change.

# STATE ALLOCATION BOARD MEETING DATES

The State Allocation Board (SAB) meeting dates for the 2023 calendar year are as follows:

Board Date	Type of Meeting
May 24, 2023*	Monthly (Consent/Appeals/Action)
June 28, 2023*	Monthly (Consent/Appeals/Action)
July 26, 2023*	Monthly (Consent/Appeals/Action)
August 23, 2023*	Monthly (Consent/Appeals/Action)
September 27, 2023*	Monthly (Consent/Appeals/Action)
October 25, 2023*	Monthly (Consent/Appeals/Action)
December 2023*	Monthly (Consent/Appeals/Action)

\*The projected dates and time will be determined upon the discussion with the Vice-Chair and Chair based on workload.

The SAB meets at 4:00 p.m. when the State Legislature is in session and at 3:00 p.m. when the State Legislature is out on recess. A key Bagley-Keene amendment was enacted last week with the budget trailer bill, restoring the meeting process that was permitted under the Governor's COVID-19 executive order regarding public meetings. Section 20, SB 189, effective June 30, 2022, added Government Code Section 11133, which permits state boards and commissions to again hold meetings with all members participating via teleconference until July 1, 2023.

Due to scheduling changes within the Legislature, some of the SAB meetings may be canceled or changed with short notice.

# **INFORMATION ITEM**

## SCHOOL FACILITY PROGRAM NEW CONSTRUCTION AND MODERNIZATION UNFUNDED LIST (as of March 22, 2023)

The New Construction and Modernization projects on this list have received an "unfunded" approval by the State Allocation Board (SAB). Note than an "unfunded" approval does not guarantee a future apportionment by the SAB.

Published monthly in the SAB Agenda.

This report is also located on the OPSC Website

#### Unfunded Approvals as of March 22, 2023 SAB

County	School District	Application Number	Program	Approval	Received Date	SAB Unfunded Approval	Financial Hardship Apportionment	Loan	State Share	Total Apportionment	Cumulative Amount	Submitted Certification Letter November 2022	Grant Agreement Received as of 03/21/2023
ALAMEDA	SAN LORENZO UNIFIED	54/61309-00-003	Charter	D	6/5/2017	12/11/2018	0.00	845,455.40	845,455.40	1,690,910.80	1,690,910.80	No	No
LOS ANGELES	LOS ANGELES UNIFIED	54/64733-00-102	Charter	S	6/1/2017	3/23/2020	0.00	7,441,670.00	7,441,670.00	14,883,340.00	16,574,250.80	No	No
LOS ANGELES	LYNWOOD UNIFIED	55/64774-00-001	Career Tech New Construction	G	4/3/2020	7/27/2021	0.00	0.00	600,000.00	600,000.00	17,174,250.80	Yes	Yes
SONOMA	SANTA ROSA HIGH	55/70920-00-004	Career Tech New Construction	G	4/3/2020	7/27/2021	0.00	0.00	1,243,957.00	1,243,957.00	18,418,207.80	Yes	Yes
EL DORADO	RESCUE UNION ELEMENTARY	57/61978-00-006	Modernization	G	10/22/2018	3/23/2022	0.00	0.00	3,401,723.00	3,401,723.00	21,819,930.80	Yes	No
TULARE	CUTLER-OROSI JOINT UNIFIED	57/71860-00-013	Modernization	G	11/19/2018	6/6/2022	0.00	0.00	3,348,479.00	3,348,479.00	25,168,409.80	Yes	No
TULARE	CUTLER-OROSI JOINT UNIFIED	57/71860-00-013	Modernization	G	3/3/2023	3/22/2023	1,367,902.80	0.00	0.00	1,367,902.80	26,536,312.60	Yes	No
SOLANO	BENICIA UNIFIED	55/70524-00-003	Career Tech New Construction	G	12/11/2019	6/6/2022	0.00	0.00	2,783,347.00	2,783,347.00	29,319,659.60	Yes	No
SAN FRANCISCO	SAN FRANCISCO UNIFIED	57/68478-63-005	Modernization	G	12/13/2018	6/22/2022	0.00	0.00	1,894,178.00	1,894,178.00	31,213,837.60	Yes	No
ORANGE	TUSTIN UNIFIED	55/73643-00-004	Career Tech New Construction	G	3/9/2020	6/22/2022	0.00	0.00	2,676,042.00	2,676,042.00	33,889,879.60	Yes	No
ORANGE	TUSTIN UNIFIED	55/73643-00-004	Career Tech New Construction	G	3/9/2020	9/21/2022	0.00	0.00	323,958.00	323,958.00	34,213,837.60	Yes	No
SANTA CLARA	MORGAN HILL UNIFIED	54/69583-00-002	Charter	G	3/29/2022	6/22/2022	0.00	7,254,665.80	7,254,665.80	14,509,331.60	48,723,169.20	Yes	Yes
SAN JOAQUIN	LODI UNIFIED	55/68585-00-003	Career Tech New Construction	G	3/31/2020	7/26/2022	0.00	0.00	1,834,513.00	1,834,513.00	50,557,682.20	No	No
SANTA CLARA	EAST SIDE UNION HIGH	54/69427-00-005	Charter	D	6/5/2017	7/27/2022	0.00	1,552,568.80	1,552,568.80	3,105,137.60	53,662,819.80	No	Yes
SANTA CLARA	EAST SIDE UNION HIGH	54/69427-00-006	Charter	D	6/5/2017	7/27/2022	0.00	27,429.70	27,429.70	54,859.40	53,717,679.20	No	Yes
GLENN	PLAZA ELEMENTARY	50/62638-00-002	New Construction	G	9/18/2018	8/15/2022	3,323,820.00	0.00	3,361,837.00	6,685,657.00	60,403,336.20	Yes	No
CONTRA COSTA	LAFAYETTE ELEMENTARY	57/61713-00-008	Modernization	G	12/6/2018	8/15/2022	0.00	0.00	555,747.00	555,747.00	60,959,083.20	Yes	No
MARIN	KENTFIELD ELEMENTARY	57/65334-00-004	Modernization	G	1/25/2019	8/15/2022	0.00	0.00	1,653,973.00	1,653,973.00	62,613,056.20	Yes	Yes
EL DORADO	RESCUE UNION ELEMENTARY	57/61978-00-007	Modernization	G	1/30/2019	8/15/2022	0.00	0.00	1,522,341.00	1,522,341.00	64,135,397.20	Yes	No
RIVERSIDE	BANNING UNIFIED	57/66985-00-006	Modernization	G	12/24/2018	9/21/2022	2,298,541.67	0.00	5,685,610.00	7,984,151.67	72,119,548.87	No	Yes
KERN	WASCO UNION HIGH	57/63859-00-001	Modernization	G	1/31/2019	9/21/2022	0.00	0.00	1,611,039.00	1,611,039.00	73,730,587.87	Yes	Yes
SAN BERNARDINO	SAN BERNARDINO CITY UNIFIED	57/67876-00-109	Modernization	G	2/4/2019	9/21/2022	0.00	0.00	3,414,190.00	3,414,190.00	77,144,777.87	Yes	No
RIVERSIDE	PERRIS ELEMENTARY	54/67199-00-001	Charter	G	3/7/2022	9/21/2022	0.00	0.00	7,473,697.70	7,473,697.70	84,618,475.57	Yes	No
SACRAMENTO	NATOMAS UNIFIED	54/75283-00-008	Charter	G	4/13/2022	9/21/2022	0.00	0.00	1,309,299.10	1,309,299.10	85,927,774.67	Yes	Yes
KERN	WASCO UNION HIGH	57/63859-00-002	Modernization	G	2/20/2019	10/26/2022	0.00	0.00	5,550,162.00	5,550,162.00	91,477,936.67	Yes	Yes
SAN BERNARDINO	BARSTOW UNIFIED	57/67611-00-005	Modernization	G	2/25/2019	10/26/2022	0.00	0.00	640,320.00	640,320.00	92,118,256.67	Yes	Yes
LOS ANGELES	LOS ANGELES UNIFIED	54/64733-00-104	Charter	D	5/2/2022	10/26/2022	0.00	1,976,366.60	1,976,366.60	3,952,733.20	96,070,989.87	Yes	Yes
LOS ANGELES	LOS ANGELES UNIFIED	54/64733-00-104	Charter	S	5/2/2022	10/26/2022	0.00	4,940,000.00	4,940,000.00	9,880,000.00	105,950,989.87	Yes	Yes
SHASTA	CASCADE UNION ELEMENTARY	54/69914-00-001	Charter	D	5/11/2022	10/26/2022	0.00	406,984.80	406,984.80	813,969.60	106,764,959.47	Yes	Yes
SHASTA	CASCADE UNION ELEMENTARY	54/69914-00-002	Charter	D	5/11/2022	10/26/2022	0.00	126,625.00	126,625.00	253,250.00	107,018,209.47	Yes	Yes
SACRAMENTO	SAN JUAN UNIFIED	54/67447-00-008	Charter	D	6/1/2022	10/26/2022	0.00	159,714.00	159,714.00	319,428.00	107,337,637.47	Yes	No
SACRAMENTO	NATOMAS UNIFIED	54/75283-00-009	Charter	D	6/1/2022	10/26/2022	0.00	1,086,770.50	1,086,770.50	2,173,541.00	109,511,178.47	Yes	No
SACRAMENTO	NATOMAS UNIFIED	54/75283-00-010	Charter	D	6/1/2022	10/26/2022	0.00	448,150.20	448,150.20	896,300.40	110,407,478.87	Yes	No
SANTA CLARA	GILROY UNIFIED	54/69484-00-003	Charter	D	6/2/2022	10/26/2022	0.00	186,440.70	186,440.70	372,881.40	110,780,360.27	No	No
SANTA CLARA	GILROY UNIFIED	54/69484-00-004	Charter	D	6/2/2022	10/26/2022	0.00	88,864.10	88,864.10	177,728.20	110,958,088.47	No	No
ALAMEDA	OAKLAND UNIFIED	54/61259-00-012	Charter	D	6/3/2022	10/26/2022	0.00	1,434,748.20	1,434,748.20	2,869,496.40	113,827,584.87	No	Yes
MENDOCINO	POINT ARENA JOINT UNION HIGH	54/65599-00-001	Charter	D	6/3/2022	10/26/2022	0.00	35,765.50	35,765.50	71,531.00	113,899,115.87	Yes	Yes
SACRAMENTO	SACRAMENTO CITY UNIFIED	54/67439-00-009	Charter	D	6/3/2022	10/26/2022	0.00	538,007.10	538,007.10	1,076,014.20	114,975,130.07	No	No
SAN DIEGO	SAN DIEGO UNIFIED	54/68338-02-003	Charter	D	6/3/2022	10/26/2022	0.00	0.00	836,553.50	836,553.50	115,811,683.57	Yes	Yes
SAN DIEGO	SAN DIEGO UNIFIED	54/68338-02-004	Charter	D	6/3/2022	10/26/2022	0.00	0.00	715,159.50	715,159.50	116,526,843.07	Yes	Yes
ALAMEDA	HAYWARD UNIFIED	54/61192-02-003	Charter	G	3/29/2022	11/28/2022	0.00	8,200,753.40	8,200,753.40	16,401,506.80	132,928,349.87	Yes	No
ALAMEDA	HAYWARD UNIFIED	54/61192-02-004	Charter	G	3/29/2022	11/28/2022	0.00	4,886,019.60	4,886,019.60	9,772,039.20	142,700,389.07	Yes	No
ALAMEDA	OAKLAND UNIFIED	54/61259-00-011	Charter	G	7/19/2022	11/28/2022	0.00	3,923,445.70	3,923,445.70	7,846,891.40	150,547,280.47	Yes	No
ALAMEDA	OAKLAND UNIFIED	54/61259-09-008	Charter	G	7/19/2022	11/28/2022	0.00	7,999,561.30	7,999,561.30	15,999,122.60	166,546,403.07	Yes	No
ALAMEDA	OAKLAND UNIFIED	54/61259-09-009	Charter	G	7/19/2022	11/28/2022	0.00	879,528.00	879,528.00	1,759,056.00	168,305,459.07	Yes	No
SACRAMENTO	SACRAMENTO CITY UNIFIED	54/67439-00-007	Charter	G	8/8/2022	11/28/2022	0.00	6,700,840.70	6,700,840.70	13,401,681.40	181,707,140.47	Yes	Yes
SACRAMENTO	SACRAMENTO CITY UNIFIED	54/67439-00-008	Charter	G	8/8/2022	11/28/2022	0.00	6,082,527.20	6,082,527.20	12,165,054.40	193,872,194.87	Yes	Yes
ALAMEDA	OAKLAND UNIFIED	54/61259-00-006	Charter	G	12/2/2022	3/22/2023	0.00	12,661,061.30	12,661,061.30	25,322,122.60	219,194,317.47	No	No
MARIPOSA	MARIPOSA COUNTY UNIFIED	54/65532-00-001	Charter	G	12/21/2022	3/22/2023	0.00	0.00	381,627.80	381,627.80	219,575,945.27	No	No
						Total	\$6,990,264.47	\$79,883,963.60	\$132,701,717.20	\$219,575,945.27			

\*This Unfunded List (Lack of AB 55 Loans) includes \$44.1 million for 17 projects for Charter School Facilities Program Preliminary Apportionments for Design and Site Funding.

#### Unfunded Charter Preliminary as of March 22, 2023 SAB

County	School District	Application Number	Program	Approval	Received Date	SAB Date	Financial Hardship Apportionment	Loan	State Share	Total Apportionment	Prop. 47	Prop. 55	Prop. 1D	Prop. 51
ALAMEDA	OAKLAND UNIFIED	54/61259-13-002	Charter	Р	5/28/2014	5/27/2015	0.00	2,916,055.40	2,916,055.40	5,832,110.80	0.00	0.00	5,832,110.80	0.00
ALAMEDA	OAKLAND UNIFIED	54/61259-13-002	Charter	Р	5/28/2014	8/26/2015	0.00	8,558,059.50	8,558,059.50	17,116,119.00	0.00	0.00	17,116,119.00	0.00
SAN DIEGO	SAN DIEGO UNIFIED	54/68338-00-003	Charter	Р	5/18/2017	1/24/2018	0.00	0.00	5,223,938.40	5,223,938.40	0.00	0.00	0.00	5,223,938.40
SAN DIEGO	SAN DIEGO UNIFIED	54/68338-00-005	Charter	Р	5/18/2017	1/24/2018	0.00	0.00	1,852,054.20	1,852,054.20	0.00	0.00	0.00	1,852,054.20
SANTA BARBARA	LOMPOC UNIFIED	54/69229-00-001	Charter	Р	6/1/2017	1/24/2018	0.00	0.00	331,062.30	331,062.30	0.00	0.00	0.00	331,062.30
SANTA BARBARA	LOMPOC UNIFIED	54/69229-00-001	Charter	Р	6/1/2017	12/7/2021	0.00	0.00	5,616,522.90	5,616,522.90	0.00	0.00	0.00	5,616,522.90
SAN DIEGO	SAN DIEGO UNIFIED	54/68338-00-006	Charter	Р	6/2/2017	1/24/2018	0.00	0.00	23,036,581.80	23,036,581.80	0.00	0.00	0.00	23,036,581.80
SAN DIEGO	SAN DIEGO UNIFIED	54/68338-00-007	Charter	Р	6/2/2017	1/24/2018	0.00	0.00	11,742,390.90	11,742,390.90	0.00	0.00	0.00	11,742,390.90
TULARE	VISALIA UNIFIED	54/72256-00-001	Charter	Р	6/5/2017	1/24/2018	0.00	3,378,707.10	3,378,707.10	6,757,414.20	0.00	0.00	0.00	6,757,414.20
TULARE	VISALIA UNIFIED	54/72256-00-002	Charter	Р	6/5/2017	1/24/2018	0.00	5,195,620.80	5,195,620.80	10,391,241.60	0.00	0.00	0.00	10,391,241.60
SAN DIEGO	SAN DIEGO UNIFIED	54/68338-00-004	Charter	Р	5/18/2017	2/28/2018	0.00	0.00	5,649,357.60	5,649,357.60	0.00	0.00	0.00	5,649,357.60
SOLANO	VALLEJO CITY UNIFIED	54/70581-00-006	Charter	Р	5/22/2016	2/28/2018	0.00	13,277,356.90	13,277,356.90	26,554,713.80	590,900.00	2,315,550.00	12,651,864.00	10,996,399.80
SOLANO	VALLEJO CITY UNIFIED	54/70581-00-007	Charter	Р	5/22/2016	2/28/2018	0.00	452,842.20	452,842.20	905,684.40	0.00	0.00	905,684.40	0.00
SAN DIEGO	SAN DIEGO UNIFIED	54/68338-00-008	Charter	Р	6/2/2017	2/28/2018	0.00	0.00	15,156,028.80	15,156,028.80	0.00	0.00	0.00	15,156,028.80
SANTA CLARA	EAST SIDE UNION HIGH	54/69427-00-005	Charter	Р	6/5/2017	2/28/2018	0.00	13,973,119.20	13,973,119.20	27,946,238.40	0.00	0.00	0.00	27,946,238.40
SANTA CLARA	EAST SIDE UNION HIGH	54/69427-00-006	Charter	Р	6/5/2017	2/28/2018	0.00	246,867.30	246,867.30	493,734.60	0.00	0.00	0.00	493,734.60
SOLANO	VALLEJO CITY UNIFIED	54/70581-00-004	Charter	Р	5/22/2017	05/23/2018	0.00	200,755.80	200,755.80	401,511.60	401,511.60	0.00	0.00	0.00
SOLANO	VALLEJO CITY UNIFIED	54/70581-00-005	Charter	Р	5/22/2017	05/23/2018	0.00	8,001,594.70	8,001,594.70	16,003,189.40	2,076,164.03	6,036,845.61	7,820,113.01	70,066.75
LOS ANGELES	LOS ANGELES UNIFIED	54/64733-00-102	Charter	Р	6/1/2017	05/23/2018	0.00	5,109,828.80	5,109,828.80	10,219,657.60	0.00	0.00	10,219,657.60	0.00
ALAMEDA	SAN LORENZO UNIFIED	54/61309-00-003	Charter	Р	6/5/2017	12/11/2018	0.00	7,608,998.60	7,608,998.60	15,217,997.20	0.00	0.00	15,217,997.20	0.00
SACRAMENTO	SAN JUAN UNIFIED	54/67447-00-007	Charter	Р	6/5/2017	12/11/2018	0.00	0.00	3,855,763.80	3,855,763.80	0.00	0.00	3,855,763.80	0.00
LOS ANGELES	LOS ANGELES UNIFIED	54/64733-00-103	Charter	Р	5/30/2017	5/22/2019	0.00	5,159,700.00	5,159,700.00	10,319,400.00	668,718.00	3,954,930.00	5,695,752.00	0.00
BUTTE	CHICO UNIFIED	54/61424-00-006	Charter	Р	5/30/2017	2/26/2020	0.00	1,877,635.40	3,175,079.40	5,052,714.80	0.00	0.00	5,052,714.80	0.00
BUTTE	CHICO UNIFIED	54/61424-00-007	Charter	Р	5/30/2017	2/26/2020	0.00	2,555,059.80	4,584,394.80	7,139,454.60	0.00	0.00	4,847,001.60	2,292,453.00
LOS ANGELES	LOS ANGELES UNIFIED	54/64733-00-104	Charter	Р	5/2/2022	10/26/2022	0.00	18,499,799.40	18,499,799.40	36,999,598.80	0.00	0.00	18,499,799.40	18,499,799.40
SHASTA	CASCADE UNION ELEMENTARY	54/69914-00-001	Charter	Р	5/11/2022	10/26/2022	0.00	3,462,863.20	3,662,863.20	7,125,726.40	0.00	0.00	0.00	7,125,726.40
SHASTA	CASCADE UNION ELEMENTARY	54/69914-00-002	Charter	Р	5/11/2022	10/26/2022	0.00	1,139,625.00	1,139,625.00	2,279,250.00	0.00	0.00	0.00	2,279,250.00
SACRAMENTO	SAN JUAN UNIFIED	54/67447-00-008	Charter	Р	6/1/2022	10/26/2022	0.00	540,286.00	1,437,426.00	1,977,712.00	0.00	0.00	0.00	1,977,712.00
SACRAMENTO	NATOMAS UNIFIED	54/75283-00-009	Charter	Р	6/1/2022	10/26/2022	0.00	1,780,934.50	9,780,934.50	11,561,869.00	984,158.50	8,796,776.00	0.00	1,780,934.50
SACRAMENTO	NATOMAS UNIFIED	54/75283-00-010	Charter	Р	6/1/2022	10/26/2022	0.00	2,033,351.80	4,033,351.80	6,066,703.60	0.00	4,033,351.80	0.00	2,033,351.80
SANTA CLARA	GILROY UNIFIED	54/69484-00-003	Charter	Р	6/2/2022	10/26/2022	0.00	1,677,966.30	1,677,966.30	3,355,932.60	0.00	0.00	0.00	3,355,932.60
SANTA CLARA	GILROY UNIFIED	54/69484-00-004	Charter	Р	6/2/2022	10/26/2022	0.00	799,776.90	799,776.90	1,599,553.80	0.00	0.00	0.00	1,599,553.80
ALAMEDA	OAKLAND UNIFIED	54/61259-00-012	Charter	Р	6/3/2022	10/26/2022	0.00	12,912,733.80	12,912,733.80	25,825,467.60	0.00	9,358,923.80	3,553,810.00	12,912,733.80
MENDOCINO	POINT ARENA JOINT UNION HIGH	54/65599-00-001	Charter	Р	6/3/2022	10/26/2022	0.00	321,889.50	321,889.50	643,779.00	0.00	0.00	0.00	643,779.00
SACRAMENTO	SACRAMENTO CITY UNIFIED	54/67439-00-009	Charter	Р	6/3/2022	10/26/2022	0.00	2,152,028.40	4,842,063.90	6,994,092.30	0.00	0.00	0.00	6,994,092.30
SAN DIEGO	SAN DIEGO UNIFIED	54/68338-02-003	Charter	Р	6/3/2022	10/26/2022	0.00	0.00	7,528,981.50	7,528,981.50	0.00	0.00	7,528,981.50	0.00
SAN DIEGO	SAN DIEGO UNIFIED	54/68338-02-004	Charter	Р	6/3/2022	10/26/2022	0.00	0.00	6,436,435.50	6,436,435.50	0.00	0.00	5,134,935.50	1,301,500.00
						Total	0.00	123,833,456.30	227,376,528.50	351,209,984.80	4,721,452.13	34,496,377.21	123,932,304.61	188,059,850.85

\*This Charter Unfunded Preliminary list does not include \$44.1 million for 17 projects for Charter School Facilities Program Preliminary Apportionments for Design and Site Funding.

# **INFORMATION ITEM**

## SCHOOL FACILITY PROGRAM OFFICE OF PUBLIC SCHOOL CONSTRUCTION FUNDING WORKLOAD LISTING (Applications Received Through March 31, 2023)

The New Construction and Modernization projects on this list represent completed applications awaiting the Office of Public School Construction (OPSC) processing and scheduling to the State Allocation Board.

This list includes future workload that is identified as:

- Pending reflects workload that has been processed by OPSC but awaiting further information/documentation from the district.
- Reviewing reflects currently being processed by OPSC.

Pursuant to SFP Regulation Section 1859.95.1, this list also includes applications that were received, but not reviewed by OPSC. This list is presented to the State Allocation Board for acknowledgement.

This list is also available on the <u>OPSC Website</u> and is updated on the first and third Fridays of each month.

## SFP APPLICATIONS New Construction and Charter School Facilities Program - Workload as of March 31, 2023 -

			Application	OPSC Date	Estimated State	Financial	Notification
District	County	Site Name	Number	Received	Grant (a)***	Hardship (b)	Occurred**
Raymond-Knowles Union Elementary	Madera	Raymond-Knowles Elementary	50/65276-00-001	09/19/17	\$ 197,883	\$ 197,883	11/1/2019
Anaheim Union High	Orange	Oxford Academy	50/66431-05-003	08/17/18	\$ 1,470,799	\$ -	6/1/2021
Irvine Unified	Orange	Canyon View Elementary	50/73650-00-045		\$ 932,595		6/1/2021
Fairfield-Suisun Unified	Solano	E Ruth Sheldon Academy of Innovative Learning	50/70540-00-030		\$ 1,574,262		11/29/2021
Fairfield-Suisun Unified	Solano	Suisun Valley Elementary	50/70540-00-032	05/08/19	\$ 1,308,175		10/1/2022
Piedmont City Unified	Alameda	Piedmont High	50/61275-00-003	06/18/19	\$ 7,223,659		10/1/2022
Stockton Unified	San Joaquin	Rio Calaveras Elementary	50/68676-00-008	06/26/19	\$ 1,481,638	\$-	10/1/2022
Yuba County Office of Education	Yuba	Virginia School @ Yuba College	50/10587-00-008	07/16/19	\$ 239,918		11/1/2022
Los Banos Unified	Merced	San Luis High	50/65755-00-013	07/18/19	\$ 634,177	\$-	11/1/2022
Long Beach Unified	Los Angeles	Millikan High	50/64725-05-004	07/22/19	\$ 7,648,691		11/1/2022
Sanger Unified	Fresno	Madison Elementary	50/62414-00-026	07/29/19	\$ 365,374		11/1/2022
Fremont Unified	Alameda	John M Horner Junior High	50/61176-09-004	08/02/19	\$ 11,743,315	\$ -	11/1/2022
Palm Springs Unified	Riverside	Desert Hot Springs High	50/67173-00-016		\$ 1,558,238		11/1/2022
Los Banos Unified	Merced	Volta Elementary	50/65755-00-014	08/09/19	\$ 640,355	\$ -	11/1/2022
Hesperia Unified	San Bernardino	Topaz Preparatory Academy	50/75044-00-036	08/09/19	\$ 685,886		11/1/2022
Sanger Unified	Fresno	John S Wash Elementary	50/62414-00-027	08/12/19	\$ 368,316		11/1/2022
Kern High	Kern	Vista Continuation High	50/63529-00-012	08/12/19	\$ 276,267		11/1/2022
Traver Joint Elementary	Tulare	Traver Elementary	50/72223-00-002	08/14/19	\$ 419,767		11/1/2022
Kern County Office of Education	Kern	Aurora Program School	50/10157-98-006	08/16/19	\$ 5,391,482	\$ -	12/1/2022
Clovis Unified	Fresno	Clovis East High	50/62117-00-025	08/16/19	\$ 493,373		12/1/2022
Clovis Unified	Fresno	Reagan Elementary	50/62117-00-026	08/16/19	\$ 191,459	\$ -	12/1/2022
Clovis Unified	Fresno	James S Fugman Elementary	50/62117-00-027	08/16/19	\$ 230,687	\$ -	12/1/2022
Clovis Unified	Fresno	Roger S Oraze Elementary	50/62117-00-028	08/16/19	\$ 387,058		12/1/2022
Ventura Unified	Ventura	Mound Elementary	50/72652-00-004	08/20/19	\$ 514,427	\$ -	12/1/2022
Las Virgenes Unified	Los Angeles	Lupin Hill Elementary	50/64683-00-007	08/21/19	\$ 798,316		12/1/2022
Western Placer Unified	Placer	Twelve Bridges High	50/66951-00-011	08/22/19	\$ 36,763,875	\$ -	12/1/2022
Fremont Unified	Alameda	Washington High	50/61176-08-001	08/27/19	\$ 4,885,235		12/1/2022
Elk Grove Unified	Sacramento	James Rutter Middle School	50/67314-00-049	08/28/19	\$ 3,141,303		12/1/2022
Riverside Unified	Riverside	Magnolia Elementary	50/67215-00-035	08/29/19	\$ 3,558,595	\$-	12/1/2022
Folsom Cordova Unified	Sacramento	Mangini Ranch Elementary	50/67330-21-012	09/04/19	\$ 11,069,618	\$-	12/1/2022
Western Placer Unified	Placer	Scott Leaman Elementary	50/66951-00-012	09/16/19	\$ 12,794,910	\$-	12/1/2022
Fountain Valley	Orange	Masuda Middle	50/66498-00-001	09/17/19	\$ 1,085,890	\$-	12/1/2022
Riverside Unified	Riverside	Adams Elementary	50/67215-00-036	09/19/19	\$ 2,440,522	\$-	12/1/2022
Ballico-Cressey Elementary	Merced	Ballico Elementary	50/65649-00-001	09/24/19	\$ 2,778,665	\$-	12/1/2022
Saugus Union Elementary	Los Angeles	Plum Canyon Elementary	50/64998-00-020	09/26/19	\$ 1,389,799	\$-	1/4/2023
Poway Unified	San Diego	Oak Valley Middle	50/68296-00-023	10/16/19	\$ 3,018,181	\$-	1/4/2023
Rocklin Unified	Placer	Ruhkala Elementary	50/75085-00-016	10/17/19	\$ 3,108,505	\$-	1/4/2023
Lake Elsinore Unified	Riverside	Alberhill Elementary	50/75176-00-021	10/18/19	\$ 12,267,331	\$-	1/4/2023
North Cow Creek Elementary	Shasta	North Cow Creek Elementary	50/70078-00-001	10/25/19	\$ 121,970	\$ 121,970	1/4/2023
El Centro Elementary	Imperial	De Anza Magnet	50/63123-00-003	10/30/19	\$ 2,800,536	\$-	1/4/2023
Maple Elementary	Kern	Maple Elementary	50/63610-00-003	10/30/19	\$ 385,052	\$ 385,052	1/4/2023
Standard Elementary	Kern	Standard Elementary	50/63792-00-003	10/31/19	\$ 4,665,935	\$-	1/4/2023
Madera Unified	Madera	Concurrent Enrollment Middle	50/65243-00-012	10/31/19	\$ 4,134,537		1/4/2023
Tustin Unified	Orange	Legacy Magnet Academy	50/73643-00-023	11/07/19	\$ 31,899,239		1/4/2023
Riverside Unified	Riverside	Jackson Elementary	50/67215-00-037	11/15/19	\$ 3,059,678		1/4/2023
Chowchilla Elementary	Madera	Wilson Middle	50/65193-00-005	12/03/19	\$ 723,007		1/4/2023
Riverside Unified	Riverside	University Heights Middle	50/67215-00-038	12/06/19	\$ 2,699,011		1/4/2023
Dublin Unified	Alameda	Dublin High	50/75093-00-013	12/18/19	\$ 6,412,551		1/4/2023

## SFP APPLICATIONS New Construction and Charter School Facilities Program - Workload as of March 31, 2023 -

			Application	OPSC Date	Estimated State	Financial	Notification
District	County	Site Name	Number	Received	Grant (a)***	Hardship (b)	Occurred**
Riverside Unified	Riverside	King (Martin Luther Jr.) High	50/67215-00-039	01/06/20	\$ 514,585	\$-	1/4/2023
Napa Valley Unified	Napa	River Charter	50/66266-03-001	01/10/20	\$ 4,042,028	\$-	1/4/2023
Corona-Norco Unified	Riverside	Jefferson Elementary	50/67033-04-002	01/15/20	\$ 4,797,972	\$-	1/4/2023
Murrieta Valley Unified	Riverside	Murrieta Mesa High	50/75200-00-025	01/24/20	\$ 5,113,657	\$-	1/4/2023
San Bernardino City Unified	San Bernardino	Pacific High	51/67876-00-002*	09/01/22	\$ 5,713,214	\$-	
Los Angeles Unified	Los Angeles	Venice Senior High	51/64733-00-005*	10/03/22	\$ 10,093,938	\$-	
Los Angeles Unified	Los Angeles	Venice Senior High	51/64733-00-006*	10/03/22	\$ 4,586,109	\$-	1
Los Angeles Unified	Los Angeles	Roosevelt (Theodore) Senior High	51/64733-05-001*	10/04/22	\$ 6,691,474	\$-	1
Los Angeles Unified	Los Angeles	Roosevelt (Theodore) Senior High	51/64733-05-002*	10/04/22	\$ 11,406,450	\$-	1
Jurupa Unified	Riverside	Jurupa Middle	51/67090-00-001*	10/12/22	\$ 9,361,190	\$-	1
Los Angeles Unified	Los Angeles	Roosevelt (Theodore) Senior High	51/64733-05-003*	10/14/22	\$ 26,007,436	\$-	
Los Angeles Unified	Los Angeles	Huntington Park Senior High	51/64733-17-001*	10/14/22	\$ 5,777,521	\$-	
Los Angeles Unified	Los Angeles	Huntington Park Senior High	51/64733-17-002*	10/14/22	\$ 6,141,596	\$-	1
Los Angeles Unified	Los Angeles	Huntington Park Senior High	51/64733-17-003*	10/14/22	\$ 16,574,443	\$-	1
Los Angeles Unified	Los Angeles	North Hollywood High	51/64733-22-001*	12/01/22	\$ 5,929,019	\$-	1
Los Angeles Unified	Los Angeles	North Hollywood High	51/64733-22-002*	12/01/22	\$ 714,355	\$-	1
Albany Unified	Alameda	Marin Elementary	51/61127-00-003*	12/22/22	\$ 6,164,559	\$-	1
Visalia Unified	Tulare	Blue Oak Academy	54/72256-00-001	01/18/23	\$ 2,880,936	\$-	1
Visalia Unified	Tulare	Blue Oak Academy	54/72256-00-002	01/18/23	\$ 4,509,555	\$-	1
San Diego Unified	San Diego	America's Finest Charter	54/68338-00-003	01/20/23	\$ 7,462,947	\$-	1
San Diego Unified	San Diego	San Diego Global Vision Academy	54/68338-00-005	01/20/23	\$ 3,161,831	\$-	
San Diego Unified	San Diego	Gompers Preparatory Academy	54/68338-00-006	01/20/23	\$ 32,020,157	\$-	
San Diego Unified	San Diego	Albert Einstein Charter Elementary	54/68338-00-007	01/20/23	\$ 16,573,129	\$-	1
Lompoc Unified	Santa Barbara	Manzanita Public Charter	54/69229-00-001	01/20/23	\$ 6,894,427	\$-	
Trona Joint Unified	San Bernardino	Trona High	51/67892-00-001	02/14/23	\$ 13,874,215		
San Diego USD	San Diego	San Diego Cooperative Charter School	54/68338-00-004	02/24/23	\$ 9,048,740	\$-	
San Diego USD	San Diego	O'Farrell Community School	54/68338-00-008	02/24/23	\$ 34,072,146	\$-	
Vallejo ŪSD	Solano	MIT Academy Middle	54/70581-00-004	02/28/23	\$ 339,592	\$-	
Vallejo USD	Solano	MIT Academy Middle	54/70581-00-005	02/28/23	\$ 15,070,338		
Vallejo USD	Solano	MIT Academy High	54/70581-00-006	02/28/23	\$ 23,287,880		
Vallejo USD	Solano	MIT Academy High	54/70581-00-007	02/28/23	\$ 627,306	\$-	
	÷	· · ·			\$ 501,432,807	\$ 1,364,589	1
					Total	\$ 502,797,396	1

.S \$	NEW CONSTRUCTION FUNDING SUB-TOTALS	216,448,303	\$ 1,364,589
IC \$	NEW CONSTRUCTION FACILITY HARDSHIP - NON SEISMIC	13,874,215	\$ -
	NEW CONSTRUCTION FUNDING TOTAL		\$ 231,687,108
IC \$	NEW CONSTRUCTION FACILITY HARDSHIP - SEISMIC	115,161,304	\$ -
.S \$	CHARTER SCHOOLS	155,948,984	\$ -

(a) Represents estimated state share of project including excessive cost grants. Amounts shown have not been reviewed by OPSC for compliance with all School Facility Program requirements.

(b) Represents estimated financial hardship. Amounts shown have not been reviewed by OPSC for compliance with all School Facility Program requirements.

\*Facility Hardship project requesting Seismic Mitigation Program funding.

\*\* School districts have been notified that the Office of Public School Construction will begin processing the district's application in the near future.

			Application	OPSC Date	Estimated State	Financial	Notification
District	County	Site Name	Number	Received	Grant (a)***	Hardship (b)	Occurred**
Los Angeles Unified	Los Angeles	Woodrow Wilson Senior High	57/64733-00-658	03/07/18	\$ 3,778,899		4/2/2020
Los Angeles Unified	Los Angeles	Humphreys Avenue Elementary	57/64733-00-687		\$ 6,897,346		1/4/2021
Willows Unified	Glenn	Willows Intermediate	57/62661-00-006	08/17/18			6/1/2021
Central Union Elementary	Kings	Akers Elementary	57/63883-00-001	08/22/18			7/15/2021
Central Union Elementary	Kings	Central Elementary	57/63883-00-003	08/22/18			7/15/2021
Central Union Elementary	Kings	Stratford Elementary	57/63883-00-004	08/22/18			7/15/2021
Hope Elementary	Tulare	Hope Elementary	57/71944-00-002	01/18/19			2/1/2021
Fremont Unified	Alameda	Steven Millard Elementary	57/61176-00-043	01/24/19	\$ 582,885	\$ -	2/1/2021
Huntington Beach City Elementary	Orange	Ethel Dwyer Middle	57/66530-00-020	01/25/19	\$ 2,955,708	\$ -	3/2/2022
San Bernardino City Unified	San Bernardino	North Park Elementary	57/67876-00-110	02/15/19	\$ 1,263,683		5/2/2022
Temecula Valley Unified	Riverside	James L Day Middle	57/75192-00-016	02/15/19	\$ 3,086,295		1/6/2023
Downey Unified	Los Angeles	Rio San Gabriel Elementary	57/64451-00-032	02/19/19	\$ 2,440,923		5/2/2022
Los Angeles Unified	Los Angeles	Crenshaw Senior High	57/64733-00-721		\$ 13,126,327		6/6/2022
Downey Unified	Los Angeles	Unsworth (Edith) Elementary	57/64451-00-035	04/11/19	\$ 1,821,033	\$ -	
El Tejon Unified	Kern	Frazier Park Elementary	57/75168-00-001	05/20/19			10/1/2022
El Tejon Unified	Kern	Frazier Mountain High	57/75168-00-002	05/20/19	\$ 253,703		10/1/2022
El Tejon Unified	Kern	El Tejon Elementary	57/75168-00-003	05/20/19			10/1/2022
Tustin Unified	Orange	C C Lambert Elementary	57/73643-00-023	05/31/19	\$ 563,209	\$-	10/1/2022
Tustin Unified	Orange	Robert Heideman Elementary	57/73643-00-025	05/31/19	\$ 921,615	\$-	10/1/2022
Yuba County Office of Education	Yuba	Virginia School	57/10587-00-006	06/13/19	\$ 282,975	\$ 188,650	10/1/2022
Whittier City Elementary	Los Angeles	Orange Grove Elementary	57/65110-00-016	06/13/19	\$ 1,689,998	\$-	10/1/2022
San Francisco Unified	San Francisco	Washington (George) High	57/68478-63-006	06/14/19	\$ 16,508,360	\$-	10/1/2022
Whittier City Elementary	Los Angeles	Lou Henry Hoover Elementary	57/65110-00-017	06/26/19	\$ 2,910,388	\$-	10/1/2022
Eureka City Schools	Humboldt	Lincoln Elementary	57/75515-00-012	06/28/19	\$ 2,151,390	\$-	10/1/2022
Moreno Valley Unified	Riverside	Serrano Elementary	57/67124-00-017	07/11/19			11/2/2022
Moreno Valley Unified	Riverside	Hidden Springs Elementary	57/67124-00-018	07/11/19	\$ 1,277,989	\$ 851,993	11/2/2022
Moreno Valley Unified	Riverside	Hendrick Ranch Elementary	57/67124-00-019	07/11/19	\$ 1,818,818		11/2/2022
Moreno Valley Unified	Riverside	Cloverdale Elementary	57/67124-00-020	07/11/19	\$ 3,815,272		11/2/2022
Moreno Valley Unified	Riverside	Bear Valley Elementary	57/67124-00-021	07/11/19	\$ 4,476,071	\$ 2,984,047	11/2/2022
Moreno Valley Unified	Riverside	Mountain View Middle	57/67124-00-022	07/11/19	\$ 6,770,235	\$ 4,513,490	11/2/2022
Moreno Valley Unified	Riverside	Honey Hollow Elementary	57/67124-00-023	07/11/19	\$ 3,141,216	\$ 2,094,144	11/2/2022
Moreno Valley Unified	Riverside	Ridge Crest Elementary	57/67124-00-024	07/11/19	\$ 2,695,299		11/2/2022
Yuba County Office of Education	Yuba	Virginia School	57/10587-00-005		\$ 843,714		11/2/2022
Placer Union High	Placer	Del Oro High	57/66894-00-015	07/19/19	\$ 3,939,831		11/2/2022
Azusa Unified	Los Angeles	Charles H Lee Elementary	57/64279-00-026		\$ 2,799,664		11/2/2022
Azusa Unified	Los Angeles	Gladstone High	57/64279-00-027	07/22/19		\$-	11/2/2022
Galt Joint Union Elementary	Sacramento	Vernon E Greer Elementary	57/67348-00-004	07/22/19	\$ 2,249,078	\$-	11/2/2022
Washington Unified	Yolo	Elkhorn Village Elementary	57/72694-00-018	07/23/19	\$ 1,425,135		11/2/2022
San Jose Unified	Santa Clara	Leland High	57/69666-00-052	07/26/19	\$ 2,172,167	\$-	11/2/2022
Montague Elementary	Siskiyou	Montague Elementary	57/70417-00-002	07/26/19	\$ 1,221,836		11/2/2022
Tulare County Office of Education	Tulare	LB Hill Learning Cntr	57/10546-00-007	08/02/19	\$ 1,360,110		11/2/2022
Fremont Unified	Alameda	John M Horner Junior High	57/61176-00-055	08/02/19	\$ 3,154,754		11/2/2022
San Francisco Unified	San Francisco	Milk (Harvey) Civil Rights Elementary	57/68478-00-063	08/05/19	\$ 1,059,695		11/2/2022
Novato Unified	Marin	San Marin High	57/65417-00-025	08/07/19	\$ 756,041		11/2/2022
Redwood City Elementary	San Mateo	John F Kennedy Middle	57/69005-00-007	08/08/19	\$ 3,277,173		11/2/2022
Los Angeles Unified	Los Angeles	Audubon Middle	57/64733-00-724	08/09/19	\$ 2,245,921		11/2/2022
Los Angeles Unified	Los Angeles	Tenth Street Elementary	57/64733-00-725	08/09/19	\$ 2,319,140		11/2/2022
Roseville Joint Union High	Placer	Granite Bay High	57/66928-00-006	08/09/19	\$ 2,784,623		11/2/2022

			Application	OPSC Date	Estimated State	Financial	Notification
District	County	Site Name	Number	Received	Grant (a)***	Hardship (b)	Occurred**
Roseville Joint Union High	Placer	Oakmont High	57/66928-00-007	08/09/19	\$ 3,192,270		11/2/2022
Monson-Sultana Joint Union Elementary	Tulare	Monson-Sultana Elementary	57/72009-00-003	08/09/19	\$ 905,713		11/2/2022
Culver City Unified	Los Angeles	La Ballona Elementary	57/64444-00-017	08/12/19	\$ 448,287	\$ -	11/2/2022
Novato Unified	Marin	Novato High	57/65417-00-026	08/12/19	\$ 1,432,028		11/2/2022
Corona-Norco Unified	Riverside	Norco Intermediate	57/67033-00-022	08/12/19	\$ 812,816		11/2/2022
Stockton Unified	San Joaquin	Cleveland Elementary	57/68676-00-042	08/12/19	\$ 3,874,216	\$ -	11/2/2022
Moreno Valley Unified	Riverside	Canyon Springs High	57/67124-00-025	08/13/19	\$ 15,244,687	\$-	11/2/2022
Orange Unified	Orange	Canyon High	57/66621-00-058	08/14/19	\$ 7,032,986	\$ -	11/2/2022
Kern High	Kern	Bakersfield High	57/63529-00-012	08/16/19	\$ 13,705,939	\$-	12/1/2022
Tahoe-Truckee Unified	Placer	Sierra Expeditionary Learning	57/66944-00-020	08/16/19	\$ 1,146,384	\$-	12/1/2022
Los Angeles Unified	Los Angeles	Sixty-Eight Street Elementary	57/64733-00-726	08/19/19	\$ 1,690,286	\$ -	12/1/2022
Whittier City Elementary	Los Angeles	Mill Elementary	57/65110-00-018	08/19/19	\$ 1,393,200		12/1/2022
Grass Valley Elementary	Nevada	Grass Valley Charter	57/66332-00-003	08/19/19	\$ 2,556,209	\$ -	12/1/2022
Grass Valley Elementary	Nevada	Margaret G Scotten Elementary	57/66332-00-004	08/19/19	\$ 2,476,211		12/1/2022
Los Nietos	Los Angeles	Aeolian Elementary	57/64758-00-006	08/23/19	\$ 2,812,991		12/1/2022
Elk Grove Unified	Sacramento	Joseph Kerr Middle	57/67314-00-036	08/23/19	\$ 2,188,989		12/1/2022
Moraga Elementary	Contra Costa	Camino Pablo Elementary	57/61747-00-004	08/26/19	\$ 701,440		12/2/2022
Le Grand Union	Merced	Le Grand Elementary	57/65722-00-002	08/26/19	\$ 302,660	\$ 201,774	12/2/2022
Lucia Mar Unified	San Luis Obispo	Oceano Elementary	57/68759-00-017	08/26/19	\$ 1,690,526		12/1/2022
Lucia Mar Unified	San Luis Obispo	Mesa Middle	57/68759-00-018	08/26/19	\$ 2,934,810		12/1/2022
Colusa Unified	Colusa	Burchfield Primary	57/61598-00-001	08/28/19	\$ 1,147,073		12/1/2022
Colusa Unified	Colusa	Colusa High	57/61598-00-002	08/28/19	\$ 1,178,921		12/1/2022
Colusa Unified	Colusa	Egling Middle	57/61598-00-003	08/28/19	\$ 1,413,093		12/1/2022
Desert Sands Unified	Riverside	Indio Middle	57/67058-00-020		\$ 4,500,965		12/1/2022
Riverside Unified	Riverside	Magnolia Elementary	57/67215-00-042		\$ 670,308		12/2/2022
Riverside Unified	Riverside	Fremont Elementary	57/67215-00-043	08/29/19	\$ 1,494,294		12/1/2022
Saddleback Valley Unified	Orange	Rancho Santa Margarita	57/73635-00-042	08/29/19	\$ 6,019,974		12/1/2022
Azusa Unified	Los Angeles	Murray Elementary	57/64279-00-028	08/30/19	\$ 1,372,382		12/2/2022
San Francisco Unified	San Francisco	Garfield Elementary	57/68478-79-005	08/30/19	\$ 1,805,257		12/2/2022
Kern Union High	Kern	North High	57/63529-00-013	09/03/19	\$ 4,559,315		12/1/2022
Chicago Park Elementary	Nevada	Chicago Park Elementary	57/66316-00-004		\$ 242,080		12/1/2022
Chicago Park Elementary	Nevada	Chicago Park Community Charter	57/66316-00-005	09/04/19	\$ 439,813		12/1/2022
Bennett Valley Union Elementary	Sonoma	Yulupa Elementary	57/70623-00-007	09/12/19	\$ 264,042		12/1/2022
Hanford Elementary	Kings	Lincoln Elementary	57/63917-00-007	09/13/19	\$ 2,683,314	\$ -	12/1/2022
Hanford Elementary	Kings	George Washington	57/63917-00-008	09/13/19	\$ 2,476,072		12/1/2022
Desert Sands Unified	Riverside	Kennedy Elementary	57/67058-00-021	09/16/19	\$ 402,918		12/1/2022
Newport-Mesa Unified	Orange	Wilson Elementary	57/66597-00-051		\$ 1,802,983		12/2/2022
San Jose Unified	Santa Clara	Willow Glen High	57/69666-00-053	09/17/19	\$ 2,212,543		12/1/2022
San Jose Unified	Santa Clara	Lincoln High	57/69666-00-054	09/17/19	\$ 2,538,379		12/1/2022
Moreno Valley Unified	Riverside	Vista Heights	57/67124-00-026	09/19/19	\$ 6,163,856		12/2/2022
Riverside Unified	Riverside	Adams Elementary	57/67215-00-044	09/19/19	\$ 1,012,227		12/1/2022
Panama-Buena Vista Union	Kern	Panama Elementary	57/63362-00-006	09/26/19	\$ 3,301,060		1/4/2023
Saugus Union Elementary	Los Angeles	Plum Canyon Elementary	57/64998-00-010	09/26/19	\$ 1,233,580		1/4/2023
Etiwanda Elementary	San Bernardino	Windrows Elementary	57/67702-00-003	09/26/19	\$ 3,255,348		1/4/2023
Walnut Valley Unified	Los Angeles	Diamond Bar High	57/73460-00-013	09/30/19	\$ 13,519,632	\$ -	1/4/2023
Center Joint Unified	Sacramento	Oak Hill Elementary	57/73973-00-006		\$ 3,641,528		1/4/2023
Garden Grove Unified	Orange	Genevieve M Crosby Elementary	57/66522-00-095	10/05/19	\$ 887,314		1/4/2023
Moreno Valley Unified	Riverside	Badger Springs Middle	57/67124-00-027		\$ 5,234,589		1/4/2023

District         County         Site Name         Received         Grant (a)**         Hardsh(p)         Occurs           Alla Vista Elementary         Tulare         Rockford Elementary         577/1811-00-002         1008/19         \$             41.86         5.81.104.555         14/2           Rockford Elementary         Tulare         Rockford Elementary         577/8120-002         1009/19         \$             4.82.444         \$             1.44.244         \$             1.44.244         \$             1.44.244         \$             1.44.244         \$             1.44.24.44         \$             1.44.24.44         \$             1.44.24.244         \$             1.44.24.244         \$             1.44.24.244         \$             1.44.24.24.24.24.24.24.24.24.24.24.24.24.				Application	OPSC Date	Est	timated State	F	inancial	Notification
Alta Vista Elementary         Tutare         Atta Vista Elementary         577/200-0002         1008/19         \$         1.104.555         14.20           Wheatland Union High         Yuba         Wheatland Linoin High         577/200-00.002         1008/19         \$         3.786,222         \$         14.20           Wheatland Linoin High         Wuba         Wheatland Elementary         577/800-00.002         1001/19         \$         3.786,222         \$         14.20           Montery Pennsula Unified         Montery Monte Vista Elementary         577/800-00.033         1011/19         \$         550,516         \$         14.20           Montery Pennsula Unified         Montery Monte Vista Elementary         577/800-00.035         1011/19         \$         2.092,613         \$         14.40           Montery Pennsula Unified         Montery Monteval         Montery Pennsula Unified         Tutare Scottering         \$         778/33-00-077         1017/19         \$         376.328         \$         14.40           Sacramento City Unified         Sacramento West High         577/233-00-078         1017/19         \$         1.243.180         \$         14.42           Whiter City Elementary         Los Angeles         Danie Phelan Elementary         577/6731-00-078         1017/19         \$<	District	County	Site Name							Occurred**
Rockord Elementary         Tutare         Rockord Elementary         9772090-0002         10008119         \$         442.844         \$         1147           Montery Peninsula Unified         Montery Peninsula Unified         Montery Highand Elementary         5776092-00-023         1011119         \$         505.16         \$         1442.844         \$         1442.844         \$         1442.844         \$         1442.844         \$         1442.844         \$         1442.844         \$         1442.844         \$         1442.847         \$						-				1/4/2023
Wheatiand Union High         Yuba         Wheatiand Union High         9772660-0002         10/09/19         \$         3786.222         \$         1142           Monterey Peninsula Unified         Monterey Construit         5766092-00-034         10/11/19         \$         591.138         \$         1442           Monterey Peninsula Unified         Monterey Monte Vista Elementary         5766092-00-035         10/11/19         \$         259.24         \$         1442           Monterey Peninsula Unified         Monterey Monte Vista Elementary         5766092-00-036         10/11/19         \$         754.887         \$         1442           Garden Grove Unified         Crange         Alamitos Intermediate         5766922-00-044         10/15/19         \$         319.123         \$         1442           Sacramento City Unified         Sacramento American Legion High Continuation         5767439-00-078         10/17/19         \$         540.268         \$         1442           Vasintigon Unified         Yuba         Darage Elementary         5776511-00-038         10/12/19         \$         176.864.08         1442           Vasintigon Unified         Sacramento Zity Unified         Sacra									-	1/4/2023
Montery Perinsula Unified         Montery         High and Elementary         5766028-00-33         10/11/19         \$         611,318         \$         -         1442           Montery Perinsula Unified         Montery Minina Vista Elementary         5766032-00-35         10/11/19         \$         505,516         \$         1442           Montery Perinsula Unified         Montery Minina Vista Elementary         5766032-00-36         10/11/19         \$         576,887         \$         1442           Garden Grove Unified         Orange         Excelsor Elementary         576632-00-068         10/15/19         \$         312,323         \$         1442           Sacramento Unified         Orange         American Legion High Continuation)         5767433-00-077         10/17/19         \$         542,328         \$         1442           Washington Unified         Yolo         Washington Middle College High         577/2694-00-01         10/17/19         \$         14,324,306         \$         1442           Whiter City Elementary         Los Angeles         Daniel Phelan Elementary         57/66110-00-021         10/23/19         \$         1,643,4996         \$         1442           Whiter City Elementary         Los Angeles         Daniel Phelan Elementary         57/66110-00-021         10/23/									-	1/4/2023
Monterey Peninsula Unified         Monterey         Highiand Elementary         5766032-00-38         101/11/9         \$         550,316         \$         1442           Monterey Peninsula Unified         Monterey         Montery Peninsula Unified         Monterey         Montery Peninsula Unified         766032-00-038         101/11/9         \$         576632-00-048         101/11/9         \$         764,887         \$         1442           Garden Grove Unified         Orange         Exacity Elementary         5766522-00-068         101/15/19         \$         436,386         \$         1442           Sacamento City Unified         \$         1442           Vashington Unified         Yoa         Washington Middle College High         57772650-00-01         101/17/19         \$         1442           Visiter City Elementary         Los Angeles         Lydia Jackson Elementary         576611-00-021         102/319         \$         1.442           Whitter City Elementary         Los Angeles         Lydia Jackson Elementary         576611-00-021         102/319         \$         1.442           Whitter City Elementary         Los Angeles         Lydia Jackson Elementar									-	1/4/2023
Montery Peninsula Unified         Montery Maria Vista Elementary         57/66082-00-35         01/11/10         \$         2.002.964         \$         1/14/ Garden Grove Unified           Garden Grove Unified         Orange         Excelsior Elementary         57/66522-00-964         10/15/19         \$         422,007         \$         1/14/ Garden Grove Unified         \$         75/6522-00-964         10/15/19         \$         422,007         \$         -         1/14/ Garden Grove Unified         \$         319,123         \$         1/14/ Garden Grove Unified         \$         319,123         \$         1/14/ Garden Grove Unified         \$         319,123         \$         1/14/ Garden Grove Unified         \$         37/67/39-00/77         1/01/719         \$         540,288         \$         1/14/ Garden Grove Unified         \$         1/14/ Garden Unified									-	1/4/2023
Monterey         Marina Vista Elementary         57/66082-00.036         01/14/19         S         754.887         S         -         11/17           Garden Grove Unified         Orange         Kacelior Elementary         57/66522-00.036         10/15/19         S         319.123         S         -         11/17           Garden Grove Unified         Sacramento City Un	· · ·					\$			-	1/4/2023
Garden Grove Unified         Orange         Excelsion Elementary         57/66822-00-094         101/51/1         \$         422,007         \$         -         114/47           Garden Grove Unified         Sacramento Chy Unifie	1		· · · · · · · · · · · · · · · · · · ·				, ,		-	1/4/2023
Garden Grove Unfied         Orange         Alamitos Intermediale         57/8652-00-096         10/15/19         \$         319,123         \$         1           Sacramento City Unfied         Sacramento         Merican Legion High (Contunation)         57/87439-00-0778         10/17/19         \$         340,288         \$         14/47           Sacramento City Unfied         Sacramento         West Campus         57/87439-00-078         10/17/19         \$         14.23,180         \$         14/47           Washington Unfied         Yolo         Washington Middle Coltege High         57/72854-00-019         10/17/19         \$         14.23,180         \$         14/47           Whitter City Elementary         Los Angeles         Daniel Pheiane Elementary         57/8511-00-020         10/23/19         \$         14.34,996         \$         14/47           Whitter City Elementary         Los Angeles         Vest Whitter City Elementary         57/8511-00-021         10/23/19         \$         26.06.640         \$         14/47           Wonterey Peninsula Unfied         Monterey         Forulks Ranch Elementary         57/86032-00-031         10/23/19         \$         260.66.640         \$         14/47           Monterey Peninsula Unfied         Monterey         Foroina Alternative         57/									-	1/4/2023
Sacramento City Unified         Sacramento         American Legion High (Continuation)         57/761439-00-077         101/17/19         \$         376,386         \$         114/2           Washington Unified         Yolo         Washington Middle College High         57/72849-00-019         101/17/19         \$         14/2         14/2           Washington Unified         Tulare         Golden West High         57/72849-00-019         101/17/19         \$         11/715.965         \$         14/2           Whitter City Elementary         Los Angeles         Daniel Phelan Elementary         57/6511-00-020         10/23/19         \$         1,745.960         \$         14/42           Whitter City Elementary         Los Angeles         Unital Action Science         57/6511-00-020         10/23/19         \$         5,566.584         \$         14/42           Montery Peninsula Unified         Monterey         Low Angeles         Low Angeles         14/42         2,043.300         \$         14/42           Montery Peninsula Unified         Monterey         La Mesa Elementary         57/66032-00.381         10/25/19         \$         550.482         \$         14/42           Monterey Peninsula Unified         Monterey         Elementary         57/66032-00.303         10/25/19         \$						· ·			-	1/4/2023
Sacramento City Unified         Searamento         West Campus         57/87439-00-078         10/17/19         \$         540,288         \$         -         14/42           Washington Unified         Yolo         Washington Unified         57/72894-00-031         10/17/19         \$         14/32,3108         \$         -         14/42           Whitter City Elementary         Los Angeles         Daniel Phetane Elementary         57/86110-00-020         10/2719         \$         1,696,408         \$         -         14/42           Whitter City Elementary         Los Angeles         Uvest Winter Elementary         57/86110-00-020         10/22119         \$         5,686,404         \$         -         14/42           Elk Grove Unified         Monterey         La Meas Elementary         57/86131-00-037         10/27119         \$         2,043,360         \$         -         14/42           Monterey Peninsula Unified         Monterey         La Meas Elementary         57/86132-00-037         10/27119         \$         66,640         \$         -         14/42           Monterey Peninsula Unified         Monterey         La Meas Elementary         57/86182-00-021         10/27119         \$         56,642         \$         -         14/42           Redwood Cit									-	1/4/2023
Washington Unified         Yolo         Washington Middle College High         577/2864-00-019         10/17/19         \$         1,243,180         \$         -         14/42           Visialia Unified         Tulare         Golden West High         5772256-00-031         10/18/19         \$         1,769,640         \$         -         14/42           Whitter City Elementary         Los Angeles         Dyala Ackson Elementary         57765110-00-021         10/23/19         \$         5,566,584         \$         -         14/42           Whitter City Elementary         Los Angeles         West Whitter Elementary         57765110-00-021         10/23/19         \$         5,566,584         \$         -         14/42           Monterey Peninsula Unified         Monterey         La Mess Elementary         57760052-00-033         10/25/19         \$         666,840         \$         -         14/42           Monterey Peninsula Unified         Monterey         Los Angeles         Dos Caminos Elementary         57760052-00-0038         10/25/19         \$         50.642         \$         -         14/42           North Cow Creek Elementary         Shasta         North Cow Creek Elementary         57764857-00-000         10/31/19         \$         3.43.600         \$         - <td< td=""><td></td><td>Sacramento</td><td></td><td>57/67439-00-078</td><td>10/17/19</td><td>\$</td><td>540.268</td><td>\$</td><td>-</td><td>1/4/2023</td></td<>		Sacramento		57/67439-00-078	10/17/19	\$	540.268	\$	-	1/4/2023
Visalia Ünified         Tutare         Colden West High         577/2256-00-031         10/14/19         \$         11/715.960         \$         -         14/42           Whittier City Elementary         Los Angeles         Lydia Jackson Elementary         57/65110-00-020         10/23/19         \$         1.769.840         >         14/42           Whitter City Elementary         Los Angeles         Lydia Jackson Elementary         57/65110-00-020         10/23/19         \$         5.566.584         \$         -         14/42           Whitter City Elementary         Los Angeles         West Whitter Elementary         57/66092-00037         10/24/19         \$         2.043.360         \$         -         14/42           Monterey Peninsula Unified         Monterey         Faothill Elementary         57/66092-0037         10/24/19         \$         260.145         \$         -         14/42           Redwood City Elementary         San Mateo         Orion Allermative         57/66092-0038         10/25/19         \$         260.145         \$         -         14/42           Redwood City Elementary         Los Angeles         Doc Carreix Elementary         57/66078-00-001         10/31/19         \$         3.06.17         -         14/42           Redwood City Elementary									-	1/4/2023
Whitter City Elementary         Los Angeles         Daniel Phelan Elementary         5776511-0-00-20         10/23/19         \$         1.769,84.0         \$         -         114/2           Whitter City Elementary         Los Angeles         West Whitter Elementary         5776511-00-020         10/23/19         \$         5.566,584         \$         -         114/2           Elk Grove Unified         Sacramento         Foults Ranch Elementary         57765140-0037         10/23/19         \$         2.043,360         \$         -         114/2           Monterey Peninsula Unified         Monterey         Foults Ranch Elementary         57766092-00-037         10/23/19         \$         560,482         \$         -         114/2           Monterey Peninsula Unified         Monterey         Foults Status         North Cow Creek Elementary         57766032-00-038         10/25/19         \$         550,482         \$         -         114/2           North Cow Creek Elementary         Snasta         North Cow Creek Elementary         57764357-00-002         10/31/19         \$         334,060         \$         222,707         14/42           Glendale Unified         Los Angeles         Doleg View         57764358-00-001         11/14/19         \$         1334,060         \$         222,70			Golden West High						-	1/4/2023
Whitter City Elementary         Los Angeles         L/dia Jackson Elementary         57/65110-00-202         10/23/19         \$         1.434.996         \$         -         14/42           Whitter City Elementary         Los Angeles         West Whitter Elementary         57/65110-00-202         10/23/19         \$         2.643.360         \$         -         14/42           Elk Grove Unified         Monterey         La Meas Elementary         57/66092-00-037         10/25/19         \$         2.603.360         \$         -         14/42           Monterey Peninsula Unified         Monterey         La Meas Elementary         57/60092-00-038         10/25/19         \$         5566.864         \$         -         14/42           Redwood City Elementary         Shasta         North Cow Creek Elementary         57/64857-00-002         10/25/19         \$         5566.864         \$         -         14/42           Palmdale Elementary         Monterey         Los Angeles         College View         57/64867-00-002         10/3119         \$         3.313.007         \$         -         14/42           Glendale Unified         Los Angeles         Dos Caminos Elementary         57/64867-00-003         10/3119         \$         3.340.60         \$         2.21/27.71         14/42<									-	1/4/2023
Whitter City Elementary         Los Angeles         West Whitter Elementary         57/65110-00-21         10/23/19         \$         5.566,584         \$         -         1/4/2           Elk Grove Unified         Sacramento         Foulks Ranch Elementary         57/66092-00-037         10/25/19         \$         2.60,145         \$         -         1/4/2           Monterey Peninsula Unified         Monterey         La Mesa Elementary         57/66092-00-038         10/25/19         \$         2.60,145         \$         -         1/4/2           Redwood City Elementary         San Mateo         Oricin Alternative         57/66092-00-038         10/25/19         \$         252,263         \$         168,176         1/4/2           North Cow Creek Elementary         Los Angeles         Dos Camioos Elementary         57/64867-00-002         10/32/19         \$         334,060         \$         -         1/4/2           Gendale Unified         Kings         John Muir Middle         57/63891-00-014         11/08/19         \$         344,060         \$         2.27,07         1/4/2           Corcorar Joint Unified         Kings         John Muir Middle         57/63891-00-014         11/08/19         \$         1.14/2           Stiverside Unified         Kings         John									-	1/4/2023
Elk Grove Unified         Sacamento         Foulks Ranch Elementary         57/67314-00-037         10/26/19         \$         2.043.380         \$         -         11/4/2           Monterey Peninsula Unified         Monterey         La Mesa Elementary         57/66092-00-038         10/25/19         \$         2666.640         \$         -         11/4/2           Monterey Peninsula Unified         Monterey         Foothill Elementary         57/66092-00-038         10/25/19         \$         2666.640         \$         -         11/4/2           Redwood City Elementary         Shasta         Notth Cow Creek Elementary         57/769005-00-002         10/25/19         \$         250.620         \$         -         11/4/2           Paimdale Elementary         Los Angeles         College View         57/64857-00-002         10/31/19         \$         334,060         \$         22.27.07         11/4/2           Genoran Joint Unified         Kings         Mark Twain Elementary         57/66084-00-016         11/08/19         \$         188.849         \$         -         11/4/2           Corcoran Joint Unified         Kings         Mark Twain Elementary         57/6391-00-016         11/08/19         \$         168.660         \$         -         11/4/2									-	1/4/2023
Interper Peninsula Unified         Monterey         La Mesa Elementary         57/66092-00-037         10/25/19         \$         260,145         \$         11/4/2           Monterey Peninsula Unified         Monterey         Foothill Elementary         57/66092-00-038         10/25/19         \$         666,640         \$         11/4/2           Redwood City Elementary         San Mateo         Orion Alternative         57/76078-00-001         10/25/19         \$         522,263         \$         168,776         11/4/2           North Cow Creek Elementary         Shasta         North Cow Creek Elementary         57/764857-00-002         10/23/19         \$         252,263         \$         168,776         11/4/2           Glendale Unified         Los Angeles         College View         57/64857-00-0049         10/23/19         \$         1,313,607         \$         1/4/4           Gorcoran Joint Unified         Kings         John Muir Middle         57/763891-00-014         11/08/19         \$         1,888,499         \$         1/4/4/2           Sylvan Union Elementary         Glenna         Plaza Elementary         57/63891-00-014         11/08/19         \$         1,888,499         \$         1/4/4/2           Sylvan Union Elementary         Glenna         Plaza Elementary									-	1/4/2023
Monterey Peninsula Unified         Monterey         Foothill Elementary         S7/66092-00-038         10/25/19         \$         666,640         \$         11/4/2           Redwood City Elementary         San Mateo         Orion Alternative         57/69005-00-008         10/25/19         \$         550,482         \$         14/42           North Cow Creek Elementary         Los Angeles         Dos Caminos Elementary         57/6408-0-004         10/30/19         \$         906,607         \$         -         11/4/2           Glendale Unified         Los Angeles         College View         57/6408-0-004         10/31/19         \$         334,060         \$         222,707         11/4/2           Mission Linementary         Monterey         Mission Elementary         57/63891-00-015         11/08/19         \$         1.888,499         \$         -         11/4/2           Corcoran Joint Unified         Kings         Mark Twain Elementary         57/63891-00-015         11/08/19         \$         1.888,499         \$         -         11/4/2           Stanislaus         Elementary         Kings         Mark Twain Elementary         57/63891-00-011         11/18/19         \$         1.742.2         1/4/2           Restride Unified         Romersidue         Sinfermont									-	1/4/2023
Redwood City Elementary         San Mateo         Orion Alternative         57/6905-00-008         10/25/19         \$550.482         \$         11/47           North Cow Creek Elementary         Shasta         North Cow Creek Elementary         57/64857-00-002         10/25/19         \$         252.263         \$         168,176         11/42           Glendale Unified         Los Angeles         College View         57/64857-00-002         10/31/19         \$         334,060         \$         -         11/42           Glendale Unified         Los Angeles         College View         57/64867-00-003         10/31/19         \$         334,060         \$         -         11/42           Corcoran Joint Unified         Kings         John Muir Middle         57/63981-00-015         11/08/19         \$         1.688,860         >         -         11/42           Riverside Unified         Kings         Mark Twain Elementary         57/6281-00-015         11/14/19         \$         418,281         \$         -         11/42           Sylvan Union Elementary         Glenn         Plaza Elementary         57/76245-00-005         11/14/19         \$         1.688,860         \$         -         11/42           Harford Elementary         Stranislaus         Elizabeth Ust									-	1/4/2023
North Cow Creek Elementary         57/70078-00-001         10/25/19         \$ 252,263         \$ 168,176         1/4/2           Palmdale Elementary         Los Angeles         Dos Caminos Elementary         57/64357-00-002         10/30/19         \$ 906,607         \$ - 1/4/2           Glendale Unified         Los Angeles         College View         57/64058-00-049         10/31/19         \$ 1.313,607         \$ - 1/4/2           Mission Union Elementary         Monterey         Mission Elementary         57/66084-00-003         10/31/19         \$ 1.343,607         \$ - 1/4/2           Corcoran Joint Unified         Kings         Mark Twain Elementary         57/63391-00-015         11/08/19         \$ 1.686,660         \$ - 1/4/2           Sylvan Union Elementary         Glenn         Plaza Elementary         57/67215-00-045         11/1/11/19         \$ 1.682,660         \$ - 1/4/2           Sylvan Union Elementary         Glenn         Plaza Elementary         57/67215-00-045         11/1/11/19         \$ 1.022,988         681.992         1/4/2           Hanford Elementary         Glenn         Plaza Elementary         57/62638-00-001         11/19/19         \$ 1.022,988         681.992         1/4/2           Hanford Elementary         Kings         Los Angeles         Christian Sorensen Elementary         57/75044-00-0									-	1/4/2023
Palmdale Elementary         Los Angeles         Dos Caminos Elementary         57/64567-00-002         10/30/19         \$         906.607         \$         -         11/4/2           Glendale Unified         Los Angeles         College View         57/64568-00-049         10/31/19         \$         1.313.607         \$         -         11/4/2           Glendale Unified         Kings         John Muir Middle         57/63891-00-014         11/08/19         \$         1.388.499         \$         -         11/4/2           Corcoran Joint Unified         Kings         John Muir Middle         57/63891-00-015         11/10/19         \$         1.888.499         \$         -         11/4/2           Corcoran Joint Unified         Kings         Mark Twain Elementary         57/63891-00-015         11/14/19         \$         4.18,281         \$         -         11/4/2           Sylvan Union Elementary         Stanislaus         Elizabeth Ustach Middle         57/7129-00-011         11/18/19         \$         1.533.537         \$         -         11/4/2           Hanford Elementary         Kings         Lee Richmond Elementary         57/63917-00-009         11/19/19         \$         2.061.850         \$         -         11/4/2           Hesperia Unified	North Cow Creek Elementary								168 176	1/4/2023
Cleinade Unified         Los Angeles         College View         57/64568-00-049         10/31/19         \$         1,313,607         \$         -         1/4/2           Mission Union Elementary         Monterey         Mission Elementary         57/64688-00-003         10/31/19         \$         1,334,060         \$         2222,707         1/4/2           Corcoran Joint Unified         Kings         Mark Twain Elementary         57/63891-00-014         11/08/19         \$         1,668,660         \$         -         1/4/2           Corcoran Joint Unified         Kings         Mark Twain Elementary         57/63891-00-014         11/08/19         \$         1,668,660         \$         -         1/4/2           Sylvan Union Elementary         Stanislaus         Elizabeth Ustach Middle         57/71290-00-011         11/18/19         \$         1,022,988         661,992         1/4/2           Hanford Elementary         Kings         Lee Richmond Elementary         57/75044-00-001         11/19/19         \$         1,033,537         \$         -         1/4/2           Hesperia Unified         San Bernardino         Joshua Circle Elementary         57/75044-00-002         11/12/19         \$         2,040,420         \$         -         1/4/2           Hesperia Unifie									-	1/4/2023
Mission Linion Elementary         Monterey         Mission Elementary         57/66084-00-003         10/31/19         \$ 334.060         \$ 222,707         11/4/2           Corcoran Joint Unified         Kings         John Muir Middle         57/63891-00-014         11/08/19         \$ 1.888.499         \$ -         11/4/2           Corcoran Joint Unified         Kings         Mark Twain Elementary         57/63891-00-015         11/08/19         \$ 1.688.660         \$ -         11/4/2           Riverside University Heights Middle         57/67215-00-045         11/14/19         \$ 418.281         \$ -         11/4/2           Sylvan Union Elementary         Stanislaus         Elizabeth Ustach Middle         57/672638-00-001         11/18/19         \$ 1.022.988         661.992         1/4/2           Hasperia Unified         San Bernardino         Joshua Circle Elementary         57/63917-00-009         11/19/19         \$ 1.022.988         661.992         1/4/2           Hesperia Unified         San Bernardino         Joshua Circle Elementary         57/75044-00-002         11/19/19         \$ 2.040.420         \$ -         1/4/2           Whitter City Elementary         Corange         San Bernardino         Sultana High         57/75044-00-002         11/21/19         \$ 3.28.055         -         1/4/2		Los Angeles							-	1/4/2023
Corcoran Joint Unified         Kings         John Muir Middle         57/63891-00-014         11/08/19         \$         1.888.499         \$         -         11/4/2           Corcoran Joint Unified         Kings         Mark Twain Elementary         57/63891-00-015         11/08/19         \$         1.688.660         \$         -         11/4/2           Stverside University Heights Middle         57/71290-00-45         11/14/19         \$         5,174,338         \$         -         11/4/2           Stvan Union Elementary         Stanislaus         Elizabeth Ustach Middle         57/721290-00-011         11/18/19         \$         5,174,338         \$         -         11/4/2           Hanford Elementary         Glenn         Plaza Elementary         57/6317-00-009         11/19/19         \$         1,032,988         \$         681,992         1/4/2           Hesperia Unified         San Bernardino         Joshua Circle Elementary         57/75044-00-002         11/19/19         \$         2,061,850         \$         -         1/4/2           Ventter Ciry Elementary         Los Angeles         Christian Sorensen Elementary         57/7614-00-002         11/12/19         \$         3,126,055         \$         -         1/4/2           Cark Park Unified         Ventur							, ,		222,707	1/4/2023
Corcoran Joint Unified         Kings         Mark Twain Elementary         57/63891-00-015         11/08/19         \$         1,668,660         \$         -         11/4/2           Riverside Unified         Riverside         University Heights Middle         57/77215-00-045         11/14/19         \$         418,281         \$         -         11/4/2           Sylvan Union Elementary         Stanislaus         Elizabeth Ustach Middle         57/71290-00-011         11/18/19         \$         5,174,338         \$         -         11/4/2           Plaza Elementary         Glenn         Plaza Elementary         57/6203-00-001         11/19/19         \$         1,02,988         \$         681,992         1/4/2           Hasperia Unified         San Bernardino         Joshua Cricle Elementary         57/75044-00-001         11/19/19         \$         2,061,850         \$         -         1/4/2           Whittier City Elementary         Los Angeles         Christian Sorensen Elementary         57/65110-00-022         11/20/19         \$         3,126,055         \$         -         1/4/2           Valter City Elementary         Orange         San Marino Elementary         57/76347-00-001         11/21/19         \$         2,205,134         \$         -         1/4/2 <tr< td=""><td>1</td><td></td><td></td><td></td><td></td><td></td><td></td><td></td><td></td><td>1/4/2023</td></tr<>	1									1/4/2023
Riverside         Riverside         University Heights Middle         57/67215-00-045         11/14/19         \$ 418,281         \$ -         11/4/2           Sylvan Union Elementary         Stanislaus         Elizabeth Ustach Middle         57/71290-00-011         11/19/19         \$ 1,022,988         681,992         11/4/2           Hanford Elementary         Kings         Lee Richmond Elementary         57/63917-00-009         11/19/19         \$ 1,533,537         \$ -         11/4/2           Hesperia Unified         San Bernardino         Joshua Circle Elementary         57/75044-00-001         11/19/19         \$ 2,061,850         \$ -         11/4/2           Hesperia Unified         San Bernardino         Sultana High         57/75044-00-002         11/19/19         \$ 2,061,850         \$ -         11/4/2           Whittier City Elementary         Los Angeles         Christian Sorensen Elementary         57/66472-00-015         11/2/19         \$ 3,126,055         \$ -         11/4/2           Qak Park Unified         Ventura         Brookside Elementary         57/763917-00-010         11/2/19         \$ 2,243,843         \$ -         11/4/2           Qak Park Unified         Ventura         Brookside Elementary         57/7837-00-006         11/2/19         \$ 2,939,952         \$ -         1/6/2 <tr< td=""><td></td><td></td><td></td><td></td><td></td><td></td><td></td><td></td><td>-</td><td>1/4/2023</td></tr<>									-	1/4/2023
Sylvan Union Elementary         Stanislaus         Elizabeth Ustach Middle         57/71290-00-011         11/18/19         \$         5,174,338         \$         -         1/4/2           Plaza Elementary         Glenn         Plaza Elementary         57/62638-00-001         11/19/19         \$         1,232,988         \$         681,992         1/4/2           Hanford Elementary         Kings         Lee Richmond Elementary         57/62638-00-001         11/19/19         \$         2,061,850         \$         -         1/4/2           Hesperia Unified         San Bernardino         Jushua Circle Elementary         57/75044-00-002         11/19/19         \$         2,040,420         \$         -         1/4/2           Whittier City Elementary         Los Angeles         Christian Sorensen Elementary         57/65110-00-022         11/19/19         \$         2,040,420         \$         -         1/4/2           Centralia Elementary         Orange         San Marino Elementary         57/6311-00-010         11/21/19         \$         2,943,843         -         1/4/2           Qak Park Unified         Ventura         Brookside Elementary         57/7837-00-001         11/21/19         \$         2,943,843         -         1/4/2           Burton Elementary         Tu									-	1/4/2023
Plaza Elementary         Glenn         Plaza Elementary         57/62638-00-001         11/19/19         \$         1,022,988         \$         681,992         1/4/2           Hanford Elementary         Kings         Lee Richmond Elementary         57/63917-00-009         11/19/19         \$         1,533,537         \$         -         1/4/2           Hesperia Unified         San Bernardino         Joshua Circle Elementary         57/75044-00-002         11/19/19         \$         2,061,850         \$         -         1/4/2           Whittier City Elementary         Los Angeles         Christian Sorensen Elementary         57/66110-00-022         11/20/19         \$         3,126,055         \$         -         1/4/2           Centralia Elementary         Orange         San Marino Elementary         57/66472-00-015         11/21/19         \$         532,907         \$         -         1/4/2           Qak Park Unified         Ventura         Brookside Elementary         57/73874-00-004         11/25/19         \$         1,205,134         \$         -         1/6/2           Burton Elementary         Tulare         Oak Grove Elementary         57/71837-00-005         11/25/19         \$         1,776,355         -         1/6/2           Burton Elementary	-					•			-	1/4/2023
Hanford Elementary         Kings         Lee Richmond Elementary         57/63917-00-009         11/19/19         \$         1,533,537         \$         -         1/4/2           Hesperia Unified         San Bernardino         Joshua Circle Elementary         57/75044-00-001         11/19/19         \$         2,061,850         \$         -         1/4/2           Hesperia Unified         San Bernardino         Sultana High         57/75044-00-002         11/19/19         \$         2,040,820         \$         -         1/4/2           Whittier City Elementary         Los Angeles         Christian Sorensen Elementary         57/65110-00-022         11/20/19         \$         3,126,055         \$         -         1/4/2           Centralia Elementary         Orange         San Marino Elementary         57/66472-00-015         11/21/19         \$         2,943,843         \$         -         1/4/2           Qak Park Unified         Ventura         Brookside Elementary         57/768472-00-010         11/25/19         \$         2,943,843         \$         -         1/4/2           Burton Elementary         Kings         Roosevelt Elementary         57/71837-00-000         11/25/19         \$         2,939,952         \$         -         1/6/2           Burton Elem			-						681.992	1/4/2023
Hesperia Unified         San Bernardino         Joshua Circle Elementary         57/75044-00-001         11/19/19         \$ 2,061,850         \$ -         1/4/2           Hesperia Unified         San Bernardino         Sultana High         57/75044-00-002         11/19/19         \$ 2,061,850         \$ -         1/4/2           Whittier City Elementary         Los Angeles         Christian Sorensen Elementary         57/65110-00-022         11/2/19         \$ 3,126,055         \$ -         1/4/2           Centralia Elementary         Orange         San Marino Elementary         57/66472-00-015         11/2/19         \$ 3,2907         \$ -         1/4/2           Cak Park Unified         Ventura         Brookside Elementary         57/73874-00-004         11/2/19         \$ 2,943,843         \$ -         1/4/2           Hanford Elementary         Kings         Roosevelt Elementary         57/7837-00-005         11/25/19         \$ 1,205,134         \$ -         1/6/2           Burton Elementary         Tulare         Barne Elementary         57/71837-00-005         11/25/19         \$ 1,776,355         \$ -         1/6/2           Burton Elementary         Tulare         Jim Maples Academy         57/71837-00-005         11/25/19         \$ 1,721,807         \$ -         1/6/2           Santa Paula Unifi									-	1/4/2023
Hesperia Unified         San Bernardino         Sultana High         57/75044-00-002         11/19/19         \$ 2,040,420         \$ -         11/4/2           Whittier City Elementary         Los Angeles         Christian Sorensen Elementary         57/65110-00-022         11/20/19         \$ 3,126,055         \$ -         11/4/2           Centralia Elementary         Orange         San Marino Elementary         57/66472-00-015         11/21/19         \$ 532,907         \$ -         11/4/2           Oak Park Unified         Ventura         Brookside Elementary         57/78374-00-004         11/21/19         \$ 1,205,134         \$ -         11/4/2           Hanford Elementary         Kings         Roosevelt Elementary         57/78371-00-005         11/25/19         \$ 1,205,134         \$ -         11/6/2           Burton Elementary         Tulare         Oak Grove Elementary         57/71837-00-005         11/25/19         \$ 1,776,355         \$ -         1/6/2           Burton Elementary         Tulare         Jim Maples Academy         57/71837-00-007         11/25/19         \$ 1,771,587         \$ -         1/6/2           Burton Elementary         Tulare         Barbara Webster Elementary         57/71837-00-001         11/25/19         \$ 1,719,587         \$ -         1/6/2           Burton E									-	1/4/2023
Whittier City Elementary         Los Angeles         Christian Sorensen Elementary         57/65110-00-022         11/20/19         \$ 3,126,055         \$         -         11/4/2           Centralia Elementary         Orange         San Marino Elementary         57/66472-00-015         11/21/19         \$ 532,907         \$         -         11/4/2           Oak Park Unified         Ventura         Brookside Elementary         57/73874-00-004         11/21/19         \$ 2,943,843         \$         -         11/4/2           Hanford Elementary         Kings         Roosevelt Elementary         57/73874-00-004         11/25/19         \$ 1,205,134         \$         -         1/6/2           Burton Elementary         Tulare         Oak Grove Elementary         57/71837-00-005         11/25/19         \$ 1,776,355         \$         -         1/6/2           Burton Elementary         Tulare         Barbara Webster Elementary         57/71837-00-006         11/25/19         \$ 1,791,587         \$         -         1/6/2           Santa Paula Unified         Ventura         Barbara Webster Elementary         57/76828-00-005         11/25/19         \$ 1,791,587         \$         -         1/6/2           Waterford Unified         Stanislaus         Lucille Whitehead Intermediate         57/75572-00-001<									-	1/4/2023
Centralia Elementary         Orange         San Marino Elementary         57/66472-00-015         11/21/19         \$ 532,907         \$ -         11/4/2           Oak Park Unified         Ventura         Brookside Elementary         57/73874-00-004         11/21/19         \$ 2,943,843         \$ -         11/4/2           Hanford Elementary         Kings         Roosevelt Elementary         57/63917-00-010         11/25/19         \$ 1,205,134         \$ -         1/6/2           Burton Elementary         Tulare         Oak Grove Elementary         57/71837-00-005         11/25/19         \$ 2,939,952         \$ -         1/6/2           Burton Elementary         Tulare         Burton Elementary         57/71837-00-006         11/25/19         \$ 1,776,355         \$ -         1/6/2           Burton Elementary         Tulare         Jim Maples Academy         57/71837-00-007         11/25/19         \$ 1,791,587         \$ -         1/6/2           Santa Paula Unified         Ventura         Barbara Webster Elementary         57/75828-00-005         11/25/19         \$ 1,791,587         \$ -         1/6/2           Waterford Unified         Stanislaus         Richard M Moon Primary         57/75572-00-001         11/26/19         \$ 95,434         \$ 63,623         1/6/2           Waterford Unified									-	1/4/2023
Oak Park Unified         Ventura         Brookside Elementary         57/73874-00-004         11/21/19         \$ 2,943,843         \$ -         1/4/2           Hanford Elementary         Kings         Roosevelt Elementary         57/63917-00-010         11/25/19         \$ 1,205,134         \$ -         1/6/2           Burton Elementary         Tulare         Oak Grove Elementary         57/71837-00-005         11/25/19         \$ 2,939,952         \$ -         1/6/2           Burton Elementary         Tulare         Burton Elementary         57/71837-00-006         11/25/19         \$ 1,776,355         \$ -         1/6/2           Burton Elementary         Tulare         Burton Elementary         57/71837-00-007         11/25/19         \$ 1,776,355         \$ -         1/6/2           Burton Elementary         Tulare         Jim Maples Academy         57/71837-00-007         11/25/19         \$ 1,791,587         \$ -         1/6/2           Santa Paula Unified         Ventura         Barbara Webster Elementary         57/7582-00-005         11/26/19         \$ 408,014         \$ 272,009         1/6/2           Waterford Unified         Stanislaus         Richard M Moon Primary         57/75572-00-002         11/26/19         \$ 408,014         \$ 272,009         1/6/2           Waterford Unified									-	1/4/2023
Hanford Elementary       Kings       Roosevelt Elementary       57/63917-00-010       11/25/19       \$       1,205,134       \$       -       1/6/2         Burton Elementary       Tulare       Oak Grove Elementary       57/71837-00-005       11/25/19       \$       2,939,952       \$       -       1/6/2         Burton Elementary       Tulare       Burton Elementary       57/71837-00-006       11/25/19       \$       1,776,355       \$       -       1/6/2         Burton Elementary       Tulare       Jim Maples Academy       57/71837-00-007       11/25/19       \$       2,122,800       \$       -       1/6/2         Santa Paula Unified       Ventura       Barbara Webster Elementary       57/76828-00-005       11/25/19       \$       1,791,587       \$       -       1/6/2         Waterford Unified       Stanislaus       Richard M Moon Primary       57/75572-00-001       11/26/19       \$       408,014       \$       272,009       1/6/2         Waterford Unified       Stanislaus       Lucille Whitehead Intermediate       57/75572-00-002       11/26/19       \$       95,434       \$       63,623       1/6/2         Waterford Unified       Stanislaus       Sentinel High       57/75572-00-004       11/26/19       \$									-	1/4/2023
Burton Elementary         Tulare         Oak Grove Elementary         57/71837-00-005         11/25/19         \$ 2,939,952         \$ -         1/6/2           Burton Elementary         Tulare         Burton Elementary         57/71837-00-006         11/25/19         \$ 1,776,355         \$ -         1/6/2           Burton Elementary         Tulare         Jim Maples Academy         57/71837-00-007         11/25/19         \$ 2,122,800         \$ -         1/6/2           Santa Paula Unified         Ventura         Barbara Webster Elementary         57/76828-00-005         11/25/19         \$ 1,791,587         \$ -         1/6/2           Waterford Unified         Stanislaus         Richard M Moon Primary         57/75572-00-001         11/26/19         \$ 408,014         \$ 272,009         1/6/2           Waterford Unified         Stanislaus         Lucille Whitehead Intermediate         57/75572-00-002         11/26/19         \$ 95,434         \$ 63,623         1/6/2           Waterford Unified         Stanislaus         Waterford Junior High         57/75572-00-003         11/26/19         \$ 230,927         \$ 153,951         1/6/2           Waterford Unified         Stanislaus         Sentinel High         57/75572-00-004         11/26/19         \$ 16,399         \$ 10,933         1/6/2           M						· ·			-	1/6/2023
Burton Elementary         Tulare         Burton Elementary         57/71837-00-006         11/25/19         1,776,355         \$         -         1/6/2           Burton Elementary         Tulare         Jim Maples Academy         57/71837-00-007         11/25/19         \$         2,122,800         \$         -         1/6/2           Santa Paula Unified         Ventura         Barbara Webster Elementary         57/76828-00-005         11/25/19         \$         1,791,587         \$         -         1/6/2           Waterford Unified         Stanislaus         Richard M Moon Primary         57/75572-00-001         11/26/19         \$         408,014         \$         272,009         1/6/2           Waterford Unified         Stanislaus         Lucille Whitehead Intermediate         57/75572-00-002         11/26/19         \$         95,434         \$         63,623         1/6/2           Waterford Unified         Stanislaus         Waterford Junior High         57/75572-00-003         11/26/19         \$         230,927         \$         153,951         1/6/2           Waterford Unified         Stanislaus         Sentinel High         57/75572-00-004         11/26/19         \$         16,399         \$         10,933         1/6/2           Moraga Elementary									-	1/6/2023
Burton Elementary         Tulare         Jim Maples Academy         57/71837-00-007         11/25/19         \$ 2,122,800         \$ -         1/6/2           Santa Paula Unified         Ventura         Barbara Webster Elementary         57/76828-00-005         11/25/19         \$ 1,791,587         \$ -         1/6/2           Waterford Unified         Stanislaus         Richard M Moon Primary         57/75572-00-001         11/26/19         \$ 408,014         \$ 272,009         1/6/2           Waterford Unified         Stanislaus         Lucille Whitehead Intermediate         57/75572-00-002         11/26/19         \$ 95,434         \$ 63,623         1/6/2           Waterford Unified         Stanislaus         Lucille Whitehead Intermediate         57/75572-00-003         11/26/19         \$ 230,927         \$ 153,951         1/6/2           Waterford Unified         Stanislaus         Waterford Junior High         57/75572-00-004         11/26/19         \$ 230,927         \$ 153,951         1/6/2           Waterford Unified         Stanislaus         Sentinel High         57/75572-00-004         11/26/19         \$ 16,399         \$ 10,933         1/6/2           Moraga Elementary         Contra Costa         Donald L Rheem Elementary         57/61747-00-005         12/02/19         \$ 2,671,694         -         1/6/2						· ·			-	1/6/2023
Santa Paula Unified         Ventura         Barbara Webster Elementary         57/76828-00-005         11/25/19         1,791,587         \$         1/6/2           Waterford Unified         Stanislaus         Richard M Moon Primary         57/75572-00-001         11/26/19         \$         408,014         \$         272,009         1/6/2           Waterford Unified         Stanislaus         Lucille Whitehead Intermediate         57/75572-00-002         11/26/19         \$         95,434         \$         63,623         1/6/2           Waterford Unified         Stanislaus         Lucille Whitehead Intermediate         57/75572-00-003         11/26/19         \$         230,927         \$         153,951         1/6/2           Waterford Unified         Stanislaus         Waterford Junior High         57/75572-00-004         11/26/19         \$         16,399         \$         10,933         1/6/2           Waterford Unified         Stanislaus         Sentinel High         57/75572-00-004         11/26/19         \$         2,671,694         \$         -         1/6/2           Moraga Elementary         Contra Costa         Donald L Rheem Elementary         57/67777-00-009         12/02/19         \$         1,384,070         \$         -         1/6/2		Tulare							-	1/6/2023
Waterford Unified         Stanislaus         Richard M Moon Primary         57/75572-00-001         11/26/19         \$ 408,014         \$ 272,009         1/6/2           Waterford Unified         Stanislaus         Lucille Whitehead Intermediate         57/75572-00-002         11/26/19         \$ 95,434         \$ 63,623         1/6/2           Waterford Unified         Stanislaus         Waterford Junior High         57/75572-00-003         11/26/19         \$ 230,927         \$ 153,951         1/6/2           Waterford Unified         Stanislaus         Sentinel High         57/75572-00-004         11/26/19         \$ 16,399         \$ 10,933         1/6/2           Moraga Elementary         Contra Costa         Donald L Rheem Elementary         57/61747-00-005         12/02/19         \$ 2,671,694         \$ -         1/6/2           Morongo Unified         San Bernardino         Yucca Valley High         57/67777-00-009         12/02/19         \$ 1,384,070         \$ -         1/6/2									-	1/6/2023
Waterford Unified         Stanislaus         Lucille Whitehead Intermediate         57/75572-00-002         11/26/19         \$ 95,434         \$ 63,623         1/6/2           Waterford Unified         Stanislaus         Waterford Junior High         57/75572-00-003         11/26/19         \$ 230,927         \$ 153,951         1/6/2           Waterford Unified         Stanislaus         Sentinel High         57/75572-00-004         11/26/19         \$ 16,399         \$ 10,933         1/6/2           Moraga Elementary         Contra Costa         Donald L Rheem Elementary         57/61747-00-005         12/02/19         \$ 2,671,694         \$ -         1/6/2           Morongo Unified         San Bernardino         Yucca Valley High         57/67777-00-009         12/02/19         \$ 1,384,070         \$ -         1/6/2	Waterford Unified	Stanislaus		57/75572-00-001	11/26/19	\$	408,014	\$	272,009	1/6/2023
Waterford Unified         Stanislaus         Waterford Junior High         57/75572-00-003         11/26/19         \$ 230,927         \$ 153,951         1/6/2           Waterford Unified         Stanislaus         Sentinel High         57/75572-00-004         11/26/19         \$ 16,399         \$ 10,933         1/6/2           Moraga Elementary         Contra Costa         Donald L Rheem Elementary         57/61747-00-005         12/02/19         \$ 2,671,694         \$ -         1/6/2           Morongo Unified         San Bernardino         Yucca Valley High         57/67777-00-009         12/02/19         \$ 1,384,070         \$ -         1/6/2										1/6/2023
Waterford Unified         Stanislaus         Sentinel High         57/75572-00-004         11/26/19         \$ 16,399         \$ 10,933         1/6/2           Moraga Elementary         Contra Costa         Donald L Rheem Elementary         57/61747-00-005         12/02/19         \$ 2,671,694         \$ -         1/6/2           Morongo Unified         San Bernardino         Yucca Valley High         57/67777-00-009         12/02/19         \$ 1,384,070         \$ -         1/6/2	1						,		,	1/6/2023
Moraga Elementary         Contra Costa         Donald L Rheem Elementary         57/61747-00-005         12/02/19         \$ 2,671,694         \$ -         1/6/2           Morongo Unified         San Bernardino         Yucca Valley High         57/67777-00-009         12/02/19         \$ 1,384,070         \$ -         1/6/2	Waterford Unified									1/6/2023
Morongo Unified San Bernardino Yucca Valley High 57/67777-00-009 12/02/19 \$ 1,384,070 \$ - 1/6/2	Moraga Elementary	Contra Costa	Donald L Rheem Elementary	57/61747-00-005						1/6/2023
	, , , , , , , , , , , , , , , , , , ,								-	1/6/2023
	Mountain View-Los Altos Union High	Santa Clara	Mountain View High	57/69609-00-005	12/02/19	\$	3,835,811		-	1/6/2023
							626,198	\$	-	1/6/2023

			Application	OPSC Date	Estimated State	Financial	Notification
District	County	Site Name	Number	Received	Grant (a)***	Hardship (b)	Occurred**
Los Nietos	Los Angeles	Ada S Nelson Elementary	57/64758-00-007	12/06/19	\$ 2,021,740		1/6/2023
Whittier City Elementary	Los Angeles	Katherine Edwards Middle	57/65110-00-023	12/18/19	\$ 6,543,024		1/6/2023
Riverside Unified	Riverside	Alcott Elementary	57/67215-00-046	12/19/19	\$ 1,013,094		1/6/2023
Los Angeles Unified	Los Angeles	Ninety-Third Street Elementary	57/64733-00-727	12/20/19	\$ 900,630		1/6/2023
Los Angeles Unified	Los Angeles	Foshay Learning Center	57/64733-00-728	12/20/19	\$ 4.012.461		1/6/2023
Los Angeles Unified	Los Angeles	Venice Senior High	57/64733-00-729	12/20/19	\$ 7,478,560	,	1/6/2023
San Rafael City High	Marin	San Rafael High	57/65466-00-007	12/20/19	\$ 986,446		1/6/2023
Monterey Peninsula Unified	Monterey	Seaside Middle	57/66092-00-039	12/20/19	\$ 2,011,747	\$-	1/6/2023
Riverside Unified	Riverside	Longfellow Elementary	57/67215-00-047	12/26/19	\$ 1,356,938		1/6/2023
Rosemead Elementary	Los Angeles	Muscatel Middle	57/64931-00-015	01/06/20	\$ 4,030,939		1/6/2023
Little Lake City Elementary	Los Angeles	Lakeside Middle	57/64717-00-010	01/13/20	\$ 4,543,695		1/6/2023
Corona-Norco Unified	Riverside	Jefferson Elementary	57/67033-00-023	01/15/20	\$ 2,544,857		1/6/2023
Center Joint Unified	Sacramento	Center High	57/73973-00-007	01/16/20	\$ 8,971,020		1/6/2023
Woodlake Unified	Tulare	Woodlake Valley Middle	57/76794-00-003	01/16/20	\$ 1,735,245		1/6/2023
Calexico Unified	Imperial	Calexico High	57/63099-00-005	01/21/20	\$ 18,119,529		1/6/2023
Redwood City Elementary	San Mateo	Hawes Elementary	57/69005-00-009	01/21/20	\$ 491,590		1/6/2023
Los Nietos	Los Angeles	Los Nietos Middle	57/64758-00-008	01/24/20	\$ 569,446		1/6/2023
Rosemead Elementary	Los Angeles	Muscatel Middle	57/64931-00-016	01/24/20	\$ 1,904,011		1/6/2023
Oak Park Unified	Ventura	Medea Creek Middle	57/73874-00-005	01/24/20	\$ 5,746,358		1/6/2023
Monterey County Office of Education	Monterey	Bard Blades (TMR)	57/10272-00-002	01/27/20	\$ 814,737		1/6/2023
San Lorenzo Unified	Alameda	Colonial Acres Elementary	57/61309-00-018	01/27/20	\$ 1,022,207		1/6/2023
Los Angeles Unified	Los Angeles	Susan Miller Dorsey Senior High	57/64733-00-730	01/28/20	\$ 872,225		1/6/2023
Anaheim Union High	Orange	Western High	57/66431-00-025	01/28/20	\$ 2,579,977		1/6/2023
East Side Union High	Santa Clara	William C Overfelt High	57/69427-00-039	01/28/20	\$ 246,855		1/6/2023
Whittier City Elementary	Los Angeles	Longfellow Elementary	57/65110-00-024	01/29/20	\$ 3,420,166		1/6/2023
Tulare City	Tulare	Roosevelt Elementary	57/72231-00-011	01/29/20	\$ 2,470,914		1/6/2023
Central Union High	Imperial	Southwest High	57/63115-00-006	01/31/20	\$ 1,349,208		1/6/2023
Las Virgenes Unified	Los Angeles	White Oak Elementary	57/64683-00-011	02/03/20	\$ 1,351,367		3/1/2023
Garden Grove Unified	Orange	Morningside Elementary	57/66522-00-102	02/04/20	\$ 273,783		3/1/2023
Walnut Valley Unified	Los Angeles	South Pointe Middle	57/73460-00-014	02/04/20	\$ 950,894		3/1/2023
Los Alamitos Unified	Orange	Jack L Weaver Elementary	57/73924-00-016	02/04/20	\$ 355,161		3/1/2023
Castro Valley Unified	Alameda	Creekside Middle	57/61150-00-029	02/05/20	\$ 1,165,308		3/1/2023
Long Beach Unified	Los Angeles	Alvarado Elementary	57/64725-00-037	02/06/20	\$ 2,002,889		3/1/2023
Long Beach Unified	Los Angeles	Bixby Elementary	57/64725-00-038	02/06/20	\$ 2,585,231		3/1/2023
Greenfield Union	Kern	Planz Elementary	57/63503-00-004	02/07/20	\$ 228,942		3/1/2023
Greenfield Union	Kern	Plantation Elementary	57/63503-00-005	02/07/20	\$ 172,273		3/1/2023
Greenfield Union	Kern	Leon H Ollivier Middle	57/63503-00-006	02/07/20	\$ 899,293		3/1/2023
Greenfield Union	Kern	Raffaello Palla Elementary	57/63503-00-007	02/07/20	\$ 698,160		3/1/2023
Greenfield Union	Kern	McKee Middle	57/63503-00-008	02/07/20	\$ 655,251		3/1/2023
Greenfield Union	Kern	W A Kendrick Elementary	57/63503-00-009	02/07/20	\$ 615,801		3/1/2023
Greenfield Union	Kern	Greenfield Middle	57/63503-00-010	02/07/20	\$ 234,649		3/1/2023
Greenfield Union	Kern	Fairview Elementary	57/63503-00-011	02/07/20	\$ 423,162		3/1/2023
Long Beach Unified	Los Angeles	Muir Elementary	57/64725-00-039	02/07/20	\$ 7,924,918		3/1/2023
Centralia Elementary	Orange	Los Coyotes Elementary	57/66472-00-016	02/07/20	\$ 125,931		3/1/2023
Fountain Valley Elementary	Orange	Tamura (Hisamatsu) Elementary	57/66498-00-018	02/10/20	\$ 1,476,090		3/1/2023
Fountain Valley Elementary	Orange	Newland (William T) Elementary	57/66498-00-019	02/10/20	\$ 2,318,769		3/1/2023
Del Norte County Unified	Del Norte	Mary Peacock Elementary	57/61820-00-015	02/11/20	\$ 1,883,811		3/1/2023
Del Norte County Unified	Del Norte	Bess Maxwell Elementary	57/61820-00-016	02/11/20	\$ 1,423,794		3/1/2023
Der Herte Oburity Offiniou		Dece maxwon Elementary	01/01/020 00-010	52/11/20	Ψ 1,720,704	ψ 0-0,100	5/1/2020

			Application	OPSC Date	Estimated State	Financial	Notification
District	County	Site Name	Number	Received	Grant (a)***	Hardship (b)	Occurred**
Del Norte County Unified	Del Norte	Pine Grove Elementary	57/61820-00-017	02/11/20	\$ 1,153,663	\$ 769,109	3/1/2023
Garden Grove Unified	Orange	Newhope Elementary	57/66522-00-103	02/11/20	\$ 432,606	\$-	3/1/2023
Fremont Union High	Santa Clara	Homestead High	58/69468-00-002*	12/21/22	\$ 6,771,160	\$-	
Anderson Union High	Shasta	Anderson High	58/69856-00-001	01/27/23	\$ 636,531	\$-	
Durham Unified	Butte	Durham High	58/61432-00-001	01/30/23	\$ 191,070	\$-	
Los Angeles Unified	Los Angeles	Venice Senior High	58/64733-00-005*	02/16/23	\$ 1,059,058	\$-	
Los Angeles Unified	Los Angeles	Crenshaw Senior High	58/64733-00-006*	03/23/23	\$ 894,491	\$-	
					\$ 476,025,308	\$ 48,546,774	
						\$ 524,572,082	]

MODERNIZATION FUNDING SUBTOTALS	\$ 466,472,999	\$ 48,546,774
MODERNIZATION FACILITY HARDSHIP - NON SEISMIC	\$ 827,601	\$ -
TOTAL MODERNIZATION FUNDING		\$ 515,847,374
MODERNIZATION FACILITY HARDSHIP - SEISMIC	\$ 8,724,709	\$ -

(a) Represents estimated 60% state share of project including excessive cost grants. Sesimic Mitigation Program projects represents the estimated 50% state share of project. Amounts shown have not been reviewed by OPSC for compliance with all School Facility Program requirements.

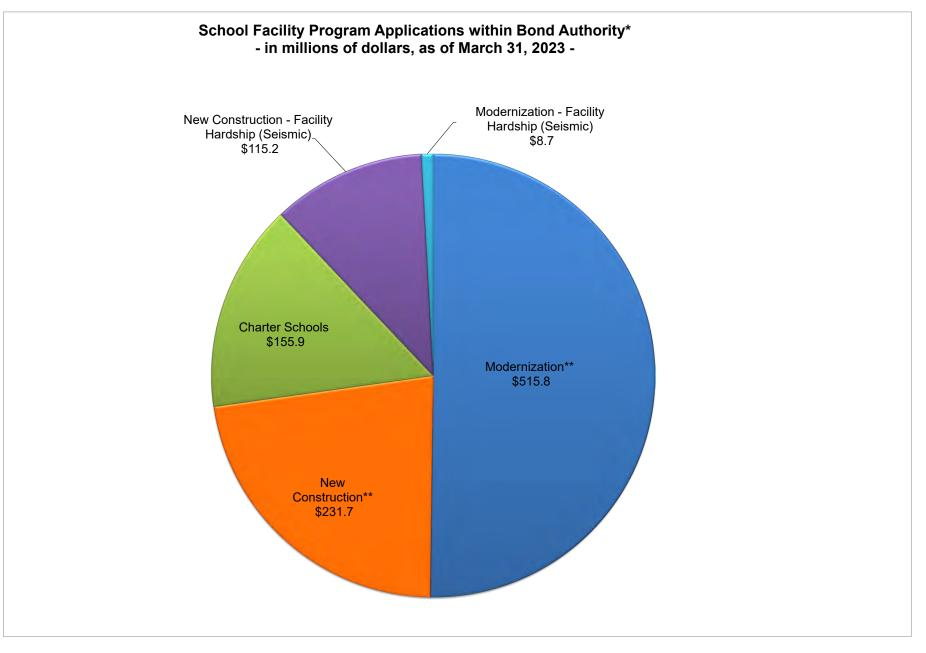
(b) Represents estimated financial hardship. Amounts shown have not been reviewed by OPSC for compliance with all School Facility Program requirements.

\*Facility Hardship project requesting Seismic Mitigation Program funding.

\*\*School districts have been notified that the Office of Public School Construction will begin processing the district's application in the near future.

## CHARTER APPLICATIONS Submitted Applications for Preliminary Apportionment (Forms SAB 50-09) - as of March 31, 2023 -

Туре	County	District	Charter School	Application Number	Received Date	nated Reserved Preliminary oportionment
New Construction	Los Angeles	Los Angeles Unified	Magnolia Science Academy 1	54/64733-39-001	05/02/22	\$ 21,245,388.00
New Construction	Shasta	Shasta Union High	California Heritage YouthBuild Academy	54/70136-02-001	05/02/22	\$ 39,064,667.64
New Construction	Placer	Rocklin Unified	MMCA Expansion	54/75085-00-003	05/03/22	\$ 10,449,266.00
New Construction	Humboldt	Northern Humboldt Union High	Laurel Tree - 9-12	54/62687-00-001	05/29/22	\$ 2,533,982.00
New Construction	Humboldt	McKinleyville Union Elementary	Laurel Tree Charter - TK-8	54/62950-00-001	05/29/22	\$ 5,066,501.00
New Construction	Sacramento	Natomas Unified	Natomas Charter School	54/75283-00-011	06/01/22	\$ 5,608,960.00
Rehabilitation	San Diego	Grossmont Union High	LCHS Alpine	54/68130-00-002	06/02/22	\$ 9,321,157.00
New Construction	Shasta	Shasta Union High	Redding School of the Arts High School	54/70136-01-001	06/02/22	\$ 14,101,438.00
New Construction	San Benito	Hollister Elementary	Hollister Prep	54/67470-00-001	06/02/22	\$ 15,475,416.00
Rehabilitation	Alameda	Hayward Unified	Impact Academy	54/61192-02-005	06/02/22	\$ 18,081,400.00
Rehabilitation	Fresno	Sanger Unified	Sanger Academy Charter School	54/62414-00-001	06/03/22	\$ 21,007,350.00
New Construction	Shasta	Columbia Elementary	Redding School of the Arts TK	54/69948-00-001	06/03/22	\$ 3,162,962.00
Rehabilitation	Sacramento	Twin Rivers Unified	Community Outreach Academy (6-8) (Rehab)	54/76505-03-001	06/03/22	\$ 6,691,560.00
New Construction	Sacramento	Natomas Unified	Natomas Pacific Pathways Preparatory Elementary School	54/75283-00-012	06/03/22	\$ 10,197,069.00
Rehabilitation	Sacramento	Natomas Unified	Natomas Pacific Pathways Preparatory Elementary School	54/75283-00-013	06/03/22	\$ 2,761,022.00
New Construction	San Diego	San Diego Unified	Kavod Charter School	54/68338-00-014	06/03/22	\$ 24,932,694.00
Rehabilitation	San Diego	San Diego Unified	Kavod Charter School	54/68338-00-013	06/03/22	\$ 8,209,293.00
New Construction	San Diego	San Diego Unified	Health Sciences	54/68338-00-010	06/03/22	\$ 52,457,756.00
Rehabilitation	San Diego	Chula Vista Elementary	Feaster Charter Modernization	54/68023-03-003	06/03/22	\$ 20,052,170.00
Rehabilitation	San Diego	Chula Vista Elementary	Mueller Charter Rehab	54/68023-00-003	06/03/22	\$ 14,043,278.00
		-	•	-	Total	\$ 304,463,330



\*The projects on this report only represents completed applications that are awaiting Office of Public School Construction (OPSC) processing and scheduling to the State Allocation Board. It does not reflect the OPSC's complete workload or guarantee the project is within available bond authority.

\*\* Includes Facility Hardship Non-Seismic applications.

This list includes future workload that is identified as:

- Pending reflects workload that has been processed by OPSC but awaiting further information/documentation from the district.

- Reviewing reflects currently being processed by OPSC.

# **INFORMATION ITEM**

# CALIFORNIA PRESCHOOL, TRANSITIONAL KINDERGARTEN AND FULL-DAY KINDERGARTEN FACILITIES GRANT PROGRAM

(as of March 31, 2023)

The applications on this list represent California Preschool, Transitional Kindergarten and Full-Day Kindergarten Facilities Grant Program projects in date order received through July 31, 2022. These applications have been received and are currently being reviewed by the Office of Public School Construction.

Published monthly in the SAB Agenda.

This report is also located on the OPSC Website

			Application	OPSC Date	Estimated State	Financial
District	County	Site Name	Number	Received	Grant**	Hardship**
ABC Unified	Los Angeles	Aloha Elementary	70/64212-00-001	3/2/2023		
ABC Unified	Los Angeles	Furgeson Elementary	70/64212-00-002	3/2/2023		
ABC Unified	Los Angeles	Hawaiian Elementary	71/64212-00-002	3/2/2023		
ABC Unified	Los Angeles	Melbourne Elementary	71/64212-00-003	3/2/2023		
ABC Unified	Los Angeles	Willow Elementary	71/64212-00-004	3/2/2023		
Adelanto Elementary	San Bernardino	Adelanto Elementary	70/67587-00-015	3/2/2023		
Adelanto Elementary	San Bernardino	Bradach Elementary	70/67587-00-022	3/2/2023		
Adelanto Elementary	San Bernardino	Eagle Ranch Elementary	70/67587-00-016	3/2/2023		
Adelanto Elementary	San Bernardino	El Mirage	70/67587-00-014	3/2/2023		
Adelanto Elementary	San Bernardino	George Visual and Perform,ing Arts Magnet and Middle	70/67587-00-012	3/2/2023		
Adelanto Elementary	San Bernardino	Gus Franklin Jr. STEM School	70/67587-00-019	3/2/2023		
Adelanto Elementary	San Bernardino	Magathan Elementary	70/67587-00-018	3/2/2023		
Adelanto Elementary	San Bernardino	Maganan Elementary Morgan Kincaid Prep	70/67587-00-018	3/2/2023		
			70/67587-00-020	3/2/2023		
Adelanto Elementary	San Bernardino	Theodore Vick Elementary				
Adelanto Elementary	San Bernardino	West Creek Elementary	70/67587-00-013	3/2/2023		
Adelanto Elementary	San Bernardino	Westside Park Elementary	70/67587-00-017	3/2/2023		
Alhambra Unified	Los Angeles	Garfield Elementary/ Scanlon Early Ed Ctr Consolidation	70/75713-00-002	2/24/2023		
Alisal Union	Monterey	Sanchez (Jesse G) Elementary	70/65961-00-029	3/2/2023		
Alisal Union	Monterey	Alisal Community	70/65961-00-032	3/2/2023		
Alisal Union	Monterey	Bardin Elementary	70/65961-00-034	3/2/2023		
Alisal Union	Monterey	Creekside Elementary	70/65961-00-027	3/2/2023		
Alisal Union	Monterey	Dr. Martin Luther King, Jr. Academy	70/65961-00-035	3/2/2023		
Alisal Union	Monterey	John Steinbeck Elementary	70/65961-00-031	3/2/2023		
Alisal Union	Monterey	Loya (Oscar F.) Elementary	70/65961-00-030	1	\$ 1,639,803.00	
Alisal Union	Monterey	Monte Bella Elementary	70/65961-00-033	3/2/2023		
Alisal Union	Monterey	Virginia Rocca Barton Elementary	70/65961-00-028	1	\$ 2,459,706.00	
Amador County Unified	Amador	lone Elementary	70/73981-00-004	1	\$ 3,279,607.00	
Amador County Unified	Amador	Jackson Elementary	70/73981-00-003	2/28/2023		
Anaheim Elementary	Orange	Price Elementary	70/66423-00-003	3/2/2023		\$ 3,552,908.00
Arcadia Unified	Los Angeles	Baldwin Stocker Elementary	70/64261-00-011	2/14/2023		
Arcadia Unified	Los Angeles	Camino Grove Elementary	70/64261-00-007	2/14/2023		
Arcadia Unified	Los Angeles	Highland Oaks Elementary	70/64261-00-012	2/14/2023		
Arcadia Unified	Los Angeles	Holly Avenue Elementary	70/64261-00-010	2/14/2023		
Arcadia Unified	Los Angeles	Hugo Reid Elementary	70/64261-00-008	2/14/2023		
Arcadia Unified	Los Angeles	Longley Way Elementary	70/64261-00-009	2/14/2023	\$ 3,826,208.00	
Arcata	Humboldt	Arcata Elementary	70/62679-00-001	2/28/2023	\$ 834,564.00	\$ 278,188.00
Azusa Unified	Los Angeles	Dalton Elementary	70/64279-00-001	3/2/2023	\$ 2,459,706.00	
Azusa Unified	Los Angeles	Ellington Elementary	70/64279-00-002	3/2/2023	\$ 1,639,803.00	
Azusa Unified	Los Angeles	Hodge Elementary	70/64279-00-003	3/2/2023	\$ 2,459,706.00	
Azusa Unified	Los Angeles	Lee Elementary	70/64279-00-004	3/2/2023	\$ 3,279,607.00	
Azusa Unified	Los Angeles	Magnolia Elementary	70/64279-00-005	3/2/2023	\$ 3,279,607.00	
Azusa Unified	Los Angeles	Murray Elementary	70/64279-00-006	3/2/2023		
Azusa Unified	Los Angeles	Paramount Elementary	70/64279-00-007	3/2/2023		
Azusa Unified	Los Angeles	Powell Elementary	70/64279-00-008	3/2/2023		
Azusa Unified	Los Angeles	Valleydale Elementary	70/64279-00-009	3/2/2023		
Bakersfield City	Kern	Douglas K Fletcher Elementary	70/63321-00-002	3/2/2023		
Bakersfield City	Kern	Martin Luther King Jr Elementary	70/63321-00-003	3/2/2023		
Ballico-Cressey Elementary	Merced	Cressey Elementary	70/65649-00-001	3/2/2023		\$ 1,624,591.00
Banta Unified	San Joaquin	Banta Elementary	70/77388-00-001	3/2/2023		, .,,
Banta Unified	San Joaquin	NextGeneration STEAM Academy	71/77388-00-001	3/2/2023		
Belmont- Redwood Shores Elementary	San Mateo	Nesbit Elementary	70/68866-00-001	3/2/2023		
	Joan Mateo		10,000000000000	2/27/2023		

			Application	OPSC Date	Estimated State	Financial
District	County	Site Name	Number	Received	Grant**	Hardship**
Benicia Unified	Solano	Robert Semple Elementary	70/70524-00-005	2/27/2023	\$ 2,429,556.00	-
Beverly Hills Unified	Los Angeles	Hawthorne Elementary	70/64311-00-002	3/2/2023	\$ 5,466,012.00	
Beverly Hills Unified	Los Angeles	Horace Mann Elementary	71/64311-00-002	3/2/2023	\$ 1,865,401.00	
Big Springs Union Elementary	Siskiyou	Big Springs Elementary	70/70185-00-001	3/1/2023		\$ 824,789.00
Brawley Elementary	Imperial	JW Oakley	70/63073-00-001	3/2/2023		\$ 3,279,607.00
Brawley Elementary	Imperial	Miguel Hidalgo	70/63073-00-004	1 1	\$ 3,552,909.00	\$ 1,912,405.00
Brawley Elementary	Imperial	Myron D. Witter	70/63073-00-002	3/2/2023		\$ 2,186,404.00
Brawley Elementary	Imperial	Phil D. Swing	70/63073-00-003	3/2/2023		\$ 2,186,404.00
Buellton Union Elementary	Santa Barbara	Oak Valley Elementary	70/69138-00-001	2/16/2023		, , ,
Buena Park Elementary	Orange	Carl E. Gilbert Elementary	70/66456-00-001	3/2/2023	· ,	
Calexico Unified	Imperial	Cesar Chavez Elementary	71/63099-00-001	3/2/2023		
Calexico Unified	Imperial	Kennedy Gardens Elementary	70/63099-00-001	3/2/2023		
Caliente Union Elementary	Kern	Piute Mountain Elmentary	71/63388-00-001	3/2/2023		\$ 254,780.00
Calistoga Joint Unified	Napa	Calistoga Elementary	71/66241-00-001	1	\$ 1,352,489.00	+
Cascade Union Elementary	Shasta	Anderson Heights Elementary	70/69914-00-002	3/1/2023		
Cascade Union Elementary	Shasta	Meadow Lane Elementary	70/69914-00-001	3/1/2023	, , ,	
Castle Rock Union Elementary	Shasta	Castle Rock Elementary	70/69922-00-001	1	\$ 834,564.00	\$ 278,188.00
Castro Valley Unified	Alameda	Marshall Elementary	70/61150-00-002	2/17/2023		φ 270,100.00
Center Joint Unified	Sacramento	Dudley Elementary	70/73973-00-010	3/1/2023		\$ 2,733,006.00
Ceres Unified	Stanislaus		70/71043-00-004	2/24/2023		\$ 2,733,000.00
		Sam Vaughn Elementary				
Chico Unified	Butte	Emma Wilson Elementary	70/61424-00-016	2/17/2023		
Chico Unified	Butte	McManus (John A.) Elementary		2/17/2023		
Chowchilla Elementary	Madera	Merle L Fuller Elementary Jefferson Elementary	70/65193-00-002	2/27/2023		¢ 2 204 270 00
Cloverdale Unified	Sonoma	· · · · · · · · · · · · · · · · · · ·	70/70656-00-002	2/16/2023 3/1/2023		\$ 3,294,270.00
Coachella Valley Unified	Riverside	Mecca Elementary	70/73676-00-002			\$ 819.902.00
Coalinga-Huron Unified	Fresno	Annie E. Cheney	70/62125-00-002	3/1/2023		, ,
Colfax Elementary	Placer	Colfax Elementary	70/66795-00-001	3/1/2023		\$ 1,098,090.00
Colton Joint Unified	San Bernardino	Crestmore Elementary	70/67686-00-016	3/1/2023		
Colton Joint Unified	San Bernardino	Grimes Elementary	70/67686-00-014	3/1/2023		
Colton Joint Unified	San Bernardino	Terrace View Elementary	70/67686-00-017	3/2/2023		
Colton Joint Unified	San Bernardino	Wilson Elmentary	70/67686-00-015	3/1/2023		
Columbia Elementary	Shasta	Columbia Elementary	70/69948-00-002	2/27/2023		
Colusa Unified	Colusa	James M. Burchfield Primary	70/61598-00-002		\$ 7,393,779.00	
Compton Unified	Los Angeles	Kennedy Elementary	70/73437-00-001		\$ 3,862,544.00	
Cucamonga Elementary	San Bernardino	Cucamonga Elementary	70/67694-00-002	3/2/2023		
Culver City Unified	Los Angeles	El Rincon Elementary	70/64444-00-004	3/1/2023		
Culver City Unified	Los Angeles	La Ballona Elementary	70/64444-00-003	3/1/2023		
Delano Union Elementary	Kern	Morningside Elementary	70/63404-00-010	1	\$ 4,919,411.00	\$ 2,733,006.00
Delhi Unified	Merced	El Capitan Elementary	70/75366-00-002	3/1/2023		
Delhi Unified	Merced	Harmony Elementary	70/75366-00-003	3/1/2023		
Delhi Unified	Merced	Schendel Elementary	70/75366-00-001	3/1/2023		
Delphic Elementary	Siskiyou	Delphic Elementary	70/70227-00-001	2/28/2023		\$ 278,188.00
Desert Sands Unified	Riverside	Carter Elementary	71/67058-00-002	3/2/2023		
Desert Sands Unified	Riverside	Lincoln Elementary	71/67058-00-001	3/2/2023		
Dinuba Unified	Tulare	Grand View Elementary	70/75531-00-006	2/28/2023		
Dinuba Unified	Tulare	Jefferson Elementary	70/75531-00-005	2/28/2023		
Dinuba Unified	Tulare	Kennedy Elementary	70/75531-00-004	2/28/2023		
Dinuba Unified	Tulare	Lincoln Elementary	70/75531-00-002	2/28/2023		
Dinuba Unified	Tulare	Roosevelt Elementary	70/75531-00-003	2/28/2023		
Dinuba Unified	Tulare	Wilson Elmentary	70/75531-00-001	2/28/2023	\$ 3,279,607.00	
Douglas City Elementary	Trinity	Douglas City Elementary	70/71696-00-001	3/2/2023	\$ 262,941.00	\$ 87,646.00
Earlimart Elementary	Tulare	Earlimart Elementary	70/71902-00-002	2/28/2023		\$ 2,191,292.00

			Application	OPSC Date	Estimated State	Financial
District	County	Site Name	Number	Received	Grant**	Hardship**
El Centro Elementary	Imperial	Harding Elementary	70/63123-00-009	3/2/2023	\$ 4,099,509.00	-
El Centro Elementary	Imperial	Hedrick Elementary	70/63123-00-010	3/2/2023	\$ 2,459,706.00	
El Segundo Unified	Los Angeles	Richmond Street Elementary	70/64535-00-003	3/1/2023	\$ 6,559,215.00	
El Tajon Unified	Kern	Frazier Park Elementary	70/75168-00-002	3/1/2023		\$ 274,838.00
Escalon Unified	San Joaquin	CollegeVille Elementary	70/68502-00-003	3/1/2023		. ,
Escalon Unified	San Joaquin	Dent Elementary	70/68502-00-001	1 1	\$ 3,279,607.00	
Escalon Unified	San Joaquin	Farminton Elementary	70/68502-00-004	3/1/2023		
Escalon Unified	San Joaquin	Van Allen Elementary	70/68502-00-002	3/1/2023		
Esparto Unified	Yolo	Esparto Elementary	70/72686-00-002	3/2/2023		\$ 1,917,991.00
Eureka City	Humboldt	Grant Elementary	70/75515-00-002		\$ 6,559,215.00	\$ 2,186,405.00
Firebaugh-Las Deltas Unified	Fresno	Hazel M Bailey Primary	70/73809-00-001		\$ 9,853,485.00	\$ 5,470,900.00
Folsom Cordova Unified	Sacramento	Cordova Villa Elementary	70/67330-00-002	2/28/2023	, , ,	<i> </i>
Folsom Cordova Unified	Sacramento	Theodore Judah Elementary	70/67330-00-001	2/28/2023		
Fontana Unified	San Bernardino	Beech Avenue Elementary	70/67710-00-051		\$ 1,639,803.00	
Fontana Unified	San Bernardino	Canyon Crest Elementary	71/67710-00-029	3/1/2023		
Fontana Unified	San Bernardino	Cypress Elementary	70/67710-00-046	2/28/2023		
Fontana Unified	San Bernardino	Date Elementary	70/67710-00-052	3/1/2023		
Fontana Unified	San Bernardino	Dorothoy Grant Innovations Academy	70/67710-00-049	2/28/2023		
Fontana Unified	San Bernardino	Hemlock Elementary	70/67710-00-049	1 1	\$ 1,639,803.00	
			71/67710-00-043	3/1/2023		
Fontana Unified	San Bernardino San Bernardino	Juniper Elementary Mango Elementary	70/67710-00-050	2/28/2023		
		North Tamarind Elementary	71/67710-00-030	3/1/2023		
Fontana Unified	San Bernardino San Bernardino	Oleander Elementary	71/67710-00-030		\$ 2,459,706.00	
Fontana Unified					, , ,	
Fontana Unified	San Bernardino	Palmetto Elementary	70/67710-00-047	1	\$ 2,459,706.00	
Fontana Unified	San Bernardino	Randall Pepper Elementary	71/67710-00-027	3/1/2023		
Fontana Unified	San Bernardino	Redwood Elementary	70/67710-00-053	3/1/2023		
Fontana Unified	San Bernardino	Sierra Lakes Elementary	70/67710-00-045	1	\$ 2,459,706.00	
Fontana Unified	San Bernardino	Souht Tamarind Elementary	71/67710-00-026	3/1/2023		
Fontana Unified	San Bernardino	West Randall Elementary	71/67710-00-028	3/1/2023		
Forestville Union	Sonoma	Forestville Elementary & Academy	70/70680-00-002	2/28/2023		
Fowler Unified	Fresno	Marshall Elementary	70/62158-00-006		\$ 9,838,823.00	
Franklin- McKinley Elementary	Santa Clara	Dahl Elementary	70/69450-00-011	3/1/2023		
Franklin- McKinley Elementary	Santa Clara	Hellyer Elementary	70/69450-00-009	3/1/2023		
Franklin- McKinley Elementary	Santa Clara	Kennedy Elementary	70/69450-00-010	3/1/2023		
Franklin- McKinley Elementary	Santa Clara	Meadows Elementary	70/69450-00-013	1	\$ 3,917,051.00	
Franklin- McKinley Elementary	Santa Clara	Santee Elementary	70/69450-00-008	3/1/2023		
Franklin- McKinley Elementary	Santa Clara	Stonegate Elementary	70/69450-00-014	3/1/2023		
Franklin- McKinley Elementary	Santa Clara	Windmill Springs Elementary	70/69450-00-012	3/1/2023		
Freshwater Elementary	Humboldt	Freshwater Elementary	70/62828-00-001		\$ 2,190,743.00	\$ 1,101,165.00
Fresno Unified	Fresno	Addams Elementary	70/62166-00-011	1	\$ 3,826,208.00	
Fresno Unified	Fresno	Jefferson Elementary	71/62166-00-002	3/1/2023	\$ 262,941.00	
Garfield Elementary	Humboldt	Garfield Elementary	70/62836-00-001	3/1/2023	\$ 834,564.00	\$ 278,188.00
General Shafter	Kern	General Shafter	70/63487-00-001	3/2/2023	\$ 824,514.00	\$ 274,838.00
Goleta Union Elementary	Santa Barbara	Brandon Elementary	70/69195-00-007	2/24/2023	\$ 2,459,706.00	
Goleta Union Elementary	Santa Barbara	El Camino Elementary	70/69195-00-006	2/24/2023	\$ 1,634,367.00	
Goleta Union Elementary	Santa Barbara	Kellog Elementary	70/69195-00-008	2/24/2023	\$ 1,634,367.00	
Greenfield Union Elementary	Monterey	Arroyo Seco Elementary	70/66035-00-004	2/27/2023	\$ 3,279,607.00	\$ 1,093,202.00
Greenfield Union Elementary	Monterey	Cesar Chavez Elementary	70/66035-00-005	3/1/2023		\$ 1,093,202.00
Greenfield Union School District	Kern	Fairview Elementary	70/63503-00-018	3/2/2023		
Greenfield Union School District	Kern	Granite Pointe Elementary	70/63503-00-021	3/2/2023		
Greenfield Union School District	Kern	Horizon Elementary	70/63503-00-020	3/2/2023		
Greenfield Union School District	Kern	Kendrick Elementary	70/63503-00-019	3/2/2023		

			Application	OPSC Date	Estimated State	Financial
District	County	Site Name	Number	Received	Grant**	Hardship**
Greenfield Union School District	Kern	Prosperity Elementary	70/63503-00-016	3/2/2023	\$ 5,668,963.00	
Greenfield Union School District	Kern	Valle Verde Elementary	70/63503-00-017	3/2/2023	\$ 8,098,518.00	
Gridley Unified	Butte	Central TK/K Site	70/75507-00-001	3/1/2023	\$ 8,213,681.00	
Hacienda La Puente Unified	Los Angeles	Grazide Elementary	70/73445-00-004	3/2/2023	\$ 4,099,509.00	
Hacienda La Puente Unified	Los Angeles	Wedgeworth Elementary	70/73445-00-003	3/2/2023		
Hanford Elementary	Kings	Monore elementary	70/63917-00-005	2/17/2023		
Happy Camp Union Elementary	Siskiyou	Happy Camp Elementary	70/70334-00-001	3/2/2023		\$ 278,188.00
Happy Valley Union Elementary	Shasta	Happy Valley Primary	70/70011-00-002	3/1/2023		\$ 1,917,992.00
Hemet Unified	Riverside	Little Lake Elementary	70/67082-00-003	3/2/2023		
Hemet Unified	Riverside	Ramona Elementary	71/67082-00-004	3/2/2023		
Hemet Unified	Riverside	Whittier Elementary	70/67082-00-004	3/2/2023		
Hemet Unified	Riverside	Winchester Elementary	71/67082-00-003	3/2/2023		
Hermosa Beach City	Los Angeles	Hermosa View Elementary	70/64600-00-002	3/1/2023		
Hilmar Unified	Merced	New K-2 Site	70/65698-00-002	3/1/2023		\$ 278,188.00
Holtville Unified	Imperial	Finley Elementary	70/63149-00-001	2/24/2023		¢ _::;;:::::::
Horicon Elementary	Sonoma	Horicon Elementary	70/70763-00-002	2/28/2023		
Hornbrook Elementary	Siskiyou	Hornbrook Elementary	70/70359-00-001	3/1/2023		\$ 278,188.00
Howell Mountain Elementary	Napa	Howell Mountain Elementary	70/66258-00-002	2/27/2023		φ 270,100.00
Hueneme Elementary	Ventura	Ansgar Larsen Elementary	70/72462-00-003	2/15/2023		
Hueneme Elementary	Ventura	Art Haycox Elementary	70/72462-00-003	2/15/2023		
Imperial Unified	Imperial	Ben Hulse Elementary	70/63164-00-002	2/15/2023		
Inglewood Unified	Los Angeles	Oak Street Elementary	70/64634-00-002	2/27/2023		
Island Union		Island Elementary	70/63933-00-004	2/27/2023		\$ 544,789.00
	Kings	Johnstonville Elementary	70/64113-00-001	2/28/2023		\$ 834,564.00
Johnstonville Elementary	Lassen	Junction City Elementary	70/71738-00-001	3/2/2023		\$ 278,188.00
Junction City Elementary	Trinity			3/1/2023		φ 270,100.00
Junction Elementary	Shasta	Junction Elementary	70/70045-00-001			
Jurupa Unified	Riverside	Pedley Elementary	70/67090-00-005	2/27/2023		
Jurupa Unified	Riverside	Rustic Lane Elementary	70/67090-00-006	2/27/2023		
Jurupa Unified	Riverside	Troth Elementary	70/67090-00-007	1	\$ 3,279,607.00	
Kentfield Elementary	Marin	Bacich Elementary	71/65334-00-002	3/2/2023		
Keppel Union Elementary	Los Angeles	Antelope Elementary	70/64642-00-001	3/2/2023		
King City Union	Monterey	Del Rey Elementary	71/66050-00-002	3/2/2023		
King City Union	Monterey	King City Arts Magnet	71/66050-00-001	3/2/2023		
King City Union	Monterey	Santa Lucia Elementary	71/66050-00-003	3/2/2023		<b>*</b> * * * * * * <b>* * *</b>
Kings River Union Elmentary	Tulare	Kings River Elementary	70/71969-00-001	3/1/2023		\$ 1,101,165.00
Kit Carson Union Elementary	Kings	Kit Carson Elementary	70/63958-00-004	3/1/2023		
La Mesa-Spring Valley	San Diego	Avondale Elementary	71/68197-00-032	3/2/2023		
La Mesa-Spring Valley	San Diego	Bancroft Elementary	71/68197-00-021	3/2/2023		
La Mesa-Spring Valley	San Diego	Case De Oro Elementary	71/68197-00-028	3/2/2023		
La Mesa-Spring Valley	San Diego	Fletcher Hills Elementary	71/68197-00-023	3/2/2023		
La Mesa-Spring Valley	San Diego	Highlands Elementary	71/68197-00-027	3/2/2023		
La Mesa-Spring Valley	San Diego	Kempton Street Literacy Academy	71/68197-00-018	3/2/2023		-
La Mesa-Spring Valley	San Diego	La Presa Elementary	71/68197-00-030	3/2/2023	\$ 874,407.00	
La Mesa-Spring Valley	San Diego	La Mesa Dale Elementary	71/68197-00-024	3/2/2023	\$ 1,399,051.00	
La Mesa-Spring Valley	San Diego	Lemon Avenue	71/68197-00-019	3/2/2023	\$ 1,340,757.00	
La Mesa-Spring Valley	San Diego	Loma Elementary	71/68197-00-033	3/2/2023	\$ 582,937.00	
La Mesa-Spring Valley	San Diego	Maryland Avenue Elementary	71/68197-00-026	3/2/2023		
La Mesa-Spring Valley	San Diego	Murdock Elementary	71/68197-00-020	3/2/2023		
La Mesa-Spring Valley	San Diego	Murray Manor Elementary	71/68197-00-022	3/2/2023		
La Mesa-Spring Valley	San Diego	Northmont Elementary	71/68197-00-031	3/2/2023		
La Mesa-Spring Valley	San Diego	Rancho Elementary	71/68197-00-034	3/2/2023		
La Mesa-Spring Valley	San Diego	Rolando Elementary	71/68197-00-025	3/2/2023		

			Application	OPSC Date	Estimated State	Financial
District	County	Site Name	Number	Received	Grant**	Hardship**
La Mesa-Spring Valley	San Diego	Sweetwater Springs Elementary	71/68197-00-029	3/2/2023	\$ 1,107,583.00	
Lake Elementary	Glenn	Lake Elementary	70/62596-00-001	3/2/2023		\$ 278,188.00
Lakeport Unified	Lake	Lakeport Elementary	70/64030-00-001	2/28/2023	\$ 3,294,270.00	
Lakeside Union	Kern	Donald E. Suburu Elementary	70/63552-00-003	2/17/2023	\$ 5,683,626.00	
Lakeside Union	Kern	Lakeside Elementary	70/63552-00-004	2/22/2023	\$ 3,254,070.00	
Lamont Elementary	Kern	Alicante Elementary	70/63560-00-005	2/27/2023	\$ 6,559,215.00	\$ 2,186,405.00
Lancaster	Los Angeles	Sunnydale Elementary	70/64667-00-001	3/2/2023	\$ 5,466,012.00	
Las Virgenes Unified	Los Angeles	Bay Laurel Elementary	70/64683-00-003	2/28/2023	\$ 1,082,843.00	
Le Grand Union Elementary	Merced	Le Grand Elementary	70-65722-00-002	2/14/2023	\$ 834,564.00	
Lemon Grove	San Diego	Palm Middle	70/68205-00-002	2/21/2023	\$ 9,838,822.00	\$ 5,466,012.00
Lemoore Union Elementary	Kings	Meadow Lane Elementary	70/63974-00-002	3/2/2023	\$ 2,969,457.00	
Lindsay Unified	Tulare	Jefferson Elementary	70/71993-00-011	2/27/2023	\$ 4,372,810.00	\$ 2,186,404.00
Little Lake Elementary	Los Angeles	Jersey Avenue Elementary	71/64717-00-001	3/2/2023		
Live Oak Elementary	Santa Cruz	Green Acres Elementary	70/69765-00-001	3/2/2023		
Livingston Union	Merced	Selma Herndon Elementary	70/65748-00-003	2/24/2023		
Loomis Union	Placer	Franklin Elementary	70/66845-00-002	3/1/2023		
Loomis Union	Placer	Loomis Grammer	70/66845-00-001	3/1/2023		
Loomis Union	Placer	Penryn Elementary	71/66845-00-001	3/1/2023		
Los Angeles Unified	Los Angeles	Amestoy Elementary	70/64733-00-003	3/2/2023		
Los Angeles Unified	Los Angeles	Franklin Elementary	70/64733-00-004	3/2/2023		
Los Banos Unified	Merced	New Preschool and TK Complex	70/65755-00-003	3/2/2023		\$ 2,186,405.00
Los Nietos	Los Angeles	Aeolian Elementary	71/64758-00-007	3/2/2023		φ 2,100,100.00
Los Nietos	Los Angeles	Nelson Elmentary	71/64758-00-006	3/2/2023		
Los Nietos	Los Angeles	Rancho Santa Gertrudes	71/64758-00-008	3/2/2023		
Lucia Mar Unified	San Luis Obispo	Branch Elementary	70/68759-00-009	2/27/2023		
Lucia Mar Unified	San Luis Obispo	Fairgrove Elementary (Aka North Oceano Elem.)	70/68579-00-010	2/27/2023		
Lucia Mar Unified	San Luis Obispo	Ocean View Elementary	70/68759-00-011	2/27/2023		
Luther Burbank	Santa Clara	Luther Burbank Elementary	70/69542-00-004	3/2/2023		
Madera Unified	Madera	Alpha Elementary	70/65243-00-007	2/1/2023		
Madera Unified	Madera	John J Pershing Elementary	70/65243-00-007	2/1/2023		
Madera Unified	Madera	Virginia Lee Rose Elementary	70/65243-00-005	2/1/2023		
Madera Unified			70/68593-00-001	3/2/2023		
Manteca Unified	San Joaquin San Joaquin	Earl Education Center (Lathrop) Early Education Center (Manteca)	70/68593-00-002	3/2/2023		
Mark Twain Union Elementary	Calaveras	Copperopolis Elementary	70/61572-00-002	2/7/2023		
	Calaveras		70/61572-00-004	2/7/2023		
Mark Twain Union Elementary	Yuba	Mark Twain Elementary Covillaud Elementary	71/72736-00-001	2/27/2023		
Marysville Joint Unified						¢ 1 000 490 00
McFarland Unified	Kern	Browning Road STEAM Academy	70/73908-00-002	2/28/2023 2/22/2023		\$ 1,909,480.00
McSwain Union Elementary	Merced	McSwain Elementary	70/65763-00-002			¢ 1 002 202 00
Mendota Unified	Fresno	Mendota Elementary		3/2/2023		\$ 1,093,202.00
Mendota Unified	Fresno	Mendota Preschool	70/75127-00-001	3/2/2023		\$ 1,093,202.00
Menifee Union	Riverside	Evans Ranch Elementary	70/67116-00-012	3/1/2023		
Menifee Union	Riverside	Harvest Hill STEAM Academy	70/67116-00-014	3/1/2023		
Menifee Union	Riverside	Southshore Elementary	70/67116-00-013	+		
Merced City	Merced	Burbank Elementary	70/65771-00-003	3/2/2023		
Merced City	Merced	Chenoweth Elementary	70/65771-00-004	3/2/2023		
Merced City	Merced	Franklin Elementary	70/65771-00-002	3/2/2023		
Merced City	Merced	Fremont Elementary	70/65771-00-005	3/2/2023		
Merced City	Merced	Muir Elementary	70/65771-00-006	3/2/2023		
Merced City	Merced	Sheehy Elementary	70/65771-00-007	3/2/2023		
Mill Valley Elementary	Marin	Old Mill Elementary	70/65391-00-003	2/24/2023		
Mill Valley Elementary	Marin	Park Elementary	70/65391-00-004	2/24/2023		
Mill Valley Elementary	Marin	Strawberry Point Elementary	70/65391-00-001	2/24/2023	\$ 1,654,466.00	

District	County	Site Name	Application Number	OPSC Date Received	Estimated State Grant**	Financial Hardship**
Mill Valley Elementary	Marin	Tam Valley Elementary	70/65391-00-002	2/24/2023		narasinp
Miller Creek Elementary	Marin	Lucas Valley Elementary	70/65318-00-004	2/24/2023		
Miller Creek Elementary	Marin	Mary E Silveira Elementary	70/65318-00-003	2/24/2023		
Miller Creek Elementary	Marin	Vallecito Elementary	70/65318-00-002	2/24/2023		
Millville Elementary	Shasta	Millville Elementary	70/70052-00-001		\$ 1,072,954.00	\$ 437,115.00
Montague Elementary	Siskiyou	Montague Elementary	70/70417-00-001	3/1/2023		\$ 278,188.00
Montebello Unified	Los Angeles	Bandini Elementary	71/64808-00-013	3/1/2023		φ 270,100.00
Montebello Unified	Los Angeles	Bell Gardens Elementary	71/64808-00-006	3/1/2023		
Montebello Unified	Los Angeles	Bella Vista Elementary	71/64808-00-012	3/1/2023		
Montebello Unified	Los Angeles	Cesar Chavez Elementary	71/64808-00-005	3/1/2023		
Montebello Unified	Los Angeles	Fremont Elementary	71/64808-00-009	3/1/2023		
Montebello Unified	Los Angeles	Garfield Elementary	71/64808-00-003	3/1/2023		
Montebello Unified		Greenwood Elementary	71/64808-00-003	3/1/2023		
Montebello Unified	Los Angeles	Joseph A Gascon Elementary		3/1/2023		
	Los Angeles		71/64808-00-010	3/1/2023		
Montebello Unified	Los Angeles	La Merced Elementary				
Montebello Unified	Los Angeles	Montebello Gardens Elementary	71/64808-00-002	3/1/2023 3/1/2023		
Montebello Unified	Los Angeles	Montebello Park Elementary	71/64808-00-004			
Montebello Unified	Los Angeles	Potrero Heights Elementary	71/64808-00-017	3/1/2023		
Montebello Unified	Los Angeles	Rosewood Park Elementary	71/64808-00-011	3/1/2023		
Montebello Unified	Los Angeles	Suva Elementary	71/64808-00-008	3/1/2023		
Montebello Unified	Los Angeles	Washington Elementary	71/64808-00-014	3/1/2023		
Montebello Unified	Los Angeles	Wilcox Elementary	71/64808-00-015	3/1/2023		
Montebello Unified	Los Angeles	Winter Gardens Elementary	71/64808-00-007	3/1/2023		
Monterey Peninsula Unified	Monterey	J.C. Crumpton Elementary	70/66092-00-002	3/1/2023		
Monterey Peninsula Unified	Monterey	Monte Vista Elementary	71/66092-00-002	3/1/2023		
Morgan Hill Unified	Santa Clara	El Toro Health and Science Academy	70/69583-00-016	3/2/2023		
Morgan Hill Unified	Santa Clara	Jackson Academy of Music and Math	70/69583-00-012		\$ 1,619,703.00	
Morgan Hill Unified	Santa Clara	Los Paseos Elementary	70/69583-00-013		\$ 1,619,703.00	
Morgan Hill Unified	Santa Clara	Nordstrom Elementary	70/69583-00-011		\$ 2,699,506.00	
Morgan Hill Unified	Santa Clara	P.A. Walsh Steam Academy	70/69583-00-010		\$ 1,619,703.00	
Morgan Hill Unified	Santa Clara	Paradise Valley Engineering Academy	70/69583-00-014		\$ 1,619,703.00	
Morgan Hill Unified	Santa Clara	San Martin/Gwinn Environmental Acad	70/69583-00-015	3/2/2023	. , ,	
Mount Pleasant Elementary	Santa Clara	Ida Jew Academies	70/69617-00-006		\$ 1,654,466.00	\$ 551,488.00
Mount Pleasant Elementary	Santa Clara	Mt. Pleasant Elementary	70/69617-00-004		\$ 4,934,073.00	\$ 1,644,691.00
Mount Pleasant Elementary	Santa Clara	Robert Sanders Elementary	70/69617-00-005		\$ 3,294,270.00	\$ 1,098,090.00
Mountain Empire Unified	San Diego	Campo Elementary	70/68213-00-012	3/2/2023	\$ 3,279,607.00	\$ 1,093,202.00
Mountain Empire Unified	San Diego	Clover Flat Elementary	70/68213-00-011		\$ 1,639,803.00	\$ 546,601.00
Mountain Empire Unified	San Diego	Descanso Elementary	70/68213-00-009		\$ 1,639,803.00	\$ 546,601.00
Mountain Empire Unified	San Diego	Potrero Elementary	70/68213-00-010	3/2/2023	\$ 1,639,803.00	\$ 546,601.00
Mountain View Elementary	Los Angeles	Miramonte Elementary	70/64816-00-003	3/2/2023	\$ 4,099,509.00	
Mountain View Elementary	Los Angeles	Willard F Payne Elementary	70/64816-00-004	3/2/2023	\$ 3,279,607.00	
Mountain View Whisman	Santa Clara	Gabriela Mistral Elementary	70/69591-00-001	3/1/2023	\$ 2,459,706.00	
Mountain View Whisman	Santa Clara	Mariano Castro Elementary	70/69591-00-002	3/1/2023	\$ 819,902.00	
Muroc Joint Unified	Kern	West Boron Elementary	71/63685-00-002	3/2/2023	\$ 462,156.00	
Napa Valley Unified	Napa	McPherson Elementary	70/66266-00-002	2/28/2023		
Natomas Unified	Sacramento	Natomas Park Elementary	70/75283-00-002		\$ 1,654,466.00	
Newman-Crows Landing Unified	Stanislaus	Von Renner Elementary	71/73601-00-001	2/9/2023		
North County Joint Union Elementary	San Benito	Spring Grove Elementary	70/67504-00-001		\$ 1,654,466.00	
Nuestro Elementary	Sutter	Nuestro Elementary	70/71423-00-001		\$ 1,390,940.00	\$ 834,564.00
Orange Center Elementary	Fresno	Orange Center Elementary	70/62331-00-001	3/2/2023		,,
Orange Unified	Orange	Palmyra Elementary	71/66621-00-002	3/1/2023		
Orcutt Union Elementary	Santa Barbara	Nightingale Elementary	70/69260-00-002	3/2/2023		\$ 1,639,803.00

			Application	OPSC Date	Estimated State	Financial
District	County	Site Name	Number	Received	Grant**	Hardship**
Orland Joint Unified	Glenn	Mill Street Elementary	70/75481-00-002	2/15/2023	\$ 7,130,254.00	· · · ·
Oxnard	Ventura	Marina West Elementary	70/72538-00-010	3/1/2023	\$ 7,625,418.00	
Pacifica	San Mateo	Ortega Elementary	70/68932-00-005	2/15/2023	\$ 4,646,111.00	
Pacifica	San Mateo	Sunset Ridge Elementary	70/68932-00-006		\$ 4,099,510.00	
Pacifica	San Mateo	Vallemar Elementary	70/68932-00-004		\$ 4,099,510.00	
Palermo Union Elementary	Butte	Helen Wilcox Elementary	70/61523-00-002	2/27/2023	\$ 3,294,270.00	
Palm Springs Unified	Riverside	Landau Elementary	70/67173-00-003	2/27/2023	\$ 3,279,607.00	
Palo Verde Unified	Riverside	Felix J Appleby Elementary	70/67181-00-003		\$ 1,639,803.00	
Palo Verde Unified	Riverside	Margaret White Elementary	70/67181-00-001		\$ 3.006.307.00	
Palo Verde Unified	Riverside	Ruth Brown Elementary	70/67181-00-002	3/2/2023	\$ 3,006,307.00	
Palos Verdes Peninsula Unified	Los Angeles	Dapplegray Elementary	70/64865-00-002	3/2/2023	\$ 4,919,411.00	\$ 1,639,803.00
Palos Verdes Peninsula Unified	Los Angeles	MiraCatalina Elementary	70/64865-00-005	_	\$ 4,099,509.00	\$ 1,366,503.00
Palos Verdes Peninsula Unified	Los Angeles	Montemalaga Elementary	70/64865-00-004		\$ 4,099,509.00	
Palos Verdes Peninsula Unified	Los Angeles	Silver Spur Elementary	70/64865-00-001	3/2/2023	\$ 4,099,509.00	\$ 1,366,503.00
Palos Verdes Peninsula Unified	Los Angeles	Vista Grande Elementary	70/64865-00-003	3/2/2023	\$ 3,279,607.00	\$ 1,093,202.00
Panama-Buena Vista Union	Kern	Louise Sandrini Elementary	70/63362-00-002		\$ 3,239,407.00	+ .,
Paradise Unified	Butte	Cedarwood Elementary	70/61531-00-004		\$ 834,546.00	
Paradise Unified	Butte	Paradise Ridge Elementary	70/61531-00-006	2/16/2023	\$ 2,757,444.00	
Paradise Unified	Butte	Pine Ridge Elementary	70/61531-00-005	2/16/2023	\$ 1,937,542.00	
Pierce Joint Unified	Colusa	Arbuckle Elementary	70/61614-00-002		\$ 3,294,270.00	
Piner-Olivet Union	Sonoma	Olivet Elementary	70/70870-00-002		\$ 3,294,270.00	
Pittsburg Unified	Contra Costa	Los Medanos	70/61788-00-003		\$ 2,459,706.00	
Placerville Union	El Dorado	Louisiana Schnell Elementary	70/61952-00-003	2/17/2023	\$ 4,123,947.00	
Placerville Union	El Dorado	Sierra Elementary	70/61952-00-004	2/17/2023	\$ 4,123,947.00	
Plumas Lake Elementary	Yuba	Cobblestone Elementary	70/72744-00-004		\$ 5,490,450.00	
Plumas Lake Elementary	Yuba	Rio Del Oro Elementary	70/72744-00-003	2/17/2023	\$ 4,943,849.00	
Porterville Unified	Tulare	Santa Fe Elementary	70/75523-00-003	2/27/2023	\$ 8,728,595.00	
Red Bluff Union Elementary	Tehama	Bidwell Elementary	70/71621-00-002	3/1/2023	\$ 2,440,500.00	\$ 813,500.00
Redding	Shasta	Bonny View Elementary	70/70110-00-005		\$ 3,006,307.00	<i> </i>
Redding	Shasta	Cypress Elementary	70/70110-00-006	2/28/2023	\$ 1,639,803.00	
Redding	Shasta	Manzanita Elementary	70/70110-00-004	2/28/2023	\$ 4,919,411.00	
Reeds Creek Elementary	Tehama	Reeds Creek Elementary	70/71647-00-001	2/27/2023	\$ 1,634,367.00	\$ 544,789.00
Reef Sunset Unified	Kings	Kettleman City Elementary	70/73932-00-004	2/28/2023		\$ 2,182,780.00
Rialto Unified	San Bernardino	Dollahan Elementary	70/67850-00-010	3/2/2023	\$ 788,822.00	+ _,,
Rialto Unified	San Bernardino	Morris Elementary	70/67850-00-011	3/2/2023	\$ 788,822.00	
Rialto Unified	San Bernardino	Trapp Elementary	70/67850-00-012	3/2/2023	\$ 1,639,803.00	
Richland Union Elementary	Kern	Sequoia Elementary	70/63578-00-002		\$ 3,826,208.00	
Riverdale Joint Unified	Fresno	Fipps Primary	70/75408-00-002	3/2/2023	\$ 3.294.270.00	
Robla Elementary	Sacramento	Main Avenue Elementary	70/67421-00-008	3/2/2023	\$ 5,753,975.00	\$ 1,917,991.00
Roseland Elementary	Sonoma	Roseland Elementary	70/70904-00-002	2/24/2023	\$ 2,474,368.00	<i>\(\\\\\\\\\\\\\\\\\\\\\\\\\\\\\\\\\\\</i>
Salinas City Elementary	Monterey	Lonma Vista Elementary	70/66142-00-007	3/1/2023	\$ 2,459,706.00	
Salinas City Elementary	Monterey	Los Padres Elementary	70/66142-00-006	3/1/2023	\$ 3,279,607.00	
San Bruno Park	San Mateo	Belle Air Elementary	70/69013-00-006	2/17/2023	\$ 3,294,270.00	
San Bruno Park	San Mateo	John Muir Elementary	70/69013-00-004	2/17/2023		
San Bruno Park	San Mateo	Portola Elementary	70/69013-00-005	2/17/2023		
San Gabriel Unified	Los Angeles	Wilon Elementary	70/05013-00-003	2/8/2023		
San Lorenzo Unified	Alameda	Lorenzo Manor Elementary	70/69807-00-003	3/2/2023		\$ 3,006,307.00
San Lorenzo Valley Unified	Santa Cruz	Boulder Creek Elementary	70/69807-00-004		\$ 4,063,921.00	+ 0,000,007.00
San Lorenzo Valley Unified	Santa Cruz	San Lorenzo Valley Elementary	70/69807-00-003	3/2/2023		
San Luis Coastal Unified	San Luis Obispo	Baywood Elementary	70/68809-00-006	2/17/2023		
San Luis Coastal Unified	San Luis Obispo	Bishops Peak Elementary	71/68809-00-002	2/17/2023		
San Luis Coastal Unified		Del Mar Elementary	71/68809-00-002			
San Luis Coastai Unilleo	San Luis Obispo		10,000,00-00-002	2/17/2023	φ 2,490,041.00	

			Application	OPSC Date	Estimated State	Financial
District	County	Site Name	Number	Received	Grant**	Hardship**
San Luis Coastal Unified	San Luis Obispo	Pacheco Elementary	70/68809-00-004	2/17/2023	\$ 2,102,365.00	•
San Miguel Joint Union	San Luis Obispo	Cappy Culver Elementary	70/68825-00-002	3/1/2023	\$ 2,474,368.00	
San Miguel Joint Union	San Luis Obispo	Larson Elementary	70/68825-00-001		\$ 4,114,172.00	
Sanger Unified	Fresno	Madison Elementary	70/62414-00-013		\$ 1,654,466.00	
Sanger Unified	Fresno	New Elementary	70/62414-00-012		\$ 5,739,312.00	
Santa Maria-Bonita	Santa Barbara	Adam (William Laird) Elementary	70/69120-00-001		\$ 2,539,415.00	
Santa Maria-Bonita	Santa Barbara	Alvin Elementary	70/69120-00-002		\$ 5,739,312.00	
Santa Maria-Bonita	Santa Barbara	Arellanes (Don Juan Bautista)	70/69120-00-003		\$ 1,639,803.00	
Santa Maria-Bonita	Santa Barbara	Battles (Goerge Washington) Elmentary	70/69120-00-004		\$ 5,739,312.00	
Santa Maria-Bonita	Santa Barbara	Bill Libbon Elementary	70/69120-00-005		\$ 3,279,607.00	
Santa Maria-Bonita	Santa Barbara	Bonita Elementary	70/69120-00-006		\$ 5,445,292.00	
Santa Maria-Bonita	Santa Barbara	Bruce (Robert) Elementary	71/69120-00-001		\$ 2,103,525.00	
Santa Maria-Bonita	Santa Barbara	Fairlawn Elementary	70/69120-00-007		\$ 2,691,565.00	
Santa Maria-Bonita	Santa Barbara	Jimenez Roberto and Dr. Francisco Elementary	70/69120-00-008		\$ 4,625,390.00	
Santa Maria-Bonita	Santa Barbara	Juan Pacifico Ontiveros	70/69120-00-012	3/2/2023	\$ 5,739,312.00	
Santa Maria-Bonita	Santa Barbara	Liberty Elementary	70/69120-00-009		\$ 2,539,415.00	
Santa Maria-Bonita	Santa Barbara	Miller (Isaac) Elementary	70/69120-00-010		\$ 2,691,565.00	
Santa Maria-Bonita	Santa Barbara	Oakley Elementary	70/69120-00-011		\$ 6,559,215.00	
Santa Maria-Bonita	Santa Barbara	Rice (William) Elementary	70/69120-00-013		\$ 6,559,215.00	
Santa Maria-Bonita	Santa Barbara	Sanchez (David J.)	70/69120-00-016		\$ 3,279,607.00	
Santa Maria-Bonita	Santa Barbara	Taylor (Ida Redmond) Elementary	70/69120-00-014		\$ 4,625,390.00	
Santa Maria-Bonita	Santa Barbara	Tunnell (Martin Luther) Elementary	70/69120-00-015		\$ 5,739,312.00	
Santa Mana-Bonna	Ventura	Barbara Webster Elementary	70/76828-00-002	_	\$ 3,279,607.00	
Santa Paula Unified	Ventura	Blanchard Elementary	70/76828-00-002		\$ 3,279,607.00	
			70/76828-00-003		\$ 3,279,607.00	
Santa Paula Unified	Ventura	Thelma Bedell Elementary	70/66191-00-002	_		
Santa Rtia Union Elementary	Monterey	La Joya Elementary McKinnon Elementary			\$ 4,372,810.00 \$ 2,459,706.00	
Santa Rtia Union Elementary	Monterey		70/66191-00-004			
Santa Rtia Union Elementary	Monterey	New Republic Elementary	70/66191-00-003		\$ 3,279,607.00	
Santa Rtia Union Elementary	Monterey	Santa Rita Elementary	70/66191-00-001		\$ 3,826,208.00	
Sausalito- Marin City	Marin	Bayside Martin Luther King Jr Academy	70/65474-00-002	3/1/2023	\$ 2,747,668.00	
Sebastopol Union	Sonoma	Park Side School	70/70938-00-001		\$ 556,376.00	
Selma Unified	Fresno	Jackson Elementary	70/62430-00-015		\$ 3,279,607.00	
Selma Unified	Fresno	Roosevelt Elementary	70/62430-00-016		\$ 3,279,607.00	
Semitropic Elementary	Kern	Semitropic Elementary	70/63768-00-002		\$ 1,374,190.00	
Sierra Sands Unified	Kern	Faller Elementary	70/73742-00-002		\$ 819,902.00	
Soledad Unified	Monterey	San Vincente Elementary	70/75440-00-002	2/28/2023	\$ 3,279,607.00	<b>• · · · · · · · · · ·</b>
South Fork Union	Kern	South Fork Elementary	71/63784-00-001		\$ 532,398.00	\$ 177,466.00
Southern Humboldt Unified	Humboldt	Casterlin Elementary	70/63040-00-001		\$ 1,381,165.00	
Southern Humboldt Unified	Humboldt	Redway Elementary	70/63040-00-002		\$ 1,654,466.00	
Southern Kern Unified	Kern	Westpark Elementary	70/63776-00-005		\$ 8,199,019.00	\$ 3,826,209.00
Standard Elementary	Kern	Highland Elementary	70/63792-00-009		\$ 3,596,175.00	
Stanislaus Union Elementary	Stanislaus	Agnes M. Baptist Elementary	70/71282-00-002		\$ 1,639,803.00	
Stanislaus Union Elementary	Stanislaus	Eisenhut Elementary	70/71282-00-004	3/1/2023	\$ 1,639,803.00	
Stanislaus Union Elementary	Stanislaus	Josephine Chrysler Elementary	70/71282-00-003	3/1/2023		
Stanislaus Union Elementary	Stanislaus	Mary Lou Dieterich Elementary	70/71282-00-005	3/1/2023		
Stanislaus Union Elementary	Stanislaus	Stanislaus Elementary	70/71282-00-006	3/1/2023		
Summerville Elementary	Tulolumne	Summerville Elementary	70/72405-00-002	2/24/2023		
Susanville Elementary	Lassen	McKinley Elementary	70/64196-00-001		\$ 4,387,473.00	
Temple City Unified	Los Angeles	Emperor Elementary	70/69260-00-002	3/2/2023		\$ 2,459,705.00
Tulare City Elementary	Tulare	Roosevelt Elementary	70/72231-00-004	3/2/2023		
Twain Harte	Tuolumne	Twain Hart Elementary	70/72421-00-001	2/27/2023		
Twin Hills Unified	Sonoma	Apple Blossom Elementary	70/70961-00-002	2/14/2023	\$ 1,654,466.00	

California Preschool, Transitional Kindergarten and Full-Day Kindergarten Facilities Grant Program
- Workload as of March 31, 2023 -

			Application	OPSC Date	Estimated State	Financial
District	County	Site Name	Number	Received	Grant**	Hardship**
Twin ridges Elementary	Nevada	Grizzly Hill	70/66415-00-003	3/2/2023	\$ 2,474,368.00	\$ 824,789.00
Twin Rivers Unified	Sacramento	Del Paso Heights Elementary	70/76505-00-004	3/2/2023	\$ 819,902.00	
Twin Rivers Unified	Sacramento	Dry Creek Elementary	70/76505-00-005	3/2/2023	\$ 819,902.00	
Twin Rivers Unified	Sacramento	Madison Elementary	70/76505-00-003	3/2/2023	\$ 819,902.00	
Ukiah Unified	Mendocino	Oak Manor Elementary	70/65615-00-004	2/27/2023	\$ 2,459,706.00	
Ukiah Unified	Mendocino	Yokayo Elementary	70/65615-00-003	2/27/2023	\$ 4,099,510.00	
Upper Lake Unified	Lake	Upper Lake Elementary	70/76976-00-004	3/2/2023	\$ 4,114,172.00	\$ 2,464,593.00
Vineland	Kern	Vineland Elementary	70/63834-00-002	2/27/2023	\$ 5,490,449.00	\$ 2,201,067.00
Visalia Unified	Tulare	Houston Elementary	70/72256-00-004	3/2/2023	\$ 4,099,509.00	
Walnut Creek	Contra Costa	Buena Vista Elementary	70/61812-00-007	2/28/2023	\$ 5,739,312.00	
Walnut Creek	Contra Costa	Indian Valley Elementary	70/61812-00-011	2/28/2023	\$ 4,099,509.00	
Walnut Creek	Contra Costa	Murwood Elementary	70/61812-00-008	2/28/2023	\$ 4,919,411.00	
Walnut Creek	Contra Costa	Parkmead Elementary	70/61812-00-010	2/28/2023	\$ 4,919,411.00	
Walnut Creek	Contra Costa	Tice Creek Elementary	70/61812-00-012	2/28/2023	\$ 3,279,607.00	
Walnut Creek	Contra Costa	Walnut Heights Elementary	70/61812-00-009	2/28/2023	\$ 4,919,411.00	
Waterford Unified	Stanislaus	Richard M Moon Primary	70/75572-00-002	3/2/2023	\$ 7,393,779.00	
Weaver Union	Merced	Pioneer Elementary	70/65862-00-002	3/2/2023	\$ 7,652,417.00	
West Hills Community College	Kings	West Hills College Lemoore	71/62133-00-001	3/2/2023	\$ 776,777.00	\$ 258,925.00
Westminister	Orange	Jessie Hayden Elementary	70/66746-00-002	3/1/2023	\$ 2,751,176.00	
Westminster	Orange	Ada Clegg Elementary	70/66746-00-001	3/1/2023	\$ 2,751,176.00	
Westminster	Orange	Meairs Elementary	70/66746-00-003	3/1/2023	\$ 2,751,176.00	
Westminster	Orange	Willmore Elementary	70/66746-00-004	3/1/2023	\$ 2,751,176.00	
Willow Creek Elementary	Siskiyou	Willow Creek Elementary	70/70490-00-001	3/2/2023	\$ 834,564.00	\$ 278,188.00
Willows Unified	Glenn	Murdock Elementary	71/62661-00-002	2/28/2023	\$ 958,317.00	
Wilsona	Los Angeles	Vista San Gabriel Elementary	70/65151-00-002	2/27/2023	\$ 6,573,877.00	\$ 2,191,292.00
Windsor Unified	Sonoma	Cali Calmecac	70/75358-00-002	2/27/2023	\$ 6,493,477.00	
Windsor Unified	Sonoma	Washburn (Mattie) Elementary	70/75358-00-003	2/28/2023	\$ 2,459,706.00	
Winters Joint Unified	Yolo	Shirley Rominger Intermediate	70/72702-00-004	3/2/2023	\$ 8,213,681.00	
Winters Joint Unified	Yolo	Waggoner Elementary	70/72702-00-003	3/2/2023	\$ 8,213,681.00	
Winters Joint Unified	Yolo	Wolfskill High	70/72702-00-002	3/2/2023	\$ 7,393,779.00	
Yreka Union Elementary	Siskiyou	Gold Street Elementary	71/70508-00-001	3/1/2023	\$ 1,799,225.00	

ESTIMATED STATE SHARE	\$ 1,362,753,731
ESTIMATED FINANCIAL HARDSHIP REQUEST	\$ 104,412,012
CALIFORNIA PRESCHOOL, TRANSITIONAL KINDERGARTEN AND FULL-DAY KINDERGARTEN TOTAL*	\$ 1,467,165,743

\*California Preschool, Transitional Kindergarten and Full-Day Kindergarten Facilities Grant Program applications received by OPSC for the Februrary 2023 Filing Round. OPSC has not yet reviewed the total grant requested, including Financial Hardship, and the total number of projects may exceed available expenditure authority. Placement on this list does not guarantee funding.

\*\* The required district contribution may not equal the percentages specified in 1860.11 and 1860.13 if the application is for funding for a hybrid project that contains multiple facility types.

# **INFORMATION ITEM**

## SCHOOL FACILITY PROGRAM APPLICATIONS RECEIVED BEYOND BOND AUTHORITY LIST (as of March 31, 2023)

The applications on this list represent School Facility Program (SFP) New Construction and Modernization projects in date order received that were received on or after February 13, 2020 through March 31, 2023. These applications have been received, but not reviewed, by the Office of Public School Construction (OPSC). This list is presented to the State Allocation Board for acknowledgement, but not approval pursuant to SFP Regulation Section 1859.95.1.

Published monthly in the SAB Agenda.

This report is also on the <u>OPSC Website</u> at: www.dgs.ca.gov/opsc

						Estimated
				50-04 Date	Estimated State	Financial
District	County	Site Name	DSA Number	Received	Grant (a)	Hardship (b)
Fountain Valley Elementary	Orange	Fulton (Harry C) Middle	50/66498-00-002	02/14/20		\$ -
Natomas Unified	Sacramento	Paso Verde	50/75283-00-024	02/18/20		\$ -
Irvine Unified	Orange	Heritage Field K-8	50/73650-00-048	02/20/20	\$ 47,744,919	
Albany City Unified	Alameda	Albany High	50/61127-00-004	02/21/20	\$ 4,370,747	
Martinez Unified	Contra Costa	John Muir Elementary	50/61739-00-004	02/24/20	\$ 4,662,545	
Salinas Union High	Monterey	Dolores Huerta Middle	50/66159-00-007	03/02/20	\$ 21,431,900	
Stockton Unified	San Joaquin	Valentine Peyton Elementary	50/68676-01-004	03/26/20		\$ -
Mendota Unified	Fresno	Mendota Junior High	50/75127-00-005	04/13/20	\$ 1,338,852	\$ -
Mendota Unified	Fresno	Mendota High	50/75127-00-006	04/13/20		\$ -
Mendota Unified	Fresno	Mendota High	50/75127-00-007	04/13/20		\$ -
Mendota Unified	Fresno	Mendota High	50/75127-00-008	04/13/20		\$ -
Humboldt County Office of Education	Humboldt	Glen W Paul School for PH	50/10124-00-002	04/21/20		\$ 251,906
Piedmont City Unified	Alameda	Piedmont High	50/61275-00-004	04/27/20	\$ 1,131,739	
Chico Unified	Butte	Emma Wilson Elementary	50/61424-00-011	06/04/20	\$ 1,249,142	
Anaheim Elementary	Orange	Sunkist Elementary	50/66423-00-011	06/05/20		\$ -
Brentwood Union Elementary	Contra Costa	Edna Hill Middle	50/61655-00-013	06/22/20		\$ -
Western Placer Unified	Placer	Glen Edwards Middle	50/66951-00-013	06/22/20		\$ -
Calexico Unified	Imperial	Calexico High	50/63099-00-004	07/01/20		\$ -
Roseville City Elementary	Placer	WB-60 Elementary	50/66910-00-016	07/03/20		\$ -
Sacramento County Office of Education	Sacramento	Gerber Jr/Sr High	50/10348-00-003	07/13/20		\$ 4,088,732
Tulare City	Tulare	Wilson Elementary	50/72231-00-006	07/17/20	\$ 1,065,892	
Menifee Union Elementary	Riverside	Harvest Hill STEAM Academy	50/67116-00-016	07/29/20	\$ 8,032,135	\$ -
Stockton Unified	San Joaquin	Flora Arca Mata Elementary	50/68676-04-003	07/31/20	\$ 14,545,299	\$-
Clovis Unified	Fresno	Young Elementary	50/62117-00-029	08/05/20		\$ -
Lucerne Elementary	Lake	Lucerne Elementary	50/64048-00-001	08/06/20	\$ 1,854,086	\$ 1,854,086
Kern High	Kern	Vista West Continuation High	50/63529-00-013	08/07/20	\$ 1,361,899	\$ -
Menifee Union Elementary	Riverside	Menifee Valley Middle	50/67116-00-017	08/07/20	\$ 13,500,853	\$ -
Kings Canyon Joint Unified	Fresno	Reedley High	50/62265-00-012	08/12/20	\$ 1,387,920	\$ -
Sanger Unified	Fresno	Fairmont Elementary	50/62414-00-028	08/17/20	\$ 283,582	\$ -
Kern High	Kern	Stockdale High	50/63529-00-014	08/20/20	\$ 1,222,217	\$-
Kern High	Kern	Highland High	50/63529-00-015	08/20/20	\$ 1,015,239	\$-
Alameda Unified	Alameda	Encinal Junior/Senior High	50/61119-02-002	08/26/20	\$ 3,465,835	\$-
Banta Elementary	San Joaquin	NextGeneration STEAM Academy	50/68486-00-004	08/27/20	\$ 3,873,152	\$-
Knights Ferry Elementary	Stanislaus	Knights Ferry Elementary	50/71142-00-001	08/28/20	\$ 830,572	\$ 830,572
Lemoore Union Elementary	Kings	Freedom Elementary	50/63974-00-006	09/11/20	\$ 9,100,949	\$-
Natomas Unified	Sacramento	American Lakes Elementary	50/75283-00-025	09/14/20	\$ 4,100,810	\$-
Jurupa Unified	Riverside	Rubidoux High	50/67090-00-017	09/24/20	\$ 1,912,855	\$ -
Kings River-Hardwick Union Elementary	Kings	Kings River-Hardwick Elementary	50/63941-00-002	09/30/20	\$ 8,751,298	
Jacoby Creek Elementary	Humboldt	Jacoby Creek Elementary	50/62893-00-001	10/02/20	\$ 4,311,564	
Escondido Union	San Diego	Orange Glen Elementary	50/68098-00-010	10/02/20	\$ 1,556,375	
Morgan Hill Unified	Santa Clara	Jackson Academy of Music and Math	50/69583-00-004	10/12/20	\$ 3,396,908	
Placentia-Yorba Linda Unified	Orange	Glenview Elementary	50/66647-00-037	10/14/20	\$ 410,469	
Golden Valley Unified	Madera	Stone Creek Elementary	50/75580-00-004	10/16/20	\$ 10,963,665	\$-

						Estimated
				50-04 Date	Estimated State	Financial
District	County	Site Name	DSA Number	Received	Grant (a)	Hardship (b)
South Fork Union	Kern	South Fork Elementary	50/63784-00-002	10/20/20	\$ 195,623	
Garfield Elementary	Humboldt	Garfield Elementary	50/62836-00-004	10/23/20	\$ 187,236	
Imperial Unified	Imperial	Imperial High	50/63164-00-007	10/26/20	\$ 1,701,452	
Sonoma County Office of Education	Sonoma	El Colegio	50/10496-00-057	10/29/20	\$ 915,626	
Temecula Valley Unified	Riverside	STEAM Academy K-8	50/75192-00-040	10/29/20	\$ 8,625,543	\$ -
Lodi Unified	San Joaquin	Tokay High	50/68585-00-029	11/16/20	\$ 9,155,946	
Liberty Elementary	Tulare	Liberty Elementary	50/71985-00-005	11/16/20	\$ 427,203	
Millville Elementary	Shasta	Millville Elementary	50/70052-00-003	11/18/20	\$ 728,813	
Vacaville Unified	Solano	Edwin Markham Elementary	50/70573-00-002	11/19/20	\$ 5,451,185	
Lake Elsinore Unified	Riverside	Railroad Canyon Elementary	50/75176-00-022	11/23/20	\$ 899,927	
Murrieta Valley Unified	Riverside	Murrieta Canyon Academy	50/75200-00-026	11/24/20	\$ 8,054,742	
Liberty Elementary	Tulare	Liberty Elementary	50/71985-00-003	11/30/20	\$ 3,528,693	
Turlock Unified	Stanislaus	Turlock High	50/75739-00-006	12/01/20	\$ 4,622,896	
Alvina Elementary	Fresno	Alvina Elementary Charter	50/61994-00-001	12/09/20		\$ 359,209
Kings Canyon Joint Unified	Fresno	Reedley High	50/62265-00-013	01/07/21	\$ 1,609,610	
Hemet Unified	Riverside	Winchester Elementary	50/67082-00-017	01/11/21	\$ 3,650,360	
Chaffey Joint Union High	San Bernardino	Etiwanda High	50/67652-00-022	01/11/21	\$ 5,955,938	
Jurupa Unified	Riverside	Jurupa Middle	50/67090-00-018	01/29/21	\$ 3,500,478	
Murrieta Valley Unified	Riverside	Murrieta Elementary	50/75200-00-027	01/29/21	\$ 4,732,721	
Lassen View Union Elementary	Tehama	Lassen View Elementary	50/71563-00-002	02/03/21	\$ 1,046,170	
Escondido Union	San Diego	Del Dios Academy of Arts and Sciences	50/68098-00-011	02/04/21	\$ 6,600,729	
Menifee Union Elementary	Riverside	Chester W Morrison Elementary	50/67116-00-018	02/12/21	\$ 1,262,376	
Sulphur Springs Union	Los Angeles	Sulphur Springs Community Elementary	50/65045-00-011	02/25/21	\$ 4,833,303	
Tracy Joint Unified	San Joaquin	North Elementary	50/75499-00-021	02/25/21	\$ 3,051,846	
Novato Unified	Marin	San Marin High	50/65417-00-004	02/26/21	\$ 2,747,397	
Novato Unified	Marin	Novato High	50/65417-00-005	02/26/21	\$ 845,651	
Livermore Valley Joint Unified	Alameda	East Avenue Middle	50/61200-00-004	03/01/21	\$ 3,840,483	
Downey Unified	Los Angeles	Griffiths (Gordon) Middle	50/64451-00-016	03/02/21	\$ 6,244,126	
Fairfield-Suisun Unified	Solano	Mary Bird Early Childhood Education Center	50/70540-00-033	03/11/21	\$ 1,576,330	
Downey Unified	Los Angeles	Sussman (Edward A.) Middle	50/64451-00-017	03/19/21	\$ 6,978,954	
Roseville Joint Union High	Placer	West Park High	50/66928-00-009	03/23/21		\$ -
Downey Unified	Los Angeles	Griffiths (Gordon) Middle	50/64451-00-018	03/25/21	\$ 8,937,895	
Downey Unified	Los Angeles	Sussman (Edward A.) Middle	50/64451-00-019	03/25/21	\$ 6,814,000	
Downey Unified	Los Angeles	Sussman (Edward A.) Middle	50/64451-00-020	03/25/21	\$ 8,176,800	
Natomas Unified	Sacramento	Bannon Creek	50/75283-00-026	03/26/21	\$ 1,343,394	
Natomas Unified	Sacramento	Jefferson Elementary	50/75283-00-027	03/26/21	\$ 5,212,918	
Hesperia Unified	San Bernardino	Joshua Circle Elementary	50/75044-00-037	03/31/21	\$ 716,491	
Hesperia Unified	San Bernardino	Krystal School of Science, Math & Technology	50/75044-00-038	03/31/21	\$ 716,491	
Riverside Unified	Riverside	Monroe Elementary	50/67215-00-040	04/01/21	\$ 3,192,154	
Rio Elementary	Ventura	Rio del Sol	50/72561-00-007	04/02/21	\$ 3,856,500	
Fresno Unified	Fresno	Ericson Elementary	50/62166-06-008	04/05/21	\$ 1,008,917	
Irvine Unified	Orange	Turtle Rock Elementary	50/73650-00-049	04/07/21	\$ 1,392,870	
McFarland Unified	Kern	McFarland High	50/73908-00-011	04/16/21	\$ 4,745,947	
			00,10000-00-011	01/10/21	Ψ 1,170,071	¥ _

						Estimated
				50-04 Date	Estimated State	Financial
District	County	Site Name	DSA Number	Received	Grant (a)	Hardship (b)
Buckeye Union Elementary	El Dorado	Charter Montessori Valley View Campus	50/61838-00-009	05/05/21		\$ -
Chico Unified	Butte	Pleasant Valley High	50/61424-00-012	05/06/21	\$ 2,419,725	
Martinez Unified	Contra Costa	Las Juntas Elementary	50/61739-00-005	05/10/21		\$ -
Patterson Joint Unified	Stanislaus	Walnut Grove Elementary	50/71217-00-010	05/19/21	\$ 3,541,045	
Novato Unified	Marin	San Marin High	50/65417-00-006	05/19/21	\$ 578,909	
Novato Unified	Marin	Novato High	50/65417-00-007	06/01/21		\$ -
Bakersfield City	Kern	Bessie E. Owens Primary	50/63321-00-041	06/11/21	\$ 8,750,957	
Bakersfield City	Kern	Bessie E. Owens Intermediate	50/63321-00-042	06/11/21		\$ -
Kern High	Kern	Del Oro High	50/63529-00-016	06/14/21		\$ -
Visalia Unified	Tulare	Sequoia High	50/72256-00-032	06/14/21		\$-
Los Banos Unified	Merced	Pacheco High	50/65755-00-015	06/15/21		\$ -
Beaumont Unified	Riverside	Summerwind K-8	50/66993-00-021	06/25/21		\$-
Placer Union High	Placer	Placer High	50/66894-00-007	07/01/21	\$ 1,148,393	
Liberty Union High	Contra Costa	Freedom High	50/61721-00-008	07/02/21	\$ 1,029,633	
Downey Unified	Los Angeles	Stauffer (Mary R.) Middle	50/64451-00-021	07/12/21		\$-
Chico Unified	Butte	Pleasant Valley High	50/61424-00-013	07/12/21		\$ -
Placer Union High	Placer	Placer High	50/66894-00-008	07/14/21	\$ 1,029,633	
Walnut Valley Unified	Los Angeles	Suzanne Middle	50/73460-00-013	07/15/21		\$ -
Downey Unified	Los Angeles	Doty (Wendy Lopour) Middle	50/64451-00-022	07/20/21		<u>\$</u> -
Downey Unified	Los Angeles	Doty (Wendy Lopour) Middle	50/64451-00-022	07/20/21		\$
Hilmar Unified	Merced	Hilmar High	50/65698-00-005	07/21/21	\$ 691,077	
Beaumont Unified	Riverside	Beaumont Senior High	50/66993-00-022	07/30/21	\$ 12,300,336	
San Ramon Valley Unified	Contra Costa	Charlotte Wood Middle	50/61804-03-002	08/03/21		\$ \$
Alisal Union	Monterey	Fremont Elementary	50/65961-00-012	08/03/21		\$ \$
Elk Grove Unified	Sacramento	Pleasant Grove Elementary	50/67314-00-050	08/06/21	\$ 7,592,706	
Hollister	San Benito	Rancho Santana	50/67470-00-005	08/06/21		<del>\$</del> -
Mountain View-Los Altos Union High	Santa Clara	Mountain View High	50/69609-00-001	08/06/21		<u>\$</u> - \$-
Mountain View-Los Altos Union High	Santa Clara	Los Altos High	50/69609-00-002	08/06/21	\$ 8,911,775	
San Juan Unified	Sacramento	Del Campo High	50/67447-00-001	08/09/21	\$ 2,623,353	
Elk Grove Unified	Sacramento	Joseph Kerr Middle	50/67314-00-051	08/10/21	\$ 2,969,223	
Washington Unified	Yolo	Westmore Oaks Elementary	50/72694-00-012	08/10/21	\$ 5,676,785	
Marysville Joint Unified	Yuba	Linda Elementary	50/72736-00-032	08/10/21	\$ 733,693	
Marysville Joint Unified	Yuba	Anna McKenney Intermediate	50/72736-00-032	08/10/21	\$ 1,311,740	
Panama-Buena Vista Union	Kern	Highgate Elementary	50/63362-00-043	08/11/21	\$ 12,775,279	
San Juan Unified	Sacramento	Arden Middle	50/67447-00-002	08/11/21	\$ 5,343,302	
Santa Clara Unified	Santa Clara	Abram Agnew Elementary	50/69674-00-001	08/11/21		<del>\$</del> -
Santa Clara Unified	Santa Clara	Dolores Huerta Middle	50/69674-00-002	08/11/21		
Coachella Valley Unified	Riverside	Palm View Elementary	50/73676-02-006	08/11/21	\$ 30,982,294 \$ 2,343,049	
Livermore Valley Joint Unified	Alameda	Joe Michell Elementary	50/61200-00-005	08/12/21		
Sanger Unified		Centerville Elementary	50/62414-00-029	08/12/21		
	Fresno	John S. Wash Elementary	50/62414-00-029			
Sanger Unified Sanger Unified	Fresno		50/62414-00-030	08/12/21	\$ 1,051,987 \$ 810,640	
Dublin Unified	Fresno	Lone Star Elementary Frederiksen Elementary	50/75093-00-014	08/12/21	\$ 819,640 \$ 4342,825	
	Alameda	ILIEUGIIKSEII EIGIIIGIIGI Y	00//0093-00-014	08/13/21	\$ 4,342,825	φ -

						Estimated
				50-04 Date	Estimated State	Financial
District	County	Site Name	DSA Number	Received	Grant (a)	Hardship (b)
Patterson Joint Unified	Stanislaus	Grayson Elementary	50/71217-00-011	08/18/21	\$ 479,227	\$ -
Redlands Unified	San Bernardino	Mission Elementary	50/67843-00-010	08/20/21	\$ 1,362,800	
Placentia-Yorba Linda Unified	Orange	Glenview Elementary	50/66647-00-038	08/26/21	\$ 849,502	
Pleasanton Unified	Alameda	Amador Valley High	50/75101-00-010	08/27/21	\$ 4,955,013	
Pleasanton Unified	Alameda	Foothill High	50/75101-00-011	08/27/21	\$ 2,733,729	
Manteca Unified	San Joaquin	Manteca High	50/68593-00-027	08/29/21	\$ 4,597,560	
Riverside Unified	Riverside	Arlington High	50/67215-00-041	09/02/21	\$ 3,583,035	
Irvine Unified	Orange	Northwood Elementary	50/73650-00-050	09/08/21	\$ 1,304,508	
Irvine Unified	Orange	South Lake Middle	50/73650-00-051	09/08/21		
Turlock Unified	Stanislaus	Marvin A. Dutcher Middle	50/75739-00-007	09/23/21	\$ 3,438,709	\$ -
Woodland Joint Unified	Yolo	Spring Lake Elementary	50/72710-00-007	09/27/21	\$ 2,020,293	\$ -
Maple Elementary	Kern	Maple Elementary	50/63610-00-004	10/08/21	\$ 63,871	\$ 63,871
Mountain View Elementary	San Bernardino	Park View Elementary	50/67785-00-003	10/13/21		
Liberty Union High	Contra Costa	Heritage High	50/61721-00-009	10/15/21	\$ 5,517,072	
Paso Robles Joint Unified	San Luis Obispo	George H. Flamson Middle	50/75457-00-006	12/14/21	\$ 3,611,520	
Cloverdale Unified	Sonoma	Jefferson Elementary	50/70656-00-001	01/03/22	\$ 6,084,991	\$ 6,084,991
Cloverdale Unified	Sonoma	Washington Middle	50/70656-00-002	01/04/22	\$ 1,813,572	
South Pasadena Unified	Los Angeles	Arroyo Vista Elementary	50/65029-00-006	01/06/22	\$ 464,094	\$-
South Pasadena Unified	Los Angeles	Monterey Hills Elementary	50/65029-00-007	01/06/22	\$ 928,014	\$-
South Pasadena Unified	Los Angeles	Marengo Elementary	50/65029-00-008	01/06/22	\$ 527,733	
Lodi Unified	San Joaquin	Lodi High	50/68585-00-030	01/07/22	\$ 20,571,536	
Chula Vista Elementary	San Diego	Otay Ranch Village 3	50/68023-00-013	01/11/22	\$ 13,795,399	
San Marcos Unified	San Diego	Richland Elementary	50/73791-00-021	01/20/22	\$ 15,715,309	\$-
Riverside Unified	Riverside	Alcott Elementary	50/67215-00-042	02/02/22		
Pleasanton Unified	Alameda	Lydiksen Elementary	50/75101-00-012	02/15/22		
Butteville Union Elementary	Siskiyou	Butteville Elementary	50/70201-00-003	02/22/22	\$ 3,142,834	
Natomas Unified	Sacramento	Northpointe Elementary	50/75283-00-028	03/11/22		
Corona-Norco Unified	Riverside	George Washington Elementary	50/67033-00-049	03/15/22	\$ 1,916,904	\$-
Riverside Unified	Riverside	Fremont Elementary	50/67215-00-043	03/25/22	\$ 3,768,997	
Clovis Unified	Fresno	Dry Creek Elementary	50/62117-00-030	04/04/22	\$ 2,573,050	
Irvine Unified	Orange	Oak Creek Elementary	50/73650-00-052	04/04/22	\$ 469,128	
Marysville Joint Unified	Yuba	Arboga Elementary	50/72736-00-034	04/07/22	\$ 5,348,981	\$ -
Natomas Unified	Sacramento	Natomas Pacific Pathways Prep Elementary	50/75283-00-029	04/13/22	\$ 8,148,166	· ·
Standard Elementary	Kern	Highland Elementary	50/63792-00-004	04/27/22	\$ 3,036,485	
Standard Elementary	Kern	Wingland Elementary	50/63792-00-005	04/27/22	\$ 2,064,789	\$-
Elk Grove Unified	Sacramento	Miwok Village	50/67314-00-052	05/04/22	\$ 18,870,984	\$-
Etiwanda Elementary	San Bernardino	Grapeland Elementary	50/67702-00-019	05/06/22	\$ 2,977,000	
McFarland Unified	Kern	McFarland High School Early College	50/73908-00-012	05/10/22	\$ 2,291,506	
Robla Elementary	Sacramento	Bell Avenue Elementary	50/67421-00-004	05/13/22	\$ 3,708,068	
Pittsburg Unified	Contra Costa	Los Medanos Elementary	50/61788-00-012	05/16/22	\$ 1,793,322	
Corcoran Joint Unified	Kings	Corcoran High	50/63891-00-003	05/25/22	\$ 3,569,653	
Fresno Unified	Fresno	Juan Felipe Herrera Elementary	50/62166-00-033	05/26/22	\$ 16,479,378	
Edison Elementary	Kern	Orangewood Elementary	50/63438-00-003	06/09/22	\$ 877,380	
Ealour Eloniary		Torangewood Elementary	00/00-00-003	00/03/22	$\Psi$ 011,000	ψ 011,000

						Estimated
				50-04 Date	Estimated State	Financial
District	County	Site Name	DSA Number	Received	Grant (a)	Hardship (b)
Manteca Unified	San Joaquin	French Camp Elementary	50/68593-00-028	06/13/22	\$ 819,738	
Paradise Unified	Butte	Paradise Senior High	50/61531-00-003	06/14/22	\$ 6,147,080	
San Bernardino City Unified	San Bernardino	Paakuma K-8	50/67876-00-087	06/14/22	\$ 2,871,307	\$ -
Center Joint Unified	Sacramento	Rex Fortune Elementary	50/73973-00-004	06/17/22	\$ 13,713,610	\$ -
Firebaugh-Las Deltas Unified	Fresno	Arthur E. Mills Intermediate	50/73809-00-006	06/22/22	\$ 1,256,925	
Hilmar Unified	Merced	Hilmar Elementary	50/65698-00-006	06/29/22	\$ 10,834,354	\$ -
Beaumont Unified	Riverside	Beaumont Senior High	50/66993-00-023	06/29/22	\$ 10,420,773	\$ -
Patterson Joint Unified	Stanislaus	Patterson High	50/71217-00-012	06/29/22	\$ 7,500,512	\$ -
Plumas Lake Elementary	Yuba	Rio Del Oro Elementary	50/72744-00-004	07/20/22	\$ 962,762	
Plumas Lake Elementary	Yuba	Cobblestone Elementary	50/72744-00-005	07/20/22	\$ 864,934	
Santa Clara Unified	Santa Clara	Kathleen MacDonald High	50/69674-00-003	07/21/22	\$ 73,905,753	
Patterson Joint Unified	Stanislaus	Apricot Valley Elementary	50/71217-00-013	07/22/22	\$ 1,826,140	
Patterson Joint Unified	Stanislaus	Las Palmas Elementary	50/71217-00-014	07/22/22	\$ 2,134,604	
Sundale Union Elementary	Tulare	Sundale Elementary	50/72173-00-007	07/22/22		\$ 9,044,768
Jurupa Unified	Riverside	Del Sol Academy	50/67090-00-019	07/26/22	\$ 2,615,669	
Greenfield Union	Kern	Crescent Elementary	50/63503-00-014	07/27/22	\$ 16,697,641	
Banta Elementary	San Joaquin	EPIC Academy	50/68486-00-005	07/29/22	\$ 23,721,425	
Lodi Unified	San Joaquin	Clyde W. Needham Elementary	50/68585-00-031	07/31/22	\$ 5,871,784	
San Benito High	San Benito	San Benito High	50/67538-00-004	08/09/22	\$ 929,349	
Del Mar Union Elementary	San Diego	Pacific Sky Elementary	50/68056-00-005	08/09/22	\$ 29,146,296	
Milpitas Unified	Santa Clara	Mabel Mattos Elementary	50/73387-00-002	08/09/22	\$ 9,037,821	
Imperial County Office of Education	Imperial	Imperial Valley Center	50/10132-03-009	08/11/22	\$ 889,058	
Fresno Unified	Fresno	Ewing Elementary	50/62166-00-034	08/12/22	\$ 2,576,321	
Los Alamitos Unified	Orange	Los Alamitos High	50/73924-00-007	08/12/22	\$ 1,573,276	
Sanger Unified	Fresno	Lincoln Elementary	50/62414-00-032	08/15/22	\$ 1,107,227	
Sanger Unified	Fresno	Lone Star Elementary	50/62414-00-033	08/15/22		\$ -
Sanger Unified	Fresno	Centerville Elementary	50/62414-00-034	08/15/22	\$ 1,499,177	
Tulare City	Tulare	Mulcahy Middle	50/72231-00-007	08/15/22	\$ 2,176,943	
Fremont Unified	Alameda	Centerville Junior High	50/61176-07-001	08/16/22	\$ 11,130,087	
Fremont Unified	Alameda	William Hopkins Junior High	50/61176-07-002	08/16/22	\$ 7,048,216	
Vacaville Unified	Los Angeles	Buckingham Collegiate Charter Academy	50/70573-00-003	08/16/22	\$ 4,713,697	
Sanger Unified	Fresno	Sanger Educational Complex	50/62414-00-035	08/17/22	\$ 27,665,415	
Greenfield Union	Kern	Crescent Elementary	50/63503-00-018	08/17/22	\$ 5,124,000	
Hayward Unified	Alameda	Winton Middle	50/61192-00-001	08/26/22	\$ 687,147	
Porterville Unified	Tulare	West Putnam Elementary	50/75523-00-012	09/23/22	\$ 7,808,353	
Pleasanton Unified	Alameda	Thomas S. Hart Middle	50/75101-00-013	10/03/22	\$ 2,974,786	
Liberty Union High	Contra Costa	Liberty High	50/61721-00-010	11/16/22	\$ 5,887,612	
Lamont Elementary	Kern	Myrtle Avenue Elementary	50/63560-00-002	11/21/22	\$ 4,358,375	
Lamont Elementary	Kern	Lamont Elementary	50/63560-00-003	11/21/22	\$ 1,009,250	
Lamont Elementary	Kern	Alicante Avenue Elementary	50/63560-00-004	11/21/22	\$ 2,125,625	
San Bernardino City Unified	San Bernardino	Indian Springs High	50/67876-00-088	12/01/22	\$ 540,567	
Jefferson Elementary	San Joaquin	Coral Hollow Elementary	50/68544-00-006	12/09/22	\$ 22,212,742	
Lammersville Joint Unified	San Joaquin	Evelyn Costa Elementary	50/76760-00-010	12/09/22	\$ 16,172,546	

SFP APPLICATIONS New Construction Acknowledged Applications Received Past Existing Authority as of March 31, 2023

						Estimated
				50-04 Date	Estimated State	Financial
District	County	Site Name	DSA Number	Received	Grant (a)	Hardship (b)
San Juan Unified	Sacramento	Earl Legette Elementary	50/67447-00-003	01/09/23	\$ 4,050,597	\$-
Brentwood Union Elementary	Contra Costa	William B. Bristow Middle	50/61655-00-014	01/26/23	\$ 10,030,671	\$-
Hemet Unified	Riverside	Little Lake Elementary	50/67082-00-018	01/27/23	\$ 1,898,820	\$-
San Juan Unified	Sacramento	Starr King K-8	50/67447-00-004	02/08/23	\$ 2,458,433	\$-
Dublin Unified	Alameda	Emerald High	50/75093-00-015	02/09/23	\$ 59,893,861	\$-
Templeton Unified	San Luis Obispo	Templeton Middle	50/68841-00-003	02/10/23	\$ 342,643	\$-
Menifee Union Elementary	Riverside	Chester W. Morrison Elementary	50/67116-00-019	02/15/23	\$ 2,055,701	\$-
Menifee Union Elementary	Riverside	Evans Ranch Elementary	50/67116-00-020	02/15/23	\$ 3,200,446	\$-
Menifee Union Elementary	Riverside	Harvest Hill STEAM Academy	50/67116-00-021	02/15/23	\$ 2,802,167	\$-
Menifee Union Elementary	Riverside	Southshore Elementary	50/67116-00-022	02/15/23	\$ 3,020,750	\$-
Menifee Union Elementary	Riverside	Taawila Elementary	50/67116-00-023	02/15/23	\$ 2,041,333	\$-
Ventura County Office of Education	Ventura	Gateway Community	50/10561-00-004	02/21/23	\$ 9,970,488	\$-
San Benito High	San Benito	Hollister High	50/67538-00-005	02/24/23	\$ 5,382,725	\$-
Martinez Unified	Contra Costa	John Swett Elementary	50/61739-00-006	02/27/23	\$ 11,343,679	\$-
San Marcos Unified	San Diego	Double Peak	50/73791-00-022	02/27/23	\$ 2,294,128	\$-
Kerman Unified	Fresno	New Elementary	50/73999-00-010	03/06/23	\$ 20,195,769	\$-
					\$ 1,491,172,252	\$ 55,373,860
						\$ 1,546,546,112

District         Site Name         DSA Number 3         Estimated State         Fit Name           San Ramon Valley Unified         Contra Costa         Rancho Romero Elementary         57/61804-02-001         02/13/20         \$ 3.143.338         \$           San Ramon Valley Unified         Contra Costa         Vista Grande Elementary         57/61804-02-001         02/18/20         \$ 2.013.0396         \$           Redwood City Elementary         San Mateo         Henry Ford Elementary         57/61939-06-09         02/24/20         \$         085.077         \$           Kelseyville Unified         Lake         Rviera Elementary         57/61041-00-05         02/24/20         \$         1.497.543         \$           Role Alto Unified         Lake         Mourtain Vista Middle         57/64014-00-05         02/24/20         \$         2.445.681         \$           Role Alto Unified         San Bernardino         Ruber S Ayaia High         57/64014-00-060         02/24/20         \$         2.326.27.47         \$           Kelseyville Unified         Lake         Kelseyville Unified         Lake         Norta Nama Nama         \$         7.053.314         \$           Moreno Valley Unified         San Bernardino         Ruber Sonta         \$         7.022.02.02         \$         7.353.43 <th></th> <th></th> <th></th> <th></th> <th></th> <th></th> <th>Estimated</th>							Estimated
District         County         Site Name         DSA Number         Received         Grant (a)         Ham           San Ramon Valley Unified         Contra Costa         Vista Grande Elementary         57/81804-02-002         02/13/20         \$ 2,113.096         \$           Redwood City Elementary         57/81804-02-001         02/13/20         \$ 1.857.484         \$           Redwood City Elementary         57/81904-00-001         02/14/20         \$ 1.857.484         \$           Redseynie Unified         Lake         Riviers Elementary         57/81934-00-004         02/24/20         \$ 2.445.681         \$           Keiseynie Unified         Lake         Mountain Vista Middle         57/80141-00-006         02/24/20         \$ 2.445.681         \$           Palo Alto Unified         Lake         Kotseynie Elementary         57/80141-00-006         02/24/20         \$ 2.445.681         \$           Chino Valley Unified         Lake         Kotseynie Elementary         57/80141-01-001         02/24/20         \$ 1.205.661         \$           Calon Valley Unified         San Rege         Benentary         57/87491-00-011         02/28/20         \$ 1.326.751         \$           Calon Valley Unified         Los Angeles         Istaff'r (Mary R) Middle         57/87491-00-011         03/32/2					50-04 Date	Estimated State	Financial
San Ramon Valley Unified         Contra Costa         Rancho Romero Elementary         57/81804-02-001         02/13/20         \$         3,143,383         S           San Ramon Valley Unified         Contra Costa         Vista Grande Elementary         57/81804-02-001         02/13/20         \$         1,857,848         \$           Martinez Unified         Contra Costa         Unified         S7/81938-0000         02/24/20         \$         1,487,848         \$           Kelseyville Unified         Lake         Riviera Elementary         57/86141-00-006         02/24/20         \$         2,445,681         \$           Bala Alto Unified         Santa Clara         Pala Alto Unified         \$7/86141-00-006         02/24/20         \$         2,445,681         \$           Chino Valley Unified         Lake         Kelseyville Unified         \$7/86141-00-006         02/27/20         \$         7,353,34         \$           Moreno Valley Unified         San Bernardino         Ruben S Ayala High         \$7/86139-0001         02/27/20         \$         7,353,343         \$           Downey Unified         Los Angeles         Staffer (Mary R) Middle         \$7/86139-00-004         03/03/20         \$         3,329,241         \$         12,2661         \$         Downey Unified         Los Angeles	District	County	Site Name	DSA Number			Hardship (b)
San Ramon Valley Unfield         Contra Costa         Vista Grande Elementary         57/61030-00-010         02/14/20         \$         2.013.096         \$           Redwood Chy Elementary         57/61739-00-001         02/24/20         \$         1.657.484         \$           Kelseyville Unified         Lake         Riviera Elementary         57/61739-00-000         02/24/20         \$         1.497.543         \$           Kelseyville Unified         Lake         Mourtani Vista Middle         57/64014-00-005         02/24/20         \$         2.4245.681         \$           Velseyville Unified         Lake         Kelseyville Unified         Santa Clara         Palo Alto High         57/66124-00-006         02/24/20         \$         2.252,747         \$           Kelseyville Unified         Lake         Kelseyville Unified         San Brenardino         Ruben S Ayala High         57/67124-00-028         02/27/20         \$         7.953.343         \$           Convora Valley Unified         Los Angeles         Santaff Mary R) Middle         57/67149-00-028         02/27/20         \$         7.926.75         \$           Verst Contra Costa         Elementary         57/67145-00-040         30302/20         \$         3.020.040         \$         3.020.040         \$         \$							
Redwood City Elementary         San Mateo         Henry Ford Elementary         57/6739-00-009         02/18/20         \$         1.857.848         \$           Martinez Unified         Contra Costa         John Muir Elementary         57/64014-00-004         02/24/20         \$         1.663,677         \$           Kelesyville Unified         Lake         Riviera Elementary         57/64014-00-005         02/24/20         \$         2.446,681         \$           Kelesyville Unified         San Bernardino         Rubers SAyala High         57/64014-00-030         02/27/20         \$         7.353,343         \$           Kolesyville Unified         Raverside         North Ridge Elementary         57/67124-00-028         02/28/20         \$         3.739,924         \$           Cajon Valley Unified         Riverside         North Ridge Elementary         57/67124-00-028         02/28/20         \$         3.26,775         \$           Downey Unified         Los Angeles         Stauffer (Mary R) Middle         57/64714-00-030         02/27/20         \$         1.326,775         \$           Devencey Unified         Los Angeles         Stauffer (Mary R) Middle         57/64745-00-040         03/02/20         \$         3.26,775         \$           Devencontra Costa         La Mirada High							
Marting Unified         Contra Costa         John Muir Elementary         57/R0139-00-009         02/24/20         \$         863,677         \$           Kelseyville Unified         Lake         Riverside         57/R6041-00-005         02/24/20         \$         2,445,681         \$           Palo Atto Unified         Lake         Mountain Vista Middle         57/R6041-01-001         02/24/20         \$         2,458,747         \$           Ketseyville Unified         Lake         Ketseyville Elementary         57/R6041-00-006         02/26/20         \$         1,206,066         \$           Chino Valley Unified         San Bernardino         Rubers S Ayala High         57/R7187-80-030         02/27/20         \$         7,953,343         \$           Moreno Valley Unified         Los Angeles         Stauffer (Mary R) Middle         57/R6745-00-030         02/27/20         \$         1,326,775         \$           Downey Unified         Los Angeles         Stauffer (Mary R) Middle         57/R6745-00-030         02/27/20         \$         1,326,775         \$           West Contra Costa         Lions Angeles         Istau Middle         57/R6745-00-030         02/27/20         \$         3,282,044         \$           Long Beach Unified         Los Angeles         Istau Mirade High<							
Ketesyville Unified         Lake         Riviera Elementary         57/R4014-00-004         02/24/20         \$         1,497,543         \$           Ketesyville Unified         Lake         Moutain Vista Middle         57/R6041-01-001         02/24/20         \$         2,2445.681         \$           Relesyville Unified         Santa Clara         Palo Alto High         57/R6041-00-001         02/24/20         \$         1,200,066         \$           Chino Valley Unified         San Bernardino         Rubers Ayala High         57/R67174-00-028         02/28/20         \$         3,739,924         \$           Cajon Valley Unified         San Diego         Johnson Elementary         57/R6179-00-001         03/02/20         \$         1,282,775         \$           Brenhvood Unified         Los Angeles         Stauffer (Mary R) Middle         57/R61796-00-054         03/03/20         \$         3,020,040         \$           West Contra Costa Unified         Contra Costa         Wilson Elementary         57/R61796-00-054         03/03/20         \$         3,751,710         \$           Carlsbad Unified         Los Angeles         Magnolia Elementary         57/R61796-00-054         03/03/20         \$         3,751,710         \$           Carlsbad Unified         Costa Rejes         M							
Kelseyville Unified         Lake         Mountain Vista Middle         57764014-00-005         02/24/20         \$         2.445,681         \$           Palo Alto Unified         Santa Clara         Palo Alto High         6776694101-000         02/26/20         \$         1.208,056         \$           Kelseyville Unified         San Bernardino         Rubers S Ayala High         5776778-00-030         02/27/20         \$         7.953,343         \$           Moreno Valley Unified         Riverside         North Ridge Elementary         57767124-00-028         02/28/20         \$         1.208,056         \$         \$         7.953,343         \$           Downey Unified         Los Angeles         Stauffrer (Mary R) Middle         57767124-00-028         02/28/20         \$         1.328,671         \$           Brentwood Union Elementary         Contra Costa         Edna Hill Middle         57761655-00-004         03/03/20         \$         3.020,040         \$         \$         3.020,040         \$         3.042,145         \$         \$         \$         03/03/20         \$         3.020,040         \$         3.020,040         \$         3.020,040         \$         3.020,040         \$         3.020,040         \$         \$         \$         \$         2.578,743							
Paio Alto Unified         Santa Ciara         Paio Alto High         57/69641-01-001         02/24/20         \$         2.528,747         \$           Kelseyville Unified         Lake         Kelseyville Lementary         67/64014-00-006         02/28/20         \$         1.208,066         \$           Moreno Valley Unified         Riverside         North Ridge Elementary         57/6778-00-030         02/28/20         \$         3.739,924         \$           Cajon Valley Unified         Riverside         North Ridge Elementary         57/67124-00-028         02/28/20         \$         1.326,775         \$           Brentwood Union Elementary         Contra Costa         Edna Hill Middle         57/61796-00-054         03/03/20         \$         3.844,145         \$           Norwalk-La Mirada Unified         Costra Costa         Wilson Elementary         57/64726-00-40         03/04/20         \$         3.796,170         \$           Carlsbad Unified         Los Angeles         Madison Elementary         57/764726-00-40         03/04/20         \$         3.816,15         \$           San Francisco Unified         San Diego         Magnoia Elementary         57/7353-00-010         03/04/20         \$         881,515         \$           Sun Francisco Unified         San Francisco Sheridian							
Kelseyville Unified         Lake         Kelseyville Elementary         57/64014-00-006         02/26/20         \$         1.208,056         \$           Chino Valley Unified         San Bernardino         Ruben S Ayala High         57/67184-00-028         02/27/20         \$         7,953,343         \$           Moreno Valley Unified         Riverside         North Ridge Elementary         57/67124-00-028         02/28/20         \$         3,739,924         \$           Downey Unified         Los Angeles         Statiffer (Mary R) Middle         57/674136-00-028         02/28/20         \$         1,266,661         \$           West Contra Costa         Unified         Contra Costa         Edna Hill Middle         57/64451-00-044         03/03/20         \$         3,020,040         \$           Vest Contra Costa         Milora Elementary         57/64730-0-044         03/04/20         \$         3,789,717         \$           Carlsbad Unified         Los Angeles         La Mirada High         57/64780-0-040         03/04/20         \$         3,789,717         \$           Carlsbad Unified         San Diego         Magnolia Elementary         57/761786-0-001         03/04/20         \$         5,158,125         \$           Mastatan Beach Unified         Contra Costa         Richmond		Santa Clara					
Chino Valley Unified         San Bernardino         Ruber S Ayala High         57/87678-00-030         02/27/20         \$         7.953.343         \$           Moreno Valley Unified         Riverside         North Ridge Elementary         57/67124-00-028         02/28/20         \$         3.739.924         \$           Cajon Valley Union         San Diego         Johnson Elementary         57/67991-00-011         02/28/20         \$         1.26,661         \$           Downey Unified         Los Angeles         Statiffer (Mary R) Middle         57/61655-00-004         03/02/20         \$         1.326,775         \$           Brentwood Union Elementary         Contra Costa         Wilson Elementary         57/61796-00-054         03/03/20         \$         3.844,145         \$           Long Beach Unified         Los Angeles         La Mirada High         57/61876-00-004         03/04/20         \$         3.81,515         \$           Manhattan Beach Unified         Los Angeles         Maginolia Elementary         57/753351-00-010         03/04/20         \$         3.18,8125         \$           Sann Elementary         Tulare         San Francisco         Sheridan Elementary         57/61786-10-0010         03/04/20         \$         3.28,864         \$           Sunnyside Uninion Elementa							
Moreno Valley Unified         Riverside         North Ridge Elementary         57/879124-00-028         02/28/20         \$         3,739,924         \$           Cajon Valley Unified         Los Angeles         Stauffer (Mary R) Middle         57/64451-00-037         03/02/20         \$         1,26,077         \$           Brentwood Union Elementary         Contra Costa         Edna Hill Middle         57/61455-00-034         03/02/20         \$         3,202,040         \$           West Contra Costa         Unified         Contra Costa         Edna Hill Middle         57/61476-00-054         03/03/20         \$         3,844,145         \$           Norwalk-La Mirada Unified         Los Angeles         La Mirada High         57/6478-00-040         03/04/20         \$         3765,170         \$           Carlsbad Unified         San Diego         Magnolia Elementary         57/7533-00-010         03/04/20         \$         5,158,125         \$           Manhattan Beach Unified         Costa Richmond Unified Alter Ed         57/76478-00-055         03/06/20         \$         338,644         \$           Sunnyside Linon Elementary         57/78478-00-001         03/04/20         \$         5,936,708         \$           San terze         San Diego         Pepper Drive Elementary         57/784		San Bernardino					
Cajon Valley Union         San Diego         Johnson Elementary         57/67991-00-011         02/28/20         \$         126,661         \$           Downey Unified         Los Angeles         Stauffer (Mary R) Middle         57/61655-00-004         03/03/20         \$         1,326,775         \$           Brentwood Union Elementary         Contra Costa         Edna Hill Middle         57/61655-00-004         03/03/20         \$         3,220,040         \$           West Contra Costa         Unison Elementary         57/61655-00-004         03/03/20         \$         3,844,145         \$           Norwalk-La Miridad Unified         Los Angeles         Mairada High         57/64840-00-035         03/04/20         \$         3,785,170         \$           Carlsbad Unified         Los Angeles         Opal Robinson Elementary         57/73551-00-010         03/04/20         \$         5158,125         \$           West Contra Costa         Richmond Unified Alter Ed         57/71796476-33-002         03/06/20         \$         338,864         \$           Sunnyside Union Elementary         Tulare         Sunnyside Elementary         57/788476-30-002         03/06/20         \$         538,564         \$           Sunnyside Union Elementary         Tulare         Sunnyside Elementary         57/7							
Downey Unified         Los Angeles         Stauffer (Mary R) Middle         57/64451-00-037         03/02/20         \$         1.326,775         \$           Brentwood Union Elementary         Contra Costa         Edna Hill Middle         57/61655-00-004         03/03/20         \$         3.020,400         \$           West Contra Costa         Unified         Contra Costa         Wilson Elementary         57/61796-00-054         03/03/20         \$         3.744,145         \$           Norwalk-La Mirada Unified         Los Angeles         La Mirada High         57/64725-00-040         03/04/20         \$         3.755,170         \$           Carlsbad Unified         Los Angeles         Magnolia Elementary         57/75351-00-010         03/04/20         \$         5,158,125         \$           Manhattan Beach Unified         Los Angeles         Opal Robinson Elementary         57/76376-00-050         03/05/20         \$         388,564         \$           Sunnyside Union Elementary         Tulare         Sunnyside Elementary         57/76376-00-050         3/09/20         \$         234,947         \$           Santee         San Diego         Pepper Drive Elementary         57/64777-00-011         3/10/20         \$         503,566         \$           Little Lake City Elementary							
Brentwood Union Elementary         Contra Costa         Edna Hill Middle         57/61765-00-004         03/03/20         \$         3,020,040         \$           West Contra Costa         Wilson Elementary         57/61796-00-054         03/03/20         \$         3,024,145         \$           Norwalk-La Mirada Unified         Los Angeles         La Mirada High         57/64840-00-035         03/03/20         \$         976,743         \$           Carlsbad Unified         Los Angeles         Magnoia Elementary         57/75333-00-010         03/04/20         \$         3,795,170         \$           Carlsbad Unified         Los Angeles         Opal Robinson Elementary         57/75333-00-010         03/04/20         \$         5,158,125         \$           Manhattan Beach Unified         Contra Costa         Richmond Unified Alter Ed         57/61796-00-005         03/05/20         \$         1,248,850         \$           San Francisco         Sheridan Elementary         57/78478-13-00-002         03/06/20         \$         234,947         \$           Suntee         San Diego         Pepper Drive Elementary         57/68757-00-001         03/01/20         \$         5,936,708         \$           Happy Valley Elementary         Sante         San Olego         Angeles         Lake							
West Contra Costa Unified         Contra Costa         Wilson Elementary         57/61796-00-054         03/03/20         \$         3.844,145         \$           Norwalk-La Mirada Unified         Los Angeles         La Mirada High         57/64840-00-035         03/03/20         \$         976,743         \$           Long Beach Unified         Los Angeles         Madison Elementary         57/764725-00-040         03/04/20         \$         881,515         \$           Manhattan Beach Unified         Los Angeles         Opal Robinson Elementary         57/75333-00-010         03/04/20         \$         881,515         \$           Manhattan Beach Unified         Contra Costa         Richmond Unified Alter Ed         57/61796-00-055         03/05/20         \$         838,564         \$           San Francisco         San Francisco         Sheridan Elementary         57/68478-13-002         03/06/20         \$         93/06/20         \$         93/06/20         \$         93/06/20         \$         93/06/20         \$         93/06/20         \$         93/06/20         \$         93/06/20         \$         93/06/20         \$         93/06/20         \$         93/06/20         \$         93/06/20         \$         93/06/20         \$         93/06/20         \$         93/06/20							
Norwalk-La Mirada Unified         Los Angeles         La Mirada High         57/64840-00-035         03/03/20         \$         976,743         \$           Long Beach Unified         Los Angeles         Madison Elementary         57/64725-00-040         03/04/20         \$         3,795,170         \$           Carlsbad Unified         San Diego         Magnolia Elementary         57/75333-00-010         03/04/20         \$         5,158,125         \$           Manhattan Beach Unified         Los Angeles         Opal Robinson Elementary         57/768478-13-002         30/05/20         \$         1,245,850         \$           San Francisco Unified         San Francisco         Sheridan Elementary         57/768478-13-002         30/05/20         \$         388,564         \$           Sunnyside Union Elementary         Tulare         Sunnyside Elementary         57/768478-13-00-01         30/09/20         \$         5,936,708         \$           Happy Valley Elementary         San Diego         Pepper Drive Elementary         57/68757-00-01         30/07/20         \$         9,232,568         \$           Little Lake City Elementary         Los Angeles         Lake Center Middle         57/64717-00-011         03/12/20         \$         5,032,565         \$           Liberty Union High							
Long Beach Unified         Los Angeles         Madison Elementary         57/64725-00-040         03/04/20         \$         3.795,170         \$           Carlsbad Unified         San Diego         Magnolia Elementary         57/73551-00-010         03/04/20         \$         881,515         \$           Manhattan Beach Unified         Los Angeles         Opal Robinson Elementary         57/7353-00-010         03/04/20         \$         5158,125         \$           West Contra Costa Unified         Contra Costa         Richmond Unified Alter Ed         57/647796-00-055         03/05/20         \$         1,245,850         \$           Sunnyside Union Elementary         Tulare         Sunnyside Elementary         57/784710-0002         03/05/20         \$         234,947         \$           Santee         San Diego         Pepper Drive Elementary         57/68757-00-001         03/10/20         \$         5.936,708         \$           Little Lake City Elementary         Los Angeles         Lake Center Middle         57/64717-00-011         03/10/20         \$         5.032,565         \$           Liberty Union High         Contra Costa         Liberty High         57/64717-00-014         03/16/20         \$         2.228,899         \$           Los Angeles Unified         Los Angeles							
Carlsbad Unified         San Diego         Magnolia Elementary         57/73551-00-010         03/04/20         \$         881,515         \$           Manhattan Beach Unified         Los Angeles         Opal Robinson Elementary         57/71353-00-010         03/04/20         \$         5,158,125         \$           West Contra Costa Unified         Contra Costa         Richmond Unified Alter Ed         57/61796-00-055         03/05/20         \$         1,245.850         \$           San Francisco Unified         San Francisco         Sheridan Elementary         57/61796-00-055         03/05/20         \$         234,947         \$           Santee         San Diego         Pepper Drive Elementary         57/68176-10-011         03/09/20         \$         59.367.08         \$           Happy Valley Elementary         Santa Cruz         Happy Valley Elementary         57/6975-00-001         03/10/20         \$         5.936.768         \$           Little Lake City Elementary         Los Angeles         Lake Center Middle         57/64717-00-011         03/14/20         \$         5.932.565         \$           Liberty Union High         Contra Costa         Liberty High         57/61733-00-731         03/16/20         \$         2.228.899         \$           Manhattan Beach Unified         Lo							
Manhattan Beach Unified         Los Angeles         Opal Robinson Elementary         57/75333-00-010         03/04/20         \$         5,158,125         \$           West Contra Costa Unified         Contra Costa         Richmond Unified Alter Ed         57/61796-00-055         03/05/20         \$         1,245,850         \$           San Francisco Unified         San Francisco         Sheridan Elementary         57/64786-10-013         03/05/20         \$         234,947         \$           Santee         San Diego         Pepper Drive Elementary         57/64717-00-011         03/02/20         \$         5,936,708         \$           Happy Valley Elementary         Santa Cruz         Happy Valley Elementary         57/64717-00-011         03/12/20         \$         5,936,708         \$           Little Lake City Elementary         Los Angeles         Lakeland Elementary         57/64717-00-011         03/12/20         \$         3,256,864         \$           Liberty Union High         Contra Costa         Liberty High         57/64717-00-014         03/16/20         \$         5,750,850         \$           Liberty Union High         Contra Costa         Liberty High         57/6733-00-011         03/16/20         \$         1,448,092         \$           Santee         San Diego							
West Contra Costa         Richmond Unified Alter Ed         57/6176-00-055         03/05/20         \$         1,245,850         \$           San Francisco Unified         San Francisco         Sheridan Elementary         57/68478-13-002         03/05/20         \$         838,564         \$           Sunnyside Union Elementary         Tulare         Sunnyside Elementary         57/68478-13-002         03/06/20         \$         234,947         \$           Santee         San Diego         Pepper Drive Elementary         57/68757-00-001         03/10/20         \$         5,936,708         \$           Happy Valley Elementary         Santa Cruz         Happy Valley Elementary         57/64717-00-011         03/12/20         \$         5,032,566         \$           Little Lake City Elementary         Los Angeles         Lake Center Middle         57/64717-00-011         03/12/20         \$         5,750,850         \$           Liberty Union High         Contra Costa         Liberty High         57/64717-00-011         03/16/20         \$         2,228,899         \$           Santee         San Diego         Sycamore Canyon Elementary         57/68361-00-014         03/17/20         \$         2,80,308         \$           Santee         San Brenardino         Central Language Academy at Prospec							
San Francisco         Sheridan Elementary         57/68478-13-002         03/05/20         \$ 838,564         \$           Sunnyside Union Elementary         Tulare         Sunnyside Elementary         57/72181-00-002         03/06/20         \$ 234,947         \$           Santee         San Diego         Pepper Drive Elementary         57/78181-00-001         03/09/20         \$ 5,936,708         \$           Happy Valley Elementary         Santa Cruz         Happy Valley Elementary         57/68361-00-011         03/10/20         \$ 921,035         \$           Little Lake City Elementary         Los Angeles         Lake Center Middle         57/64717-00-011         03/12/20         \$ 3,256,864         \$           Liberty Union High         Contra Costa         Liberty High         57/64717-00-014         03/16/20         \$ 2,228,899         \$           Manhattan Beach Unified         Los Angeles         Manhattan Place Elementary         57/64731-00-014         03/16/20         \$ 2,228,899         \$           Santee         San Diego         Sycamore Canyon Elementary         57/75333-00-011         03/16/20         \$ 2,228,899         \$           Ontario-Montclair         San Bernardino         Euclid Elementary         57/67819-00-039         03/19/20         \$ 493,206         \$           Onta							
Sunnyside Union Elementary         Tulare         Sunnyside Elementary         57/72181-00-002         03/06/20         \$ 234,947         \$           Santee         San Diego         Pepper Drive Elementary         57/68361-00-013         03/09/20         \$ 5,936,708         \$           Happy Valley Elementary         Santa Cruz         Happy Valley Elementary         57/69757-00-001         03/10/20         \$ 921,035         \$           Little Lake City Elementary         Los Angeles         Lake Center Middle         57/64717-00-011         03/12/20         \$ 3,256,864         \$           Liberty Union High         Contra Costa         Liberty High         57/61721-00-004         03/16/20         \$ 2,228,899         \$           Manhattan Beach Unified         Los Angeles         Manhattan Place Elementary         57/64733-00-731         03/16/20         \$ 2,228,899         \$           Santee         San Diego         Sycamore Canyon Elementary         57/68361-00-014         03/17/20         \$ 280,308         \$           Santee         San Bernardino         Central Language Academy         57/67819-00-039         03/18/20         \$ 280,308         \$           Ontario-Montclair         San Bernardino         Central Language Academy         57/67819-00-039         03/19/20         \$ 493,206         \$							
Santee         San Diego         Pepper Drive Elementary         57/68361-00-013         03/09/20         \$ 5,936,708         \$           Happy Valley Elementary         Santa Cruz         Happy Valley Elementary         57/69757-00-001         03/10/20         \$ 921,035         \$           Little Lake City Elementary         Los Angeles         Lake Center Middle         57/64717-00-011         03/12/20         \$ 5,032,565         \$           Little Lake City Elementary         Los Angeles         Lakeland Elementary         57/64717-00-012         03/16/20         \$ 5,750,850         \$           Liberty Union High         Contra Costa         Liberty High         57/64733-00-731         03/16/20         \$ 2,228,899         \$           Manhattan Beach Unified         Los Angeles         Manhattan Place Elementary         57/68361-00-011         03/16/20         \$ 1,448,092         \$           Santee         San Diego         Sycamore Canyon Elementary         57/68361-00-011         03/17/20         \$ 280,308         \$           Ontario-Montclair         San Bernardino         Central Language Academy         57/68361-00-015         03/19/20         \$ 493,206         \$           Santee         San Diego         PRIDE Academy at Prospect Avenue         57/67819-00-040         03/19/20         \$ 493,206         <							
Happy Valley Elementary         Santa Cruz         Happy Valley Elementary         57/69757-00-001         03/10/20         \$ 921,035         \$           Little Lake City Elementary         Los Angeles         Lake Center Middle         57/64717-00-011         03/12/20         \$ 5,032,565         \$           Little Lake City Elementary         Los Angeles         Lake Center Middle         57/64717-00-012         03/13/20         \$ 3,256,864         \$           Liberty Union High         Contra Costa         Liberty High         57/64717-00-004         03/16/20         \$ 2,228,899         \$           Manhattan Beach Unified         Los Angeles         Manhattan Place Elementary         57/6433-00-011         03/16/20         \$ 1,448,092         \$           Santee         San Diego         Sycamore Canyon Elementary         57/68361-00-014         03/17/20         \$ 280,308         \$           Ontario-Montclair         San Bernardino         Central Language Academy         57/67819-00-039         03/19/20         \$ 493,206         \$           Santee         San Diego         Chet F Harritt Elementary         57/67819-00-040         03/19/20         \$ 493,206         \$           Santee         San Diego         Chet F Harritt Elementary         57/67819-00-040         03/19/20         \$ 493,206         \$							
Little Lake City Elementary         Los Angeles         Lake Center Middle         57/64717-00-011         03/12/20         \$         5,032,565         \$           Little Lake City Elementary         Los Angeles         Lakeland Elementary         57/64717-00-012         03/13/20         \$         3,256,864         \$           Liberty Union High         Contra Costa         Liberty High         57/61721-00-004         03/16/20         \$         5,750,850         \$           Los Angeles Unified         Los Angeles         Manhattan Place Elementary         57/64733-00-731         03/16/20         \$         2,228,899         \$           Manhattan Beach Unified         Los Angeles         Meadows Avenue Elementary         57/75333-00-011         03/16/20         \$         1,448,092         \$           Santee         San Diego         Sycamore Canyon Elementary         57/68361-00-014         03/17/20         \$         280,308         \$           Ontario-Montclair         San Bernardino         Central Language Academy         57/67819-00-039         03/19/20         \$         493,206         \$           Santee         San Diego         Chet F Harritt Elementary         57/68361-00-016         03/19/20         \$         1,391,641         \$           Mountain View Elementary         Los							
Little Lake City Elementary         Los Angeles         Lakeland Elementary         57/64717-00-012         03/13/20         \$ 3,256,864         \$           Liberty Union High         Contra Costa         Liberty High         57/61721-00-004         03/16/20         \$ 5,750,850         \$           Los Angeles Unified         Los Angeles         Manhattan Place Elementary         57/64733-00-731         03/16/20         \$ 2,228,899         \$           Manhattan Beach Unified         Los Angeles         Meadows Avenue Elementary         57/75333-00-011         03/16/20         \$ 1,448,092         \$           Santee         San Diego         Sycamore Canyon Elementary         57/68361-00-014         03/17/20         \$ 280,308         \$           Ontario-Montclair         San Bernardino         Central Language Academy         57/67819-00-039         03/19/20         \$ 493,206         \$           Ontario-Montclair         San Bernardino         Euclid Elementary         57/67819-00-014         03/19/20         \$ 493,206         \$           Santee         San Diego         Chet F Harritt Elementary         57/67819-00-014         03/19/20         \$ 1,391,641         \$           Mountain View Elementary         Los Angeles         Cogswell Elementary         57/64816-00-014         03/24/20         \$ 747,648         <							
Liberty Union High         Contra Costa         Liberty High         57/61721-00-004         03/16/20         \$         5,750,850         \$           Los Angeles Unified         Los Angeles         Manhattan Place Elementary         57/64733-00-731         03/16/20         \$         2,228,899         \$           Manhattan Beach Unified         Los Angeles         Meadows Avenue Elementary         57/75333-00-011         03/16/20         \$         1,448,092         \$           Santee         San Diego         Sycamore Canyon Elementary         57/68361-00-014         03/17/20         \$         280,308         \$           Ontario-Montclair         San Bernardino         Central Language Academy at Prospect Avenue         57/67819-00-039         03/19/20         \$         493,206         \$           Ontario-Montclair         San Bernardino         Euclid Elementary         57/67819-00-040         03/19/20         \$         493,206         \$           Santee         San Diego         Chet F Harritt Elementary         57/68361-00-016         03/19/20         \$         493,206         \$           Ontario-Montclair         San Bernardino         Euclid Elementary         57/68461-00-016         03/19/20         \$         1,391,641         \$           Mountain View Elementary         Los A							
Los Angeles UnifiedLos AngelesManhattan Place Elementary57/64733-00-73103/16/20\$2,228,899\$Manhattan Beach UnifiedLos AngelesMeadows Avenue Elementary57/75333-00-01103/16/20\$1,448,092\$SanteeSan DiegoSycamore Canyon Elementary57/68361-00-01403/17/20\$280,308\$SanteeSan DiegoPRIDE Academy at Prospect Avenue57/68361-00-01503/18/20\$280,308\$Ontario-MontclairSan BernardinoCentral Language Academy57/67819-00-03903/19/20\$493,206\$Ontario-MontclairSan BernardinoEuclid Elementary57/67819-00-04003/19/20\$493,206\$SanteeSan DiegoChet F Harritt Elementary57/67819-00-04003/19/20\$493,206\$SanteeSan DiegoChet F Harritt Elementary57/64816-00-01603/19/20\$493,206\$Mountain View ElementaryLos AngelesCogswell Elementary57/64816-00-01403/24/20\$747,648\$Downey UnifiedLos AngelesDoty Middle57/64451-00-03803/26/20\$6,509,783\$Santa Monica-Malibu UnifiedLos AngelesMalibu High57/6480-00-02004/01/20\$238,260\$Mountain View ElementaryLos AngelesJerry Voorhis Elementary57/64816-00-01504/08/20\$2,412,065\$Mountain View ElementaryLos AngelesJerry Voorhis Elementary<							
Manhattan Beach Unified         Los Angeles         Meadows Avenue Elementary         57/7533-00-011         03/16/20         \$         1,448,092         \$           Santee         San Diego         Sycamore Canyon Elementary         57/68361-00-014         03/17/20         \$         280,308         \$           Santee         San Diego         PRIDE Academy at Prospect Avenue         57/68361-00-015         03/18/20         \$         280,308         \$           Ontario-Montclair         San Bernardino         Central Language Academy         57/67819-00-039         03/19/20         \$         493,206         \$           Ontario-Montclair         San Bernardino         Euclid Elementary         57/67819-00-040         03/19/20         \$         493,206         \$           Santee         San Diego         Chet F Harritt Elementary         57/67819-00-040         03/19/20         \$         1,391,641         \$           Mountain View Elementary         Los Angeles         Cogswell Elementary         57/64816-00-014         03/24/20         \$         747,648         \$           Downey Unified         Los Angeles         Doty Middle         57/6423-00-034         03/31/20         \$         8,021,867         \$           Santa Monica-Malibu Unified         Los Angeles         Malib							
Santee         San Diego         Sycamore Canyon Elementary         57/68361-00-014         03/17/20         \$ 280,308         \$           Santee         San Diego         PRIDE Academy at Prospect Avenue         57/68361-00-015         03/18/20         \$ 280,308         \$           Ontario-Montclair         San Bernardino         Central Language Academy         57/67819-00-039         03/19/20         \$ 493,206         \$           Ontario-Montclair         San Bernardino         Euclid Elementary         57/67819-00-040         03/19/20         \$ 493,206         \$           Santee         San Diego         Chet F Harritt Elementary         57/67819-00-040         03/19/20         \$ 1,391,641         \$           Mountain View Elementary         Los Angeles         Cogswell Elementary         57/64816-00-014         03/24/20         \$ 747,648         \$           Downey Unified         Los Angeles         Doty Middle         57/6423-00-034         03/31/20         \$ 8,021,867         \$           Santa Monica-Malibu Unified         Los Angeles         Malibu High         57/6480-00-012         04/01/20         \$ 238,260         \$           Mountain View Elementary         Los Angeles         Jerry Voorhis Elementary         57/64816-00-015         04/08/20         \$ 2,412,065         \$							
SanteeSan DiegoPRIDE Academy at Prospect Avenue57/68361-00-01503/18/20\$280,308\$Ontario-MontclairSan BernardinoCentral Language Academy57/67819-00-03903/19/20\$493,206\$Ontario-MontclairSan BernardinoEuclid Elementary57/67819-00-04003/19/20\$493,206\$SanteeSan DiegoChet F Harritt Elementary57/68361-00-01603/19/20\$1,391,641\$Mountain View ElementaryLos AngelesCogswell Elementary57/64816-00-01403/24/20\$747,648\$Downey UnifiedLos AngelesDoty Middle57/64451-00-03803/26/20\$6,509,783\$Anaheim ElementaryOrangeSunkist Elementary57/6423-00-03403/31/20\$8,021,867\$Santa Monica-Malibu UnifiedLos AngelesMalibu High57/64816-00-01504/08/20\$2,412,065\$Mountain View ElementaryLos AngelesJerry Voorhis Elementary57/64816-00-01504/08/20\$2,412,065\$Dinuba UnifiedTulareDinuba High57/75531-00-01304/08/20\$4,090,672\$							
Ontario-MontclairSan BernardinoCentral Language Academy57/67819-00-03903/19/20\$ 493,206\$Ontario-MontclairSan BernardinoEuclid Elementary57/67819-00-04003/19/20\$ 493,206\$SanteeSan DiegoChet F Harritt Elementary57/68361-00-01603/19/20\$ 1,391,641\$Mountain View ElementaryLos AngelesCogswell Elementary57/64416-00-01403/24/20\$ 747,648\$Downey UnifiedLos AngelesDoty Middle57/64451-00-03803/26/20\$ 6,509,783\$Anaheim ElementaryOrangeSunkist Elementary57/64980-00-02004/01/20\$ 238,260\$Santa Monica-Malibu UnifiedLos AngelesMalibu High57/64816-00-01504/08/20\$ 2,412,065\$Mountain View ElementaryLos AngelesJerry Voorhis Elementary57/64816-00-01504/08/20\$ 2,412,065\$Dinuba UnifiedTulareDinuba High57/75531-00-01304/08/20\$ 4,090,672\$							
Ontario-Montclair         San Bernardino         Euclid Elementary         57/67819-00-040         03/19/20         \$ 493,206         \$           Santee         San Diego         Chet F Harritt Elementary         57/68361-00-016         03/19/20         \$ 1,391,641         \$           Mountain View Elementary         Los Angeles         Cogswell Elementary         57/64816-00-014         03/24/20         \$ 747,648         \$           Downey Unified         Los Angeles         Doty Middle         57/64451-00-038         03/26/20         \$ 6,509,783         \$           Anaheim Elementary         Orange         Sunkist Elementary         57/64451-00-034         03/31/20         \$ 8,021,867         \$           Santa Monica-Malibu Unified         Los Angeles         Malibu High         57/64816-00-015         04/01/20         \$ 2,38,260         \$           Mountain View Elementary         Los Angeles         Jerry Voorhis Elementary         57/64816-00-015         04/08/20         \$ 2,412,065         \$           Dinuba Unified         Tulare         Dinuba High         57/75531-00-013         04/08/20         \$ 4,090,672         \$							
Santee         San Diego         Chet F Harritt Elementary         57/68361-00-016         03/19/20         \$ 1,391,641         \$           Mountain View Elementary         Los Angeles         Cogswell Elementary         57/64816-00-014         03/24/20         \$ 747,648         \$           Downey Unified         Los Angeles         Doty Middle         57/64451-00-038         03/26/20         \$ 6,509,783         \$           Anaheim Elementary         Orange         Sunkist Elementary         57/64451-00-034         03/31/20         \$ 8,021,867         \$           Santa Monica-Malibu Unified         Los Angeles         Malibu High         57/64816-00-015         04/01/20         \$ 2,38,260         \$           Mountain View Elementary         Los Angeles         Jerry Voorhis Elementary         57/64816-00-015         04/08/20         \$ 2,412,065         \$           Dinuba Unified         Tulare         Dinuba High         57/75531-00-013         04/08/20         \$ 4,090,672         \$							
Mountain View Elementary         Los Angeles         Cogswell Elementary         57/64816-00-014         03/24/20         \$ 747,648         \$           Downey Unified         Los Angeles         Doty Middle         57/64451-00-038         03/26/20         \$ 6,509,783         \$           Anaheim Elementary         Orange         Sunkist Elementary         57/66423-00-034         03/31/20         \$ 8,021,867         \$           Santa Monica-Malibu Unified         Los Angeles         Malibu High         57/64816-00-015         04/01/20         \$ 2,38,260         \$           Mountain View Elementary         Los Angeles         Jerry Voorhis Elementary         57/64816-00-015         04/08/20         \$ 2,412,065         \$           Dinuba Unified         Tulare         Dinuba High         57/75531-00-013         04/08/20         \$ 4,090,672         \$							
Downey Unified         Los Angeles         Doty Middle         57/64451-00-038         03/26/20         \$ 6,509,783         \$           Anaheim Elementary         Orange         Sunkist Elementary         57/6423-00-034         03/31/20         \$ 8,021,867         \$           Santa Monica-Malibu Unified         Los Angeles         Malibu High         57/64816-00-020         04/01/20         \$ 2,38,260         \$           Mountain View Elementary         Los Angeles         Jerry Voorhis Elementary         57/64816-00-015         04/08/20         \$ 2,412,065         \$           Dinuba Unified         Tulare         Dinuba High         57/75531-00-013         04/08/20         \$ 4,090,672         \$							
Anaheim Elementary         Orange         Sunkist Elementary         57/66423-00-034         03/31/20         \$ 8,021,867         \$           Santa Monica-Malibu Unified         Los Angeles         Malibu High         57/64980-00-020         04/01/20         \$ 238,260         \$           Mountain View Elementary         Los Angeles         Jerry Voorhis Elementary         57/64816-00-015         04/08/20         \$ 2,412,065         \$           Dinuba Unified         Tulare         Dinuba High         57/75531-00-013         04/08/20         \$ 4,090,672         \$							
Santa Monica-Malibu Unified         Los Angeles         Malibu High         57/64980-00-020         04/01/20         \$ 238,260         \$           Mountain View Elementary         Los Angeles         Jerry Voorhis Elementary         57/64816-00-015         04/08/20         \$ 2,412,065         \$           Dinuba Unified         Tulare         Dinuba High         57/75531-00-013         04/08/20         \$ 4,090,672         \$							
Mountain View Elementary         Los Angeles         Jerry Voorhis Elementary         57/64816-00-015         04/08/20         \$ 2,412,065         \$           Dinuba Unified         Tulare         Dinuba High         57/75531-00-013         04/08/20         \$ 4,090,672         \$			· · · · · · · · · · · · · · · · · · ·				
Dinuba Unified         Tulare         Dinuba High         57/75531-00-013         04/08/20         \$ 4,090,672         \$							
	· · · · · · · · · · · · · · · · · · ·						
Little Lake City Elementary Los Angeles Cresson Elementary 57/64717-00-013 04/15/20 \$ 3,314,669 \$							
Little Lake City ElementaryLos AngelesWilliam W Orr Elementary57/64717-00-01404/15/20\$ 3,552,290							
Little Lake City ElementaryLos AngelesPaddison Elementary57/64717-00-01504/15/20\$2,602,126\$							

						Estimated
				50-04 Date	Estimated State	Financial
District	County	Site Name	DSA Number	Received	Grant (a)	Hardship (b)
Little Lake City Elementary	Los Angeles	Jersey Avenue Elementary	57/64717-00-016	04/15/20	\$ 4,404,263	
Little Lake City Elementary	Los Angeles	Lakeview Elementary	57/64717-00-017	04/15/20	\$ 1,334,905	
Little Lake City Elementary	Los Angeles	Studebaker Elementary	57/64717-00-018	04/15/20	\$ 6,104,596	
Miller Creek (aka Dixie) Elementary	Marin	Miller Creek Middle	57/65318-00-008	04/20/20	\$ 3,011,768	\$ -
Azusa Unified	Los Angeles	Azusa High	57/64279-00-029	04/23/20	\$ 2,656,453	\$ -
Piedmont City Unified	Alameda	Millennium High Alternative	57/61275-00-007	04/27/20	\$ 1,143,058	\$ -
Piedmont City Unified	Alameda	Piedmont Middle	57/61275-00-008	04/27/20	\$ 3,618,536	\$ -
Woodville Union Elementary	Tulare	Woodville Elementary	57/72298-00-002	04/27/20	\$ 1,384,262	
Cupertino Union	Santa Clara	Louis E. StockImeir Elementary	57/69419-00-035	05/05/20	\$ 2,553,029	
Whittier City Elementary	Los Angeles	Lydia Jackson Elementary	57/65110-00-025	05/07/20	\$ 2,420,600	\$ -
Standard Elementary	Kern	Standard Elementary	57/63792-00-003	05/08/20	\$ 2,438,578	
Santa Cruz City Elementary	Santa Cruz	Gault Elementary	57/69815-00-007	05/08/20	\$ 766,614	
Benicia Unified	Solano	Benicia Middle	57/70524-00-016	05/13/20	\$ 3,201,689	
Santa Cruz City Elementary	Santa Cruz	Westlake Elementary	57/69815-00-008	05/26/20	\$ 337,743	
Santa Cruz City High	Santa Cruz	Mission Hill Middle	57/69823-00-012	05/26/20	\$ 963,477	
Santa Cruz City High	Santa Cruz	Mission Hill Middle	57/69823-00-013	05/26/20	\$ 345,040	
Keyes Union	Stanislaus	Keyes Elementary	57/71134-00-002	05/28/20	\$ 977,602	
San Francisco Unified	San Francisco	Clarendon Alternative Elementary	57/68478-00-061	06/05/20	\$ 1,221,651	
San Jose Unified	Santa Clara	Pioneer High	57/69666-00-055	06/08/20	\$ 5,396,312	
Sutter Union High	Sutter	Butte View High	57/71449-00-002	06/08/20	\$ 53,050	
Exeter Unified	Tulare	Lincoln Elementary	57/76836-00-002	06/08/20	\$ 3,223,827	
Mountain View Elementary	Los Angeles	Baker Elementary	57/64816-00-016	06/09/20	\$ 1,216,485	
Mountain View Elementary	Los Angeles	Maxson Elementary	57/64816-00-017	06/09/20	\$ 2,070,824	
Desert Sands Unified	Riverside	James Monroe Elementary	57/67058-00-022	06/12/20	\$ 3,505,912	
Happy Camp Union Elementary	Siskiyou	Happy Camp Elementary	57/70334-00-001	06/12/20	\$ 151,321	
Santa Cruz City Elementary	Santa Cruz	Bay View Elementary	57/69815-00-009	06/18/20	\$ 2,335,181	
Santa Cruz City Elementary	Santa Cruz	De Laveaga Elementary	57/69815-00-010	06/18/20	\$ 684,116	
Sanger Unified	Fresno	Wilson Elementary	57/62414-00-019	06/19/20	\$ 2,240,838	
Culver City Unified	Los Angeles	Linwood E Howe Elementary	57/64444-00-018	06/19/20	\$ 1,144,606	
Moraga Elementary	Contra Costa	Joaquin Moraga Intermediate	57/61747-00-006	06/22/20	\$ 816,506	
Western Placer Unified	Placer	Glen Edwards Middle	57/66951-00-005	06/22/20	\$ 97,093	
Chino Valley Unified	San Bernardino	Robert O Townsend Junior High	57/67678-00-031	06/22/20	\$ 5,692,017	
Chino Valley Unified	San Bernardino	Canyon Hills Junior High	57/67678-00-032	06/22/20	\$ 5,297,919	
Castro Valley Unified	Alameda	Castro Valley High	57/61150-00-030	06/25/20	\$ 3,614,585	
Culver City Unified	Los Angeles	El Rincon Elementary	57/64444-00-019	06/29/20	\$ 822,716	
North Cow Creek Elementary	Shasta	North Cow Creek Elementary	57/70078-00-001	06/29/20	\$ 872,946	
Whittier City Elementary	Los Angeles	Lydia Jackson Elementary	57/65110-00-026	06/30/20	\$ 1,302,684	
Redwood City Elementary	San Mateo	Selby Lane Elementary	57/69005-00-011	07/01/20	\$ 2,416,873	
Rosemead Elementary	Los Angeles	Mildred B Janson Elementary	57/64931-00-017	07/14/20	\$ 2,320,503	
Tulare City	Tulare	Wilson Elementary	57/72231-00-012	07/17/20	\$ 1,329,829	
Folsom-Cordova Unified	Sacramento	Sutter Middle	57/67330-21-007	07/20/20	\$ 6,814,963	
Los Alamitos Unified	Orange	Francis Hopkinson Elementary	57/73924-00-017	07/20/20	\$ 1,331,170	
Rowland Unified	Los Angeles	Stanley G Oswalt Academy	57/73452-00-034	07/23/20	\$ 4,323,818	

						Estimated
				50-04 Date	Estimated State	Financial
District	County	Site Name	DSA Number	Received	Grant (a)	Hardship (b)
Campbell Union High	Santa Clara	Prospect High	57/69401-00-024	07/28/20	\$ 900,358	
Campbell Union High	Santa Clara	Del Mar High	57/69401-00-025	07/28/20	\$ 101,568	
Campbell Union High	Santa Clara	Westmont High	57/69401-00-026	07/28/20	\$ 454,481	
Santa Ana Unified	Orange	Muir Elementary	57/66670-00-065	07/30/20	\$ 4,894,661	
Fountain Valley Elementary	Orange	Gisler (Robert) Elementary	57/66498-00-020	08/05/20	\$ 833,071	\$ -
Culver City Unified	Los Angeles	Culver City High	57/64444-00-020	08/06/20	\$ 231,309	\$ -
Oakland Unified	Alameda	Manzanita Elementary	57/61259-00-071	08/07/20	\$ 3,004,306	
Menifee Union Elementary	Riverside	Menifee Valley Middle	57/67116-00-001	08/07/20	\$ 5,664,890	
San Dieguito Union High	San Diego	Sunset High (Continuation)	57/68346-00-009	08/07/20	\$ 1,189,752	
Azusa Unified	Los Angeles	Slauson Intermediate	57/64279-00-030	08/10/20	\$ 736,951	
Santa Barbara Unified	Santa Barbara	Santa Barbara Senior High	57/76786-00-016	08/10/20	\$ 37,749	
Mountain View Elementary	Los Angeles	Willard F Payne Elementary	57/64816-00-018	08/17/20	\$ 920,247	
Santa Paula Unified	Ventura	Thelma Bedell Elementary	57/76828-00-006	08/21/20	\$ 1,353,374	
Morgan Hill Unified	Santa Clara	Nordstrom Elementary	57/69583-00-015	08/25/20	\$ 3,569,254	\$ -
Plumas Unified	Plumas	Quincy Elementary	57/66969-00-009	08/28/20	\$ 2,502,911	
Knights Ferry Elementary	Stanislaus	Knights Ferry Elementary	57/71142-00-001	08/28/20	\$ 965,899	
Martinez Unified	Contra Costa	Alhambra Senior High	57/61739-00-011	08/31/20	\$ 2,013,416	
Grossmont Union High	San Diego	Granite Hills High	57/68130-12-002	08/31/20	\$ 1,100,157	
Benicia Unified	Solano	Matthew Turner Elementary	57/70524-00-017	09/01/20	\$ 513,549	
Pierce Joint Unified	Colusa	Pierce High	57/61614-00-009	09/02/20	\$ 1,321,723	
Garden Grove Unified	Orange	Rosita Elementary	57/66522-00-104	09/02/20	\$ 49,069	
Garden Grove Unified	Orange	Stanford Elementary	57/66522-00-105	09/02/20	\$ 218,640	
Garden Grove Unified	Orange	Agnes Ware Stanley Elementary	57/66522-00-106	09/02/20	\$ 295,479	
Garden Grove Unified	Orange	Louis G Zeyen Elementary	57/66522-00-107	09/02/20	\$ 96,002	
Arvin Union	Kern	Sierra Vista Elementary	57/63313-00-002	09/04/20	\$ 4,938,288	
Alameda City Unified	Alameda	Encinal Junior/Senior High	57/61119-00-024	09/09/20	\$ 1,106,364	
Los Alamitos Unified	Orange	Richard Henry Lee Elementary	57/73924-00-018	09/09/20	\$ 1,287,991	
Fountain Valley Elementary	Orange	Talbert (Samuel E) Middle	57/66498-00-021	09/15/20	\$ 1,704,866	
San Francisco Unified	San Francisco	Giannini (AP) Middle	57/68478-28-003	09/16/20	\$ 7,072,634	
Fairfield-Suisun Unified	Solano	Tolenas Elementary	57/70540-00-024	09/16/20	\$ 2,669,660	
Los Alamitos Unified	Orange	Rossmoor Elementary	57/73924-00-019	09/18/20	\$ 579,407	\$ -
Kings River-Hardwick Union Elementary	Kings	Kings River-Hardwick Elementary	57/63941-00-002	09/30/20	\$ 4,033,525	\$ 2,689,017
Jacoby Creek Elementary	Humboldt	Jacoby Creek	57/62893-00-002	10/02/20	\$ 2,124,224	
Merced City Elementary	Merced	John C Fremont Elementary	57/65771-00-016	10/06/20	\$ 2,295,823	
Merced City Elementary	Merced	Charles Wright Elementary	57/65771-00-017	10/06/20	\$ 2,630,615	
Santa Barbara Unified	Santa Barbara	McKinley Elementary	57/76786-00-017	10/12/20	\$ 629,634	
Lowell Joint	Los Angeles	Macy Elementary	57/64766-00-002	10/16/20	\$ 3,670,918	
North Cow Creek Elementary	Shasta	North Cow Creek Elementary	57/70078-00-002	10/19/20	\$ 144,669	
Montague Elementary	Siskiyou	Montague Elementary	57/70417-00-003	10/21/20	\$ 1,289,954	
Monterey Peninsula Unified	Monterey	Marina High	57/66092-00-040	10/22/20	\$ 3,778,564	
Whittier City Elementary	Los Angeles	Wallen L Andrews Elementary	57/65110-00-027	10/23/20	\$ 780,560	
Oak Run Elementary	Shasta	Oak Run Elementary	57/70086-00-001	10/23/20	\$ 55,449	
Imperial Unified	Imperial	Imperial High	57/63164-00-004	10/26/20	\$ 2,178,524	

						Estimated
				50-04 Date	Estimated State	Financial
District	County	Site Name	DSA Number	Received	Grant (a)	Hardship (b)
Rosemead Elementary	Los Angeles	Savannah Elementary	57/64931-00-018	10/27/20		\$ -
Laguna Beach Unified	Orange	Thurston Middle	57/66555-00-005	10/28/20	\$ 1,292,376	\$ -
Sonoma County Office of Education	Sonoma	El Colegio	57/10496-00-005	10/29/20	\$ 397,070	
Long Beach Unified	Los Angeles	Cubberley K-8	57/64725-00-042	10/29/20	\$ 9,447,775	
Long Beach Unified	Los Angeles	Prisk Elementary	57/64725-00-043	10/29/20	\$ 600,627	\$ -
Long Beach Unified	Los Angeles	Wilson High	57/64725-00-044	10/29/20	\$ 17,001,370	\$-
Long Beach Unified	Los Angeles	Naples Elementary	57/64725-00-045	10/29/20	\$ 2,159,336	\$-
Palo Alto Unified	Santa Clara	Henry M Gunn High	57/69641-00-031	10/30/20	\$ 1,046,318	\$-
Downey Unified	Los Angeles	Griffiths (Gordon) Middle	57/64451-00-039	11/02/20	\$ 5,499,618	\$-
Garden Grove Unified	Orange	Ethan B Allen Elementary	57/66522-00-108	11/06/20	\$ 2,327,552	\$-
Garden Grove Unified	Orange	Enders Elementary	57/66522-00-109	11/06/20	\$ 3,741,226	\$-
Garden Grove Unified	Orange	Earl Warren Elementary	57/66522-00-110	11/06/20	\$ 686,694	\$-
Garden Grove Unified	Orange	Mamie L Northcutt Elementary	57/66522-00-111	11/06/20	\$ 1,419,563	\$ -
Redwood City Elementary	San Mateo	Fair Oaks Elementary	57/69005-00-012	11/09/20	\$ 1,511,169	\$-
Culver City Unified	Los Angeles	Farragut Elementary	57/64444-00-021	11/11/20	\$ 698,840	\$ -
Ceres Unified	Stanislaus	Ceres High	57/71043-00-017	11/11/20	\$ 4,527,998	\$ -
Manhattan Beach Unified	Los Angeles	Aurelia Pennekamp Elementary	57/75333-00-012	11/12/20	\$ 2,072,536	\$ -
Lodi Unified	San Joaquin	Tokay High	57/68585-00-017	11/16/20		\$ -
Millville Elementary	Shasta	Millville Elementary	57/70052-00-004	11/18/20		\$ 5,916
Tulare County Office of Education	Tulare	LB Hill Learning Center	57/10546-00-008	11/23/20	\$ 834,309	\$ 556,206
Murrieta Valley Unified	Riverside	Murrieta Canyon Academy	57/75200-00-011	11/24/20	\$ 2,023,092	
Palo Alto Unified	Santa Clara	El Carmelo Elementary	57/69641-00-032	12/01/20	\$ 456,529	
Turlock Unified	Stanislaus	Turlock High	57/75739-00-017	12/01/20	\$ 8,679,594	\$ -
Sequoia Union High	San Mateo	Menlo-Atherton High	57/69062-01-001	12/08/20	\$ 3,270,273	\$-
Santa Barbara Unified	Santa Barbara	Peabody Charter	57/76786-00-018	12/09/20	\$ 1,200,035	
Canyon Elementary	Contra Costa	Canyon Elementary	57/61671-00-001	12/10/20	\$ 51,899	\$ 34,599
Lodi Unified	San Joaquin	Bear Creek High	57/68585-00-018	12/10/20		\$ -
Santa Monica-Malibu Unified	Los Angeles	John Muir Elementary	57/64980-00-021	12/14/20	\$ 3,288,633	\$-
Santa Monica-Malibu Unified	Los Angeles	Grant Elementary	57/64980-00-022	12/14/20	\$ 491,283	\$-
Pomona Unified	Los Angeles	Kellogg Polytechnic Elementary	57/64907-00-038	12/15/20	\$ 898,569	\$-
Redwood City Elementary	San Mateo	Taft Elementary	57/69005-00-013	12/17/20	\$ 2,508,541	\$-
Redwood City Elementary	San Mateo	Clifford Elementary	57/69005-00-014	12/17/20	\$ 1,974,531	\$-
San Ramon Valley Unified	Contra Costa	Charlotte Wood Middle	57/61804-00-045	12/18/20	\$ 4,160,111	\$ -
Redwood City Elementary	San Mateo	Roosevelt Elementary	57/69005-00-015	12/18/20	\$ 2,983,678	\$-
Redwood City Elementary	San Mateo	John Gill Elementary	57/69005-00-016	12/18/20	\$ 280,308	
Ceres Unified	Stanislaus	Carroll Fowler Elementary	57/71043-00-018	12/18/20	\$ 1,033,241	\$-
Los Alamitos Unified	Orange	Los Alamitos High	57/73924-00-020	12/18/20	\$ 4,813,761	\$-
Tulare City	Tulare	Live Oak Middle	57/72231-00-013	12/21/20	\$ 2,292,239	
Hemet Unified	Riverside	Winchester Elementary	57/67082-00-011	01/11/21	\$ 3,605,542	
Sequoia Union High	San Mateo	Menlo-Atherton High	57/69062-01-002	01/13/21	\$ 2,236,801	\$-
Pomona Unified	Los Angeles	Roosevelt Elementary	57/64907-00-039	01/15/21	\$ 3,830,957	
Vacaville Unified	Solano	Sierra Vista K-8	57/70573-00-014	01/20/21	\$ 873,752	
Vacaville Unified	Solano	Kairos Public School Vacaville Academy	57/70573-00-015	01/27/21	\$ 1,620,399	

						Estimated
				50-04 Date	Estimated State	Financial
District	County	Site Name	DSA Number	Received	Grant (a)	Hardship (b)
Murrieta Valley Unified	Riverside	Murrieta Elementary	57/75200-00-012	01/29/21	\$ 2,935,085	
Pomona Unified	Los Angeles	Decker Elementary	57/64907-00-040	02/02/21	\$ 557,351	\$-
South Bay Union Elementary	Humboldt	Pine Hill Elementary	57/63032-00-003	02/03/21	\$ 585,617	\$-
Lassen View Union Elementary	Tehama	Lassen View Elementary	57/71563-00-001	02/03/21	\$ 460,366	\$ 306,911
Vallecito Union	Calaveras	Avery Middle	57/61580-00-003	02/05/21	\$ 895,071	\$-
Redding Elementary	Shasta	Sequoia Middle	57/70110-00-008	02/05/21	\$ 5,098,012	\$-
Livermore Valley Joint Unified	Alameda	East Avenue Middle	57/61200-00-030	02/08/21	\$ 1,456,271	\$-
Pomona Unified	Los Angeles	Vejar Elementary	57/64907-00-041	02/08/21	\$ 2,445,541	\$-
Traver Joint Elementary	Tulare	Traver Elementary	57/72223-00-002	02/09/21	\$ 939,161	
Inglewood Unified	Los Angeles	Woodworth-Monroe K-8 Academy	57/64634-00-004	02/10/21	\$ 5,961,316	\$ -
Inglewood Unified	Los Angeles	Morningside High	57/64634-00-005	02/12/21	\$ 9,664,934	
Inglewood Unified	Los Angeles	Woodworth-Monroe K-8 Academy	57/64634-00-006	02/12/21	\$ 5,961,316	
Inglewood Unified	Los Angeles	Oak Street Elementary	57/64634-00-007	02/12/21	\$ 5,141,371	
Menifee Union Elementary	Riverside	Chester W Morrison Elementary	57/67116-00-002	02/12/21	\$ 2,277,282	
Temecula Valley Unified	Riverside	Rancho Elementary	57/75192-00-019	02/22/21	\$ 3,953,778	
Vacaville Unified	Solano	Vacaville High	57/70573-00-016	02/23/21	\$ 6,462,712	
Lindsay Unified	Tulare	Reagan Elementary	57/71993-00-010	02/25/21	\$ 1,273,276	
Tracy Joint Unified	San Joaquin	North Elementary	57/75499-00-013	02/25/21	\$ 6,087,113	
Liberty Union High	Contra Costa	Liberty High	57/61721-00-005	02/26/21	\$ 1,092,009	
San Bernardino City Unified	San Bernardino	Serrano Middle	57/67876-00-111	03/05/21	\$ 849,688	
San Bernardino City Unified	San Bernardino	Martin Luther King Jr. Middle	57/67876-00-112	03/08/21	\$ 3,391,128	
Chino Valley Unified	San Bernardino	Ruben S. Ayala High	57/67678-00-033	03/10/21	\$ 9,671,171	
Chico Unified	Butte	Pleasant Valley High	57/61424-00-010	03/15/21	\$ 3,859,045	
Oak Park Unified	Ventura	Red Oak Elementary	57/73874-00-006	03/15/21	\$ 3,083,378	
Pomona Unified	Los Angeles	Armstrong Elementary	57/64907-00-042	03/16/21	\$ 500,176	
San Bernardino City Unified	San Bernardino	Pacific High	57/67876-00-113	03/23/21	\$ 15,389,526	
Natomas Unified	Sacramento	Bannon Creek	57/75283-00-006	03/26/21	\$ 2,937,820	
Natomas Unified	Sacramento	Jefferson Elementary	57/75283-00-007	03/26/21	\$ 618,428	
Paramount Unified	Los Angeles	Frank J. Zamboni Middle	57/64873-00-013	03/30/21	\$ 5,037,676	
Reef-Sunset Unified	Kings	Avenal High	57/73932-00-012	03/31/21	\$ 908,286	
Reef-Sunset Unified	Kings	Avenal Elementary	57/73932-00-013	03/31/21	\$ 3,281,916	
Reef-Sunset Unified	Kings	Avenal Elementary	57/73932-00-014	03/31/21	\$ 3,281,916	
Riverside County Office of Education	Riverside	Menifee Valley Middle	57/10330-00-001	04/01/21	\$ 401,302	
Riverside Unified	Riverside	Monroe Elementary	57/67215-00-048	04/02/21	\$ 914,304	
Las Lomitas Elementary	San Mateo	La Entrada Middle	57/68957-00-003	04/06/21	\$ 1,776,821	
Las Lomitas Elementary	San Mateo	Las Lomitas Elementary	57/68957-00-004	04/06/21	\$ 647,349	
Visalia Unified	Tulare	Hurley Elementary	57/72256-00-032	04/06/21	\$ 2,916,805	
Clovis Unified	Fresno	Maple Creek Elementary	57/62117-00-063	04/07/21	\$ 3,258,566	
Clovis Unified	Fresno	Nelson Elementary	57/62117-00-064	04/07/21	\$ 180,538	
San Bernardino City Unified	San Bernardino	Shandin Hills Middle	57/67876-00-114	04/07/21	\$ 1,984,598	
Redding Elementary	Shasta	Cypress Elementary	57/70110-00-009	04/08/21	\$ 1,860,757	
Konocti Unified	Lake	Lower Lake High	57/64022-00-015	04/13/21	\$ 966,365	
Los Angeles Unified	Los Angeles	Blythe Street Elementary	57/64733-00-732	04/16/21	\$ 1,800,737	

						Estimated
				50-04 Date	Estimated State	Financial
District	County	Site Name	DSA Number	Received	Grant (a)	Hardship (b)
Buellton Union Elementary	Santa Barbara	Oak Valley Elementary	57/69138-00-003	04/16/21	\$ 1,300,038	
Downey Unified	Los Angeles	Sussman (Edward A.) Middle	57/64451-00-040	04/26/21	\$ 3,654,641	
San Leandro Unified	Alameda	Garfield Elementary	57/61291-00-022	05/06/21	\$ 821,661	
San Leandro Unified	Alameda	Wilson Elementary	57/61291-00-023	05/06/21	\$ 1,000,593	
Desert Sands Unified	Riverside	Gerald R. Ford Elementary	57/67058-00-023	05/10/21	\$ 3,961,892	
Martinez Unified	Contra Costa	Las Juntas Elementary	57/61739-00-012	05/10/21	\$ 616,008	
Riverside Unified	Riverside	Arlington High	57/67215-00-049	05/14/21	\$ 1,175,470	
Shasta Union High	Shasta	Shasta High	57/70136-00-005	05/18/21	\$ 1,702,529	
Hermosa Beach City Elementary	Los Angeles	Hermosa View Elementary	57/64600-00-010	05/20/21	\$ 1,654,889	\$ -
Castro Valley Unified	Alameda	Vannoy Elementary	57/61150-00-031	05/22/21	\$ 321,554	
Pittsburg Unified	Contra Costa	Pittsburg Senior High	57/61788-00-011	05/28/21	\$ 7,941,908	
Val Verde Unified	Riverside	Mead Valley Elementary	57/75242-00-004	06/01/21	\$ 3,251,119	
Val Verde Unified	Riverside	Val Verde Elementary	57/75242-00-005	06/01/21	\$ 5,054,655	
Val Verde Unified	Riverside	Vista Verde Middle	57/75242-00-006	06/01/21	\$ 6,345,819	
Palm Springs Unified	Riverside	Agua Caliente Elementary	57/67173-00-012	06/02/21	\$ 2,370,815	
Lowell Joint	Los Angeles	El Portal Elementary	57/64766-00-003	06/07/21	\$ 1,286,348	\$ -
East Side Union High	Santa Clara	Andrew P. Hill High	57/69427-00-040	06/08/21	\$ 11,171,087	\$ -
Val Verde Unified	Riverside	Tomas Rivera Middle	57/75242-00-007	06/08/21	\$ 5,309,678	
Placer Union High	Placer	Placer High	57/66894-00-016	06/08/21	\$ 1,865,578	
San Juan Unified	Sacramento	Casa Roble Fundamental High	57/67447-00-070	06/11/21	\$ 2,413,857	
Bakersfield City	Kern	Bessie E. Owens Primary	57/63321-00-018	06/11/21	\$ 4,048,293	
Bakersfield City	Kern	Bessie E. Owens Intermediate	57/63321-00-019	06/11/21	\$ 5,114,606	\$ -
Visalia Unified	Tulare	Mt. Whitney High	57/72256-00-033	06/14/21	\$ 2,244,397	
Salida Union Elementary	Stanislaus	Salida Elementary	57/71266-00-002	06/17/21	\$ 943,006	
Salida Union Elementary	Stanislaus	Independence Charter	57/71266-00-003	06/17/21	\$ 460,501	
Salida Union Elementary	Stanislaus	Mildred Perkins Elementary	57/71266-00-004	06/17/21	\$ 1,820,378	
Santa Monica-Malibu Unified	Los Angeles	Lincoln Middle	57/64980-00-023	06/18/21	\$ 1,365,171	
Lucia Mar Unified	San Luis Obispo	Arroyo Grande High	57/68759-00-019	06/15/21	\$ 1,186,650	
Lodi Unified	San Joaquin	Wagner-Holt Elementary	57/68585-00-019	06/21/21	\$ 664,542	
Wheatland Union High	Yuba	Wheatland Union High	57/72769-00-003	06/25/21	\$ 1,080,953	
Desert Sands Unified	Riverside	Abraham Lincoln Elementary	57/67058-00-024	07/02/21	\$ 1,839,667	
Fontana Unified	San Bernardino	Locust Elementary	57/67710-00-027	07/07/21	\$ 593,663	
Anderson Union High	Shasta	West Valley High	57/69856-00-004	07/08/21	\$ 1,460,131	
Mendota Unified	Fresno	Mendota High	57/75127-00-007	07/08/21	\$ 2,400,209	
Chino Valley Unified	San Bernardino	Hidden Trails Elementary	57/67678-00-034	07/08/21	\$ 2,084,162	
Chino Valley Unified	San Bernardino	Butterfield Ranch Elementary	57/67678-00-035	07/08/21	\$ 2,084,162	
Manhattan Beach Unified	Los Angeles	Grand View Elementary	57/75333-00-013	07/13/21	\$ 3,557,507	
Vacaville Unified	Solano	Edwin Markham Elementary	57/70573-00-017	07/16/21	\$ 3,873,519	
Long Beach Unified	Los Angeles	Robinson Academy	57/64725-00-006	07/21/21	\$ 4,793,886	
Pleasanton Unified	Alameda	Amador Valley High	57/75101-00-018	07/21/21	\$ 1,552,152	
Atascadero Unified	San Luis Obispo	San Benito Elementary	57/68700-00-012	07/30/21	\$ 2,726,484	
Clovis Unified	Fresno	Cole Elementary	57/62117-00-065	08/03/21	\$ 3,901,527	
San Ardo Union Elementary	Monterey	San Ardo Elementary	57/66175-00-001	08/06/21	\$ 904,499	
Can / a do Onion Elementary	Informercy		1 01/00110-00-001		υ Ψυυ <del>τ</del> ,τυυ	Ψ -

						Estimated
				50-04 Date	Estimated State	Financial
District	County	Site Name	DSA Number	Received	Grant (a)	Hardship (b)
Los Angeles Unified	Los Angeles	Granada Hills Continuation	57/64733-00-733	08/10/21	\$ 11,024,897	
East Side Union High	Santa Clara	James Lick High	57/69427-00-041	08/11/21	\$ 9,249,390	
Livermore Valley Joint Unified	Alameda	Joe Michell Elementary	57/61200-00-031	08/12/21	\$ 2,952,077	
Long Beach Unified	Los Angeles	Hughes Middle	57/64725-00-047	08/13/21	\$ 10,336,081	\$-
Shasta Union High	Shasta	Enterprise High	57/70136-00-006	08/13/21	\$ 405,965	\$-
Fowler Unified	Fresno	Marshall Elementary	57/62158-00-005	08/16/21	\$ 593,663	\$ -
Val Verde Unified	Riverside	Rainbow Ridge Elementary	57/75242-00-008	08/16/21	\$ 3,183,778	\$ -
Mountain View-Los Altos Union High	Santa Clara	Los Altos High	57/69609-00-006	08/17/21	\$ 2,086,507	\$ -
Chico Unified	Butte	Pleasant Valley High	57/61424-00-011	08/20/21	\$ 1,143,544	\$ -
Simi Valley Unified	Ventura	Simi Valley High	57/72603-00-035	08/23/21	\$ 3,001,246	\$ -
Simi Valley Unified	Ventura	Royal High	57/72603-00-036	08/23/21	\$ 6,538,581	\$ -
Los Angeles Unified	Los Angeles	Arroyo Seco Museum Science	57/64733-00-735	08/24/21	\$ 1,992,899	\$-
Cloverdale Unified	Sonoma	Washington Middle	57/70656-00-003	08/25/21	\$ 1,594,800	\$-
Jefferson Elementary	San Mateo	Garden Village Elementary	57/68916-00-031	09/02/21	\$ 576,150	\$ -
San Juan Unified	Sacramento	John Barrett Middle	57/67447-00-071	09/03/21	\$ 4,012,081	\$-
Fowler Unified	Fresno	Malaga Elementary	57/62158-00-006	09/07/21	\$ 996,505	\$-
Irvine Unified	Orange	South Lake Middle	57/73650-00-037	09/08/21	\$ 5,557,028	\$ -
Elk Grove Unified	Sacramento	Pleasant Grove Elementary	57/67314-00-038	09/14/21	\$ 2,732,908	
Elk Grove Unified	Sacramento	Joseph Kerr Middle	57/67314-00-039	09/15/21	\$ 1,887,743	\$ -
San Luis Coastal Unified	San Luis Obispo	Bishop's Peak Elementary	57/68809-00-029	09/23/21	\$ 1,028,097	\$ -
Val Verde Unified	Riverside	Victoriano Elementary	57/75242-00-009	09/23/21	\$ 4,987,333	\$ -
Newport-Mesa Unified	Orange	Back Bay High	57/66597-00-052	09/24/21	\$ 568,251	\$-
Newport-Mesa Unified	Orange	Horace Ensign Intermediate	57/66597-00-053	09/27/21	\$ 3,521,366	\$ -
Hemet Unified	Riverside	Little Lake Elementary	57/67082-00-012	09/27/21	\$ 2,358,946	\$ -
Victor Valley Union High	San Bernardino	Silverado High	57/67934-00-005	09/27/21	\$ 13,912,788	\$ -
Sequoia Union Elementary	Tulare	Sequoia Union Elementary	57/72116-00-002	09/29/21	\$ 2,272,945	
Fowler Unified	Fresno	Fowler High	57/62158-00-007	10/07/21	\$ 1,620,174	\$-
Newport-Mesa Unified	Orange	Costa Mesa High	57/66597-00-054	10/08/21		
San Leandro Unified	Alameda	McKinley Elementary	57/61291-00-024	10/11/21	\$ 572,174	
San Leandro Unified	Alameda	Washington Elementary	57/61291-00-025	10/11/21	\$ 635,413	\$ -
San Marcos Unified	San Diego	Richland Elementary	57/73791-00-011	10/12/21	\$ 2,410,423	\$ -
Santa Cruz City High	Santa Cruz	Santa Cruz High	57/69823-00-014	10/13/21	\$ 1,097,306	\$ -
Val Verde Unified	Riverside	Mary McLeod Bethune Elementary	57/75242-00-010	10/13/21	\$ 3,927,022	\$ -
Val Verde Unified	Riverside	El Potrero Elementary	57/75242-00-011	10/14/21	\$ 1,085,424	\$ -
San Bernardino City Unified	San Bernardino	Del Rosa Elementary	57/67876-00-115	10/15/21	\$ 4,576,808	\$ -
San Bernardino City Unified	San Bernardino	Warm Springs Elementary	57/67876-00-116	10/15/21	\$ 4,811,962	\$ -
Windsor Unified	Sonoma	Mattie Washburn Elementary	57/75358-00-005	10/20/21	\$ 2,467,229	
McCabe Union Elementary	Imperial	McCabe Elementary	57/63180-00-002	10/25/21	\$ 877,698	
Lowell Joint	Los Angeles	Jordan Elementary	57/64766-00-004	10/26/21	\$ 2,685,245	
Sutter Union High	Sutter	Sutter High	57/71449-00-003	10/27/21	\$ 1,958,886	
Los Angeles Unified	Los Angeles	Sherman Oaks Center for Enriched Studies	57/64733-00-736	10/29/21	\$ 15,234,395	· · ·
Vallejo City Unified	Solano	Highland Elementary	57/70581-00-021	11/02/21	\$ 1,406,709	
Vallejo City Unified	Solano	Vallejo High	57/70581-00-022	11/02/21	\$ 7,334,265	

District         County         Site Name         OSA Number         Received         Grant (a)         Hardship           Compton Unified         Los Angeles         Compton High         57761549.00.007         11/15/21         \$         21.1859.646         \$           Los Angeles         Infinition         Elementary         57761549.00.007         11/15/21         \$         21.457.40         \$           San Bemardino City Unified         San Bemardino         Baron Elementary         57767876-00.113         11/15/21         \$         1.989.764         \$           San Bemardino City Unified         San Bemardino         Cole Elementary         57767876-00.118         11/15/21         \$         31.989.764         \$           San Juan Unified         Sararmento         Arden Middle         57767876-00.118         11/15/21         \$         34.07.17         \$           San Juan Unified         Contra Costa         Willow Cove Elementary         5776838-00.270         11/20/21         \$         34.07.17         \$           San Diego Unified         San Diego         Linda Vista Elementary         576838-00.271         12/09/21         \$         2,506,714         \$           San Diego Unified         San Diego         Colinfient         San Diego         12/07/21 <th></th> <th></th> <th></th> <th></th> <th></th> <th></th> <th>Estimated</th>							Estimated
Compton Unified         Los Angeles         Compton High         577/3437-01-044         1109/21         \$         11.858.046         \$           Ibremarilio Unified         Los Angeles         Theodore Roosevell Senior High         57/64733-00-017         11/15/21         \$         2,145.740         \$           San Bernardino City Unified         San Bernardino         Barton City Unified         San Bernardino         57/6787-00-0118         11/15/21         \$         1,080.743         \$           San Bernardino City Unified         San Bernardino         Cole Elementary         57/6787-00-0118         11/15/21         \$         1,080.744         \$           San Bernardino         Cole Elementary         57/6787-00-012         11/17/21         \$         5.81.883         \$           Sarupiso Valley Junit Unified         Modoc         Surprise Valley High         57/6783-00-012         11/2/21         \$         2.023.418         \$           San Diego Unified         San Diego         Lind Visia Elementary         57/6783-00-072         12/0/21         \$         3.047.170         \$           San Diego Unified         San Diego         Claiaremont Canyons Academy         57/67833-00-271         12/0/21         \$         2.023.418         \$           San Diego Unified         San Dieg					50-04 Date	Estimated State	Financial
Compton Unified         Los Angeles         Compton High         57773472-01-044         11/9/21         \$         11.858,0646         \$           Thermaitic Dinion Elementary         57/61549-00.007         11/9/521         \$         2,145,740         \$           San Bernardino City Unified         San Bernardino         Barton Elementary         57/6787-00-117         11/9/521         \$         2,651,715         \$           San Bernardino City Unified         San Bernardino         Cole Elementary         57/6787-00-118         11/9/521         \$         1,980,774         \$           San Bernardino         Cole Elementary         57/6787-00-012         11/1/221         \$         9,980,774         \$           San Dego Unified         Sacramento         Arden Middle         57/6787-40-0072         11/1/221         \$         9,2981         \$         61           San Diego Unified         Sacramento         Arden Middle         57/67833-00-270         12/09/21         \$         2,023,418         \$           San Diego Unified         San Diego         Lind Avisia Elementary         57/67833-00-271         12/09/21         \$         2,656,714         \$           San Diego Unified         San Diego         Calairennot Canyors Academy         57/67833-00-271         12/09/21 <th>District</th> <th>County</th> <th>Site Name</th> <th>DSA Number</th> <th></th> <th></th> <th>Hardship (b)</th>	District	County	Site Name	DSA Number			Hardship (b)
Thermalito Union Elementary         Butte         Peptia Avenue Elementary         57/61549.00.007         11/15/21         \$         2,145,740         \$           Los Angeles Unified         Los Angeles Unified         San Bernardino City Unified         San Bernardino         57/6787-60-0117         11/15/21         \$         7,06,152         \$           San Bernardino City Unified         San Bernardino         Cole Elementary         57/6787-60-0118         11/15/21         \$         12,069,764         \$           San Juan Unified         Saramento         Arden Middle         57/6787-60-0118         11/15/21         \$         21,067,173         \$         5         5618,833         \$         \$         3,001,201,071         \$         3,007,171         \$         3,007,171         \$         3,007,171         \$         3,007,171         \$         3,007,171         \$         3,007,171         \$         3,007,171         \$         3,007,171         \$         3,007,143         \$         \$         3,007,143         \$         \$         3,007,143         \$         \$         3,007,143         \$         \$         3,007,143         \$         \$         3,007,143         \$         \$         3,007,143         \$         \$         3,007,143         \$         \$ <td>Compton Unified</td> <td></td> <td>Compton High</td> <td>57/73437-01-044</td> <td>11/09/21</td> <td></td> <td></td>	Compton Unified		Compton High	57/73437-01-044	11/09/21		
Los Angeles Unified         Los Angeles         Theodore Roosevelt Senior High         57/76473-05-019         11/15/21         \$         5           San Bernardino City Unified         San Bernardino         Bar Unified         San Bernardino         Sin Unified         San Bernardino         Cole Elementary         57/76776-00-118         11/15/21         \$         1.069,774         \$           San Bernardino         Cole Elementary         57/76776-00-118         11/15/21         \$         5.618,883         \$           San Juan Unified         Sartamento         Arden Middle         57/763896-00-002         11/12/21         \$         5.618,883         \$           San Diego Unified         Contra Costa         Willow Cove Elementary         57/768388-00-201         2100/21         \$         2.4023,418         \$           San Diego Unified         San Diego         Cla Jolia Elementary         57/768388-00-271         1200/21         \$         2.606,71/41         \$         3.807,414         \$         \$           San Diego Unified         San Diego         San Diego         Saramento         Syntaw Middle         57/76447-00-071         121/17/21         \$         2.803,202         \$         \$         \$         \$         \$         \$         \$         \$         \$				57/61549-00-007			
San Bernardino City Unified         San Bernardino City Unified         San Bernardino City Unified         San Bernardino         Sin Semanardino         Sin Sema		Los Angeles	Theodore Roosevelt Senior High	57/64733-05-019	11/15/21		
San Bernardino City Unified         San Bernardino         Deaton Elementary         57/6787-0-0118         11/16/21         \$         1.969,764         \$           San Bernardino City Unified         San Bernardino         Cole Elementary         57/6787-0-0119         11/17/21         \$         5.18.883         \$           Surprise Valuey Joint Unified         Modoc         Surprise Valuey High         57/6787-00-0119         11/17/21         \$         5.01.883         \$           San Diego Unified         San Diego Linda Vista Elementary         57/6833-00-271         12/09/21         \$         2.005,714         \$           San Diego Unified         San Diego Clairemont Caryons Academy         57/6833-00-271         12/09/21         \$         1.588,882         \$           San Diego Unified         San Diego Clairemont Caryons Academy         57/6833-00-271         12/09/21         \$         3.58,882         \$           San Jaug Unified         Sacramento         Sprexkies Elementary         57/6447-00-074         12/17/21         \$         2.693,602         \$           San Jaug Unified         Sacramento         Sylvan Middle         57/6447-00-074         12/17/21         \$         2.693,602         \$         \$           Son Jaug Unified         San Jaoguin         Modate         <			Rio Vista Elementary	57/67876-00-117	11/15/21	\$ 1,706,152	\$ -
San Bernardino City Unified         San Bernardino         Cole Elementary         57/6747-00-119         11/15/21         \$         31/2681         \$           San Juan Unified         Sacoramento         Arden Middle         57/6747-00-072         11/17/21         \$         5618.883         \$           Surprise Valley Joint Unified         Modoc         Surprise Valley High         57/6638-00-202         11/20/21         \$         3,407.170         \$           San Diego Unified         San Diego Lindo Vista Elementary         57/6633-00-226         12/06/21         \$         2,023.418         \$           San Diego Unified         San Diego Clairemont Canyons Academy         57/6633-00-2271         12/09/21         \$         3,367.148         \$           San Juan Unified         Los Angeles         Benjamin Franklin Elementary         57/66437-00-0050         12/17/21         \$         2,422,725         \$         \$           San Juan Unified         Los Angeles         Bernamin Franklin Elementary         57/6447-00-073         12/17/21         \$         2,427,146         \$           San Juan Unified         Sa Arageles         Hermosa Valley Elementary         57/6447-00-074         12/17/21         \$         2,427,146         \$           San Juan Unified         San Joacyuin		San Bernardino	Barton Elementary	57/67876-00-118	11/15/21	\$ 1,969,764	\$ -
San Juan Unified         Saeramento         Arden Middle         57/87447-00-72         11/17/21         \$ 5.618.883         \$           Surprise Valley Joint Unified         Contra Costa         Willow Cove Elementary         57/81788-00-012         12/07/21         \$ 3.407.170         \$         5           San Diego Unified         San Diego         Lindo Visat Elementary         57/6838-00-269         12/08/21         \$         2.023.416         \$           San Diego Unified         San Diego         La Jolla Elementary         57/6838-00-270         12/09/21         \$         3.407.143         \$           San Diego Unified         San Diego Unified         San Diego Unified         \$         3.414.348         \$           Glendale Unified         Los Angeles         Berjamin Franklin Elementary         57/67447-00-073         12/17/21         \$         2.122.725         \$           San Juan Unified         Sacramento         Sreveckel Elementary         57/67447-00-074         12/17/21         \$         3.421.146         \$           Long Deach Unified         Los Angeles         Herrosos Ascalex Chy Elementary         57/6475-00-048         12/20/21         \$         3.421.146         \$           Los Angeles         Herrosos Ascalex Chy Elementary         57/6472-00-074         12/20/21<		San Bernardino	Cole Elementary	57/67876-00-119	11/15/21	\$ 312,681	\$ -
Surprise Valley Joint Unified         Modoc         Surprise Valley High         57/65896-00-02         11/24/21         \$         92.841         \$         61           San Diego Unified         San Diego         Linda Vista Elementary         57/61388-00-261         12/08/21         \$         2.03.418         \$           San Diego Unified         San Diego         Linda Vista Elementary         57/68338-00-271         12/09/21         \$         2.056,714         \$           San Diego Unified         San Diego         Clairemont Canyons Academy         57/68338-00-271         12/09/21         \$         2.056,714         \$           San Diego Unified         Los Angeles         Bergiamin Franklin Elementary         57/68338-00-271         12/09/21         \$         2.083,402         \$           San Juan Unified         Sacramento         Syram Middle         57/67447-00-773         12/17/21         \$         2.127,725         \$         3.421,146         \$           Long Beach Unified         Los Angeles         Fremont Elementary         57/64670-00-73         12/17/21         \$         3.421,146         \$           Long Beach Unified         Los Angeles         Fremont Elementary         57/64670-00-70         12/20/21         \$         3.811.046         \$           <		Sacramento	Arden Middle	57/67447-00-072	11/17/21		
Pittsburg Unified         Contra Costa         Willow Cove Elementary         57/61788-00-012         12/07/21         \$         3.407,170         \$           San Diego         Unda Vista Elementary         57/68338-00-290         12/09/21         \$         2.023.418         \$           San Diego         Lia Joila Elementary         57/68338-00-271         12/09/21         \$         2.506.714         \$           San Diego Unified         San Diego         Clairemont Canyons Academy         57/68338-00-271         12/09/21         \$         3.801.438         \$           Glendale Unified         Los Angeles         Benjamin Franklin Elementary         57/64568-00-500         12/17/21         \$         2.693.602         \$           San Juan Unified         Sacramento         Sacramento         Sylvan Middle         57/67447-00-074         12/17/21         \$         3.811.046         \$           Stonokton Unified         Sacramento         Sylvan Middle         57/67475-00-048         12/20/21         \$         3.811.046         \$           Stonokton Unified         San Juaen Unified         Los Angeles         Filementary         57/6875-00-048         12/20/21         \$         3.811.046         \$           Stockton Unified         Los Angeles         Pio Pioc Middle	Surprise Valley Joint Unified	Modoc	Surprise Valley High		11/24/21		
San Diego         Linda Vista Elementary         57/68338-00-269         12/08/21         \$         2.023.418         \$           San Diego Unified         San Diego         La Jalla Elementary         57/68338-00-270         12/09/21         \$         1.588.882         \$           San Diego Unified         San Diego         Spreckels Elementary         57/68338-00-272         12/10/21         \$         3.371.438         \$           Glendale Unified         Los Angeles         Benjamin Franklin Elementary         57/64538-00-272         12/10/21         \$         3.371.438         \$           San Juan Unified         Sacaramento         Greer Elementary         57/64588-00-050         12/17/21         \$         2.122,725         \$           San Juan Unified         Sacaramento         Greer Elementary         57/6447-00-074         12/17/21         \$         3.41.046         \$           Stockton Unified         Los Angeles         Hermosa Valley Elementary         57/64600-00-011         12/20/21         \$         3.811.046         \$           Stockton Unified         Los Angeles         Fremont Elementary         57/78473-00-002         12/20/21         \$         3.841.683         \$           Stockton Unified         Los Angeles         Nangeles         Los Angeles		Contra Costa					
San Diego         La Jolla Elementary         57/86339-00-270         12/09/21         \$         2,506,714         \$           San Diego         Clairemont Canyons Academy         57/86339-00-270         12/09/21         \$         1,588,882         \$           San Diego         Dirgo Unified         San Diego Spreckels Elementary         57/86339-00-272         12/10/21         \$         3,371,438         \$           Glendale Unified         Los Angeles         Benjamin Franklin Elementary         57/86436-00-050         12/17/21         \$         2,227.25         \$           San Juan Unified         Sacramento         Greer Elementary         57/86400-00-011         12/20/21         \$         3,421,146         \$           Hermosa Beach City Elementary         Los Angeles         Fremont Elementary         57/86876-00-048         12/20/21         \$         3,411,046         \$           Stockton Unified         San Joaquin         Montezuma Elementary         57/68676-00-048         12/20/21         \$         3,811,046         \$           Sonowine Joint Unified         San Joaquin         Montezuma Elementary         57/64673-00-048         12/20/21         \$         2,678,772         \$           Los Angeles Unified         Los Angeles Pio Pico Middle         57/764733-00-737 <t< td=""><td></td><td></td><td></td><td></td><td></td><td></td><td></td></t<>							
San Diego         Clairemont Canyons Academy         57/68338-00-271         12/09/21         \$         1,588,882         \$           San Diego Unified         San Diego         Spreckels Elementary         57/68338-00-272         12/10/21         \$         3,371,438         \$           Glendale Unified         Los Angeles         Benjamin Franklin Elementary         57/67447-00-073         12/17/21         \$         2,212,725         \$           San Juan Unified         Sacramento         Gyreav Middle         57/67447-00-074         12/17/21         \$         2,421,746         \$           San Juan Unified         Sacramento         Syrwa Middle         57/67447-00-074         12/17/21         \$         2,421,745         \$           Son Juan Unified         Sacramento         Syrwa Middle         57/67447-00-074         12/17/21         \$         2,421,745         \$           Long Baech Unified         Los Angeles         Fremont Elementary         57/66747-00-048         12/20/21         \$         3,941,683         \$           Stockton Unified         San Jaan Unified         Los Angeles         Fibro Middle         57/6473-03-073         12/23/21         \$         3,841,683         \$           Los Angeles Unified         Los Angeles         Pibro Middle <td< td=""><td></td><td></td><td></td><td></td><td></td><td></td><td></td></td<>							
San Diego Unified         San Diego         Spreckels Elementary         57/63338-00-272         12/10/21         \$         3.371/438         \$           Glendale Unified         Los Angeles         Benjamin Franklin Elementary         57/64568-00-050         12/17/21         \$         2,693,602         \$           San Juan Unified         Sacramento         Greer Elementary         57/67447-00-074         12/17/21         \$         2,122,725         \$           San Juan Unified         Sacramento         Greer Telementary         57/64500-00-011         12/20/21         \$         3,421,146         \$           Hermosa Baech City Elementary         Los Angeles         Fremosa Valley Elementary         57/6867-00-043         12/20/21         \$         3,811,044         \$           Stockton Unified         San Joaquin         Montezuma Elementary         57/68676-00-043         12/20/21         \$         3,811,943         \$           Los Angeles Unified         Los Angeles Polytochnic High         57/637395-00-002         12/20/21         \$         3,841,973         \$           Los Angeles Unified         Los Angeles Polytochnic High         57/63733-02-707         12/23/21         \$         3,849,735         \$           Cloverade Unified         Sonorma         Jefferson Elementary							
Clenchae Unified         Los Angeles         Benjamin Frankin Elementary         57/64568-00-050         12/17/21         \$         2.633.602         \$           San Juan Unified         Sacramento         Greer Elementary         57/67447-00-073         12/17/21         \$         2.122,725         \$           San Juan Unified         Sacramento         Sylvan Middle         57/67447-00-074         12/17/21         \$         3.421,146         \$           Long Beach Chy Elementary         57/67447-00-074         12/2021         \$         3.421,146         \$           Stockton Unified         San Joaquin         Montezuma Elementary         57/674572-00-048         12/2021         \$         3.811,046         \$           Stockton Unified         San Bernandino         Serrano High         57/73957-00-002         12/2021         \$         3.881,973         \$           Los Angeles Unified         Los Angeles         Nageles         Niddle         57/64733-30-737         12/23/21         \$         8.384,736         \$           Hanford Joint Union High         Kings         Hanford Vieth High         57/63925-00-007         10/03/22         \$         9.031,588         \$           Cloverdale Unified         Soonma         Jefferson Elementary         57/661247-00-075							
San Juan Unified         Sacramento         Greer Elementary         57/87447-00-073         12/17/21         \$ 2,122,725         \$           San Juan Unified         Sacramento         Sylvan Middle         57/84600-00-011         12/17/21         \$ 3,421,146         \$           Hermosa Beach City Elementary         Los Angeles         Hermosa Valley Elementary         57/84600-00-011         12/20/21         \$ 1,407,337         \$           Long Beach Unified         San Joaquin         Montezuma Elementary         57/84600-00-043         12/20/21         \$ 3,941,683         \$           Stockton Unified         San Bernardino         Serrano High         57/73957-00-002         12/20/21         \$ 26,786,772         \$           Los Angeles Unified         Los Angeles Polytechnic High         57/6473-300-737         12/23/21         \$ 18,394,736         \$           Hanford Joint Union High         Kings         Hanford West High         57/6473-00-070         01/03/22         \$ 6,324,560         \$           Cloverdale Unified         Sonoma         Jefferson Elementary         57/76472-00-075         01/04/22         \$ 2,263,171         \$         150           South Pasadena Unified         Los Angeles         Morego Elementary         57/66392-00-000         01/06/22         \$ 2,037,319         \$ </td <td></td> <td></td> <td></td> <td></td> <td></td> <td></td> <td></td>							
San Juan Unified         Saramento         Sylvan Middle         57/67447-00-074         12/17/21         \$         3,421,146         \$           Hermosa Beach Unified         Los Angeles         Hermosa Valley Elementary         57/6400-00-011         12/20/21         \$         3,811,046         \$           Stockton Unified         San Joaquin         Montezuma Elementary         57/64725-00-048         12/20/21         \$         3,811,046         \$           Snowline Joint Unified         San Bernardino         Serrano High         57/73957-00-002         12/20/21         \$         3,841,683         \$           Los Angeles Unified         Los Angeles         Los Angeles Polytechnic High         57/64733-30-737         12/23/21         \$         18,894,736         \$           Hanford Joint Union High         Kings         Hanford West High         57/63925-00-006         01/03/22         \$         6,324,560         \$           Cloverdale Unified         Sonoma         Jefferson Elementary         57/76629-00-007         01/03/22         \$         2,261,75         \$         15C           South Pasadena Unified         Los Angeles         Montery Hills Elementary         57/65029-00-007         01/06/22         \$         2,037,319         \$           South Pasadena Unified		-					
Hermosa Beach City Elementary         Los Angeles         Hermosa Valley Elementary         57/64600-00-011         12/20/21         \$         1.407.337         \$           Long Beach Unified         Los Angeles         Fremont Elementary         57/646725-00-048         12/20/21         \$         3.811.046         \$           Stockton Unified         San Bernardino         Serrano High         57/64733-30-0737         12/20/21         \$         3.881.973         \$           Los Angeles Unified         Los Angeles         Dio Conditional Middle         57/64733-38-024         12/23/21         \$         3.881.973         \$           Los Angeles Unified         Los Angeles         Los Angeles Polytechnic High         57/63925-00-006         01/03/22         \$         6.324.560         \$           Hanford Joint Union High         Kings         Hanford West High         57/67427-00-075         01/03/22         \$         6.324.560         \$           Cloverdale Unified         Sonoma         Jefferson Elementary         57/67427-00-075         01/03/22         \$         2.639.171         \$           South Pasadena Unified         Los Angeles         Arroy Vista Elementary         57/65029-00-007         01/06/22         \$         2.639.171         \$           South Pasadena Unified							
Long Beach Unified         Los Angeles         Fremont Elementary         57/64725-00-043         12/20/21         \$ 3,811,046         \$           Stockton Unified         San Joaquin         Montezuma Elementary         57/68076-00-043         12/20/21         \$ 3,941,683         \$           Snowline Joint Unified         San Bernardino         Serraon High         57/73957-00-002         12/20/21         \$ 2,6780,772         \$         3,881,973         \$           Los Angeles Unified         Los Angeles         Los Angeles Pio Pico Middle         57/64733-38-024         12/23/21         \$ 18,394,736         \$           Hanford Joint Union High         Kings         Hanford West High         57/63225-00-006         01/03/22         \$ 0,324,560         \$           San Juan Unified         Sonoma         Jefferson Elementary         57/70656-00-004         01/03/22         \$ 2,639,717         \$           South Pasadena Unified         Los Angeles         Arroyo Vista Elementary         57/65029-00-007         01/04/22         \$ 2,263,771         \$           South Pasadena Unified         Los Angeles         Montezer Hills Elementary         57/65029-00-009         01/06/22         \$ 2,263,771         \$           South Pasadena Unified         Los Angeles         Marengo Elementary         57/65029-00-009							
Stockton Unified         San Jaaquin         Montezuma Elementary         57/68676-00-043         12/20/21         \$ 3,941,683         \$           Snowline Joint Unified         San Bernardino         Serrano High         57/73957-00-002         12/20/21         \$ 26,766,772         \$           Los Angeles Unified         Los Angeles         Pio Pio Dio Middle         57/64733-38-024         12/23/21         \$ 18,394,736         \$           Los Angeles Unified         Los Angeles         Los Angeles Pio/Pico Middle         57/64733-38-024         12/23/21         \$ 18,394,736         \$           Hanford Joint Union High         Kings         Hanford West High         57/63925-00-006         01/03/22         \$ 6,324,560         \$           Hanford Joint Union High         Kings         Hanford High         57/766502-00-004         01/03/22         \$ 2,261,775         \$ 150           South Pasadena Unified         Sonoma         Jefferson Elementary         57/65029-00-007         01/06/22         \$ 2,037,319         \$           South Pasadena Unified         Los Angeles         Marengo Elementary         57/65029-00-008         01/06/22         \$ 2,764,964         \$           South Pasadena Unified         Los Angeles         Marengo Elementary         57/64980-00-026         01/07/22         \$ 2,263,976							
Snowline Joint Unified         San Bernardino         Serrano High         57/73957-00-002         12/20/21         \$         26,786,772         \$           Los Angeles Unified         Los Angeles         Pio Pico Middle         57/64733-00-737         12/23/21         \$         3,881,973         \$           Los Angeles Unified         Los Angeles         Los Angeles Polytechnic High         57/64733-38-024         12/23/21         \$         18,394,736         \$           Hanford Joint Union High         Kings         Hanford West High         57/63925-00-006         01/03/22         \$         9,031,588         \$           Cloverdale Unified         Sonoma         Jefferson Elementary         57/70656-00-004         01/03/22         \$         226,175         \$         150           San Juan Unified         Soarzamento         Dyer-Kelly Elementary         57/65029-00-007         01/06/22         \$         2,037,319         \$           South Pasadena Unified         Los Angeles         Monterey Hills Elementary         57/65029-00-008         01/06/22         \$         2,764,964         \$           South Pasadena Unified         Los Angeles         Marengo Elementary         57/65029-00-009         01/06/22         \$         2,82,976         \$           Lodi Unified <td< td=""><td></td><td></td><td></td><td></td><td></td><td></td><td></td></td<>							
Los Angeles Unified         Los Angeles         Pio Pico Middle         57/64733-00-737         12/23/21         \$         3,881,973         \$           Los Angeles Unified         Los Angeles         Los Angeles Polytechnic High         57/64733-38-024         12/23/21         \$         18,394,736         \$           Hanford Joint Union High         Kings         Hanford West High         57/63925-00-007         01/03/22         \$         6,324,560         \$           Cloverdale Unified         Sonoma         Jefferson Elementary         57/70656-00-004         01/03/22         \$         226,175         \$         150           San Juan Unified         Sonoma         Jefferson Elementary         57/765029-00-007         01/04/22         \$         2,639,171         \$           South Pasadena Unified         Los Angeles         Monterey Hills Elementary         57/765029-00-008         01/06/22         \$         2,764,964         \$           South Pasadena Unified         Los Angeles         Marengo Elementary         57/65029-00-008         01/06/22         \$         1,300,812         \$           South Pasadena Unified         Los Angeles         Marengo Elementary         57/64980-0-022         01/07/22         \$         2,263,976         \$           Lodi Unified         S							
Los Angeles         Los Angeles         Los Angeles         Los Angeles         Los Angeles         Polytechnic High         57/64733-38-024         12/23/21         \$ 18,394,736         \$           Hanford Joint Union High         Kings         Hanford West High         57/63925-00-006         01/03/22         \$ 6,324,560         \$           Cloverdale Unified         Sonoma         Jefferson Elementary         57/70656-00-004         01/03/22         \$ 226,175         \$ 150           San Juan Unified         Soaramento         Dyer-Kelly Elementary         57/65029-00-007         01/06/22         \$ 2,037,319         \$           South Pasadena Unified         Los Angeles         Monterey Hills Elementary         57/65029-00-008         01/06/22         \$ 2,063,971         \$           South Pasadena Unified         Los Angeles         Monterey Hills Elementary         57/65029-00-009         01/06/22         \$ 2,764,964         \$           South Pasadena Unified         Los Angeles         Santa Monica-Malibu Unified         Los Angeles         Santa Monica High         57/64980-00-024         01/07/22         \$ 2,263,976         \$           Lodi Unified         Los Angeles         Marengo Elementary         57/64980-00-025         01/10/22         \$ 2,21,701,506         \$           Santa Monica-Malibu Unified							
Hanford Joint Union High         Kings         Hanford West High         57/63925-00-006         01/03/22         \$         6,324,560         \$           Hanford Joint Union High         Kings         Hanford High         57/63925-00-007         01/03/22         \$         9,031,588         \$           Cloverdale Unified         Sonoma         Jefferson Elementary         57/70656-00-004         01/03/22         \$         226,175         \$         150           South Pasadena Unified         Los Angeles         Arroyo Vista Elementary         57/65029-00-007         01/04/22         \$         2,639,171         \$           South Pasadena Unified         Los Angeles         Monterey Hills Elementary         57/65029-00-007         01/06/22         \$         2,764,964         \$           South Pasadena Unified         Los Angeles         Marengo Elementary         57/65029-00-009         01/06/22         \$         2,764,964         \$           South Pasadena Unified         Los Angeles         Marengo Elementary         57/64980-00-024         01/07/22         \$         2,263,976         \$           Lodi Unified         San Jaaquin         Lodi High         57/64980-00-026         01/10/22         \$         1,270,1566         \$           Santa Monica-Malibu Unified         Los							
Hanford Joint Union High         Kings         Hanford High         57/63925-00-007         01/03/22         \$ 9,031,588         \$           Cloverdale Unified         Sonoma         Jefferson Elementary         57/70656-00-004         01/03/22         \$ 226,175         \$ 150           San Juan Unified         Sacramento         Dyer-Kelly Elementary         57/67447-00-075         01/04/22         \$ 2,639,171         \$           South Pasadena Unified         Los Angeles         Arroyo Vista Elementary         57/65029-00-007         01/06/22         \$ 2,764,964         \$           South Pasadena Unified         Los Angeles         Monterey Hills Elementary         57/65029-00-009         01/06/22         \$ 2,764,964         \$           South Pasadena Unified         Los Angeles         Marengo Elementary         57/65029-00-009         01/06/22         \$ 1,300,812         \$           Santa Monica-Malibu Unified         Los Angeles         Santa Monica High         57/64980-00-025         01/07/22         \$ 2,263,976         \$           Santa Monica-Malibu Unified         Los Angeles         Malibu Elementary         57/64980-00-025         01/07/22         \$ 2,263,945         \$           Santa Monica-Malibu Unified         Los Angeles         Roosevelt Elementary         57/64980-00-026         01/10/22         \$ 2							
Cloverdale Unified         Sonoma         Jefferson Elementary         57/70656-00-004         01/03/22         \$ 226,175         \$ 150           San Juan Unified         Sacramento         Dyer-Kelly Elementary         57/67447-00-075         01/04/22         \$ 2,639,171         \$           South Pasadena Unified         Los Angeles         Arroyo Vista Elementary         57/65029-00-007         01/06/22         \$ 2,074,964         \$           South Pasadena Unified         Los Angeles         Marengo Elementary         57/65029-00-009         01/06/22         \$ 1,300,812         \$           Santa Monica-Malibu Unified         Los Angeles         Santa Monica High         57/65029-00-009         01/07/22         \$ 2,263,976         \$           Lodi Unified         Los Angeles         Santa Monica High         57/64980-00-024         01/07/22         \$ 2,263,976         \$           Lodi Unified         Los Angeles         Marengo Elementary         57/64980-00-025         01/10/22         \$ 2,263,976         \$           Santa Monica-Malibu Unified         Los Angeles         Malbu Elementary         57/64980-00-025         01/10/22         \$ 2,263,045         \$           Santa Monica-Malibu Unified         Los Angeles         Rosevelt Elementary         57/67447-00-076         01/10/22         \$ 2,510,040							
San Juan Unified         Sacramento         Dyer-Kelly Elementary         57/67447-00-075         01/04/22         \$ 2,639,171         \$           South Pasadena Unified         Los Angeles         Arroyo Vista Elementary         57/65029-00-007         01/06/22         \$ 2,037,319         \$           South Pasadena Unified         Los Angeles         Montery Hills Elementary         57/65029-00-008         01/06/22         \$ 2,764,964         \$           South Pasadena Unified         Los Angeles         Marengo Elementary         57/65029-00-009         01/06/22         \$ 1,300,812         \$           Santa Monica-Malibu Unified         Los Angeles         Santa Monica High         57/64980-00-024         01/07/22         \$ 2,263,976         \$           Lodi Unified         San Joaquin         Lodi High         57/64980-00-025         01/10/22         \$ 2,211,730         \$           Santa Monica-Malibu Unified         Los Angeles         Malibu Elementary         57/64980-00-026         01/10/22         \$ 211,730         \$           Santa Monica-Malibu Unified         Los Angeles         Rosevelt Elementary         57/64980-00-026         01/10/22         \$ 2,11,730         \$           San Juan Unified         Solano         Willis Jepson Middle         57/70573-00-018         01/12/22         \$ 2,510,040							
South Pasadena Unified         Los Angeles         Arroyo Vista Elementary         57/65029-00-007         01/06/22         \$ 2,037,319         \$           South Pasadena Unified         Los Angeles         Monterey Hills Elementary         57/65029-00-008         01/06/22         \$ 2,764,964         \$           South Pasadena Unified         Los Angeles         Marengo Elementary         57/65029-00-009         01/06/22         \$ 1,300,812         \$           Santa Monica-Malibu Unified         Los Angeles         Santa Monica High         57/64980-00-024         01/07/22         \$ 2,263,976         \$           Lodi Unified         Santa Monica-Malibu Unified         Los Angeles         Santa Monica-High         57/64980-00-024         01/07/22         \$ 2,263,976         \$           Santa Monica-Malibu Unified         Los Angeles         Malibu Elementary         57/64980-00-026         01/10/22         \$ 2,263,976         \$           Santa Monica-Malibu Unified         Los Angeles         Malibu Elementary         57/64980-00-026         01/10/22         \$ 2,211,730         \$           Santa Monica-Malibu Unified         Los Angeles         Roosevelt Elementary         57/64980-00-026         01/10/22         \$ 2,53,045         \$           San Juan Unified         Solano         Willis Jepson Middle         57/70573-00-018							
South Pasadena UnifiedLos AngelesMonterey Hills Elementary57/65029-00-00801/06/22\$2,764,964\$South Pasadena UnifiedLos AngelesMarengo Elementary57/65029-00-00901/06/22\$1,300,812\$Santa Monica-Malibu UnifiedLos AngelesSanta Monica High57/64980-00-02401/07/22\$2,263,976\$Lodi UnifiedSan JoaquinLodi High57/64980-00-02501/10/22\$12,701,506\$Santa Monica-Malibu UnifiedLos AngelesMalibu Elementary57/64980-00-02501/10/22\$211,730\$Santa Monica-Malibu UnifiedLos AngelesRoosevelt Elementary57/64980-00-02601/10/22\$253,045\$Santa Monica-Malibu UnifiedLos AngelesRoosevelt Elementary57/67447-00-07601/11/22\$1,718,782\$San Juan UnifiedSacramentoDel Campo High57/70573-00-01801/12/22\$2,510,040\$Vacaville UnifiedSolanoWillis Jepson Middle57/70573-00-01801/12/22\$2,500,719\$Lucia Mar UnifiedSan Luis ObispoDana Elementary57/68478-00-00201/14/22\$5,087,190\$San FranciscoMarina Middle57/70256-00-03401/14/22\$5,041,833\$Mendocino UnifiedMendocinoMendocinoMendocino57/61259-00-07201/20/22\$1,822,028\$Oakland UnifiedAlamedaFremont High57/61259-00-0720							
South Pasadena UnifiedLos AngelesMarengo Elementary57/65029-00-00901/06/22\$1,300,812\$Santa Monica-Malibu UnifiedLos AngelesSanta Monica High57/64980-00-02401/07/22\$2,263,976\$Lodi UnifiedSan JoaquinLodi High57/64980-00-02501/07/22\$12,701,506\$Santa Monica-Malibu UnifiedLos AngelesMalibu Elementary57/64980-00-02501/10/22\$211,730\$Santa Monica-Malibu UnifiedLos AngelesRoosevelt Elementary57/64980-00-02601/10/22\$253,045\$Santa Monica-Malibu UnifiedLos AngelesRoosevelt Elementary57/64980-00-02601/11/22\$2,504,5\$Santa Monica-Malibu UnifiedSacramentoDel Campo High57/67447-00-07601/11/22\$1,718,782\$Vacaville UnifiedSolanoWillis Jepson Middle57/70573-00-01801/12/22\$2,504,040\$Lucia Mar UnifiedSan Luis ObispoDana Elementary57/684759-00-02001/13/22\$5,087,190\$San Francisco UnifiedSan FranciscoMarina Middle57/70526-00-03401/14/22\$5,041,833\$Mendocino UnifiedMendocinoMendocino High57/65581-00-00701/19/22\$1,822,028\$Oakland UnifiedAlamedaFremont High57/69468-00-01701/20/22\$1,3081,284\$Fremont Union HighSanta ClaraCupertino High57/69468-00-							
Santa Monica-Malibu Unified         Los Angeles         Santa Monica High         57/64980-00-024         01/07/22         \$ 2,263,976         \$           Lodi Unified         San Joaquin         Lodi High         57/68585-00-020         01/07/22         \$ 12,701,506         \$           Santa Monica-Malibu Unified         Los Angeles         Malibu Elementary         57/64980-00-025         01/10/22         \$ 211,730         \$           Santa Monica-Malibu Unified         Los Angeles         Roosevelt Elementary         57/64980-00-026         01/10/22         \$ 253,045         \$           Santa Monica-Malibu Unified         Los Angeles         Roosevelt Elementary         57/64980-00-026         01/10/22         \$ 2,510,045         \$           San Juan Unified         Sacramento         Del Campo High         57/70573-00-018         01/12/22         \$ 2,510,040         \$           Lucia Mar Unified         San Luis Obispo         Dana Elementary         57/68759-00-020         01/13/22         \$ 1,545,027         \$           San Francisco Unified         San Francisco         Marina Middle         57/70256-00-034         01/14/22         \$ 5,087,190         \$           Visalia Unified         Tulare         Green Acres Middle         57/72256-00-034         01/18/22         \$ 5,041,833         \$ </td <td></td> <td></td> <td></td> <td></td> <td></td> <td></td> <td></td>							
Lodi Unified         San Joaquin         Lodi High         57/68585-00-020         01/07/22         \$ 12,701,506         \$           Santa Monica-Malibu Unified         Los Angeles         Malibu Elementary         57/64980-00-025         01/10/22         \$ 211,730         \$           Santa Monica-Malibu Unified         Los Angeles         Roosevelt Elementary         57/64980-00-026         01/10/22         \$ 253,045         \$           San Juan Unified         Sacramento         Del Campo High         57/67447-00-076         01/11/22         \$ 1,718,782         \$           Vacaville Unified         Solano         Willis Jepson Middle         57/70573-00-018         01/12/22         \$ 2,510,040         \$           Lucia Mar Unified         San Luis Obispo         Dana Elementary         57/68759-00-020         01/13/22         \$ 1,545,027         \$           San Francisco Unified         San Francisco         Marina Middle         57/72256-00-034         01/14/22         \$ 5,087,190         \$           Visalia Unified         Tulare         Green Acres Middle         57/65581-00-007         01/19/22         \$ 1,822,028         \$           Oakland Unified         Mendocino         Mendocino High         57/61259-00-072         01/20/22         \$ 1,8081,284         \$           Oaklan							
Santa Monica-Malibu Unified         Los Angeles         Malibu Elementary         57/64980-00-025         01/10/22         \$ 211,730         \$           Santa Monica-Malibu Unified         Los Angeles         Roosevelt Elementary         57/64980-00-026         01/10/22         \$ 253,045         \$           San Juan Unified         Sacramento         Del Campo High         57/67447-00-076         01/11/22         \$ 1,718,782         \$           Vacaville Unified         Solano         Willis Jepson Middle         57/70573-00-018         01/12/22         \$ 2,510,040         \$           Lucia Mar Unified         San Luis Obispo         Dana Elementary         57/68759-00-020         01/13/22         \$ 1,545,027         \$           San Francisco Unified         San Francisco         Marina Middle         57/702256-00-034         01/14/22         \$ 5,087,190         \$           Visalia Unified         Tulare         Green Acres Middle         57/65581-00-007         01/19/22         \$ 1,822,028         \$           Oakland Unified         Mendocino         Mendocino High         57/61259-00-072         01/20/22         \$ 13,081,284         \$           Oakland Unified         Alameda         Fremont High         57/69468-00-017         01/25/22         \$ 2,883,779         \$							
Santa Monica-Malibu Unified         Los Angeles         Roosevelt Elementary         57/64980-00-026         01/10/22         \$ 253,045         \$           San Juan Unified         Sacramento         Del Campo High         57/67447-00-076         01/11/22         \$ 1,718,782         \$           Vacaville Unified         Solano         Willis Jepson Middle         57/70573-00-018         01/12/22         \$ 2,510,040         \$           Lucia Mar Unified         San Luis Obispo         Dana Elementary         57/68759-00-020         01/13/22         \$ 1,545,027         \$           San Francisco Unified         San Francisco         Marina Middle         57/72256-00-034         01/18/22         \$ 5,087,190         \$           Visalia Unified         Tulare         Green Acres Middle         57/65581-00-007         01/19/22         \$ 1,822,028         \$           Mendocino Unified         Mendocino         Mendocino High         57/61259-00-072         01/20/22         \$ 1,3081,284         \$           Oakland Unified         Alameda         Fremont High         57/69468-00-017         01/25/22         \$ 2,883,779         \$	Santa Monica-Malibu Unified						
San Juan Unified         Sacramento         Del Campo High         57/67447-00-076         01/11/22         \$ 1,718,782         \$           Vacaville Unified         Solano         Willis Jepson Middle         57/70573-00-018         01/12/22         \$ 2,510,040         \$           Lucia Mar Unified         San Luis Obispo         Dana Elementary         57/68759-00-020         01/13/22         \$ 1,545,027         \$           San Francisco Unified         San Francisco         Marina Middle         57/68478-79-006         01/14/22         \$ 5,087,190         \$           Visalia Unified         Tulare         Green Acres Middle         57/65581-00-034         01/18/22         \$ 5,041,833         \$           Mendocino Unified         Mendocino         Mendocino High         57/65581-00-007         01/19/22         \$ 1,822,028         \$           Oakland Unified         Alameda         Fremont High         57/69468-00-017         01/20/22         \$ 1,3081,284         \$           Fremont Union High         Santa Clara         Cupertino High         57/69468-00-017         01/25/22         \$ 2,883,779         \$						\$ 253.045	\$ -
Vacaville Unified         Solano         Willis Jepson Middle         57/70573-00-018         01/12/22         \$ 2,510,040         \$           Lucia Mar Unified         San Luis Obispo         Dana Elementary         57/68759-00-020         01/13/22         \$ 1,545,027         \$           San Francisco Unified         San Francisco         Marina Middle         57/68478-79-006         01/14/22         \$ 5,087,190         \$           Visalia Unified         Tulare         Green Acres Middle         57/72256-00-034         01/18/22         \$ 5,041,833         \$           Mendocino Unified         Mendocino         Mendocino High         57/65581-00-007         01/19/22         \$ 1,822,028         \$           Oakland Unified         Alameda         Fremont High         57/69468-00-017         01/20/22         \$ 1,3081,284         \$           Fremont Union High         Santa Clara         Cupertino High         57/69468-00-017         01/25/22         \$ 2,883,779         \$							
Lucia Mar Unified         San Luis Obispo         Dana Elementary         57/68759-00-020         01/13/22         \$ 1,545,027         \$           San Francisco Unified         San Francisco         Marina Middle         57/68478-79-006         01/14/22         \$ 5,087,190         \$           Visalia Unified         Tulare         Green Acres Middle         57/72256-00-034         01/18/22         \$ 5,041,833         \$           Mendocino Unified         Mendocino         Mendocino High         57/65581-00-007         01/19/22         \$ 1,822,028         \$           Oakland Unified         Alameda         Fremont High         57/61259-00-072         01/20/22         \$ 1,3081,284         \$           Fremont Union High         Santa Clara         Cupertino High         57/69468-00-017         01/25/22         \$ 2,883,779         \$							
San Francisco Unified         San Francisco         Marina Middle         57/68478-79-006         01/14/22         \$ 5,087,190         \$           Visalia Unified         Tulare         Green Acres Middle         57/72256-00-034         01/18/22         \$ 5,041,833         \$           Mendocino Unified         Mendocino         Mendocino High         57/65581-00-007         01/19/22         \$ 1,822,028         \$           Oakland Unified         Alameda         Fremont High         57/61259-00-072         01/20/22         \$ 13,081,284         \$           Fremont Union High         Santa Clara         Cupertino High         57/69468-00-017         01/25/22         \$ 2,883,779         \$							
Visalia Unified         Tulare         Green Acres Middle         57/72256-00-034         01/18/22         \$ 5,041,833         \$           Mendocino Unified         Mendocino         Mendocino High         57/65581-00-007         01/19/22         \$ 1,822,028         \$           Oakland Unified         Alameda         Fremont High         57/61259-00-072         01/20/22         \$ 13,081,284         \$           Fremont Union High         Santa Clara         Cupertino High         57/69468-00-017         01/25/22         \$ 2,883,779         \$							
Mendocino Unified         Mendocino         Mendocino High         57/65581-00-007         01/19/22         \$ 1,822,028         \$           Oakland Unified         Alameda         Fremont High         57/61259-00-072         01/20/22         \$ 13,081,284         \$           Fremont Union High         Santa Clara         Cupertino High         57/69468-00-017         01/25/22         \$ 2,883,779         \$							
Oakland Unified         Alameda         Fremont High         57/61259-00-072         01/20/22         \$ 13,081,284         \$           Fremont Union High         Santa Clara         Cupertino High         57/69468-00-017         01/25/22         \$ 2,883,779         \$							
Fremont Union High         Santa Clara         Cupertino High         57/69468-00-017         01/25/22         \$ 2,883,779         \$			· · · · · · · · · · · · · · · · · · ·				
	Fremont Union High	Santa Clara	Fremont High	57/69468-00-018	01/25/22		
Fremont Union High         Santa Clara         Monta Vista High         57/69468-00-019         01/25/22         \$ 824,211         \$							

						Estimated	
				50-04 Date	Estimated State	Financial	
District	County	Site Name	DSA Number	Received	Grant (a)	Hardship (b)	
Lucia Mar Unified	San Luis Obispo	Branch Elementary	57/68759-00-021	01/26/22	\$ 1,198,935		
Lucia Mar Unified	San Luis Obispo	Shell Beach Elementary	57/68759-00-022	01/26/22	\$ 1,267,161		
Shiloh Elementary	Stanislaus	Shiloh Elementary	57/71274-00-002	01/26/22	\$ 692,087		
San Ramon Valley Unified	Contra Costa	San Ramon Valley High	57/61804-00-046	01/31/22	\$ 13,278,135		
Santa Monica-Malibu Unified	Los Angeles	Will Rogers Elementary	57/64980-00-027	02/02/22	\$ 274,399		
Santa Monica-Malibu Unified	Los Angeles	John Adams Middle	57/64980-00-028	02/02/22	\$ 685,570		
Redlands Unified	San Bernardino	Lugonia Elementary	57/67843-00-017	02/02/22	\$ 402,314		
Redlands Unified	San Bernardino	Cope Middle	57/67843-00-018	02/02/22	\$ 1,076,784		
Redlands Unified	San Bernardino	Crafton Elementary	57/67843-00-019	02/02/22	\$ 508,135		
Redlands Unified	San Bernardino	Mentone Elementary	57/67843-00-020	02/02/22	\$ 1,361,431		
Pomona Unified	Los Angeles	Arroyo Elementary	57/64907-00-043	02/03/22	\$ 1,999,555		
Pacifica	San Mateo	Ocean Shore Elementary	57/68932-00-010	02/03/22	\$ 936,186		
Long Beach Unified	Los Angeles	Helen Keller Middle	57/64725-00-049	02/04/22	\$ 2,222,143		
Pomona Unified	Los Angeles	Ganesha High	57/64907-00-044	02/08/22	\$ 1,011,959		
Pomona Unified	Los Angeles	Garey High	57/64907-00-045	02/08/22	\$ 4,246,063		
Pomona Unified	Los Angeles	Alcott Elementary	57/64907-00-046	02/10/22	\$ 976,486		
Los Angeles Unified	Los Angeles	San Pedro Senior High	57/64733-20-023	02/11/22	\$ 21,899,618		
Paradise Unified	Butte	Pine Ridge Elementary	57/61531-00-008	02/14/22	\$ 1,269,481		
Paradise Unified	Butte	Paradise Intermediate	57/61531-00-009	02/14/22	\$ 1,382,107		
Desert Sands Unified	Riverside	James Madison Elementary	57/67058-00-025	02/15/22	\$ 2,709,586		
Pleasanton Unified	Alameda	Lydiksen Elementary	57/75101-00-019	02/15/22	\$ 973,948		
Pomona Unified	Los Angeles	Emerson Middle	57/64907-00-047	02/15/22	\$ 680,119		
Hesperia Unified	San Bernardino	Kingston Elementary	57/75044-00-003	02/15/22	\$ 810,533		
Hesperia Unified	San Bernardino	Hesperia High	57/75044-00-004	02/15/22	\$ 2,355,588		
Hesperia Unified	San Bernardino	Mesa Grande Elementary	57/75044-00-004	02/15/22	\$ 635,093		
Hesperia Unified	San Bernardino	Juniper Elementary	57/75044-00-006	02/15/22	\$ 614,040		
Hesperia Unified	San Bernardino	Hesperia Junior High	57/75044-00-007	02/15/22	\$ 1,168,650		
Monterey Peninsula Unified	Monterey	Central Coast High	57/66092-00-041	02/17/22	\$ 1,149,664		
Anaheim Union High	Orange	Ball Junior High	57/66431-04-001	02/17/22	\$ 1,448,209		
Los Angeles Unified	Los Angeles	McKinley Avenue Elementary	57/64733-00-738	02/15/22	\$ 4,349,403		
San Rafael City Elementary	Marin	Bahia Vista Elementary	57/65458-00-017	02/22/22	\$ 880,472		
Val Verde Unified	Riverside	Rancho Verde High	57/75242-00-012	02/23/22	\$ 1,902,897		
Tipton Elementary	Tulare	Tipton Elementary	57/72215-00-002	02/24/22	\$ 5,614,678		
San Luis Coastal Unified	San Luis Obispo	C L Smith Elementary	57/68809-00-030	03/01/22	\$ 678,485		
San Luis Coastal Unified	San Luis Obispo	Morro Bay High	57/68809-00-031	03/01/22	\$ 885,342		
Redwood City Elementary	San Mateo	Roy Cloud Elementary	57/69005-00-017	03/03/22	\$ 3,943,536		
Morgan Hill Unified	Santa Clara	Jackson Academy of Music and Math (JAMM)	57/69583-00-016	03/03/22	\$ 3,815,943		
Santa Ana Unified	Orange	Raymond A. Villa Fundamental Intermediate	57/66670-00-066	03/04/22	\$ 9,953,855		
Los Angeles Unified	Los Angeles	Sixth Avenue Elementary	57/64733-00-739	03/02/22	\$ 3,138,562		
Los Angeles Unified	Los Angeles	Grover Cleveland Charter High	57/64733-41-008	03/02/22	\$ 24,548,061		
Chaffey Joint Union High	San Bernardino	Rancho Cucamonga High	57/67652-00-008	03/10/22	\$ 10,643,989		
Desert Sands Unified	Riverside	Harry S. Truman Elementary	57/67058-00-026	03/10/22	\$ 4,124,664		
Los Nietos	Los Angeles	Rancho Santa Gertrudes Elementary	57/64758-00-010	03/11/22	\$ 1,901,647		

						Estimated
				50-04 Date	Estimated State	Financial
District	County	Site Name	DSA Number	Received	Grant (a)	Hardship (b)
Corona-Norco Unified	Riverside	George Washington Elementary	57/67033-00-024	03/15/22	\$ 3,081,248	
Natomas Unified	Sacramento	Natomas High	57/75283-00-008	03/15/22	\$ 2,785,949	\$ -
Pacifica	San Mateo	Ortega Elementary	57/68932-00-011	03/15/22	\$ 711,463	\$ -
Newport-Mesa Unified	Orange	Estancia High	57/66597-00-055	03/17/22	\$ 971,307	
Fresno Unified	Fresno	Jackson Elementary	57/62166-00-146	03/18/22	\$ 2,662,218	\$ -
Walnut Valley Unified	Los Angeles	Diamond Bar High	57/73460-00-015	03/25/22	\$ 12,510,472	\$ -
Anaheim Union High	Orange	Sycamore Junior High	57/66431-01-001	03/28/22	\$ 7,672,618	\$ -
Anaheim Union High	Orange	Magnolia High	57/66431-05-001	04/01/22	\$ 4,943,593	\$ -
Downey Unified	Los Angeles	Old River Elementary	57/64451-00-034	04/01/22	\$ 467,316	\$ -
Lowell Joint	Los Angeles	Meadow Green Elementary	57/64766-00-005	04/04/22	\$ 4,454,043	\$ -
Irvine Unified	Orange	Canyon View Elementary	57/73650-00-038	04/04/22	\$ 919,860	\$ -
Redding Elementary	Shasta	Bonny View Elementary	57/70110-00-010	04/06/22	\$ 1,689,660	\$ -
Marysville Joint Unified	Yuba	Arboga Elementary	57/72736-00-018	04/07/22	\$ 3,148,614	\$ -
Brawley Elementary	Imperial	Barbara Worth Junior High	57/63073-00-009	04/08/22	\$ 709,172	\$ 472,781
Brawley Elementary	Imperial	Miguel Hidalgo Elementary	57/63073-00-010	04/08/22	\$ 1,947,050	\$ 1,298,033
Brawley Elementary	Imperial	Phil D Swing Elementary	57/63073-00-011	04/08/22	\$ 128,779	
Brawley Elementary	Imperial	Myron D Witter Elementary	57/63073-00-012	04/08/22	\$ 387,465	\$ 258,310
Brawley Elementary	Imperial			\$ 885,734		
Napa Valley Unified	Napa			\$ 991,174	\$ -	
Napa Valley Unified	Napa			\$ 828,732	\$ -	
Napa Valley Unified	Napa	Alta Heights Elementary	57/66266-00-035	04/08/22	\$ 1,211,201	\$ -
Konocti Unified	Lake	Lower Lake High	57/64022-00-016	04/11/22	\$ 651,016	\$ -
Konocti Unified	Lake	Lower Lake High	57/64022-00-017	04/11/22	\$ 1,478,323	\$ -
Lucia Mar Unified	San Luis Obispo	Grover Heights Elementary	57/68759-00-023	04/11/22	\$ 2,512,552	\$ -
Fremont Unified	Alameda	G. M. Walters Middle	57/61176-00-056	04/12/22	\$ 2,067,993	\$ -
San Lorenzo Unified	Alameda	Lorenzo Manor Elementary	57/61309-00-019	04/12/22	\$ 725,024	\$ -
Natomas Unified	Sacramento	Natomas Pacific Pathways Prep Elementary	57/75283-00-009	04/13/22	\$ 1,371,220	\$ -
Anaheim Union High	Orange	Anaheim High	57/66431-01-002	04/14/22	\$ 976,302	\$ -
Anaheim Union High	Orange	Ball Junior High	57/66431-04-002	04/14/22	\$ 1,180,348	\$-
South Pasadena Unified	Los Angeles	South Pasadena Middle	57/65029-00-010	04/19/22	\$ 1,380,396	\$-
Chino Valley Unified	San Bernardino	Eagle Canyon Elementary	57/67678-00-036	04/25/22	\$ 3,570,964	\$-
Del Norte County Unified	Del Norte	Del Norte High	57/61820-00-018	04/26/22	\$ 5,094,741	\$-
Redwood City Elementary	San Mateo	Garfield Elementary	57/69005-00-018	04/26/22	\$ 2,259,978	\$-
Redwood City Elementary	San Mateo	Hoover Elementary	57/69005-00-019	04/26/22	\$ 5,111,654	\$ -
Paradise Unified	Butte			\$ 1,362,022	\$ -	
Los Angeles Unified	Los Angeles	North Hollywood Senior High	57/64733-22-015	04/27/22	\$ 37,353,240	\$-
Pacifica	San Mateo	Vallemar Elementary	57/68932-00-012	04/29/22	\$ 623,940	\$ -
Pacifica	San Mateo	Sunset Ridge Elementary	57/68932-00-013	04/29/22	\$ 250,808	\$ -
Pacifica	San Mateo	Ingrid B. Lacy Middle	57/68932-00-014	04/29/22	\$ 342,573	\$ -
Castaic Union	Los Angeles	Live Oak Elementary	57/64345-00-001	05/02/22	\$ 3,406,493	
Pacifica	San Mateo	Cabrillo Elementary	57/68932-00-015	05/06/22	\$ 834,020	
Vallejo City Unified	Solano	Loma Vista Elementary	57/70581-00-023	05/06/22	\$ 366,250	
San Leandro Unified	Alameda	Roosevelt Elementary	57/61291-00-026	05/09/22	\$ 689,795	

						Estimated
				50-04 Date	Estimated State	Financial
District	County	Site Name	DSA Number	Received	Grant (a)	Hardship (b)
Capistrano Unified	Orange	Tesoro High	57/66464-00-022	01/22/19	\$ 1,938,922	\$ -
Robla Elementary	Sacramento	Robla Elementary	57/67421-00-004	05/13/22	\$ 1,035,307	
Robla Elementary	Sacramento	Glenwood Elementary	57/67421-00-005	05/13/22	\$ 2,218,515	
Robla Elementary	Sacramento	Bell Avenue Elementary         57/67421-00-006         05/13/22         \$ 1,183,208				
Pittsburg Unified	Contra Costa	Los Medanos Elementary         57/61788-00-013         05/16/22         \$ 2,143,377				
San Bernardino City Unified	San Bernardino	Oehl Elementary	57/67876-00-120	05/16/22	\$ 628,688	
San Bernardino City Unified	San Bernardino	San Bernardino High	57/67876-00-121	05/16/22	\$ 5,335,031	
Napa Valley Unified	Napa	Shearer Elementary	57/66266-00-036	05/17/22	\$ 810,849	
San Juan Unified	Sacramento	Mira Loma High	57/67447-00-077	05/17/22	\$ 7,352,094	\$ -
Butteville Union Elementary	Siskiyou	Butteville Elementary	57/70201-00-003	05/17/22	\$ 2,404,047	
Santa Barbara Unified	Santa Barbara	Adams Elementary	57/76786-00-019	05/17/22	\$ 200,982	
Galt Joint Union Elementary	Sacramento	River Oaks Elementary	57/67348-00-005	05/26/22	\$ 1,503,956	
Oak Valley Union Elementary	Tulare	Oak Valley Elementary	57/72017-00-003	05/26/22	\$ 4,062,347	\$ -
Fallbrook Union High	San Diego	Fallbrook High	57/68122-00-002	06/07/22	\$ 8,496,541	\$ -
Desert Sands Unified	Riverside	James Earl Carter Elementary	57/67058-00-027	06/09/22	\$ 3,563,958	\$ -
Manteca Unified	San Joaquin	French Camp Elementary	57/68593-00-016	06/12/22	\$ 4,638,120	
Napa Valley Unified	Napa	Vintage High	57/66266-00-037	06/13/22	\$ 915,716	\$-
Napa Valley Unified	Napa	Napa High	57/66266-00-038	06/13/22	\$ 865,309	
Oxnard	Ventura	Emilie Ritchen Elementary	57/72538-00-032	06/13/22	\$ 4,841,293	
Oxnard	Ventura	Christa McAuliffe Elementary	57/72538-00-033	06/13/22	\$ 5,265,275	
Napa Valley Unified	Napa	Bel Aire Park Elementary	57/66266-00-039	06/16/22	\$ 1,753,543	
Napa Valley Unified	Napa	Northwood Elementary	57/66266-00-040	06/16/22	\$ 1,336,277	
Napa Valley Unified	Napa	Napa Valley Language Academy	57/66266-00-041	06/16/22	\$ 807,786	
Napa Valley Unified	Napa	Donaldson Way Elementary	57/66266-00-042	06/16/22	\$ 1,439,884	
Washington Unified	Yolo	Westmore Oaks Elementary	57/72694-00-020	06/17/22	\$ 1,414,493	
Long Beach Unified	Los Angeles	Twain Elementary	57/64725-00-050	06/21/22	\$ 7,379,385	\$ -
Firebaugh-Las Deltas Unified	Fresno	Hazel M. Bailey Primary	57/73809-00-007	06/22/22	\$ 2,665,139	
Long Beach Unified	Los Angeles	Holmes Elementary	57/64725-00-051	06/30/22	\$ 5,242,796	
Napa Valley Unified	Napa	Shearer Elementary	57/66266-00-043	07/06/22	\$ 825,985	
Fresno Unified	Fresno	McLane High	57/62166-00-147	07/07/22	\$ 1,973,319	
Fresno Unified	Fresno	Roosevelt High	57/62166-00-148	07/07/22	\$ 4,761,015	
Folsom-Cordova Unified	Sacramento	Natoma Station Elementary	57/67330-21-008	07/08/22	\$ 2,887,576	
Anaheim Union High	Orange	Magnolia High	57/66431-05-002	07/15/22	\$ 1,175,602	
La Canada Unified	Los Angeles	Palm Crest Elementary	57/64659-00-009	07/18/22	\$ 1,690,836	
Temecula Valley Unified	Riverside	Vintage Hills Elementary	57/75192-00-020	07/18/22	\$ 4,976,650	
Pomona Unified	Los Angeles	Allison Elementary	57/64907-00-048	07/19/22	\$ 699,903	
Capistrano Unified	Orange	Tesoro High	57/66464-00-026	07/19/22	\$ 1,827,518	
Pomona Unified	Los Angeles	Harrison Elementary	57/64907-00-049	07/20/22	\$ 1,021,809	
Napa County Office of Education	Napa	Napa County Community	57/10280-00-001	07/26/22	\$ 1,522,528	
Los Angeles Unified	Los Angeles	Ninety-Second Street Elementary	57/64733-00-741	07/27/22	\$ 6,510,147	
San Juan Unified	Sacramento	San Juan High	57/67447-00-078	07/27/22	\$ 4,489,464	
Yuba County Office of Education	Yuba	Spring Valley School	57/10587-00-004	07/28/22	\$ 702,116	
Waterford Unified	Stanislaus	Waterford Junior High	57/75572-00-005	07/28/22	\$ 1,964,525	

						Estimated
				50-04 Date	Estimated State	Financial
District	County	Site Name	DSA Number	Received	Grant (a)	Hardship (b)
Waterford Unified	Stanislaus	Richard M. Moon Primary	57/75572-00-006	07/28/22	\$ 3,469,242	
Greenfield Union	Kern	Fairview Elementary	57/63503-00-011	07/29/22	\$ 4,546,409	
Mountain View Whisman	Santa Clara	Amy Imai Elementary	57/69591-00-006	08/01/22	\$ 1,933,212	
Mountain View Whisman	Santa Clara	Edith Landels Elementary	57/69591-00-007	08/01/22	\$ 2,042,065	\$ -
Mountain View Whisman	Santa Clara	Isaac Newton Graham Middle	57/69591-00-008	08/01/22	\$ 3,546,225	\$ -
Mountain View Whisman	Santa Clara	Benjamin Bubb Elementary	57/69591-00-009	08/01/22	\$ 2,494,672	\$ -
Mountain View-Los Altos Union High	Santa Clara	Mountain View High	57/69609-00-007	08/03/22	\$ 1,952,607	
Hanford Elementary	Kings	Lee Richmond Elementary	57/63917-00-011	08/05/22	\$ 620,015	\$ -
Hanford Elementary	Kings	Roosevelt Elementary	57/63917-00-012	08/05/22	\$ 1,227,752	
San Benito High	San Benito	San Benito High	57/67538-00-007	08/09/22	\$ 1,489,873	
San Benito High	San Benito	San Benito High	57/67538-00-008	08/09/22	\$ 6,029,189	
San Benito High	San Benito	San Benito High	57/67538-00-009	08/10/22	\$ 1,148,465	
Waukena Joint Union Elementary	Tulare	Waukena Joint Union Elementary	57/72264-00-001	08/10/22	\$ 2,496,045	
Lammersville Joint Unified	San Joaquin	Lammersville Elementary	57/76760-00-002	08/10/22	\$ 2,363,198	
Imperial County Office of Education	Imperial	Imperial Valley Center	57/10132-00-002	08/11/22	\$ 4,543,368	
Pomona Unified	Los Angeles	Golden Springs Elementary	57/64907-00-050	08/11/22	\$ 973,417	
Santa Barbara Unified	Santa Barbara	Harding University Partnership	57/76786-00-020	08/11/22	\$ 1,721,568	
Anaheim Union High	Orange	Anaheim High	57/66431-01-003	08/15/22	\$ 937,125	
Yuba County Office of Education	Yuba	Agnes Weber Meade (Sdl)	57/10587-00-001	08/16/22	\$ 1,065,828	
Vacaville Unified	Los Angeles	Buckingham Collegiate Charter Academy	57/70573-00-019	08/16/22	\$ 3,058,512	
Alhambra Unified	Los Angeles	Marguerita Elementary	57/75713-00-030	08/16/22	\$ 4,081,175	
Alhambra Unified	Los Angeles	Monterey Highlands Elementary	57/75713-00-031	08/16/22	\$ 3,341,620	
Alhambra Unified	Los Angeles	Brightwood Elementary	57/75713-00-032	08/16/22	\$ 4,689,655	
Alhambra Unified	Los Angeles	Emery Park Elementary	57/75713-00-033	08/16/22	\$ 1,280,632	
Riverdale Joint Unified	Fresno	Fipps Primary	57/75408-00-007	08/17/22	\$ 974,694	
Riverdale Joint Unified	Fresno	Riverdale Elementary	57/75408-00-008	08/17/22	\$ 1,269,522	
Riverdale Joint Unified	Fresno	Riverdale High	57/75408-00-009	08/17/22	\$ 230,325	
San Luis Coastal Unified	San Luis Obispo	San Luis Obispo High	57/68809-00-032	08/18/22	\$ 2,952,034	
Windsor Unified	Sonoma	Cali Calmecac Language Academy	57/75358-00-006	08/24/22	\$ 2,514,317	
Visalia Unified	Tulare	La Joya Middle	57/72256-00-035	08/25/22	\$ 4,459,387	
Hayward Unified	Alameda	Winton Middle	57/61192-00-006	08/29/22	\$ 3,817,884	
Del Norte County Unified	Del Norte	Redwood Elementary	57/61820-00-019	08/31/22	\$ 954,538	
Del Norte County Unified	Del Norte	Smith River Elementary	57/61820-00-020	08/31/22	\$ 707,717	
San Mateo Union High	San Mateo	San Mateo High	57/69047-00-007	08/31/22	\$ 1,722,665	
San Mateo Union High	San Mateo	Capuchino High	57/69047-00-008	08/31/22	\$ 1,825,976	
San Mateo Union High	San Mateo	Mills High	57/69047-00-009	09/01/22	\$ 865,538	
San Mateo Union High	San Mateo	Burlingame High	57/69047-00-010	09/01/22	\$ 4,655,344	
San Mateo Union High	San Mateo	Hillsdale High	57/69047-00-011	09/01/22	\$ 5,337,097	
San Mateo Union High	San Mateo	Aragon High	57/69047-00-012	09/01/22	\$ 3,113,529	
Redding Elementary	Shasta	Juniper Elementary	57/70110-00-011	09/01/22	\$ 1,275,879	
Visalia Unified	Tulare	Redwood High	57/72256-00-036	09/07/22	\$ 8,601,516	
Vista Unified	San Diego	Rancho Buena Vista High	57/68452-00-013	09/09/22	\$ 1,462,014	
Vista Unified	San Diego	Vista Academy of Visual and Performing Arts	57/68452-00-013	09/09/22	\$ 693,680	
	Loan Diego	Trista Adademy of visual and Fenoming Alts	01/00402-00-014	03/03/22	ψ 095,000	Ψ -

						Estimated
				50-04 Date	Estimated State	Financial
District	County	Site Name	DSA Number	Received	Grant (a)	Hardship (b)
Vista Unified	San Diego	Vista Magnet Middle School of Technology, Sciend		09/09/22	\$ 1,253,731	
Redding Elementary	Shasta	Turtle Bay	57/70110-00-012	09/09/22	\$ 1,467,178	
Visalia Unified	Tulare	Valley Oak Middle	57/72256-00-037	09/13/22	\$ 2,894,248	
Long Beach Unified	Los Angeles	Burcham Elementary	57/64725-00-052	09/20/22	\$ 6,470,500	
Long Beach Unified	Los Angeles	Burcham Elementary	57/64725-00-053	09/20/22	\$ 7,193,025	\$ -
Long Beach Unified	Los Angeles	Bryant Elementary	57/64725-00-054	09/20/22	\$ 4,721,657	\$ -
Lucia Mar Unified	San Luis Obispo	Arroyo Grande High	57/68759-00-024	09/20/22	\$ 5,001,927	
San Juan Unified	Sacramento	Del Paso Manor Elementary	57/67447-00-079	09/21/22	\$ 662,218	
Colton Joint Unified	San Bernardino	Terrace Hills Middle	57/67686-00-027	09/22/22	\$ 952,923	
Snowline Joint Unified	San Bernardino	Baldy Mesa Elementary	57/73957-00-003	09/23/22	\$ 5,059,475	\$ -
Snowline Joint Unified	San Bernardino	Chaparral High	57/73957-00-004	09/23/22	\$ 2,121,725	
Lucia Mar Unified	San Luis Obispo	Fairgrove Elementary	57/68759-00-025	09/29/22	\$ 1,496,985	
Vallejo City Unified	Solano	Jesse M. Bethel High	57/70581-00-024	09/29/22	\$ 2,775,937	
Los Angeles Unified	Los Angeles	One Hundred Fifty-Third Street	57/64733-00-743	10/05/22	\$ 578,191	\$ -
Ocean View	Orange	Star View Elementary	57/66613-00-025	10/07/22	\$ 858,917	
Castro Valley Unified	Alameda	Chabot Elementary	57/61150-00-032	10/10/22	\$ 510,060	
San Juan Unified	Sacramento	Greer Elementary	57/67447-00-080	10/10/22	\$ 474,022	
Castro Valley Unified	Alameda	Independent Elementary	57/61150-00-033	10/13/22	\$ 2,053,061	
East Side Union High	Santa Clara	Independence High	57/69427-00-042	10/14/22	\$ 1,129,027	
San Juan Unified	Sacramento	Lichen K-8	57/67447-00-081	10/17/22	\$ 2,127,194	
Los Angeles Unified	Los Angeles	Garvanza Elementary	57/64733-00-744	10/18/22	\$ 2,019,801	
Capistrano Unified	Orange	Aliso Niguel High	57/66464-00-027	10/18/22	\$ 1,874,147	
Natomas Unified	Sacramento	American Lakes	57/75283-00-010	10/18/22	\$ 3,340,838	
San Diego Unified	San Diego	Balboa Elementary	57/68338-00-273	10/19/22	\$ 9,474,093	
Val Verde Unified	Riverside	Vista Verde Middle	57/75242-00-013	10/19/22	\$ 549,789	
Los Angeles Unified	Los Angeles	Aragon Avenue Elementary	57/64733-00-745	10/20/22	\$ 3,468,406	
Los Angeles Unified	Los Angeles	Belvedere Middle	57/64733-09-012	10/20/22	\$ 8,317,822	
Los Angeles Unified	Los Angeles	Thomas Jefferson Senior High	57/64733-13-011	10/20/22	\$ 26,205,856	
Castro Valley Unified	Alameda	Castro Valley Elementary	57/61150-00-034	10/25/22	\$ 889,525	
Castro Valley Unified	Alameda	Marshall Elementary	57/61150-00-035	10/25/22	\$ 1,000,074	
Castro Valley Unified	Alameda	Stanton Elementary	57/61150-00-036	10/25/22	\$ 1,006,248	
Castro Valley Unified	Alameda	Proctor Elementary	57/61150-00-037	10/25/22	\$ 1,517,774	
Monterey Peninsula Unified	Monterey	Martin Luther King	57/66092-00-043	10/25/22	\$ 329,990	
Pomona Unified	Los Angeles	Simons Middle	57/64907-00-051	10/26/22	\$ 2,993,985	
Pittsburg Unified	Contra Costa	Parkside Elementary	57/61788-00-014	10/27/22	\$ 139,907	
Los Angeles Unified	Los Angeles	Second Street Elementary	57/64733-00-746	11/03/22	\$ 3,357,743	
San Dieguito Union High	San Diego	Diegueno Middle	57/68346-00-010	11/04/22	\$ 6,378,380	
Los Angeles Unified	Los Angeles	Belvedere Middle	57/64733-09-013	11/07/22	\$ 8,317,822	
Los Angeles Unified	Los Angeles	Daniel Webster Middle	57/64733-24-009	11/07/22	\$ 2,502,777	
Los Angeles Unified	Los Angeles	Twenty-Fourth Street Elementary	57/64733-00-747	11/09/22	\$ 3,530,518	
Ocean View	Orange	Vista View Middle	57/66613-00-026	11/09/22	\$ 834,256	
Nevada Joint Union High	Nevada	Bear River High	57/66357-00-015	11/11/22	\$ 4,199,229	
Los Angeles Unified	Los Angeles	Castelar Street Elementary	57/64733-00-748	11/15/22	\$ 2,108,585	

						Estimated
				50-04 Date	Estimated State	Financial
District	County	Site Name	DSA Number	Received	Grant (a)	Hardship (b)
Morongo Unified	San Bernardino	Twentynine Palms High	57/67777-00-010	11/17/22	\$ 2,382,390	
Chula Vista Elementary	San Diego	Feaster (Mae L.) Charter	57/68023-00-020	11/17/22	\$ 5,419,613	
Benicia Unified	Solano	Benicia High	57/70524-00-018	11/18/22	\$ 2,930,340	
Benicia Unified	Solano	Matthew Turner Elementary	57/70524-00-019	11/18/22	\$ 1,143,890	\$ -
Lamont Elementary	Kern	Alicante Avenue Elementary	57/63560-00-005	11/21/22	\$ 1,331,109	\$ -
Lamont Elementary	Kern	Lamont Elementary	57/63560-00-006	11/21/22	\$ 2,852,292	
Ocean View	Orange	Marine View Middle	57/66613-00-027	11/21/22	\$ 767,590	
Los Angeles Unified	Los Angeles	James Madison Middle	57/64733-00-749	11/22/22	\$ 2,451,838	\$ -
Los Angeles Unified	Los Angeles	Ambler Avenue Elementary	57/64733-00-750	11/22/22	\$ 1,158,703	\$ -
Jurupa Unified	Riverside	Jurupa Middle	57/67090-00-017	11/22/22	\$ 4,566,713	\$ -
Los Angeles Unified	Los Angeles	Anatola Avenue Elementary	57/64733-00-751	12/02/22	\$ 1,845,345	
Los Angeles Unified	Los Angeles	Bancroft (Hubert Howe) Junior	57/64733-31-009	12/02/22	\$ 5,340,325	\$ -
San Mateo Union High	San Mateo	Capuchino High	57/69047-00-013	12/02/22	\$ 935,967	
Los Angeles Unified	Los Angeles	Canfield Avenue Elementary	57/64733-00-752	12/05/22	\$ 2,026,799	\$ -
Sunnyvale	Santa Clara	Ellis Elementary	57/69690-00-014	12/06/22	\$ 2,178,244	
Sequoia Union High	San Mateo	Woodside High	57/69062-00-039	12/07/22	\$ 1,935,008	
Capistrano Unified	Orange	Dana Hills High	57/66464-00-028	12/08/22	\$ 796,991	
Natomas Unified	Sacramento	Natomas High	57/75283-00-011	12/08/22		\$ -
Santa Barbara Unified	Santa Barbara	Monroe Elementary	57/76786-00-021	12/09/22	\$ 999,273	
San Ramon Valley Unified	Contra Costa	Alamo Elementary	57/61804-00-047	12/12/22	\$ 837,192	
Vista Unified	San Diego	Vista High	57/68452-00-016	12/15/22	\$ 9,424,252	
Albany City Unified	Alameda	Marin Elementary	57/61127-00-007	12/22/22	\$ 1,578,838	
Los Angeles Unified	Los Angeles	Sixth Avenue Elementary	57/64733-00-753	01/03/23	\$ 2,637,353	
Ravenswood City Elementary	San Mateo	Cesar Chavez Ravenswood Middle	57/68999-00-018	01/05/23	\$ 3,985,647	
Santa Ana Unified	Orange	McFadden Institute of Technology	57/66670-00-068	01/06/23	\$ 2,361,364	
Visalia Unified	Tulare	Pinkham Elementary	57/72256-00-038	01/09/23	\$ 1,390,315	
Los Angeles Unified	Los Angeles	John A. Sutter Middle	57/64733-00-754	01/10/23	\$ 157,444	
Novato Unified	Marin	Sinaloa Middle	57/65417-00-027	01/10/23	\$ 566,114	
San Bernardino City Unified	San Bernardino	San Gorgonio High	57/67876-00-122	01/10/23	\$ 2,010,909	\$ -
Novato Unified	Marin	Rancho Elementary	57/65417-00-028	01/17/23	\$ 408,328	
Arcadia Unified	Los Angeles	Baldwin Stocker Elementary	57/64261-00-001	01/18/23	\$ 5,336,064	
Ukiah Unified	Mendocino	Nokomis Elementary	57/65615-00-009	01/18/23	\$ 1,673,124	
Ukiah Unified	Mendocino	Oak Manor Elementary	57/65615-00-010	01/18/23	\$ 1,989,893	\$ -
San Juan Unified	Sacramento	San Juan High	57/67447-00-082	01/18/23	\$ 5,326,686	\$ -
Vallejo City Unified	Solano	Solano Widenmann Leadership Academy	57/70581-00-025	01/18/23	\$ 2,649,036	
Arcadia Unified	Los Angeles	Camino Grove Elementary	57/64261-00-002	01/19/23	\$ 5,335,432	\$ -
Los Angeles Unified	Los Angeles	Luther Burbank Middle	57/64733-00-755	01/19/23	\$ 1,971,135	
Arcadia Unified	Los Angeles	First Avenue Middle	57/64261-00-003	01/20/23	\$ 5,620,528	
Arcadia Unified	Los Angeles	Hugo Reid Elementary	57/64261-00-004	01/20/23	\$ 3,809,130	
Arcadia Unified	Los Angeles	Highland Oaks Elementary	57/64261-00-005	01/20/23	\$ 4,210,379	
Cutten Elementary	Humboldt	Cutten Elementary	57/62745-00-002	01/23/23	\$ 539,768	
San Juan Unified	Sacramento	John Barrett Middle	57/67447-00-083	01/23/23	\$ 4,282,903	
Lakeside Union Elementary	San Diego	Lakeside Farms Elementary	57/68189-00-010	01/23/23	\$ 916,671	

DistrictCountySite NameDSA NumberReceivedGrAlhambra UnifiedLos AngelesMartha Baldwin Elementary57/75713-00-03401/23/23\$Alhambra UnifiedLos AngelesRamona Elementary57/75713-00-03501/23/23\$Alhambra UnifiedLos AngelesRamona Elementary57/75713-00-03601/23/23\$Alhambra UnifiedLos AngelesYnez Elementary57/75713-00-03601/23/23\$Los Angeles UnifiedLos AngelesAndrew Carnegie Middle57/64733-00-75601/26/23\$Los Angeles UnifiedLos AngelesAscot Avenue Elementary57/64733-00-75701/26/23\$Los Angeles UnifiedLos AngelesWestchester Cont High57/64733-61-01001/26/23\$Gravenstein Union ElementarySonomaHillcrest Middle57/70714-00-00401/26/23\$Arcadia UnifiedLos AngelesHugo Reid Elementary57/64261-00-00601/31/23\$Arcadia UnifiedLos AngelesRichard Henry Dana Middle57/64261-00-00601/31/23\$Arcadia UnifiedLos AngelesLongley Way Elementary57/64261-00-00801/31/23\$San Diego UnifiedSan DiegoDe Portola Middle57/64261-00-00902/01/23\$Arcadia UnifiedLos AngelesSouth El Monte High57/64261-00-00502/02/23\$Arcadia UnifiedLos AngelesSouth El Monte High57/64261-00-00502/02/23\$El Monte Union HighLos Angeles<	Aated State rant (a)         Financia Hardship           5,183,132         \$           6,086,692         \$           5,358,027         \$           2,135,675         \$           8,993,561         \$           3,352,088         \$           858,950         \$           254,933         \$           1,268,194         \$           4,458,083         \$           3,971,635         \$           2,671,782         \$           4,571,969         \$           9,804,468         \$           5,509,454         \$
Alhambra UnifiedLos AngelesMartha Baldwin Elementary57/75713-00-03401/23/23\$Alhambra UnifiedLos AngelesRamona Elementary57/75713-00-03501/23/23\$Alhambra UnifiedLos AngelesYnez Elementary57/75713-00-03601/23/23\$Los Angeles UnifiedLos AngelesYnez Elementary57/64733-00-75601/25/23\$Los Angeles UnifiedLos AngelesAndrew Carnegie Middle57/64733-00-75601/26/23\$Los Angeles UnifiedLos AngelesWestchester Cont High57/64733-61-01001/26/23\$Gravenstein Union ElementarySonomaHillcrest Middle57/70714-00-00401/26/23\$Arcadia UnifiedLos AngelesHugo Reid Elementary57/64261-00-00201/27/23\$Arcadia UnifiedLos AngelesRichard Henry Dana Middle57/64261-00-00601/31/23\$Arcadia UnifiedLos AngelesLongley Way Elementary57/64261-00-00601/31/23\$Arcadia UnifiedLos AngelesLongley Way Elementary57/64261-00-00801/31/23\$San Diego UnifiedSan DiegoDe Portola Middle57/64261-00-00902/01/23\$Arcadia UnifiedLos AngelesSouth El Monte High57/64261-00-00502/02/23\$Arcadia UnifiedLos AngelesSouth El Monte High57/64261-00-00502/02/23\$Arcadia UnifiedLos AngelesSouth El Monte High57/64261-00-00502/02/23\$Riverside Unified<	5,183,132       \$         6,086,692       \$         5,358,027       \$         2,135,675       \$         8,993,561       \$         3,352,088       \$         858,950       \$         254,933       \$         1,268,194       \$         4,458,083       \$         3,971,635       \$         2,671,782       \$         4,571,969       \$         9,804,468       \$
Alhambra UnifiedLos AngelesMartha Baldwin Elementary57/75713-00-03401/23/23\$Alhambra UnifiedLos AngelesRamona Elementary57/75713-00-03501/23/23\$Alhambra UnifiedLos AngelesYnez Elementary57/75713-00-03601/23/23\$Los Angeles UnifiedLos AngelesYnez Elementary57/64733-00-75601/25/23\$Los Angeles UnifiedLos AngelesAscot Avenue Elementary57/64733-00-75701/26/23\$Los Angeles UnifiedLos AngelesWestchester Cont High57/64733-61-01001/26/23\$Gravenstein Union ElementarySonomaHillcrest Middle57/70714-00-00401/26/23\$Arcadia UnifiedLos AngelesHugo Reid Elementary57/64261-00-00201/27/23\$Arcadia UnifiedLos AngelesHugo Reid Elementary57/64261-00-00601/31/23\$Arcadia UnifiedLos AngelesLongley Way Elementary57/64261-00-00601/31/23\$Arcadia UnifiedLos AngelesLongley Way Elementary57/64261-00-00801/31/23\$San Diego UnifiedSan DiegoDe Portola Middle57/64261-00-00902/01/23\$Arcadia UnifiedLos AngelesSouth El Monte High57/64261-00-00502/02/23\$Riverside UnifiedLos AngelesSouth El Monte High57/64261-00-00502/02/23\$Riverside UnifiedRiversideSierra Middle57/67215-00-05102/06/23\$Riverside Unified	5,183,132       \$         6,086,692       \$         5,358,027       \$         2,135,675       \$         8,993,561       \$         3,352,088       \$         858,950       \$         254,933       \$         1,268,194       \$         4,458,083       \$         3,971,635       \$         2,671,782       \$         4,571,969       \$         9,804,468       \$
Alhambra UnifiedLos AngelesRamona Elementary57/75713-00-03501/23/23\$Alhambra UnifiedLos AngelesYnez Elementary57/75713-00-03601/23/23\$Los Angeles UnifiedLos AngelesAndrew Carnegie Middle57/64733-00-75601/25/23\$Los Angeles UnifiedLos AngelesAscot Avenue Elementary57/64733-00-75701/26/23\$Los Angeles UnifiedLos AngelesAscot Avenue Elementary57/64733-00-75701/26/23\$Los Angeles UnifiedLos AngelesWestchester Cont High57/70714-00-00401/26/23\$Gravenstein Union ElementarySonomaHillcrest Middle57/70714-00-00201/27/23\$Arcadia LifiedLos AngelesHugo Reid Elementary57/64261-00-00601/31/23\$Arcadia UnifiedLos AngelesRichard Henry Dana Middle57/64261-00-00801/31/23\$Arcadia UnifiedLos AngelesLongley Way Elementary57/64261-00-00801/31/23\$San DiegoDe Portola Middle57/64261-00-00902/01/23\$Arcadia UnifiedLos AngelesFoothills Middle57/67215-00-05002/02/23\$Arcadia UnifiedLos AngelesSouth El Monte High57/67215-00-05002/02/23\$Riverside UnifiedRiversideSierra Middle57/67215-00-05002/02/23\$Riverside UnifiedRiversideJefferson Elementary57/67215-00-05002/02/23\$San Juan UnifiedSacramentoSta	6,086,692       \$         5,358,027       \$         2,135,675       \$         8,993,561       \$         3,352,088       \$         858,950       \$         254,933       \$         1,268,194       \$         4,458,083       \$         3,971,635       \$         2,671,782       \$         4,571,969       \$         9,804,468       \$
Alhambra UnifiedLos AngelesYnez Elementary57/75713-00-03601/23/23\$Los Angeles UnifiedLos AngelesAndrew Carnegie Middle57/64733-00-75601/25/23\$Los Angeles UnifiedLos AngelesAscot Avenue Elementary57/64733-00-75701/26/23\$Los Angeles UnifiedLos AngelesWestchester Cont High57/64733-61-01001/26/23\$Gravenstein Union ElementarySonomaHillcrest Middle57/714-00-00201/27/23\$Meridian ElementarySutterMeridian Elementary57/64261-00-00201/21/23\$Arcadia UnifiedLos AngelesHugo Reid Elementary57/64261-00-00601/31/23\$Arcadia UnifiedLos AngelesRichard Henry Dana Middle57/64261-00-00801/31/23\$Arcadia UnifiedLos AngelesLongley Way Elementary57/64261-00-00801/31/23\$San Diego UnifiedSan DiegoDe Portola Middle57/64261-00-00902/01/23\$Arcadia UnifiedLos AngelesFoothills Middle57/64261-00-00502/02/23\$Arcadia UnifiedLos AngelesSouth El Monte High57/64261-00-00502/02/23\$Riverside UnifiedRiversideSierra Middle57/67215-00-05502/05/23\$Riverside UnifiedRiversideJefferson Elementary57/67245-00-05102/06/23\$San Juan UnifiedSacramentoStarr King K-857/67245-00-05402/08/23\$2Lakeside Union Elementary	2,135,675       \$         8,993,561       \$         3,352,088       \$         858,950       \$         254,933       \$         1,268,194       \$         4,458,083       \$         3,971,635       \$         2,671,782       \$         4,571,969       \$         9,804,468       \$
Los Angeles UnifiedLos AngelesAndrew Carnegie Middle57/64733-00-75601/25/23\$Los Angeles UnifiedLos AngelesAscot Avenue Elementary57/64733-00-75701/26/23\$Los Angeles UnifiedLos AngelesWestchester Cont High57/64733-61-01001/26/23\$Gravenstein Union ElementarySonomaHillcrest Middle57/70714-00-00401/26/23\$Meridian ElementarySutterMeridian Elementary57/64261-00-00201/27/23\$Arcadia UnifiedLos AngelesHugo Reid Elementary57/64261-00-00601/31/23\$Arcadia UnifiedLos AngelesRichard Henry Dana Middle57/64261-00-00801/31/23\$Arcadia UnifiedLos AngelesLongley Way Elementary57/64261-00-00801/31/23\$San Diego UnifiedSan DiegoDe Portola Middle57/64261-00-00902/01/23\$Arcadia UnifiedLos AngelesFoothills Middle57/64261-00-00502/02/23\$Arcadia UnifiedLos AngelesSouth El Monte High57/64261-00-00502/02/23\$Arcadia UnifiedLos AngelesSouth El Monte High57/64261-00-00502/02/23\$Riverside UnifiedRiversideSierra Middle57/67215-00-05002/02/23\$Riverside UnifiedRiversideJefferson Elementary57/67447-00-08402/08/23\$San Juan UnifiedSacramentoStarr King K-857/67447-00-08402/08/23\$Lakeside Union Elementary	2,135,675       \$         8,993,561       \$         3,352,088       \$         858,950       \$         254,933       \$         1,268,194       \$         4,458,083       \$         3,971,635       \$         2,671,782       \$         4,571,969       \$         9,804,468       \$
Los Angeles UnifiedLos AngelesAscot Avenue Elementary57/64733-00-75701/26/23\$Los Angeles UnifiedLos AngelesWestchester Cont High57/64733-61-01001/26/23\$Gravenstein Union ElementarySonomaHillcrest Middle57/70714-00-00401/26/23\$Meridian ElementarySutterMeridian Elementary57/64261-00-00601/31/23\$Arcadia UnifiedLos AngelesHugo Reid Elementary57/64261-00-00601/31/23\$Arcadia UnifiedLos AngelesRichard Henry Dana Middle57/64261-00-00701/31/23\$Arcadia UnifiedLos AngelesLongley Way Elementary57/64261-00-00801/31/23\$San Diego UnifiedSan DiegoDe Portola Middle57/64261-00-00902/01/23\$Arcadia UnifiedLos AngelesFoothills Middle57/64261-00-00902/01/23\$Arcadia UnifiedLos AngelesSouth El Monte High57/64261-00-00502/02/23\$El Monte Union HighLos AngelesSouth El Monte High57/64519-00-00502/02/23\$Riverside UnifiedRiversideSierra Middle57/67215-00-05102/02/23\$Riverside UnifiedRiversideJefferson Elementary57/67447-00-8402/08/23\$San Juan UnifiedSacramentoStarr King K-857/67447-00-8402/08/23\$2Lakeside Union ElementarySan DiegoLindo Park Elementary57/68189-00-01102/08/23\$2 <td>8,993,561       \$         3,352,088       \$         858,950       \$         254,933       \$         1,268,194       \$         4,458,083       \$         3,971,635       \$         2,671,782       \$         4,571,969       \$         9,804,468       \$</td>	8,993,561       \$         3,352,088       \$         858,950       \$         254,933       \$         1,268,194       \$         4,458,083       \$         3,971,635       \$         2,671,782       \$         4,571,969       \$         9,804,468       \$
Los Angeles UnifiedLos AngelesWestchester Cont High57/64733-61-01001/26/23\$Gravenstein Union ElementarySonomaHillcrest Middle57/70714-00-00401/26/23\$Meridian ElementarySutterMeridian Elementary57/71415-00-00201/27/23\$Arcadia UnifiedLos AngelesHugo Reid Elementary57/64261-00-00601/31/23\$Arcadia UnifiedLos AngelesRichard Henry Dana Middle57/64261-00-00701/31/23\$Arcadia UnifiedLos AngelesLongley Way Elementary57/64261-00-00801/31/23\$Arcadia UnifiedLos AngelesLongley Way Elementary57/64261-00-00801/31/23\$San Diego UnifiedSan DiegoDe Portola Middle57/64261-00-00902/01/23\$Arcadia UnifiedLos AngelesFoothills Middle57/64261-00-00902/01/23\$Arcadia UnifiedLos AngelesSouth El Monte High57/64261-00-00502/02/23\$Riverside UnifiedRiversideSierra Middle57/67215-00-05002/02/23\$Riverside UnifiedRiversideJefferson Elementary57/67447-00-08402/08/23\$San Juan UnifiedSacramentoStarr King K-857/67447-00-08402/08/23\$2Lakeside Union ElementarySan DiegoLindo Park Elementary57/68189-00-01102/08/23\$2	3,352,088       \$         858,950       \$         254,933       \$         1,268,194       \$         4,458,083       \$         3,971,635       \$         2,671,782       \$         4,571,969       \$         9,804,468       \$
Gravenstein Union ElementarySonomaHillcrest Middle57/70714-00-00401/26/23\$Meridian ElementarySutterMeridian Elementary57/71415-00-00201/27/23\$Arcadia UnifiedLos AngelesHugo Reid Elementary57/64261-00-00601/31/23\$Arcadia UnifiedLos AngelesRichard Henry Dana Middle57/64261-00-00701/31/23\$Arcadia UnifiedLos AngelesLongley Way Elementary57/64261-00-00801/31/23\$Arcadia UnifiedLos AngelesLongley Way Elementary57/64261-00-00801/31/23\$San Diego UnifiedSan DiegoDe Portola Middle57/64261-00-00902/01/23\$Arcadia UnifiedLos AngelesFoothills Middle57/64261-00-00902/01/23\$El Monte Union HighLos AngelesSouth El Monte High57/64519-00-00502/02/23\$Riverside UnifiedRiversideSierra Middle57/67215-00-05002/05/23\$Riverside UnifiedRiversideJefferson Elementary57/67447-00-08402/08/23\$San Juan UnifiedSacramentoStarr King K-857/67447-00-08402/08/23\$2Lakeside Union ElementarySan DiegoLindo Park Elementary57/68189-00-01102/08/23\$2	858,950       \$         254,933       \$         1,268,194       \$         4,458,083       \$         3,971,635       \$         2,671,782       \$         4,571,969       \$         9,804,468       \$
Arcadia UnifiedLos AngelesHugo Reid Elementary57/64261-00-00601/31/23\$Arcadia UnifiedLos AngelesRichard Henry Dana Middle57/64261-00-00701/31/23\$Arcadia UnifiedLos AngelesLongley Way Elementary57/64261-00-00801/31/23\$San DiegoDiegoDe Portola Middle57/64261-00-00902/01/23\$Arcadia UnifiedLos AngelesFoothills Middle57/64261-00-00902/01/23\$Arcadia UnifiedLos AngelesFoothills Middle57/64261-00-00502/02/23\$Arcadia UnifiedLos AngelesSouth El Monte High57/64519-00-00502/02/23\$Riverside UnifiedRiversideSierra Middle57/67215-00-05002/05/23\$Riverside UnifiedRiversideJefferson Elementary57/67447-00-08402/08/23\$San Juan UnifiedSacramentoStarr King K-857/67447-00-08402/08/23\$2Lakeside Union ElementarySan DiegoLindo Park Elementary57/68189-00-01102/08/23\$2	254,933       \$         1,268,194       \$         4,458,083       \$         3,971,635       \$         2,671,782       \$         4,571,969       \$         9,804,468       \$
Arcadia UnifiedLos AngelesRichard Henry Dana Middle57/64261-00-00701/31/23\$Arcadia UnifiedLos AngelesLongley Way Elementary57/64261-00-00801/31/23\$San Diego UnifiedSan DiegoDe Portola Middle57/68338-00-27401/31/23\$Arcadia UnifiedLos AngelesFoothills Middle57/64261-00-00902/01/23\$Arcadia UnifiedLos AngelesFoothills Middle57/64261-00-00902/01/23\$El Monte Union HighLos AngelesSouth El Monte High57/64519-00-00502/02/23\$Riverside UnifiedRiversideSierra Middle57/67215-00-05002/05/23\$Riverside UnifiedRiversideJefferson Elementary57/67215-00-05102/06/23\$San Juan UnifiedSacramentoStarr King K-857/67447-00-08402/08/23\$2Lakeside Union ElementarySan DiegoLindo Park Elementary57/68189-00-01102/08/23\$2	1,268,194       \$         4,458,083       \$         3,971,635       \$         2,671,782       \$         4,571,969       \$         9,804,468       \$
Arcadia UnifiedLos AngelesRichard Henry Dana Middle57/64261-00-00701/31/23\$Arcadia UnifiedLos AngelesLongley Way Elementary57/64261-00-00801/31/23\$San Diego UnifiedSan DiegoDe Portola Middle57/68338-00-27401/31/23\$Arcadia UnifiedLos AngelesFoothills Middle57/64261-00-00902/01/23\$Arcadia UnifiedLos AngelesFoothills Middle57/64261-00-00902/01/23\$El Monte Union HighLos AngelesSouth El Monte High57/64519-00-00502/02/23\$Riverside UnifiedRiversideSierra Middle57/67215-00-05002/05/23\$Riverside UnifiedRiversideJefferson Elementary57/67215-00-05102/06/23\$San Juan UnifiedSacramentoStarr King K-857/67447-00-08402/08/23\$2Lakeside Union ElementarySan DiegoLindo Park Elementary57/68189-00-01102/08/23\$2	4,458,083       \$         3,971,635       \$         2,671,782       \$         4,571,969       \$         9,804,468       \$
Arcadia UnifiedLos AngelesLongley Way Elementary57/64261-00-00801/31/23\$San Diego UnifiedSan DiegoDe Portola Middle57/68338-00-27401/31/23\$Arcadia UnifiedLos AngelesFoothills Middle57/64261-00-00902/01/23\$El Monte Union HighLos AngelesSouth El Monte High57/64519-00-00502/02/23\$Riverside UnifiedRiversideSierra Middle57/67215-00-05002/05/23\$Riverside UnifiedRiversideJefferson Elementary57/67215-00-05102/06/23\$San Juan UnifiedSacramentoStarr King K-857/67447-00-08402/08/23\$2Lakeside Union ElementarySan DiegoLindo Park Elementary57/68189-00-01102/08/23\$2	3,971,635 \$ 2,671,782 \$ 4,571,969 \$ 9,804,468 \$
San Diego UnifiedSan DiegoDe Portola Middle57/68338-00-27401/31/23\$Arcadia UnifiedLos AngelesFoothills Middle57/64261-00-00902/01/23\$El Monte Union HighLos AngelesSouth El Monte High57/64519-00-00502/02/23\$Riverside UnifiedRiversideSierra Middle57/67215-00-05002/05/23\$Riverside UnifiedRiversideJefferson Elementary57/67215-00-05102/06/23\$San Juan UnifiedSacramentoStarr King K-857/67447-00-08402/08/23\$2Lakeside Union ElementarySan DiegoLindo Park Elementary57/68189-00-01102/08/23\$2	2,671,782 \$ 4,571,969 \$ 9,804,468 \$
Arcadia UnifiedLos AngelesFoothills Middle57/64261-00-00902/01/23\$El Monte Union HighLos AngelesSouth El Monte High57/64519-00-00502/02/23\$Riverside UnifiedRiversideSierra Middle57/67215-00-05002/05/23\$Riverside UnifiedRiversideJefferson Elementary57/67215-00-05102/06/23\$San Juan UnifiedSacramentoStarr King K-857/67447-00-08402/08/23\$2Lakeside Union ElementarySan DiegoLindo Park Elementary57/68189-00-01102/08/23\$2	4,571,969 \$ 9,804,468 \$
El Monte Union HighLos AngelesSouth El Monte High57/64519-00-00502/02/23\$Riverside UnifiedRiversideSierra Middle57/67215-00-05002/05/23\$Riverside UnifiedRiversideJefferson Elementary57/67215-00-05102/06/23\$San Juan UnifiedSacramentoStarr King K-857/67447-00-08402/08/23\$2Lakeside Union ElementarySan DiegoLindo Park Elementary57/68189-00-01102/08/23\$2	9,804,468 \$
Riverside UnifiedRiversideSierra Middle57/67215-00-05002/05/23\$Riverside UnifiedRiversideJefferson Elementary57/67215-00-05102/06/23\$San Juan UnifiedSacramentoStarr King K-857/67447-00-08402/08/23\$2Lakeside Union ElementarySan DiegoLindo Park Elementary57/68189-00-01102/08/23\$2	
Riverside UnifiedRiversideJefferson Elementary57/67215-00-05102/06/23\$San Juan UnifiedSacramentoStarr King K-857/67447-00-08402/08/23\$2Lakeside Union ElementarySan DiegoLindo Park Elementary57/68189-00-01102/08/23\$2	
San Juan UnifiedSacramentoStarr King K-857/67447-00-08402/08/23\$ 2Lakeside Union ElementarySan DiegoLindo Park Elementary57/68189-00-01102/08/23\$ 2	6,168,873 \$
Lakeside Union ElementarySan DiegoLindo Park Elementary57/68189-00-01102/08/23\$	27,083,703 \$
	21,825,459 \$
	1,062,186 \$
	1,166,047 \$
San Leandro Unified Alameda Bancroft Middle 57/61291-00-027 02/14/23 \$	979,589 \$
Los Angeles Unified Los Angeles Glenwood Elementary 57/64733-38-025 02/14/23 \$	816,656 \$
	1,404,162 \$
	4,754,593 \$
	1,901,205 \$
	6,751,761 \$
	9,280,102 \$
	1,326,156 \$
	1,309,477 \$
Los Angeles Unified Los Angeles Robert Frost Middle 57/64733-00-758 02/23/23 \$	250,670 \$
	2,868,656 \$
	2,346,635 \$
	1,111,888 \$
El Segundo Unified Los Angeles El Segundo Middle 57/64535-00-008 02/28/23 \$	714,173 \$
	1,100,404 \$
	1,541,397 \$
	1,938,220 \$
Los Angeles Unified Los Angeles Charles Leroy Lowman Special Education and Car 57/64733-00-762 03/03/23 \$	802,995 \$
	2,185,152 \$
	5,231,587 \$
	11,746,585 \$
San Juan Unified     Sacramento     Rio Americano High     57/67447-00-085     03/09/23     \$	546,350 \$
	2,175,522 \$

						Estimated
				50-04 Date	Estimated State	Financial
District	County	Site Name	DSA Number	Received	Grant (a)	Hardship (b)
Merced Union High	Merced	Merced High	57/65789-00-011	03/10/23	\$ 887,781	
Lawndale Elementary	Los Angeles	William Anderson Elementary	57/64691-00-012	03/13/23	\$ 1,290,478	
Lawndale Elementary	Los Angeles	William Green Elementary	57/64691-00-013	03/13/23	\$ 1,487,579	
Lawndale Elementary	Los Angeles	Billy Mitchell Elementary 57/64691-00-014 03/13/23 \$ 1,027,578				
Lawndale Elementary	Los Angeles	Will Rogers Middle	57/64691-00-015	03/13/23	\$ 1,585,565	
Lawndale Elementary	Los Angeles	F. D. Roosevelt Elementary	57/64691-00-016	03/13/23	\$ 1,238,677	
Lawndale Elementary	Los Angeles	Mark Twain Elementary	57/64691-00-017	03/13/23	\$ 606,652	
Riverside Unified	Riverside	Jackson Elementary	57/67215-00-053	03/13/23	\$ 5,678,847	
San Diego Unified	San Diego	Ralph Waldo Emerson Elementary	57/68338-00-275	03/15/23	\$ 2,774,042	
San Diego Unified	San Diego	Kimbrough Elementary	57/68338-00-276	03/16/23	\$ 3,416,897	\$ -
Hesperia Unified	San Bernardino	Carmel Elementary	57/75044-00-008	03/16/23	\$ 912,900	\$-
Hesperia Unified	San Bernardino	Mojave High	57/75044-00-009	03/16/23		· ·
Hesperia Unified	San Bernardino	Cottonwood Elementary	57/75044-00-010	03/16/23	\$ 1,109,665	
Hesperia Unified	San Bernardino	Mesa Grande Elementary	57/75044-00-011	03/16/23	\$ 1,795,370	
Hesperia Unified	San Bernardino	Cypress School of the Arts	57/75044-00-012	03/16/23		
Hesperia Unified	San Bernardino	Mesquite Trails Elementary	57/75044-00-013	03/16/23	\$ 882,470	
Hesperia Unified	San Bernardino	Kingston Elementary	57/75044-00-014	03/16/23	\$ 1,734,510	
Hesperia Unified	San Bernardino	Hollyvale Elementary	57/75044-00-015	03/16/23	\$ 876,384	\$ -
Hesperia Unified	San Bernardino	Hesperia High	57/75044-00-016	03/16/23	\$ 5,182,605	
Hesperia Unified	San Bernardino	Hesperia Junior High	57/75044-00-017	03/16/23	\$ 2,638,760	
Hesperia Unified	San Bernardino	Joshua Circle Elementary	57/75044-00-018	03/16/23	\$ 1,399,780	
Hesperia Unified	San Bernardino	Juniper Elementary	57/75044-00-019	03/16/23	\$ 1,156,340	
Hesperia Unified	San Bernardino	Lime Street Elementary	57/75044-00-020	03/16/23	\$ 1,430,210	
Hesperia Unified	San Bernardino	Maple Elementary	57/75044-00-021	03/16/23	\$ 518,040	
Hesperia Unified	San Bernardino	Cedar Middle	57/75044-00-022	03/16/23	\$ 2,123,880	
Hesperia Unified	San Bernardino	Eucalyptus Elementary	57/75044-00-023	03/16/23	\$ 821,610	
Hesperia Unified	San Bernardino	Sultana High	57/75044-00-023	03/16/23	\$ 4,466,310	
Hesperia Unified	San Bernardino	Canyon Ridge High	57/75044-00-025	03/16/23	\$ 2,359,560	
Hesperia Unified	San Bernardino	Mission Crest Elementary	57/75044-00-025	03/16/23	\$ 2,130,100	
Hesperia Unified	San Bernardino	Krystal School of Science, Math & Technology	57/75044-00-027	03/16/23	\$ 1,977,950	
Hesperia Unified	San Bernardino	Ranchero Middle	57/75044-00-027	03/16/23	\$ 3,218,000	
Hesperia Unified	San Bernardino	Topaz Preparatory Academy	57/75044-00-029	03/16/23	\$ 1,673,650	
San Diego Unified	San Diego	Bell Middle	57/68338-00-277	03/17/23		
Turlock Unified	Stanislaus	Wakefield Elementary	57/75739-00-018	03/17/23	\$ 2,812,962	
Los Angeles Unified	Los Angeles	Vinedale College Preparatory Academy	57/64733-38-026	03/20/23		
Greenfield Union Elementary	Monterey	Mary Chapa Academy	57/66035-00-005	03/20/23		
						· · · · · · · · · · · · · · · · · · ·
Los Angeles Unified	Los Angeles	Third Street Elementary	57/64733-00-763	03/21/23	\$ 2,288,158 \$ 828,047	
San Diego Unified	San Diego	Standley Middle	57/68338-00-278	03/21/23	\$ 838,047 \$ 10,207,025	
Turlock Unified	Stanislaus	Turlock Junior High	57/75739-00-019	03/21/23	\$ 10,297,025	
San Diego Unified	San Diego	Cadman Elementary	57/68338-00-279	03/22/23	\$ 644,690 <b>(</b> 1,706,785	
Los Angeles Unified	Los Angeles	Seventy-Fifth Street Elementary	57/64733-15-013	03/23/23	\$ 1,796,785	
Porterville Unified	Tulare	Porterville High	57/75523-00-017	03/23/23	\$ 1,105,787	
San Diego Unified	San Diego	Bird Rock Elementary	57/68338-00-280	03/24/23	\$ 800,953	<del>р</del> -

SFP APPLICATIONS Modernization Acknowledged Applications Received Past Existing Authority as of March 31, 2023

				50.04 Data	Estimated State	Estimated Financial
District	County	Site Name	DSA Number	Received	Grant (a)	Hardship (b)
San Diego Unified	San Diego	Correia Middle	57/68338-00-281	03/24/23	\$ 385,679	\$ -
Los Angeles Unified	Los Angeles	Union Avenue Elementary	57/64733-11-015	03/29/23	\$ 2,723,732	\$-
					\$ 2,055,118,471	\$ 29,277,254
						\$ 2,084,395,725

# **INFORMATION ITEM**

FACILITY HARDSHIP/REHABILITATION APPROVALS WITHOUT FUNDING

As of February 22, 2023

### FACILITY HARDSHIP/REHABILITATION APPROVALS WITHOUT FUNDING

As of March 22, 2023 State Allocation Board

#### FACILITY HARDSHIP

School District	County	Program	Application Number	School Site Name	SAB Approval Date	Funding Application Due Date	Estimated State Grant	
	Estimated Total Need (State Share)							

#### REHABILITATION

School District	County	Program	Application Number	School Site Name	SAB Approval Date	Funding Application Due Date	Estimated State Grant		te
Del Norte Unified	Del Norte	Facility Hardship	58/61820-00-009	Crescent Elk Middle	8/25/2021	Not Applicable*	\$	1,253,864	
Del Norte Unified	Del Norte	Facility Hardship	58/61820-00-010	Joe Hamilton Elementary	11/28/2021	Not Applicable*	\$	577,692	
				Estimated Total Need (State Share)				1,831,556	

Facility Hardship and Rehabilitation Estimated Total Need (State Share)

\$ 1,831,556

\*These projects have received conceptual approval from the State Allocation Board. Districts are no longer subject to a timeline to submit a funding request corresponding to these projects, however conceptual approval does not reseve Bond Authority.

## Section 1859.81. Financial Hardship.

Except for Joint-Use Projects and Career Technical Education Facilities Projects, a district is eligible for financial hardship to fund all or a portion of its matching share requirement after demonstrating the requirements of (a), (c), and (d) below: (a) The district is financially unable to provide all necessary matching funds for an eligible project. To determine this, an analysis shall be made of the district's financial records by the OPSC including data and records maintained by the CDE and the County Office of Education. The analysis shall consist of a review of the district's latest Independent Audit regarding funds available from all capital facility accounts, including, but not limited to, developer fees, funds generated from capital facility certificates of participation, federal grants, redevelopment funds, sale proceeds from surplus property, the appraised value of facilities approved for replacement pursuant to Section 1859.82, bond funds either encumbered, unencumbered or authorized but unsold, and savings from other SFP projects. All funds thus identified that have not been expended or encumbered by a contractual agreement for a specific capital outlay purpose prior to the initial request for financial hardship status shall be deemed available as a matching contribution.

After the initial request for financial hardship status is granted, no further encumbrances will be approved by the OPSC and all prospective revenue made available to the district's capital facility accounts shall be deemed available as matching contribution on the subsequent financial hardship review, with the exception of:

(1) Approved interim housing expenditures.

(2) Funding to pay for previously recognized multi-year encumbrances approved at the initial financial hardship approval.

(3) Funding that is transferred into a Special Reserve Fund and is used for the express purpose of the Federal Renovation Program when the amount expended out of that fund does not exceed the maximum Federal Renovation Grant amount.
(4) Funding that is transferred into a Special Reserve Fund and is used for the express purpose of the School Facilities Needs Assessment Grant Program or Emergency Repair Program when the amount expended out of that fund does not exceed the maximum grant amount.

(5) Funding that is transferred into a Special Reserve Fund and is used for the express purpose of the Career Technical Education Facilities Program when the amount expended out of that fund does not exceed the applicant's share of the maximum grant amount apportioned.

(6) Funding that is transferred into a Special Reserve Fund and used for the express purpose of the Overcrowding Relief Grant when the amount expended out of that fund does not exceed the amount of the site acquisition and design costs of the project and the district has submitted an approved Form SAB 50-11.

(7) Funding that is used for the express purpose of reimbursing the State a proportionate share of financial hardship received when there has been a transfer of a special education program and title to the facility. In addition, the funding was used within five years of the title transfer.

(8) Funding to pay for obtaining a structural report pursuant to Section 1859.82.2 for an approvable and funded seismic mitigation project.

(9) All other capital facility funding for a period of three years when no subsequent financial hardship request is made during this period, with the exception of the funding identified in (6). The three-year period begins with the date of the most recent financial hardship new construction or modernization adjusted grant funding apportionment.

When Overcrowding Relief Grant funding is set aside pursuant to (6) and the School District has not submitted, or the OPSC has not accepted, a Form SAB 50-04 for an Overcrowding Relief Grant within three years from the date of deposit into the Special Reserve Fund, or the School District has not met the requirements in Sections 1859.90 or 1859.105, remaining funds plus interest accrued at the Pooled Money Investment Board rate at that time period shall be deemed available as matching contribution on a subsequent financial hardship project or be captured through an audit adjustment pursuant to Section 1859.106.

The financial hardship analysis is subject to approval by the Board.

(b) From the funds deemed available as a matching contribution, the district may retain \$19,776 per classroom in each enrollment reporting period for the cost to provide interim housing for the currently unhoused pupils of the district. The amount shown shall be adjusted annually in the manner prescribed in Section 1859.71. The number of classrooms needed for interim housing for the currently unhoused pupils shall be the sum of the positive numbers determined in (b)(7) as follows:

(1) Determine the current enrollment of the district by grade level as shown on the latest Form SAB 50-01.

(2) Determine the New Construction Grants apportioned by grade level for all SFP projects and LPP funded under the provisions of Sections 1859.12 or 1859.13 where the district has submitted Form SAB 50-06 indicating that the project is 100 percent complete.

(3) Subtract (b)(2) from (b)(1).

(4) Determine the number of classrooms by grade level reported in Part 1, Line 8 on Form SAB 50-02.

(5) Multiply the classrooms determined in (b)(4) by 25 for K-6, 27 for 7-12, 13 for Non-Severe and 9 for Severe.

(6) Subtract the product determined in (b)(5) from the difference determined in (b)(3) by grade level.

(7) Divide the difference by grade level determined in (b)(6) by 25 for K-6, 27 for 7-

12, 13 for Non-Severe and 9 for Severe and round up to the nearest whole number.

From the funds deemed available as a matching contribution, the district may also retain \$19,776 per portable toilet unit in each reporting period for the cost to provide necessary interim toilet facilities for the currently unhoused pupils of the district. The amount shown shall be adjusted annually in the manner prescribed in Section 1859.71. The number of toilet facilities needed for interim housing shall be the sum of the positive numbers determined in (b)(7) divided by eight rounded up to the nearest whole number.

From the funds deemed available as a matching contribution, the district may also retain \$19,776 per classroom in each reporting period for the cost to provide necessary interim housing for the currently unhoused pupils displaced as a result of a SAB approved seismic mitigation project pursuant to Section 1859.82.2. The amount shown shall be adjusted annually in the manner prescribed in Section 1859.71. The number of classrooms needed for interim housing shall be the quotient of the displaced pupils by 25 for K-6, 27 for 7-12, 13 for Non-Severe and 9 for Severe and round up to the nearest whole number.

If the district's available funds, as determined by the OPSC analysis less costs for interim housing, is less than its matching share, the district will be deemed to have met the requirements of this Subsection.

(c) The district has made all reasonable efforts to fund its matching share of the project by demonstrating it is levying the developer fee justified under law or an alternative revenue source equal to or greater than the developer fee otherwise justified under law at the time of request for hardship and the district meets at least one of the following:

(1) The current outstanding bonded indebtedness of the district issued for the purpose of constructing school facilities in accordance with Education Code Section 17072.35 or 17074.25 as appropriate, at the time of request for financial hardship status, is at least 60 percent of the district's total bonding capacity. Outstanding bonded indebtedness includes that part of general obligation bonds, Mello-Roos Bonds, School Facility Improvement District Bonds and certificates of participation which the district is paying a debt service that was issued for capital outlay school facility purposes.

(2) The district had a successful registered voter bond election for at least the maximum amount allowed under Proposition 39 within the previous two years from the date of request for financial hardship status. The proceeds from the bond election that represent the maximum amount allowed under the provisions of Proposition 39 must be used to fund the district's matching share requirement for SFP project(s).

(3) It is a County Superintendent of Schools.

(4) The district's total bonding capacity at the time of the request for financial hardship status is \$5 million or less.

(5) Other evidence of reasonable effort as approved by the SAB.

If the district's request for financial hardship status is denied by the Board, the district may be deemed eligible for rental payments of \$2,000 per year per classroom under the Emergency School Classroom Law of 1979 for a two year period when relocatable classroom buildings are available and the district provides financial documentation that it is unable to afford the full rental amount and any other information satisfactory to the Board that the rental reduction is necessary. The number of classrooms eligible for the \$2,000 rental payments shall be the sum of the numbers determined in (c)(5)(B) as follows: (A) Determine the number of pupils by grade level that the district requested a New Construction Grant on the Form SAB 50-04 that were denied financial hardship status.

(B) Divide the number by grade level determined in (c)(5)(A) by 25 for K-6, 27 for 7-12, 13 for Non-Severe and 9 for Severe and round up to the nearest whole number.
(d) The district has not signed a contract for acquisition or construction of classrooms that replace existing facility(ies), which were included in the determination of the district's new construction eligibility pursuant to Education Code Section 17071.75, in a locally funded project during the five-year period immediately preceding the district's application for financial hardship assistance. This restriction may be lifted if the Board finds that unforeseen and extenuating circumstances existed that required the district to use local funds to replace the facility(ies).

(e) If the district meets the financial hardship requirements in this Section, the amount of financial hardship is equal to the district's matching share less funds deemed available in (a).

(1) Once a district has been notified by OPSC that it meets the requirements of financial hardship in this Section, the district may file Form SAB 50-04 under the

provisions of financial hardship anytime within a period of 180 calendar days from the date of the OPSC notification.

(2) If the district does not submit Form SAB 50-04 under the provisions of financial hardship within 180 calendar days of the OPSC notification of approval of financial hardship status, the district must re-qualify for financial hardship status under the provisions of this Section by submittal of a new request for financial hardship status.
(3) If the project(s) has been included on an unfunded list for more than 180 calendar days, a review of the district's funds pursuant to (a) will be made to determine if additional district funds are available to fund the district's matching share of the project(s).

Financial hardship approval status by the OPSC for a separate design and/or site apportionment does not apply to any subsequent funding for the project(s).

(f) If the district submits Form SAB 50-04 within 180 calendar days of the OPSC notification of approval of financial hardship and the project(s) has been included on the "Unfunded List (Lack of AB 55 Loans)" for more than 180 calendar days as a result of the State of California's inability to provide interim financing from the Pooled Money Investment Account (AB 55 loans), the Board may suspend the unfunded review requirement as defined in Regulation Section 1859.81(e). Projects added to any other unfunded list shall be subject to the review detailed in Regulation Section 1859.81(e). Regulation Section 1859.81(f) shall become inoperative July 1, 2011. (g) A project added to an unfunded list on or after July 1, 2011 will be subject to the review detailed in section (e)(3). For projects added to an unfunded list between February 25, 2009 and June 30, 2011, only the district's financial records on or after July 1, 2011 will be considered in calculating any adjustment to the district's matching share.

(h) On or after September 22, 2017, a district may submit a request for funding in advance of obtaining a determination of Financial Hardship.

(1) To be considered for Financial Hardship, the district must check the box on the Form SAB 50-04 requesting Financial Hardship pursuant to this subsection when submitting a request for funding.

(2) Prior to processing an application OPSC will notify the district in writing to submit the necessary documentation for a Financial Hardship analysis pursuant to (a), (b), (c) and (d). OPSC will not accept any documents for a Financial Hardship analysis in advance of the notification. Failure to submit the requested documentation within 60 calendar days of OPSC's notification will result in either a. or b.:

a. District may amend their Form SAB 50-04 to exclude the request for Financial Hardship determination.

b. OPSC will return the request for funding and related materials to the district.
 (3) Upon notification of Financial Hardship approval, any Form SAB 50-04 processed within 180 calendar days of the approval date will be included in the approval.

(4) For any Form SAB 50-04 processed more than 180 calendar days after the date of the Financial Hardship approval the district shall re-qualify for Financial Hardship status.

Note: Authority cited: Sections 17070.35, 17075.15, 17078.72 and 17592.73, Education Code.

Reference: Sections 17071.75, 17075.10, 17075.15, and 17079.20, Education Code.