State Allocation Board Meeting Notice and Agenda



Lisa Silverman, Executive Officer Office of Public School Construction 707 3rd Street, 4th Floor West Sacramento, CA 95605

Public Meeting
Wednesday, February 22, 2023
Department of General Services
Ziggurat Building
707 3rd Street, 4th Floor, Conference Room 4-221*
West Sacramento, CA 95605
4:00 p.m.*

The upcoming meeting of the State Allocation Board will be conducted by way of Zoom meeting and teleconference. This is consistent with Senate Bill 189 (Chapter 48, Statutes of 2022) to improve and enhance public access to state and local agency meetings during the COVID-19 pandemic and future state of emergencies by allowing broader access through teleconferencing options. The physical, publicly accessible teleconference location from which members of the public may observe and offer public comment is reflected above.

Interested persons may observe the meeting by going to Zoom Meeting at:

Join from a PC, Mac, iPad, iPhone or Android device: https://us06web.zoom.us/j/82446854853?pwd=WnNXSmdlV2lweWRBOEFWNk00N2dTdz09

Passcode: 346172

Or Telephone:

Dial:

USA 213 787 0529 (US Toll) USA 888 808 6929 (US Toll Free)

Conference code: 991990

The Board will meet in Closed Session pursuant to Government Code Section 11126(e)(1).

General Information (916) 376-1771

For further information, please contact your Project Manager.

*Meeting location and time subject to change.

Individuals who need auxiliary aids for effective participation are invited to make their requests and preferences known to Ms. Lisa Jones at (279) 946-8459 five days prior to the meeting.

A copy of the 10-Day Meeting Notice can be found on OPSC's website.

CLOSED SESSION

Pursuant to Government Code Section 11126(e)(1), the State Allocation Board will meet in Closed Session for the purpose of conferring with and receiving advice from legal counsel regarding pending litigation.

SUBJECT	<u>PRESENTER</u>	<u>PAGE</u>
Call Meeting to Order	Chair	
Roll Call	Secretary	
Table of Contents		i - ii
Alphabetical Listing		iii - vi
Minutes of January 25, 2023		1 - 7
Executive Officer Statement		8 - 9
CONSENT AGENDA		
SCHOOL FACILITY PROGRAM		
Resolution		10
Eligibility Approvals		11 - 27
Funding		28 - 91
Closeouts		92 – 96
Facility Hardship/Rehabilitation Program		97 - 108

NEXT MONTHLY STATE ALLOCATION BOARD MEETING - MARCH 22, 2023

SUBJECT	PAGE
FINANCIAL REPORTS	109 - 128
APPEAL ITEMS	
SANTA ANA UNIFIED/ORANGE 57/6667-00-053 To present the District's request to approve a change in scope for a School Facility Program application for modernization funding.	129 - 137
REPORTS, DISCUSSIONS, AND INFORMATION ITEMS	
Local Audits Update	138 - 147
State Allocation Board Three-Month Projected Workload	148 - 150
Dates for 2023 State Allocation Board Meetings	151
School Facility Program Unfunded List (Regulation Section 1859.95)	152 - 154
School Facility Program Workload List	155 - 167
School Facility Program Acknowledged List (Regulation Section 1859.95.1)	168 - 189
Facility Hardship/Rehabilitation Approvals Without Funding	190 - 191
School Facility Program Financial Hardship Regulation Section 1859.81	192 - 195

School District	County	Category	Page No.
ARVIN UNION ELEMENTARY	KERN	SFP - New Constr.	Consent 14
BAKERSFIELD CITY ELEMENTARY	KERN	SFP - New Constr.	Consent 92
CAPISTRANO UNIFIED	ORANGE	SFP - New Constr.	Consent 28
CAPISTRANO UNIFIED	ORANGE	SFP - Mod.	Consent 14
CAPISTRANO UNIFIED	ORANGE	SFP - New Constr.	Consent 14
CAPISTRANO UNIFIED	ORANGE	SFP - Mod.	Consent 28
CASTRO VALLEY UNIFIED	ALAMEDA	SFP - New Constr.	Consent 11
CASTRO VALLEY UNIFIED	ALAMEDA	SFP - New Constr.	Consent 14
CASTRO VALLEY UNIFIED	ALAMEDA	SFP - New Constr.	Consent 28
CASTRO VALLEY UNIFIED	ALAMEDA	SFP - New Constr.	Consent 28
CENTER JOINT UNIFIED	SACRAMENTO	SFP - Mod.	Consent 11
CENTER JOINT UNIFIED	SACRAMENTO	SFP - Mod.	Consent 28
CENTRAL UNION HIGH	IMPERIAL	SFP - New Constr.	Consent 14
CENTRAL UNION HIGH	IMPERIAL	SFP - New Constr.	Consent 28
CERES UNIFIED	STANISLAUS	SFP - New Constr.	Consent 14
CERES UNIFIED	STANISLAUS	SFP - New Constr.	Consent 28
CUPERTINO UNION	SANTA CLARA	SFP - Mod.	Consent 14
CUPERTINO UNION	SANTA CLARA	SFP - Mod.	Consent 28
CUPERTINO UNION	SANTA CLARA	SFP - Mod.	Consent 28
CUPERTINO UNION	SANTA CLARA	SFP - Mod.	Consent 28
CUPERTINO UNION	SANTA CLARA	SFP - Mod.	Consent 28
ETIWANDA ELEMENTARY	SAN BERNARDINO	SFP - New Constr.	Consent 28
ETIWANDA ELEMENTARY	SAN BERNARDINO	SFP - New Constr.	Consent 28
ETIWANDA ELEMENTARY	SAN BERNARDINO	SFP - New Constr.	Consent 28
FREMONT UNIFIED	ALAMEDA	SFP - Mod.	Consent 14
FREMONT UNIFIED	ALAMEDA	SFP - Mod.	Consent 28
FRESHWATER ELEMENTARY	HUMBOLDT	SFP - Mod.	Consent 14
FRESNO COUNTY OFFICE OF ED.	FRESNO	SFP - New Constr.	Consent 14
FRESNO COUNTY OFFICE OF ED.	FRESNO	SFP - New Constr.	Consent 28
FRESNO COUNTY OFFICE OF ED.	FRESNO	SFP - New Constr.	Consent 93
GROSSMONT UNION HIGH	SAN DIEGO	SFP - Mod.	Consent 28

School District	County	Category	Page No.
GROSSMONT UNION HIGH	SAN DIEGO	SFP - New Constr.	Consent 11
GROSSMONT UNION HIGH	SAN DIEGO	SFP - New Constr.	Consent 14
GROSSMONT UNION HIGH	SAN DIEGO	SFP - New Constr.	Consent 28
GROSSMONT UNION HIGH	SAN DIEGO	SFP - New Constr.	Consent 28
HANFORD ELEMENTARY	KINGS	SFP - New Constr.	Consent 28
HERMOSA BEACH CITY ELEM.	LOS ANGELES	SFP - Mod.	Consent 14
HERMOSA BEACH CITY ELEM.	LOS ANGELES	SFP - New Constr.	Consent 14
HERMOSA BEACH CITY ELEM.	LOS ANGELES	SFP - Mod.	Consent 28
HOPE ELEMENTARY	TULARE	SFP - New Constr.	Consent 28
ISLAND UNION ELEMENTARY	KINGS	SFP - Mod.	Consent 14
JURUPA UNIFIED	RIVERSIDE	SFP - New Constr.	Consent 14
JURUPA UNIFIED	RIVERSIDE	SFP - New Constr.	Consent 28
KELSEYVILLE UNIFIED	LAKE	SFP - Mod.	Consent 14
KELSEYVILLE UNIFIED	LAKE	SFP - Mod.	Consent 28
KINGS CANYON JOINT UNIFIED	FRESNO	SFP - New Constr.	Consent 14
KINGS CANYON JOINT UNIFIED	FRESNO	SFP - New Constr.	Consent 28
LEMOORE UNION HIGH	KINGS	SFP - New Constr.	Consent 28
LONG BEACH UNIFIED	LOS ANGELES	SFP - New Constr.	Consent 14
LONG BEACH UNIFIED	LOS ANGELES	SFP - New Constr.	Consent 28
LOS ANGELES UNIFIED	LOS ANGELES	SFP - Mod.	Consent 14
LOS ANGELES UNIFIED	LOS ANGELES	SFP - Mod.	Consent 28
LOS ANGELES UNIFIED	LOS ANGELES	SFP - Mod.	Consent 28
MANTECA UNIFIED	SAN JOAQUIN	SFP - New Constr.	Consent 97
MORENO VALLEY UNIFIED	RIVERSIDE	SFP - Mod.	Consent 11
MORENO VALLEY UNIFIED	RIVERSIDE	SFP - Mod.	Consent 14
MORENO VALLEY UNIFIED	RIVERSIDE	SFP - Mod.	Consent 28
MORENO VALLEY UNIFIED	RIVERSIDE	SFP - Mod.	Consent 28
MORENO VALLEY UNIFIED	RIVERSIDE	SFP - Mod.	Consent 28
MOUNTAIN VIEW ELEMENTARY	LOS ANGELES	SFP - Mod.	Consent 28
MOUNTAIN VIEW ELEMENTARY	LOS ANGELES	SFP - Mod.	Consent 28
NATOMAS UNIFIED	SACRAMENTO	SFP - New Constr.	Consent 95
NOVATO UNIFIED	MARIN	SFP - Mod.	Consent 14

School District	County	Category	Page No.
OCEAN VIEW ELEMENTARY	VENTURA	SFP - Mod.	Consent 28
ORANGE UNIFIED	ORANGE	SFP - Mod.	Consent 14
ORANGE UNIFIED	ORANGE	SFP - Mod.	Consent 28
ORANGE UNIFIED	ORANGE	SFP - New Constr.	Consent 14
PANAMA-BUENA VISTA UNION	KERN	SFP - New Constr.	Consent 14
PANAMA-BUENA VISTA UNION	KERN	SFP - New Constr.	Consent 28
PIERCE JOINT UNIFIED	COLUSA	SFP - New Constr.	Consent 14
PIERCE JOINT UNIFIED	COLUSA	SFP - New Constr.	Consent 28
PITTSBURG UNIFIED	CONTRA COSTA	SFP - New Constr.	Consent 14
PITTSBURG UNIFIED	CONTRA COSTA	SFP - New Constr.	Consent 28
REDDING ELEMENTARY	SHASTA	SFP - Mod.	Consent 14
RICHGROVE ELEMENTARY	TULARE	SFP - Mod.	Consent 11
RICHGROVE ELEMENTARY	TULARE	SFP - Mod.	Consent 14
RICHGROVE ELEMENTARY	TULARE	SFP - Mod.	Consent 28
RIVERSIDE UNIFIED	RIVERSIDE	SFP - New Constr.	Consent 14
RIVERSIDE UNIFIED	RIVERSIDE	SFP - New Constr.	Consent 28
RIVERSIDE UNIFIED	RIVERSIDE	SFP - New Constr.	Consent 28
RIVERSIDE UNIFIED	RIVERSIDE	SFP - Mod.	Consent 14
RIVERSIDE UNIFIED	RIVERSIDE	SFP - New Constr.	Consent 28
RIVERSIDE UNIFIED	RIVERSIDE	SFP - New Constr.	Consent 28
RIVERSIDE UNIFIED	RIVERSIDE	SFP - Mod.	Consent 28
ROBLA ELEMENTARY	SACRAMENTO	SFP - Mod.	Consent 11
ROBLA ELEMENTARY	SACRAMENTO	SFP - Mod.	Consent 28
SAN RAFAEL CITY ELEMENTARY	MARIN	SFP - Mod.	Consent 28
SANGER UNIFIED	FRESNO	SFP - New Constr.	Consent 14
SANGER UNIFIED	FRESNO	SFP - New Constr.	Consent 28
SANGER UNIFIED	FRESNO	SFP - New Constr.	Consent 28
SANTA ANA UNIFIED	ORANGE	SFP - New Constr.	Consent 103
SANTA MARIA-BONITA	SANTA BARBARA	SFP - New Constr.	Consent 28
SANTA PAULA UNIFIED	VENTURA	SFP - Mod.	Consent 28
SIMI VALLEY UNIFIED	VENTURA	SFP - Mod.	Consent 28
SOQUEL UNION ELEMENTARY	SANTA CRUZ	SFP - New Constr.	Consent 14

School District	County	Category	Page No.
SOQUEL UNION ELEMENTARY	SANTA CRUZ	SFP - New Constr.	Consent 28
SOUTH PASADENA UNIFIED	LOS ANGELES	SFP - New Constr.	Consent 28
TULARE JOINT UNION HIGH	TULARE	SFP - New Constr.	Consent 14
TULARE JOINT UNION HIGH	TULARE	SFP - New Constr.	Consent 28
WALNUT VALLEY UNIFIED	LOS ANGELES	SFP - New Constr.	Consent 28
WILLIAM S. HART UNION HIGH	LOS ANGELES	SFP - New Constr.	Consent 14
WILLIAM S. HART UNION HIGH	LOS ANGELES	SFP - New Constr.	Consent 28
WILLIAM S. HART UNION HIGH	LOS ANGELES	SFP - New Constr.	Consent 28
WILLIAMS UNIFIED	COLUSA	SFP - New Constr.	Consent 28
WILLIAMS UNIFIED	COLUSA	SFP - New Constr.	Consent 28

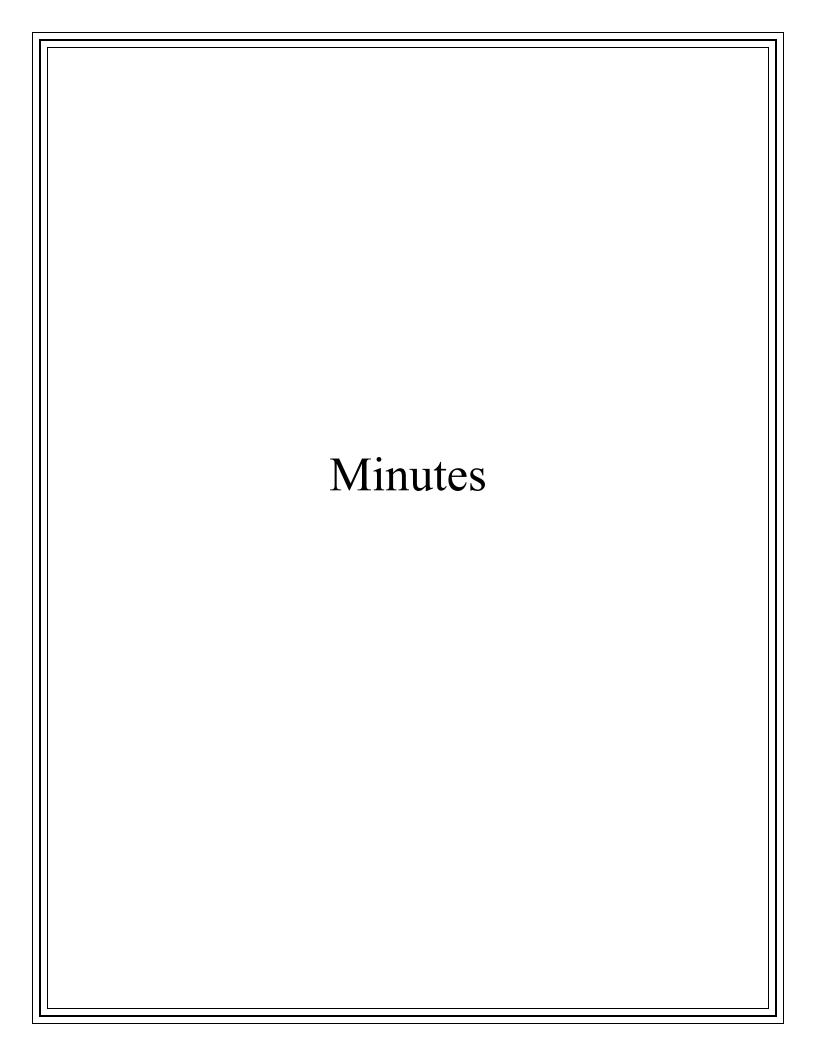
OPSC PROGRAM CODES

SCHOOL FACILITY PROGRAM (SFP)

- 50 NEW CONSTRUCTION
- 51 FACILITY HARDSHIP NEW CONSTRUCTION
- 52 SFP JOINT-USE
- 53 CRITICALLY OVERCROWDED SCHOOLS
- 54 CHARTER SCHOOL FACILITIES PROGRAM
- 55 CAREER TECH NEW CONSTRUCTION
- 56 OVERCROWDING RELIEF GRANT PROGRAM
- 57 MODERNIZATION
- 58 FACILITY HARDSHIP MODERNIZATION
- 59 CAREER TECH MODERNIZATION

OTHER PROGRAMS

- 25 STATE RELOCATABLE CLASSROOM PROGRAM
- 34 AIR CONDITIONING AND/OR INSULATION PROGRAM
- 40 DEFERRED MAINTENANCE PROGRAM
- 61 EMERGENCY REPAIR PROGRAM
- 70 FULL-DAY KINDERGARTEN FACILITIES GRANT PROGRAM NEW CONSTRUCTION
- 71 FULL-DAY KINDERGARTEN FACILITIES GRANT PROGRAM RETROFIT



MINUTES State Allocation Board January 25, 2023

Upon notice duly given, the meeting of the State Allocation Board (SAB) was held at the Department of General Services, Ziggurat Building, located at 707 3rd Street, 4th Floor, Room 4-221, in West Sacramento, California on January 25, 2023 at 4:00 p.m.

Ms. Gayle Miller, the SAB Chair, announced that pursuant to Senate Bill 189 (Chapter 48, Statutes of 2022) this meeting would be conducted by way of teleconference/Zoom meeting. The meeting was physically webcast from Room 4-221 in the Ziggurat Building in West Sacramento for anyone that would have liked to provide public comment in person.

Members of the SAB were present in order to establish a quorum for the meeting as follows:

- Gayle Miller, Chief Deputy Director, Policy, Department of Finance, designated representative for Joe Stephenshaw, Director, Department of Finance
- ➤ Ana Lasso, Director, Department of General Services
- Juan Mireles, Director, School Facilities and Transportation Services Division, California Department of Education (CDE), designated representative for Tony Thurmond, Superintendent of Public Instruction
- > Jeremy Smith, Governor's appointee
- Senator Scott Wilk
- Senator John Laird
- > Assembly Member Mia Bonta

Members of the SAB absent were as follows:

- Vacant, Senate Member
- Vacant, Assembly Member
- Vacant, Assembly Member

Representative of the SAB was as follows:

Lisa Silverman, Executive Officer

Representatives of the Department of General Services, Office of Public School Construction (OPSC), were as follows:

- Lisa Silverman, Executive Officer
- Barbara Kampmeinert, Deputy Executive Officer

Representative of the Department of General Services, Office of Legal Services, was as follows:

> Ephraim Egan, Staff Counsel

With a quorum present, Ms. Miller, Chair, called the meeting to order at 4:03 p.m.

PRIOR MINUTES

A motion was made, and seconded, to approve the November 28, 2022 meeting Minutes. The Chair called for a roll-call vote and the motion carried per the following votes:

MEMBER	AYE	NAY	ABSTAIN	ABSENT
Senator Wilk	X			
Senator Laird	X			
VACANT				
Assembly Member Bonta	X			
VACANT				
VACANT				
Juan Mireles	X			
Jeremy Smith	X			
Ana Lasso	X			
Gayle Miller	X			
Total	7			

Motion:	
Carried	Х

Failed

EXECUTIVE OFFICER'S STATEMENT

The Executive Officer informed the SAB of the following:

Recent Priority Funding Rounds Apportionments

The October 26, 2022 Priorities in Funding round represented \$802.6 million and 265 projects. As of January 6, 2023, OPSC received valid fund release authorizations for 169 unique projects totaling \$593.5 million in State funding. The November 28, 2022 Priorities in Funding round represented \$109.9 million and 50 projects. As of January 6, 2023, OPSC received valid fund release authorizations for 23 projects totaling \$42.6 million in State funding.

<u>Upcoming Filing Round for the California Preschool, Transitional Kindergarten and Full-Day Kindergarten Facilities Grant Program</u>

The second filing round for the expanded California Preschool, Transitional Kindergarten and Full-Day Kindergarten Facilities Grant Program opened February 1, 2023 and will close March 2, 2023. OPSC Online will be available for all applicants to complete the *Application for Funding*, (Form SAB 70-01) and to submit the entire application package, including Financial Hardship Program documentation, electronically.

Webinar – Financial Hardship and the California Preschool, Transitional Kindergarten and Full-Day Kindergarten Facilities Grant Program

OPSC conducted a free webinar via Zoom on January 18, 2023, in anticipation of the upcoming California Preschool, Transitional Kindergarten and Full-Day Kindergarten Facilities Grant Program (Program) filing round that opened February 1, 2023. The webinar provided information on accessing, completing, and submitting applications for this Program and the Financial Hardship Program, with a focus on completing applications in OPSC Online.

EXECUTIVE OFFICER'S STATEMENT (cont.)

Joint Agency Virtual Office Hours

OPSC and the California Department of Education (CDE) will host our first monthly virtual office hours session on Friday, February 3, 2023, from 11:00 a.m. to 12:00 p.m. No appointment is necessary. Future dates will be announced in the coming weeks. Staff from both agencies will be available for all school districts and interested stakeholders on a drop-in basis to provide assistance in all areas of the plan review and approval process, funding application and approval process, and construction and funding closeout process that is required for state-funded programs.

The SAB thanked staff for hosting the virtual office hours and was appreciative for the collaborative effort with CDE and for being innovative in getting people together.

Next SAB Meeting

The SAB and stakeholders were reminded that the next SAB meeting would be Wednesday, February 22, 2023 at 4:00 p.m. The meeting will be conducted by way of Zoom meeting and teleconference. Senate Bill 189 (Chapter 48, Statutes of 2022) permits the SAB to resume meetings remotely through June 30, 2023.

CONSENT ITEMS

A motion was made, and seconded, to approve the Consent calendar as presented. The Chair called for a roll-call vote and the motion carried per the following votes:

MEMBER	AYE	NAY	ABSTAIN	ABSENT
Senator Wilk	Х			
Senator Laird	X			
VACANT				
Assembly Member Bonta	X			
VACANT				
VACANT				
Juan Mireles	X			
Jeremy Smith	X			
Ana Lasso	X			
Gayle Miller	X			
Total	7			

Motion:		
Carried	X	
Failed	_	

FINANCIAL REPORTS

The SAB accepted the Financial Reports as presented.

APPEAL ITEMS

Seguoia Union High/San Mateo 50/69062-01-009

A motion was made, and seconded, to approve the District's requests which were to: 1) reinstate a School Facility Program application for New Construction funding at TIDE Academy; 2) approve this New Construction application for funding using the pupil grant eligibility based on the same enrollment period (2020/2021) in which the application was processed; and 3) allow an adjustment in the pupil grants from 405 9-12 pupil grants to 9 Severe SDC pupil grants as shown on Attachment C. The Chair called for a roll-call vote and the motion carried per the following votes:

MEMBER	AYE	NAY	ABSTAIN	ABSENT
Senator Wilk	X			
Senator Laird	X			
VACANT				
Assembly Member Bonta	X			
VACANT				
VACANT				
Juan Mireles	X			
Jeremy Smith	X			
Ana Lasso	X			
Gayle Miller	X			
Total	7			

Motion:		
Carried	X	
Failed		

ACTION ITEMS

Annual Adjustment to School Facility Program Grants

A motion was made, and seconded, to approve the staff's recommendation which adopted the increase of 9.30 percent for the 2023 School Facility Program grants based on the RS Means Construction Cost Index. The Chair called for a roll-call vote and the motion carried per the following votes:

MEMBER	AYE	NAY	ABSTAIN	ABSENT
Senator Wilk	Х			
Senator Laird	X			
VACANT				
Assembly Member Bonta	X			
VACANT				
VACANT				
Juan Mireles	X			
Jeremy Smith	X			
Ana Lasso	X			
Gayle Miller	X			
Total	7			

Motion:		_
Carried	X	
Failed		-

REPORTS, DISCUSSION, AND INFORMATION ITEMS

The SAB acknowledged the following reports:

- State Allocation Board Three-Month Projected Workload
- State Allocation Board Meeting Dates for the 2023 Calendar Year
- School Facility Program Unfunded List as of November 28, 2022
- School Facility Program Workload List of Applications Received Through December 31, 2022
- Emergency Time Extension Request Log as of January 25, 2023
- School Facility Program Applications Received Beyond Bond Authority List as of December 31, 2022
- Facility Hardship/Rehabilitation Approvals Without Funding as of November 28, 2022

CLOSED SESSION

The Chair announced that there would be no closed session held at this meeting.

ADJOURNMENT

Juan Sloemen

There being no further business to come before the SAB, the Chair adjourned the meeting at 4:26 p.m.

ATTACHMENT A

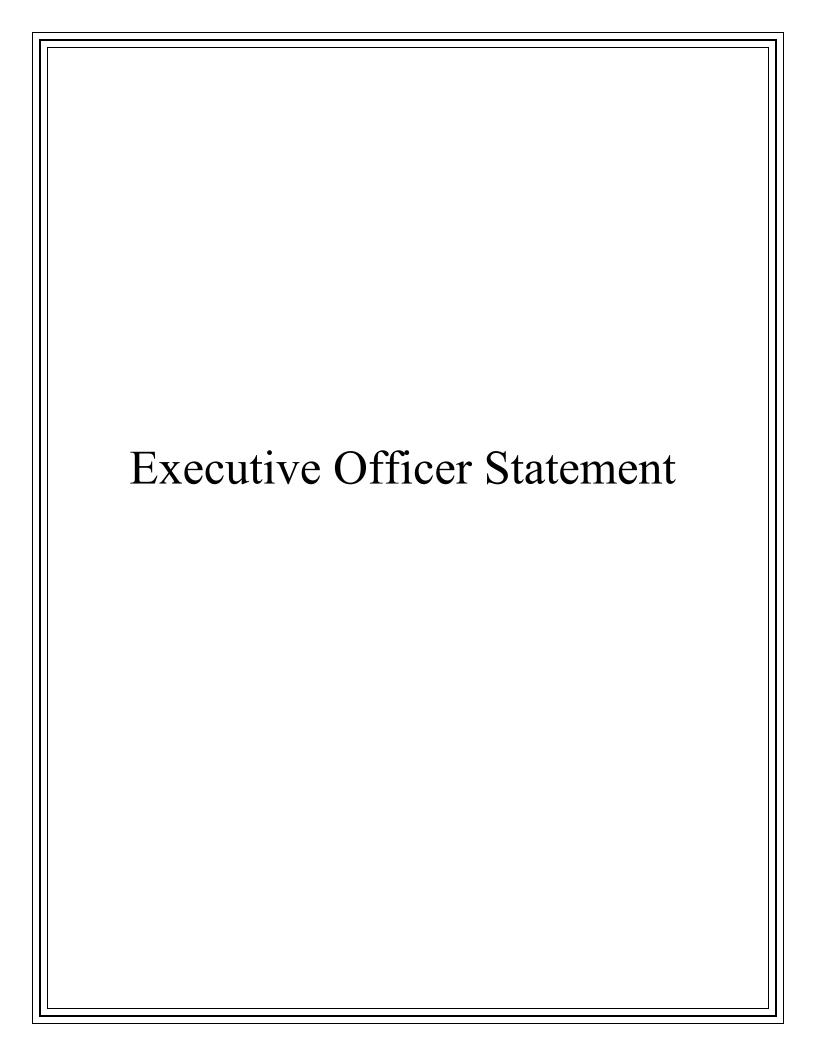
Approved Consent Items on 01/25/2023

Program	Application No.	School District	County Name
SFP - Mod.	57/63875-00-002	ARMONA UNION ELEMENTARY	KINGS
SFP - Mod.	57/64287-00-016	BALDWIN PARK UNIFIED	LOS ANGELES
SFP - Mod.	57/66985-00-006	BANNING UNIFIED	RIVERSIDE
SFP - Mod.	57/61820-00-000	DEL NORTE COUNTY UNIFIED	DEL NORTE
SFP - New Constr.	50/64477-00-010	EASTSIDE UNION	LOS ANGELES
SFP - New Constr.	50/67702-00-000	ETIWANDA ELEMENTARY	SAN BERNARDINO
SFP - New Constr.	50/63917-00-000	HANFORD ELEMENTARY	KINGS
SFP - Mod.	57/64600-00-000	HERMOSA BEACH CITY ELEMENTARY	LOS ANGELES
SFP - Mod.	58/66076-00-001	LAGUNITA ELEMENTARY	MONTEREY
SFP - New Constr.	50/64733-00-000	LOS ANGELES UNIFIED	LOS ANGELES
Continued Use	91/10272-00-000	MONTEREY COUNTY OFFICE OF EDUCATION	MONTEREY
SFP - Mod.	57/67124-00-000	MORENO VALLEY UNIFIED	RIVERSIDE
SFP - Mod.	57/64816-00-000	MOUNTAIN VIEW ELEMENTARY	LOS ANGELES
SFP - New Constr.	51/67181-00-001	PALO VERDE UNIFIED	RIVERSIDE
SFP - New Constr.	50/61788-00-000	PITTSBURG UNIFIED	CONTRA COSTA
Unused Sites	92/68478-00-000	SAN FRANCISCO UNIFIED	SAN FRANCISCO
SFP - Charter	54/67447-00-007	SAN JUAN UNIFIED	SACRAMENTO
SFP - Charter	54/61309-00-003	SAN LORENZO UNIFIED	ALAMEDA

ATTACHMENT A

Approved Consent Items on 01/25/2023

Program	Application No.	School District	County Name
SFP - Mod.	57/65458-00-000	SAN RAFAEL CITY ELEMENTARY	MARIN
SFP - New Constr.	50/69120-00-000	SANTA MARIA-BONITA	SANTA BARBARA
SFP - New Constr.	50/69062-00-000	SEQUOIA UNION HIGH	SAN MATEO
SFP - Career Tech	55/73361-00-001	SHORELINE UNIFIED	MARIN
SFP - Mod.	57/72603-00-000	SIMI VALLEY UNIFIED	VENTURA
SFP - New Constr.	50/69849-00-000	SOQUEL UNION ELEMENTARY	SANTA CRUZ
Unused Sites	92/69344-00-000	VISTA DEL MAR UNION	SANTA BARBARA
SFP - New Constr.	50/73460-00-000	WALNUT VALLEY UNIFIED	LOS ANGELES



EXECUTIVE OFFICER STATEMENT State Allocation Board Meeting, February 22, 2023

<u>CURRENT FILING ROUND FOR THE CALIFORNIA PRESCHOOL, TRANSITIONAL</u> KINDERGARTEN AND FULL-DAY KINDERGARTEN FACILITIES GRANT PROGRAM

The second filing round for the expanded California Preschool, Transitional Kindergarten and Full-Day Kindergarten Facilities Grant Program opened on February 1, 2023 and will be closing on March 2, 2023. As of February 6, 2023, OPSC has received three applications from one school district requesting an estimated \$7.5 million.

We highly recommend that all applicants use OPSC Online to submit their grant applications, that includes the *Application for Funding* (Form SAB 70-01), uploading the entire application supporting documentation package, and submitting the Financial Hardship Program documentation electronically, as well.

JOINT AGENCY VIRTUAL OFFICE HOURS

OPSC and the California Department of Education (CDE) hosted our first monthly virtual office hours session on Friday, February 3, 2023 from 11:00 a.m. to 12:00 p.m., no appointments were necessary. Staff from both agencies were available to provide assistance in all areas of the plan review and approval process, funding application and approval process, and construction and funding closeout process that is required for state-funded programs.

Twelve participants joined in the inaugural session! Future dates will be announced in the coming weeks.

OPSC ONLINE PROJECT TRACKING SYSTEM

On Wednesday, February 8, OPSC released a "beta" version of the new Project Tracking System in the OPSC Online environment. The updated Project Tracking System provides a simpler "fuzzy logic" search functionality than the original system created over 20 years ago.

For maximum transparency of state funding allocations, the system may be accessed from the OPSC Online login screen; however, users are not required to have an OPSC Online login. Users may click on Project Reporting in the application header to access the database.

The new Project Reporting functionality includes the following features:

- "Fuzzy Logic" search functionality Allows users to enter partial and/or combined search criteria to locate applications for school district projects.
- Includes information on Lease-Purchase Program, School Facility Program, and California Preschool, Transitional Kindergarten and Full-Day Kindergarten Facilities Grant Program projects.
- Project specific funding application information, including key application details used to determine the project funding eligibility.
- Project fund release information, including State Controller's Office's warrant release information.
- Project Budget Summary Provides an itemized summary of all grants provided for a project, including funding sources.
- Transaction History Lists every State Allocation Board approval for a project, all OPSC accounting activities such as fund release approvals, and State Controller's Office's warrant release dates.

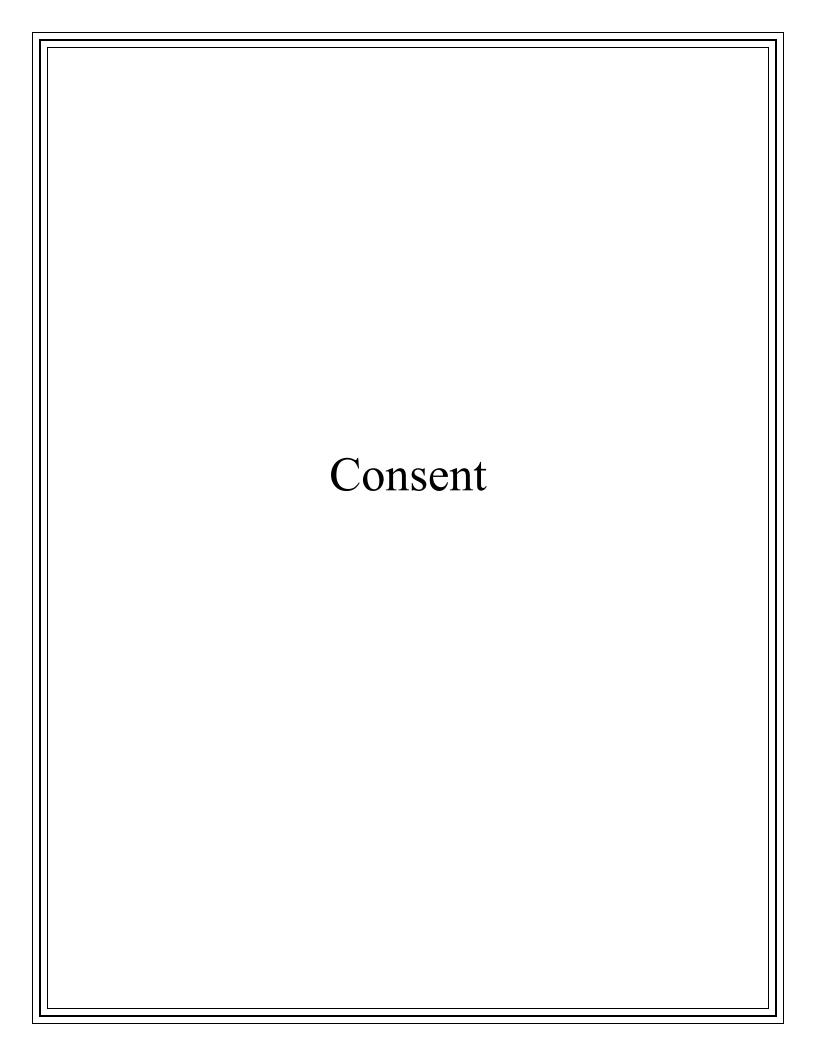
- Claim Schedule/Voucher ID Search Functionality Used by local county treasurers to deposit released funds into the correct school district's accounts.
- View New Construction and Modernization established and remaining eligibility baselines, including all State Allocation Board approved adjustments.

The "beta" version is currently in a near final development stage. Feedback may be provided to OPSCCommunications@dgs.ca.gov.

NEXT MEETING

As a result of Senate Bill 189 (Chapter 48, Statutes of 2022), the Board is permitted to resume meetings remotely via Zoom and teleconference through June 30, 2023.

The next meeting is scheduled for Wednesday, March 22, 2023 at 10:00 a.m. by way of Zoom meeting and teleconference.



Resolution: 2023-02-02

State of California State Allocation Board School Facility Program

This Resolution of the State Allocation Board (hereafter referred to as the "Board") is applicable to the appropriate sections of the Education Code and is described and filed in the office of the Executive Officer and will be made available to all interested parties as the Resolution pertains to the documents attached hereto. Said documents were acted upon by the Board at its meeting on February 22, 2023.

WHEREAS, the Board has previously approved or determined to be approvable a number of projects for construction or modernization eligibility of facilities for school districts and is making apportionments and/or unfunded approvals for the grant amounts for projects that meet the Board's criteria for the apportionment of grants pursuant to Education Code Sections 17072.10, 17078.52, 17078.70, 17079 or 17074.10 or Board Regulations 1859.81.1 or 1859.83;

WHEREAS, Treasury Regulations Section 1.150-2 require the State (on whose behalf the Board is acting) to declare its reasonable intent to provide grant funding to school districts, in accordance with Board policy and law, for costs of the projects with proceeds of State bonds;

NOW THEREFORE, BE IT RESOLVED:

- This Resolution is adopted by the Board for the purposes of establishing compliance with Treasury Regulations Section 1.150-2, and this Resolution does not bind the Board to make any additional apportionment, or bind the State to incur any indebtedness.
- The Board anticipates that some or all of the school districts listed on the list of "Projects" referred to in this Resolution will pay certain capital expenditures in connection with some or all of the project costs prior to the issuance of bonds by the State to pay for the grants for the projects. The reimbursement of such costs is consistent with the State's budgetary and financial circumstances, and in accordance with Board policy, as no other funds or accounts of the State have been budgeted or are available to pay the costs of the projects on either a short-term or a long-term basis.
- 3. The Board, acting on behalf of the State, hereby declares that it is the State's official intent to use proceeds of general obligation bonds and/or General Fund proceeds that may become available for such purpose, consistent with the requirements of law that are in effect at the time the funds are available, to provide grants in accordance with applicable laws and regulations.
- 4. This Resolution shall be continuously available for inspection by the general public during normal business hours at the offices of the Board at 707 3rd Street, West Sacramento, California, commencing within one week after the date of enactment of this Resolution.
- 5. Any eligibility determination does not constitute a commitment of future funding by the Board.

I, the undersigned, duly authorized as the Executive Officer of the State Allocation Board, do hereby certify the foregoing to be true and correct, and that this Resolution was adopted at a meeting of said Board on February 22, 2023 at West Sacramento, California.

Lisa Silverman
Executive Officer
State Allocation Board

Juan Stoermen

REPORT OF THE EXECUTIVE OFFICER State Allocation Board Meeting, February 22, 2023

SCHOOL FACILITY PROGRAM

PURPOSE OF REPORT

To present the Districts' requests for School Facility Program (SFP) eligibility approval.

DESCRIPTION

The school districts shown in the following sections have complied with State Allocation Board (Board) regulations regarding new construction or modernization eligibility determinations for the projects listed.

RECOMMENDATIONS

- 1. Approve the eligibility determinations for the districts/projects shown on the Attachment.
- 2. Provide that this approval of eligibility determination for the districts/projects listed does not constitute a commitment for future funding by the Board.
- 3. For purposes of any application for funding, provide that the district must comply with all requirements of law and regulations pertaining to the SFP.

ELIGIBILITY APPROVALS NEW CONSTRUCTION

<u>District</u>	Attendance Area	County	Application Number 50/	Justification Document Date	Site Baseline Eligibility K-6	Site Baseline Eligibility 7-8	Site Baseline Eligibility 9-12	Site Baseline Eligibility Non Severe	Site Baseline Eligibility Severe
Castro Valley Unified	District-Wide	Alameda	61150-00-000	01/17/2023	1,012	78	-1,373	33	-72
Grossmont Union High	Super HSAAs 12 and 13	San Diego	68130-15-000	01/11/2023	0	0	3,089	-182	261

ELIGIBILITY APPROVALS MODERNIZATION

<u>District</u>	School Name	County	Application Number	Justification Document	Site Baseline Eligibility				
			<u>57/</u>	<u>Date</u>	<u>K-6</u>	7-8	9-12	Non Severe	Severe
Center Joint Unified	North Country Elementary	Sacramento	73973-00-000	01/06/2022	577	0	0	13	9
Moreno Valley Unified	Sunnymead Middle	Riverside	67124-00-000	12/06/2022	0	786	0	43	7
Richgrove Elementary	Richgrove Elementary	Tulare	72082-00-000	12/15/2022	494	138	0	0	0
Robla Elementary	Taylor Street Elementary	Sacramento	67421-00-000	01/05/2023	392	0	0	10	0

REPORT OF THE EXECUTIVE OFFICER State Allocation Board Meeting, February 22, 2023

SCHOOL FACILITY PROGRAM

PURPOSE OF REPORT

To adjust the baseline eligibility for new construction and modernization projects under the Leroy F. Greene School Facilities Act of 1998.

DESCRIPTION

The districts listed on Attachment A have received eligibility approval for new construction. There has been a change in their baseline in accordance with the California Code of Regulations relating to the Leroy F. Greene School Facilities Act of 1998, Section 1859.51.

The districts listed on Attachment B have received eligibility approval for modernization. There has been a change in their baseline in accordance with the California Code of Regulations relating to the Leroy F. Greene School Facilities Act of 1998, Section 1859.61.

RECOMMENDATIONS

- 1. Approve an adjustment to the new construction eligibility baseline determination as shown on Attachment A.
- 2. Approve an adjustment to the modernization eligibility baseline determination as shown on Attachment B.
- 3. Provide that this approval of adjusted eligibility determination does not constitute a commitment for future funding by the State Allocation Board.

KEY TO ADJUSTMENTS

NEW CONSTRUCTION ONLY

- (a) Reduced by the number of pupils provided grants in a new construction School Facility Program (SFP) project and by the number of pupils that received a Preliminary Apportionment pursuant to Section 1859.140 or a Preliminary Charter School Apportionment pursuant to Regulation Section 1859.162.2.
- (b) Reduced by the number of pupils housed, based on the loading standards pursuant to Ed. Code Section 17071.25(a)(2)(A), in a new construction LPP project funded under the provisions of the LPP pursuant to Regulation Section 1859.12 or 1859.13.
- (c) Reduced by the number of pupils housed in additional classrooms constructed or purchased based on the loading standards, pursuant to Ed. Code Section 17071.25(a)(2)(A), in a modernization SFP project.
- (d) Adjusted as a result of audit findings made pursuant to Regulation Sections 1859.90 and 1859.105.
- (e) Increased/decreased by changes in projected enrollment in subsequent enrollment reporting years, except as provided in (j) below.
- (f) Adjusted as a result of errors or omissions by the district or by the Office of Public School Construction (OPSC).
- (g) Adjusted as result of amendments to the SFP Regulations that affect the eligibility.
- (h) Increased by the number of pupils eligible for grants pursuant to Regulation Section 1859.82(a).
- (i) Reduced by the number of pupils housed in classrooms provided after the baseline eligibility was determined by the State Allocation Board, with 12 exceptions at Regulation Section 1859.51(i).
- (j) For Small School Districts, following a 3-year period after the district's eligibility was approved by the Board, decreased by any reduction in projected enrollment, and by any increase in pupils in the latest CDE operational grant report per Ed. Code Sec. 42268.
- (k) Adjusted for any changes in classroom inventory as a result of a reorganization election.
- (I) For classroom loading standards adopted by the Board for non-severely and severely disabled individuals with exceptional needs.
- (m) As directed by the SAB due to finding a Material Inaccuracy pursuant to Section 1859.104.1.
- (n) Increased by the number of pupils that received a Preliminary Apportionment that was rescinded pursuant to Section 1859.148 or a Preliminary Charter School Apportionment that was rescinded pursuant to Section 1859.166.
- (o) Adjusted for operational grant changes as determined/provided by the California Department of Education.
- (p) For High School Attendance Area (HSAA) districts with Preliminary Apportionments within the 2002 or 2004 Critically Overcrowded School Facilities Account, adjusted in accordance with Regulation Section 1859.51(p)(1), (2), or (3).
- (q) Adjusted by the difference between the Alternative Enrollment Projection for the current enrollment reporting year and the projected enrollment determined pursuant to Section 1859.42 for the current enrollment reporting year, or by the eligibility remaining from this calculation that can no longer be utilized if the funds made available pursuant to EC Section 17071.75(a)(1)(A) have been exhausted.
- (r) Adjusted per Ed. Code Sec. 17071.75(b)(2) by the number of pupils housed, based on the loading standards per Ed. Code Sec. 17071.25(a)(2)(A), in any classroom(s) where title was relinquished to the School District receiving the transferred classrooms.

KEY TO ADJUSTMENTS

MODERNIZATION ONLY

- (a) Reduced by the number of pupils provided grants in a modernization SFP project or CSFP Rehabilitation project at the specific site.
- (b) Reduced by the number of pupils housed, based on the loading standard pursuant to EC Section 17071.25(a)(2), in a modernization LPP project funded under the LPP pursuant to Regulation Section 1859.14 and 1859.15.
- (c) Increased by changes in projected enrollment in subsequent enrollment reporting years.
- (d) (1) Increased for additional facilities not previously modernized with State funds, that become 25 years old, if permanent, or 20 years old, if portable or, (2) as a result of audit findings made pursuant to Regulation Sections 1859.90 and 1859.105.
- (e) Adjusted as a result of errors or omissions by the district or by the OPSC.
- (f) Adjusted as result of amendments to the Subgroup 5.5 Regulations that affect the eligibility.
- (g) For classroom loading standards adopted by the Board for non-severely and severely disabled individuals with exceptional needs.
- (h) As directed by the SAB due to finding a Material Inaccuracy pursuant to Regulation Section 1859.104.1.
- (i) Increased for facilities previously modernized with State funds, which qualify for an additional modernization apportionment pursuant to Regulation Section 1859.78.8.
- (j) Adjusted as a result of the Reconfiguration of an existing high school under the Small High School Program.
- (k) Decreased for facilities that were deemed eligible for modernization pursuant to Regulation Sections 1859.60 and 1859.61(d) and subsequently replaced, or will be replaced under a signed contract for construction or acquisition of facilities, in a project funded by the district without participation from the State.
- (I) Adjusted as a result of replaced eligible portables funded with the Overcrowding Relief Grant, per Ed. Code Section 17079 et seq.
- (m) Adjusted as a result of classrooms demolished and replaced pursuant to Regulation Section 1859.82.

District: <u>Arvin Union Elementary</u> Attendance Area: <u>District-Wide</u>

County: Kern

Application Number: <u>50/63313-00-000</u>

Ac	ljustment Type	K-6	7-8	9-12	Non-Severe	Severe
Current Baseline Eligibility		-200	161	0	-11	0
Adjustment Per This Item	е	234	-124	0	20	0
Net Baseline Eligibility		34	37	0	9	0
•						

District: <u>Capistrano Unified</u>
Attendance Area: <u>District-Wide</u>

County: Orange

Application Number: <u>50/66464-00-000</u>

Ac	ljustment Type	K-6	7-8	9-12	Non-Severe	Severe
Current Baseline Eligibility		2,303	1,383	5,379	-193	419
Adjustment Per This Item	е	-1,212	-1,323	-1,560	277	-54
Net Baseline Eligibility		1,091	60	3,819	84	365

District: <u>Castro Valley Unified</u> Attendance Area: <u>District-Wide</u>

County: Alameda

Application Number: <u>50/61150-00-000</u>

Ac	djustment Type	K-6	7-8	9-12	Non-Severe	Severe
Current Baseline Eligibility		0	0	0	0	0
Adjustment Per This Item	е	559	15	-33	-43	179
Net Baseline Eligibility		559	15	-33	-43	179

District: <u>Central Union High</u> Attendance Area: <u>District-Wide</u>

County: Imperial

Application Number: <u>50/63115-00-000</u>

Ad	ljustment Type	K-6	7-8	9-12	Non-Severe	Severe
Current Baseline Eligibility		0	0	686	-34	0
Adjustment Per This Item	е	0	0	292	-35	0
Net Baseline Eligibility	_	0	0	978	-69	0

District: Ceres Unified

Attendance Area: District-Wide

County: Stanislaus

Application Number: <u>50/71043-00-000</u>

Ac	djustment Type	K-6	7-8	9-12	Non-Severe	Severe
Current Baseline Eligibility		458	-1	470	-198	142
Adjustment Per This Item	е	-1,338	-102	97	-69	-45
Net Baseline Eligibility		-880	-103	567	-267	97

District: Fresno County Office of Education

Attendance Area: District-Wide

County: Fresno

Application Number: <u>50/10108-00-000</u>

A	djustment Type	K-6	7-8	9-12	Non-Severe	Severe
Current Baseline Eligibility		-4	0	-201	-26	580
Adjustment Per This Item	е	0	10	67	12	-296
Net Baseline Eligibility		-4	10	-134	-14	284

District: Grossmont Union High

Attendance Area: Granite/Steele/Monte/Valhalla

County: San Diego

Application Number: <u>50/68130-12-000</u>

Ac	ljustment Type	K-6	7-8	9-12	Non-Severe	Severe
Current Baseline Eligibility		0	0	-484	-84	3
Adjustment Per This Item	g	0	0	484	84	-3
Net Baseline Eligibility	_	0	0	0	0	0

District: Grossmont Union High

Attendance Area: El Cajon/El Capitan/Santana/WH

County: San Diego

Application Number: <u>50/68130-13-000</u>

Adjustm	ent Type	K-6	7-8	9-12	Non-Severe	Severe
Current Baseline Eligibility		0	0	-534	-103	191
Adjustment Per This Item	g	0	0	534	103	-191
Net Baseline Eligibility	_	0	0	0	0	0

District: Grossmont Union High

Attendance Area: Super HSAAs 12 And 13

County: San Diego

Application Number: <u>50/68130-15-000</u>

Aa	ljustment Type	K-6	7-8	9-12	Non-Severe	Severe
Current Baseline Eligibility		0	0	-3,089	-182	261
Adjustment Per This Item	İ	0	0	-2,689	0	-54
Net Baseline Eligibility		0	0	-400	-182	207

District: <u>Hermosa Beach City Elementary</u>

Attendance Area: District-Wide

County: Los Angeles

Application Number: <u>50/64600-00-000</u>

Ac	ljustment Type	K-6	7-8	9-12	Non-Severe	Severe
Current Baseline Eligibility		-138	-31	0	4	10
Adjustment Per This Item	С	-50	0	0	0	0
Net Baseline Eligibility	-	-188	-31	0	4	10

District: <u>Jurupa Unified</u>

Attendance Area: District-Wide

County: Riverside

Application Number: <u>50/67090-00-000</u>

Adj	justment Type	K-6	7-8	9-12	Non-Severe	Severe
Current Baseline Eligibility		-121	33	-436	-188	121
Adjustment Per This Item	е	906	-398	-988	-20	13
Net Baseline Eligibility		785	-365	-1,424	-208	134

District: <u>Kings Canyon Joint Unified</u> Attendance Area: <u>District-Wide</u>

County: Fresno

Application Number: <u>50/62265-00-000</u>

djustment Type	K-6	7-8	9-12	Non-Severe	Severe
	324	-169	185	23	-16
е	-1,033	-42	-57	35	-4
f	151	2	-2	1	0
i	0	0	-27	0	0
	-558	-209	99	59	-20
	e f i	324 e -1,033 f 151 i 0	324 -169 e -1,033 -42 f 151 2 i 0 0	324 -169 185 e -1,033 -42 -57 f 151 2 -2 i 0 0 -27	324 -169 185 23 e -1,033 -42 -57 35 f 151 2 -2 1 i 0 0 -27 0

District: <u>Long Beach Unified</u>
Attendance Area: <u>Wilson, Polytechnic Millikan Super</u>

County: Los Angeles

Application Number: 50/64725-05-000

Adj	ustment Type	K-6	7- 8	9-12	Non-Severe	Severe
Current Baseline Eligibility		-3,531	-2,628	1,285	-186	164
Adjustment Per This Item	е	-3,332	158	1,489	-158	315
Net Baseline Eligibility	_	-6,863	-2,470	2,774	-344	479

District: Orange Unified

Attendance Area: <u>District-Wide</u>

County: Orange

Application Number: <u>50/66621-00-000</u>

Adju	stment Type	K-6	7-8	9-12	Non-Severe	Severe
Current Baseline Eligibility		-5,097	-686	-18	-53	22
Adjustment Per This Item	С	0	0	-135	-26	0
Net Baseline Eligibility	_	-5,097	-686	-153	-79	22

District: Panama-Buena Vista Union Attendance Area: District-Wide

County: Kern

Application Number: <u>50/63362-00-000</u>

Ac	djustment Type	K-6	7- 8	9-12	Non-Severe	Severe
Current Baseline Eligibility		2,395	243	0	109	87
Adjustment Per This Item	е	3,516	627	0	210	146
Adjustment Per This Item	i	-175	0	0	0	0
Net Baseline Eligibility		5,736	870	0	319	233

District: Pierce Joint Unified Attendance Area: District-Wide

County: Colusa

Application Number: <u>50/61614-00-000</u>

Ac	ljustment Type	K-6	7-8	9-12	Non-Severe	Severe
Current Baseline Eligibility		132	61	-80	0	12
Adjustment Per This Item	i	-75	0	-135	0	0
Net Baseline Eligibility	_	57	61	-215	0	12

District: Pittsburg Unified

Attendance Area: District-Wide

County: Contra Costa

Application Number: <u>50/61788-00-000</u>

Ac	djustment Type	K-6	7-8	9-12	Non-Severe	Severe
Current Baseline Eligibility		966	-142	957	-276	104
Adjustment Per This Item	f	175	0	0	0	0
Net Baseline Eligibility		1,141	-142	957	-276	104

District: <u>Riverside Unified</u>
Attendance Area: <u>District-Wide</u>

County: Riverside

Application Number: <u>50/67215-00-000</u>

Ad	justment Type	K-6	7-8	9-12	Non-Severe	Severe
Current Baseline Eligibility		4,784	-221	4,493	686	352
Adjustment Per This Item	е	-524	-1,392	-3,767	-271	-113
Net Baseline Eligibility		4,260	-1,613	726	415	239

District: Sanger Unified

Attendance Area: District-Wide

County: Fresno

Application Number: <u>50/62414-00-000</u>

Ac	djustment Type	K-6	7-8	9-12	Non-Severe	Severe
Current Baseline Eligibility		1,096	265	-26	38	71
Adjustment Per This Item	i	-25	0	0	0	0
Adjustment Per This Item	i	0	0	-27	0	0
Net Baseline Eligibility	_	1,071	265	-53	38	71

District: <u>Soquel Union Elementary</u> Attendance Area: <u>District-Wide</u>

County: Santa Cruz

Application Number: <u>50/69849-00-000</u>

Ac	ljustment Type	K-6	7-8	9-12	Non-Severe	Severe
Current Baseline Eligibility		-55	-189	0	-15	14
Adjustment Per This Item	е	-478	-169	0	-13	-1
Net Baseline Eligibility	·	-553	-358	0	-28	13

District: <u>Tulare Joint Union High</u> Attendance Area: <u>District-Wide</u>

County: Tulare

Application Number: <u>50/72249-00-000</u>

Aa	ljustment Type	K-6	7-8	9-12	Non-Severe	Severe
Current Baseline Eligibility		0	0	166	112	0
Adjustment Per This Item	е	0	0	434	70	-8
Net Baseline Eligibility	_	0	0	600	182	-8

District: William S. Hart Union High Attendance Area: District-Wide

County: Los Angeles

Application Number: <u>50/65136-00-000</u>

Aa	ljustment Type	K-6	7- 8	9-12	Non-Severe	Severe
Current Baseline Eligibility		0	900	0	521	422
Adjustment Per This Item	е	0	564	-915	-171	-99
Net Baseline Eligibility		0	1,464	-915	350	323

District: Capistrano Unified

School Name: Ambuehl (Harold) Elementary

County: Orange

Application Number: <u>57/66464-00-000</u>

Aa	ljustment Type	K-6	7-8	9-12	Non-Severe	Severe
Current Baseline Eligibility	_	716	0	0	6	5
Adjustment Per This Item	d1	0	0	0	0	0
Net Baseline Eligibility	_	716	0	0	6	5

District: Cupertino Union

School Name: Eisenhower Elementary

County: Santa Clara

Application Number: <u>57/69419-00-000</u>

Ac	ljustment Type	K-6	7-8	9-12	Non-Severe	Severe
Current Baseline Eligibility	_	0	0	0	0	0
Adjustment Per This Item	d1	51	0	0	0	0
Adjustment Per This Item	С	27	0	0	0	0
Adjustment Per This Item	d1	0	0	0	0	11
Net Baseline Eligibility		78	0	0	0	11

District: Cupertino Union

School Name: Faria Elementary

County: Santa Clara

Application Number: <u>57/69419-00-000</u>

Aa	ljustment Type	K-6	7-8	9-12	Non-Severe	Severe
Current Baseline Eligibility	·	102	0	0	0	0
Adjustment Per This Item	С	0	0	0	0	0
Adjustment Per This Item	d1	200	0	0	0	0
Adjustment Per This Item	d1	75	0	0	0	0
Adjustment Per This Item	С	0	0	0	0	0
Net Baseline Eligibility	_	377	0	0	0	0

District: Cupertino Union

School Name: <u>Lincoln Elementary</u>

County: Santa Clara

Application Number: <u>57/69419-00-000</u>

Ad	djustment Type	K-6	7-8	9-12	Non-Severe	Severe
Current Baseline Eligibility	•	0	0	0	0	0
Adjustment Per This Item	d1	301	0	0	0	1
Adjustment Per This Item	d1	23	0	0	0	0
Net Baseline Eligibility		324	0	0	0	1

District: Cupertino Union

School Name: Nimitz Elementary

County: Santa Clara

Application Number: <u>57/69419-00-000</u>

Ac	ljustment Type	K-6	7-8	9-12	Non-Severe	Severe
Current Baseline Eligibility		7	0	0	0	0
Adjustment Per This Item	d1	49	0	0	0	0
Adjustment Per This Item	С	19	0	0	0	0
Adjustment Per This Item	d1	0	0	0	0	0
Net Baseline Eligibility	_	75	0	0	0	0

District: Fremont Unified

School Name: Washington High

County: Alameda

Application Number: <u>57/61176-00-000</u>

Aa	ljustment Type	K-6	7-8	9-12	Non-Severe	Severe
Current Baseline Eligibility		0	0	59	-41	-18
Adjustment Per This Item	е	0	0	-27	0	0
Adjustment Per This Item	g	0	0	-135	39	18
Adjustment Per This Item	d1	0	0	54	0	0
Adjustment Per This Item	С	0	0	0	0	0
Adjustment Per This Item	С	0	0	-82	7	21
Adjustment Per This Item	f	0	0	103	2	0
Net Baseline Eligibility		0	0	-28	7	21

District: Freshwater Elementary

School Name: Freshwater Elementary

County: <u>Humboldt</u>

Application Number: <u>57/62828-00-000</u>

Ac	ljustment Type	K-6	7-8	9-12	Non-Severe	Severe
Current Baseline Eligibility	-	0	0	0	0	0
Adjustment Per This Item	d1	0	0	0	0	0
Adjustment Per This Item	g	0	0	0	0	0
Adjustment Per This Item	С	37	36	0	0	0
Net Baseline Eligibility		37	36	0	0	0

State Allocation Board Meeting, February 22, 2023 ATTACHMENT B

District: Hermosa Beach City Elementary

School Name: Hermosa Valley

County: Los Angeles

Application Number: <u>57/64600-00-000</u>

Adjustment Type		K-6	7-8	9-12	Non-Severe	Severe
Current Baseline Eligibility		0	54	0	0	0
Adjustment Per This Item	d1	164	58	0	12	0
Adjustment Per This Item	С	-148	102	0	-12	5
Net Baseline Eligibility		16	214	0	0	5

District: <u>Island Union Elementary</u> School Name: <u>Island Elementary</u>

County: Kings

Application Number: <u>57/63933-00-000</u>

Adjustment Type		K-6	7-8	9-12	Non-Severe	Severe
Current Baseline Eligibility		0	0	0	0	0
Adjustment Per This Item	d1	191	43	0	0	0
Adjustment Per This Item	С	80	46	0	0	0
Net Baseline Eligibility	_	271	89	0	0	0

District: Kelseyville Unified

School Name: Kelseyville Elementary

County: Lake

Application Number: <u>57/64014-00-000</u>

Aa	ljustment Type	K-6	7-8	9-12	Non-Severe	Severe
Current Baseline Eligibility		250	0	0	5	0
Adjustment Per This Item	d1	66	0	0	0	13
Adjustment Per This Item	С	183	0	0	3	-5
Net Baseline Eligibility	_	499	0	0	8	8

District: Los Angeles Unified

School Name: Serrania Avenue Elementary

County: Los Angeles

Application Number: <u>57/64733-00-000</u>

Adjustment Type		K-6	7-8	9-12	Non-Severe	Severe
Current Baseline Eligibility	<u>-</u>	121	0	0	-18	-3
Adjustment Per This Item	g	-25	0	0	7	0
Adjustment Per This Item	f	-14	0	0	11	3
Adjustment Per This Item	d1	210	0	0	0	0
Net Baseline Eligibility	_	292	0	0	0	0

State Allocation Board Meeting, February 22, 2023 ATTACHMENT B

District: Moreno Valley Unified School Name: Sunnymead Middle

County: Riverside

Application Number: <u>57/67124-00-000</u>

Ac	ljustment Type	K-6	7-8	9-12	Non-Severe	Severe
Current Baseline Eligibility		0	786	0	43	7
Adjustment Per This Item	С	0	32	0	0	0
Net Baseline Eligibility	•	0	818	0	43	7

District: Novato Unified

School Name: Lynwood Elementary

County: Marin

Application Number: <u>57/65417-00-000</u>

Adjustment Type		K-6	7-8	9-12	Non-Severe	Severe
Current Baseline Eligibility		172	0	0	0	0
Adjustment Per This Item	е	0	0	0	0	0
Adjustment Per This Item	g	0	0	0	0	0
Net Baseline Eligibility		172	0	0	0	0

District: <u>Orange Unified</u> School Name: <u>Villa Park High</u>

County: Orange

Application Number: <u>57/66621-00-000</u>

Ac	ljustment Type	K-6	7-8	9-12	Non-Severe	Severe
Current Baseline Eligibility	_	0	0	1,368	67	24
Adjustment Per This Item	е	0	0	33	2	0
Adjustment Per This Item	d1	0	0	144	5	2
Net Baseline Eligibility	_	0	0	1,545	74	26

District: Redding Elementary

School Name: Manzanita Elementary

County: Shasta

Application Number: <u>57/70110-00-000</u>

Aa	Adjustment Type		7-8	9-12	Non-Severe	Severe
Current Baseline Eligibility		0	0	0	0	0
Adjustment Per This Item	g	0	0	0	0	0
Adjustment Per This Item	i	100	0	0	0	0
Adjustment Per This Item	С	0	0	0	0	0
Net Baseline Eligibility	•	100	0	0	0	0

State Allocation Board Meeting, February 22, 2023 ATTACHMENT B

District: Richgrove Elementary

School Name: Richgrove Elementary

County: Tulare

Application Number: <u>57/72082-00-000</u>

Ac	ljustment Type	K-6	7-8	9-12	Non-Severe	Severe
Current Baseline Eligibility	·	494	138	0	0	0
Adjustment Per This Item	а	-425	0	0	0	0
Net Baseline Eligibility	•	69	138	0	0	0

District: Riverside Unified

School Name: Madison Elementary

County: Riverside

Application Number: <u>57/67215-00-000</u>

Adjustment Type		K-6	7-8	9-12	Non-Severe	Severe
Current Baseline Eligibility		0	0	0	0	0
Adjustment Per This Item	d1	172	0	0	10	0
Net Baseline Eligibility	_	172	0	0	10	0

REPORT OF THE EXECUTIVE OFFICER State Allocation Board Meeting, February 22, 2023

SCHOOL FACILITY PROGRAM APPORTIONMENTS

PURPOSE OF REPORT

To present to the State Allocation Board (Board) a list of School Facility Program (SFP) applications for Apportionment.

DESCRIPTION

On September 21, 2022, the Board took action, due to the availability of General Fund proceeds, to return to making direct Apportionments while keeping the same benefits of the quick distribution of funds, as the priority funding system, by adopting proposed emergency regulations that revised the fund release deadlines from 18 months to either 180 calendar days for non-financial hardship school districts or 365 calendar days for school districts that qualify for financial hardship. The SFP new construction and modernization projects presented on the Attachment are in date order of a complete application being received by the Office of Public School Construction (OPSC) and are Ready for Apportionment. The list also includes health and safety facility hardship applications for funding that have been processed and are ready for approval regardless of received date.

AUTHORITY

SFP Regulation Section 1859.90 states:

- "(a) With the exception of an apportionment made pursuant to Sections 1859.81.1(e) or 1859.81.2, apportionments provided through the Priority Funding Process and subject to 1859.90.2, or of an Inactive Apportionment subject to Section 1859.96, the OPSC will release State funds that the Board has apportioned to the district after submittal, by the district, of the Form SAB 50-05 and a Grant Agreement, pursuant to Section 1859.90.4.
- (b) With the exception of an apportionment made for a Type II Joint-Use Project, not part of a qualifying SFP Modernization project, pursuant to Article 12 of these Regulations, a district must submit the Form SAB 50-05 and Grant Agreement, within 180 calendar days of the Apportionment of the SFP grant for the project or within 365 calendar days for Apportionments that include financial hardship assistance. If the district does not submit the Form SAB 50-05 and Grant Agreement within the above specified time, the entire New Construction Adjusted Grant, or Modernization Adjusted Grant or Type I or II, part of a qualifying SFP Modernization, or Joint-Use Project apportionment shall be rescinded without

further Board action, and the pupils housed in the project, if applicable, will be added back to the district's baseline eligibility. The district may refile a new application for the project subject to district eligibility and available State funds at the time of resubmittal.

. . . . "

BACKGROUND

As part of the Governor's approved Budget Act for the 2022-2023 fiscal year, one-time General Fund dollars were appropriated to the Board in the amount of \$1.3 billion for new construction and modernization projects under the SFP. As a result of receiving funding for the SFP that is not contingent on bond sales, the Board was able to return to using an existing regulatory process that allows for Apportionments to be made on a flow basis outside the current Priority Funding process, which is designed to accommodate twice yearly bond sales. Making Apportionments on a flow basis will enable school districts to more quickly and efficiently access much needed cash for construction projects. In order to ensure that cash moves quickly once allocated to school districts, regulations were changed to shorten the deadlines for fund release from 18 months to either 180 calendar days or 365 calendar days for districts that qualify for financial hardship.

School districts must submit the Grant Agreement and a valid *Fund Release Authorization* (Form SAB 50-05) 180 calendar days from Board approval for non-financial hardship projects and 365 calendar days from Board approval for financial hardship projects.

RECOMMENDATIONS

- 1. Approve the SFP applications as presented on the Attachment.
- 2. Specify that the projects are subject to the fund release deadlines as outlined in SFP Regulation Section 1859.90.

ATTACHMENT School Facility Program Apportionments State Allocation Board Meeting, February 22, 2023

County	District	School Site	Application Number	Received Date	Grant Amount
ALAMEDA	CASTRO VALLEY UNIFIED	CASTRO VALLEY HIGH	50/61150-00-001	10/29/2018	\$1,848,793.00
ALAMEDA	CASTRO VALLEY UNIFIED	CASTRO VALLEY HIGH	50/61150-00-002	10/29/2018	\$325,333.00
SAN DIEGO	GROSSMONT UNION HIGH	MONTE VISTA HIGH	50/68130-15-001	10/29/2018	\$2,299,886.00
IMPERIAL	CENTRAL UNION HIGH	CENTRAL HIGH	50/63115-00-002	10/31/2018	\$19,772,174.00
FRESNO	FRESNO COUNTY OFFICE OF EDUCATION	SELMA HIGH	50/10108-00-008	11/6/2018	\$289,837.00
RIVERSIDE	JURUPA UNIFIED	WEST RIVERSIDE ELEMENTARY	50/67090-00-016	11/9/2018	\$6,416,395.00
SANTA BARBARA	SANTA MARIA-BONITA	MEASURE T ELEMENTARY	50/69120-00-022	11/16/2018	\$18,788,216.54
COLUSA	WILLIAMS UNIFIED	WILLIAMS ELEMENTARY	50/61622-00-002	11/19/2018	\$2,397,450.00
COLUSA	WILLIAMS UNIFIED	WILLIAMS JR/SR HIGH	50/61622-00-003	11/19/2018	\$2,220,864.33
COLUSA	PIERCE JOINT UNIFIED	ARBUCKLE ELEMENTARY	50/61614-00-005	11/20/2018	\$2,554,695.00
LOS ANGELES	WILLIAM S. HART UNION HIGH	HART (WILLIAM S.) SENIOR HIGH	50/65136-00-015	11/29/2018	\$8,395,321.00
FRESNO	SANGER UNIFIED	WASHINGTON ACADEMIC MIDDLE	50/62414-00-024	12/24/2018	\$616,181.00
ALAMEDA	FREMONT UNIFIED	WASHINGTON HIGH	57/61176-00-039	1/11/2019	\$572,879.00
SAN BERNARIDNO	ETIWANDA ELEMENTARY	JOHN L. GOLDEN ELEMENTARY	50/67702-00-016	1/15/2019	\$1,763,088.00
TULARE	TULARE JOINT UNION HIGH	TULARE UNION HIGH/AG FARM	50/72249-00-005	1/15/2019	\$7,175,996.00
SAN BERNARIDNO	ETIWANDA ELEMENTARY	DAVID W. LONG ELEMENTARY	50/67702-00-017	1/18/2019	\$1,818,796.00
TULARE	HOPE ELEMENTARY	HOPE ELEMENTARY	50/71944-00-002	1/18/2019	\$2.446.600.00
KINGS	LEMOORE UNION HIGH	LEMOORE HIGH	50/63982-00-003	1/18/2019	\$6,049,744.00
LOS ANGELES	SOUTH PASADENA UNIFIED	SOUTH PASADENA SENIOR HIGH	50/65029-00-004	1/18/2019	\$2,250,347.00
FRESNO	KINGS CANYON JOINT UNIFIED	REEDLEY MIDDLE COLLEGE HIGH	50/62265-00-011	1/28/2019	\$6,178,630.00
LOS ANGELES	LOS ANGELES UNIFIED	SERRANIA AVENUE ELEMENTARY	57/64733-00-711	2/4/2019	\$640,444.00
SAN BERNARIDNO	ETIWANDA ELEMENTARY	CARYN ELEMENTARY	50/67702-00-018	2/12/2019	\$1,150,776.00
LOS ANGELES	LOS ANGELES UNIFIED	BANNING (PHINEAS) SENIOR HIGH	57/64733-32-026	2/22/2019	\$7,437,077.00
STANISLAUS	CERES UNIFIED	CASWELL ELEMENTARY	50/71043-00-035	2/27/2019	\$1,820,416.00
KINGS	HANFORD ELEMENTARY	LINCOLN ELEMENTARY	50/63917-00-005	2/27/2019	\$1,955,678.00
LOS ANGELES	MOUNTAIN VIEW ELEMENTARY	LA PRIMARIA ELEMENTARY	57/64816-00-007	2/28/2019	\$2,786,050.00
LOS ANGELES	MOUNTAIN VIEW ELEMENTARY	VOORHIS (JERRY) ELEMENTARY	57/64816-00-008	2/28/2019	\$2,027,794.00
FRESNO	SANGER UNIFIED	SANGER HIGH	50/62414-00-025	3/12/2019	\$496,062.00
SACRAMENTO	ROBLA ELEMENTARY	TAYLOR STREET ELEMENTARY	57/67421-00-003	3/19/2019	\$2,677,426.00
LOS ANGELES	WILLIAM S. HART UNION HIGH	SIERRA VISTA JUNIOR HIGH	50/65136-00-016	3/19/2019	\$3,341,179.00
RIVERSIDE	MORENO VALLEY UNIFIED	SUNNYMEAD MIDDLE	57/67124-00-013	3/20/2019	\$6,318,651.00
CONTRA COSTA	PITTSBURG UNIFIED	PARKSIDE ELEMENTARY	50/61788-00-011	3/28/2019	\$6,477,688.00
KERN	PANAMA-BUENA VISTA UNION	PANAMA ELEMENTARY	50/63362-00-042	4/2/2019	\$11,228,544.00
SANTA CRUZ	SOQUEL UNION ELEMENTARY	SANTA CRUZ GARDENS ELEMENTARY	50/69849-00-002	4/2/2019	\$662,684.00
RIVERSIDE	RIVERSIDE UNIFIED	HARRISON ELEMENTARY	50/67215-00-031	4/4/2019	\$2,218,572.00
RIVERSIDE	RIVERSIDE UNIFIED	JEFFERSON ELEMENTARY	50/67215-00-031	4/5/2019	\$2,935,279.00
ORANGE	CAPISTRANO UNIFIED	ALISO NIGUEL HIGH	50/66464-00-024	4/10/2019	\$4,483,805.00
RIVERSIDE	RIVERSIDE UNIFIED	HIGHGROVE ELEMENTARY	50/67215-00-033	4/12/2019	\$6,153,752.00
LOS ANGELES	LONG BEACH UNIFIED	E. SATO ACADEMY OF MATH & SCIENCE	50/64725-05-003	4/15/2019	\$10,733,716.00
LAKE	KELSEYVILLE UNIFIED	KELSEYVILLE ELEMENTARY	57/64014-00-003	4/17/2019	\$2,648,247.00
TULARE	RICHGROVE ELEMENTARY	RICHGROVE ELEMENTARY	57/72082-00-004	4/18/2019	\$1,651,993.00
RIVERSIDE	RIVERSIDE UNIFIED	MADISON ELEMENTARY	50/67215-00-034	4/18/2019	\$3,814,130.00
RIVERSIDE		MADISON ELEMENTARY MADISON ELEMENTARY	57/67215-00-034	4/18/2019	\$1,249,565.00
	RIVERSIDE UNIFIED	SANTANA HIGH	50/68130-15-002		. , ,
SAN DIEGO	GROSSMONT UNION HIGH	BLANCHARD ELEMENTARY	57/76828-00-004	4/19/2019 4/20/2019	\$3,682,600.00 \$805,432.00
VENTURA	SANTA PAULA UNIFIED	SENECA ELEMENTARY	57/67124-00-015	4/20/2019	\$3,301,540.00
RIVERSIDE	MORENO VALLEY UNIFIED				
RIVERSIDE	MORENO VALLEY UNIFIED	BUTTERFIELD ELEMENTARY	57/67124-00-016	4/23/2019	\$5,852,255.00
SAN DIEGO	GROSSMONT UNION HIGH	WEST HILLS HIGH	57/68130-00-035	4/24/2019	\$2,494,665.00
LOS ANGELES	HERMOSA BEACH CITY ELEMENTARY	HERMOSA VISTA ELEMENTARY (AKA NORTH ELEM.)	57/64600-00-009	4/24/2019	\$3,776,088.00
LOS ANGELES	WALNUT VALLEY UNIFIED	COLLEGEWOOD ELEMENTARY	50/73460-00-011	4/24/2019	\$6,848,450.00

ATTACHMENT School Facility Program Apportionments State Allocation Board Meeting, February 22, 2023

County	District	School Site	Application Number	Received Date	Grant Amount
ORANGE	CAPISTRANO UNIFIED	AMBUEHL (HAROLD) ELEMENTARY	57/66464-00-023	4/25/2019	\$2,939,760.00
MARIN	SAN RAFAEL CITY ELEMENTARY	VENETIA VALLEY (AKA GALLINAS ELEMENTARY)	57/65458-00-016	4/25/2019	\$1,778,473.00
VENTURA	SIMI VALLEY UNIFIED	ROYAL HIGH	57/72603-00-034	4/25/2019	\$1,193,763.00
VENTURA	OCEAN VIEW ELEMENTARY	MAR VISTA ELEMENTARY	57/72512-00-006	4/30/2019	\$521,059.00
SACRAMENTO	CENTER JOINT UNIFIED	NORTH COUNTRY ELEMENTARY	57/73973-00-005	5/2/2019	\$4,094,421.00
SANTA CLARA	CUPERTINO UNION	FARIA ELEMENTARY	57/69419-00-031	5/2/2019	\$2,984,246.00
SANTA CLARA	CUPERTINO UNION	LINCOLN ELEMENTARY	57/69419-00-032	5/2/2019	\$2,833,571.00
SANTA CLARA	CUPERTINO UNION	EISENHOWER ELEMENTARY	57/69419-00-033	5/2/2019	\$1,120,644.00
SANTA CLARA	CUPERTINO UNION	NIMITZ ELEMENTARY	57/69419-00-034	5/2/2019	\$744,008.00
ORANGE	ORANGE UNIFIED	VILLA PARK HIGH	57/66621-00-057	5/2/2019	\$5,749,255.00

Program	Amount (in Dollars)
New Construction	\$161,611,677.87
Modernization	\$68,199,306.00
Total	\$229,810,983.87

Applicant:Castro Valley UnifiedPTN:61150 - 81Application No:50/61150-00-001County:AlamedaSchool Name:Castro Valley HighFiling Basis:District-wide

HISTORY OF PROJECT FUNDING

	Fund Code	Proposition		Previously Authorized		Authorized This Action	State Apportionment This Action
State Share							
NC/Add. Grant	001-2223	GF	\$		\$	1,848,793.00 \$	1,848,793.00
Applicant Share							
District Contribution						1,848,793.00	
Total			\$		0.00 \$	3,697,586.00 \$	1,848,793.00
Frankling Correct			_				

Funding Source: General Funds FY 2022/2023

APPLICATION DA	ATA	PROGRAM GRANT DATA				
Type of Project:	High School	Automatic Sprinkler System	\$	21,708.00		
Pupils Assigned:	K-6 : 81	Base Grant	\$	1,294,623.00		
Number of Classrooms:	3	Fire Detection	\$	1,539.00		
Addition to Existing Site:	No	Service Site Development	\$	198,701.00		
Use of Grants 1859.77.3(a):	No	Small Size Project	\$	155,355.00		
Use of Grants 1859.77.3(b):	Yes	Utilities	\$	176,867.00		
Master Plan Acres:	66.1	Total State Share (50%)		1,848,793.00		
Recommended Acres:	68.4	Applicant Share (50%)		1,848,793.00		
Existing Acres:	36.99	Total Project Cost	\$	3,697,586.00		
Proposed Acres:	0.0		_			

STIPULATED TERMS & NEXT STEPS

A valid Fund Release Authorization (Form SAB 50-05) must be signed by the designated District Representative and must be received by the Office of Public School Construction prior to 11:59 p.m. within 180 calendar days of SAB approval of the Apportionment for this project. The form may be submitted electronically via OPSC Online or via email to OPSCApplicationReviewTeam@dgs.ca.gov.

The Applicant shall ensure that it is in compliance with all applicable laws, regulations and certifications it made on the program forms.

The Applicant is required to submit a signed Grant Agreement for the project prior to or concurrent with a valid Fund Release Authorization (Form SAB 50-05). Failure to submit an executed Grant Agreement and valid Form SAB 50-05 prior to the deadline shall result in the Apportionment being rescinded without further board action.

The Applicant is responsible for ensuring that the project is compliant with Prevailing Wage Monitoring and/or Labor Compliance Program requirements at the time construction contracts are executed and/or construction commenced.

This application is in accordance with Regulation Section 1859.77.3(b), which allows districts to use their requested grants to build classrooms for grade levels other than the level of pupil grants requested.

State Share NC/Add. Grant

Proposed Acres:

HISTORY OF DRO IECT ELINDING

Applicant:Castro Valley UnifiedPTN:61150 - 84Application No:50/61150-00-002County:AlamedaSchool Name:Castro Valley HighFiling Basis:District-wide

IIIOTOK	. 0	ROSECT TONDING	<u> </u>		
					State
Proposition		Previously		Authorized	Apportionment
		Authorized		This Action	This Action
GF	\$		\$	325 333 00 \$	325 333 00

Applicant Share
District Contribution 325,333.00

0.0

Total \$ 0.00 \$ 650.666.00 \$

Funding Source: General Funds FY 2022/2023

Fund Code

001-2223

APPLICATION DATA		PROGRAM GRANT DATA			
Type of Project:	High School	Automatic Sprinkler System	\$	4,020.00	
Pupils Assigned:	K-6 : 15	Base Grant	\$	239,745.00	
Number of Classrooms:	1	Fire Detection	\$	285.00	
Addition to Existing Site:	No	Multi Level Construction	\$	28,769.00	
Use of Grants 1859.77.3(a):	No	Urban/Security/Impacted Site	\$	52,514.00	
Use of Grants 1859.77.3(b):	Yes	Total State Share (50%)		325,333.00	
Master Plan Acres:	66.1	Applicant Share (50%)		325,333.00	
Recommended Acres:	68.4	Total Project Cost	\$	650,666.00	
Existing Acres:	36.99				

STIPULATED TERMS & NEXT STEPS

A valid Fund Release Authorization (Form SAB 50-05) must be signed by the designated District Representative and must be received by the Office of Public School Construction prior to 11:59 p.m. within 180 calendar days of SAB approval of the Apportionment for this project. The form may be submitted electronically via OPSC Online or via email to OPSCApplicationReviewTeam@dgs.ca.gov.

The Applicant shall ensure that it is in compliance with all applicable laws, regulations and certifications it made on the program forms.

The Applicant is required to submit a signed Grant Agreement for the project prior to or concurrent with a valid Fund Release Authorization (Form SAB 50-05). Failure to submit an executed Grant Agreement and valid Form SAB 50-05 prior to the deadline shall result in the Apportionment being rescinded without further board action.

The Applicant is responsible for ensuring that the project is compliant with Prevailing Wage Monitoring and/or Labor Compliance Program requirements at the time construction contracts are executed and/or construction commenced.

This application is in accordance with Regulation Section 1859.77.3(b), which allows districts to use their requested grants to build classrooms for grade levels other than the level of pupil grants requested.

325.333.00

Applicant:Grossmont Union HighPTN:68130 - 269Application No:50/68130-15-001County:San Diego

School Name: Monte Vista High Filing Basis: Super HSAAs 12 and 13

HISTORY OF PROJECT FUNDING

	Fund	Proposition		Previously		Authorized	State Apportionment
	Code			Authorized		This Action	This Action
State Share							
NC/Add. Grant	001-2223	GF	\$		\$	2,299,886.00 \$	2,299,886.00
Applicant Share							
District Contribution						2,299,886.00	
Total			\$		0.00 \$	4,599,772.00 \$	2,299,886.00
Francisco Oceano			. =				

Funding Source: General Funds FY 2022/2023

APPLICATION DATA		PROGRAM G	PROGRAM GRANT DATA				
Type of Project:	High School	Automatic Sprinkler System	\$	8,937.00			
Pupils Assigned:		Base Grant	\$	580,743.00			
	9-12 : 27	Fire Detection	\$	1,161.00			
Number of Classrooms:	1	Service Site Development	\$	1,386,917.00			
Addition to Existing Site:	No	Small Size Project	\$	69,689.00			
Master Plan Acres:	66.0	Utilities	\$	252,439.00			
Recommended Acres:	47.0	Total State Share (50%)		2,299,886.00			
Existing Acres:	41.5	Applicant Share (50%)		2,299,886.00			
		Total Project Cost	\$	4,599,772.00			

STIPULATED TERMS & NEXT STEPS

A valid Fund Release Authorization (Form SAB 50-05) must be signed by the designated District Representative and must be received by the Office of Public School Construction prior to 11:59 p.m. within 180 calendar days of SAB approval of the Apportionment for this project. The form may be submitted electronically via OPSC Online or via email to OPSCApplicationReviewTeam@dgs.ca.gov.

The Applicant shall ensure that it is in compliance with all applicable laws, regulations and certifications it made on the program forms.

The Applicant is required to submit a signed Grant Agreement for the project prior to or concurrent with a valid Fund Release Authorization (Form SAB 50-05). Failure to submit an executed Grant Agreement and valid Form SAB 50-05 prior to the deadline shall result in the Apportionment being rescinded without further board action.

HISTORY OF PROJECT FUNDING

Applicant:Central Union HighPTN:63115 - 0013Application No:50/63115-00-002County:ImperialSchool Name:Central HighFiling Basis:District-wide

Fund Code

			State
Proposition	Previously	Authorized	Apportionment
	Authorized	This Action	This Action

 State Share

 NC/Add. Grant
 001-2223
 GF
 \$ 19,772,174.00 \$ 19,772,174.00

Applicant Share

District Contribution 19,772,174.00

Total \$ ______ \$ _____ \$ 39,544,348.00 \$ 19,772,174.00 Funding Source: General Funds FV 2022/2023

APPLICATION DATA		PROGRAM GRANT DATA				
Type of Project:	High School	Automatic Sprinkler System	\$	205,551.00		
Pupils Assigned:		Base Grant	\$	13,357,089.00		
	9-12 : 621	Fire Detection	\$	26,703.00		
Number of Classrooms:	23	Geographic Location	\$	909,277.00		
Addition to Existing Site:	No	Multi Level Construction	\$	1,602,851.00		
Master Plan Acres:	53.5	Off Site	\$	34,172.00		
Recommended Acres:	53.5	Service Site Development	\$	395,528.00		
Existing Acres:	28.7	Urban/Security/Impacted Site	\$	2,993,336.00		
Proposed Acres:	0.0	Utilities	\$	247,667.00		
Geographic Location	5%	Total State Share (50%)		19,772,174.00		
		Applicant Share (50%)		19,772,174.00		
		Total Project Cost	\$	39,544,348.00		

STIPULATED TERMS & NEXT STEPS

A valid Fund Release Authorization (Form SAB 50-05) must be signed by the designated District Representative and must be received by the Office of Public School Construction prior to 11:59 p.m. within 180 calendar days of SAB approval of the Apportionment for this project. The form may be submitted electronically via OPSC Online or via email to OPSCApplicationReviewTeam@dgs.ca.gov.

The Applicant shall ensure that it is in compliance with all applicable laws, regulations and certifications it made on the program forms.

The Applicant is required to submit a signed Grant Agreement for the project prior to or concurrent with a valid Fund Release Authorization (Form SAB 50-05). Failure to submit an executed Grant Agreement and valid Form SAB 50-05 prior to the deadline shall result in the Apportionment being rescinded without further board action.

Applicant:Fresno Co. Office Of Ed.PTN:10108 - 36Application No:50/10108-00-008County:FresnoSchool Name:Selma HighFiling Basis:District-wide

HISTORY OF PROJECT FUNDING							
	Fund Code	Proposition		Previously Authorized		Authorized This Action	State Apportionment This Action
State Share NC/Add. Grant Applicant Share	001-2223	GF	\$		\$	289,837.00 \$	289,837.00
District Contribution						289,837.00	
Total			\$	0.	.00 \$	579,674.00 \$	289,837.00

Funding Source: General Funds FY 2022/2023

APPLICATION	DATA	PROGRAM	GRANT DATA	
Type of Project:	High School	Base Grant	\$	224,555.00
Pupils Assigned:		Fire Detection	\$	400.00
	Severe: 5	Service Site Development	\$	7,612.00
Number of Classrooms:	1	Small Size Project	\$	26,947.00
Addition to Existing Site:	No	Utilities	\$	30,323.00
Master Plan Acres:	0.0	Total State Share (50%)		289,837.00
Recommended Acres:	0.0	Applicant Share (50%)		289,837.00
Existing Acres:	0.2	Total Project Cost	\$	579,674.00

STIPULATED TERMS & NEXT STEPS

A valid Fund Release Authorization (Form SAB 50-05) must be signed by the designated District Representative and must be received by the Office of Public School Construction prior to 11:59 p.m. within 180 calendar days of SAB approval of the Apportionment for this project. The form may be submitted electronically via OPSC Online or via email to OPSCApplicationReviewTeam@dgs.ca.gov.

The Applicant shall ensure that it is in compliance with all applicable laws, regulations and certifications it made on the program forms.

The Applicant is required to submit a signed Grant Agreement for the project prior to or concurrent with a valid Fund Release Authorization (Form SAB 50-05). Failure to submit an executed Grant Agreement and valid Form SAB 50-05 prior to the deadline shall result in the Apportionment being rescinded without further board action.

12,832,790.00 \$

6.416.395.00

Total

APPLICANT DATA

Applicant:Jurupa UnifiedPTN:67090 - 89Application No:50/67090-00-016County:RiversideSchool Name:West Riverside ElementaryFiling Basis:District-wide

HISTORY OF PROJECT FUNDING									
							State		
	Fund	Proposition		Previously		Authorized	Apportionment		
	Code			Authorized		This Action	This Action		
State Share									
NC/Add. Grant	001-2223	GF	\$		\$	6,416,395.00 \$	6,416,395.00		
Applicant Share									
District Contribution						6,416,395.00			

0.00 \$

Funding Source: General Funds FY 2022/2023

APPLICATION	DATA	PROGRAM GRANT DATA				
Type of Project:	Elementary School	Automatic Sprinkler System	\$	87,100.00		
Pupils Assigned:	K-6 : 325	Base Grant	\$	5,194,475.00		
Number of Classrooms:	13	Fire Detection	\$	6,175.00		
Addition to Existing Site:	No	Service Site Development	\$	1,012,996.00		
Master Plan Acres:	13.4	Utilities	\$	115,649.00		
Recommended Acres:	15.7	Total State Share (50%)		6,416,395.00		
Existing Acres:	12.13	Applicant Share (50%)		6,416,395.00		
Proposed Acres:	0.0	Total Project Cost	\$	12,832,790.00		

STIPULATED TERMS & NEXT STEPS

A valid Fund Release Authorization (Form SAB 50-05) must be signed by the designated District Representative and must be received by the Office of Public School Construction prior to 11:59 p.m. within 180 calendar days of SAB approval of the Apportionment for this project. The form may be submitted electronically via OPSC Online or via email to OPSCApplicationReviewTeam@dgs.ca.gov.

The Applicant shall ensure that it is in compliance with all applicable laws, regulations and certifications it made on the program forms.

The Applicant is required to submit a signed Grant Agreement for the project prior to or concurrent with a valid Fund Release Authorization (Form SAB 50-05). Failure to submit an executed Grant Agreement and valid Form SAB 50-05 prior to the deadline shall result in the Apportionment being rescinded without further board action.

۸D	ы	TN	7	TΛ
AP	-	MIN I	-DP	I A

Applicant:Santa Maria-BonitaPTN:69120 - 109Application No:50/69120-00-022County:Santa BarbaraSchool Name:Measure T ElementaryFiling Basis:District-wide

HISTORY OF PROJECT FUNDING										
	Fund Code	Proposition		Previously Authorized		Authorized This Action	State Apportionment This Action			
State Share NC/Add. Grant	001-2223	GF	\$		\$	18,788,216.54 \$	18,788,216.54			
Applicant Share District Contribution						18,788,216.54				
Total			\$	0.0	00 \$	37,576,433.08	18,788,216.54			

Funding Source:	General Funds FY 2022/2023
_	

APPLICATION D	DATA	PROGRAM GRANT DATA					
Type of Project:	Elementary School	2% of Appraised or Actual Value	\$	117,966.46			
Pupils Assigned:	K-6 : 726	Automatic Sprinkler System	\$	202,182.00			
	Severe: 9	Base Grant	\$	12,007,857.00			
Number of Classrooms:	31	DTSC Fees	\$	11,615.58			
Addition to Existing Site:	No	Fire Detection	\$	14,514.00			
Use of Grants 1859.77.3(a):	No	General Site	\$	1,071,417.00			
Use of Grants 1859.77.3(b):	Yes	Multi Level Construction	\$	1,102,827.00			
Master Plan Acres:	13.8	NC Site Acquisition	\$	2,949,161.50			
Recommended Acres:	10.4	Off Site	\$	20,013.00			
Existing Acres:	0.0	Service Site Development	\$	891,599.00			
Proposed Acres:	10.0	Therapy/Other Area	\$	147,506.00			
Therapy/Other Area	563.0 Sq. Ft	Therapy/Toilet Area	\$	46,060.00			
Therapy/Toilet Area	98.0 Sq. Ft	Utilities	\$	205,498.00			
• •		Total State Share (50%)	-	18,788,216.54			
		Applicant Share (50%)		18,788,216.54			
		Total Project Cost	\$	37,576,433.08			

STIPULATED TERMS & NEXT STEPS

A valid Fund Release Authorization (Form SAB 50-05) must be signed by the designated District Representative and must be received by the Office of Public School Construction prior to 11:59 p.m. within 180 calendar days of SAB approval of the Apportionment for this project. The form may be submitted electronically via OPSC Online or via email to OPSCApplicationReviewTeam@dgs.ca.gov.

The Applicant shall ensure that it is in compliance with all applicable laws, regulations and certifications it made on the program forms.

The Applicant is required to submit a signed Grant Agreement for the project prior to or concurrent with a valid Fund Release Authorization (Form SAB 50-05). Failure to submit an executed Grant Agreement and valid Form SAB 50-05 prior to the deadline shall result in the Apportionment being rescinded without further board action.

Applicant:Williams UnifiedPTN:61622 - 12Application No:50/61622-00-002County:ColusaSchool Name:Williams ElementaryFiling Basis:District-wide

HISTORY OF PROJECT FUNDING									
							State		
	Fund	Proposition		Previously		Authorized	Apportionment		
	Code			Authorized		This Action	This Action		
State Share									
NC Design Grant	001-2223	GF	\$		\$	1,198,725.00 \$	1,198,725.00		
Applicant Share									
District Contribution									
Financial Hardship	001-2223	GF				1,198,725.00	1,198,725.00		
Total			\$	0.00	\$	2,397,450.00 \$	2,397,450.00		
Funding Source:	General Fund	s FY 2022/2023							
APPLI	CATION DATA			PR	OG	RAM GRANT DATA			
Type of Project:	E	lementary Scho	ol Se	parate Design Grant					
Punile Assigned:		K 6. 375	To	tal Dagian (40% of Ba		Cront) ¢	2 207 450 00		

APPLICATION DATA		PROGRAM GRA	ANT DATA	
Type of Project:	Elementary School	Separate Design Grant		
Pupils Assigned:	K-6 : 375	Total Design (40% of Base Grant)	\$	2,397,450.00
Addition to Existing Site:	No	Total State Share (50%)	-	1,198,725.00
		Applicant Share (50%)	\$	1,198,725.00

STIPULATED TERMS & NEXT STEPS

The Applicant shall ensure that it is in compliance with all applicable laws, regulations and certifications it made on the program forms.

Pursuant to School Facility Program Regulation Section 1859.90, the Office of Public School Construction will release State funds to the District within 30 calendar days from the receipt of an executed Grant Agreement. The executed Grant Agreement must be signed by the designated District Representative and must be received by the Office of Public School Construction within 365 calendar days and prior to 11:59 p.m. of the board's approval of the Apportionment for this project. The form may be submitted electronically via OPSC Online or via email to OPSCApplicationReviewTeam@dgs.ca.gov.

Failure to submit an executed Grant Agreement within 365 days of the Apportionment shall result in the Apportionment being rescinded without further board action.

The Applicant is responsible for ensuring that the project is compliant with Prevailing Wage Monitoring and/or Labor Compliance Program requirements at the time construction contracts are executed and/or construction commenced.

The Applicant qualifies for financial hardship pursuant to School Facility Program Regulation Section 1859.81(c)(1). The Applicant's outstanding bonded indebtedness as of November 2, 2022, is at least 60 percent of its total bonding capacity.

APF	7	<u> </u>	NT	7	T A
API	∠ LI	LΑ	IVI.	IJŁ	A I A

Applicant:Williams UnifiedPTN:61622 - 13Application No:50/61622-00-003County:ColusaSchool Name:Williams Jr./Sr. High (AkaFiling Basis:District-wide

HISTORY OF PROJECT FUNDING										
	Fund Code	Proposition		Previously Authorized		Authorized This Action	State Apportionment This Action			
State Share										
NC Design Grant	001-2223	GF	\$		\$	1,462,612.00 \$	1,462,612.00			
Applicant Share										
District Contribution						704,359.67				
Financial Hardship	001-2223	GF				758,252.33	758,252.33			
Total			\$	0.0	00 \$	2,925,224.00 \$	2,220,864.33			
Funding Source:	General Fund	s FY 2022/2023								
APPLI	CATION DATA			Р	ROG	RAM GRANT DATA				
Type of Project:		High School	ol <u>Se</u>	parate Design Grar	<u>t</u>					
Pupils Assigned:			То	tal Design (40% of	Base	Grant) \$	2,925,224.00			

 Type of Project:
 High School
 Separate Design Grant
 Total Design (40% of Base Grant)
 \$ 2,925,224.00

 Pupils Assigned:
 9-12: 340
 Total State Share (50%)
 1,462,612.00

 Addition to Existing Site:
 No
 Applicant Share (50%)
 \$ 1,462,612.00

 STIPULATED TERMS & NEXT STEPS

The Applicant shall ensure that it is in compliance with all applicable laws, regulations and certifications it made on the program forms.

Pursuant to School Facility Program Regulation Section 1859.90, the Office of Public School Construction will release State funds to the District within 30 calendar days from the receipt of an executed Grant Agreement. The executed Grant Agreement must be signed by the designated District Representative and must be received by the Office of Public School Construction within 365 calendar days and prior to 11:59 p.m. of the board's approval of the Apportionment for this project. The form may be submitted electronically via OPSC Online or via email to OPSCApplicationReviewTeam@dgs.ca.gov.

Failure to submit an executed Grant Agreement within 365 days of the Apportionment shall result in the Apportionment being rescinded without further board action.

The Applicant is responsible for ensuring that the project is compliant with Prevailing Wage Monitoring and/or Labor Compliance Program requirements at the time construction contracts are executed and/or construction commenced.

The Applicant qualifies for financial hardship pursuant to School Facility Program Regulation Section 1859.81(c)(1). The Applicant's outstanding bonded indebtedness as of November 2, 2022, is at least 60 percent of its total bonding capacity.

ΔΡΙ	71 I	\sim	NIT	\neg	T A

Applicant:Pierce Joint UnifiedPTN:61614 - 22Application No:50/61614-00-005County:ColusaSchool Name:Arbuckle ElementaryFiling Basis:District-wide

HISTORY OF PROJECT FUNDING							
	Fund Code	Proposition		Previously Authorized		Authorized This Action	State Apportionment This Action
State Share NC/Add. Grant Applicant Share	001-2223	GF	\$		\$	2,554,695.00 \$	2,554,695.00
District Contribution Total			<u> </u>	0.0	 0	2,554,695.00 5,109,390.00 \$	2,554,695.00

Funding Source: General Funds FY 2022/2023

APPLICATION DATA		PROGRAM GRANT DATA			
Type of Project:	Elementary School	Automatic Sprinkler System	\$	35,331.00	
Pupils Assigned:	K-6 : 57	Base Grant	\$	1,974,486.00	
	7-8 : 39	Fire Detection	\$	2,778.00	
	Severe: 9	Project Assistance	\$	9,775.00	
Number of Classrooms:	5	Service Site Development	\$	355,205.00	
Addition to Existing Site:	No	Small Size Project	\$	78,979.00	
Use of Grants 1859.77.3(a):	No	Utilities	\$	98,141.00	
Use of Grants 1859.77.3(b):	Yes	Total State Share (50%)		2,554,695.00	
Master Plan Acres:	0.0	Applicant Share (50%)		2,554,695.00	
Recommended Acres:	10.5	Total Project Cost	\$	5,109,390.00	
Existing Acres:	7.16		_	_	

STIPULATED TERMS & NEXT STEPS

A valid Fund Release Authorization (Form SAB 50-05) must be signed by the designated District Representative and must be received by the Office of Public School Construction prior to 11:59 p.m. within 180 calendar days of SAB approval of the Apportionment for this project. The form may be submitted electronically via OPSC Online or via email to OPSCApplicationReviewTeam@dgs.ca.gov.

The Applicant shall ensure that it is in compliance with all applicable laws, regulations and certifications it made on the program forms.

The Applicant is required to submit a signed Grant Agreement for the project prior to or concurrent with a valid Fund Release Authorization (Form SAB 50-05). Failure to submit an executed Grant Agreement and valid Form SAB 50-05 prior to the deadline shall result in the Apportionment being rescinded without further board action.

65136 - 113

Los Angeles

District-wide

School Name:

Proposed Acres:

Filing Basis:

Applicant: William S. Hart Union High PTN: **Application No:** 50/65136-00-015 County:

Hart (William S.) Senior High

		HISTORY	OF P	ROJECT FUNDING	}		
	F1	D		D		Andhaninad	State
	Fund Code	Proposition		Previously Authorized		Authorized This Action	Apportionment This Action
Ctata Chara	Code			Authorized		This Action	THIS ACTION
State Share	004 0000	0.5	•		•	0.005.004.00.4	0.005.004.00
NC/Add. Grant	001-2223	GF	\$		\$	8,395,321.00 \$	8,395,321.00
Applicant Share							
District Contribution						8,395,321.00	
Total			\$	0.0	<u>00</u> \$	16,790,642.00 \$	8,395,321.00
Funding Source:	General Fund	ls FY 2022/2023	, —				

APPLICATION DA	TA	PROGRAM O	RANT DATA	
Type of Project:	High School	Automatic Sprinkler System	\$	102,080.00
Pupils Assigned:		Base Grant	\$	5,409,280.00
	7-8 : 320	Fire Detection	\$	8,000.00
Number of Classrooms:	13	Multi Level Construction	\$	649,114.00
Addition to Existing Site:	No	Service Site Development	\$	1,643,863.00
Use of Grants 1859.77.3(a):	No	Utilities	\$	582,984.00
Use of Grants 1859.77.3(b):	Yes	Total State Share (50%)		8,395,321.00
Master Plan Acres:	60.3	Applicant Share (50%)		8,395,321.00
Recommended Acres:	60.3	Total Project Cost	\$	16,790,642.00
Existing Acres:	44.8			

STIPULATED TERMS & NEXT STEPS

A valid Fund Release Authorization (Form SAB 50-05) must be signed by the designated District Representative and must be received by the Office of Public School Construction prior to 11:59 p.m. within 180 calendar days of SAB approval of the Apportionment for this project. The form may be submitted electronically via OPSC Online or via email to OPSCApplicationReviewTeam@dgs.ca.gov.

0.0

The Applicant shall ensure that it is in compliance with all applicable laws, regulations and certifications it made on the program forms.

The Applicant is required to submit a signed Grant Agreement for the project prior to or concurrent with a valid Fund Release Authorization (Form SAB 50-05). Failure to submit an executed Grant Agreement and valid Form SAB 50-05 prior to the deadline shall result in the Apportionment being rescinded without further board action.

The Applicant is responsible for ensuring that the project is compliant with Prevailing Wage Monitoring and/or Labor Compliance Program requirements at the time construction contracts are executed and/or construction commenced.

This application is in accordance with Regulation Section 1859.77.3(b), which allows Districts to use their requested grants to build classrooms for grade levels other than the level of pupil grants requested.

Existing Acres:

APPLICANT DATA

Applicant:Sanger UnifiedPTN:62414 - 149Application No:50/62414-00-024County:FresnoSchool Name:Washington Academic MiddleFiling Basis:District-wide

HISTORY OF PROJECT FUNDING								
	Fund Code	Proposition		Previously Authorized		Authorized This Action	State Apportionment This Action	
State Share NC/Add. Grant Applicant Share	001-2223	GF	\$		\$	616,181.00 \$	616,181.00	
District Contribution			_		0.00 \$	616,181.00 1,232,362.00 \$	616.181.00	

Funding Source: General Funds FY 2022/2023

APPLICATION D	DATA	PROGRAM	I GRANT DATA	
Type of Project:	Middle School	Base Grant	\$	591,640.00
Pupils Assigned:	K-6 : 34	Fire Detection	\$	875.00
	7-8 : 1	Small Size Project	\$	23,666.00
Number of Classrooms:	5	Total State Share (50%)		616,181.00
Addition to Existing Site:	No	Applicant Share (50%)		616,181.00
Master Plan Acres:	33.5	Total Project Cost	\$	1,232,362.00
Recommended Acres:	33.5			

STIPULATED TERMS & NEXT STEPS

A valid Fund Release Authorization (Form SAB 50-05) must be signed by the designated District Representative and must be received by the Office of Public School Construction prior to 11:59 p.m. within 180 calendar days of SAB approval of the Apportionment for this project. The form may be submitted electronically via OPSC Online or via email to OPSCApplicationReviewTeam@dgs.ca.gov.

42.6

The Applicant shall ensure that it is in compliance with all applicable laws, regulations and certifications it made on the program forms.

The Applicant is required to submit a signed Grant Agreement for the project prior to or concurrent with a valid Fund Release Authorization (Form SAB 50-05). Failure to submit an executed Grant Agreement and valid Form SAB 50-05 prior to the deadline shall result in the Apportionment being rescinded without further board action.

۸D	ВΙΙ	\sim	NIT	D_{\prime}	ATA	
AP	ᆫ	CA	IN I	IJ.	A I A	

 Applicant:
 Fremont Unified
 PTN:
 61176 - 209

 Application No:
 57/61176-00-039
 County:
 Alameda

School Name: Washington High

HISTORY OF PROJECT FUNDING

<u>-</u>							State
	Fund	Proposition		Previously	Authorized		Apportionment
	Code			Authorized	This Action		This Action
State Share							
Mod/Add. Grant	001-2223	GF	\$	\$	572,879.00	\$	572,879.00
Applicant Share							
District Contribution					381,919.33		
Total			\$	0.00 \$	954,798.33	\$	572,879.00
Funding Courses	Conoral Funda EV	วกวว/วกวว	=			=	

Funding Source: General Funds FY 2022/2023

	APPLICATION DATA	
Type of Project:		High School

Pupils Assigned Under 50 Yrs:

Non-Severe: 7

Severe: 21

PROGRAM GRANT DATA					
Accessibility Fire Grant	\$	14,945.00			
Base Grant - Under 50Yr	\$	498,155.00			
Small Size Project	\$	59,779.00			
Total State Share (60%)		572,879.00			
Applicant Share (40%)		381,919.33			
Total Project Cost	\$	954,798.33			

Recommended Acres: 49.6 Existing Acres: 40.4

STIPULATED TERMS & NEXT STEPS

A valid Fund Release Authorization (Form SAB 50-05) must be signed by the designated District Representative and must be received by the Office of Public School Construction prior to 11:59 p.m. within 180 calendar days of SAB approval of the Apportionment for this project. The form may be submitted electronically via OPSC Online or via email to OPSCApplicationReviewTeam@dgs.ca.gov.

The Applicant shall ensure that it is in compliance with all applicable laws, regulations and certifications it made on the program forms.

The Applicant is required to submit a signed Grant Agreement for the project prior to or concurrent with a valid Fund Release Authorization (Form SAB 50-05). Failure to submit an executed Grant Agreement and valid Form SAB 50-05 prior to the deadline shall result in the Apportionment being rescinded without further board action.

API) I	CAI	NT I	DΔ	TΔ

Applicant:Etiwanda ElementaryPTN:67702 - 88Application No:50/67702-00-016County:San BernardinoSchool Name:John L. Golden ElementaryFiling Basis:District-wide

		HISTORY	OF P	ROJECT FUNDING		
	Fund Code	Proposition		Previously Authorized	Authorized This Action	State Apportionment This Action
State Share NC/Add. Grant	001-2223	GF	\$		\$ 1,763,088.00 \$	1,763,088.00
Applicant Share District Contribution					 1,763,088.00	
Total			\$	0.00	\$ 3,526,176.00 \$	1,763,088.00

Funding Source: General Funds FY 2022/2023

APPLICATION DATA

PROGRAM GRANT DATA

Type of Project: Elementary School Automatic Sprinkler System \$ 24,924.00

Pupils Assigned:	K-6 : 93	Base Grant	\$ 1,486,419.00
Number of Classrooms:	4	Fire Detection	\$ 1,767.00
Addition to Existing Site:	No	Service Site Development	\$ 57,933.00
Master Plan Acres:	15.7	Small Size Project	\$ 178,370.00
Recommended Acres:	15.4	Utilities	\$ 13,675.00
Existing Acres:	13.9	Total State Share (50%)	 1,763,088.00
		Applicant Share (50%)	1.763.088.00

STIPULATED TERMS & NEXT STEPS

Total Project Cost

A valid Fund Release Authorization (Form SAB 50-05) must be signed by the designated District Representative and must be received by the Office of Public School Construction prior to 11:59 p.m. within 180 calendar days of SAB approval of the Apportionment for this project. The form may be submitted electronically via OPSC Online or via email to OPSCApplicationReviewTeam@dgs.ca.gov.

The Applicant shall ensure that it is in compliance with all applicable laws, regulations and certifications it made on the program forms.

The Applicant is required to submit a signed Grant Agreement for the project prior to or concurrent with a valid Fund Release Authorization (Form SAB 50-05). Failure to submit an executed Grant Agreement and valid Form SAB 50-05 prior to the deadline shall result in the Apportionment being rescinded without further board action.

The Applicant is responsible for ensuring that the project is compliant with Prevailing Wage Monitoring and/or Labor Compliance Program requirements at the time construction contracts are executed and/or construction commenced.

3.526.176.00

۸D	ы	TN	7	TΛ
AP	-	MIN I	-DP	I A

Applicant: Tulare Joint Union High PTN: 72249 - 33 **Application No:** 50/72249-00-005 Tulare County: District-wide **School Name:** Tulare Union High/Ag Farm Filing Basis:

THOTOKT OF TROOLOTTONDING

	Fund Code	Proposition		Previously Authorized		Authorized This Action	State Apportionment This Action
State Share							
NC/Add. Grant	001-2223	GF	\$		\$	7,175,996.00 \$	7,175,996.00
Applicant Share							
District Contribution						7,175,996.00	
Total			\$		0.00 \$	14,351,992.00 \$	7,175,996.00
Frankling Correct		=>/	. =				

HISTORY OF DRO JECT FLINDING

Funding Source: General Funds FY 2022/2023

APPLICATION I	DATA	PROGRAM GRANT DATA					
Type of Project:	High School	Automatic Sprinkler System	\$	72,820.00			
Pupils Assigned:		Base Grant	\$	4,731,980.00			
	9-12 : 220	Fire Detection	\$	9,460.00			
Number of Classrooms:	10	Multi Level Construction	\$	567,838.00			
Addition to Existing Site:	No	Off Site	\$	27,712.00			
Master Plan Acres:	52.7	Service Site Development	\$	211,867.00			
Recommended Acres:	49.7	Urban/Security/Impacted Site	\$	1,466,925.00			
Existing Acres:	23.0	Utilities	\$	87,394.00			
Proposed Acres:	0.0	Total State Share (50%)		7,175,996.00			
		Applicant Share (50%)		7,175,996.00			
		Total Project Cost	\$	14,351,992.00			

STIPULATED TERMS & NEXT STEPS

A valid Fund Release Authorization (Form SAB 50-05) must be signed by the designated District Representative and must be received by the Office of Public School Construction prior to 11:59 p.m. within 180 calendar days of SAB approval of the Apportionment for this project. The form may be submitted electronically via OPSC Online or via email to OPSCApplicationReviewTeam@dgs.ca.gov.

The Applicant shall ensure that it is in compliance with all applicable laws, regulations and certifications it made on the program forms.

The Applicant is required to submit a signed Grant Agreement for the project prior to or concurrent with a valid Fund Release Authorization (Form SAB 50-05). Failure to submit an executed Grant Agreement and valid Form SAB 50-05 prior to the deadline shall result in the Apportionment being rescinded without further board action.

APF	7 1	<u> </u>	NT	7	T A
API	∠ LI	LΑ	IVI.	IJŁ	A I A

Applicant:Etiwanda ElementaryPTN:67702 - 86Application No:50/67702-00-017County:San BernardinoSchool Name:David W. Long ElementaryFiling Basis:District-wide

		HISTORY	OF F	PROJECT FUNDING			
	Fund Code	Proposition		Previously Authorized		Authorized This Action	State Apportionment This Action
State Share							
NC/Add. Grant	001-2223	GF	\$		\$	1,818,796.00 \$	1,818,796.00
Applicant Share							
District Contribution						1,818,796.00	
Total			\$	0.0	0 \$	3,637,592.00 \$	1,818,796.00
Funding Source:	General Fund	s FY 2022/2023					

APPLICATION	DATA	PROGRAM GRANT DATA				
Type of Project:	Elementary School	Automatic Sprinkler System	\$	26,800.00		
Pupils Assigned:	K-6 : 100	Base Grant	\$	1,598,300.00		
Number of Classrooms:	4	Fire Detection	\$	1,900.00		
Addition to Existing Site:	No	Small Size Project	\$	191,796.00		
Master Plan Acres:	8.7	Total State Share (50%)		1,818,796.00		
Recommended Acres:	8.6	Applicant Share (50%)		1,818,796.00		
Existing Acres:	11.2	Total Project Cost	\$	3,637,592.00		

STIPULATED TERMS & NEXT STEPS

A valid Fund Release Authorization (Form SAB 50-05) must be signed by the designated District Representative and must be received by the Office of Public School Construction prior to 11:59 p.m. within 180 calendar days of SAB approval of the Apportionment for this project. The form may be submitted electronically via OPSC Online or via email to OPSCApplicationReviewTeam@dgs.ca.gov.

The Applicant shall ensure that it is in compliance with all applicable laws, regulations and certifications it made on the program forms.

The Applicant is required to submit a signed Grant Agreement for the project prior to or concurrent with a valid Fund Release Authorization (Form SAB 50-05). Failure to submit an executed Grant Agreement and valid Form SAB 50-05 prior to the deadline shall result in the Apportionment being rescinded without further board action.

A DDI	ICANT	DVIV
AFFL	JUAN I	DAIA

Applicant: Hope Elementary PTN: 71944 - 7 **Application No:** 50/71944-00-002 Tulare County: District-wide Hope Elementary Filing Basis: **School Name:**

School Name.	Hope Liemeni	.aı y		i iiiig basis.	DIS	.i ict-wide	
		HISTORY	OF	PROJECT FUNDING			
	Fund Code	Proposition		Previously Authorized		Authorized This Action	State Apportionment This Action
State Share							
NC Design Grant	001-2223	GF	\$		\$	1,223,300.00 \$	1,223,300.00
Applicant Share							
District Contribution							
Financial Hardship	001-2223	GF				1,223,300.00	1,223,300.00
Total			\$	0.00	\$	2,446,600.00 \$	2,446,600.00
Funding Source:	General Fund	s FY 2022/2023	=				
APPL	CATION DATA			PRO	OGF	RAM GRANT DATA	
Type of Project:	E	lementary Schoo	ol 💲	Separate Design Grant			
Pupils Assigned:		K-6 : 315	7	Total Design (40% of Ba	se (Grant) \$	2,446,600.00
		7-8 : 64	-	Total State Share (50%)			1,223,300.00

1,223,300.00 Addition to Existing Site: No **Applicant Share (50%)** STIPULATED TERMS & NEXT STEPS

The Applicant shall ensure that it is in compliance with all applicable laws, regulations and certifications it made on the program forms.

The Applicant is responsible for ensuring that the project is compliant with Prevailing Wage Monitoring and/or Labor Compliance Program requirements at the time construction contracts are executed and/or construction commenced.

The Applicant qualifies for financial hardship pursuant to School Facility Program Regulation Section 1859.81(c)(4). The Applicant's total bonding capacity as of March 10, 2022 is \$5 million or less.

Pursuant to School Facility Program Regulation Section 1859.90, the Office of Public School Construction will release State funds to the District within 30 calendar days from the receipt of an executed Grant Agreement. The executed Grant Agreement must be signed by the designated District Representative and must be received by the Office of Public School Construction within 365 calendar days and prior to 11:59 p.m. of the board's approval of the Apportionment for this project. The form may be submitted electronically via OPSC Online or via email to OPSCApplicationReviewTeam@dgs.ca.gov.

Failure to submit an executed Grant Agreement within 365 days of the Apportionment shall result in the Apportionment being rescinded without further board action.

Δ	ΡI	DI	ı	C	Δ	N	Т	ח	Δ	TΑ	
_	ГΙ	_	_,	v	_	ıv	•	u	~		١.

HISTORY OF PROJECT FUNDING

Applicant:Lemoore Union HighPTN:63982 - 18Application No:50/63982-00-003County:KingsSchool Name:Lemoore HighFiling Basis:District-wide

I ROOLOT I CREING		
		State
Previously	Authorized	Apportionment
Authorized	This Action	This Action
	Previously	Previously Authorized

NC/Add. Grant 001-2223 GF \$ \$ 6,049,744.00 \$ 6,049,744.00 **Applicant Share**

District Contribution

State Share

 District Contribution
 6,049,744.00

 Total
 \$ 0.00 \$ 12,099,488.00 \$

Funding Source: General Funds FY 2022/2023

Fund Code

APPLICATION I	DATA	PROGRAM G	RANT DATA	
Type of Project:	High School	Automatic Sprinkler System	\$	80,433.00
Pupils Assigned:		Base Grant	\$	5,226,687.00
	9-12 : 243	Fire Detection	\$	10,449.00
Number of Classrooms:	9	Project Assistance	\$	9,775.00
Addition to Existing Site:	No	Service Site Development	\$	668,394.00
Master Plan Acres:	55.3	Utilities	\$	54,006.00
Recommended Acres:	52.7	Total State Share (50%)		6,049,744.00
Existing Acres:	79.3	Applicant Share (50%)		6,049,744.00
		Total Project Cost	\$	12,099,488.00

STIPULATED TERMS & NEXT STEPS

A valid Fund Release Authorization (Form SAB 50-05) must be signed by the designated District Representative and must be received by the Office of Public School Construction prior to 11:59 p.m. within 180 calendar days of SAB approval of the Apportionment for this project. The form may be submitted electronically via OPSC Online or via email to OPSCApplicationReviewTeam@dgs.ca.gov.

The Applicant shall ensure that it is in compliance with all applicable laws, regulations and certifications it made on the program forms.

The Applicant is required to submit a signed Grant Agreement for the project prior to or concurrent with a valid Fund Release Authorization (Form SAB 50-05). Failure to submit an executed Grant Agreement and valid Form SAB 50-05 prior to the deadline shall result in the Apportionment being rescinded without further board action.

The Applicant is responsible for ensuring that the project is compliant with Prevailing Wage Monitoring and/or Labor Compliance Program requirements at the time construction contracts are executed and/or construction commenced.

6.049.744.00

Proposed Acres:

Applicant:South Pasadena UnifiedPTN:65029 - 14Application No:50/65029-00-004County:Los AngelesSchool Name:South Pasadena Senior HighFiling Basis:District-wide

HISTORY OF PROJECT FUNDING								
	Fund Code	Proposition		Previously Authorized		Authorized This Action	State Apportionment This Action	
State Share NC/Add. Grant Applicant Share	001-2223	GF	\$		\$	2,250,347.00 \$	2,250,347.00	
District Contribution						2,250,347.00		
Total			\$	0.0	0 \$	4,500,694.00 \$	2,250,347.00	

Funding Source: General Funds FY 2022/2023

APPLICATION DATA

Type of Project: High School Automatic Sprinkler System \$ 28,944.00

Punils Assigned: K-6: 108 Base Grant \$ 1,726,164.00

i upiis Assigneu.	IX-0. 100	Dase Grant	Ψ	1,720,104.00
Number of Classrooms:	4	Fire Detection	\$	2,052.00
Addition to Existing Site:	No	Off Site	\$	76,301.00
Use of Grants 1859.77.3(a):	No	Service Site Development	\$	189,457.00
Use of Grants 1859.77.3(b):	Yes	Small Size Project	\$	69,047.00
Master Plan Acres:	47.0	Utilities	\$	158,382.00
Recommended Acres:	41.2	Total State Share (50%)		2,250,347.00
Existing Acres:	20.81	Applicant Share (50%)		2,250,347.00

STIPULATED TERMS & NEXT STEPS

Total Project Cost

A valid Fund Release Authorization (Form SAB 50-05) must be signed by the designated District Representative and must be received by the Office of Public School Construction prior to 11:59 p.m. within 180 calendar days of SAB approval of the Apportionment for this project. The form may be submitted electronically via OPSC Online or via email to OPSCApplicationReviewTeam@dgs.ca.gov.

0.0

The Applicant shall ensure that it is in compliance with all applicable laws, regulations and certifications it made on the program forms.

The Applicant is required to submit a signed Grant Agreement for the project prior to or concurrent with a valid Fund Release Authorization (Form SAB 50-05). Failure to submit an executed Grant Agreement and valid Form SAB 50-05 prior to the deadline shall result in the Apportionment being rescinded without further board action.

The Applicant is responsible for ensuring that the project is compliant with Prevailing Wage Monitoring and/or Labor Compliance Program requirements at the time construction contracts are executed and/or construction commenced.

4,500,694.00

۸D	ы	TN	7	TΛ
AP	-	MIN I	-DP	I A

HISTORY OF PROJECT FUNDING

Applicant:Kings Canyon Joint UnifiedPTN:62265 - 99Application No:50/62265-00-011County:FresnoSchool Name:Reedley Middle College HighFiling Basis:District-wide

Fund Code

			State
Proposition	Previously	Authorized	Apportionment
	Authorized	This Action	This Action

<u>State Share</u>

NC/Add. Grant

001-2223

GF \$ \$ 6,178,630.00 \$ 6,178,630.00

Applicant Share

District Contribution 6,178,630.00

Total \$ ______ \$ _____\$ 12,357,260.00 \$ 6,178,630.00 Funding Source: General Funds FY 2022/2023

APPLICATION DATA		PROGRAM GRANT DATA			
Type of Project:	High School	Automatic Sprinkler System	\$	41,706.00	
Pupils Assigned:		Base Grant	\$	2,710,134.00	
	9-12 : 126	Fire Detection	\$	5,418.00	
Number of Classrooms:	8	Multi Level Construction	\$	325,216.00	
Addition to Existing Site:	No	Off Site	\$	294,812.00	
Master Plan Acres:	23.2	Service Site Development	\$	238,930.00	
Recommended Acres:	19.2	Urban/Security/Impacted Site	\$	2,147,821.00	
Existing Acres:	0.94	Utilities	\$	414,593.00	
Proposed Acres:	0.0	Total State Share (50%)		6,178,630.00	
		Applicant Share (50%)		6,178,630.00	
		Total Project Cost	\$	12,357,260.00	

STIPULATED TERMS & NEXT STEPS

A valid Fund Release Authorization (Form SAB 50-05) must be signed by the designated District Representative and must be received by the Office of Public School Construction prior to 11:59 p.m. within 180 calendar days of SAB approval of the Apportionment for this project. The form may be submitted electronically via OPSC Online or via email to OPSCApplicationReviewTeam@dgs.ca.gov.

The Applicant shall ensure that it is in compliance with all applicable laws, regulations and certifications it made on the program forms.

The Applicant is required to submit a signed Grant Agreement for the project prior to or concurrent with a valid Fund Release Authorization (Form SAB 50-05). Failure to submit an executed Grant Agreement and valid Form SAB 50-05 prior to the deadline shall result in the Apportionment being rescinded without further board action.

 Applicant:
 Los Angeles Unified
 PTN:
 64733 - 4516

 Application No:
 57/64733-00-711
 County:
 Los Angeles

School Name: Serrania Avenue Elementary

|--|

	Fund Code	Proposition		Previously Authorized	Authorized This Action		State Apportionment This Action
State Share							
Mod/Add. Grant	001-2223	GF	\$	\$	640,444.00	\$	640,444.00
Applicant Share							
District Contribution					426,962.67		
Total			\$	0.00 \$	1,067,406.67	\$	640,444.00
Funding Source:	Conoral Funds EV	2022/2022	=			= =	

Funding Source: General Funds FY 2022/2023

APPLICATION D	ATA		PROGRAM (GRANT DATA	
Type of Project:	Elemer	ntary School	Accessibility Fire Grant	\$	18,654.00
Pupils Assigned Under 50 Yrs:	K-6:	98	Base Grant - Over 50Yr	\$	621,790.00
			Total State Share (60%)		640,444.00
Pupils Assigned Over 50 Yrs:	K-6:	3	Applicant Share (40%)		426,962.67
			Total Project Cost	\$	1,067,406.67

Recommended Acres: 12.4 Existing Acres: 7.9

STIPULATED TERMS & NEXT STEPS

A valid Fund Release Authorization (Form SAB 50-05) must be signed by the designated District Representative and must be received by the Office of Public School Construction prior to 11:59 p.m. within 180 calendar days of SAB approval of the Apportionment for this project. The form may be submitted electronically via OPSC Online or via email to OPSCApplicationReviewTeam@dgs.ca.gov.

The Applicant shall ensure that it is in compliance with all applicable laws, regulations and certifications it made on the program forms.

The Applicant is required to submit a signed Grant Agreement for the project prior to or concurrent with a valid Fund Release Authorization (Form SAB 50-05). Failure to submit an executed Grant Agreement and valid Form SAB 50-05 prior to the deadline shall result in the Apportionment being rescinded without further board action.

Proposed Acres:

۸D	ы	TN	7	TΛ
AP	-	MIN I	-DP	I A

Applicant:Etiwanda ElementaryPTN:67702 - 100Application No:50/67702-00-018County:San BernardinoSchool Name:Caryn ElementaryFiling Basis:District-wide

0.0

		HISTORY	OF F	ROJECT FUNDIN	G		
	Fund Code	Proposition		Previously Authorized		Authorized This Action	State Apportionment This Action
State Share NC/Add. Grant Applicant Share	001-2223	GF	\$		\$	1,150,776.00 \$	1,150,776.00
District Contribution						1,150,776.00	
Total			\$	0	.00 \$	2,301,552.00 \$	1,150,776.00

Funding Source: General Funds FY 2022/2023

Funding Source:	General Funds FY 2022/2023				
APPLICATION DATA		PROGRAM GRANT DATA			
Type of Project:	Elementary School	Base Grant	\$	1,150,776.00	
Pupils Assigned:	K-6: 72	Total State Share (50%)		1,150,776.00	
Number of Classrooms	: 4	Applicant Share (50%)		1,150,776.00	
Addition to Existing Sit	e: No	Total Project Cost	\$	2,301,552.00	
Master Plan Acres:	11.5				
Recommended Acres:	11.4				
Existing Acres:	8.5				

STIPULATED TERMS & NEXT STEPS

A valid Fund Release Authorization (Form SAB 50-05) must be signed by the designated District Representative and must be received by the Office of Public School Construction prior to 11:59 p.m. within 180 calendar days of SAB approval of the Apportionment for this project. The form may be submitted electronically via OPSC Online or via email to OPSCApplicationReviewTeam@dgs.ca.gov.

The Applicant shall ensure that it is in compliance with all applicable laws, regulations and certifications it made on the program forms.

The Applicant is required to submit a signed Grant Agreement for the project prior to or concurrent with a valid Fund Release Authorization (Form SAB 50-05). Failure to submit an executed Grant Agreement and valid Form SAB 50-05 prior to the deadline shall result in the Apportionment being rescinded without further board action.

 Applicant:
 Los Angeles Unified
 PTN:
 64733 - 5501

 Application No:
 57/64733-32-026
 County:
 Los Angeles

School Name: Banning (Phineas) Senior High

HISTORY	OF PROJEC	CT FUNDING

	Fund I	Propositior	1	Previously Authorized	Authorized This Action	State Apportionment This Action
State Share						
Mod/Add. Grant	001-2223	GF	\$	\$	7,437,077.00	\$ 7,437,077.00
Applicant Share						
District Contribution					4,958,051.33	
Total			\$	0.00 \$	12,395,128.33	\$ 7,437,077.00
Funding Source:	General Funds FY 2	022/2023	=			

APPLICATION DATA		PROGRAM GRA	NT DATA	
Type of Project:	High School	Accessibility Fire Grant	\$	175,197.00
Pupils Assigned Under 50 Yrs:		Base Grant - Under 50Yr	\$	5,839,911.00
9-1	2 693	Fire Detection	\$	137,214.00
		Urban / Security / Impacted Site	\$	1,284,755.00
		Total State Share (60%)		7,437,077.00
		Applicant Share (40%)		4,958,051.33
Recommended Acres:	60.8	Total Project Cost	\$	12,395,128.33
Existing Acres:	23.7			

STIPULATED TERMS & NEXT STEPS

A valid Fund Release Authorization (Form SAB 50-05) must be signed by the designated District Representative and must be received by the Office of Public School Construction prior to 11:59 p.m. within 180 calendar days of SAB approval of the Apportionment for this project. The form may be submitted electronically via OPSC Online or via email to OPSCApplicationReviewTeam@dgs.ca.gov.

The Applicant shall ensure that it is in compliance with all applicable laws, regulations and certifications it made on the program forms.

The Applicant is required to submit a signed Grant Agreement for the project prior to or concurrent with a valid Fund Release Authorization (Form SAB 50-05). Failure to submit an executed Grant Agreement and valid Form SAB 50-05 prior to the deadline shall result in the Apportionment being rescinded without further board action.

AP	PI I	CA	NT	DΔ	ТΔ

Applicant:Ceres UnifiedPTN:71043 - 103Application No:50/71043-00-035County:StanislausSchool Name:Caswell ElementaryFiling Basis:District-wide

		HISTORY	Y OF F	PROJECT FUNDI	NG		
	Fund Code	Proposition		Previously Authorized		Authorized This Action	State Apportionment This Action
State Share NC/Add. Grant Applicant Share District Contribution	001-2223	GF	\$		\$	1,820,416.00 \$	1,820,416.00
Total			\$		0.00 \$	3,640,832.00 \$	1,820,416.00

Funding Source: General Funds FY 2022/2023

APPLICATION [DATA	PROGRAM	GRANT DATA	
Type of Project:	Elementary School	Base Grant	\$	1,462,612.00
Pupils Assigned:		Fire Detection	\$	2,924.00
	9-12 : 68	Off Site	\$	20,555.00
Number of Classrooms:	4	Service Site Development	\$	137,183.00
Addition to Existing Site:	No	Small Size Project	\$	58,504.00
Use of Grants 1859.77.3(a):	No	Utilities	\$	138,638.00
Use of Grants 1859.77.3(b):	Yes	Total State Share (50%)		1,820,416.00
Master Plan Acres:	11.1	Applicant Share (50%)		1,820,416.00
Recommended Acres:	10.8	Total Project Cost	\$	3,640,832.00
Existing Acres:	10.0			

STIPULATED TERMS & NEXT STEPS

A valid Fund Release Authorization (Form SAB 50-05) must be signed by the designated District Representative and must be received by the Office of Public School Construction prior to 11:59 p.m. within 180 calendar days of SAB approval of the Apportionment for this project. The form may be submitted electronically via OPSC Online or via email to OPSCApplicationReviewTeam@dgs.ca.gov.

The Applicant shall ensure that it is in compliance with all applicable laws, regulations and certifications it made on the program forms.

The Applicant is required to submit a signed Grant Agreement for the project prior to or concurrent with a valid Fund Release Authorization (Form SAB 50-05). Failure to submit an executed Grant Agreement and valid Form SAB 50-05 prior to the deadline shall result in the Apportionment being rescinded without further board action.

Applicant:Hanford ElementaryPTN:63917 - 25Application No:50/63917-00-005County:KingsSchool Name:Lincoln ElementaryFiling Basis:District-wide

Fund

Code

			State
Proposition	Previously	Authorized	Apportionment
	Authorized	This Action	This Action

<u>State Share</u>
NC/Add. Grant
001-2223
GF \$ 1,955,678.00 \$ 1,955,678.00

HISTORY OF PROJECT FUNDING

Applicant Share

District Contribution 1,955,678.00

Total \$ ______ \$ _____ \$ 3,911,356.00 \$ 1,955,678.00 Funding Source: General Funds FY 2022/2023

APPLICATION	DATA	PROGRAM	GRANT DATA	
Type of Project:	Elementary School	Base Grant	\$	1,470,436.00
Pupils Assigned:	K-6 : 92	Fire Detection	\$	1,748.00
Number of Classrooms:	4	Off Site	\$	6,191.00
Addition to Existing Site:	No	Service Site Development	\$	98,245.00
Master Plan Acres:	10.8	Small Size Project	\$	176,452.00
Recommended Acres:	10.8	Utilities	\$	202,606.00
Existing Acres:	7.69	Total State Share (50%)		1,955,678.00
Proposed Acres:	0.0	Applicant Share (50%)		1,955,678.00
		Total Project Cost	\$	3,911,356.00

STIPULATED TERMS & NEXT STEPS

A valid Fund Release Authorization (Form SAB 50-05) must be signed by the designated District Representative and must be received by the Office of Public School Construction prior to 11:59 p.m. within 180 calendar days of SAB approval of the Apportionment for this project. The form may be submitted electronically via OPSC Online or via email to OPSCApplicationReviewTeam@dgs.ca.gov.

The Applicant shall ensure that it is in compliance with all applicable laws, regulations and certifications it made on the program forms.

The Applicant is required to submit a signed Grant Agreement for the project prior to or concurrent with a valid Fund Release Authorization (Form SAB 50-05). Failure to submit an executed Grant Agreement and valid Form SAB 50-05 prior to the deadline shall result in the Apportionment being rescinded without further board action.

Applicant:Mountain View ElementaryPTN:64816 - 36Application No:57/64816-00-007County:Los Angeles

School Name: La Primaria Elementary

HISTORY OF PROJECT FUNDING

-							State
	Fund	Proposition		Previously	Authorized		Apportionment
	Code			Authorized	This Action		This Action
State Share							
Mod/Add. Grant	001-2223	GF	\$	\$	2,786,050.00	\$	2,786,050.00
Applicant Share							
District Contribution					1,857,366.67		
Total			\$	0.00 \$	4,643,416.67	\$	2,786,050.00
F	0 I E I - E		=			_	

Funding Source: General Funds FY 2022/2023

· anamig course.	uuo						
APPLICATION D	ATA		PROGRAM GRANT DATA				
Type of Project:	Eleme	ntary School	ool Accessibility Fire Grant \$				
Pupils Assigned Under 50 Yrs:	K-6:	60	Base Grant - Over 50Yr	\$	2,013,690.00		
			Urban / Security / Impacted Site	\$	410,284.00		
Pupils Assigned Over 50 Yrs:	K-6:	195	Utilities	\$	301,665.00		
			Total State Share (60%)		2,786,050.00		
			Applicant Share (40%)		1,857,366.67		
Recommended Acres:		5.7	Total Project Cost	\$	4,643,416.67		
Existing Acres:		2.5					

STIPULATED TERMS & NEXT STEPS

A valid Fund Release Authorization (Form SAB 50-05) must be signed by the designated District Representative and must be received by the Office of Public School Construction prior to 11:59 p.m. within 180 calendar days of SAB approval of the Apportionment for this project. The form may be submitted electronically via OPSC Online or via email to OPSCApplicationReviewTeam@dgs.ca.gov.

The Applicant shall ensure that it is in compliance with all applicable laws, regulations and certifications it made on the program forms.

The Applicant is required to submit a signed Grant Agreement for the project prior to or concurrent with a valid Fund Release Authorization (Form SAB 50-05). Failure to submit an executed Grant Agreement and valid Form SAB 50-05 prior to the deadline shall result in the Apportionment being rescinded without further board action.

Applicant:Mountain View ElementaryPTN:64816 - 44Application No:57/64816-00-008County:Los Angeles

School Name: Voorhis (Jerry) Elementary

HISTORY OF PROJECT FUNDING

•						State
	Fund	Proposition	Previously	Authorized		Apportionment
	Code		Authorized	This Action		This Action
State Share						
Mod/Add. Grant	001-2223	GF	\$ \$	2,027,794.00	\$	2,027,794.00
Applicant Share						
District Contribution				1,351,862.67		
Total			\$ 0.00 \$	3,379,656.67	\$	2,027,794.00
Eunding Courses	Conoral Funda EV	2022/2022			_	

Funding Source: General Funds FY 2022/2023

APPLICATION D		PROGRAM GRANT DATA				
Type of Project:		ntary School	Accessibility Fire Grant	\$	51,850.00	
Pupils Assigned Under 50 Yrs:	K-6:	51	Base Grant - Over 50Yr	\$	1,728,345.00	
Non-Severe: 5		Utilities	\$	247,599.00		
			Total State Share (60%)		2,027,794.00	
Pupils Assigned Over 50 Yrs:	K-6:	143	Applicant Share (40%)		1,351,862.67	
Non	-Severe:	8	Total Project Cost	\$	3,379,656.67	

Recommended Acres: 6.9 Existing Acres: 4.7

STIPULATED TERMS & NEXT STEPS

A valid Fund Release Authorization (Form SAB 50-05) must be signed by the designated District Representative and must be received by the Office of Public School Construction prior to 11:59 p.m. within 180 calendar days of SAB approval of the Apportionment for this project. The form may be submitted electronically via OPSC Online or via email to OPSCApplicationReviewTeam@dgs.ca.gov.

The Applicant shall ensure that it is in compliance with all applicable laws, regulations and certifications it made on the program forms.

The Applicant is required to submit a signed Grant Agreement for the project prior to or concurrent with a valid Fund Release Authorization (Form SAB 50-05). Failure to submit an executed Grant Agreement and valid Form SAB 50-05 prior to the deadline shall result in the Apportionment being rescinded without further board action.

ΔP	PI	IC.A	NT	D/	ATA
\rightarrow	ГЬ		/I W I	$\boldsymbol{\nu}$	~

Applicant: Sanger Unified PTN: 62414 - 151 **Application No:** 50/62414-00-025 County: Fresno District-wide **School Name:** Sanger High Filing Basis:

HIS	IURY	OF	PRO	JECI	FUNDING	7

						State
	Fund	Proposition	Previously		Authorized	Apportionment
	Code		Authorized		This Action	This Action
State Share						
NC/Add. Grant	001-2223	GF	\$	\$	496,062.00 \$	496,062.00
Applicant Share						
District Contribution					496,062.00	
Total			\$ 0.0	00 \$	992,124.00 \$	496,062.00
Funding Source:	General Fund	s FY 2022/2023				

General 1	ulius i i LULL/LULS					
APPLICATION DA	ATA	PROGRAM GRANT DATA				
Type of Project:	High School	Base Grant	\$	495,473.00		
Pupils Assigned:	K-6 : 31	Fire Detection	\$	589.00		
Number of Classrooms:	3	Total State Share (50%)		496,062.00		
Addition to Existing Site:	No	Applicant Share (50%)		496,062.00		
Use of Grants 1859.77.3(a):	No	Total Project Cost	\$	992,124.00		
Use of Grants 1859.77.3(b):	Yes					
Master Plan Acres:	68.3					

68.3 **Recommended Acres:**

56.2 **Existing Acres:**

STIPULATED TERMS & NEXT STEPS

A valid Fund Release Authorization (Form SAB 50-05) must be signed by the designated District Representative and must be received by the Office of Public School Construction prior to 11:59 p.m. within 180 calendar days of SAB approval of the Apportionment for this project. The form may be submitted electronically via OPSC Online or via email to OPSCApplicationReviewTeam@dgs.ca.gov.

The Applicant shall ensure that it is in compliance with all applicable laws, regulations and certifications it made on the program forms.

The Applicant is required to submit a signed Grant Agreement for the project prior to or concurrent with a valid Fund Release Authorization (Form SAB 50-05). Failure to submit an executed Grant Agreement and valid Form SAB 50-05 prior to the deadline shall result in the Apportionment being rescinded without further board action.

Applicant:Robla ElementaryPTN:67421 - 24Application No:57/67421-00-003County:Sacramento

School Name: Taylor Street Elementary

HISTORY OF PROJECT FUNDING

							State
	Fund	Proposition		Previously	Authorized		Apportionment
	Code			Authorized	This Action		This Action
State Share							
Mod/Add. Grant	001-2223	GF	\$	\$	2,677,426.00	\$	2,677,426.00
Applicant Share							
District Contribution					1,784,950.67		
Total			\$	0.00 \$	4,462,376.67	\$	2,677,426.00
Eunding Courses	Conoral Funda EV 3	2022/2022	=			=	

Funding Source: General Funds FY 2022/2023

APPLICATION D		PROGRAM GRANT DATA				
Type of Project:	Eleme	ntary School	Accessibility Fire Grant	\$	75,464.00	
Pupils Assigned Under 50 Yrs:	K-6:	392	Base Grant - Under 50Yr	\$	2,515,482.00	
Non	-Severe:	10	Fire Detection	\$	81,266.00	
			Project Assistance	\$	5,214.00	
			Total State Share (60%)		2,677,426.00	
			Applicant Share (40%)		1,784,950.67	
Recommended Acres:		9.2	Total Project Cost	\$	4,462,376.67	
Existing Acres:		9.26				

STIPULATED TERMS & NEXT STEPS

A valid Fund Release Authorization (Form SAB 50-05) must be signed by the designated District Representative and must be received by the Office of Public School Construction prior to 11:59 p.m. within 180 calendar days of SAB approval of the Apportionment for this project. The form may be submitted electronically via OPSC Online or via email to OPSCApplicationReviewTeam@dgs.ca.gov.

The Applicant shall ensure that it is in compliance with all applicable laws, regulations and certifications it made on the program forms.

The Applicant is required to submit a signed Grant Agreement for the project prior to or concurrent with a valid Fund Release Authorization (Form SAB 50-05). Failure to submit an executed Grant Agreement and valid Form SAB 50-05 prior to the deadline shall result in the Apportionment being rescinded without further board action.

School Name:

Applicant:William S. Hart Union HighPTN:Application No:50/65136-00-016County:

Sierra Vista Junior High

County: Los Angeles
Filing Basis: District-wide

65136 - 110

HISTORY OF PROJECT FUNDING

							State
	Fund Code	Proposition		Previously Authorized		Authorized This Action	Apportionment This Action
State Share	Code			Authorized		THIS ACTION	THIS ACTION
NC/Add. Grant	001-2223	GF	\$		\$	3,341,179.00 \$	3,341,179.00
Applicant Share District Contribution						3,341,179.00	
Total			\$		0.00 \$	6,682,358.00 \$	3,341,179.00
Funding Source:	C	I- FV 2022/2022	` =			·	

Funding Source: General Funds FY 2022/2023

r ununing ocuree. Ger	ierai rulius FT 2022/2023					
APPLICATION DATA		PROGRAM GRANT DATA				
Type of Project:	Middle School	Base Grant	\$	1,624,460.00		
Pupils Assigned:		Fire Detection	\$	2,566.00		
	7-8: 73	Off Site	\$	30,060.00		
	Non-Severe: 13	Service Site Development	\$	890,873.00		
Number of Classrooms:	6	Small Size Project	\$	64,978.00		
Addition to Existing Site:	No	Utilities	\$	728,242.00		
Master Plan Acres:	19.9	Total State Share (50%)		3,341,179.00		
Recommended Acres:	15.0	Applicant Share (50%)		3,341,179.00		
Existing Acres:	21.2	Total Project Cost	\$	6,682,358.00		
Proposed Acres:	0.0			_		

STIPULATED TERMS & NEXT STEPS

A valid Fund Release Authorization (Form SAB 50-05) must be signed by the designated District Representative and must be received by the Office of Public School Construction prior to 11:59 p.m. within 180 calendar days of SAB approval of the Apportionment for this project. The form may be submitted electronically via OPSC Online or via email to OPSCApplicationReviewTeam@dgs.ca.gov.

The Applicant shall ensure that it is in compliance with all applicable laws, regulations and certifications it made on the program forms.

The Applicant is required to submit a signed Grant Agreement for the project prior to or concurrent with a valid Fund Release Authorization (Form SAB 50-05). Failure to submit an executed Grant Agreement and valid Form SAB 50-05 prior to the deadline shall result in the Apportionment being rescinded without further board action.

Applicant:Moreno Valley UnifiedPTN:67124 - 225Application No:57/67124-00-013County:Riverside

School Name: Sunnymead Middle

HISTORY OF PROJECT FUNDING

						State
	Fund	Proposition		Previously	Authorized	Apportionment
	Code			Authorized	This Action	This Action
State Share						
Mod/Add. Grant	001-2223	GF	\$	\$	6,318,651.00	\$ 6,318,651.00
Applicant Share						
District Contribution					4,212,434.00	
Total			\$	0.00 \$	10,531,085.00	\$ 6,318,651.00
F	Osmanal Funds FV	0000/0000	=			

Funding Source: General Funds FY 2022/2023

APPLICATION DATA		PROGRAM (RANT DATA	1
Type of Project:	Middle School	Accessibility Fire Grant	\$	178,753.00
Pupils Assigned Under 50 Yrs:		Base Grant - Under 50Yr	\$	5,958,431.00
7-8:	818	Fire Detection	\$	181,467.00
Non-Severe:	43	Total State Share (60%)		6,318,651.00
Severe:	7	Applicant Share (40%)		4,212,434.00
		Total Project Cost	<u> </u>	10,531,085.00

Recommended Acres: 22.8 Existing Acres: 22.0

STIPULATED TERMS & NEXT STEPS

A valid Fund Release Authorization (Form SAB 50-05) must be signed by the designated District Representative and must be received by the Office of Public School Construction prior to 11:59 p.m. within 180 calendar days of SAB approval of the Apportionment for this project. The form may be submitted electronically via OPSC Online or via email to OPSCApplicationReviewTeam@dgs.ca.gov.

The Applicant shall ensure that it is in compliance with all applicable laws, regulations and certifications it made on the program forms.

The Applicant is required to submit a signed Grant Agreement for the project prior to or concurrent with a valid Fund Release Authorization (Form SAB 50-05). Failure to submit an executed Grant Agreement and valid Form SAB 50-05 prior to the deadline shall result in the Apportionment being rescinded without further board action.

Applicant:Pittsburg UnifiedPTN:61788 - 90Application No:50/61788-00-011County:Contra CostaSchool Name:Parkside ElementaryFiling Basis:District-wide

			. •		•		
							State
	Fund	Proposition		Previously		Authorized	Apportionment
	Code			Authorized		This Action	This Action
State Share							
NC/Add. Grant	001-2223	GF	\$		\$	6,477,688.00 \$	6,477,688.00
Applicant Share							

HISTORY OF PROJECT FUNDING

Applicant Share

 District Contribution
 6,477,688.00

 Total
 \$ 0.00 \$ 12,955,376.00 \$

Funding Source: General Funds FY 2022/2023

APPLICATION DATA		PROGRAM GRANT DATA				
Type of Project:	Elementary School	Automatic Sprinkler System	\$	46,900.00		
Pupils Assigned:	K-6 : 175	Base Grant	\$	2,797,025.00		
Number of Classrooms:	7	Fire Detection	\$	3,325.00		
Addition to Existing Site:	No	Multi Level Construction	\$	335,643.00		
Master Plan Acres:	15.4	Service Site Development	\$	3,055,025.00		
Recommended Acres:	12.6	Small Size Project	\$	111,881.00		
Existing Acres:	10.2	Utilities	\$	127,889.00		
Proposed Acres:	0.0	Total State Share (50%)		6,477,688.00		
		Applicant Share (50%)		6,477,688.00		
		Total Project Cost	\$	12,955,376.00		

STIPULATED TERMS & NEXT STEPS

A valid Fund Release Authorization (Form SAB 50-05) must be signed by the designated District Representative and must be received by the Office of Public School Construction prior to 11:59 p.m. within 180 calendar days of SAB approval of the Apportionment for this project. The form may be submitted electronically via OPSC Online or via email to OPSCApplicationReviewTeam@dgs.ca.gov.

The Applicant shall ensure that it is in compliance with all applicable laws, regulations and certifications it made on the program forms.

The Applicant is required to submit a signed Grant Agreement for the project prior to or concurrent with a valid Fund Release Authorization (Form SAB 50-05). Failure to submit an executed Grant Agreement and valid Form SAB 50-05 prior to the deadline shall result in the Apportionment being rescinded without further board action.

The Applicant is responsible for ensuring that the project is compliant with Prevailing Wage Monitoring and/or Labor Compliance Program requirements at the time construction contracts are executed and/or construction commenced.

6,477,688.00

Applicant: Panama-Buena Vista Union **PTN**: 63362 - 126

Application No: 50/63362-00-042 County: Kern

School Name: Panama Elementary Filing Basis: District-wide

HISTORY OF PROJECT FUNDING

							State
	Fund	Proposition		Previously		Authorized	Apportionment
	Code			Authorized		This Action	This Action
State Share							
NC/Add. Grant	001-2223	GF	\$		\$	11,228,544.00 \$	11,228,544.00
Applicant Share							
District Contribution						11,228,544.00	
Total			\$		0.00 \$	22,457,088.00 \$	11,228,544.00
Total			^{\$} =		0.00 \$	22,457,088.00 \$	11,22

Funding Source: General Funds FY 2022/2023

APPLICATION DATA		PROGRAM GRANT DATA				
Type of Project:	Elementary School	Automatic Sprinkler System	\$	167,500.00		
Pupils Assigned:	K-6 : 625	Base Grant	\$	9,989,375.00		
Number of Classrooms:	25	Fire Detection	\$	11,875.00		
Addition to Existing Site:	No	Service Site Development	\$	1,059,794.00		
Master Plan Acres:	14.7	Total State Share (50%)		11,228,544.00		
Recommended Acres:	14.07	Applicant Share (50%)		11,228,544.00		
Existing Acres:	11.05	Total Project Cost	\$	22,457,088.00		

STIPULATED TERMS & NEXT STEPS

A valid Fund Release Authorization (Form SAB 50-05) must be signed by the designated District Representative and must be received by the Office of Public School Construction prior to 11:59 p.m. within 180 calendar days of SAB approval of the Apportionment for this project. The form may be submitted electronically via OPSC Online or via email to OPSCApplicationReviewTeam@dgs.ca.gov.

The Applicant shall ensure that it is in compliance with all applicable laws, regulations and certifications it made on the program forms.

The Applicant is required to submit a signed Grant Agreement for the project prior to or concurrent with a valid Fund Release Authorization (Form SAB 50-05). Failure to submit an executed Grant Agreement and valid Form SAB 50-05 prior to the deadline shall result in the Apportionment being rescinded without further board action.

Applicant:Soquel Union ElementaryPTN:69849 - 27Application No:50/69849-00-002County:Santa CruzSchool Name:Santa Cruz Gardens Elem.Filing Basis:District-wide

HISTORY OF PROJECT FUNDING								
	Fund Code	Proposition		Previously Authorized		Authorized This Action	State Apportionment This Action	
State Share								
NC/Add. Grant	001-2223	GF	\$		\$	662,684.00 \$	662,684.00	
Applicant Share								
District Contribution						662,684.00		
Total			\$	0.0	00 \$	1,325,368.00 \$	662,684.00	
Funding Source:	General Funds	s FY 2022/2023	-	_				

APPLICATION DATA		PROGRAM GRANT DATA					
Type of Project:	Elementary School	Automatic Sprinkler System	\$	7,614.00			
Pupils Assigned:		Base Grant	\$	404,199.00			
	Severe: 9	Fire Detection	\$	720.00			
Number of Classrooms:	1	Project Assistance	\$	9,775.00			
Addition to Existing Site:	No	Small Size Project	\$	48,504.00			
Master Plan Acres:	9.9	Therapy/Other Area	\$	156,152.00			
Recommended Acres:	7.2	Therapy/Toilet Area	\$	35,720.00			
Existing Acres:	7.02	Total State Share (50%)		662,684.00			
Therapy/Other Area	596.0 Sq. Ft	Applicant Share (50%)		662,684.00			
Therapy/Toilet Area	76.0 Sq. Ft	Total Project Cost	\$	1,325,368.00			

STIPULATED TERMS & NEXT STEPS

A valid Fund Release Authorization (Form SAB 50-05) must be signed by the designated District Representative and must be received by the Office of Public School Construction prior to 11:59 p.m. within 180 calendar days of SAB approval of the Apportionment for this project. The form may be submitted electronically via OPSC Online or via email to OPSCApplicationReviewTeam@dgs.ca.gov.

The Applicant shall ensure that it is in compliance with all applicable laws, regulations and certifications it made on the program forms.

The Applicant is required to submit a signed Grant Agreement for the project prior to or concurrent with a valid Fund Release Authorization (Form SAB 50-05). Failure to submit an executed Grant Agreement and valid Form SAB 50-05 prior to the deadline shall result in the Apportionment being rescinded without further board action.

Applicant: Riverside Unified PTN: 67215 - 261, 261

Application No:50/67215-00-031County:RiversideSchool Name:Harrison ElementaryFiling Basis:District-wide

HISTORY OF PROJECT FUNDING

					State
	Fund	Proposition	Previously	Authorized	Apportionment
	Code		Authorized	This Action	This Action
State Share					
NC/Add. Grant	001-2223	GF	\$	\$ 2,218,572.00 \$	2,218,572.00
Applicant Share					
District Contribution				\$ 2,218,572.00	
Total			\$ 0.00	\$ 4,437,144.00 \$	2,218,572.00

Funding Source: General Funds FY 2022/2023

APPLICATION DATA		PROGRAM GRANT DATA			
Type of Project:	Elementary School	Automatic Sprinkler System	\$	29,299.00	
Pupils Assigned:	K-6 : 25	Base Grant	\$	1,598,441.00	
	Non-Severe: 13	Fire Detection	\$	2,656.00	
	Severe: 18	Service Site Development	\$	307,245.00	
Number of Classrooms:	4	Small Size Project	\$	191,813.00	
Addition to Existing Site:	No	Utilities	\$	89,118.00	
Master Plan Acres:	9.9	Total State Share (50%)		2,218,572.00	
Recommended Acres:	9.8	Applicant Share (50%)		2,218,572.00	
Existing Acres:	10.0	Total Project Cost	\$	4,437,144.00	

STIPULATED TERMS & NEXT STEPS

A valid Fund Release Authorization (Form SAB 50-05) must be signed by the designated District Representative and must be received by the Office of Public School Construction prior to 11:59 p.m. within 180 calendar days of SAB approval of the Apportionment for this project. The form may be submitted electronically via OPSC Online or via email to OPSCApplicationReviewTeam@dgs.ca.gov.

The Applicant shall ensure that it is in compliance with all applicable laws, regulations and certifications it made on the program forms.

The Applicant is required to submit a signed Grant Agreement for the project prior to or concurrent with a valid Fund Release Authorization (Form SAB 50-05). Failure to submit an executed Grant Agreement and valid Form SAB 50-05 prior to the deadline shall result in the Apportionment being rescinded without further board action.

Applicant:Riverside UnifiedPTN:67215 - 256Application No:50/67215-00-032County:RiversideSchool Name:Jefferson ElementaryFiling Basis:District-wide

		HISTOR	OF F	PROJECT FUNDING	G		
	Fund Code	Proposition		Previously Authorized		Authorized This Action	State Apportionment This Action
State Share NC/Add. Grant Applicant Share	001-2223	GF	\$		\$	2,935,279.00 \$	2,935,279.00
District Contribution						2,935,279.00	
Total			\$	0.	00 \$	5,870,558.00 \$	2,935,279.00

Funding Source: General Funds FY 2022/2023

rananig Goardor Genera	ai i ulius i i 2022/2023			
APPLICATION DATA		PROGRAM G	RANT DATA	
Type of Project:	Elementary School	Automatic Sprinkler System	\$	40,200.00
Pupils Assigned:	K-6: 150	Base Grant	\$	2,397,450.00
Number of Classrooms:	6	Fire Detection	\$	2,850.00
Addition to Existing Site:	No	Service Site Development	\$	233,948.00
Master Plan Acres:	17.7	Small Size Project	\$	95,898.00
Recommended Acres:	14.3	Utilities	\$	164,933.00
Existing Acres:	10.0	Total State Share (50%)		2,935,279.00
		Applicant Share (50%)		2,935,279.00
		Total Project Cost	\$	5,870,558.00

STIPULATED TERMS & NEXT STEPS

A valid Fund Release Authorization (Form SAB 50-05) must be signed by the designated District Representative and must be received by the Office of Public School Construction prior to 11:59 p.m. within 180 calendar days of SAB approval of the Apportionment for this project. The form may be submitted electronically via OPSC Online or via email to OPSCApplicationReviewTeam@dgs.ca.gov.

The Applicant shall ensure that it is in compliance with all applicable laws, regulations and certifications it made on the program forms.

The Applicant is required to submit a signed Grant Agreement for the project prior to or concurrent with a valid Fund Release Authorization (Form SAB 50-05). Failure to submit an executed Grant Agreement and valid Form SAB 50-05 prior to the deadline shall result in the Apportionment being rescinded without further board action.

A DDI	ICA	NT	DATA	
APPI	_ICAI	IV I	DAIA	

Applicant:Capistrano UnifiedPTN:66464 - 163Application No:50/66464-00-024County:OrangeSchool Name:Aliso Niguel HighFiling Basis:District-wide

HISTORY OF PROJECT FUNDING

	Fund Code	Proposition		Previously Authorized		Authorized This Action	State Apportionment This Action
State Share							
NC/Add. Grant	001-2223	GF	\$		\$	4,483,805.00 \$	4,483,805.00
Applicant Share							
District Contribution						4,483,805.00	
Total			\$	_	0.00 \$	8,967,610.00 \$	4,483,805.00
Eunding Courses		=>/ 2022/2022	. =				· · · · · ·

Funding Source: General Funds FY 2022/2023

APPLICATION I	DATA	PROGRAM G	RANT DATA	
Type of Project:	High School	Automatic Sprinkler System	\$	53,622.00
Pupils Assigned:		Base Grant	\$	3,484,458.00
	9-12 : 162	Fire Detection	\$	6,966.00
Number of Classrooms:	6	Multi Level Construction	\$	418,135.00
Addition to Existing Site:	No	Off Site	\$	2,554.00
Master Plan Acres:	70.5	Service Site Development	\$	264,182.00
Recommended Acres:	70.5	Small Size Project	\$	139,378.00
Existing Acres:	44.16	Utilities	\$	114,510.00
Proposed Acres:	0.0	Total State Share (50%)		4,483,805.00
		Applicant Share (50%)		4,483,805.00
		Total Project Cost	\$	8,967,610.00

STIPULATED TERMS & NEXT STEPS

A valid Fund Release Authorization (Form SAB 50-05) must be signed by the designated District Representative and must be received by the Office of Public School Construction prior to 11:59 p.m. within 180 calendar days of SAB approval of the Apportionment for this project. The form may be submitted electronically via OPSC Online or via email to OPSCApplicationReviewTeam@dgs.ca.gov.

The Applicant shall ensure that it is in compliance with all applicable laws, regulations and certifications it made on the program forms.

The Applicant is required to submit a signed Grant Agreement for the project prior to or concurrent with a valid Fund Release Authorization (Form SAB 50-05). Failure to submit an executed Grant Agreement and valid Form SAB 50-05 prior to the deadline shall result in the Apportionment being rescinded without further board action.

ΔΡΙ	91	IC: A	NI	ΠΔ	ΤΔ

HISTORY OF PROJECT FUNDING

Applicant:Riverside UnifiedPTN:67215 - 260Application No:50/67215-00-033County:RiversideSchool Name:Highgrove ElementaryFiling Basis:District-wide

			State
Proposition	Previously	Authorized	Apportionment
	Authorized	This Action	This Action

NC/Add. Grant 001-2223 GF \$ 6,153,752.00 \$ 6,153,752.00 Applicant Share

<u> District Contribution</u>

State Share

 District Contribution
 6,153,752.00

 Total
 \$ 0.00 \$ 12,307,504.00 \$

Funding Source: General Funds FY 2022/2023

Fund Code

APPLICATION DATA		PROGRAM GRANT DATA			
Type of Project:	Elementary School	Automatic Sprinkler System	\$	80,400.00	
Pupils Assigned:	K-6 : 300	Base Grant	\$	4,794,900.00	
Number of Classrooms:	12	Fire Detection	\$	5,700.00	
Addition to Existing Site:	No	Multi Level Construction	\$	575,388.00	
Master Plan Acres:	17.4	Service Site Development	\$	503,628.00	
Recommended Acres:	14.0	Utilities	\$	193,736.00	
Existing Acres:	10.3	Total State Share (50%)		6,153,752.00	
Proposed Acres:	0.0	Applicant Share (50%)		6,153,752.00	
		Total Project Cost	\$	12,307,504.00	

STIPULATED TERMS & NEXT STEPS

A valid Fund Release Authorization (Form SAB 50-05) must be signed by the designated District Representative and must be received by the Office of Public School Construction prior to 11:59 p.m. within 180 calendar days of SAB approval of the Apportionment for this project. The form may be submitted electronically via OPSC Online or via email to OPSCApplicationReviewTeam@dgs.ca.gov.

The Applicant shall ensure that it is in compliance with all applicable laws, regulations and certifications it made on the program forms.

The Applicant is required to submit a signed Grant Agreement for the project prior to or concurrent with a valid Fund Release Authorization (Form SAB 50-05). Failure to submit an executed Grant Agreement and valid Form SAB 50-05 prior to the deadline shall result in the Apportionment being rescinded without further board action.

The Applicant is responsible for ensuring that the project is compliant with Prevailing Wage Monitoring and/or Labor Compliance Program requirements at the time construction contracts are executed and/or construction commenced.

6,153,752.00

Applicant:Long Beach UnifiedPTN:64725 - 339Application No:50/64725-05-003County:Los Angeles

School Name: E. Sato Acdmy Math/Science Filing Basis: Wilson, Polytechnic Millikan Super

HISTORY OF PROJECT FUNDING

							State
	Fund	Proposition		Previously		Authorized	Apportionment
	Code			Authorized		This Action	This Action
State Share							
NC/Add. Grant	001-2223	GF	\$		\$	10,733,716.00 \$	10,733,716.00
Applicant Share							
District Contribution						10,733,716.00	
Total			\$		0.00 \$	21,467,432.00 \$	10,733,716.00
F			_				

Funding Source: General Funds FY 2022/2023

APPLICATION D	DATA	PROGRAM O	RANT DATA	
Type of Project:	High School	Automatic Sprinkler System	\$	142,992.00
Pupils Assigned:		Base Grant	\$	9,291,888.00
	9-12 : 432	Fire Detection	\$	18,576.00
Number of Classrooms:	16	Off Site	\$	260.00
Addition to Existing Site:	No	Service Site Development	\$	852,037.00
Master Plan Acres:	31.0	Utilities	\$	427,963.00
Recommended Acres:	27.1	Total State Share (50%)		10,733,716.00
Existing Acres:	16.6	Applicant Share (50%)		10,733,716.00
		Total Project Cost	\$	21,467,432.00

STIPULATED TERMS & NEXT STEPS

A valid Fund Release Authorization (Form SAB 50-05) must be signed by the designated District Representative and must be received by the Office of Public School Construction prior to 11:59 p.m. within 180 calendar days of SAB approval of the Apportionment for this project. The form may be submitted electronically via OPSC Online or via email to OPSCApplicationReviewTeam@dgs.ca.gov.

The Applicant shall ensure that it is in compliance with all applicable laws, regulations and certifications it made on the program forms.

The Applicant is required to submit a signed Grant Agreement for the project prior to or concurrent with a valid Fund Release Authorization (Form SAB 50-05). Failure to submit an executed Grant Agreement and valid Form SAB 50-05 prior to the deadline shall result in the Apportionment being rescinded without further board action.

 Applicant:
 Kelseyville Unified
 PTN:
 64014 - 16

 Application No:
 57/64014-00-003
 County:
 Lake

School Name: Kelseyville Elementary

HISTORY OF PROJECT FUNDING	V
----------------------------	---

								State
	Fund F	Proposition		Previously		Authorized		Apportionment
	Code			Authorized		This Action		This Action
State Share								
Mod/Add. Grant	001-2223	GF	\$	\$	6	2,648,247.00	\$	2,648,247.00
Applicant Share								
District Contribution						1,765,498.00		
Total			\$	0.00 \$; —	4,413,745.00	\$	2,648,247.00
Funding Source:	Conoral Funds EV 2	022/2022	_				=	

Funding Source: General Funds FY 2022/2023

APPLICATION D	ATA		PROGRAM GRANT DATA			
Type of Project:	Elementary School		Accessibility Fire Grant	\$	73,316.00	
Pupils Assigned Under 50 Yrs:	K-6:	359	Base Grant - Under 50Yr	\$	2,443,858.00	
Non	-Severe:	8	Geographic Location	\$	125,859.00	
	Severe:	8	Project Assistance	\$	5,214.00	
			Total State Share (60%)		2,648,247.00	
			Applicant Share (40%)		1,765,498.00	
			Total Project Cost	\$	4,413,745.00	

Recommended Acres: 9.8 Existing Acres: 21.04

STIPULATED TERMS & NEXT STEPS

A valid Fund Release Authorization (Form SAB 50-05) must be signed by the designated District Representative and must be received by the Office of Public School Construction prior to 11:59 p.m. within 180 calendar days of SAB approval of the Apportionment for this project. The form may be submitted electronically via OPSC Online or via email to OPSCApplicationReviewTeam@dgs.ca.gov.

The Applicant shall ensure that it is in compliance with all applicable laws, regulations and certifications it made on the program forms.

The Applicant is required to submit a signed Grant Agreement for the project prior to or concurrent with a valid Fund Release Authorization (Form SAB 50-05). Failure to submit an executed Grant Agreement and valid Form SAB 50-05 prior to the deadline shall result in the Apportionment being rescinded without further board action.

Applicant:Richgrove ElementaryPTN:72082 - 8Application No:57/72082-00-004County:Tulare

School Name: Richgrove Elementary

HISTORY	OF PROJEC	T FUNDING
---------	-----------	-----------

							State
	Fund	Proposition		Previously	Authorized		Apportionment
	Code			Authorized	This Action		This Action
State Share							
Mod/Add. Grant	001-2223	GF	\$	\$	1,651,993.00	\$	1,651,993.00
Applicant Share							
District Contribution					1,101,328.67		
Total			\$	0.00 \$	2,753,321.67	\$	1,651,993.00
F	O E - E \		=			=	

Funding Source: General Funds FY 2022/2023

APPLICATION DATA			PROGRAM GRANT DATA			
Type of Project:	Elementary School Accessibility Fire Grant		Accessibility Fire Grant	\$	46,771.00	
Pupils Assigned Under 50 Yrs:	K-6:	35	Base Grant - Over 50Yr	\$	1,559,022.00	
	7-8:	70	Fire Detection	\$	40,986.00	
			Project Assistance	\$	5,214.00	
Pupils Assigned Over 50 Yrs:	K-6:	34	Total State Share (60%)		1,651,993.00	
	7-8:	68	Applicant Share (40%)		1,101,328.67	
			Total Project Cost	\$	2,753,321.67	

Recommended Acres: 16.0 Existing Acres: 21.6

STIPULATED TERMS & NEXT STEPS

A valid Fund Release Authorization (Form SAB 50-05) must be signed by the designated District Representative and must be received by the Office of Public School Construction prior to 11:59 p.m. within 180 calendar days of SAB approval of the Apportionment for this project. The form may be submitted electronically via OPSC Online or via email to OPSCApplicationReviewTeam@dgs.ca.gov.

The Applicant shall ensure that it is in compliance with all applicable laws, regulations and certifications it made on the program forms.

The Applicant is required to submit a signed Grant Agreement for the project prior to or concurrent with a valid Fund Release Authorization (Form SAB 50-05). Failure to submit an executed Grant Agreement and valid Form SAB 50-05 prior to the deadline shall result in the Apportionment being rescinded without further board action.

APF	7	<u> </u>	NT	7	T A
API	∠ LI	LΑ	IVI.	IJŁ	A I A

Applicant:Riverside UnifiedPTN:67215 - 262Application No:50/67215-00-034County:RiversideSchool Name:Madison ElementaryFiling Basis:District-wide

		HISTORY	OF F	PROJECT FUNDI	NG		
	Fund Code	Proposition		Previously Authorized		Authorized This Action	State Apportionment This Action
State Share NC/Add. Grant Applicant Share	001-2223	GF	\$		\$	3,814,130.00 \$	3,814,130.00
District Contribution Total			<u>_</u>		0.00 \$	3,814,130.00 7,628,260.00 \$	3,814,130.00

Funding Source: General Funds FY 2022/2023

APPLICATION	DATA	PROGRAM GRANT DATA					
Type of Project:	Elementary School	Automatic Sprinkler System	\$	33,500.00			
Pupils Assigned:	K-6 : 125	Base Grant	\$	1,997,875.00			
Number of Classrooms:	5	Fire Detection	\$	2,375.00			
Addition to Existing Site:	No	Off Site	\$	38,930.00			
Master Plan Acres:	13.8	Service Site Development	\$	1,054,741.00			
Recommended Acres:	13.7	Small Size Project	\$	79,915.00			
Existing Acres:	9.5	Utilities	\$	606,794.00			
		Total State Share (50%)		3,814,130.00			
		Applicant Share (50%)		3,814,130.00			
		Total Project Cost	\$	7,628,260.00			

STIPULATED TERMS & NEXT STEPS

A valid Fund Release Authorization (Form SAB 50-05) must be signed by the designated District Representative and must be received by the Office of Public School Construction prior to 11:59 p.m. within 180 calendar days of SAB approval of the Apportionment for this project. The form may be submitted electronically via OPSC Online or via email to OPSCApplicationReviewTeam@dgs.ca.gov.

The Applicant shall ensure that it is in compliance with all applicable laws, regulations and certifications it made on the program forms.

The Applicant is required to submit a signed Grant Agreement for the project prior to or concurrent with a valid Fund Release Authorization (Form SAB 50-05). Failure to submit an executed Grant Agreement and valid Form SAB 50-05 prior to the deadline shall result in the Apportionment being rescinded without further board action.

Applicant:Riverside UnifiedPTN:67215 - 262Application No:57/67215-00-040County:Riverside

School Name: Madison Elementary

HISTORY	OF PROJE	ECT FUNDING
---------	----------	-------------

	Fund Code	Proposition	Previously Authorized	Authorized This Action	State Apportionment This Action
State Share					
Mod/Add. Grant	001-2223	GF	\$ \$	1,249,565.00	\$ 1,249,565.00
Applicant Share					
District Contribution				833,043.33	
Total			\$ 0.00 \$	2,082,608.33	\$ 1,249,565.00

Funding Source: General Funds FY 2022/2023

APPLICATION D	ATA		PROGRAM (GRANT DATA	
Type of Project:	Elementary School		Accessibility Fire Grant	\$	35,297.00
Pupils Assigned Under 50 Yrs:	K-6:	172	Base Grant - Under 50Yr	\$	1,176,562.00
Non	-Severe:	10	Fire Detection	\$	37,706.00
			Total State Share (60%)		1,249,565.00
			Applicant Share (40%)		833,043.33
			Total Project Cost	\$	2,082,608.33

Recommended Acres: 13.7 **Existing Acres:** 9.5

STIPULATED TERMS & NEXT STEPS

A valid Fund Release Authorization (Form SAB 50-05) must be signed by the designated District Representative and must be received by the Office of Public School Construction prior to 11:59 p.m. within 180 calendar days of SAB approval of the Apportionment for this project. The form may be submitted electronically via OPSC Online or via email to OPSCApplicationReviewTeam@dgs.ca.gov.

The Applicant shall ensure that it is in compliance with all applicable laws, regulations and certifications it made on the program forms.

The Applicant is required to submit a signed Grant Agreement for the project prior to or concurrent with a valid Fund Release Authorization (Form SAB 50-05). Failure to submit an executed Grant Agreement and valid Form SAB 50-05 prior to the deadline shall result in the Apportionment being rescinded without further board action.

Applicant:Grossmont Union HighPTN:68130 - 261Application No:50/68130-15-002County:San Diego

School Name: Santana High Filing Basis: Super HSAAs 12 and 13

HISTORY OF PROJECT FUNDING

	Fund Code	Proposition		Previously Authorized		Authorized This Action	State Apportionment This Action
State Share							
NC/Add. Grant	001-2223	GF	\$		\$	3,682,600.00 \$	3,682,600.00
Applicant Share							
District Contribution						3,682,600.00	
Total			\$		0.00 \$	7,365,200.00 \$	3,682,600.00
Eunding Courses		=>/ 2022/2022	_				

Funding Source: General Funds FY 2022/2023

APPLICATION DATA		PROGRAM GRANT DATA			
Type of Project:	High School	Automatic Sprinkler System	\$	26,811.00	
Pupils Assigned:		Base Grant	\$	1,742,229.00	
	9-12 : 81	Fire Detection	\$	3,483.00	
Number of Classrooms:	3	Service Site Development	\$	1,668,344.00	
Addition to Existing Site:	No	Small Size Project	\$	209,067.00	
Master Plan Acres:	52.6	Utilities	\$	32,666.00	
Recommended Acres:	47.0	Total State Share (50%)		3,682,600.00	
Existing Acres:	45.0	Applicant Share (50%)		3,682,600.00	
		Total Project Cost	\$	7,365,200.00	

STIPULATED TERMS & NEXT STEPS

A valid Fund Release Authorization (Form SAB 50-05) must be signed by the designated District Representative and must be received by the Office of Public School Construction prior to 11:59 p.m. within 180 calendar days of SAB approval of the Apportionment for this project. The form may be submitted electronically via OPSC Online or via email to OPSCApplicationReviewTeam@dgs.ca.gov.

The Applicant shall ensure that it is in compliance with all applicable laws, regulations and certifications it made on the program forms.

The Applicant is required to submit a signed Grant Agreement for the project prior to or concurrent with a valid Fund Release Authorization (Form SAB 50-05). Failure to submit an executed Grant Agreement and valid Form SAB 50-05 prior to the deadline shall result in the Apportionment being rescinded without further board action.

76828 - 12 **Applicant:** Santa Paula Unified PTN: 57/76828-00-004 Ventura **Application No:** County:

School Name: Blanchard Elementary

HISTORY OF PROJECT FUNDING

•							State
	Fund F	Proposition		Previously	Authorized		Apportionment
	Code			Authorized	This Action		This Action
State Share							
Mod/Add. Grant	001-2223	GF	\$	\$	805,432.00	\$	805,432.00
Applicant Share							
District Contribution					536,954.67		
Total			\$	0.00 \$	1,342,386.67	\$	805,432.00
Funding Source:	General Funds EV 20	122/2023	=			_	

Funding Source: Seneral Funds FY 2022/2023

APPLICATION	DATA		PROGRAM GRANT DATA			
Type of Project:	ct: Elementary School		Accessibility Fire Grant	\$	21,011.00	
Pupils Assigned Under 50 Yrs:	K-6:	55	Base Grant - Over 50Yr	\$	700,376.00	
	Severe:	0	Small Size Project	\$	84,045.00	
			Total State Share (60%)		805,432.00	
Pupils Assigned Over 50 Yrs:	K-6:	5	Applicant Share (40%)		536,954.67	
	Severe:	12	Total Project Cost	\$	1,342,386.67	

Recommended Acres: 6.9 9.96 **Existing Acres:**

STIPULATED TERMS & NEXT STEPS

A valid Fund Release Authorization (Form SAB 50-05) must be signed by the designated District Representative and must be received by the Office of Public School Construction prior to 11:59 p.m. within 180 calendar days of SAB approval of the Apportionment for this project. The form may be submitted electronically via OPSC Online or via email to OPSCApplicationReviewTeam@dgs.ca.gov.

The Applicant shall ensure that it is in compliance with all applicable laws, regulations and certifications it made on the program forms.

The Applicant is required to submit a signed Grant Agreement for the project prior to or concurrent with a valid Fund Release Authorization (Form SAB 50-05). Failure to submit an executed Grant Agreement and valid Form SAB 50-05 prior to the deadline shall result in the Apportionment being rescinded without further board action.

Applicant:Moreno Valley UnifiedPTN:67124 - 222Application No:57/67124-00-015County:Riverside

School Name: Seneca Elementary

HISTORY OF PROJECT FUNDING

							State
	Fund	Proposition		Previously	Authorized		Apportionment
	Code			Authorized	This Action		This Action
State Share							
Mod/Add. Grant	001-2223	GF	\$	\$	3,301,540.00	\$	3,301,540.00
Applicant Share							
District Contribution					2,201,026.67		
Total			\$	0.00 \$	5,502,566.67	\$	3,301,540.00
Eunding Courses	Canaral Funda EV	2022/2022	_			_	

Funding Source: General Funds FY 2022/2023

APPLICATION DATA			PROGRAM GRANT DATA			
Type of Project:	Eleme	ntary School	Accessibility Fire Grant	\$	93,290.00	
Pupils Assigned Under 50 Yrs:	K-6:	415	Base Grant - Under 50Yr	\$	3,109,655.00	
Non-Severe:		45	Fire Detection	\$	98,595.00	
			Total State Share (60%)		3,301,540.00	
			Applicant Share (40%)		2,201,026.67	
			Total Project Cost	\$	5,502,566.67	

Recommended Acres: 7.2
Existing Acres: 9.1

STIPULATED TERMS & NEXT STEPS

A valid Fund Release Authorization (Form SAB 50-05) must be signed by the designated District Representative and must be received by the Office of Public School Construction prior to 11:59 p.m. within 180 calendar days of SAB approval of the Apportionment for this project. The form may be submitted electronically via OPSC Online or via email to OPSCApplicationReviewTeam@dgs.ca.gov.

The Applicant shall ensure that it is in compliance with all applicable laws, regulations and certifications it made on the program forms.

The Applicant is required to submit a signed Grant Agreement for the project prior to or concurrent with a valid Fund Release Authorization (Form SAB 50-05). Failure to submit an executed Grant Agreement and valid Form SAB 50-05 prior to the deadline shall result in the Apportionment being rescinded without further board action.

Applicant: Moreno Valley Unified PTN: 67124 - 205 57/67124-00-016 Riverside **Application No:** County:

School Name: Butterfield Elementary

HISTORY	OF PROJECT	FUNDING

						State
	Fund	Proposition	Previously	Authorized		Apportionment
	Code		Authorized	This Action		This Action
State Share						
Mod/Add. Grant	001-2223	GF	\$ \$	5,852,255.00	\$	5,852,255.00
Applicant Share						
District Contribution				3,901,503.33		
Total			\$ 0.00 \$	9,753,758.33	\$	5,852,255.00
Funding Source:	General Funds EV 3	2022/2023			=	

-unding Source: General Funds FY 2022/2023

APPLICATION DATA			PROGRAM GRANT DATA			
Type of Project:	Elementary School		Accessibility Fire Grant	\$	165,235.00	
Pupils Assigned Under 50 Yrs:	K-6:	905	Base Grant - Under 50Yr	\$	5,507,830.00	
			Fire Detection	\$	179,190.00	
			Total State Share (60%)		5,852,255.00	
			Applicant Share (40%)		3,901,503.33	
Recommended Acres:		12.3	Total Project Cost	\$	9,753,758.33	
Existing Acres:		17.3				

STIPULATED TERMS & NEXT STEPS

A valid Fund Release Authorization (Form SAB 50-05) must be signed by the designated District Representative and must be

received by the Office of Public School Construction prior to 11:59 p.m. within 180 calendar days of SAB approval of the Apportionment for this project. The form may be submitted electronically via OPSC Online or via email to OPSCApplicationReviewTeam@dgs.ca.gov.

The Applicant shall ensure that it is in compliance with all applicable laws, regulations and certifications it made on the program forms.

The Applicant is required to submit a signed Grant Agreement for the project prior to or concurrent with a valid Fund Release Authorization (Form SAB 50-05). Failure to submit an executed Grant Agreement and valid Form SAB 50-05 prior to the deadline shall result in the Apportionment being rescinded without further board action.

ADDI	IC/	ΛNT	DΛ	TΛ

Applicant:Grossmont Union HighPTN:68130 - 262Application No:57/68130-00-035County:San Diego

School Name: West Hills High

•								State
	Fund	Proposition		Previously		Authorized		Apportionment
	Code			Authorized		This Action		This Action
State Share								
Mod/Add. Grant	001-2223	GF	\$;	\$	2,494,665.00	\$	2,494,665.00
Applicant Share								
District Contribution						1,663,110.00		
Total			\$	0.00	\$	4,157,775.00	\$	2,494,665.00
Funding Source:	General Funds FY 2	2022/2023	_		_		=	

APPLICATION DATA		PROGRAM (RANT DATA	
Type of Project:	High School	Accessibility Fire Grant	\$	71,040.00
Pupils Assigned Under 50 Yrs:		Base Grant - Under 50Yr	\$	2,367,987.00
9-	.12 281	Fire Detection	\$	55,638.00
		Total State Share (60%)		2,494,665.00
		Applicant Share (40%)		1,663,110.00
		Total Project Cost	\$	4,157,775.00

Recommended Acres: 46.5 Existing Acres: 54.0

STIPULATED TERMS & NEXT STEPS

A valid Fund Release Authorization (Form SAB 50-05) must be signed by the designated District Representative and must be received by the Office of Public School Construction prior to 11:59 p.m. within 180 calendar days of SAB approval of the Apportionment for this project. The form may be submitted electronically via OPSC Online or via email to OPSCApplicationReviewTeam@dgs.ca.gov.

The Applicant shall ensure that it is in compliance with all applicable laws, regulations and certifications it made on the program forms.

The Applicant is required to submit a signed Grant Agreement for the project prior to or concurrent with a valid Fund Release Authorization (Form SAB 50-05). Failure to submit an executed Grant Agreement and valid Form SAB 50-05 prior to the deadline shall result in the Apportionment being rescinded without further board action.

Applicant:Hermosa Beach City ElementaryPTN:64600 - 7Application No:57/64600-00-009County:Los Angeles

School Name: Hermosa Vista Elementary (Aka North Elem.)

HISTORY OF PROJECT FUNDING

						State
	Fund	Proposition		Previously	Authorized	Apportionment
	Code			Authorized	This Action	This Action
State Share						
Mod/Add. Grant	001-2223	GF	\$	\$	3,776,088.00	\$ 3,776,088.00
Applicant Share						
District Contribution					2,517,392.00	
Total			\$	0.00 \$	6,293,480.00	\$ 3,776,088.00
F	Osmanal Ermala EV	v 0000/0000	=			

Funding Source: General Funds FY 2022/2023

APPLICATION DATA			PROGRAM GRANT DATA			
Type of Project:	Eleme	ntary School	ol 2 Stop Elevator		162,591.00	
Pupils Assigned Under 50 Yrs:	K-6:	0	Accessibility Fire Grant	\$	82,427.00	
			Base Grant - Over 50Yr	\$	2,747,550.00	
Pupils Assigned Over 50 Yrs:	K-6:	325	Fire Detection	\$	64,350.00	
			Project Assistance	\$	5,214.00	
			Urban / Security / Impacted Site	\$	713,956.00	
Recommended Acres:		8.7	Total State Share (60%)		3,776,088.00	
Existing Acres:		2.35	Applicant Share (40%)		2,517,392.00	
			Total Project Cost	\$	6,293,480.00	

STIPULATED TERMS & NEXT STEPS

A valid Fund Release Authorization (Form SAB 50-05) must be signed by the designated District Representative and must be received by the Office of Public School Construction prior to 11:59 p.m. within 180 calendar days of SAB approval of the Apportionment for this project. The form may be submitted electronically via OPSC Online or via email to OPSCApplicationReviewTeam@dgs.ca.gov.

The Applicant shall ensure that it is in compliance with all applicable laws, regulations and certifications it made on the program forms.

The Applicant is required to submit a signed Grant Agreement for the project prior to or concurrent with a valid Fund Release Authorization (Form SAB 50-05). Failure to submit an executed Grant Agreement and valid Form SAB 50-05 prior to the deadline shall result in the Apportionment being rescinded without further board action.

۸D	ы	TN	7	TΛ
AP	-	MIN I	-DP	I A

Applicant:Walnut Valley UnifiedPTN:73460 - 73Application No:50/73460-00-011County:Los AngelesSchool Name:Collegewood ElementaryFiling Basis:District-wide

HISTORY OF PROJECT FUNDING

	Fund Code	Proposition		Previously Authorized		Authorized This Action	State Apportionment This Action
State Share							
NC/Add. Grant	001-2223	GF	\$		\$	6,848,450.00 \$	6,848,450.00
Applicant Share							
District Contribution						6,848,450.00	
Total			\$ 		0.00 \$	13,696,900.00 \$	6,848,450.00
Eunding Course		=\(-0.00 \(\text{co.00} \)	$\cdot =$		=		

Funding Source: General Funds FY 2022/2023

APPLICATION	DATA	PROGRAM G	RANT DATA	
Type of Project:	Elementary School	Automatic Sprinkler System	\$	93,800.00
Pupils Assigned:	K-6: 350	Base Grant	\$	5,594,050.00
Number of Classrooms:	14	Fire Detection	\$	6,650.00
Addition to Existing Site:	No	Multi Level Construction	\$	671,286.00
Master Plan Acres:	9.9	Service Site Development	\$	408,038.00
Recommended Acres:	10.1	Utilities	\$	74,626.00
Existing Acres:	6.6	Total State Share (50%)		6,848,450.00
Proposed Acres:	0.0	Applicant Share (50%)		6,848,450.00
		Total Project Cost	\$	13,696,900.00

STIPULATED TERMS & NEXT STEPS

A valid Fund Release Authorization (Form SAB 50-05) must be signed by the designated District Representative and must be received by the Office of Public School Construction prior to 11:59 p.m. within 180 calendar days of SAB approval of the Apportionment for this project. The form may be submitted electronically via OPSC Online or via email to OPSCApplicationReviewTeam@dgs.ca.gov.

The Applicant shall ensure that it is in compliance with all applicable laws, regulations and certifications it made on the program forms.

The Applicant is required to submit a signed Grant Agreement for the project prior to or concurrent with a valid Fund Release Authorization (Form SAB 50-05). Failure to submit an executed Grant Agreement and valid Form SAB 50-05 prior to the deadline shall result in the Apportionment being rescinded without further board action.

 Applicant:
 Capistrano Unified
 PTN:
 66464 - 165

 Application No:
 57/66464-00-023
 County:
 Orange

School Name: Ambuehl (Harold) Elementary

HISTORY	OF PROJE	CT FUNDING
---------	----------	------------

								State
	Fund	Proposition		Previously		Authorized		Apportionment
	Code			Authorized		This Action		This Action
State Share								
Mod/Add. Grant	001-2223	GF	\$	\$	\$	2,939,760.00	\$	2,939,760.00
Applicant Share								
District Contribution						1,959,840.00		
Total			\$	0.00	\$ _	4,899,600.00	\$	2,939,760.00
Funding Course	Conoral Funda EV	2022/2022	=				=	

Funding Source: General Funds FY 2022/2023

APPLICATION DATA			PROGRAM G	RANT DATA	
Type of Project:	Eleme	ntary School	Accessibility Fire Grant	\$	83,024.00
Pupils Assigned Under 50 Yrs:	K-6:	426	Base Grant - Under 50Yr	\$	2,767,478.00
Non	-Severe:	6	Fire Detection	\$	89,258.00
	Severe:	5	Total State Share (60%)		2,939,760.00
			Applicant Share (40%)		1,959,840.00
			Total Project Cost	\$	4,899,600.00

Recommended Acres: 6.6
Existing Acres: 10.0

STIPULATED TERMS & NEXT STEPS

A valid Fund Release Authorization (Form SAB 50-05) must be signed by the designated District Representative and must be received by the Office of Public School Construction prior to 11:59 p.m. within 180 calendar days of SAB approval of the Apportionment for this project. The form may be submitted electronically via OPSC Online or via email to OPSCApplicationReviewTeam@dgs.ca.gov.

The Applicant shall ensure that it is in compliance with all applicable laws, regulations and certifications it made on the program forms.

The Applicant is required to submit a signed Grant Agreement for the project prior to or concurrent with a valid Fund Release Authorization (Form SAB 50-05). Failure to submit an executed Grant Agreement and valid Form SAB 50-05 prior to the deadline shall result in the Apportionment being rescinded without further board action.

Applicant:San Rafael City ElementaryPTN:65458 - 46Application No:57/65458-00-016County:Marin

School Name: Venetia Valley (Aka Gallinas Elementary)

HISTORY OF PROJECT FUNDING

							State
	Fund	Proposition		Previously	Authorized		Apportionment
	Code			Authorized	This Action		This Action
State Share							
Mod/Add. Grant	001-2223	GF	\$	\$	1,778,473.00	\$	1,778,473.00
Applicant Share							
District Contribution					1,185,648.67		
Total			\$ _	0.00 \$	2,964,121.67	\$	1,778,473.00
Frankling On	Consuel Francis FV	V 0000/0000	=			=	

Funding Source: General Funds FY 2022/2023

APPLICATION DATA			PROGRAM GRANT DATA			
Type of Project:	Eleme	ntary School	2 Stop Elevator	\$	162,591.00	
Pupils Assigned Under 50 Yrs:	K-6:	0	Accessibility Fire Grant	\$	37,492.00	
	7-8:	0	Base Grant - Over 50Yr	\$	1,249,742.00	
			Fire Detection	\$	28,710.00	
Pupils Assigned Over 50 Yrs:	K-6:	96	Small Size Project	\$	49,990.00	
	7-8:	49	Utilities	\$	249,948.00	
			Total State Share (60%)		1,778,473.00	
			Applicant Share (40%)		1,185,648.67	
Recommended Acres:		14.5	Total Project Cost	\$	2,964,121.67	
Existing Acres:		12.5				

STIPULATED TERMS & NEXT STEPS

A valid Fund Release Authorization (Form SAB 50-05) must be signed by the designated District Representative and must be received by the Office of Public School Construction prior to 11:59 p.m. within 180 calendar days of SAB approval of the Apportionment for this project. The form may be submitted electronically via OPSC Online or via email to OPSCApplicationReviewTeam@dgs.ca.gov.

The Applicant shall ensure that it is in compliance with all applicable laws, regulations and certifications it made on the program forms.

The Applicant is required to submit a signed Grant Agreement for the project prior to or concurrent with a valid Fund Release Authorization (Form SAB 50-05). Failure to submit an executed Grant Agreement and valid Form SAB 50-05 prior to the deadline shall result in the Apportionment being rescinded without further board action.

 Applicant:
 Simi Valley Unified
 PTN:
 72603 - 150

 Application No:
 57/72603-00-034
 County:
 Ventura

School Name: Royal High

HISTORY	OF PROJ	JECT FU	JNDING
---------	---------	---------	--------

-							State
	Fund	Proposition		Previously	Authorized		Apportionment
	Code			Authorized	This Action		This Action
State Share							
Mod/Add. Grant	001-2223	GF	\$	\$	1,193,763.00	\$	1,193,763.00
Applicant Share							
District Contribution					795,842.00		
Total			\$	0.00 \$	1,989,605.00	\$	1,193,763.00
F	Osmanal Francis FV		=			=	

Funding Source: General Funds FY 2022/2023

APPLICATION D	APPLICATION DATA			PROGRAM GRANT DATA			
Type of Project:		High School	Accessibility Fire Grant	\$	32,909.00		
Pupils Assigned Under 50 Yrs:			Base Grant - Over 50Yr	\$	1,096,977.00		
	9-12	26	Fire Detection	\$	19,998.00		
			Small Size Project	\$	43,879.00		
Pupils Assigned Over 50 Yrs:			Total State Share (60%)		1,193,763.00		
	9-12	75	Applicant Share (40%)		795,842.00		
			Total Project Cost	\$	1,989,605.00		

Recommended Acres: 49.1 Existing Acres: 43.6

STIPULATED TERMS & NEXT STEPS

A valid Fund Release Authorization (Form SAB 50-05) must be signed by the designated District Representative and must be received by the Office of Public School Construction prior to 11:59 p.m. within 180 calendar days of SAB approval of the Apportionment for this project. The form may be submitted electronically via OPSC Online or via email to OPSCApplicationReviewTeam@dgs.ca.gov.

The Applicant shall ensure that it is in compliance with all applicable laws, regulations and certifications it made on the program forms.

The Applicant is required to submit a signed Grant Agreement for the project prior to or concurrent with a valid Fund Release Authorization (Form SAB 50-05). Failure to submit an executed Grant Agreement and valid Form SAB 50-05 prior to the deadline shall result in the Apportionment being rescinded without further board action.

Applicant:Ocean View ElementaryPTN:72512 - 12Application No:57/72512-00-006County:Ventura

School Name: Mar Vista Elementary

HISTORY OF PROJECT FUNDING

	Fund Code	Proposition		Previously Authorized	Authorized This Action		State Apportionment This Action
State Share							
Mod/Add. Grant	001-2223	GF	\$	\$	521,059.00	\$	521,059.00
Applicant Share							
District Contribution					347,372.67		
Total			\$	0.00 \$	868,431.67	\$	521,059.00
Eunding Course	Canaral Funda EV	2022/2022	_			: =	

Funding Source: General Funds FY 2022/2023

ADDI ICATION D	ATA		DDOCDAM (ODANT DATA	1		
APPLICATION DATA			PROGRAM GRANT DATA				
Type of Project:	Elemer	ntary School	Accessibility Fire Grant	\$	13,188.00		
Pupils Assigned Under 50 Yrs:	K-6:	0	Base Grant - Over 50Yr	\$	439,608.00		
			Fire Detection	\$	10,296.00		
Pupils Assigned Over 50 Yrs:	K-6:	52	Project Assistance	\$	5,214.00		
			Small Size Project	\$	52,753.00		
			Total State Share (60%)		521,059.00		
Recommended Acres:		9.9	Applicant Share (40%)		347,372.67		
Existing Acres:		9.0	Total Project Cost	\$	868,431.67		

STIPULATED TERMS & NEXT STEPS

A valid Fund Release Authorization (Form SAB 50-05) must be signed by the designated District Representative and must be received by the Office of Public School Construction prior to 11:59 p.m. within 180 calendar days of SAB approval of the Apportionment for this project. The form may be submitted electronically via OPSC Online or via email to OPSCApplicationReviewTeam@dgs.ca.gov.

The Applicant shall ensure that it is in compliance with all applicable laws, regulations and certifications it made on the program forms.

The Applicant is required to submit a signed Grant Agreement for the project prior to or concurrent with a valid Fund Release Authorization (Form SAB 50-05). Failure to submit an executed Grant Agreement and valid Form SAB 50-05 prior to the deadline shall result in the Apportionment being rescinded without further board action.

Applicant:Center Joint UnifiedPTN:73973 - 34Application No:57/73973-00-005County:Sacramento

School Name: North Country Elementary

HISTORY	OF PROJE	ECT FUNDING
---------	----------	-------------

•					State
	Fund	Proposition	Previously	Authorized	Apportionment
	Code		Authorized	This Action	This Action
State Share					
Mod/Add. Grant	001-2223	GF	\$ \$	4,094,421.00 \$	4,094,421.00
Applicant Share					
District Contribution				2,729,614.00	
Total			\$ 0.00 \$	6,824,035.00 \$	4,094,421.00
Funding Source:	Conoral Funds EV 3	0022/2022			

Funding Source: General Funds FY 2022/2023

APPLICATION DATA			PROGRAM O	RANT DATA	
Type of Project:	Eleme	ntary School	Accessibility Fire Grant	\$	115,647.00
Pupils Assigned Under 50 Yrs:	K-6:	577	Base Grant - Under 50Yr	\$	3,854,887.00
Non	-Severe:	13	Fire Detection	\$	123,887.00
	Severe:	9	Total State Share (60%)		4,094,421.00
			Applicant Share (40%)		2,729,614.00
			Total Project Cost	\$	6,824,035.00

Recommended Acres: 9.8
Existing Acres: 12.0

STIPULATED TERMS & NEXT STEPS

A valid Fund Release Authorization (Form SAB 50-05) must be signed by the designated District Representative and must be received by the Office of Public School Construction prior to 11:59 p.m. within 365 calendar days of SAB approval of the Apportionment for this project. The form may be submitted electronically via OPSC Online or via email to OPSCApplicationReviewTeam@dgs.ca.gov.

The Applicant shall ensure that it is in compliance with all applicable laws, regulations and certifications it made on the program forms.

The Applicant is required to submit a signed Grant Agreement for the project prior to or concurrent with a valid Fund Release Authorization (Form SAB 50-05). Failure to submit an executed Grant Agreement and valid Form SAB 50-05 prior to the deadline shall result in the Apportionment being rescinded without further board action.

 Applicant:
 Cupertino Union
 PTN:
 69419 - 189

 Application No:
 57/69419-00-031
 County:
 Santa Clara

School Name: Faria Elementary

HISTORY OF PROJECT FUNDING

	Fund Code	Proposition		Previously Authorized	Authorized This Action		State Apportionment This Action
State Share							
Mod/Add. Grant	001-2223	GF	\$	\$	2,984,246.00	\$	2,984,246.00
Applicant Share							
District Contribution					1,989,497.33		
Total			\$	0.00 \$	4,973,743.33	\$	2,984,246.00
Eunding Source:	Conoral Funds EV 3	วกวว/วกวร	=		·	=	

Funding Source: General Funds FY 2022/2023

APPLICATION DATA			PROGRAM GRANT DATA			
Type of Project:	Eleme	ntary School	Accessibility Fire Grant	\$	84,746.00	
Pupils Assigned Under 50 Yrs:	K-6:	153	Base Grant - Over 50Yr	\$	2,824,854.00	
			Fire Detection	\$	74,646.00	
Pupils Assigned Over 50 Yrs:	K-6:	224	Total State Share (60%)		2,984,246.00	
			Applicant Share (40%)		1,989,497.33	
			Total Project Cost	\$	4,973,743.33	
Recommended Acres:		11.8				

Recommended Acres: 11.8 Existing Acres: 9.52

STIPULATED TERMS & NEXT STEPS

A valid Fund Release Authorization (Form SAB 50-05) must be signed by the designated District Representative and must be received by the Office of Public School Construction prior to 11:59 p.m. within 180 calendar days of SAB approval of the Apportionment for this project. The form may be submitted electronically via OPSC Online or via email to OPSCApplicationReviewTeam@dgs.ca.gov.

The Applicant shall ensure that it is in compliance with all applicable laws, regulations and certifications it made on the program forms.

The Applicant is required to submit a signed Grant Agreement for the project prior to or concurrent with a valid Fund Release Authorization (Form SAB 50-05). Failure to submit an executed Grant Agreement and valid Form SAB 50-05 prior to the deadline shall result in the Apportionment being rescinded without further board action.

 Applicant:
 Cupertino Union
 PTN:
 69419 - 195

 Application No:
 57/69419-00-032
 County:
 Santa Clara

School Name: Lincoln Elementary

HISTORY (JF PROJ	JECT FU	INDING
-----------	---------	---------	--------

•							State
	Fund	Proposition		Previously	Authorized		Apportionment
	Code			Authorized	This Action		This Action
State Share							
Mod/Add. Grant	001-2223	GF	\$	\$	2,833,571.00	\$	2,833,571.00
Applicant Share							
District Contribution					1,889,047.33		
Total			\$	0.00 \$	4,722,618.33	\$	2,833,571.00
Funding Course.	Canaral Funda EV	2022/2022	=			-	

Funding Source: General Funds FY 2022/2023

APPLICATION DATA			PROGRAM GRANT DATA			
Type of Project:	Elemei	ntary School	Accessibility Fire Grant	\$	80,699.00	
Pupils Assigned Under 50 Yrs:	K-6:	0	Base Grant - Over 50Yr	\$	2,689,958.00	
	Severe:	0	Fire Detection	\$	62,914.00	
			Total State Share (60%)		2,833,571.00	
Pupils Assigned Over 50 Yrs:	K-6:	315	Applicant Share (40%)		1,889,047.33	
	Severe:	1	Total Project Cost	\$	4,722,618.33	

Recommended Acres: 9.9 Existing Acres: 10.0

STIPULATED TERMS & NEXT STEPS

A valid Fund Release Authorization (Form SAB 50-05) must be signed by the designated District Representative and must be received by the Office of Public School Construction prior to 11:59 p.m. within 180 calendar days of SAB approval of the Apportionment for this project. The form may be submitted electronically via OPSC Online or via email to OPSCApplicationReviewTeam@dgs.ca.gov.

The Applicant shall ensure that it is in compliance with all applicable laws, regulations and certifications it made on the program forms.

The Applicant is required to submit a signed Grant Agreement for the project prior to or concurrent with a valid Fund Release Authorization (Form SAB 50-05). Failure to submit an executed Grant Agreement and valid Form SAB 50-05 prior to the deadline shall result in the Apportionment being rescinded without further board action.

 Applicant:
 Cupertino Union
 PTN:
 69419 - 194

 Application No:
 57/69419-00-033
 County:
 Santa Clara

School Name: Eisenhower Elementary

HISTORY OF PROJECT FUNDING

							State
	Fund	Proposition		Previously	Authorized		Apportionment
	Code			Authorized	This Action		This Action
State Share							
Mod/Add. Grant	001-2223	GF	\$	\$	1,120,644.00	\$	1,120,644.00
Applicant Share							
District Contribution					747,096.00		
Total			\$	0.00 \$	1,867,740.00	\$	1,120,644.00
	0 15 15		_			_	

Funding Source: General Funds FY 2022/2023

APPLICATION	DATA		PROGRAM (GRANT DATA	
Type of Project:	Elemer	ntary School	Accessibility Fire Grant	\$	28,675.00
Pupils Assigned Under 50 Yrs:	K-6:	0	Base Grant - Over 50Yr	\$	955,840.00
	Severe:	0	Fire Detection	\$	21,428.00
			Small Size Project	\$	114,701.00
Pupils Assigned Over 50 Yrs:	K-6:	78	Total State Share (60%)		1,120,644.00
	Severe:	11	Applicant Share (40%)		747,096.00
			Total Project Cost	\$	1,867,740.00

Recommended Acres: 11.8
Existing Acres: 10.0

STIPULATED TERMS & NEXT STEPS

A valid Fund Release Authorization (Form SAB 50-05) must be signed by the designated District Representative and must be received by the Office of Public School Construction prior to 11:59 p.m. within 180 calendar days of SAB approval of the Apportionment for this project. The form may be submitted electronically via OPSC Online or via email to OPSCApplicationReviewTeam@dgs.ca.gov.

The Applicant shall ensure that it is in compliance with all applicable laws, regulations and certifications it made on the program forms.

The Applicant is required to submit a signed Grant Agreement for the project prior to or concurrent with a valid Fund Release Authorization (Form SAB 50-05). Failure to submit an executed Grant Agreement and valid Form SAB 50-05 prior to the deadline shall result in the Apportionment being rescinded without further board action.

 Applicant:
 Cupertino Union
 PTN:
 69419 - 193

 Application No:
 57/69419-00-034
 County:
 Santa Clara

School Name: Nimitz Elementary

HISTORY OF PROJECT FUNDING

_						State
	Fund	Proposition	Previously	Authorized		Apportionment
	Code		Authorized	This Action		This Action
State Share						
Mod/Add. Grant	001-2223	GF	\$ \$	744,008.00	\$	744,008.00
Applicant Share						
District Contribution				496,005.33		
Total			\$ 0.00 \$	1,240,013.33	\$	744,008.00
- " -					: =	

Funding Source: General Funds FY 2022/2023

· anang coarce.	uu	·				
APPLICATION DATA			PROGRAM GRANT DATA			
Type of Project:	Eleme	ntary School	Accessibility Fire Grant	\$	19,022.00	
Pupils Assigned Under 50 Yrs:	K-6:	0	Base Grant - Over 50Yr	\$	634,050.00	
			Fire Detection	\$	14,850.00	
Pupils Assigned Over 50 Yrs:	K-6:	75	Small Size Project	\$	76,086.00	
			Total State Share (60%)		744,008.00	
			Applicant Share (40%)		496,005.33	
Recommended Acres:		11.4	Total Project Cost	\$	1,240,013.33	
Existing Acres:		10.0				

STIPULATED TERMS & NEXT STEPS

A valid Fund Release Authorization (Form SAB 50-05) must be signed by the designated District Representative and must be received by the Office of Public School Construction prior to 11:59 p.m. within 180 calendar days of SAB approval of the Apportionment for this project. The form may be submitted electronically via OPSC Online or via email to OPSCApplicationReviewTeam@dgs.ca.gov.

The Applicant shall ensure that it is in compliance with all applicable laws, regulations and certifications it made on the program forms.

The Applicant is required to submit a signed Grant Agreement for the project prior to or concurrent with a valid Fund Release Authorization (Form SAB 50-05). Failure to submit an executed Grant Agreement and valid Form SAB 50-05 prior to the deadline shall result in the Apportionment being rescinded without further board action.

A D	ווח	^ ^	NIT		^ T	
AP		LА	1 7 1	U	41	A

 Applicant:
 Orange Unified
 PTN:
 66621 - 172

 Application No:
 57/66621-00-057
 County:
 Orange

School Name: Villa Park High

HISTORY OF PROJECT FUNDING

					State
	Fund	Proposition	Previously	Authorized	Apportionment
	Code		Authorized	This Action	This Action
State Share					
Mod/Add. Grant	001-2223	GF	\$ \$	5,749,255.00	\$ 5,749,255.00
Applicant Share					
District Contribution				3,832,836.67	
Total			\$ 0.00 \$	9,582,091.67	\$ 5,749,255.00

Funding Source: General Funds FY 2022/2023

APPLICATION DATA		PROGRAM (RANT DATA	
Type of Project:	High School	2 Stop Elevator	\$	162,591.00
Pupils Assigned Under 50 Yrs:		Accessibility Fire Grant	\$	148,403.00
9-12	1	Base Grant - Over 50Yr	\$	4,946,776.00
Non-Severe:	0	Fire Detection	\$	87,890.00
Severe:	0	Utilities	\$	403,595.00
		Total State Share (60%)		5,749,255.00
Pupils Assigned Over 50 Yrs:		Applicant Share (40%)		3,832,836.67
9-12	315	Total Project Cost	\$	9,582,091.67

Non-Severe: 50

Severe: 13

Recommended Acres: 53.5 Existing Acres: 38.0

STIPULATED TERMS & NEXT STEPS

The Applicant shall ensure that it is in compliance with all applicable laws, regulations and certifications it made on the program forms.

The Applicant is required to submit a signed Grant Agreement for the project prior to or concurrent with a valid Fund Release Authorization (Form SAB 50-05). Failure to submit an executed Grant Agreement and valid Form SAB 50-05 prior to the deadline shall result in the Apportionment being rescinded without further board action.

The Applicant is responsible for ensuring that the project is compliant with Prevailing Wage Monitoring and/or Labor Compliance Program requirements at the time construction contracts are executed and/or construction commenced.

Pursuant to SFP Regulation Section 1859.51(c), a new construction baseline reduction of 135 pupils in the 9-12 grade category and 26 pupils in the Non-Severe category will be made to the District's new construction baseline eligibility for the added capacity from the construction of five or more grade 9-12 and two more Non-Severe classrooms than those to be demolished in the project.

SAB Meeting: February 22, 2023

SCHOOL DISTRICT DATA

Application Number: <u>50/63321-00-026</u> School District: Bakersfield City Elementary

County: Kern School Name: Paul L. Cato Middle

Financial Hardship: No

PURPOSE OF REPORT

To recommend accounting revisions to close out a completed project.

DESCRIPTION

A review of expenditures reported by the District has been made in accordance with School Facility Program (SFP) Regulation Section 1859.106 and the revisions indicated are necessary to close out this completed project.

A review of expenditures reported by the District indicates that per SFP Regulation Sections1859.74 and 1859.106, the District was over-funded for site acquisition costs in the amount of \$96,616.00. The District has concurred with the findings and agrees to return the State funds in the amount of \$48,308.00

Detail of Final Cost & Financing

Budget Item	m Curre		•			vised Approval
2% of Appraised or Actual Value	\$	56,576.00	\$	_	\$	56,576.00
Automatic Sprinkler System		223,379.00		-		223,379.00
Base Grant		11,811,228.00		-		11,811,228.00
DTSC Fees		1,200.00		-		1,200.00
Fire Detection		19,669.00		-		19,669.00
General Site		1,052,317.00		-		1,052,317.00
NC New Site Acquisition		1,331,515.00		(48,308.00)		1,283,207.00
Off Site		397,081.00		-		397,081.00
Prevailing Wage Monitoring		19,318.00		-		19,318.00
Service Site Development		561,146.00		-		561,146.00
Total State Apportionment	\$	15,473,429.00	\$	(48,308.00)	\$	15,425,121.00

Financing	Curi	ently Approved	Req	uired Change	Revis	ed Approval
State (SFP)	\$	15,473,429.00	\$	(48,308.00)	\$	15,425,121.00
District Contribution		15,473,429.00		(48,308.00)		15,425,121.00
Total Project Costs	\$	30,946,858.00	\$	(96,616.00)	\$	30,850,242.00

RECOMMENDATIONS

- 1. Approve a decrease of \$96,616.00 in the total project cost from \$30,946,858.00 to \$30,850,242.00.
- 2. Approve a decrease of \$48,308.00 in the State [Bonds/2016-Nov; 051-500] from \$15,473,429.00 to \$15,425,121.00.
- 3. Approve a decrease of \$48,308.00 in the District Contribution from \$15,473,429.00 to \$15,425.121.00.
- 4. Require the District to return State funds in the amount of \$48,308.00

APPROVAL

SAB Meeting: February 22, 2023

SCHOOL DISTRICT DATA

Application Number: 50/10108-00-007 School District: Fresno County Office of Education

County: <u>Fresno</u> School Name: <u>Violet Heintz Education Academy</u>

Financial Hardship: No

PURPOSE OF REPORT

To recommend accounting revisions to close out a completed project.

DESCRIPTION

A review of expenditures reported by the District has been made in accordance with School Facility Program (SFP) Regulation Section 1859.106 and the revisions indicated are necessary to close out this completed project.

The District incurred additional eligible expenditures per SFP Regulation Sections 1859.74 and 1859.106 and may receive additional Department of Toxic Substances Control (DTSC) funding in the amount of \$17,995.00. The District was also over-funded for hazardous waste removal costs in the amount of \$16,824.00. The District has concurred with these findings and is eligible for an additional apportionment of the State share in the amount of \$586.00.

Detail of Final Cost & Financing

Budget Item	Currently Approved	Required Change	Revised Approval
2% of Appraised or Actual Value	\$25,000.00	-	\$25,000.00
Automatic Sprinkler System	29,172.00	-	29,172.00
Base Grant	1,550,208.00	-	1,550,208.00
DTSC Fees	5,347.00	\$8,997.50	14,344.50
Fire Detection	2,376.00	-	2,376.00
General Site	148,680.00	-	148,680.00
Hazardous Waste Removal	25,223.00	(8,411.50)	16,811.50
NC Site Acquisition Appraised/Actual	201,000.00	-	201,000.00
New School Adjustment	836,646.00	-	836,646.00
Off Site	1,215.00	-	1,215.00
Prevailing Wage Monitoring	3,680.00	-	3,680.00
Project Assistance	6,791.00	-	6,791.00
Service Site Development	50,350.00	-	50,350.00
Small Size Project	62,008.00	-	62,008.00
Total State Apportionment	\$2,947,696.00	\$586.00	\$2,948,282.00

Financing	Currently Approved	Required Change	Revised Approval
State (SFP)	\$2,947,696.00	\$586.00	\$2,948,282.00
District Contribution	2,947,696.00	586.00	2,948,282.00
Total Project Costs	\$5,895,392.00	\$1,172.00	\$5,896,564.00

RECOMMENDATIONS

- 1. Approve an increase of \$1,172.00 in the total project cost from \$5,895,392.00 to \$5,896,564.00.
- 2. Approve an increase of \$586.00 in the State Apportionment [Bonds/2016-Nov.; 051-500] from \$2,947,696.00 to \$2,948,282.00.
- 3. Approve an increase of \$586.00 in the District Contribution from \$2,947,696.00 to \$2,948,282.00.

SAB Meeting: February 22, 2023

SCHOOL DISTRICT DATA

Application Number: 50/75283-00-015 School District: Natomas Unified

County: <u>Sacramento</u> School Name: <u>Natomas Charter School Star</u>

Financial Hardship: No Academy

PURPOSE OF REPORT

To recommend accounting revisions to close out a completed project.

DESCRIPTION

A review of expenditures reported by the District has been made in accordance with School Facility Program (SFP) Regulation Section 1859.106 and the revisions indicated are necessary to close out this completed project.

A review of expenditures reported by the District indicates that per SFP Regulation Sections1859.74 and 1859.106, the District was over-funded for Department of Toxic Substances Control (DTSC) of the amount of \$256.00. The District has concurred with the findings and agrees to return the State funds in the amount of \$128.00.

Detail of Final Cost & Financing

Budget Item	Currently Approved	Required Change	Revised Approval
2% of Appraised or Actual Value	\$29,796.00	-	\$29,796.00
Accessibility Fire Grant	117,875.00	-	117,875.00
Base Grant	7,013,275.00	-	7,013,275.00
DTSC Fees	8,913.00	\$(128.00)	8,785.00
Fire Detection	8,625.00	-	8,625.00
General Site	600,909.00	-	600,909.00
NC Site Acquisition Appraised/Actual	744,893.00	-	744,893.00
Off Site	156,435.00	-	156,435.00
Service Site Development	1,012,496.00	-	1,012,496.00
Utilities	210,826.00	-	210,826.00
Total State Apportionment	\$9,904,043.00	\$(128.00)	\$9,903,915.00

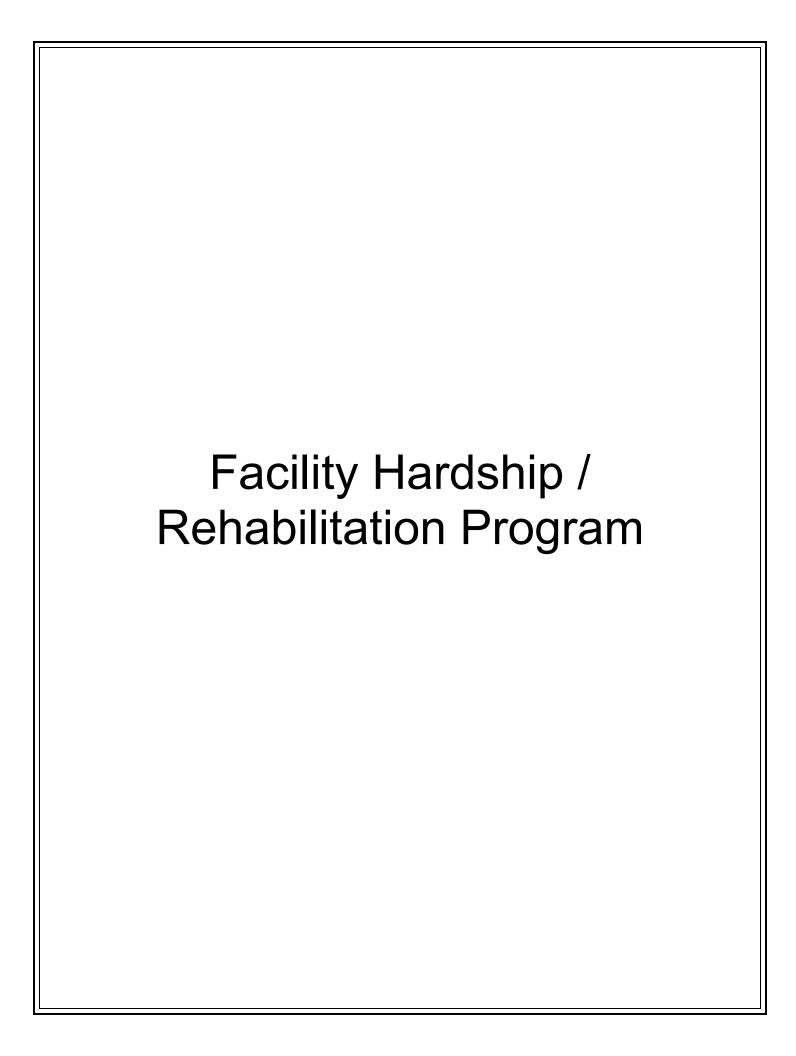
Financing	Currently Approved	Required Change	Revised Approval
State (SFP)	\$9,904,043.00	\$(128.00)	\$9,903,915.00
District Contribution	9,904,043.00	(128.00)	9,903,915.00
Total Project Costs	\$19,808,086.00	\$(256.00)	\$19,807,830.00

RECOMMENDATIONS

- 1. Approve a decrease of \$256.00 in the total project cost from \$19,808,086.00 to \$19,807,830.00.
- 2. Approve a decrease of \$128.00 in the State Apportionment [Bonds/2016-Nov.; 051-500] from \$9,904,043.00 to \$9,903,915.00.
- 3. Approve a decrease of \$128.00 in the District Contribution from \$9,904,043.00 to \$9,903,915.00.

E ALLOCATION B	OARD		

4. Require the District to return State funds in the amount of \$128.00.



REPORT OF THE EXECUTIVE OFFICER State Allocation Board Meeting, February 22, 2023

FACILITY HARDSHIP / REHABILITATION PROGRAM

SCHOOL DISTRICT DATA

School District: Manteca Unified
Application Number: 51/68593-00-001
Total District Enrollment: 24,154

County: San Joaquin

School Name: Manteca High Project Grade Level: 9-12 Financial Hardship: No

TYPE OF REQUEST

State Allocation Board (Board) Apportionment for a School Facility Program (SFP) Seismic Mitigation Program (SMP) Replacement project.

Total Project Cost: \$4,264,176.00 Cost to the State: \$2,132,088.00

DESCRIPTION

DESCRIPTION OF HEALTH AND SAFETY THREAT

A report by Rainforth Grau Architects, dated September 25, 2019, identifies several structural deficiencies in the Building G (Small Gymnasium) located at the Manteca High School site. The report referenced deficiencies with the load path, vertical discontinuities, openings at shear walls, wall anchorage and wall support designs of the structure. All the material insufficiencies identified in the report render Building G (Small Gymnasium) at high risk of collapse in the event of seismic activity. Building G (Small Gymnasium) qualifies for the SMP based on the qualifying criteria in Education Code Section 17075.10 and SFP Regulation Section 1859.82.2.

SCOPE OF PROJECT

The scope of the project includes the demolition and replacement of Building G (Small Gymnasium) at the Manteca High School site.

STATUS OF SCHOOL SITE

The District completed construction of the new Gymnasium and opened the new building to students and staff at the beginning of the 2022/2023 school year.

QUALIFYING CRITERIA

GOVERNMENT/STATE LEVEL CONCURRENCE

Building G (Small Gymnasium) was classified as a Most Vulnerable Category 2 Building type as defined in SFP regulations and has met qualifying criteria of the SMP. The Division of the State Architect (DSA) has approved the District for Phase One (Eligibility Evaluation) and Phase Two (Replacement Option Analysis and Design Criteria) as well as providing final plan approval. These approvals enable the District to apply for funding from the Board.

Staff Supports the District's Request: Yes

SITE VISIT COMPLETED BY STAFF

Staff accepted detailed reports from industry specialists in lieu of a site visit.

<u>AUTHORITY</u>

See Attachment A

RECOMMENDATION

- 1. Approve the District's request for an Apportionment for Replacement funding for the replacement of Building G (Small Gymnasium) at the Manteca High School Site, pursuant to SFP Regulation Section 1859.82.2(b) as shown on Attachment B.
- 2. Provide that the District's Modernization eligibility will be reset for Building G (Small Gymnasium) to the date of Apportionment for this project.

<u>AUTHORITY</u>

Seismic Mitigation Program – Replacement Projects

(as of August 31, 2020)

Education Code (EC) Section 17075.10(a) states:

A school district may apply for hardship assistance in cases of extraordinary circumstances. Extraordinary circumstances may include, but are not limited to, the need to repair, reconstruct, or replace the most vulnerable school facilities that are identified as a Category 2 building, as defined in the report submitted pursuant to Section 17317, determined by the department to pose an unacceptable risk of injury to its occupants in the event of a seismic event.

SFP Regulation Section 1859.82 states, "A school district may apply for Facility Hardship, including Seismic Mitigation, Program assistance in cases of extraordinary circumstances that have caused an imminent health and safety threat."

SFP Regulation Section 1859.82.2 states that "A school district is eligible for funding to repair, reconstruct, or replace the Most Vulnerable Category 2 Buildings which were originally constructed to be used as School Facilities and pose an unacceptable risk of injury to its occupants in the event of seismic activity. Program eligibility is determined by the Division of the State Architect while determination of grant funding is determined by the Board based on the following criteria.

Notwithstanding Sections 1859.93 and 1859.93.1, all applications for the seismic mitigation of the Most Vulnerable Category 2 Buildings shall be funded in the order of receipt of an Approved Application for funding. Any grants provided for the purpose of this section shall be provided as a new construction project and allocated on a 50 percent state share basis."

SFP Regulation Section 1859.82.2(a) states,

- (a) Seismic mitigation projects must meet all of the following requirements:
- (1) The construction contract was executed on or after May 20, 2006;
- (2) The project funding provided shall be for the minimum work necessary to obtain DSA approval;
- (3) The School Building is designed for occupancy by students and staff; and
- (4) The DSA concurs with a report by a structural engineer, which identifies structural deficiencies that pose an unacceptable risk of injury to its occupants in a seismic event. The structural engineers report shall conform to the guidelines prepared by the DSA, in accordance with Education Code Section 17310.

If the unacceptable risk of injury is due to the presence of faulting, liquefaction or landslide, these hazards must be documented by a geological hazards report prepared by an engineering geologist in accordance with California Building Code, Part 2, Chapter 18, section 1803A and with concurrence of the California Geological Survey

SFP Regulation Section 1859.82.2(b) states in part, "To qualify for replacement funding for School Buildings, the district must submit an Approved Application for funding and either (1) or (2) below:

- (1) For School Buildings that are lost, destroyed, or unable to be repaired, ...
- (2) For School Buildings with interior square footage to be mitigated"

Facility	Elementary	Middle School	High School
	School Pupils	Pupils	Pupils
Multi-Purpose (includes food service)	5.3 sq. ft. per	5.3 sq. ft. per	6.3 sq. ft. per
	pupil minimum	pupil minimum	pupil minimum
	4,000 sq. ft.	5,000 sq. ft.	8,200 sq. ft.
Toilet	3 sq. ft. per	4 sq. ft. per pupil	5 sq. ft. per pupil
	pupil minimum	minimum 300 sq.	minimum 300 sq.
	300 sq. ft.	ft.	ft.
Gymnasium (includes shower/locker area)	N/A	12.9 sq. ft. per pupil minimum 6,828 sq. ft. maximum 16,000 sq. ft.	15.3 sq. ft. per pupil minimum 8,380 sq. ft. maximum 18,000 sq. ft.
School Administration	3 sq. ft. per	3 sq. ft. per pupil	4 sq. ft. per pupil
	pupil minimum	minimum 600 sq.	minimum 800 sq.
	600 sq. ft.	ft.	ft.
Library/Media Center	2.3 sq. ft. per	3.3 sq. ft. per	4.3 sq. ft. per
	pupil plus 600	pupil plus 600 sq.	pupil plus 600 sq.
	sq. ft.,	ft.	ft.
	minimum 960	minimum 960 sq.	minimum 960 sq.
	sq. ft.	ft.	ft.
Kindergarten Classrooms (including Transitional Kindergarten)	1,350 sq. ft. for each replacement classroom.	NA	NA
Classrooms (1st-12th grade)	960 sq. ft. for each replacement classroom	960 sq. ft. for each replacement classroom	960 sq. ft. for each replacement classroom
Computer instructional support area, Industrial and Technology/Education Laboratory	960 sq. ft. for each replacement classroom.	960 sq. ft. for each replacement classroom.	960 sq. ft. for each replacement classroom.
Laboratory Classrooms (including science and consumer home economics. (Does not include Industrial and Technology/Education Laboratory)	1,300 sq. ft. for each replacement classroom.	1,300 sq. ft. for each replacement classroom.	1,300 sq. ft. for each replacement classroom.

Section 1859.61. Adjustments to the Modernization Baseline Eligibility.

- (I) Adjusted upon Board receipt of the local school board resolution acknowledging that the buildings have been removed from K-12 classroom use, as follows:
- (1) School Buildings and/or classrooms that receive replacement funding via the New Construction Grant or the Facility Hardship Square Footage Grant pursuant to Section 1859.82.1 or Section 1859.82.2.
- (2) School Buildings and/or classrooms that were originally included in the district's baseline eligibility and were later demolished or removed from classroom use due to health and/or safety concerns that meet the requirements of Regulation Section 1859.82.1 or 1859.82.2 as verified by OPSC, except the district did not have the current enrollment to support the replacement and funding of those School Buildings and/or classrooms. School Buildings and/or classrooms removed from K-12 classroom use that remain on the school site will be identified on a list published on OPSC's website.

For (I)(1) the building age shall be reset to the date of the Apportionment for the corresponding project. For (I)(2) the building shall be removed from the classroom inventory used to establish modernization eligibility at the site.

SAB Meeting: February 22, 2023

APPLICANT DATA

Applicant:Manteca UnifiedPTN:68593 - 125Application No:51/68593-00-001County:San Joaquin

School Name: MANTECA HIGH Filing Basis: District-wide

	HISTORY OF PROJECT FUNDING											
	Fund Code	Proposition		Previously Authorized	Authorized This Action	State Apportionment This Action						
State Share												
Seismic Mitigation Grant	001-2223	GF	\$	\$	2,132,088.00 \$	2,132,088.00						
Applicant Share												
District Contribution					2,132,088.00							
Total			\$	0.00 \$	4,264,176.00 \$	2,132,088.00						
Funding Source: Genera	I Funds FY 2	022/2023	_									

APPLICATION DA	ATA	PROGRAM GRANT DATA					
Type of Project:	High School	Facility Hardship Replacement Other	\$	1,773,478.00			
		Facility Hardship Replacement Toilets	\$	358,610.00			
Number of Classrooms:	0	Total State Share (50%)	_	2,132,088.00			
Addition to Existing Site:	No	Applicant Share (50%)		2,132,088.00			
Recommended Acres:	47.0	Total Project Cost	\$	4,264,176.00			

Existing Acres: 45.0

Fac. Hardship Replacement 763.00

Toilet (sq. ft.):

Fac. Hardship Replacement 6,769.00

Other (sq.ft.):

STIPULATED TERMS & NEXT STEPS

A valid Fund Release Authorization (Form SAB 50-05) must be signed by the designated District Representative and must be received by the Office of Public School Construction prior to 11:59 p.m. within 180 calendar days of SAB approval of the Apportionment for this project. The form may be submitted electronically via OPSC Online or via email to OPSCApplicationReviewTeam@dgs.ca.gov.

The Applicant shall ensure that it is in compliance with all applicable laws, regulations and certifications it made on the program forms.

The Applicant is required to submit a signed Grant Agreement for the project prior to or concurrent with a valid Fund Release Authorization (Form SAB 50-05). Failure to submit an executed Grant Agreement and valid Form SAB 50-05 prior to the deadline shall result in the Apportionment being rescinded without further board action.

The Applicant is responsible for ensuring that the project is compliant with Prevailing Wage Monitoring and/or Labor Compliance Program requirements at the time construction contracts are executed and/or construction commenced.

REPORT OF THE EXECUTIVE OFFICER State Allocation Board Meeting, February 22, 2023

FACILITY HARDSHIP / REHABILITATION PROGRAM

SCHOOL DISTRICT DATA

School District: <u>Santa Ana Unified</u>
Application Number: <u>51/66670-00-001</u>
Total District Enrollment: 44,102

County: Orange

School Name: Valley High Project Grade Level: 9-12 Financial Hardship: No

TYPE OF REQUEST

State Allocation Board (Board) Apportionment for a School Facility Program (SFP) Seismic Mitigation Program (SMP) Replacement project.

Total Project Cost: \$12,109,196.00 Cost to the State: \$6.054,598.00

DESCRIPTION

DESCRIPTION OF HEALTH AND SAFETY THREAT

A report by KNA Structural Engineers, Inc., dated June 1, 2021, identifies several structural deficiencies in the Theater Building located at the Valley High School site. The report referenced material insufficiencies with the wall anchorage and wall support designs of the structure. All the material insufficiencies identified in these reports render the Theater Building at high risk of collapse in the event of seismic activity. The Theater Building qualifies for the SMP based on the qualifying criteria in Education Code Section 17075.10 and SFP Regulation Section 1859.82.2.

SCOPE OF PROJECT

The scope of the project includes the seismic mitigation and rehabilitation of the Theater Building at the Valley High School site.

STATUS OF SCHOOL SITE

The District has begun construction and anticipates completing construction of this project in late Spring of 2024.

QUALIFYING CRITERIA

GOVERNMENT/STATE LEVEL CONCURRENCE

The Theater Building was classified as a Most Vulnerable Category 2 Building type as defined in SFP regulations and has met qualifying criteria of the SMP. The Division of the State Architect (DSA) has approved the District for Phase One (Eligibility Evaluation) and Phase Three (Evaluation and Design Criteria), provided Phase Four concurrence to the minimum scope, and provided final plan approval. These approvals enable the District to apply for funding from the Board.

Staff Supports the District's Request: Yes

SITE VISIT COMPLETED BY STAFF

Staff accepted detailed reports from industry specialists in lieu of a site visit.

<u>AUTHORITY</u>

See Attachment A

RECOMMENDATION

- 1. Approve the District's request for an Apportionment for Replacement funding for the seismic mitigation of the Theater Building at the Valley High School Site, pursuant to SFP Regulation Section 1859.82.2(b) as shown on Attachment B.
- 2. Provide that the District's Modernization eligibility will be reset for the Theater Building to the date of Apportionment for this project.

<u>AUTHORITY</u>

Seismic Mitigation Program – Replacement Projects

(as of August 31, 2020)

Education Code (EC) Section 17075.10(a) states:

A school district may apply for hardship assistance in cases of extraordinary circumstances. Extraordinary circumstances may include, but are not limited to, the need to repair, reconstruct, or replace the most vulnerable school facilities that are identified as a Category 2 building, as defined in the report submitted pursuant to Section 17317, determined by the department to pose an unacceptable risk of injury to its occupants in the event of a seismic event.

SFP Regulation Section 1859.82 states, "A school district may apply for Facility Hardship, including Seismic Mitigation, Program assistance in cases of extraordinary circumstances that have caused an imminent health and safety threat."

SFP Regulation Section 1859.82.2 states that "A school district is eligible for funding to repair, reconstruct, or replace the Most Vulnerable Category 2 Buildings which were originally constructed to be used as School Facilities and pose an unacceptable risk of injury to its occupants in the event of seismic activity. Program eligibility is determined by the Division of the State Architect while determination of grant funding is determined by the Board based on the following criteria.

Notwithstanding Sections 1859.93 and 1859.93.1, all applications for the seismic mitigation of the Most Vulnerable Category 2 Buildings shall be funded in the order of receipt of an Approved Application for funding. Any grants provided for the purpose of this section shall be provided as a new construction project and allocated on a 50 percent state share basis."

SFP Regulation Section 1859.82.2(a) states,

- (a) Seismic mitigation projects must meet all of the following requirements:
- (1) The construction contract was executed on or after May 20, 2006;
- (2) The project funding provided shall be for the minimum work necessary to obtain DSA approval;
- (3) The School Building is designed for occupancy by students and staff; and
- (4) The DSA concurs with a report by a structural engineer, which identifies structural deficiencies that pose an unacceptable risk of injury to its occupants in a seismic event. The structural engineers report shall conform to the guidelines prepared by the DSA, in accordance with Education Code Section 17310.

If the unacceptable risk of injury is due to the presence of faulting, liquefaction or landslide, these hazards must be documented by a geological hazards report prepared by an engineering geologist in accordance with California Building Code, Part 2, Chapter 18, section 1803A and with concurrence of the California Geological Survey

SFP Regulation Section 1859.82.2(b) states in part, "To qualify for replacement funding for School Buildings, the district must submit an Approved Application for funding and either (1) or (2) below:

- (1) For School Buildings that are lost, destroyed, or unable to be repaired, ...
- (2) For School Buildings with interior square footage to be mitigated"

Facility	Elementary School Pupils	Middle School Pupils	High School Pupils
Multi-Purpose (includes food service)	5.3 sq. ft. per pupil minimum 4,000 sq. ft.	5.3 sq. ft. per pupil minimum 5,000 sq. ft.	6.3 sq. ft. per pupil minimum 8,200 sq. ft.
Toilet	3 sq. ft. per pupil minimum 300 sq. ft.	4 sq. ft. per pupil minimum 300 sq. ft.	5 sq. ft. per pupil minimum 300 sq. ft.
Gymnasium (includes shower/locker area)	N/A	12.9 sq. ft. per pupil minimum 6,828 sq. ft. maximum 16,000 sq. ft.	15.3 sq. ft. per pupil minimum 8,380 sq. ft. maximum 18,000 sq. ft.
School Administration	3 sq. ft. per pupil minimum 600 sq. ft.	3 sq. ft. per pupil minimum 600 sq. ft.	4 sq. ft. per pupil minimum 800 sq. ft.
Library/Media Center	2.3 sq. ft. per pupil plus 600 sq. ft., minimum 960 sq. ft.	3.3 sq. ft. per pupil plus 600 sq. ft. minimum 960 sq. ft.	4.3 sq. ft. per pupil plus 600 sq. ft. minimum 960 sq. ft.
Kindergarten Classrooms (including Transitional Kindergarten)	1,350 sq. ft. for each replacement classroom.	NA	NA
Classrooms (1st-12th grade)	960 sq. ft. for each replacement classroom	960 sq. ft. for each replacement classroom	960 sq. ft. for each replacement classroom
Computer instructional support area, Industrial and Technology/Education Laboratory	960 sq. ft. for each replacement classroom.	960 sq. ft. for each replacement classroom.	960 sq. ft. for each replacement classroom.
Laboratory Classrooms (including science and consumer home economics. (Does not include Industrial and Technology/Education Laboratory)	1,300 sq. ft. for each replacement classroom.	1,300 sq. ft. for each replacement classroom.	1,300 sq. ft. for each replacement classroom.

Section 1859.61. Adjustments to the Modernization Baseline Eligibility.

- (I) Adjusted upon Board receipt of the local school board resolution acknowledging that the buildings have been removed from K-12 classroom use, as follows:
- (1) School Buildings and/or classrooms that receive replacement funding via the New Construction Grant or the Facility Hardship Square Footage Grant pursuant to Section 1859.82.1 or Section 1859.82.2.
- (2) School Buildings and/or classrooms that were originally included in the district's baseline eligibility and were later demolished or removed from classroom use due to health and/or safety concerns that meet the requirements of Regulation Section 1859.82.1 or 1859.82.2 as verified by OPSC, except the district did not have the current enrollment to support the replacement and funding of those School Buildings and/or classrooms. School Buildings and/or classrooms removed from K-12 classroom use that remain on the school site will be identified on a list published on OPSC's website.

For (I)(1) the building age shall be reset to the date of the Apportionment for the corresponding project. For (I)(2) the building shall be removed from the classroom inventory used to establish modernization eligibility at the site.

SAB Meeting: February 22, 2023

APPLICANT DATA

PTN: **Applicant:** Santa Ana Unified 66670-391, 394

51/66670-00-001 County: Orange **Application No:** School Name: VALLEY HIGH Filing Basis: District-wide

HISTORY OF PROJECT FUNDING											
	Fund Code	Proposition		Previously Authorized	Authorized This Action	State Apportionment This Action					
State Share											
Seismic Mitigation Grant	001-2223	GF	\$	\$	6,054,598.00 \$	6,054,598.00					
Applicant Share											
District Contribution					6,054,598.00						
Total			\$	0.00 \$	12,109,196.00 \$	6,054,598.00					
Funding Source: Genera	I Funds FY 2	022/2023	_								

APPLICATION DA	TA	PROGRAM GRANT DATA					
Type of Project:	High School	Facility Hardship Replacement Other	\$	5,758,498.00			
		Facility Hardship Replacement Toilets	\$	296,100.00			
Number of Classrooms:	0	Total State Share (50%)	_	6,054,598.00			
Addition to Existing Site:	No	Applicant Share (50%)		6,054,598.00			
Recommended Acres:	55.2	Total Project Cost	\$	12,109,196.00			
Existing Acres:	43.97		_				
Fac. Hardship Replacement	630.00						

Toilet (sq. ft.):

21,979.00

Fac. Hardship Replacement

Other (sq.ft.):

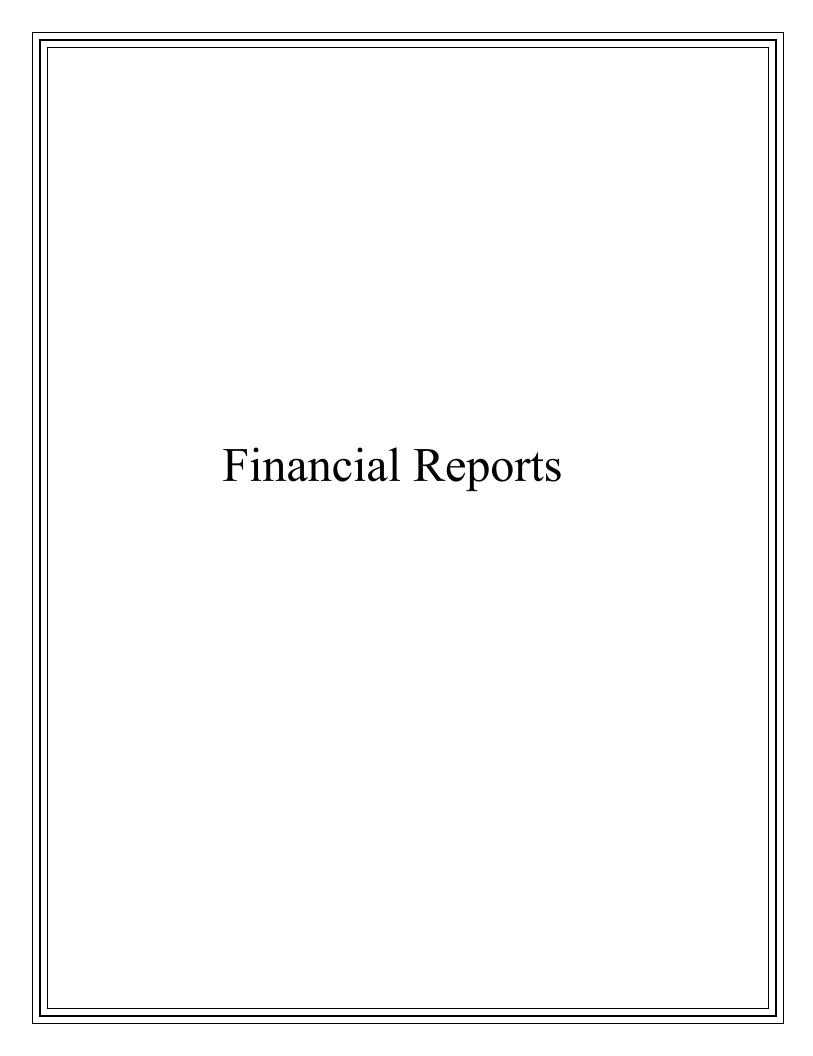
STIPULATED TERMS & NEXT STEPS

A valid Fund Release Authorization (Form SAB 50-05) must be signed by the designated District Representative and must be received by the Office of Public School Construction prior to 11:59 p.m. within 180 calendar days of SAB approval of the Apportionment for this project. The form may be submitted electronically via OPSC Online or via email to OPSCApplicationReviewTeam@dgs.ca.gov.

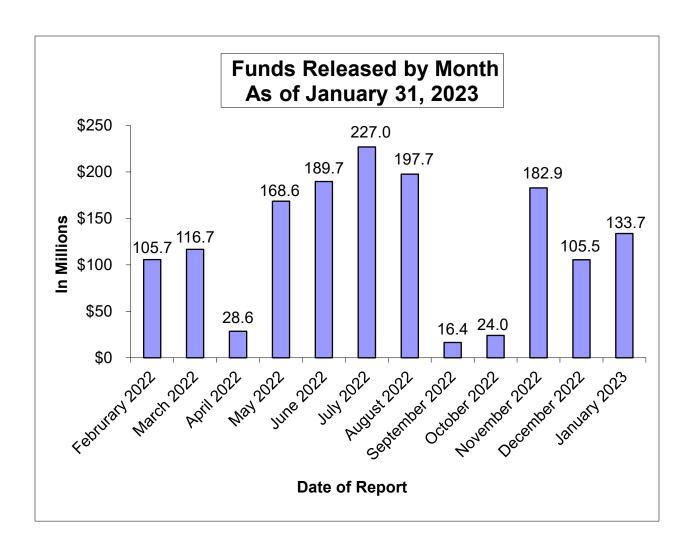
The Applicant shall ensure that it is in compliance with all applicable laws, regulations and certifications it made on the program forms.

The Applicant is required to submit a signed Grant Agreement for the project prior to or concurrent with a valid Fund Release Authorization (Form SAB 50-05). Failure to submit an executed Grant Agreement and valid Form SAB 50-05 prior to the deadline shall result in the Apportionment being rescinded without further board action.

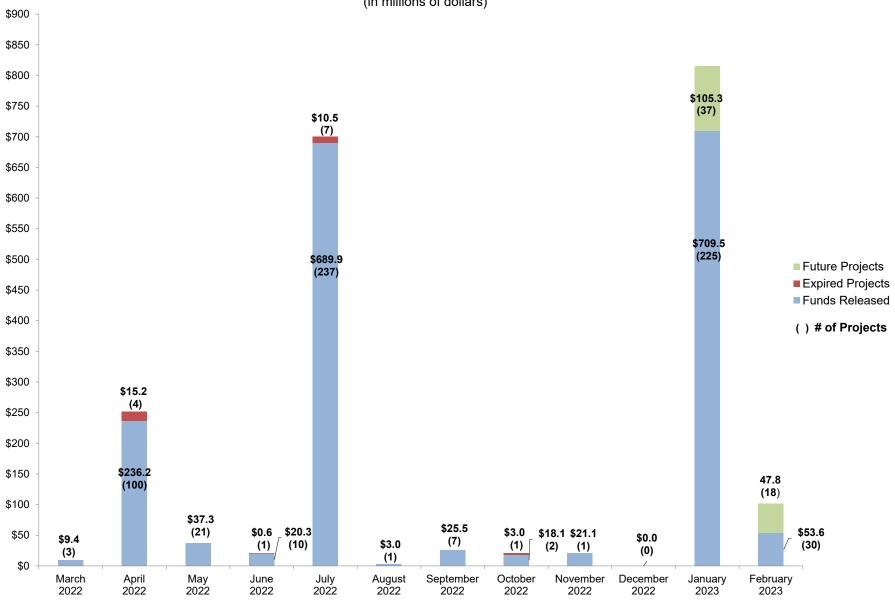
The Applicant is responsible for ensuring that the project is compliant with Prevailing Wage Monitoring and/or Labor Compliance Program requirements at the time construction contracts are executed and/or construction commenced.



STATUS OF FUND RELEASES



Status of School Facility Program Apportionments Set to Expire due to Time Limit on Fund Release, as of January 25, 2023 SAB (in millions of dollars)



SCHOOL FACILITY PROGRAM

Available Funds (in Millions) As of February 22, 2023

AB 181 - Leroy F. Greene School Facilities Act of 1998												
Program	Original Bond Allocation	Remaining Authority as of January 25, 2023	Estimated Approvals for February 22, 2023	Special Items/PIF	Remaining Authority as of February 22, 2023 (excludes Unfunded Approvals)	Accumulated Unfunded Approvals as of January 25, 2023	Estimated Unfunded Approvals for February 22, 2023	Special Items/PIF	Remaining Authority as of February 22, 2023 (includes Unfunded Approvals)			
General Fund FY 22/23	\$1,550.0	F \$820.5	-\$205.8		\$614.7				\$614.7			
General Fund FY 23/24	2,060.5	2,060.5			2060.50				2060.50			
General Fund FY 24/25	875.0	875.0			87500				87500			
SUBTOTAL	\$4,485.5	\$3,756.0	-\$205.8	\$0.0	\$3,550.2	A \$0.0	\$0.0	\$0.0	\$3,550.2			

	Prop. 51 - \$7 Billion - November 2016												
Program	Original Bond Allocation	Remaining Bond Authority as of January 25, 2023	Estimated Approvals for February 22, 2023	Special Items/PIF	Remaining Bond Authority as of February 22, 2023 (excludes Unfunded Approvals)		Estimated Unfunded Approvals for February 22, 2023	Special Items/PIF	Remaining Bond Authority as of February 22, 2023 (includes Unfunded Approvals)				
New Construction	\$3,000.0	\$63.8			\$63.8	-\$11.8			\$52.0 ^G				
Modernization	3,000.0	631.8			631.8	-35.4			596.4 ^G				
Career Technical Education	500.0	12.2			12.2	-7.9			4.3				
Charter School	500.0	328.8			328.8	-294.2			34.6				
General Fund FY 21/22	2500	0.0			0.0				0.0				
SUBTOTAL	\$7,250.0	\$1,036.6	\$0.0	\$0.0	\$1,036.6	^A -\$349.3	\$0.0	\$0.0	\$687.3				

	Prop. 1D - \$7.3 Billion - November 2006													
Program	Original Bond Allocation	Remaining Bond Authority as of January 25, 2023	Estimated Approvals for February 22, 2023	Special Items/PIF	Remaining Bond Authority as of February 22, 2023 (excludes Unfunded Approvals)	Accumulated Unfunded Approvals as of January 25, 2023	Estimated Unfunded Approvals for February 22, 2023	Special Items/PIF	Remaining Bond Authority as of February 22, 2023 (includes Unfunded Approvals)					
New Construction	\$1,900.0	\$0.1			\$0.1				\$0.1					
Seismic Repair		1.2			1.2				1.2					
Modernization	3,300.0	0.9			0.9				0.9					
Career Technical Education	500.0	0.2			0.2	-\$0.2	!		0.0					
High Performance Schools	100.0	0.0			0.0				0.0					
Overcrowding Relief	1,000.0	6.6			6.6				6.6					
Charter School	500.0	173.1			173.1	-172.0			1.1					
Joint Use	57.5	0.0			0.0				0.0					
SUBTOTAL	\$7,357.5	\$182.1	\$0.0	\$0.0	\$182.1	-\$172.2	\$0.0	\$0.0	\$9.9					

	Prop. 55 - \$10 Billion - March 2004												
Program	Original Bond Allocation	Remaining Bond Authority as of January 25, 2023	Estimated Approvals for February 22, 2023		Remaining Bond Authority as of February 22, 2023 (excludes Unfunded Approvals)	Accumulated Unfunded Approvals as of January 25, 2023	Estimated Unfunded Approvals for February 22, 2023	Special Items/PIF	Remaining Bond Authority as of February 22, 2023 (includes Unfunded Approvals)				
New Construction	\$4,965.8	c \$0.3	D		\$0.3				\$0.3				
Modernization	2,250.0	0.0			0.0				0.0				
Critically Overcrowded Schools	2,440.0	0.0			0.0				0.0				
Charter School	3000	37.9			37.9	-\$36.4			1.5 ^G				
Joint Use	66.7	0.0			0.0			•	0.0				
SUBTOTAL	\$10,022.5	\$38.2	\$0.0	\$0.0	\$38.2	-\$36.4	\$0.0	\$0.0	\$1.8				
TOTAL PAGE 1	\$29,115.5	\$5,012.9	-\$205.8	\$0.0	\$4,807.1	-\$557.9	\$0.0	\$0.0	\$4,249.2				

- A. Balance of bonding authority excludes unfunded approvals.
- B. The original bond allocation of \$29 million augmented by \$21 million from Prior Bond Funds to Joint Use at the 06/27/07 SAB meeting and \$7.5 million at the 7/23/08 SAB meeting pursuant to Assembly Bill 127, Chapter 35, Statutes of 2006 (Perata/Nunez).
- $C. The original bond allocation of \$4,960,000,000 \ augmented \ by \$5,831,911 \ from \ Prior \ Bonds \ at the \ 10/6/2010 \ SAB \ meeting.$
- D. It includes the transfer of Critically Overcrowded School Facilities Program Funds to New Construction (transfers in Prop. 55 includes: \$268.8 million approved at the 1/25/2006 SAB meeting, \$318.3 million approved at the 9/23/2009 SAB meeting, \$211.7 million approved at the 12/15/2010 SAB meeting, \$145 million at the 4/25/2012 SAB meeting, \$30.4 million after the 3/20/2013 SAB meeting, \$227 after the 3/26/2014 SAB meeting per SFP Regulation Sections 1859.154 (c)).
- E. Original bond allocation of \$50,000,000 augmented by \$15,547,233 from the State School Building Aid Fund at the 2/28/2007 SAB meeting and by \$1,232,224 from Prior Bonds at the 10/6/2010 SAB meeting.
- F. Includes \$250 million for Lynwood Unified School District.
- G. Total authority is not available at this time due to outstanding accounts receivable of \$48,436.00 for New Construction and \$402,829.00 for Modernization in Proposition 51; \$492,001.83 for Charter School in Proposition 55.

SCHOOL FACILITY PROGRAM

Available Funds (in Millions) As of February 22, 2023

	Prop. 47 - \$11.4 Billion - November 2002												
Program	Original Bond Allocation		Estimated Approvals for February 22, 2023		Remaining Bond Authority as of February 22, 2023 (excludes Unfunded Approvals)			Special Items/PIF	Remaining Bond Authority as of February 22, 2023 (includes Unfunded Approvals)				
New Construction	\$6,250.0	\$0.3			\$0.3				\$0.3				
Modernization	3,300.0	0.0			0.0				0.0				
Critically Overcrowded Schools	1,700.0	0.0			0.0				0.0				
Charter School	100.0	15.2			15.2	-\$14.6		•	0.6				
Joint Use	50.0	0.0			0.0			•	0.0				
SUBTOTAL	\$11,400.0	\$15.5	\$0.0	\$0.0	\$15.5	A -\$14.6	\$0.0	\$0.0	\$0.9				

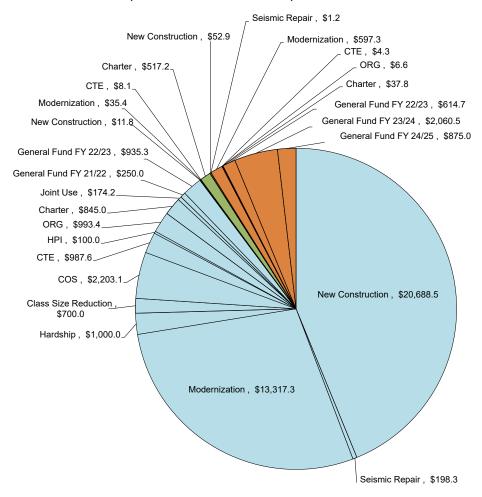
	Prop. 1A - \$6.7 Billion - November 1998											
Program	Original Bond Allocation		Estimated Approvals for February 22, 2023		Remaining Bond Authority as of February 22, 2023 (excludes Unfunded Approvals)			Special Items/PIF	Remaining Bond Authority as of February 22, 2023 (includes Unfunded Approvals)			
New Construction	\$2,900.0	\$0.2			\$0.2				\$0.2			
Modernization	2,100.0	0.0			0.0				0.0			
Hardship	1,000.0	0.0			0.0				0.0			
Class Size Reduction	700.0	0.0			0.0				0.0			
SUBTOTAL	\$6,700.0	\$0.2	\$0.0	\$0.0	\$0.2	A \$0.0	\$0.0	\$0.0	\$0.2			
TOTAL PAGE 2	\$18,100.0	\$15.7	\$0.0	\$0.0	\$15.7	-\$14.6	\$0.0	\$0.0	\$1.1			
TOTAL FROM PAGE 1	\$29,115.5	\$5,012.9	-\$205.8	\$0.0	\$4,807.1	-\$557.9	\$0.0	\$0.0	\$4,249.2			
GRAND TOTAL	\$47,215.5	\$5,028.6	-\$205.8	\$0.0	\$4,822.8	-\$572.5	\$0.0	\$0.0	\$4,250.3			

California Preschool, Transitional and Full-Day Kindergarten Facilities Grant Program

Program	Appropriation	Remaining Authority as of January 25, 2023	Estimated Approvals for February 22, 2023	Miscellaneous Adjustments for February 22, 2023	Remaining Authority as of February 22, 2023
Chapter 32, Statutes of 2018 (AB 1808) - Full-Day Kindergarten (FY 18/19)	\$100.0	\$0.0			\$0.0
AB 130 California Preschool, Transitional and Full-Day Kindergarten FY 21-22	\$490.0	\$261.7			\$261.7
AB 181 California Preschool, Transitional and Full-Day Kindergarten FY 22-23	\$100.0	\$99.2			\$99.2
AB 181 California Preschool, Transitional and Full-Day Kindergarten FY 23-24	\$550.0	\$550.0			\$550.0
TOTAL	\$1,240.0	\$910.9	\$0.0	\$0.0	\$910.9

A. Balance of Bonding Authority Excludes Unfunded Approvals.

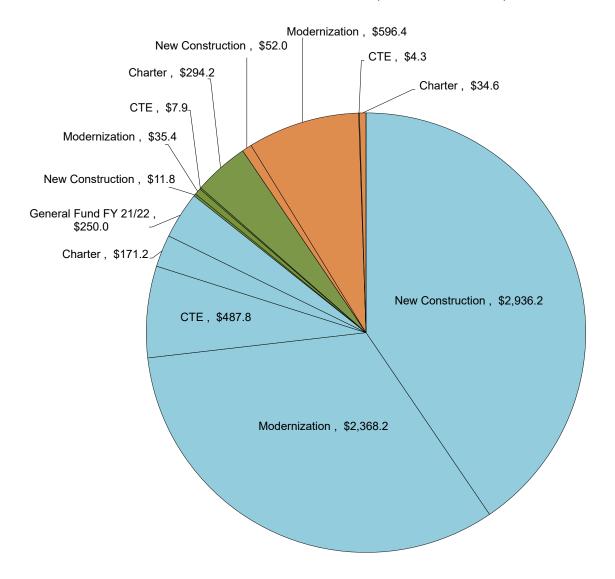
AB 181, Proposition 51,1D, 55, 47, and 1A Bond Authority - \$47.216 billion (in millions of dollars)



AB 181, Propositi	ion 51, 1D, 55			S
New Construction*		\$	20,688.5	
Seismic Repair		\$	198.3	
Modernization		\$	13,317.3	
Hardship		\$	1,000.0	
Class Size Reduction		\$	700.0	
COS			2.203.1	
CTE		\$ \$ \$ \$ \$ \$ \$ \$	987.6	
HPI		ě	100.0	
ORG		é	993.4	
Charter		ė.	845.0	
Joint Use		à	174.2	
		Þ		
General Fund FY 21/22		\$	250.0	
General Fund FY 22/23			935.3	
General Fund FY 23/24		\$	-	
General Fund FY 24/25		\$	-	
Α	pportioned	\$	42,392.7	89.8%
New Construction		\$	11.8	
Seismic Repair		\$	-	
Modernization		\$	35.4	
Hardship		\$	-	
Class Size Reduction		\$	_	
cos		\$	_	
CTF		\$	8.1	
HPI		\$	-	
ORG		\$		
Charter		\$	517.2	
Joint Use		\$	317.2	
General Fund FY 21/22			-	
		\$	-	
General Fund FY 22/23		\$	-	
General Fund FY 23/24		\$	-	
General Fund FY 24/25		\$	-	
	Approvals	\$	572.5	1.2%
New Construction		\$	52.9	
Seismic Repair		\$	1.2	
Modernization		\$	597.3	
Hardship		\$	-	
Class Size Reduction		\$		
cos		\$	-	
		\$	4.3	
CTE				
CTE HPI			_	
HPI		\$	- 6.6	
HPI ORG		\$	- 6.6 37.8	
HPI ORG Charter		\$ \$	- 6.6 37.8	
HPI ORG Charter Joint Use		\$ \$ \$	37.8 -	
HPI ORG Charter Joint Use General Fund FY 21/22		\$ \$ \$ \$	37.8 - -	
HPI ORG Charter Joint Use General Fund FY 21/22 General Fund FY 22/23		\$ \$ \$ \$ \$ \$	37.8 - - 614.7	
HPI ORG Charter Joint Use General Fund FY 21/22 General Fund FY 22/23 General Fund FY 23/24		\$ \$ \$ \$ \$ \$	37.8 - - 614.7 2,060.5	
HPI ORG Charter Joint Use General Fund FY 21/22 General Fund FY 22/23 General Fund FY 23/24 General Fund FY 24/25		\$ \$ \$ \$ \$ \$ \$ \$	37.8 - 614.7 2,060.5 875.0	
HPI ORG Charter Joint Use General Fund FY 21/22 General Fund FY 22/23 General Fund FY 23/24	d Authority	\$ \$ \$ \$ \$ \$	37.8 - - 614.7 2,060.5	9.0%

^{*}Includes Energy Efficiency, Small High Schools, Seismic Repair, and the transfer of Critically Overcrowded School Facilities Program Funds to New Construction (\$700 million and \$68.1 million from Prop. 47; \$268.8 million, \$318.3 million, \$225 million, \$211.7 million, \$145 million, and \$30.4 million from Prop. 55). Also, Prop 55 includes \$5.8 million from the Lease Purchase Program on October 6, 2010.

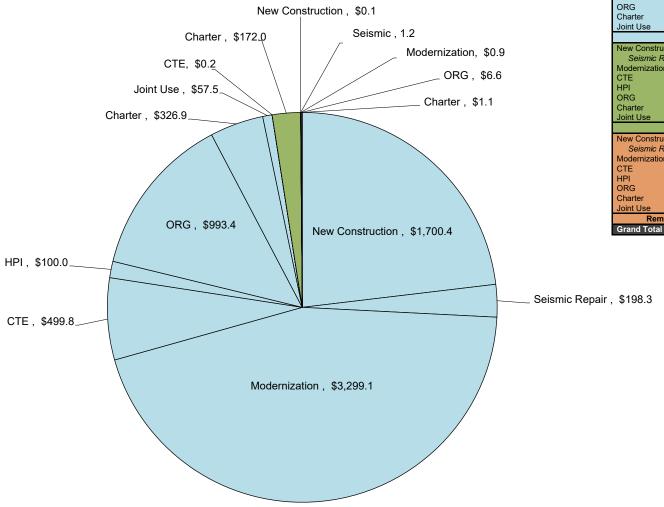
Proposition 51 Bond Authority - \$7.250 billion (in millions of dollars)



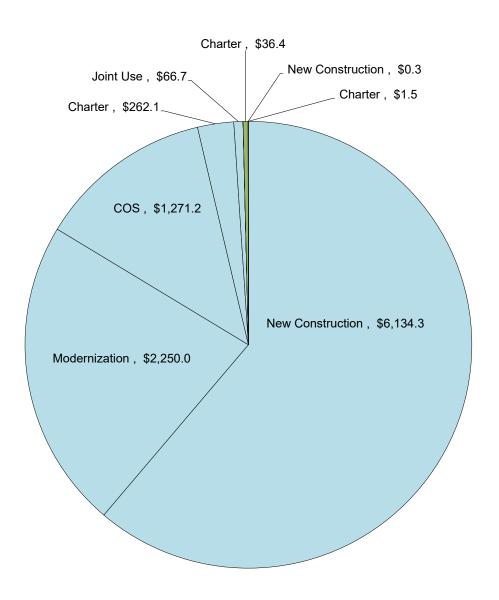
Proposition 51 Totals							
New Construction	\$	2,936.2					
Modernization	\$	2,368.2					
CTE	\$	487.8					
Charter	\$	171.2					
General Fund FY 21/22	\$	250.0					
Apportioned	\$	6,213.4	85.7%				
New Construction	\$	11.8					
Modernization	\$	35.4					
CTE	\$	7.9					
Charter	\$	294.2					
General Fund FY 21/22	\$	-					
Unfunded Approvals	\$	349.3	4.8%				
New Construction	\$	52.0					
Modernization	\$	596.4					
CTE	\$	4.3					
Charter	\$	34.6					
General Fund FY 21/22	\$	-					
Remaining Bond Authority	\$	687.3	9.5%				
Grand Total	\$	7,250	100.0%				

Proposition 1D Bond Authority - \$7.358 billion

(in millions of dollars)

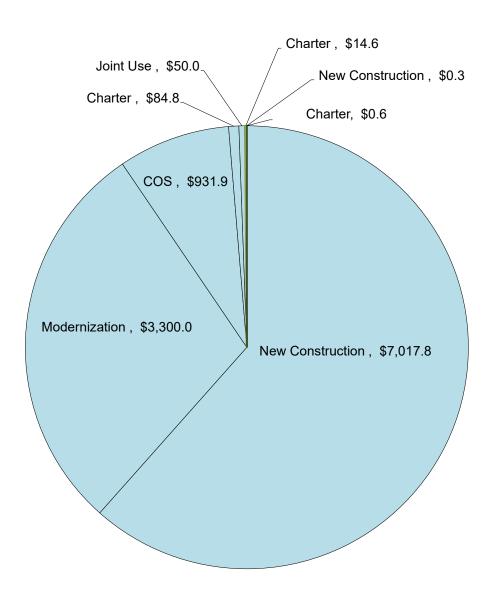


Proposition 55 Bond Authority - \$10.023 billion (in millions of dollars)



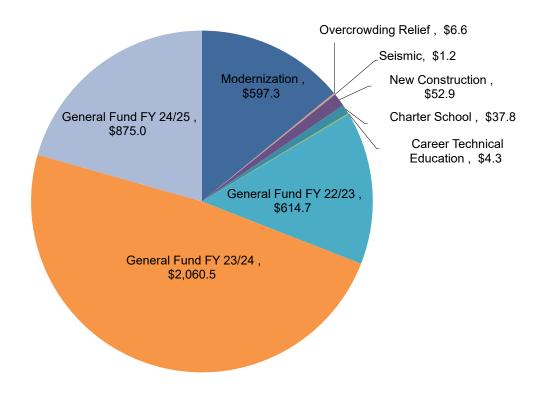
Proposition 55 Totals								
New Construction	\$	6,134.3						
Modernization	\$	2,250.0						
cos	\$	1,271.2						
Charter	\$	262.1						
Joint Use	\$	66.7						
Apportioned	\$	9,984.3	99.6%					
New Construction	\$	-						
Modernization	\$	-						
COS	\$	-						
Charter	\$	36.4						
Joint Use	\$	-						
Unfunded Approvals	\$	36.4	0.4%					
New Construction	\$	0.3						
Modernization	\$	-						
COS	\$	-						
Charter	\$	1.5						
Joint Use	\$	-						
Remaining Bond Authority	\$	1.8	0.0%					
Grand Total	\$	10,023	100.0%					

Proposition 47 Bond Authority - \$11.400 billion (in millions of dollars)



Proposition 47	Tot	als	
New Construction	\$	7,017.8	
Modernization	\$	3,300.0	
cos	\$	931.9	
Charter	\$	84.8	
Joint Use	\$	50.0	
Apportioned	\$	11,384.5	99.9%
New Construction	\$	-	
Modernization	\$	-	
cos	\$	-	
Charter	\$	14.6	
Joint Use	\$	-	
Unfunded Approvals	\$	14.6	0.1%
New Construction	\$	0.3	
Modernization	\$	-	
cos	\$	-	
Charter	\$	0.6	
Joint Use	\$	-	
Remaining Bond Authority	\$	0.9	0.0%
Grand Total	\$	11,400	100.0%

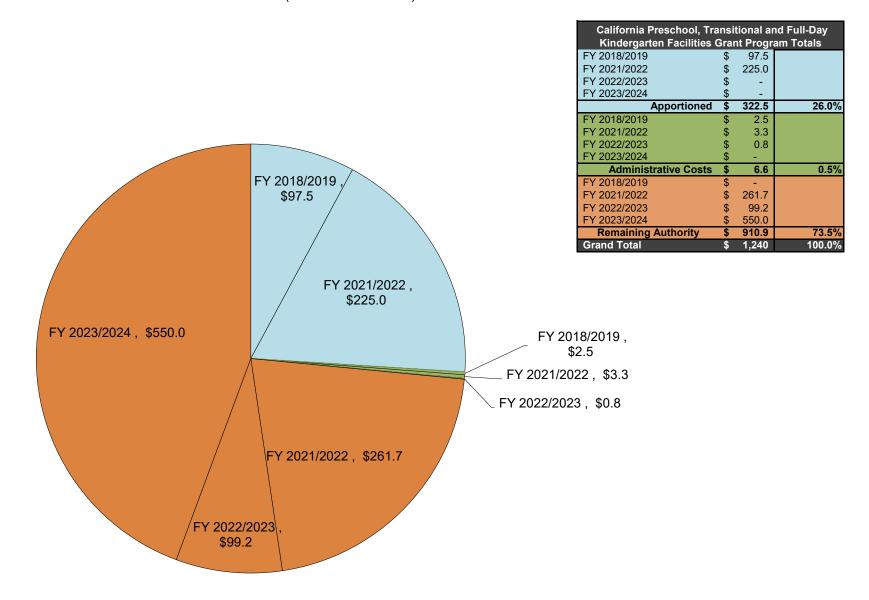
Remaining Bond Authority - \$4,250.3 million (by program, in millions) As of February 22, 2023 SAB



Remaining Bond Authority (in m	illi	ons)
Modernization	\$	597.3
Overcrowding Relief	\$	6.6
Seismic Repair	\$	1.2
New Construction	\$	52.9
Charter School	\$	37.8
High Performance Schools	\$	-
Critically Overcrowded Schools	\$	-
Hardship	\$	
Career Technical Education	\$	4.3
General Fund FY 21/22	\$	-
General Fund FY 22/23	\$	614.7
General Fund FY 23/24	\$	2,060.5
General Fund FY 24/25	\$	875.0
Grand Total	\$	4,250.3

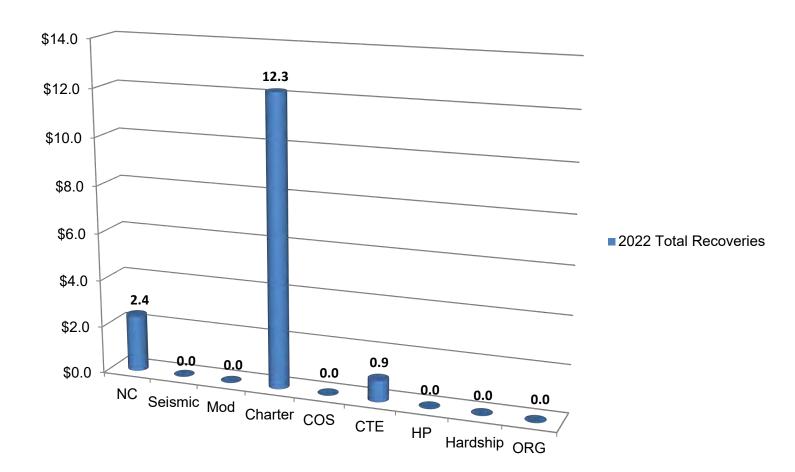
California Preschool, Transitional and Full-Day Kindergarten Facilities Grant Program - \$1,240 million

(in millions of dollars)



Fund Recoveries* – 2022

(Totals represented in millions of dollars)



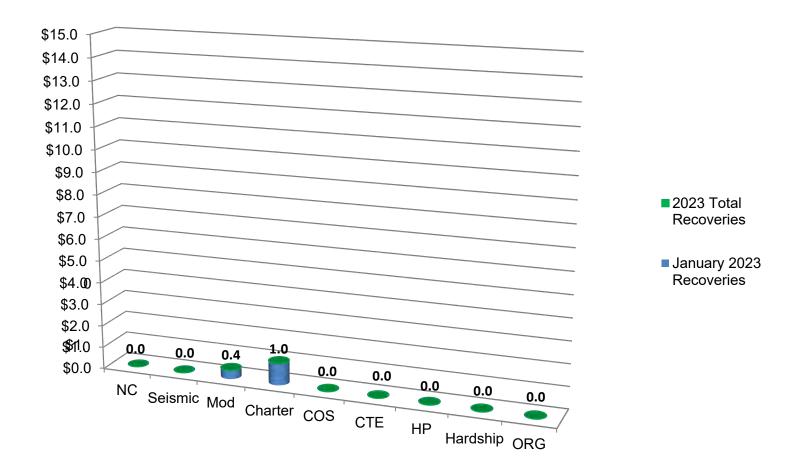
	2022 Totals**
NC	\$2,368,808
Seismic	\$0
Modernization	\$0
Charter	\$12,250,413
COS	\$0
CTE	\$867,647
HP	\$0
Hardship	\$0
ORG	\$0
Total	\$15,486,868

^{*}Includes bond proceeds returned (authority may not be available) to the program through reductions to cost incurred, close-outs, loan repayments, rescissions, and special education local plan area transfers.

^{** 2022} Totals does not reflect any reallocation of authority. For current availability of bond authority, see Status of Funds.

Fund Recoveries* - as of January 25, 2023 SAB

(Totals represented in millions of dollars)



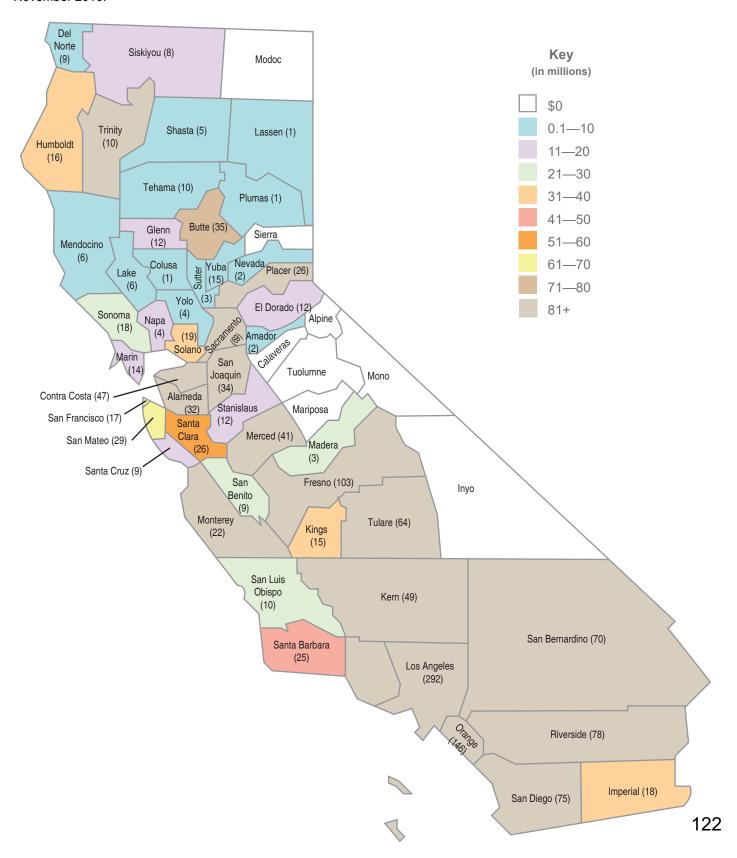
January 2023	1A	47	55	1D	51		2023
						Totals	Totals**
NC	\$0	\$0	\$0	\$0	\$0	\$0	\$0
Seismic	\$0	\$0	\$0	\$0	\$0	\$0	\$0
Modernization	\$0	\$0	\$0	\$0	\$402,829	\$402,829	\$402,829
Charter	\$0	\$277,892	\$468,138	\$241,377	\$8,932	\$996,339	\$996,339
COS	\$0	\$0	\$0	\$0	\$0	\$0	\$0
CTE	\$0	\$0	\$0	\$0	\$0	\$0	\$0
HP	\$0	\$0	\$0	\$0	\$0	\$0	\$0
Hardship	\$0	\$0	\$0	\$0	\$0	\$0	\$0
ORG	\$0	\$0	\$0	\$0	\$0	\$0	\$0
Total						\$1,399,168	\$1,399,168

^{*}Includes bond proceeds returned (authority may not be available) to the program through reductions to cost incurred, close-outs, loan repayments, rescissions, and special education local plan area transfers.

^{** 2023} Totals does not reflect any reallocation of authority. For current availability of bond authority, see Status of Funds.

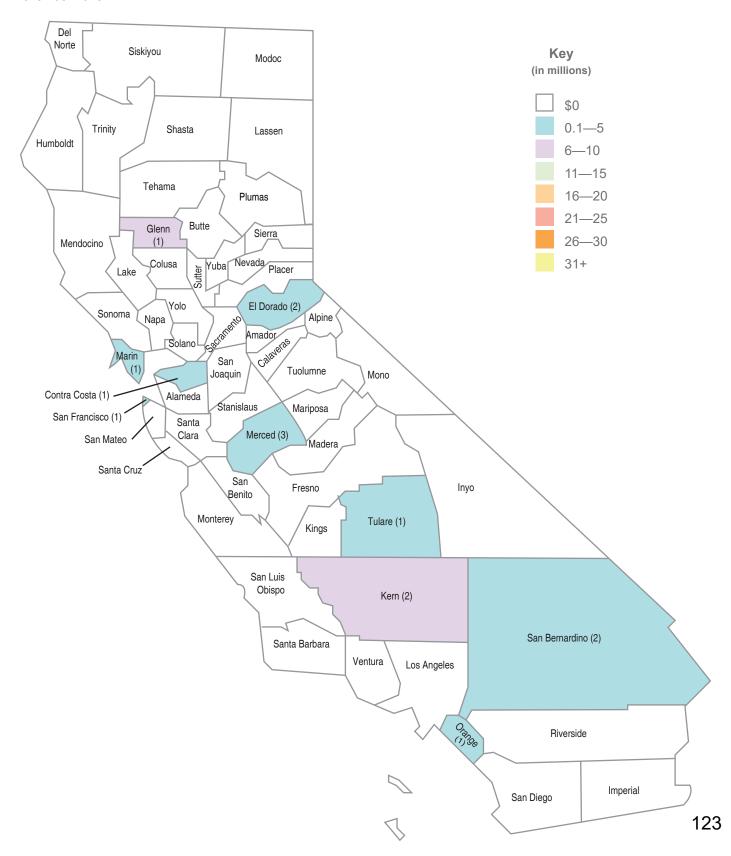
School Facility Program Proposition 51 Apportionments by County

The graphic below displays the amount Apportioned (\$5,267.4 million) for 1,595 School Facility Program projects from 392 school districts as of January 31, 2023. The data includes only bond authority provided by Proposition 51 approved by voters in November 2016.



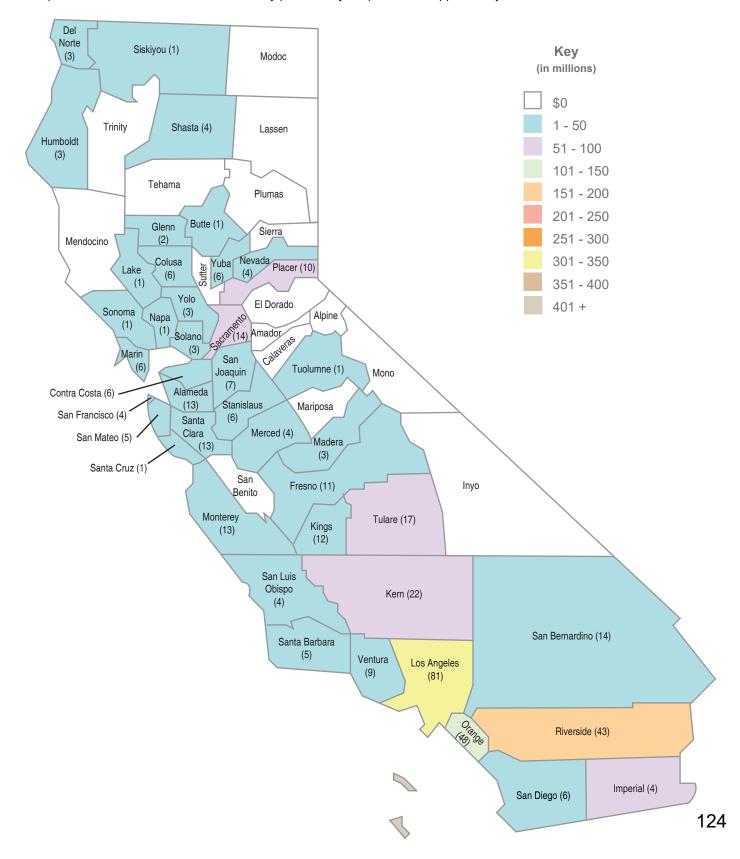
School Facility Program Proposition 51 Unfunded Approvals by County

The graphic below displays the amount of Unfunded Approvals (\$39.0 million) for 16 School Facility Program projects from 11 school districts as of January 31, 2023. The data includes only bond authority provided by Proposition 51 approved by voters in November 2016.



School Facility Program Proposition 51 Current Workload by County

The graphic below displays the Office of Public School Construction's Workload List for New Construction and Modernization (\$1,275.2 million) for 419 School Facility Program projects from 172 school districts as of January 31, 2023. The projects are anticipated to be allocated from bond authority provided by Proposition 51 approved by voters in November 2016.



Proposition 51 Distribution As of 1/31/2023

	Арр	oortioned	U	nfunded	Wor	Vorkload List	
County	Project Count	Dollar Amount	Project Count	Dollar Amount	Project Count	Dollar Amount	
Alameda	32	\$ 215,249,222.99	0	\$ -	13	\$ 47,771,078.60	
Alpine	0	\$ -	0	\$ -	0	\$ -	
Amador	2	\$ 5,892,241.00	0	\$ -	0	\$ -	
Butte	35	\$ 71,788,790.20	0	\$ -	1	\$ 191,070.00	
Calaveras	0	\$ -	0	\$ -	0	\$ -	
Colusa	1	\$ 1,640,446.00	0	\$ -	6	\$ 10,273,692.00	
Contra Costa	47	\$ 104,127,319.45	1	\$ 555,747.00	6	\$ 14,310,895.80	
Del Norte	9	\$ 2,897,732.60	0	\$ -	3	\$ 7,435,447.00	
El Dorado	12	\$ 20,081,658.00	2	\$ 4,924,064.00	0	\$ -	
Fresno	103	\$ 295,443,856.64	0	\$ -	11	\$ 9,438,360.00	
Glenn	12	\$ 19,012,311.00	1	\$ 6,685,657.00	2	\$ 2,292,582.80	
Humboldt	18	\$ 45,108,829.60	0	\$ -	3	\$ 3,164,601.80	
Imperial	21	\$ 67,773,360.14	0	\$ -	4	\$ 45,747,021.00	
Inyo	0	\$ -	0	\$ -	0	\$ -	
Kern	49	\$ 211,735,853.97	2	\$ 7,161,201.00	22	\$ 55,199,903.95	
Kings	16	\$ 34,696,492.00	0	\$ 7,101,201.00	12	\$ 25,927,380.35	
Lake	6	\$ 7,808,346.00	0	\$ -	1	\$ 3,367,997.00	
Lassen	1	\$ 38,056.00	0	\$ -	0	\$ 3,307,337.00	
Los Angeles	292	\$ 799,563,091.76	0	\$ -	81	\$ 319,147,667.80	
	4	1 1	0	\$ -			
Madera Marin	19		1	\$ 1,653,973.00	3 6		
		\$ 31,127,183.00					
Mariposa	0	+'	0	\$ -	0	\$ -	
Mendocino	6	\$ 6,003,533.33	0	\$ -	0	\$ -	
Merced	41	\$ 93,085,401.94	3	\$ 5,025,608.00	4	\$ 4,557,631.00	
Modoc	0	\$ -	0	\$ -	0	\$ -	
Mono	0	\$ -	0	\$ -	0	\$ -	
Monterey	22	\$ 81,316,718.72	0	\$ -	13	\$ 11,501,344.30	
Napa	5	\$ 21,961,826.78	0	\$ -	1	\$ 4,042,028.00	
Nevada	4	\$ 7,775,511.00	0	\$ -	4	\$ 6,168,908.60	
Orange	146	\$ 675,548,480.63	1	\$ 3,656,113.00	48	\$ 129,111,296.20	
Placer	26	\$ 142,687,523.31	0	\$ -	10	\$ 70,038,514.60	
Plumas	2	\$ 2,651,823.00	0	\$ -	0	\$ -	
Riverside	78	\$ 386,854,667.65	1		43	\$ 177,038,358.60	
Sacramento	69	\$ 224,340,623.96	0	\$ -	14	\$ 55,629,759.00	
San Benito	10	\$ 38,799,612.57	0	\$ -	0	\$ -	
San Bernardino	70	\$ 232,789,248.92	2	\$ 4,054,510.00	14	\$ 24,633,539.20	
San Diego	75	\$ 358,675,685.52	0	\$ -	6	\$ 9,799,172.00	
San Francisco	17	\$ 69,368,232.11	1	\$ 1,894,178.00	4	\$ 21,119,956.60	
San Joaquin	34	\$ 134,013,950.58	0	\$ -	7	\$ 19,042,521.70	
San Luis Obispo	11	\$ 24,619,164.32	0	\$ -	4	\$ 9,551,891.00	
San Mateo	30	\$ 71,578,051.00	0	\$ -	3	\$ 4,319,245.20	
Santa Barbara	30	\$ 59,469,807.78	0	\$ -	5	\$ 20,270,641.80	
Santa Clara	28	\$ 60,341,508.41	0	\$ -	13	\$ 27,592,261.40	
Santa Cruz	9	\$ 14,683,507.00	0	\$ -	1	\$ 1,400,353.00	
Shasta	5	\$ 6,374,401.00	0	\$ -	4	\$ 2,006,009.95	
Sierra	0	\$ -	0	\$ -	0	\$ -	
Siskiyou	9	\$ 13,841,567.10	0	\$ -	1	\$ 2,036,393.00	
Solano	19	\$ 39,990,938.00	0	\$ -	3	\$ 7,593,502.00	
Sonoma	19	\$ 25,982,333.15	0	\$ -	1	\$ 264,042.00	
Stanislaus	14	\$ 26,477,087.00	0	\$ -	6	\$ 7,945,461.05	
Sutter	4	\$ 6,755,422.00	0	\$ -	0	\$ -	
Tehama	11	\$ 10,935,253.29	0	\$ -	0	\$ -	
Trinity	10	\$ 84,481,382.79	0	\$ -	0	\$ -	
Tulare	64	\$ 236,835,464.12	1	\$ 3,348,479.00	17	\$ 55,121,292.75	
Tuolumne	0	\$ -	0	\$ -	1	\$ 1,799,125.00	
Ventura	27	\$ 93,865,389.00	0	\$ -	9	\$ 34,963,197.65	
Yolo	6	\$ 13,355,896.00	0	\$ -	3	\$ 4,625,923.20	
Yuba	15	\$ 4,419,779.67	0	\$ -	6	\$ 7,782,428.00	
Total	1,595	\$ 5,267,411,567.50	16	\$ 38,959,530.00	419	\$ 1,275,187,296.90	
	-	•	-	•	-		

School Facility Program Bond Authority from Proposition 51

(in millions of dollars, as of January 31, 2023)

New Construction

Legend

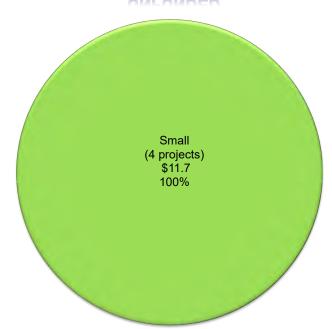
Small School Districts – ADA < 2,500 pupils

Medium School Districts – ADA > 2,500 pupils < 10,000 pupils

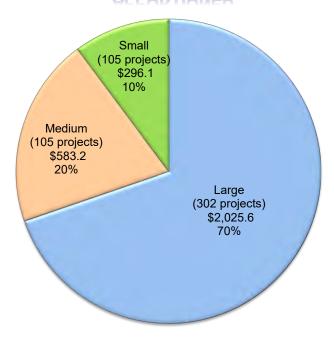
Large School Districts - ADA > 10,000 pupils

District Size (based on 2021/22 Enrollment) (# of projects) (in millions)

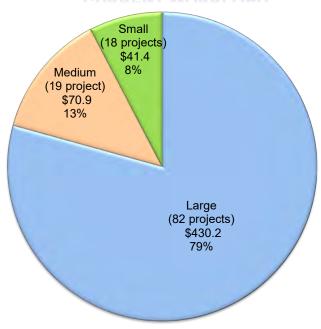
UNFUNDED



APPORTIONED



CURRENT WORKLOAD



School Facility Program Bond Authority from Proposition 51

(in millions of dollars, as of January 31, 2023)

Modernization

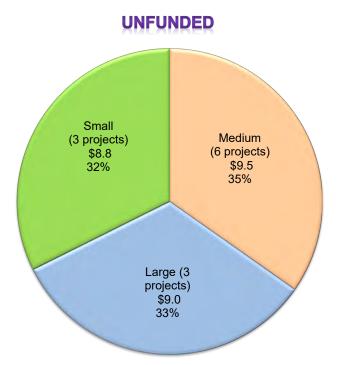
Legend

Small School Districts – ADA < 2,500 pupils

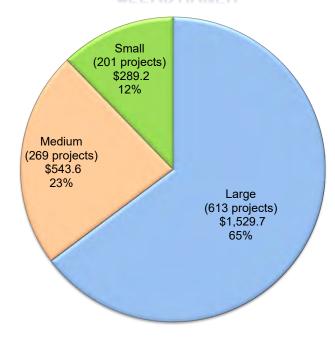
Medium School Districts – ADA > 2,500 pupils < 10,000 pupils

Large School Districts – ADA > 10,000 pupils

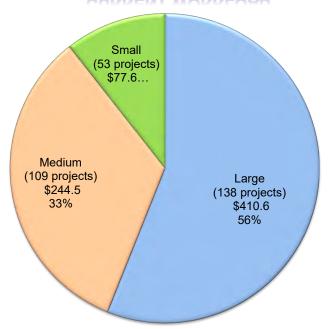
District Size (based on 2021/22 Enrollment) (# of projects) (in millions)



APPORTIONED



CURRENT WORKLOAD



Unique School Districts (USD) Receiving Proposition 51 Funds

(As of January 31, 2023)

New Construction

Modernization

2021/22 Enrollment	School Districts Statewide		
	#	%	Enrollment
Small – ADA < 2,500 pupils	586	57%	416,570
Medium - ADA > 2,500 pupils < 10,000 pupils	270	26%	1,405,808
Large - ADA > 10,000 pupils	165	16%	4,069,862
	1,021	100%	5,892,240

2021/22 Enrollment	School Districts Statewide		
	#	%	Enrollment
Small – ADA < 2,500 pupils	586	57%	416,570
Medium - ADA > 2,500 pupils < 10,000 pupils	270	26%	1,405,808
Large - ADA > 10,000 pupils	165	16%	4,069,862
	1,021	100%	5,892,240

Apportioned							
# of USD	Enrollment		\$ Amount	By Size*	Size vs. All**	Students**	
61	57,191	\$	296,102,898	29.0%	6.0%	1.0%	
64	337,832	\$	583,170,047	30.5%	6.3%	5.7%	
85	2,465,479	\$ 2	2,025,624,582	40.5%	8.3%	41.8%	
210	2,860,502	\$ 2	2,904,897,527	100.0%	20.6%	48.5%	

Apportioned								
# of USD	Enrollment	\$ Amount	By Size*	Size vs. All**	Students**			
123	113,880	\$ 289,241,583	38.3%	12.0%	1.9%			
103	534,980	\$ 543,597,985	32.1%	10.1%	9.1%			
95	2,884,842	\$ 1,529,674,472	29.6%	9.3%	49.0%			
321	3,533,702	\$ 2,362,514,040	100.0%	31.4%	60.0%			

Unfunded						
# of USD	Enrollment		\$ Amount	By Size*	Size vs. All**	Students**
2	1,943	\$	11,711,265	100.0%	0.2%	0.0%
0	0	\$	-	0.0%	0.0%	0.0%
0	0	\$	-	0.0%	0.0%	0.0%
2	1,943	\$	11,711,265	100.0%	0.2%	0.0%

Unfunded							
# of USD	Enrollment		\$ Amount	By Size*	Size vs. All**	Students**	
2	2,934	\$	8,815,174	20.0%	0.2%	0.0%	
5	21,479	\$	9,468,610	50.0%	0.5%	0.4%	
3	150,707	\$	8,964,481	30.0%	0.3%	2.6%	
10	175,120	\$	27,248,265	100.0%	1.0%	3.0%	

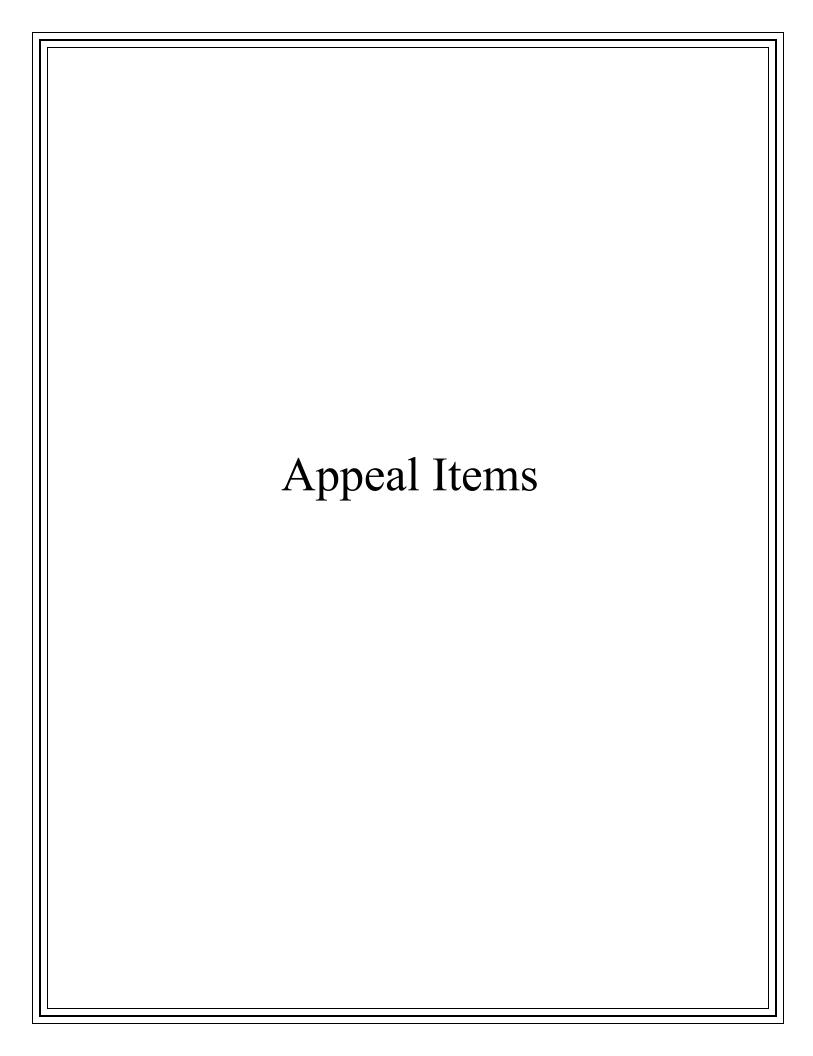
Workload						
# of USD	Enrollment		\$ Amount	By Size*	Size vs. All**	Students**
16	14,727	\$	41,427,293	21.1%	1.6%	0.2%
17	91,077	\$	70,871,853	22.4%	1.7%	1.5%
43	1,654,615	\$	430,151,087	56.6%	4.2%	28.1%
76	1,760,419	\$	542,450,233	100.0%	7.4%	29.9%

Workload							
# of USD	Enrollment		\$ Amount	By Size*	Size vs. All**	Students**	
38	43,040	\$	77,639,260	29.2%	3.7%	0.7%	
47	276,016	\$	244,473,866	36.2%	4.6%	4.7%	
45	1,803,571	\$	410,623,938	34.6%	4.4%	30.6%	
130	2,122,627	\$	732,737,064	100.0%	12.7%	36.0%	

^{*}Percentage of funding to small, medium or large school districts

^{**} Percentage of funding to small, medium, and large school district vs. all school districts statewide

^{***}Percentage of students statewide



REPORT OF THE EXECUTIVE OFFICER State Allocation Board Meeting, February 22, 2023

SCHOOL DISTRICT DATA

School District: <u>Santa Ana Unified</u> County: <u>Orange</u>

Application Number: <u>57/66670-00-053</u> School Name: <u>Washington Elementary School</u>

Total District Enrollment: <u>44,102</u> Project Grade Level: <u>K-5</u> Financial Hardship: <u>No</u>

PURPOSE OF REPORT

To present the District's request to approve a change in scope for a School Facility Program (SFP) application for modernization funding.

DESCRIPTION

The District is requesting that the State Allocation Board (Board) approve a change in scope for an SFP Modernization project at Washington Elementary School, Application Number 57/66670-00-053.

The Board approved the application for placement on the Unfunded List (Lack of AB 55 Loans) at the August 15, 2022 meeting in the total State grant amount of \$3,656,113.00. This approval represented the project as it was submitted, which involved modernizing nine buildings and executing various site work throughout the campus.

The District submitted a *School District Appeal Request* (Form SAB 189) on September 29, 2022 requesting that the Board approve a reduction of scope from modernizing nine buildings to modernizing three buildings, and reconfiguring space within the three buildings to create transitional kindergarten classrooms. The District does not believe that the remaining buildings will be needed to house students in the future due to declining enrollment and as a result of the capacity made available from a building that was added in 2002.

The reduction in scope does not impact the funding that the application is eligible to receive. However, the change in scope has resulted in a net gain of three classrooms, which requires an adjustment of -75 pupils at the K-6 grade level to be made to the District's new construction eligibility baseline.

AUTHORITY

See Attachment A.

BACKGROUND

The District is a large school district located in Orange County and had a 2021/2022 student enrollment of 44,102. Washington Elementary School serves grades Kindergarten through 5th grade with a 2021/2022 student enrollment of 589.

BACKGROUND (cont.)

The District submitted a complete SFP application for modernization funding for the Washington Elementary site on January 12, 2019. The project was approved for placement on the Unfunded List (Lack of AB 55 Loans) on August 15, 2022. The \$3,656,113.00 awarded for the project reflects the project scope as it was originally submitted, which involved site work and the modernization of Buildings A through J. The scope as it was submitted resulted in a net increase of one classroom at the K-6 grade level. As such, the Board approved an adjustment to the District's New Construction baseline eligibility by a decrease of 25 pupil grants at the K-6 grade level at the August 25, 2021 meeting.

In the time between the application submittal to the Office of Public School Construction (OPSC) in January 2019 and when OPSC began processing the application in May 2022, the District experienced declining enrollment and made the decision to modify the project scope to align with the District's new facility master plan. The District worked with the Division of the State Architect (DSA) and California Department of Education (CDE) to obtain the necessary approvals of the updated project plan set.

Upon approval of the revised plans by both DSA and CDE and in discussion with OPSC staff, OPSC advised the District that the scope change would require approval of the Board. The District submitted a *School District Appeal Request* (Form SAB 189) on September 29, 2022 requesting that the Board approve a reduction of scope to include only the modernization of only Buildings A, B, and C as well as significant site work throughout the campus, which is included as Attachment B. Per the Supercede Final Plan Approval letter issued by CDE and dated July 22, 2021, the change in scope also results in a net increase of three classrooms at the K-6 grade level as a result of reconfiguration of existing space in Buildings B and C.

Status of the Project

The District obtained updated DSA plan approval in February 2021 and updated CDE plan approval in July 2021. Construction for the modernization project has been completed with the project receiving DSA project certification on July 13, 2022.

STAFF ANALYSIS/STATEMENTS

District Position

The District requests approval of a change in scope for the following considerations:

 "Washington ES in Santa Ana USD has been experiencing declining enrollment for several year [...] The district believes that several of these buildings will not be needed to serve students in the future as there was a two-story classroom building added to the campus in 2002 that can accommodate most of the campus enrollment."

"The work that will be completed was included in the original scope of work. There
is a significant amount of site work that also needs to be performed and that was
included in the original scope of work that will be completed as part of this project."

The full text of the District's request is included as Attachment B.

Staff Position

The District requests to amend the originally approved scope of work of its SFP Modernization funding application (57/66670-00-053). The District is requesting to reduce the project scope from site work and modernization of Buildings A through J to site work and modernization of Buildings A, B, and C, which also includes the reconfiguration of existing space within Buildings B and C to create transitional kindergarten classrooms.

Scope Changes

Applications for funding for the construction of a project are accompanied by CDE and DSA approved plans. The Board's approval of the project funding is full and final and based on the plans accompanying the project. Flexibility is recognized as part of SFP projects; however, the intent or project scope must be maintained. In some extenuating circumstances, staff may present a school district's request for a scope change to the Board.

General guidelines for scope changes have been in place since 2005. A change of scope in certain situations may be permitted if the following conditions are met:

- CDE and DSA have approved the changes in the plans.
- The amended project meets the 60 percent commensurate requirement.
- The original intent/purpose of the project is maintained.

Staff reviewed the District's request and determined that the outcome of the scope change still meets all criteria to qualify for the Modernization Program. The majority of the remaining scope of work was included in the original DSA and CDE plan approvals for Buildings A, B, and C and was completed in this project. The change also includes reconfiguration of existing spaces in these buildings to create transitional kindergarten classrooms. However, this was done as a change order to the original set of plans approved by DSA. Typically work done in change orders is not seen as a change of scope as it does not result in line jumping issues, but Staff felt the change to create classroom space warranted Board consideration, particularly as this also resulted in the need for an updated plan approval from CDE.

Building	Prior P	Plans	Current Plan		
Α	Modernization	Usage:	No change to	Usage:	
	includes upgrades	Administration	No change to modernization	Administration	
В	to site, HVAC,			+2 CR	
С	data, energy and	-1 CR	scope.	+1 CR	
D	fire alarm systems,	+2 CR			
E	ceilings, lighting,	-1 CR			
F	windows, flooring,	-1 CR	Domovadby	ildings from soons	
G	roofing, painting		Removed bu	ildings from scope.	
Н	and ADA				
J	improvements.	+2 CR			

^{* &}quot;CR" = Classroom

Additionally, Staff has determined that the reduced project scope does not result in a change to the requested or approved funding amounts because the District is still able to meet the 60 percent commensurate requirement. The 60 percent commensurate requirement states that school districts must demonstrate that the construction costs in its project are equal to or greater than 60 percent of the combined State Share and District Share for the project. Staff determined that the construction cost of the reduced project scope is still greater than 60 percent of the combined State Share and District Share funding amount that was previously approved by the Board at the August 15, 2022 meeting.

Adjustment to the District's New Construction Eligibility

The project scope change did result in a change to the overall net gain of classrooms. The original scope resulted in a net increase of one classroom at the K-6 grade level, while the updated project scope results in an overall net increase of three transitional kindergarten classrooms as a result of reconfiguration of existing space. Reconfiguration is allowable under the SFP Modernization Program. Pursuant to SFP Regulation Section 1859.51(c), the District's new construction eligibility baseline must be adjusted based on the loading standard of the pupils the classroom will house in order to account for the net gain of three additional classrooms in this SFP modernization project.

Should the Board approve the District's appeal request, the District's New Construction baseline eligibility will be adjusted to reflect the total net increase of three classrooms at the K-6 grade level as a result of this project.

Conclusion

Staff supports the District's request to change the scope of work in the project. The appeal request is consistent with other scope change requests for Board consideration when updated plan approvals are required by DSA and/or CDE to ensure line jumping is not an issue. The resulting facilities and site work included in the modernization plans are generally consistent with the original scope of the project. The reduced project scope still meets all necessary criteria to qualify for the Modernization Program and does not result in a change to the requested and previously approved funding.

RECOMMENDATION

Approve the District's appeal request and approve the project Apportionment as shown on Attachment C.

This Item was approved by the State Allocation Board on February 22, 2023.

ATTACHMENT A

AUTHORITY

Education Code Section 17074.16.

(a) The board shall release disbursements to school districts with approved applications for modernization, to the extent state funds are available for the state's 60-percent share, and the school district has provided its 40-percent local match. Subject to the availability of funds, the board shall apportion funds to an eligible school district only upon the approval of the project by the Department of General Services pursuant to the Field Act, as defined in Section 17281, including, but not limited to, a project that complies with the Field Act by complying with Section 17280.5, and evidence that the certification by the school district that the required 40-percent matching funds from local sources have been expended by the district for the project, or have been deposited in the county fund or will be expended by the district by the time of completion of the project, and evidence that the district has entered into a binding contract for the completion of that project. If state funds are insufficient to fund all qualifying school districts, the board shall fund all qualifying school districts in the order in which the application for funding was approved by the board.

Education Code Section 17074.25.

- (a) A modernization apportionment may be used for an improvement to extend the useful life of, or to enhance the physical environment of, the school. The improvement may only include the cost of design, engineering, testing, inspection, plan checking, construction management, demolition, construction, the replacement of portable classrooms, necessary utility costs, utility connection and other fees, the purchase and installation of air-conditioning equipment and insulation materials and related costs, furniture and equipment, including telecommunication equipment to increase school security, fire safety improvements, playground safety improvements, the identification, assessment, or abatement of hazardous asbestos, seismic safety improvements, and the upgrading of electrical systems or the wiring or cabling of classrooms in order to accommodate educational technology. A modernization grant may not be used for costs associated with acquisition and development of real property or for routine maintenance and repair.
- (b) A modernization apportionment may also be used for the cost of designs and materials that promote the efficient use of energy and water, the maximum use of natural lighting and indoor air quality, the use of recycled materials and materials that emit a minimum of toxic substances, the use of acoustics conducive to teaching and learning, and other characteristics of high-performance schools.
- (c) (1) A modernization apportionment may be used to limit pupil exposure to harmful air pollutants by updating air filtration systems.
- (2) (A) This subdivision is declaratory of existing law.
- (B) It is the intent of the Legislature in enacting the act amending this section in the 2017–18 Regular Session to encourage school districts to add air filtration systems to applications for modernization apportionments when air pollution occasionally or regularly exceeds levels known to be harmful to public health.

SFP Regulation Section 1859.2. Definitions

For the purpose of these regulations, the terms set forth below shall have the following meanings, subject to the provisions of the Act:

. . .

"Approved Application(s)" means a district has submitted the application and all documents to the Office of Public School Construction that are required to be submitted with the application as identified in the General Information Section of Forms SAB 50-01; SAB 50-02; SAB 50-03; and SAB 50-04, as specified in Section 1859.2.

. . . .

"Form SAB 50-04" means the *Application For Funding*, Form SAB 50-04 (Revised 05/20), which is incorporated by reference.

. . .

"Modernization Grant" means the funding provided pursuant to Education Code Section 17074.10(a) and Sections 1859.78, 1859.78.3, 1859.78.6, and 1859.78.8.

SFP Regulation Section 1859.21. SFP Application for Funding.

A School District seeking funding for a modernization or new construction project shall complete and file with the OPSC, the Form SAB 50-04.

SFP Regulation Section 1859.51. Adjustments to the New Construction Baseline Eligibility.

The baseline eligibility for new construction determined on the Form SAB 50-03 will be adjusted as follows:

[...]

(c) Reduced by the number of pupils housed in additional classrooms constructed or purchased based on the loading standards, pursuant to Education Code Section 17071.25(a)(2)(A), in a modernization SFP project.

SCHOOL DISTRICT APPEAL REQUEST	OFFICE OF PUBLIC SCHOOL CONSTRUCTION
SAB 189 (REV 10/09)	Page 2 of
SCHOOL DISTRICT	APPLICATION NUMBER
Santa Ana Unified School District	57/66670-00-053
SCHOOL NAME Washington Elementary School	COUNTY Orange
DISTRICT REPRESENTATIVE	E-MAIL ADDRESS
Orin Williams	orin.williams@sausd.us
Purpose of Request:	
modernization application that was submitted May 31, 2018. The project as submitted in May 2018 moder A-F) on the campus as well as site improved SAUSD would like to request to reduce the sE, F, G & H from the scope. The district is reas Transitional Kindergarten classrooms for	scope of the project and remove classroom Buildings D, equesting to modernize Buildings A, B & C that will serve the district. The work that will be completed was a significant amount of site work that also needs to
Law (Statute)	
Regulation	_
Other (specify)	-0
the campus enrollment is currently 589 stude. The district believes that several of these but as there was a two-story classroom building most of the campus enrollment. SAUSD would like to request to reduce the set, F, G & H from the scope. The district is reas Transitional Kindergarten classrooms for included in the original scope of work. There is a significant amount of site work that the original scope of work that will be complete.	n experiencing declining enrollment for several years and ents. illdings will not be needed to serve students in the future added to the campus in 2002 that can accommodate scope of the project and remove classroom Buildings D, equesting to modernize Buildings A, B & C that will serve the district. The work that will be completed was at also needs to be performed and that was included in eted as part of this project. s project and the district is currently working to secure
SIGNATURE OF AUTHORIZED DISTRICT REPORT SUBSTITUTE	DATE 9/22/2022

SAB Meeting:

February 22, 2023

APPLICANT DATA

Applicant:Santa Ana UnifiedPTN:66670 - 256

Application No: 57/66670-00-053 County: Orange

School Name: Washington Elementary

HIS I UK I	OF PROJEC	I FUNDING

						State
	Fund	Proposition		Previously	Authorized	Apportionment
	Code			Authorized	This Action	This Action
State Share						
Mod/Add. Grant	001-2223	GF		\$	3,656,113.00 \$	3,656,113.00
Mod/Add. Grant	951-570	51	\$	3,656,113.00	(3,656,113.00)	
Applicant Share						
District Contribution				2,437,408.67		
Total			\$	6,093,521.67 \$	0.00 \$	3,656,113.00
Funding Source:	General Fund FY 2	022/2023	_			

APPLICATION D	ATA		PROGRAM GRANT DATA					
Type of Project: Elementary Scho		ntary School	Accessibility Fire Grant	\$	103,231.00			
Pupils Assigned Under 50 Yrs:	K-6:	-6: 618 Base Grant - Under 50Yr		\$	3,441,024.00			
			Fire Detection	\$	111,858.00			
			Total State Share (60%)		3,656,113.00			
			Applicant Share (40%)		2,437,408.67			
Recommended Acres:		11.7	Total Project Cost	\$	6,093,521.67			
Existing Acres:		8.6						

STIPULATED TERMS & NEXT STEPS

Pursuant to the Board's action on February 22, 2023, the Applicant is required to submit a complete Fund Release Authorization (Form SAB 50-05) on or before May 23, 2023; otherwise, the apportionment will be rescinded without further Board action and will receive a new Unfunded Approval date of May 23, 2023.

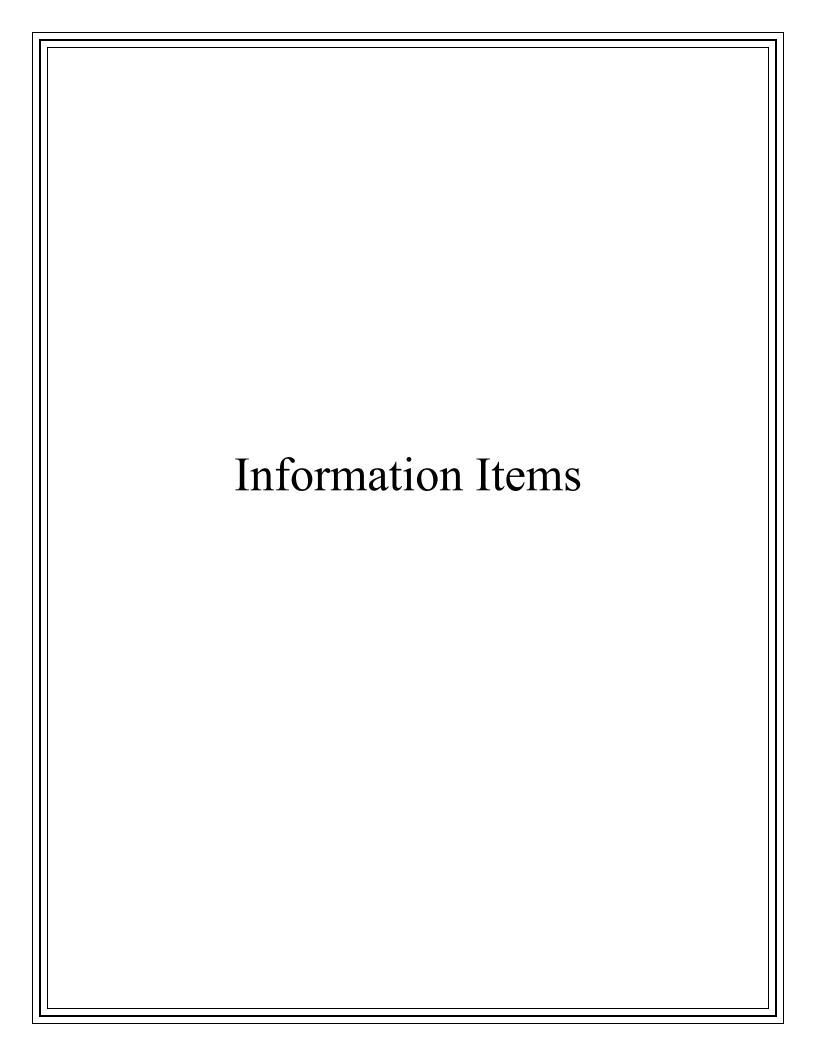
The Form SAB 50-05 must be signed by the designated District Representative and must be received by the Office of Public School Construction prior to 11:59 p.m. on May 23, 2023. The form may be submitted electronically via OPSC Online or via email to OPSCApplicationReviewTeam@dgs.ca.gov. OPSC will continue to accept hard copy versions that are mailed or hand delivered to the Office of Public School Construction at 707 Third Street, 4th Floor, West Sacramento, CA 95605.

The Applicant shall ensure that it is in compliance with all applicable laws, regulations and certifications it made on the program forms.

The Applicant is required to submit a signed Grant Agreement pursuant to School Facility Program Regulation Section 1859.90.4 for the project prior to or concurrent with a request for the release of funds.

The Applicant is responsible for ensuring that the project is compliant with Prevailing Wage Monitoring and/or Labor Compliance Program requirements at the time construction contracts are executed and/or construction commenced.

The project scope of this project has been reduced from the modernization of nine buildings with a net increase of one classroom at the K-6 grade level to the modernization of three buildings with a net increase of three classrooms at the K-6 grade level. At the August 25, 2021 meeting, the Board approved an adjustment to the District's New Construction baseline eligibility by a decrease of 25 pupil grants at the K-6 grade level. With this item, the District's New Construction baseline eligibility will be adjusted by a decrease of 50 pupil grants at the K-6 grade level to reflect the net increase of three classrooms at the K-6 grade level (equivalent to 75 pupil grants at the K-6 grade level) as a result of the updated project scope.



REPORT OF THE EXECUTIVE OFFICER State Allocation Board Meeting, February 22, 2023

LOCAL AUDITS UPDATE

PURPOSE OF REPORT

To inform the State Allocation Board (Board) of local audits certified by the State Controller's Office (SCO) for January 2022 through January 2023.

DESCRIPTION

An audit of a local educational agency's expenditures by an independent auditor is required within one year of a project's final expenditure report or three years elapse from the date of the final fund release for an elementary school or four years for a middle or high school project, whichever occurs first. All local audits are required to be submitted, reviewed, and certified by the SCO. Once certified, a copy of the local audit report will be forwarded to the Office Public School Construction (OPSC). Staff is informing the Board of how many audits have been certified by SCO from January 2022 to January 26, 2023; and disclosing audit findings reported.

AUTHORITY

Education Code (EC) Section 41024 states in part:

(a)(1)(5) Any project identified on a local educational agency's detailed list of expenditures pursuant to paragraph (1) that is reported complete during the 2017-18 fiscal year shall be audited as part of that local educational agency's audit for the 2018-19 fiscal year. All other completed projects shall be audited as part of the local educational agency's audit for the fiscal year in which the project is reported complete.

(c)(3) The auditor conducting the audit pursuant to this section shall notify the department of any audit exceptions identified pursuant to this section and any amounts or adjustments identified pursuant to subparagraph (C) of paragraph (1) consistent with the notification requirements established in subdivision (I) of Section 41020.

The full text of EC Section 41024 is included in Attachment A.

BACKGROUND

Current statute requires, commencing July 1, 2017, a local educational agency that receives any funds pursuant to the Leroy F. Greene School Facilities Act of 1998 (Chapter 12.5 (commencing with Section 17070.10) of Part 10 of Division 1 of Title 1) shall annually report a detailed list of all expenditures of state funds, including interest, and of the local educational agency's matching funds for completed projects until all state funds, including interest, all of the local educational agency's matching funds, and savings achieved, including interest, pursuant to EC Section 17070.63, are expended in accordance with the requirements of the Leroy F. Greene School Facilities Act of 1998,

BACKGROUND (cont.)

associated regulations, and any accompanying grant agreement signed by a local educational agency.

In addition, Education Code Section 41024 requires that all School Facility Program (SFP) projects funded after July 1, 2017, have an audit conducted by a certified public accountant (CPA). The audit shall be completed within one year of project completion. The completed audit reports are submitted to the SCO for review and certification. Staff analysis below summarizes information related to certified audit reports received for the 2022 calendar year as of January 26, 2023, and the dollar amount associated with any audit findings.

STAFF ANALYSIS/STATEMENTS

Two hundred forty-eight audit reports have been received by SCO in the 2022 calendar year and fifty-three were certified and an additional forty-five reports from prior years that were previously rejected, or delinquent have been certified. A total of ninety-eight reports have been certified (see Attachment B for listing of ninety-eight projects certified from January 1, 2022, and through January 26, 2023). Eight of the certified reports disclosed audit findings in the amount of \$1,484,767.70 for ineligible costs and site grant adjustment to be returned to the State.

Status of Audit Reports Submitted to SCO during 2022 calendar year as of January 26, 2023:

- Ninety-eight reports have been certified by SCO.
 - o Fifty-three audit reports in 2022.
 - o Forty-five audit reports from prior years.
- One hundred sixty-two reports are currently in the audit review process.
 - Ninety-nine reports have been preliminary accepted, and sixty-two reports have been preliminary rejected. Preliminary accepted or preliminary rejected are reports that have been completed and are pending sign off.
 - o One report has not yet been reviewed.
- Thirty-three reports have been rejected. The CPA firms have been notified about the necessary revisions/corrections that must be made for the report to be certified. Audit reports were rejected by SCO because they did not meet the reporting standards contained in the Guide for Annual Audits of K-12 Local Education Agencies and State Compliance Reporting, Appendix B or Appendix C (K-12 Audit Guide).

The information below summarizes the status of audits received by SCO by calendar year.

	Year 2019	Year 2020	Year 2021	Year 2022	Total
Received:	32	83	138	248	501
Under	18	28	31	150	227
Review					
Certified:	14	55	107	98	274
Findings:	0 of 14	5 of 55	14 of 107	8 of 98	27 of 274
	Reports	Reports	Reports	Reports	Reports
Amount to	\$0.00	\$8,342.00	\$16,016.00	\$1,484,767.70*	\$1,509,125.70
be					
returned:					

*Two projects represent \$1,322,725.00 of the \$1,484,767.70 with site grant adjustment. Pursuant to School Facility Program Section 1859.106(a), a grant adjustment for the difference between the eligible site expenditures and the site grant amount must be made. The site grant amount was overly funded. Therefore, the difference is due back to the State. One project had \$162,042.70 in total ineligible expenditures that is due back to the State.

The following factors may have contributed to successful audit processes and audit reports which contained minimal audit findings:

- 1) The required grant agreement provides detailed and transparent guidance for the reporting of eligible expenditures, including appendices detailing specific types of eligible and ineligible expenditures.
- 2) OPSC's participation in the K-12 Audit Guide development committee and collaboration with representatives from the SCO, California Department of Education, Education Audit Appeals Panel, and CPA firms in developing required audit procedures to be published in the K-12 Audit Guide
- 3) As subject matter experts, OPSC has provided continual technical assistance and answers to inquiries regarding the audits to CPAs, local educational agencies, and consultants through emails and phone calls throughout 2022.
- 4) Continued outreach and training provided by OPSC staff. The virtual training, FAQ (Frequent Ask Questions), and past workshops that includes California CPA Foundation, the Small School Districts Association (SSDA), and the Coalition for Adequate School Housing (CASH) have provided education, training, and guidance related to the audit process.

RECOMMENDATION

Acknowledge the report.

This Report was acknowledged by the State Allocation Board on February 22, 2023.

ATTACHMENT A

AUTHORITY

Education Code Section 41024 states:

- (a) (1) Commencing April 1, 2017, a local educational agency that receives any funds pursuant to the Leroy F. Greene School Facilities Act of 1998 (Chapter 12.5 (commencing with Section 17070.10) of Part 10 of Division 1 of Title 1) shall annually report a detailed list of all expenditures of state funds, including interest, and of the local educational agency's matching funds for completed projects until all state funds, including interest, all of the local educational agency's matching funds, and savings achieved, including interest, pursuant to Section 17070.63, are expended in accordance with the requirements of the Leroy F. Greene School Facilities Act of 1998, associated regulations, and any accompanying grant agreement signed by a local educational agency. A local educational agency's detailed list of expenditures shall identify expenditures on a project-by-project basis, reflect completed projects that were reimbursed within that fiscal year, and shall clearly indicate the list of projects that have been completed.
- (2) For purposes of this section, the determination that a project is complete shall be in accordance with the regulations adopted pursuant to the Leroy F. Greene School Facilities Act of 1998 (Chapter 12.5 (commencing with Section 17070.10) of Part 10 of Division 1 of Title 1).
- (3) The total amount of interest earned on the state funds shall be reported on the final expenditure report upon completion of a project. For the purposes of determining the total amount of interest earned on the state funds, interest shall be considered to accrue from the time state funds are deposited in the local educational agency's account until the time the local educational agency submits the final expenditure report to the Office of Public School Construction.
- (4) Commencing April 1, 2017, a local educational agency participating in the school facilities program shall ensure that it retains all financial accounts, documents, and records necessary for an audit of completed projects pursuant to Section 16026 of Title 5 of the California Code of Regulations. For purposes of this paragraph and in compliance with any applicable state and federal standards, a local educational agency may maintain records electronically.
- (5) Any project identified on a local educational agency's detailed list of expenditures pursuant to paragraph (1) that is reported complete during the 2017–18 fiscal year shall be audited in accordance with the audit guide required by Section 14502.1 for the 2018–19 fiscal year. All other completed projects shall be audited in accordance with the audit guide required by Section 14502.1 for the fiscal year in which the project is reported complete.
- (6) The audit described in this section shall be completed within one year of project completion as determined by Section 1859.104 of Title 2 of the California Code of Regulations.
- (b) (1) Commencing with audits of the 2018–19 fiscal year, the Controller shall include instructions in the audit guide required by Section 14502.1 that include, but are not necessarily limited to, procedures for determining all of the following:
- (A) Whether funds identified by a local educational agency on its detailed list of expenditures pursuant to paragraph (1) of subdivision (a) have been expended in accordance with the requirements of the Leroy F. Greene School Facilities Act of 1998 (Chapter 12.5 (commencing with Section 17070.10) of Part 10 of Division 1 of Title 1), associated regulations, and any

- accompanying grant agreement signed by a local educational agency. Any funds not expended in accordance with these requirements shall be disallowed and considered an audit finding.
- (B) That savings achieved, including interest, pursuant to Section 17070.63, are used for other high priority capital outlay purposes identified by the local educational agency or returned to the Office of Public School Construction, and are used in accordance with the requirements of the Leroy F. Greene School Facilities Act of 1998 (Chapter 12.5 (commencing with Section 17070.10) of Part 10 of Division 1 of Title 1), associated regulations, and as specified in any accompanying grant agreement.
- (C) Adjustments to the grant amounts received by a local educational agency for site acquisition costs based upon the local educational agency's final approved expenditures as required pursuant to Sections 1859.105 and 1859.106 of Title 2 of the California Code of Regulations.
- (D) If there are any unspent funds associated with the completion of a Charter School Facilities Program project that must be returned to the Office of Public School Construction as required pursuant to Section 1859.169.1 of Title 2 of the California Code of Regulations.
- (E) If there are any unspent funds associated with the completion of a Career Technical Education Facilities Program project that must be returned to the Office of Public School Construction as required pursuant to Section 1859.199 of Title 2 of the California Code of Regulations.
- (F) If there are any unspent funds associated with the completion of a project, where the local educational agency received hardship funding as described in Sections 1859.81, 1859.81.1, 1859.81.2, and 1859.81.3 of Title 2 of the California Code of Regulations, that must either be returned to the Office of Public School Construction or expended consistent with the requirements pursuant to Section 1859.103 of Title 2 of the California Code of Regulations.
- (G) Adjustments to the grant amounts received by a local educational agency associated with the substantial progress requirements reflected in the program reporting requirements pursuant to Section 1859.104 of Title 2 of the California Code of Regulations.
- (2) Any amounts or adjustments identified pursuant to subparagraphs (C) to (G), inclusive, of paragraph (1) shall be identified within a local educational agency's audit, but shall not be considered an audit finding for purposes of this section.
- (c) (1) The auditor conducting the audit pursuant to this section shall file the audit with the Controller within 60 days of the completion of the audit. The Controller shall be allowed access to audit working papers. Adjustments pursuant to paragraph (2) of subdivision (b) shall not be appealable to the Education Audit Appeals Panel pursuant to this section.
- (2) Within 60 days of the receipt of the certified audit, and after determining that the audit conforms with the reporting standards contained in the audit guide, the Controller shall do both of the following:
- (A) Provide the department a copy of the certified audit.
- (B) Notify the Office of Public School Construction of any audit findings pursuant to this section and any amounts or adjustments identified pursuant to clause (iii) and provide the Office of Public School Construction with a copy of the certified audit identifying the amounts to be adjusted if, as a result of the audit conducted in accordance with the requirements of subdivisions (a) and (b), the auditor determines any of the following:
- (i) A local educational agency has unspent funds for the project not identified as savings pursuant to Section 17070.63 that shall be returned pursuant to subparagraphs (C) to (G),

inclusive, of paragraph (1) of subdivision (b), and any accompanying grant agreement signed by a local educational agency.

- (ii) A local educational agency is subject to an increase or decrease in funds provided pursuant to subparagraphs (C) to (G), inclusive, of paragraph (1) of subdivision (b), and any accompanying grant agreement signed by a local educational agency.
- (iii) A local educational agency did not expend funds in accordance with the Leroy F. Greene School Facilities Act of 1998 (Chapter 12.5 (commencing with Section 17070.10) of Part 10 of Division 1 of Title 1) and any accompanying grant agreement signed by a local educational agency.
- (3) Upon receipt of the certified audit, the Office of Public School Construction shall present any grant adjustments required pursuant to clauses (i) and (ii) of subparagraph (B) of paragraph (2) for a specified project to the State Allocation Board for an adjustment to the project apportionment. Funds identified for purposes of clauses (i) and (ii) of subparagraph (B) of paragraph (2) shall be apportioned from, or returned to, the appropriate funds, as established in the State Treasury pursuant to Section 17070.40 or 17070.41, as applicable. If a school district is required to return unspent funds, the fund source for returned funds shall be the county school facilities fund established pursuant to subdivision (a) of Section 17070.43.
- (4) A local educational agency may appeal the audit finding pursuant to the timelines and process established in subdivision (d) of Section 41344. The procedures set out in subdivision (d) of Section 41344.1 do not apply to the audit required by this section.
- (5) The Office of Public School Construction shall ensure that the local educational agency has corrected the audit finding by implementing a required penalty payment of funds equal to the amount of funds disallowed in the audit finding pursuant to the process specified in subdivision (d).
- (d) (1) If, as the result of the audit, a local educational agency is required to pay funds pursuant to clause (iii) of subparagraph (B) of paragraph (2) of subdivision (c), the Office of Public School Construction shall recover the funds from the local educational agency.
- (2) If the local educational agency has submitted an appeal to the Education Audit Appeals Panel pursuant to subdivision (d) of Section 41344, the Office of Public School Construction shall not recover funds until following the determination of the appeal.
- (3) A local educational agency may use any local fund source to pay the disallowed amount pursuant to clause (iii) of subparagraph (B) of paragraph (2) of subdivision (c) so long as there is no legal prohibition regarding the use of those funds for this purpose.
- (4) A local educational agency may request from the Office of Public School Construction a repayment plan within 90 days of receiving the final audit report, or within 30 days of withdrawing or receiving a final determination regarding an appeal pursuant to subdivision (d) of Section 41344 and subdivision (b) of Section 41344.1, as applicable. The Office of Public School Construction and the Director of Finance, or their designees, jointly shall establish a plan for payment. The payment plan shall be established in accordance with the following:
- (A) If the executive officer of the Office of Public School Construction and the Director of Finance, in consultation with the department, concur that repayment of the disallowed amount in the current fiscal year would constitute a severe financial hardship for the local educational agency, they may jointly approve a plan of equal annual payments over a period of up to eight years. The plan may include interest on each year's outstanding balance at the rate earned on the state's Pooled Money Investment Account during that year. The executive officer of the Office of Public School Construction and the Director of Finance jointly shall establish this plan.

At the time the local educational agency is notified, the Controller also shall be notified of the plan by the executive officer of the Office of Public School Construction. The Controller shall withhold the annual amount established pursuant to the plan from the local educational agency's principal apportionment or Education Protection Account payments.

- (B) Notwithstanding subparagraph (A), if the executive officer of the Office of Public School Construction and the Director of Finance, in consultation with the department, concur that repayment of the disallowed amount over an eight-year period would require the local educational agency to request an emergency apportionment pursuant to Article 2 (commencing with Section 41320) of, and Article 2.5 (commencing with Section 41325) of, Chapter 3, they may approve a plan of equal annual payments over a period of up to 20 years. The plan shall include interest on each year's outstanding balance at the rate earned on the state's Pooled Money Investment Account during that year. The Controller shall withhold the annual amount established pursuant to the plan from the local educational agency's principal apportionment or Education Protection Account payments.
- (C) If a payment plan submitted pursuant to this section is not approved by the executive officer of the Office of Public School Construction and the Director of Finance, in consultation with the department, or is not requested by the local educational agency, the executive officer of the Office of Public School Construction shall invoice the local educational agency for the entire disallowed amount. If the local educational agency does not remit payment for the invoice within 120 days of issuance, the executive officer of the Office of Public School Construction shall request that the Controller withhold the entire disallowed amount from the local educational agency's principal apportionment or Education Protection Account payments.
- (D) (i) Funds recovered by the executive officer of the Office of Public School Construction or withheld by the Controller pursuant to this section shall be deposited into the appropriate state school facilities fund, as established in the State Treasury pursuant to Section 17070.40 or 17070.41, as applicable.
- (ii) Funds remitted to the Office of Public School Construction by a local educational agency from local fund sources, as authorized by paragraph (3), shall be deposited into the appropriate state school facilities fund, as established in the State Treasury pursuant to Section 17070.40 or 17070.41, as applicable.
- (e) As used in this section, "audit or review" and "local educational agency" shall have the same meaning as the terms are defined in paragraphs (1) and (2) of subdivision (e) of Section 41344.
- (f) The State Allocation Board shall not waive all or any part of this section, any grant agreement or provisions of a grant agreement signed by a local educational agency that receives any funds pursuant to the Leroy F. Greene School Facilities Act of 1998 (Chapter 12.5 (commencing with Section 17070.10) of Part 10 of Division 1 of Title 1), or any regulation adopted that implements a provision of this section.
- (g) In any appeal filed pursuant to Section 41344 and this section, the Office of Public School Construction, the Department of Finance, and the department may timely move to intervene as a party.
- (h) If the Office of Public School Construction chooses not to intervene in an appeal, the administrative law judge conducting the hearing, or the Education Audit Appeals Panel, may request that the Office of Public School Construction issue and file in the appeal an objective interpretation of any applicable law, regulation, or term of the grant agreement within 30 days of the request or such longer period as the administrative law judge or the Education Audit Appeals Panel deems reasonable. The Office of Public School Construction's filing shall not argue or seek to resolve issues of fact, but may state how a particular law, regulation, or grant

agreement term applies to competing factual contentions. The agent of the Office of Public School Construction shall be precluded from acting as a party once a request pursuant to this subdivision is made.

(i) Notwithstanding subdivision (a), this section shall not apply to any school facilities project that was apportioned before July 1, 2017.

(Amended by Stats. 2020, Ch. 110, Sec. 10. (SB 820) Effective September 18, 2020.)

STATE CONTROLLER'S OFFICE SCHOOL FACILITY PROGRAM STATUS OF BOND AUDIT REPORTS As of January 26, 2023:

No.	School District	School Site	Project Number	Type of Audit	Project Type	SCO Review Status Certified	Report Received Date	Certification Letter Sent Date
1	Fremont Union High School District	Homestead High School	57/69468-00-016	Closeout	Modernization	Certified √	2020	2022
2	Fremont Union High School District	Homestead High School	50/69468-04-001	Closeout	New Construction	v	2020	2022
3	Placentia-Yorba Linda Unified School District	El Dorado High School	57/66647-00-033	Closeout	Modernization	v	2020	2022
4	Sunnyside Union Elementary School District	Sunnyside Elementary	57/72181-00-001	Closeout	Modernization	٧	2020	2022
5	Happy Valley Elementary School District	Happy Valley Elementary	58/69757-00-001	Closeout	Rehabilitation	٧	2020	2022
6	Larkspur Corte-Madera School District	Cove Elementary School	57/65367-00-005	Closeout	Modernization	٧	2020	2022
7	Fresno Unified School District	Robinson Elementary School	50/62166-00-027	Closeout	New Construction	٧	2021	2022
8	Long Beach Unified School District	Roosevelt Elementary School (C)	50/64725-05-001	Closeout	New Construction	٧	2021	2022
9	Long Beach Unified School District	Roosevelt Elementary School (S)	50/64725-05-001	Savings	New Construction	٧	2021	2022
10	Jefferson Elementary School District	Jefferson Elementary School	57/68544-00-001	Closeout	Modernization	٧	2021	2022
11	Marin County Office of Education	Marin County Community School	50/10215-00-001	Closeout	New Construction	٧	2021	2022
12	San Benito High School District	San Benito High	51/67538-00-001	Closeout	Facility Hardship	٧	2021	2022
13	Simi Valley Unified School District	Mountain View Elementary	57/72603-00-032	Closeout	Modernization	٧	2021	2022
14	Plumas Unified School District	C. Roy Carmichael Elementary School	58/66969-00-001	Closeout	Rehabilitation	٧	2021	2023
15	Plumas Unified School District	Quincy Elementary School	58/66969-00-002	Closeout	Rehabilitation	٧	2021	2023
16	Scotts Valley Unified School District	Scotts Valley Middle School	51/75432-00-001	Closeout	Facility Hardship	٧	2021	2023
17	Long Beach Unified School District	Lindsey Academy (S)	57/64725-00-017	Savings	Modernization	٧	2021	2022
18	Trinidad Union School District	Trinidad Union Elementary	57/63057-00-001	Closeout	Modernization	٧	2021	2023
19	Chaffey Joint Union High School District	Rancho Cucamonga High School	50/67652-00-016	Closeout	New Construction	٧	2021	2023
20	Culver City Unified School District	Farragut Elementary School	57/64444-00-011	Closeout	Modernization	٧	2021	2022
21	Culver City Unified School District	Culver City Middle School	57/64444-00-012	Closeout	Modernization	٧	2021	2022
22	Natomas Unified School District	Bannon Creek Elementary	50/75283-00-016	Closeout	New Construction	٧	2021	2023
23	Solano County Office of Education	Irene Larsen Center	58/10488-00-001	Closeout	Rehabilitation	٧	2021	2023
24	Three Rivers Union School District	Three Rivers Elementary	58/72207-00-001	Closeout	Rehabilitation	٧	2021	2023
25	Vallecitos School District	Vallecitos Elementary School	58/68437-00-001	Closeout	Rehabilitation	٧	2021	2022
26	West Contra Costa Unified School District	Peres Elementary	57/61796-00-044	Closeout	Modernization	٧	2021	2022
27	West Contra Costa Unified School District	Gompers (Samuel) Continuation	57/61796-00-045	Closeout	Modernization	٧	2021	2022
28	West Contra Costa Unified School District	Coronado Elementary	57/61796-00-047	Closeout	Modernization	٧	2021	2022
29	McFarland Unified School District	McFarland High	57/73908-00-005	Closeout	Modernization	٧	2021	2022
30	Los Angeles Unified School District	Lanai Road Elementary	57/64733-37-006	Closeout	Modernization	٧	2021	2022
31	Los Angeles Unified School District	Lokrantz (Sven) Elementary	57/64733-00-598	Closeout	Modernization	٧	2021	2022
32	Washington Colony SD	Washington Colony Elementary	50/62513-00-001	Closeout	New Construction	٧	2021	2023
33	Norris School District	Norris Middle School	57/63693-00-001	Closeout	Modernization	٧	2021	2023
34	Firebaugh-Las Deltas Unified	Mills (Arthur E.) Intermediate	50/73809-00-004	Closeout	New Construction	٧	2021	2023
35	Natomas Unified School District	Natomas High School	57/75283-00-002	Closeout	Modernization	٧	2021	2022
36	Irvine Unified School District	ME Creekside HS (Career Technical Education)	55/73650-00-003	Closeout	Career Tech-New Construction	٧	2021	2022
37	Natomas Unified School District	Natomas Park Elementary	50/75283-00-020	Closeout	New Construction	٧	2021	2022
38	Monterey Peninsula Unified School District	Seaside High School	58/66092-00-006	Closeout	Rehabilitation	٧	2021	2022
39	San Dieguito Union High School District	Earl Warren Junion High	57/68346-00-006	Closeout	Modernization	٧	2021	2022
40	Atascadero Unified School District	Carrisa Plains Elementary	57/68700-00-003	Closeout	Modernization	٧	2021	2022
41	West Contra Costa Unified School District	Helms Middle School	58/61796-00-008	Closeout	Rehabilitation	٧	2021	2022
42	Natomas Unified School District	Discovery High School	50/75283-00-019	Closeout	New Construction	٧	2021	2022
43	Natomas Unified School District	Natomas High School	55/75283-00-001	Closeout	Career Tech-New Construction	٧	2021	2023
44	Natomas Unified School District	Westlake Charter Middle School	50/75283-00-017	Closeout	New Construction	٧	2021	2023
45	Natomas Unified School District	Heron Elementary	50/75283-00-018	Closeout	New Construction	٧	2021	2023
46	Sacramento City Unified School District	Kit Carson Middle School	50/67439-00-004	Closeout	New Construction	٧	2022	2022
47	Sacramento City Unified School District	Kit Carson Middle School	57/67439-00-075	Closeout	Modernization	٧	2022	2023
48	San Marcos Unified School District	Double Peak School	50/73791-00-015	Closeout	New Construction	٧	2022	2023
49	Solana Beach School District	New Elementary School #7	50/68387-00-002	Closeout	New Construction	٧	2022	2023
50	Woodlake Unified School District	Francis J. White Learning Center	57/76794-00-001	Closeout	Modernization	٧	2022	2023
51	Clovis Unified School District	Clovis High	50/62117-00-017	Closeout	New Construction	٧	2022	2022
52	Clovis Unified School District	Valley Oak Elementary	57/62117-00-038	Closeout	Modernization	٧	2022	2022
53	Clovis Unified School District	Clovis West High	50/62117-00-018	Closeout	New Construction	٧	2022	2022

54	Clovis Unified School District	Fort Washington Elementary	57/62117-00-034	Closeout	Modernization	٧	2022	2022
55	Clovis Unified School District	Clovis West High	57/62117-00-035	Closeout	Modernization	٧	2022	2022
56	Clovis Unified School District	Jefferson Elementary	57/62117-00-036	Closeout	Modernization	٧	2022	2022
57	Clovis Unified School District	Clovis High	57/62117-00-037	Closeout	Modernization	٧	2022	2022
58	Irvine Unified School District	Northwood High School Culinary Arts	50/73650-00-024	Closeout	New Construction	٧	2022	2023
59	Irvine Unified School District	Creekside High School Culinary Arts	50/73650-00-025	Closeout	New Construction	٧	2022	2023
60	Madera Unified School District	Madera High (Career Technical Education)	55/65243-00-003	Closeout	Career Tech-New Construction	٧	2022	2023
61	Madera Unified School District	Madera High School (Career Technical Education)	55/65243-00-004	Closeout	Career Tech-New Construction	٧	2022	2023
62	Irvine Unified School District	Portola Springs Elementary School	50/73650-00-022	Closeout	New Construction	٧	2022	2023
63	Irvine Unified School District	Jeffrey Trail Middle School	50/73650-00-026	Closeout	New Construction	٧	2022	2023
64	Bakersfield City School District	Compton Junior High	57/63321-00-016	Closeout	Modernization	٧	2022	2023
65	Irvine Unified School District	Portola High School	50/73650-00-021	Closeout	New Construction	٧	2022	2023
66	Irvine Unified School District	Cypress Village Elementary	50/73650-00-027	Closeout	New Construction	٧	2022	2023
67	Palos Verdes Peninsula Unified School District	Palos Verdes High	57/64865-00-025	Savings	Modernization -Savings	٧	2022	2023
68	Sulphur Springs Union School District	Valley View Elementary	50/65045-00-010	Closeout	New Construction	٧	2022	2023
	Whittier Union High School District	California High School	57/65128-00-021	Closeout	Modernization	٧	2022	2023
70	Whittier Union High School District	California High School	57/65128-00-021	Savings	Modernization-Savings	٧	2022	2023
71	Orange Unified School District	Anaheim Hills Elementary School	57/66621-00-053	Savings	Modernization-Savings	٧	2022	2023
72	Grossmont Union High School District	Elite Academy	50/68130-13-006	Closeout	New Construction	٧	2022	2023
73	Grossmont Union High School District	West Hills High School	57/68130-00-019	Closeout	Modernization	٧	2022	2023
74	Pierce Joint Unified School District	Pierce High School	50/61614-00-004	Closeout	New Construction	٧	2022	2023
75	Redondo Beach Unified School District	Alta Vista Elementary School	57/75341-00-025	Closeout	Modernization	٧	2022	2023
76	Redondo Beach Unified School District	Parras Middle School	57/75341-00-023	Closeout	Modernization	٧	2022	2023
77	Redondo Beach Unified School District	Adams Middle School	57/75341-00-024	Closeout	Modernization	٧	2022	2023
78	West Contra Costa Unified School District	King Elementary	58/61796-00-009	Closeout	Facility Hardship-Moderization	٧	2022	2023
79	Rocklin Unified School District	Granite Oaks Middle School	50/75085-00-013	Closeout	New Construction	٧	2022	2023
80	West Contra Costa Unified School District	El Cerrito Senior High	58/61796-00-010	Closeout	Rehabilitation	٧	2022	2023
81	Desert Sands Unified School District	La Quinta Middle School	57/67058-00-019	Closeout	Modernization	٧	2022	2023
82	Desert Sands Unified School District	Hoover Elementary School	57/67058-00-018	Closeout	Modernization	٧	2022	2023
83	Anderson Valley Unified School District	Anderson Valley Elementary School	57/65540-00-004	Closeout	Modernization	٧	2022	2023
84	West Contra Costa Unified School District	El Cerrito Senior High	58/61796-00-011	Closeout	Rehabilitation	٧	2022	2023
85	Windsor Unified School District	Windsor Oaks Academy	50/75358-00-016	Closeout	New Construction	√	2022	2023
86	Madera Unified School District	Virginia Lee Rose Elementary	50/65243-00-010	Closeout	New Construction	√	2022	2023
87	Madera Unified School District	Matilda Torres High School (Career Technical Education)	55/65243-00-006	Closeout	Career Tech-New Construction	√	2022	2023
88	Porterville Unified School District	Los Robles Elementary School	57/75523-00-013	Closeout	Modernization	√	2022	2023
89	Long Beach Unified School District	Renaissance High School for the Arts	57/64725-00-021	Closeout	Modernization	٧	2022	2023
90	Long Beach Unified School District	Jordan High School	57/64725-00-019	Closeout	Modernization	√	2022	2023
91	San Marcos Unified School District	La Mirada Academy	50/73791-00-017	Closeout	New Construction	٧	2022	2023
92	San Marcos Unified School District	La Mirada Academy	57/73791-00-007	Closeout	Modernization	٧	2022	2023
93	Saddleback Valley Unified School District	La Tierra Early Childhood Center	57/73635-00-035	Closeout	Modernization	٧	2022	2023
94	West Contra Costa Unified School District	Pinole Valley High	57/61796-00-051	Closeout	Modernization	٧	2022	2023
95	West Contra Costa Unified School District	Pinole Valley High	58/61796-00-005	Closeout	Rehabilitation	٧	2022	2023
96	Saugus Union School District	West Creek Elementary	50/64998-00-019	Closeout	New Construction	٧	2022	2023
97	Saugus Union School District	James Foster Elementary	57/64998-00-008	Closeout	Modernization	٧	2022	2023
98	Saugus Union School District	Charles Helmers Elementary	57/64998-00-009	Closeout	Modernization	٧	2022	2023

^{*}Of the 98 audit reports certified in 2022 and 2023, 53 of those reports received in 2022, 39 are reports received in 2021, and 6 reports was received in 2020.

TENTATIVE WORKLOAD

March 2023

ACTION ITEMS

REPORTS, DISCUSSION and INFORMATION ITEMS

Standard Information Items

FINANCIAL REPORTS

Status of Fund Releases Status of Funds

TENTATIVE WORKLOAD

April 2023

ACTION ITEMS

REPORTS, DISCUSSION and INFORMATION ITEMS

Standard Information Items

FINANCIAL REPORTS

Status of Fund Releases Status of Funds

TENTATIVE WORKLOAD

May 2023

ACTION ITEMS

REPORTS, DISCUSSION and INFORMATION ITEMS

Standard Information Items

FINANCIAL REPORTS

Status of Fund Releases
Status of Funds

APPEALS
Received as of January 31, 2023

Appeal Received Date	<u>District/County</u>	<u>Tentative</u> SAB Date*	<u>Description</u>
6/23/2022	Wasco Union ESD/Kern	TBD	District requests funding for a new construction project based on an enrollment period that is different from the enrollment period in which the application was processed.
9/21/2022	Los Angeles USD/Los Angeles	TBD	District requests allowance for design contingency costs for Facility Hardship Program applications for rehabilitation funding.
10/7/2022	Los Angeles USD/Los Angeles	TBD	District requests equipment substitutions for an SAB-approved Career Technical Education Facilities Program funding application.
1/10/2023	Anaheim ESD/Orange	TBD	District requests that the Board award 40 preference points associated with qualifying for the Financial Hardship Program to its California Preschool, Transitional Kindergarten, and Full-Day Kindergarten Facilities Grant Program project.
1/12/2023	Weaver USD/Merced	TBD	District requests that the Board award 40 preference points associated with qualifying for the Financial Hardship Program to its California Preschool, Transitional Kindergarten, and Full-Day Kindergarten Facilities Grant Program project.
1/12/2023	Fowler USD/Fresno	TBD	District requests that the Board award 40 preference points associated with qualifying for the Financial Hardship Program to its California Preschool, Transitional Kindergarten, and Full-Day Kindergarten Facilities Grant Program project.
1/12/2023	Los Banos USD/Merced	TBD	District requests that the Board reinstate the District's application and award 40 preference points associated with qualifying for the Financial Hardship Program to its California Preschool, Transitional Kindergarten, and Full-Day Kindergarten Facilities Grant Program project.

1/13/2023	Orcutt USD/Santa Barbara	TBD	District requests that the Board reinstate the District's application and award 40 preference points associated with qualifying for the Financial Hardship Program to its California Preschool, Transitional Kindergarten, and Full-Day Kindergarten Facilities Grant Program project.
1/13/2023	Temple City USD/Los Angeles	TBD	District requests that the Board reinstate the District's application and award 40 preference points associated with qualifying for the Financial Hardship Program to its California Preschool, Transitional Kindergarten, and Full-Day Kindergarten Facilities Grant Program project.
1/17/2023	Upper Lake USD/Lake	TBD	District requests that the Board reinstate the District's application and award 40 preference points associated with qualifying for the Financial Hardship Program to its California Preschool, Transitional Kindergarten, and Full-Day Kindergarten Facilities Grant Program project.
1/18/2023	Center JUSD/Sacramento	TBD	District requests that the Board award 40 preference points associated with qualifying for the Financial Hardship Program to its California Preschool, Transitional Kindergarten, and Full-Day Kindergarten Facilities Grant Program project.
1/31/2023	Brawley ESD/Imperial	5/24/2023	District requests a change in scope approval for a new construction project. The change involves removing the multi-use room from the project scope.

^{*}Please note: Tentative SAB Date is not a guaranteed meeting date and may be subject to change.

STATE ALLOCATION BOARD MEETING DATES

The State Allocation Board (SAB) meeting dates for the 2023 calendar year are as follows:

Board Date	Type of Meeting
March 22, 2023*	Monthly (Consent/Appeals/Action)
April 26, 2023*	Monthly (Consent/Appeals/Action)
May 24, 2023*	Monthly (Consent/Appeals/Action)
June 28, 2023*	Monthly (Consent/Appeals/Action)
July 26, 2023*	Monthly (Consent/Appeals/Action)
August 23, 2023*	Monthly (Consent/Appeals/Action)
September 27, 2023*	Monthly (Consent/Appeals/Action)
October 25, 2023*	Monthly (Consent/Appeals/Action)
December 2023*	Monthly (Consent/Appeals/Action)

^{*}The projected dates and time will be determined upon the discussion with the Vice-Chair and Chair based on workload.

The SAB meets at 4:00 p.m. when the State Legislature is in session and at 3:00 p.m. when the State Legislature is out on recess. A key Bagley-Keene amendment was enacted last week with the budget trailer bill, restoring the meeting process that was permitted under the Governor's COVID-19 executive order regarding public meetings. Section 20, SB 189, effective June 30, 2022, added Government Code Section 11133, which permits state boards and commissions to again hold meetings with all members participating via teleconference until July 1, 2023.

Due to scheduling changes within the Legislature, some of the SAB meetings may be canceled or changed with short notice.

INFORMATION ITEM

SCHOOL FACILITY PROGRAM NEW CONSTRUCTION AND MODERNIZATION UNFUNDED LIST

(as of January 25, 2023)

The New Construction and Modernization projects on this list have received an "unfunded" approval by the State Allocation Board (SAB). Note than an "unfunded" approval does not guarantee a future apportionment by the SAB.

Published monthly in the SAB Agenda.

This report is also located on the **OPSC Website**

County	School District	Application Number	Program	Approval	Received Date	SAB Unfunded Approval	Financial Hardship Apportionment	Loan	State Share	Total Apportionment	Cumulative Amount	Submitted Certification Letter November 2022	Grant Agreement Received as of 01/27/2023
ALAMEDA	SAN LORENZO UNIFIED	54/61309-00-003	Charter	D	6/5/2017	12/11/2018	0.00	845,455.40	845,455.40	1,690,910.80	1,690,910.80	No	No
LOS ANGELES	LOS ANGELES UNIFIED	54/64733-00-102	Charter	S	6/1/2017	3/23/2020	0.00	7,441,670.00	7,441,670.00	14,883,340.00	16,574,250.80	No	No
LOS ANGELES	LYNWOOD UNIFIED	55/64774-00-001	Career Tech New Construction	G	4/3/2020	7/27/2021	0.00	0.00	600,000.00	600,000.00	17,174,250.80	Yes	No
SONOMA	SANTA ROSA HIGH	55/70920-00-004	Career Tech New Construction	G	4/3/2020	7/27/2021	0.00	0.00	1,243,957.00	1,243,957.00	18,418,207.80	Yes	Yes
EL DORADO	RESCUE UNION ELEMENTARY	57/61978-00-006	Modernization	G	10/22/2018	3/23/2022	0.00	0.00	3,401,723.00	3,401,723.00	21,819,930.80	Yes	No
TULARE	CUTLER-OROSI JOINT UNIFIED	57/71860-00-013	Modernization	G	11/19/2018	6/6/2022	0.00	0.00	3,348,479.00	3,348,479.00	25,168,409.80	Yes	No
SOLANO	BENICIA UNIFIED	55/70524-00-003	Career Tech New Construction	G	12/11/2019	6/6/2022	0.00	0.00	2,783,347.00	2,783,347.00	27,951,756.80	Yes	No
SAN FRANCISCO	SAN FRANCISCO UNIFIED	57/68478-63-005	Modernization	G	12/13/2018	6/22/2022	0.00	0.00	1,894,178.00	1,894,178.00	29,845,934.80	No	No
ORANGE	TUSTIN UNIFIED	55/73643-00-004	Career Tech New Construction	G	3/9/2020	6/22/2022	0.00	0.00	2,676,042.00	2,676,042.00	32,521,976.80	Yes	No
ORANGE	TUSTIN UNIFIED	55/73643-00-004	Career Tech New Construction	G	3/9/2020	9/21/2022	0.00	0.00	323,958.00	323,958.00	32,845,934.80	Yes	No
SANTA CLARA	MORGAN HILL UNIFIED	54/69583-00-002	Charter	G	3/29/2022	6/22/2022	0.00	7,254,665.80	7,254,665.80	14,509,331.60	47,355,266.40	Yes	Yes
SANTA CLARA	EAST SIDE UNION HIGH	54/69427-00-005	Charter	D	6/5/2017	7/27/2022	0.00	1.552.568.80	1.552.568.80	3.105.137.60	50.460.404.00	Yes	Yes
SANTA CLARA	EAST SIDE UNION HIGH	54/69427-00-006	Charter	D	6/5/2017	7/27/2022	0.00	27,429,70	27,429,70	54.859.40	50.515.263.40		Yes
GLENN	PLAZA ELEMENTARY	50/62638-00-002	New Construction	G	9/18/2018	8/15/2022	3,323,820.00	0.00	3,361,837.00	6,685,657.00	57,200,920.40	Yes	No
CONTRA COSTA	LAFAYETTE ELEMENTARY	57/61713-00-008	Modernization	G	12/6/2018	8/15/2022	0.00	0.00	555.747.00	555.747.00	57.756.667.40	Yes	No
ORANGE	SANTA ANA UNIFIED	57/66670-00-053	Modernization	G	1/12/2019	8/15/2022	0.00	0.00	3,656,113.00	3,656,113.00	61,412,780.40	Yes	Yes
MARIN	KENTFIELD ELEMENTARY	57/65334-00-004	Modernization	G	1/25/2019	8/15/2022	0.00	0.00	1.653.973.00	1,653,973,00	63.066.753.40	Yes	Yes
EL DORADO	RESCUE UNION ELEMENTARY	57/61978-00-007	Modernization	G	1/30/2019	8/15/2022	0.00	0.00	1,522,341.00	1,522,341.00	64,589,094.40	Yes	No
RIVERSIDE	BANNING UNIFIED	57/66985-00-006	Modernization	G	12/24/2018	9/21/2022	2,298,541.67	0.00	5,685,610.00	7,984,151.67	72,573,246.07	No	No
KERN	WASCO UNION HIGH	57/63859-00-001	Modernization	G	1/31/2019	9/21/2022	0.00	0.00	1,611,039.00	1,611,039.00	74,184,285.07	Yes	Yes
SAN BERNARDINO	SAN BERNARDINO CITY UNIFIED	57/67876-00-109	Modernization	G	2/4/2019	9/21/2022	0.00	0.00	3,414,190.00	3,414,190.00	77,598,475.07	Yes	No
RIVERSIDE	PERRIS ELEMENTARY	54/67199-00-001	Charter	G	3/7/2022	9/21/2022	0.00	0.00	7,473,697.70	7,473,697.70	85,072,172.77	Yes	No
SACRAMENTO	NATOMAS UNIFIED	54/75283-00-008	Charter	G	4/13/2022	9/21/2022	0.00	0.00	1,309,299.10	1,309,299,10	86.381.471.87	Yes	Yes
KERN	WASCO UNION HIGH	57/63859-00-002	Modernization	G	2/20/2019	10/26/2022	0.00	0.00	5,550,162.00	5.550.162.00	91.931.633.87	Yes	No
SAN BERNARDINO	BARSTOW UNIFIED	57/67611-00-005	Modernization	G	2/25/2019	10/26/2022	0.00	0.00	640,320.00	640,320.00	92,571,953.87	Yes	Yes
LOS ANGELES	LOS ANGELES UNIFIED	54/64733-00-104	Charter	D	5/2/2022	10/26/2022	0.00	1,976,366.60	1,976,366.60	3,952,733.20	96,524,687.07	Yes	Yes
LOS ANGELES	LOS ANGELES UNIFIED	54/64733-00-104	Charter	S	5/2/2022	10/26/2022	0.00	4,940,000.00	4,940,000.00	9.880.000.00	106,404,687,07	Yes	Yes
SHASTA	CASCADE UNION ELEMENTARY	54/69914-00-001	Charter	D	5/11/2022	10/26/2022	0.00	406,984,80	406,984.80	813,969,60	107.218.656.67	Yes	Yes
SHASTA	CASCADE UNION ELEMENTARY	54/69914-00-002	Charter	D	5/11/2022	10/26/2022	0.00	126,625,00	126,625.00	253,250.00	107,471,906.67	Yes	Yes
SACRAMENTO	SAN JUAN UNIFIED	54/67447-00-008	Charter	D	6/1/2022	10/26/2022	0.00	159,714.00	159,714.00	319,428.00	107,791,334,67	Yes	No
SACRAMENTO	NATOMAS UNIFIED	54/75283-00-009	Charter	D	6/1/2022	10/26/2022	0.00	1,086,770.50	1,086,770.50	2.173.541.00	109.964.875.67	Yes	No
SACRAMENTO	NATOMAS UNIFIED	54/75283-00-010	Charter	D	6/1/2022	10/26/2022	0.00	448.150.20	448,150.20	896.300.40	110.861.176.07	Yes	No
SANTA CLARA	GILROY UNIFIED	54/69484-00-003	Charter	D	6/2/2022	10/26/2022	0.00	186,440.70	186,440.70	372,881.40	111,234,057.47	No	No
SANTA CLARA	GILROY UNIFIED	54/69484-00-004	Charter	D	6/2/2022	10/26/2022	0.00	88,864.10	88,864.10	177,728.20	111,411,785.67	No	No
ALAMEDA	OAKLAND UNIFIED	54/61259-00-012	Charter	D	6/3/2022	10/26/2022	0.00	1,434,748.20	1,434,748.20	2,869,496.40	114,281,282.07	No	Yes
MENDOCINO	POINT ARENA JOINT UNION HIGH	54/65599-00-001	Charter	D	6/3/2022	10/26/2022	0.00	35,765.50	35,765.50	71,531.00	114,352,813.07	Yes	Yes
SACRAMENTO	SACRAMENTO CITY UNIFIED	54/67439-00-009	Charter	D	6/3/2022	10/26/2022	0.00	538,007.10	538,007.10	1,076,014.20	115,428,827.27	No	No
SAN DIEGO	SAN DIEGO UNIFIED	54/68338-02-003	Charter	D	6/3/2022	10/26/2022	0.00	0.00	836,553.50	836,553.50	116,265,380.77	Yes	Yes
SAN DIEGO	SAN DIEGO UNIFIED	54/68338-02-004	Charter	D	6/3/2022	10/26/2022	0.00	0.00	715,159.50	715.159.50	116.980.540.27	Yes	Yes
ALAMEDA	HAYWARD UNIFIED	54/61192-02-003	Charter	G	3/29/2022	11/28/2022	0.00	8,200,753.40	8,200,753.40	16.401.506.80	133.382.047.07	Yes	No
ALAMEDA	HAYWARD UNIFIED	54/61192-02-004	Charter	G	3/29/2022	11/28/2022	0.00	4,886,019.60	4,886,019.60	9,772,039.20	143,154,086.27	Yes	No
ALAMEDA	OAKLAND UNIFIED	54/61259-00-011	Charter	G	7/19/2022	11/28/2022	0.00	3.923.445.70	3.923.445.70	7.846.891.40	151.000.977.67	Yes	No
ALAMEDA	OAKLAND UNIFIED	54/61259-09-008	Charter	G	7/19/2022	11/28/2022	0.00	7,999,561.30	7,999,561.30	15,999,122.60	167,000,977.07	Yes	No
ALAMEDA	OAKLAND UNIFIED	54/61259-09-009	Charter	G	7/19/2022	11/28/2022	0.00	879,528.00	879,528.00	1,759,056.00	168,759,156.27	Yes	No
SACRAMENTO	SACRAMENTO CITY UNIFIED	54/67439-00-007	Charter	G	8/8/2022	11/28/2022	0.00	6,700,840.70	6,700,840.70	13,401,681.40	182.160.837.67	Yes	No
SACRAMENTO	SACRAMENTO CITY UNIFIED	54/67439-00-007	Charter	G	8/8/2022	11/28/2022	0.00	6.082.527.20	6.082.527.20	12.165.054.40	194.325.892.07	Yes	No
S, STOWNETTO	S. IS. S. M. LINTO OTT I OTT I LED	04/01400-00-000	Onarto		3/0/2022	Total	\$5,622,361.67	\$67,222,902.30	\$121,480,628.10	\$194,325,892.07	.57,020,002.01	103	140

^{*}This Unfunded List (Lack of AB 55 Loans) includes \$44.1 million for 17 projects for Charter School Facilities Program Preliminary Apportionments for Design and Site Funding.

County	School District	Application Number	Program	Approval	Received Date	SAB Date	Financial Hardship Apportionment	Loan	State Share	Total Apportionment	Prop. 47	Prop. 55	Prop. 1D	Prop. 51
										Apportionment				
ALAMEDA	OAKLAND UNIFIED	54/61259-13-002	Charter	Р	5/28/2014	5/27/2015	0.00	2,916,055.40	2,916,055.40	5,832,110.80	0.00	0.00	5,832,110.80	0.00
ALAMEDA	OAKLAND UNIFIED	54/61259-13-002	Charter	Р	5/28/2014	8/26/2015	0.00	8,558,059.50	8,558,059.50	17,116,119.00	0.00	0.00	17,116,119.00	0.00
SAN DIEGO	SAN DIEGO UNIFIED	54/68338-00-003	Charter	Р	5/18/2017	1/24/2018	0.00	0.00	5,223,938.40	5,223,938.40	0.00	0.00	0.00	5,223,938.40
SAN DIEGO	SAN DIEGO UNIFIED	54/68338-00-005	Charter	Р	5/18/2017	1/24/2018	0.00	0.00	1,852,054.20	1,852,054.20	0.00	0.00	0.00	1,852,054.20
SANTA BARBARA	LOMPOC UNIFIED	54/69229-00-001	Charter	Р	6/1/2017	1/24/2018	0.00	0.00	331,062.30	331,062.30	0.00	0.00	0.00	331,062.30
SANTA BARBARA	LOMPOC UNIFIED	54/69229-00-001	Charter	P	6/1/2017	12/7/2021	0.00	0.00	5,616,522.90	5,616,522.90	0.00	0.00	0.00	5,616,522.90
SAN DIEGO	SAN DIEGO UNIFIED	54/68338-00-006	Charter	Р	6/2/2017	1/24/2018	0.00	0.00	23,036,581.80	23,036,581.80	0.00	0.00	0.00	23,036,581.80
SAN DIEGO	SAN DIEGO UNIFIED	54/68338-00-007	Charter	Р	6/2/2017	1/24/2018	0.00	0.00	11,742,390.90	11,742,390.90	0.00	0.00	0.00	11,742,390.90
ALAMEDA	OAKLAND UNIFIED	54/61259-00-006	Charter	Р	6/5/2017	1/24/2018	0.00	9,842,314.50	9,842,314.50	19,684,629.00	0.00	0.00	0.00	19,684,629.00
ALAMEDA	OAKLAND UNIFIED	54/61259-00-006	Charter	Р	6/5/2017	8/26/2020	0.00	216,091.80	216,091.80	432,183.60	0.00	0.00	0.00	432,183.60
MARIPOSA	MARIPOSA COUNTY UNIFIED	54/65532-00-001	Charter	Р	6/5/2017	1/24/2018	0.00	0.00	1,092,709.80	1,092,709.80	0.00	0.00	0.00	1,092,709.80
TULARE	VISALIA UNIFIED	54/72256-00-001	Charter	Р	6/5/2017	1/24/2018	0.00	3,378,707.10	3,378,707.10	6,757,414.20	0.00	0.00	0.00	6,757,414.20
TULARE	VISALIA UNIFIED	54/72256-00-002	Charter	Р	6/5/2017	1/24/2018	0.00	5,195,620.80	5,195,620.80	10,391,241.60	0.00	0.00	0.00	10,391,241.60
SAN DIEGO	SAN DIEGO UNIFIED	54/68338-00-004	Charter	P	5/18/2017	2/28/2018	0.00	0.00	5,649,357.60	5,649,357.60	0.00	0.00	0.00	5,649,357.60
SOLANO	VALLEJO CITY UNIFIED	54/70581-00-006	Charter	Р	5/22/2016	2/28/2018	0.00	13,277,356.90	13,277,356.90	26,554,713.80	590,900.00	2,315,550.00	12,651,864.00	10,996,399.80
SOLANO	VALLEJO CITY UNIFIED	54/70581-00-007	Charter	P	5/22/2016	2/28/2018	0.00	452,842.20	452,842.20	905,684.40	0.00	0.00	905,684.40	0.00
SAN DIEGO	SAN DIEGO UNIFIED	54/68338-00-008	Charter	Р	6/2/2017	2/28/2018	0.00	0.00	15,156,028.80	15,156,028.80	0.00	0.00	0.00	15,156,028.80
SANTA CLARA	EAST SIDE UNION HIGH	54/69427-00-005	Charter	Р	6/5/2017	2/28/2018	0.00	13,973,119.20	13,973,119.20	27,946,238.40	0.00	0.00	0.00	27,946,238.40
SANTA CLARA	EAST SIDE UNION HIGH	54/69427-00-006	Charter	Р	6/5/2017	2/28/2018	0.00	246,867.30	246,867.30	493,734.60	0.00	0.00	0.00	493,734.60
SOLANO	VALLEJO CITY UNIFIED	54/70581-00-004	Charter	P	5/22/2017	05/23/2018	0.00	200,755.80	200,755.80	401,511.60	401,511.60	0.00	0.00	0.00
SOLANO	VALLEJO CITY UNIFIED	54/70581-00-005	Charter	Р	5/22/2017	05/23/2018	0.00	8,001,594.70	8,001,594.70	16,003,189.40	2,076,164.03	6,036,845.61	7,820,113.01	70,066.75
LOS ANGELES	LOS ANGELES UNIFIED	54/64733-00-102	Charter	P	6/1/2017	05/23/2018	0.00	5,109,828.80	5,109,828.80	10,219,657.60	0.00	0.00	10,219,657.60	0.00
ALAMEDA	SAN LORENZO UNIFIED	54/61309-00-003	Charter	Р	6/5/2017	12/11/2018	0.00	7,608,998.60	7,608,998.60	15,217,997.20	0.00	0.00	15,217,997.20	0.00
SACRAMENTO	SAN JUAN UNIFIED	54/67447-00-007	Charter	P	6/5/2017	12/11/2018	0.00	0.00	3,855,763.80	3,855,763.80	0.00	0.00	3,855,763.80	0.00
LOS ANGELES	LOS ANGELES UNIFIED	54/64733-00-103	Charter	Р	5/30/2017	5/22/2019	0.00	5,159,700.00	5,159,700.00	10,319,400.00	668,718.00	3,954,930.00	5,695,752.00	0.00
BUTTE	CHICO UNIFIED	54/61424-00-006	Charter	Р	5/30/2017	2/26/2020	0.00	1,877,635.40	3,175,079.40	5,052,714.80	0.00	0.00	5,052,714.80	0.00
BUTTE	CHICO UNIFIED	54/61424-00-007	Charter	Р	5/30/2017	2/26/2020	0.00	2,555,059.80	4,584,394.80	7,139,454.60	0.00	0.00	4,847,001.60	2,292,453.00
LOS ANGELES	LOS ANGELES UNIFIED	54/64733-00-104	Charter	Р	5/2/2022	10/26/2022	0.00	18,499,799.40	18,499,799.40	36,999,598.80	0.00	0.00	18,499,799.40	18,499,799.40
SHASTA	CASCADE UNION ELEMENTARY	54/69914-00-001	Charter	Р	5/11/2022	10/26/2022	0.00	3,462,863.20	3,662,863.20	7,125,726.40	0.00	0.00	0.00	7,125,726.40
SHASTA	CASCADE UNION ELEMENTARY	54/69914-00-002	Charter	Р	5/11/2022	10/26/2022	0.00	1,139,625.00	1,139,625.00	2,279,250.00	0.00	0.00	0.00	2,279,250.00
SACRAMENTO	SAN JUAN UNIFIED	54/67447-00-008	Charter	Р	6/1/2022	10/26/2022	0.00	540,286.00	1,437,426.00	1,977,712.00	0.00	0.00	0.00	1,977,712.00
SACRAMENTO	NATOMAS UNIFIED	54/75283-00-009	Charter	Р	6/1/2022	10/26/2022	0.00	1,780,934.50	9,780,934.50	11,561,869.00	984,158.50	8,796,776.00	0.00	1,780,934.50
SACRAMENTO	NATOMAS UNIFIED	54/75283-00-010	Charter	Р	6/1/2022	10/26/2022	0.00	2,033,351.80	4,033,351.80	6,066,703.60	0.00	4,033,351.80	0.00	2,033,351.80
SANTA CLARA	GILROY UNIFIED	54/69484-00-003	Charter	P	6/2/2022	10/26/2022	0.00	1,677,966.30	1,677,966.30	3,355,932.60	0.00	0.00	0.00	3,355,932.60
SANTA CLARA	GILROY UNIFIED	54/69484-00-004	Charter	Р	6/2/2022	10/26/2022	0.00	799,776.90	799,776.90	1,599,553.80	0.00	0.00	0.00	1,599,553.80
ALAMEDA	OAKLAND UNIFIED	54/61259-00-012	Charter	P	6/3/2022	10/26/2022	0.00	12,912,733.80	12,912,733.80	25,825,467.60	0.00	9,358,923.80	3,553,810.00	12,912,733.80
MENDOCINO	POINT ARENA JOINT UNION HIGH	54/65599-00-001	Charter	Р	6/3/2022	10/26/2022	0.00	321,889.50	321,889.50	643,779.00	0.00	0.00	0.00	643,779.00
SACRAMENTO	SACRAMENTO CITY UNIFIED	54/67439-00-009	Charter	P	6/3/2022	10/26/2022	0.00	2,152,028.40	4,842,063.90	6,994,092.30	0.00	0.00	0.00	6,994,092.30
SAN DIEGO	SAN DIEGO UNIFIED	54/68338-02-003	Charter	Р	6/3/2022	10/26/2022	0.00	0.00	7,528,981.50	7,528,981.50	0.00	0.00	7,528,981.50	0.00
SAN DIEGO	SAN DIEGO UNIFIED	54/68338-02-004	Charter	Р	6/3/2022	10/26/2022	0.00	0.00	6,436,435.50	6,436,435.50	0.00	0.00	5,134,935.50	1,301,500.00
						Total	0.00	133,891,862.60	238,527,644.60	372,419,507.20	4,721,452.13	34,496,377.21	123,932,304.61	209,269,373.25

^{*}This Charter Unfunded Preliminary list does not include \$44.1 million for 17 projects for Charter School Facilities Program Preliminary Apportionments for Design and Site Funding.

INFORMATION ITEM

SCHOOL FACILITY PROGRAM OFFICE OF PUBLIC SCHOOL CONSTRUCTION FUNDING WORKLOAD LISTING

(Applications Received Through January 31, 2023)

The New Construction and Modernization projects on this list represent completed applications awaiting the Office of Public School Construction (OPSC) processing and scheduling to the State Allocation Board.

This list includes future workload that is identified as:

- Pending reflects workload that has been processed by OPSC but awaiting further information/documentation from the district.
- Reviewing reflects currently being processed by OPSC.

Pursuant to SFP Regulation Section 1859.95.1, this list also includes applications that were received, but not reviewed by OPSC. This list is presented to the State Allocation Board for acknowledgement.

This list is also available on the OPSC Website and is updated on the first and third Fridays of each month.

New Construction and Charter School Facilities Program - Workload as of January 31, 2023 -

District	County	Site Name	Application Number	OPSC Date Received	Estimated State Grant (a)***	Financial Hardship (b)	Notification Occurred**
Raymond-Knowles Union Elementary	Madera	Raymond-Knowles Elementary	50/65276-00-001	09/19/17	\$ 197,88	3 \$ 197,883	11/1/2019
Anaheim Union High	Orange	Oxford Academy	50/66431-05-003	08/17/18	\$ 1,470,79	9 \$ -	6/1/2021
Irvine Unified	Orange	Canyon View Elementary	50/73650-00-045	08/17/18	\$ 932,59	5 \$ -	6/1/2021
Los Angeles Unified	Los Angeles	Berendo Middle	50/64733-00-148	09/05/18	\$ 2,756,32	1 \$ -	11/19/2021
Fairfield-Suisun Unified	Solano	E Ruth Sheldon Academy of Innovative Learning	50/70540-00-030	10/10/18	\$ 1,574,26	2 \$ -	11/29/2021
Fairfield-Suisun Unified	Solano	E Ruth Sheldon Academy of Innovative Learning	50/70540-00-031	10/31/18	\$ 4,711,06	5 \$ -	8/22/2022
Arvin Union	Kern	Bear Mountain Elementary	50/63313-00-004	12/14/18	\$ 3,118,32) \$ -	8/19/2022
South Pasadena Unified	Los Angeles	South Pasadena Senior High	50/65029-00-005	01/18/19	\$ 478,06	3 \$ -	8/19/2022
Huntington Beach City Elementary	Orange	Ethel Dwyer Middle	50/66530-00-001	03/13/19	\$ 1,602,03	5 \$ -	8/19/2022
Sonora Elementary	Tuolumne	Sonora Elementary	50/72371-00-001	03/19/19	\$ 1,799,12	5 \$ -	8/22/2022
Capistrano Unified	Orange	Newhart Middle	50/66464-00-025	04/10/19	\$ 4,318,96	2 \$ -	8/19/2022
Freshwater Elementary	Humboldt	Freshwater Elementary	50/62828-00-002	04/30/19	\$ 159,97		8/19/2022
Escalon Unified	San Joaquin	Dent Elementary	50/68502-00-001	05/03/19	\$ 4,671,64) \$ -	8/22/2022
Fairfield-Suisun Unified	Solano	Suisun Valley Elementary	50/70540-00-032	05/08/19	\$ 1,308,17		10/1/2022
San Joaquin County Office of Education	San Joaquin	John J McFall Elementary	50/10397-00-025	06/13/19	\$ 495,03		10/1/2022
Rocklin Unified	Placer	Rocklin High	50/75085-00-015	06/13/19	\$ 1,031,42		10/1/2022
Walnut Valley Unified	Los Angeles	Diamond Bar High	50/73460-00-012	06/14/19	\$ 1,923,95		10/1/2022
Piedmont City Unified	Alameda	Piedmont High	50/61275-00-003	06/18/19	\$ 7,223,65		10/1/2022
Porterville Unified	Tulare	Monache High	50/75523-00-011	06/25/19	\$ 7,475,88		10/1/2022
Stockton Unified	San Joaquin	Rio Calaveras Elementary	50/68676-00-008	06/26/19	\$ 1,481,63		10/1/2022
Yuba County Office of Education	Yuba	Virginia School @ Yuba College	50/10587-00-003	07/16/19	\$ 656,12		11/1/2022
Yuba County Office of Education	Yuba	Virginia School @ Yuba College	50/10587-00-008	07/16/19	\$ 239,91		11/1/2022
Los Banos Unified	Merced	San Luis High	50/65755-00-013	07/18/19	\$ 634,17		11/1/2022
Long Beach Unified	Los Angeles	Millikan High	50/64725-00-021	07/10/19	\$ 7,648,69		11/1/2022
Sanger Unified	Fresno	Madison Elementary	50/62414-00-026	07/29/19	\$ 365,37		11/1/2022
Fremont Unified	Alameda	John M Horner Junior High	50/61176-09-004	08/02/19	\$ 11,743,31		11/1/2022
Palm Springs Unified	Riverside	Desert Hot Springs High	50/67173-00-016	08/02/19	\$ 1,558,23		11/1/2022
Los Banos Unified	Merced	Volta Elementary	50/65755-00-014	08/09/19	\$ 640,35		11/1/2022
Hesperia Unified	San Bernardino	Topaz Preparatory Academy	50/75044-00-036	08/09/19	\$ 685,88		11/1/2022
Sanger Unified	Fresno	John S Wash Elementary	50/62414-00-027	08/12/19	\$ 368,31		11/1/2022
Kern High	Kern	Vista Continuation High	50/63529-00-012	08/12/19	\$ 276,26		11/1/2022
Traver Joint Elementary		<u> </u>		08/12/19	, -, -		
	Tulare	Traver Elementary Aurora Program School	50/72223-00-002				11/1/2022
Kern County Office of Education	Kern		50/10157-00-001 50/62117-00-025	08/16/19	\$ 5,391,48		12/1/2022
Clovis Unified	Fresno	Clovis East High		08/16/19	\$ 493,37		12/1/2022
Clovis Unified	Fresno	Reagan Elementary	50/62117-00-026	08/16/19	\$ 191,45		12/1/2022
Clovis Unified	Fresno	James S Fugman Elementary	50/62117-00-027	08/16/19	\$ 230,68		12/1/2022
Clovis Unified	Fresno	Roger S Oraze Elementary	50/62117-00-028	08/16/19	\$ 387,05		12/1/2022
Ventura Unified	Ventura	Mound Elementary	50/72652-00-004	08/20/19	\$ 514,42		12/1/2022
Las Virgenes Unified	Los Angeles	Lupin Hill Elementary	50/64683-00-007	08/21/19	\$ 798,31		12/1/2022
Western Placer Unified	Placer	Twelve Bridges High	50/66951-00-011	08/22/19	\$ 36,763,87		12/1/2022
Fremont Unified	Alameda	Washington High	50/61176-08-001	08/27/19	\$ 4,885,23		12/1/2022
Elk Grove Unified	Sacramento	James Rutter Middle School	50/67314-00-049	08/28/19	\$ 3,141,30		12/1/2022
Riverside Unified	Riverside	Magnolia Elementary	50/67215-00-035	08/29/19	\$ 3,558,59		12/1/2022
Folsom Cordova Unified	Sacramento	Mangini Ranch Elementary	50/67330-21-012	09/04/19	\$ 11,069,61		12/1/2022
Western Placer Unified	Placer	Scott Leaman Elementary	50/66951-00-012	09/16/19	\$ 12,794,91		12/1/2022
Fountain Valley	Orange	Masuda Middle	50/66498-00-001	09/17/19	\$ 1,085,89		12/1/2022
Riverside Unified	Riverside	Adams Elementary	50/67215-00-036	09/19/19	\$ 2,440,52		12/1/2022
Ballico-Cressey Elementary	Merced	Ballico Elementary	50/65649-00-001	09/24/19	\$ 2,778,66	5 \$ -	12/1/2022

New Construction and Charter School Facilities Program - Workload as of January 31, 2023 -

District	County	Site Name	Application Number	OPSC Date Received		mated State rant (a)***	Financial Hardship (b)	Notification Occurred**
Saugus Union Elementary	Los Angeles	Plum Canyon Elementary	50/64998-00-020	09/26/19	\$	1,389,799	\$ -	1/4/2023
Oxnard Elementary	Ventura	Rose Avenue Elementary	50/72538-00-027	10/11/19	\$	10,743,903		1/4/2023
Poway Unified	San Diego	Oak Valley Middle	50/68296-00-023	10/16/19	\$	3,018,181		1/4/2023
Rocklin Unified	Placer	Ruhkala Elementary	50/75085-00-016	10/17/19	\$	3,108,505		1/4/2023
Lake Elsinore Unified	Riverside	Alberhill Elementary	50/75176-00-021	10/18/19	\$	12,267,331		1/4/2023
North Cow Creek Elementary	Shasta	North Cow Creek Elementary	50/70078-00-001	10/25/19	\$	121,970		1/4/2023
El Centro Elementary	Imperial	De Anza Magnet	50/63123-00-003	10/30/19	\$	2,800,536		1/4/2023
Maple Elementary	Kern	Maple Elementary	50/63610-00-003	10/30/19	\$	385,052	\$ 385,052	1/4/2023
Standard Elementary	Kern	Standard Elementary	50/63792-00-003	10/31/19	\$	4,665,935	\$ -	1/4/2023
Madera Unified	Madera	Concurrent Enrollment Middle	50/65243-00-012	10/31/19	\$	4,134,537	\$ -	1/4/2023
Tustin Unified	Orange	Legacy Magnet Academy	50/73643-00-023	11/07/19	\$	31,899,239	\$ -	1/4/2023
Riverside Unified	Riverside	Jackson Elementary	50/67215-00-037	11/15/19	\$	3,059,678	\$ -	1/4/2023
Chowchilla Elementary	Madera	Wilson Middle	50/65193-00-005	12/03/19	\$	723,007	\$ -	1/4/2023
Riverside Unified	Riverside	University Heights Middle	50/67215-00-038	12/06/19	\$	2,699,011	\$ -	1/4/2023
Dublin Unified	Alameda	Dublin High	50/75093-00-013	12/18/19	\$	6,412,551	\$ -	1/4/2023
Riverside Unified	Riverside	King (Martin Luther Jr.) High	50/67215-00-039	01/06/20	\$	514,585		1/4/2023
Napa Valley Unified	Napa	River Charter	50/66266-03-001	01/10/20	\$	4,042,028	\$ -	1/4/2023
Corona-Norco Unified	Riverside	Jefferson Elementary	50/67033-00-048	01/15/20	\$	4,797,972		1/4/2023
Murrieta Valley Unified	Riverside	Murrieta Mesa High	50/75200-00-025	01/24/20	\$	5,113,657		1/4/2023
San Bernardino City Unified	San Bernardino	Pacific High	51/67876-00-002*	09/01/22	\$	5,713,214		
Los Angeles Unified	Los Angeles	Venice Senior High	51/64733-00-005*	10/03/22	\$	10,093,938		
Los Angeles Unified	Los Angeles	Venice Senior High	51/64733-00-006*	10/03/22	\$	4,586,109		
Los Angeles Unified	Los Angeles	Roosevelt (Theodore) Senior High	51/64733-05-001*	10/04/22	\$	6,691,474		
Los Angeles Unified	Los Angeles	Roosevelt (Theodore) Senior High	51/64733-05-002*	10/04/22	\$	11,406,450		
Jurupa Unified	Riverside	Jurupa Middle	51/67090-00-001*	10/12/22	\$	9,361,190		
Los Angeles Unified	Los Angeles	Roosevelt (Theodore) Senior High	51/64733-05-003*	10/14/22	\$	26,007,436		
Los Angeles Unified	Los Angeles	Huntington Park Senior High	51/64733-17-001*	10/14/22	\$	5,777,521		
Los Angeles Unified	Los Angeles	Huntington Park Senior High	51/64733-17-002*	10/14/22	\$		\$ -	
Los Angeles Unified	Los Angeles	Huntington Park Senior High	51/64733-17-003*	10/14/22	\$	16,574,443	\$ -	
Santa Ana Unified	Orange	Valley High	51/66670-00-002*	11/17/22	\$	960,000		
Los Angeles Unified	Los Angeles	Rise Kohyang Middle	54/64733-00-103	11/28/22	\$		\$ -	
Los Angeles Unified	Los Angeles	North Hollywood High	51/64733-22-001*	12/01/22	\$	5,929,019		
Los Angeles Unified	Los Angeles	North Hollywood High	51/64733-22-002*	12/01/22	\$	714,355		
Oakland Unified	Alameda	Education for Change – Achieve Academy	54/61259-00-006	12/02/22	\$	13,778,662		
Mariposa County Unified	Mariposa	Sierra Foothill Charter	54/65532-00-001	12/21/22	\$	1,485,178	\$ -	
Albany Unified	Alameda	Marin Elementary	51/61127-00-003*	12/22/22	\$	6,164,559		
Visalia Unified	Tulare	Blue Oak Academy	54/72256-00-001	01/18/23	\$		\$ -	
Visalia Unified	Tulare	Blue Oak Academy	54/72256-00-002	01/18/23	\$	4,509,555		
San Diego Unified	San Diego	America's Finest Charter	54/68338-00-003	01/20/23	\$	7,462,947		
San Diego Unified	San Diego	San Diego Global Vision Academy	54/68338-00-005	01/20/23	\$	3,161,831		
San Diego Unified	San Diego	Gompers Preparatory Academy	54/68338-00-006	01/20/23	\$	32,020,157		
San Diego Unified	San Diego	Albert Einstein Charter Elementary	54/68338-00-007	01/20/23	\$	16,573,129		
Lompoc Unified	Santa Barbara	Manzanita Public Charter	54/69229-00-001	01/20/23	\$	6,894,427		
Lonipod Orinioa	Canta Darbara	Manzania i ubilo Offartoi	J-7/00223-00-001	31/20/23	_		\$ 13,419,622	
					- Ψ	754,030,740	Ψ ΙΟ,ΤΙΌ,ΟΔΔ	

NEW CONSTRUCTION FUNDING SUB-TOTALS \$ 262,390,118 | \$ 13,419,622

New Construction and Charter School Facilities Program

- Workload as of January 31, 2023 -

			Application	OPSC Date	Estimated State	Financial	Notification
District	County	Site Name	Number	Received	Grant (a)***	Hardship (b)	Occurred**
		NEW CONSTRUCTION FAC	ILITY HARDSHIP - N	ON SEISMIC	\$ -	\$ -	_
		NEW CO	INSTRUCTION FUN	DING TOTAL		\$ 275,809,741	
		NEW CONSTRUCTION	FACILITY HARDSH	IP - SEISMIC	\$ 116,121,304	\$ -	
			CHARTE	R SCHOOLS	\$ 113,587,003	\$ -	

- (a) Represents estimated state share of project including excessive cost grants. Amounts shown have not been reviewed by OPSC for compliance with all School Facility Program requirements.
- (b) Represents estimated financial hardship. Amounts shown have not been reviewed by OPSC for compliance with all School Facility Program requirements.

^{*}Facility Hardship project requesting Seismic Mitigation Program funding.

^{**} School districts have been notified that the Office of Public School Construction will begin processing the district's application in the near future.

SFP APPLICATIONS Modernization School Facilities Program - Workload as of January 31, 2023 -

District				Application	OPSC Date	Esti	imated State	Financial	Notification
Los Angeles Unified	District	County	Site Name	Number	Received	G	Frant (a)***	Hardship (b)	Occurred**
Los Angeles Unified	Los Angeles Unified	Los Angeles	Woodrow Wilson Senior High	57/64733-00-658	03/07/18	\$	3,778,899	\$ -	4/2/2020
Los Angeles Unified	Los Angeles Unified	Los Angeles	Humphreys Avenue Elementary	57/64733-00-687	05/15/18	\$	6,897,346	\$ -	
Willows Unified	Los Angeles Unified	Los Angeles	Apperson Street Elementary	57/64733-00-693	05/22/18	\$	838,001	\$ -	
Central Union Elementary	Los Angeles Unified	Los Angeles	Johnnie Cochran, Jr, Middle	57/64733-00-697	05/29/18	\$	2,116,017	\$ -	
Central Union Elementary		Glenn	Willows Intermediate	57/62661-00-006	08/17/18	\$	587,603	\$ -	6/1/2021
Central Union Elementary	Central Union Elementary	Kings	Akers Elementary	57/63883-00-001	08/22/18	\$	3,604,760	\$ 2,403,173	7/15/2021
Central Union Elementary Kings Stratford Elementary 57763883-00-004 08/22/18 \$ 204,582 \$ 136,388 71/57021 Fremont Unified Fremont Unified Street Millard Elementary 5776176-00-043 01/24/19 \$ 582,885 \$ 75,757 27/2021 Fremont Unified Street Millard Elementary 5776176-00-043 01/24/19 \$ 582,885 \$ - 27/2022 \$ 57.058 \$ - 32/2022 \$ 588 \$ - 27/2021 \$ 589.058 \$ - 27/2021 \$ 589.058 \$ - 27/2022 \$ 589.058 \$ - 27/2022 \$ 589.058 \$ - 27/2022 \$ 589.058 \$ - 27/2022 \$ 589.058 \$ - 32/2022 \$ 589.058		Kings			08/22/18	\$			
Floore Limited Alameda Steven Millard Elementary 576/176-00-043 1/14/19 \$ 1.13,636 \$ 7,577 27/12021 Flurnington Beach City Elementary Orange Ethel Dwyer Middle 5766530-00-020 1/12/19 \$ 2,955,708 \$ - 3/2/2022 \$ - 3/		Kings				\$			
Huntington Beach City Elementary San Bernardino San Bernardino North Park Elementary 57/68530-00-020 01/28/19 \$ 2,955,708 \$ 3/2/2022 Downey Unified Los Angeles Rio San Gabriel Elementary 57/68451-00-032 02/19/19 \$ 2,440,923 \$ 5/2/2022 Downey Unified Los Angeles Los Angeles Rio San Gabriel Elementary 57/64451-00-032 02/19/19 \$ 2,440,923 \$ 5/2/2022 Downey Unified Los Angeles Los Angeles Unsworth (Edith) Elementary 57/64451-00-035 02/11/19 \$ 1,22/633 \$ 5/2/2022 Downey Unified Los Angeles Unsworth (Edith) Elementary 57/64451-00-035 04/11/19 \$ 1,227/033 \$ 5/2/2022 Downey Unified Los Angeles Unsworth (Edith) Elementary 57/67419-00-035 06/11/19 \$ 1,227/033 \$ 5/2/2022 Downey Unified Los Angeles Unsworth (Edith) Elementary 57/67419-00-035 06/03/19 \$ 5/3/68 \$ 6/2/2022 Downey Unified San Bernardino Corona Elementary 57/67419-00-036 05/03/19 \$ 5/3/68 \$ 6/2/2022 Downey Unified San Joaquin Dent Elementary 57/67419-00-036 05/03/19 \$ 5/3/68 \$ 6/2/2022 Downey Unified San Joaquin Dent Elementary 57/67419-00-036 05/03/19 \$ 5/3/68 \$ 6/2/2022 Downey Unified San Joaquin Dent Elementary 57/67419-00-037 05/06/19 \$ 6/3/674 \$ 6/2/2022 Domaro-Montclair San Bernardino Del Norte Elementary 57/67819-00-037 05/06/19 \$ 6/3/674 \$ 6/2/2022 Domaro-Montclair San Bernardino Del Norte Elementary 57/67819-00-037 05/06/19 \$ 3.459/192 \$ 6/2/2022 Templeton Unified San Luis Obispo Templeton High 57/68841-00-005 05/06/19 \$ 3.459/192 \$ 6/2/2022 Downey Unified Los Angeles Los Angeles Corona Elementary 57/64816-00-010 05/07/19 \$ 5.959/19 \$ 6/2/2022 Downey Unified Los Angeles Monte Vista Elementary 57/64816-00-010 05/07/19 \$ 5.959/19 \$ 10/1/2022 Downey Unified Riverside Siera Intermediate 57/64816-00-010 05/07/19 \$ 5.959/19 \$ 10/1/2022 Downey Unified Riverside Siera Middle 57/62813-00-003 05/09/19 \$ 9.9	Hope Elementary					\$			2/1/2021
San Bernardino City Unified San Bernardino North Park Elementary 57/68/676-00-110 02/15/19 \$ 1,263,883 \$ 5/2/2022 Los Angeles Rio San Gabriel Elementary 57/64/651-00-032 02/19/19 \$ 2,440.923 \$ 5/2/2022 Los Angeles Rio San Gabriel Elementary 57/64/651-00-032 02/19/19 \$ 1,31,26,327 \$ 6/6/2022 Los Angeles Los Angeles Los Angeles Unsworth [Edith) 57/64/651-00-035 04/11/19 \$ 1,821,033 \$ 10/10/19/2022 Contain-Montclair San Bernardino Los Angeles Unsworth [Edith) Elementary 57/64/651-00-035 04/11/19 \$ 1,821,033 \$ 10/10/2022 San Bernardino Elementary 57/64/651-00-035 04/11/19 \$ 1,821,033 \$ 10/10/2022 San Bernardino Corrona Elementary 57/66/651-00-033 05/03/19 \$ 561,893 \$ 80/22/2022 Sacalon Unified San Joaquin Dent Elementary 57/66/651-00-00-036 05/03/19 \$ 56,066,064 \$ 80/22/2022 Sacalon Unified San Joaquin Dent Elementary 57/66/6510-00-00-015 05/06/19 \$ 2,022.65/15 \$ 80/22/2022 Contain-Montclair San Bernardino Dent Elementary 57/66/6510-00-015 05/06/19 \$ 2,022.65/15 \$ 80/22/2022 Contain-Montclair San Bernardino Dent Elementary 57/66/6510-00-015 05/06/19 \$ 2,022.65/15 \$ 80/22/2022 Contain-Montclair San Bernardino Dent Elementary 57/66/6510-00-015 05/06/19 \$ 2,023.65/15 \$ 80/22/2022 Contain-Montclair San Bernardino Dent Elementary 57/66/6510-00-00-00-00-00-00-00-00-00-00-00-00-0		Alameda		57/61176-00-043		\$		\$ -	
Downey Unified Los Angeles Rio San Gabriel Elementary 57764451-00-032 02/19/19 \$ 2,440.923 \$ 5/2/2022 Downey Unified Los Angeles Los Angeles Los Angeles Unsworth (Edith) Elementary 57764733-00-721 02/28/19 \$ 13,126.327 \$ 6/6/2022 Downey Unified Los Angeles Unsworth (Edith) Elementary 57764733-00-035 05/31/19 \$ 5.182.10.33 \$.	Huntington Beach City Elementary	Orange				\$		\$ -	
Los Angeles Los Angeles Crenshaw Senior High 57/64733-00-721 02/28/19 \$ 13,126,327 \$	San Bernardino City Unified	San Bernardino	North Park Elementary	57/67876-00-110		\$	1,263,683	\$ -	
Downey Unified	Downey Unified	Los Angeles		57/64451-00-032		\$	2,440,923	\$ -	
Ontario-Montclair San Bernardino Elderberry Elementary 57/67819-00-035 05/03/19 \$ 551,893 \$ - 8/22/2022		Los Angeles						\$ -	6/6/2022
Corona Elementary	Downey Unified	Los Angeles				\$		\$ -	
Escalon Unified	Ontario-Montclair	San Bernardino	Elderberry Elementary	57/67819-00-035		\$	551,893	\$ -	
Whitter City Elementary	Ontario-Montclair	San Bernardino	Corona Elementary	57/67819-00-036		\$	568,368	\$ -	
Dotario-Montclair	Escalon Unified	San Joaquin		57/68502-00-004		\$		\$ -	
Contain-Montclair	Whittier City Elementary	Los Angeles		57/65110-00-015		\$	2,226,525	\$ -	
Fempleton Unified	Ontario-Montclair	San Bernardino	Del Norte Elementary	57/67819-00-037	05/06/19	\$	636,744	\$ -	
Mesa Union Elementary	Ontario-Montclair	San Bernardino	Vernon Middle	57/67819-00-038	05/06/19	\$	307,389	\$ -	
Azusa Unified	Templeton Unified	San Luis Obispo			05/06/19	\$	3,459,192	\$ -	8/22/2022
Mountain View Elementary	Mesa Union Elementary	Ventura	Mesa Elementary	57/72470-00-002		\$			
Mountain View Elementary	Azusa Unified	Los Angeles	Henry Dalton Elementary	57/64279-00-025		\$	629,912	\$ -	
Mountain View Elementary	Mountain View Elementary	Los Angeles	Cogswell Elementary	57/64816-00-009		\$	5,784,370	\$ -	
Mountain View Elementary	Mountain View Elementary	Los Angeles	Monte Vista Elementary	57/64816-00-010	05/07/19	\$	5,959,609	\$ -	
Mountain View Elementary		Los Angeles		57/64816-00-011	05/07/19	\$	7,017,104	\$ -	
Riverside Unified Riverside Sierra Middle 57/67215-00-041 05/08/19 \$ 98,997 \$ - 10/1/2022	Mountain View Elementary	Los Angeles	Miramonte Elementary		05/07/19	\$	3,115,962	\$ -	
Riverside Unified Riverside Sierra Middle S7/67215-00-041 05/08/19 \$ 98,997 \$ - 10/1/2022	Mountain View Elementary	Los Angeles	Miramonte Elementary	57/64816-00-013	05/07/19	\$	2,793,804	\$ -	
Grossmont Union High San Diego El Capitan High 57/68130-00-036 05/09/19 \$ 155,309 \$ - 10/1/2022	Riverside Unified		Sierra Middle	57/67215-00-041	05/08/19	\$	98,997	\$ -	10/1/2022
Templeton Unified	Redding Elementary		Manzanita Elementary	57/70110-00-007	05/08/19	\$	705,100	\$ -	
Edison Elementary Kern Orangewood Elementary 57/63438-00-005 05/10/19 \$ 740,114 \$ 493,409 10/1/2022 Paramount Unified Los Angeles Lakewood Elementary 57/64873-00-012 05/15/19 \$ 2,643,486 \$ - 10/1/2022 Folsom-Cordova Unified Sacramento Theodore Judah Elementary 57/67300-00-007 05/16/19 \$ 1,638,194 \$ - 10/1/2022 Capistrano Unified Orange Palisades Elementary 57/66464-00-024 05/20/19 \$ 3,509,415 \$ - 10/1/2022 Saddleback Valley Unified Orange Lake Forest Elementary 57/76355-00-041 05/20/19 \$ 4,906,308 \$ - 10/1/2022 Coachella Valley Unified Riverside Palm View Elementary 57/73676-00-006 05/20/19 \$ 2,729,876 \$ - 10/1/2022 El Tejon Unified Kern Frazier Park Elementary 57/75168-00-001 05/20/19 \$ 234,941 \$ 156,627 10/1/2022 El Tejon Unified Kern Frazier Mountain High 57/75168-00-002 05/20/19 \$ 234,941 \$ 156,627 10/1/2022 El Tejon Unified Kern El Tejon Elementary 57/75168-00-003 05/20/19 \$ 253,703 \$ 169,135 10/1/2022 El Tejon Unified Kern El Tejon Elementary 57/75168-00-003 05/20/19 \$ 253,703 \$ 169,135 10/1/2022 El Tejon Unified Kern El Tejon Elementary 57/75168-00-003 05/20/19 \$ 252,264 \$ 129,498 10/1/2022 El Tejon Unified Los Angeles Lewis (Ed C) Elementary 57/63451-00-036 05/23/19 \$ 252,264 \$ 168,176 10/1/2022 Novato Unified Marin Loma Verde Elementary 57/65417-00-024 05/23/19 \$ 1,209,734 \$ - 10/1/2022 Novato Unified Marin Lynwood Elementary 57/65417-00-024 05/23/19 \$ 1,184,380 \$ - 10/1/2022 Novato Unified Marin Lynwood Elementary 57/65417-00-024 05/23/19 \$ 1,184,380 \$ - 10/1/2022 Novato Unified Marin Lynwood Elementary 57/65417-00-024 05/23/19 \$ 1,184,380 \$ - 10/1/2022 Novato Unified Marin Lynwood Elementary 57/65417-00-024 05/23/19 \$ 1,184,380 \$ - 10/1/2022 Novato Unified Marin Lynwood Elementary 57/65417-00-024 05/23/19 \$	Grossmont Union High	San Diego	El Capitan High					\$ -	
Paramount Unified	Templeton Unified		Templeton High	57/68841-00-006	05/09/19	\$	1,467,363	\$ -	
Folsom-Cordova Unified	Edison Elementary	Kern	Orangewood Elementary	57/63438-00-005	05/10/19	\$	740,114	\$ 493,409	10/1/2022
Capistrano Unified Orange Palisades Elementary 57/66464-00-024 05/20/19 \$ 3,509,415 \$ - 10/1/2022 Saddleback Valley Unified Orange Lake Forest Elementary 57/73635-00-041 05/20/19 \$ 4,906,308 \$ - 10/1/2022 Coachella Valley Unified Riverside Palm View Elementary 57/73676-00-006 05/20/19 \$ 2,729,876 \$ - 10/1/2022 El Tejon Unified Kern Frazier Park Elementary 57/75168-00-001 05/20/19 \$ 234,941 \$ 156,627 10/1/2022 El Tejon Unified Kern Frazier Mountain High 57/75168-00-002 05/20/19 \$ 253,703 \$ 169,135 10/1/2022 El Tejon Unified Kern El Tejon Elementary 57/75168-00-002 05/20/19 \$ 194,246 \$ 129,498 10/1/2022 Island Union Elementary Kings Island Elementary 57/63933-00-002 05/23/19 \$ 252,264 \$ 168,176 10/1/2022 Downey Unified Los Angeles Lewis (Ed C) Elementary 57/64451-00-036 05/23/19 \$ 1,209,734 \$ - 10/1/2022	Paramount Unified	Los Angeles	Lakewood Elementary	57/64873-00-012	05/15/19	\$	2,643,486	\$ -	
Saddleback Valley Unified Orange Lake Forest Elementary 57/73635-00-041 05/20/19 \$ 4,906,308 \$ - 10/1/2022 Coachella Valley Unified Riverside Palm View Elementary 57/73676-00-006 05/20/19 \$ 2,729,876 \$ - 10/1/2022 El Tejon Unified Kern Frazier Park Elementary 57/75168-00-001 05/20/19 \$ 234,941 \$ 156,627 10/1/2022 El Tejon Unified Kern Frazier Mountain High 57/75168-00-002 05/20/19 \$ 253,703 \$ 169,135 10/1/2022 El Tejon Unified Kern El Tejon Elementary 57/75168-00-002 05/20/19 \$ 194,246 \$ 129,498 10/1/2022 Island Union Elementary Kings Island Elementary 57/63933-00-002 05/23/19 \$ 252,264 \$ 168,176 10/1/2022 Downey Unified Los Angeles Lewis (Ed C) Elementary 57/654451-00-036 05/23/19 \$ 1,209,734 \$ - 10/1/2022 Novato Unified Marin Loma Verde Elementary 57/65417-00-024 05/23/19 \$ 1,184,380 \$ - 10/1/2022	Folsom-Cordova Unified	Sacramento	Theodore Judah Elementary	57/67330-00-007	05/16/19	\$	1,638,194	\$ -	10/1/2022
Coachella Valley Unified Riverside Palm View Elementary 57/73676-00-006 05/20/19 \$ 2,729,876 \$ - 10/1/2022 El Tejon Unified Kern Frazier Park Elementary 57/75168-00-001 05/20/19 \$ 234,941 \$ 156,627 10/1/2022 El Tejon Unified Kern Frazier Mountain High 57/75168-00-002 05/20/19 \$ 253,703 \$ 169,135 10/1/2022 El Tejon Unified Kern El Tejon Elementary 57/75168-00-003 05/20/19 \$ 194,246 \$ 129,498 10/1/2022 Island Union Elementary Kings Island Elementary 57/63933-00-002 05/23/19 \$ 252,264 \$ 168,176 10/1/2022 Downey Unified Los Angeles Lewis (Ed C) Elementary 57/64451-00-036 05/23/19 \$ 1,209,734 \$ - 10/1/2022 Novato Unified Marin Loma Verde Elementary 57/65417-00-023 05/23/19 \$ 1,184,380 \$ - 10/1/2022 Novato Unified Marin Lynwood Elementary 57/65417-00-024 05/23/19 \$ 1,184,380 \$ - 10/1/2022		Orange	Palisades Elementary	57/66464-00-024	05/20/19	\$	3,509,415	\$ -	10/1/2022
El Tejon Unified Kern Frazier Park Elementary 57/75168-00-001 05/20/19 \$ 234,941 \$ 156,627 10/1/2022 El Tejon Unified Kern Frazier Mountain High 57/75168-00-002 05/20/19 \$ 253,703 \$ 169,135 10/1/2022 El Tejon Unified Kern El Tejon Elementary 57/75168-00-003 05/20/19 \$ 194,246 \$ 129,498 10/1/2022 Island Union Elementary Kings Island Elementary 57/63933-00-002 05/23/19 \$ 252,264 \$ 168,176 10/1/2022 Downey Unified Los Angeles Lewis (Ed C) Elementary 57/64451-00-036 05/23/19 \$ 1,209,734 \$ - 10/1/2022 Novato Unified Marin Loma Verde Elementary 57/65417-00-023 05/23/19 \$ 472,056 \$ - 10/1/2022 Novato Unified Marin Lynwood Elementary 57/65417-00-024 05/23/19 \$ 1,184,380 \$ - 10/1/2022	Saddleback Valley Unified	Orange	Lake Forest Elementary	57/73635-00-041	05/20/19	\$	4,906,308	\$ -	10/1/2022
El Tejon Unified Kern Frazier Mountain High 57/75168-00-002 05/20/19 \$ 253,703 \$ 169,135 10/1/2022 El Tejon Unified Kern El Tejon Elementary 57/75168-00-003 05/20/19 \$ 194,246 \$ 129,498 10/1/2022 Island Union Elementary Kings Island Elementary 57/63933-00-002 05/23/19 \$ 252,264 \$ 168,176 10/1/2022 Downey Unified Los Angeles Lewis (Ed C) Elementary 57/64451-00-036 05/23/19 \$ 1,209,734 \$ - 10/1/2022 Novato Unified Marin Loma Verde Elementary 57/65417-00-023 05/23/19 \$ 472,056 \$ - 10/1/2022 Novato Unified Marin Lynwood Elementary 57/65417-00-024 05/23/19 \$ 1,184,380 \$ - 10/1/2022	Coachella Valley Unified	Riverside	Palm View Elementary	57/73676-00-006	05/20/19	\$	2,729,876	\$ -	10/1/2022
El Tejon Unified Kern El Tejon Elementary 57/75168-00-003 05/20/19 \$ 194,246 \$ 129,498 10/1/2022 Island Union Elementary Kings Island Elementary 57/63933-00-002 05/23/19 \$ 252,264 \$ 168,176 10/1/2022 Downey Unified Los Angeles Lewis (Ed C) Elementary 57/64451-00-036 05/23/19 \$ 1,209,734 \$ - 10/1/2022 Novato Unified Marin Loma Verde Elementary 57/65417-00-023 05/23/19 \$ 472,056 \$ - 10/1/2022 Novato Unified Marin Lynwood Elementary 57/65417-00-024 05/23/19 \$ 1,184,380 \$ - 10/1/2022	El Tejon Unified	Kern	Frazier Park Elementary	57/75168-00-001	05/20/19	\$	234,941	\$ 156,627	10/1/2022
Island Union Elementary Kings Island Elementary 57/63933-00-002 05/23/19 \$ 252,264 \$ 168,176 10/1/2022 Downey Unified Los Angeles Lewis (Ed C) Elementary 57/64451-00-036 05/23/19 \$ 1,209,734 \$ - 10/1/2022 Novato Unified Marin Loma Verde Elementary 57/65417-00-023 05/23/19 \$ 472,056 \$ - 10/1/2022 Novato Unified Marin Lynwood Elementary 57/65417-00-024 05/23/19 \$ 1,184,380 \$ - 10/1/2022		Kern	Frazier Mountain High	57/75168-00-002		\$	253,703	\$ 169,135	
Downey Unified Los Angeles Lewis (Ed C) Elementary 57/64451-00-036 05/23/19 \$ 1,209,734 \$ - 10/1/2022 Novato Unified Marin Loma Verde Elementary 57/65417-00-023 05/23/19 \$ 472,056 \$ - 10/1/2022 Novato Unified Marin Lynwood Elementary 57/65417-00-024 05/23/19 \$ 1,184,380 \$ - 10/1/2022	El Tejon Unified	Kern	El Tejon Elementary	57/75168-00-003		\$		\$ 129,498	
Downey Unified Los Angeles Lewis (Ed C) Elementary 57/64451-00-036 05/23/19 \$ 1,209,734 \$ - 10/1/2022 Novato Unified Marin Loma Verde Elementary 57/65417-00-023 05/23/19 \$ 472,056 \$ - 10/1/2022 Novato Unified Marin Lynwood Elementary 57/65417-00-024 05/23/19 \$ 1,184,380 \$ - 10/1/2022	Island Union Elementary	Kings	Island Elementary	57/63933-00-002	05/23/19	\$	252,264	\$ 168,176	10/1/2022
Novato Unified Marin Loma Verde Elementary 57/65417-00-023 05/23/19 \$ 472,056 \$ - 10/1/2022 Novato Unified Marin Lynwood Elementary 57/65417-00-024 05/23/19 \$ 1,184,380 \$ - 10/1/2022	Downey Unified	Los Angeles	Lewis (Ed C) Elementary	57/64451-00-036		\$		\$ -	10/1/2022
Novato Unified Marin Lynwood Elementary 57/65417-00-024 05/23/19 \$ 1,184,380 \$ - 10/1/2022				57/65417-00-023				·	10/1/2022
	Novato Unified	Marin	Lynwood Elementary	57/65417-00-024			1,184,380	\$ -	
Folsom-Cordova Unified Sacramento Folsom Hills Elementary 57/67330-00-008 05/23/19 \$ 3,060,565 \$ - 10/1/2022	Folsom-Cordova Unified	Sacramento	Folsom Hills Elementary	57/67330-00-008	05/23/19				10/1/2022

Modernization School Facilities Program
- Workload as of January 31, 2023 -

		- Workload as or garran	Application	OPSC Date	Estimated State	Financial	Notification
District	County	Site Name	Number	Received	Grant (a)***	Hardship (b)	Occurred**
Greenfield Union Elementary	Monterey	Vista Verde Middle	57/66035-00-004	05/31/19	\$ 174,974	\$ 116,649	10/1/2022
Greenfield Union Elementary	Monterey	Mary Chapa Academy	57/66035-00-005	05/31/19	\$ 342,363		10/1/2022
Greenfield Union Elementary	Monterey	Oak Avenue Elementary	57/66035-00-006	05/31/19	\$ 235,195		10/1/2022
Capistrano Unified	Orange	Aliso Niguel High	57/66464-00-025	05/31/19	\$ 2,455,487		10/1/2022
Santa Ynez Valley Union High	Santa Barbara	Santa Ynez Valley Union High	57/69328-00-003	05/31/19	\$ 1,583,921		10/1/2022
Tustin Unified	Orange	C C Lambert Elementary	57/73643-00-023	05/31/19	\$ 563,209		10/1/2022
Tustin Unified	Orange	C E Utt Middle	57/73643-00-024	05/31/19	\$ 1,823,626		10/1/2022
Tustin Unified	Orange	Robert Heideman Elementary	57/73643-00-025	05/31/19	\$ 921,615		10/1/2022
Tustin Unified	Orange	Tustin High	57/73643-00-026	05/31/19	\$ 2,301,359	\$ -	10/1/2022
Tustin Unified	Orange	Tustin High	57/73643-00-027	05/31/19	\$ 2,301,359	\$ -	10/1/2022
Manhattan Beach Unified	Los Angeles	Pacific Elementary	57/75333-00-008	05/31/19	\$ 2,064,634		10/1/2022
Manhattan Beach Unified	Los Angeles	Mira Costa High	57/75333-00-009	05/31/19	\$ 1,769,028	\$ -	10/1/2022
Placer Union High	Placer	Colfax High	57/66894-00-013	06/04/19	\$ 1,471,979	\$ -	10/1/2022
Placer Union High	Placer	Placer High	57/66894-00-014	06/04/19	\$ 3,804,717	\$ -	10/1/2022
Freshwater Elementary	Humboldt	Freshwater Elementary	57/62828-00-002	06/05/19	\$ 415,960		10/1/2022
San Jose Unified	Santa Clara	Willow Glen Elementary	57/69666-00-049	06/05/19	\$ 1,651,049		10/1/2022
Irvine Unified	Orange	Lakeside Middle	57/73650-00-034	06/06/19	\$ 435,346		10/1/2022
Irvine Unified	Orange	Bonita Canyon Elementary	57/73650-00-035	06/06/19	\$ 152,715	\$ -	10/1/2022
Irvine Unified	Orange	Greentree Elementary	57/73650-00-036	06/06/19	\$ 249,055	\$ -	10/1/2022
John Swett Unified	Contra Costa	John Swett High	57/61697-00-004	06/11/19	\$ 3,398,076	\$ -	10/1/2022
Newport-Mesa Unified	Orange	Harbor View Elementary	57/66597-00-047	06/12/19	\$ 2,603,395	\$ -	10/1/2022
Newport-Mesa Unified	Orange	Maude B Davis Elementary	57/66597-00-048	06/12/19	\$ 1,087,192	\$ -	10/1/2022
Santa Barbara Unified	Santa Barbara	Washington Elementary	57/76786-00-013	06/12/19	\$ 760,269	\$ -	10/1/2022
Santa Barbara Unified	Santa Barbara	Cleveland Elementary	57/76786-00-014	06/12/19	\$ 860,420	\$ -	10/1/2022
San Joaquin County Office of Education	San Joaquin	John J McFall Elementary	57/10397-00-005	06/13/19	\$ 496,086	\$ 330,724	10/1/2022
Yuba County Office of Education	Yuba	Virginia School	57/10587-00-006	06/13/19	\$ 282,975	\$ 188,650	10/1/2022
Whittier City Elementary	Los Angeles	Orange Grove Elementary	57/65110-00-016	06/13/19	\$ 1,689,998		10/1/2022
Norris Elementary	Kern	Olive Drive Elementary	57/63693-00-002	06/14/19	\$ 2,343,802	\$ -	10/1/2022
San Francisco Unified	San Francisco	Washington (George) High	57/68478-63-006	06/14/19	\$ 16,508,360	\$ -	10/1/2022
Piedmont City Unified	Alameda	Piedmont High	57/61275-00-006	06/18/19	\$ 2,058,582	\$ -	10/1/2022
San Jose Unified	Santa Clara	Peter Burnett Middle	57/69666-00-050	06/18/19	\$ 1,177,524		10/1/2022
San Jose Unified	Santa Clara	Willow Glen Middle	57/69666-00-051	06/18/19	\$ 1,256,733	\$ -	10/1/2022
Elk Grove Unified	Sacramento	Sheldon High	57/67314-00-035	06/19/19	\$ 3,424,572	\$ -	10/1/2022
Newport-Mesa Unified	Orange	Estancia High	57/66597-00-049	06/21/19	\$ 2,220,906		10/1/2022
Newport-Mesa Unified	Orange	Heinz Kaiser Elementary	57/66597-00-050	06/21/19	\$ 1,742,838	\$ -	10/1/2022
Tustin Unified	Orange	Foothill High	57/73643-00-028	06/24/19	\$ 1,730,669	\$ -	10/1/2022
Yuba County Office of Education	Yuba	Anna Bell Karr	57/10587-00-002	06/25/19	\$ 195,789	\$ 130,526	10/1/2022
San Ramon Valley Unified	Contra Costa	Twin Creeks Elementary	57/61804-00-043	06/25/19	\$ 716,811	\$ -	10/1/2022
Kings Canyon Joint Unified	Fresno	Great Western Elementary	57/62265-00-027	06/25/19	\$ 2,240,181	\$ -	10/1/2022
Whittier City Elementary	Los Angeles	Lou Henry Hoover Elementary	57/65110-00-017	06/26/19	\$ 2,910,388	\$ -	10/1/2022
San Marcos Unified	San Diego	Alvin M Dunn Elementary	57/73791-00-010	06/26/19	\$ 1,013,632	\$ -	10/1/2022
Garden Grove Unified	Orange	Faylane Elementary	57/66522-00-097	06/27/19	\$ 337,455	\$ -	10/1/2022
Garden Grove Unified	Orange	Riverdale Elementary	57/66522-00-098	06/27/19	\$ 715,239		10/1/2022
Garden Grove Unified	Orange	Parkview Elementary	57/66522-00-099	06/27/19	\$ 535,442		10/1/2022
Garden Grove Unified	Orange	R F Hazard Elementary	57/66522-00-100	06/27/19	\$ 138,941	\$ -	10/1/2022
Garden Grove Unified	Orange	Donald S Jordan Intermediate	57/66522-00-101	06/27/19	\$ 257,453		10/1/2022
Monterey Peninsula Unified	Monterey	Monterey High	57/66092-00-032	06/28/19	\$ 1,847,583		10/1/2022

Modernization School Facilities Program
- Workload as of January 31, 2023 -

	Application OPSC Date		Estimated State	Financial	Notification		
District	County	Site Name	Number	Received	Grant (a)***	Hardship (b)	Occurred**
Eureka City Schools	Humboldt	Lincoln Elementary	57/75515-00-012	06/28/19	\$ 2,151,390	\$ -	10/1/2022
San Francisco Unified	San Francisco	Lafayette Elementary	57/68478-00-062	07/01/19	\$ 1,746,645	\$ -	10/1/2022
San Ramon Valley Unified	Contra Costa	Sycamore Valley Elementary	57/61804-00-044	07/02/19	\$ 3,098,753	\$ -	10/1/2022
Davis Joint Unified	Yolo	Ralph Waldo Emerson Junior High	57/72678-00-019	07/03/19	\$ 1,957,608	\$ -	10/1/2022
Santa Barbara Unified	Santa Barbara	Santa Barbara Junior High	57/76786-00-015	07/03/19	\$ 5,836,750	\$ -	10/1/2022
Moreno Valley Unified	Riverside	Serrano Elementary	57/67124-00-017	07/11/19	\$ 3,284,803	\$ 2,189,869	11/2/2022
Moreno Valley Unified	Riverside	Hidden Springs Elementary	57/67124-00-018	07/11/19	\$ 1,277,989	\$ 851,993	11/2/2022
Moreno Valley Unified	Riverside	Hendrick Ranch Elementary	57/67124-00-019	07/11/19	\$ 1,818,818	\$ 1,212,545	11/2/2022
Moreno Valley Unified	Riverside	Cloverdale Elementary	57/67124-00-020	07/11/19	\$ 3,815,272	\$ 2,543,515	11/2/2022
Moreno Valley Unified	Riverside	Bear Valley Elementary	57/67124-00-021	07/11/19	\$ 4,476,071	\$ 2,984,047	11/2/2022
Moreno Valley Unified	Riverside	Mountain View Middle	57/67124-00-022	07/11/19	\$ 6,770,235	\$ 4,513,490	11/2/2022
Moreno Valley Unified	Riverside	Honey Hollow Elementary	57/67124-00-023	07/11/19	\$ 3,141,216	\$ 2,094,144	11/2/2022
Moreno Valley Unified	Riverside	Ridge Crest Elementary	57/67124-00-024	07/11/19	\$ 2,695,299	\$ 1,796,866	11/2/2022
Yuba County Office of Education	Yuba	Virginia School	57/10587-00-005	07/19/19	\$ 843,714	\$ 562,476	11/2/2022
Placer Union High	Placer	Del Oro High	57/66894-00-015	07/19/19	\$ 3,939,831	\$ -	11/2/2022
Azusa Unified	Los Angeles	Charles H Lee Elementary	57/64279-00-026	07/22/19	\$ 2,799,664	\$ -	11/2/2022
Azusa Unified	Los Angeles	Gladstone High	57/64279-00-027	07/22/19	\$ 867,640	\$ -	11/2/2022
Galt Joint Union Elementary	Sacramento	Vernon E Greer Elementary	57/67348-00-004	07/22/19	\$ 2,249,078	\$ -	11/2/2022
Washington Unified	Yolo	Elkhorn Village Elementary	57/72694-00-018	07/23/19	\$ 1,425,135	\$ -	11/2/2022
San Jose Unified	Santa Clara	Leland High	57/69666-00-052	07/26/19	\$ 2,172,167	\$ -	11/2/2022
Montague Elementary	Siskiyou	Montague Elementary	57/70417-00-002	07/26/19	\$ 1,221,836	\$ 814,557	11/2/2022
Tulare County Office of Education	Tulare	LB Hill Learning Cntr	57/10546-00-007	08/02/19	\$ 1,360,110	\$ 906,740	11/2/2022
Fremont Unified	Alameda	John M Horner Junior High	57/61176-00-055	08/02/19	\$ 3,154,754	\$ -	11/2/2022
San Francisco Unified	San Francisco	Milk (Harvey) Civil Rights Elementary	57/68478-27-002	08/05/19	\$ 1,059,695		11/2/2022
Novato Unified	Marin	San Marin High	57/65417-00-025	08/07/19	\$ 756,041	\$ -	11/2/2022
Redwood City Elementary	San Mateo	John F Kennedy Middle	57/69005-00-007	08/08/19	\$ 3,277,173		11/2/2022
Los Angeles Unified	Los Angeles	Audubon Middle	57/64733-00-724	08/09/19	\$ 2,245,921		11/2/2022
Los Angeles Unified	Los Angeles	Tenth Street Elementary	57/64733-00-725	08/09/19	\$ 2,319,140		11/2/2022
Roseville Joint Union High	Placer	Granite Bay High	57/66928-00-006	08/09/19	\$ 2,784,623		11/2/2022
Roseville Joint Union High	Placer	Oakmont High	57/66928-00-007	08/09/19	\$ 3,192,270		11/2/2022
Monson-Sultana Joint Union Elementary	Tulare	Monson-Sultana Elementary	57/72009-00-003	08/09/19	\$ 905,713		11/2/2022
Culver City Unified	Los Angeles	La Ballona Elementary	57/64444-00-017	08/12/19	\$ 448,287	\$ -	11/2/2022
Novato Unified	Marin	Novato High	57/65417-00-026	08/12/19	\$ 1,432,028		11/2/2022
Corona-Norco Unified	Riverside	Norco Intermediate	57/67033-00-022	08/12/19	\$ 812,816		11/2/2022
Stockton Unified	San Joaquin	Cleveland Elementary	57/68676-00-042	08/12/19	\$ 3,874,216		11/2/2022
Moreno Valley Unified	Riverside	Canyon Springs High	57/67124-00-025	08/13/19	\$ 15,244,687	\$ -	11/2/2022
Orange Unified	Orange	Canyon High	57/66621-00-058	08/14/19	\$ 7,032,986		11/2/2022
Kern High	Kern	Bakersfield High	57/63529-00-012	08/16/19	\$ 13,705,939		12/1/2022
Tahoe-Truckee Unified	Placer	Sierra Expeditionary Learning	57/66944-00-020	08/16/19	\$ 1,146,384		12/1/2022
Los Angeles Unified	Los Angeles	Sixty-Eight Street Elementary	57/64733-00-726	08/19/19	\$ 1,690,286		12/1/2022
Whittier City Elementary	Los Angeles	Mill Elementary	57/65110-00-018	08/19/19	\$ 1,393,200		12/1/2022
Grass Valley Elementary	Nevada	Grass Valley Charter	57/66332-00-003	08/19/19	\$ 2,556,209		12/1/2022
Grass Valley Elementary	Nevada	Margaret G Scotten Elementary	57/66332-00-004	08/19/19	\$ 2,476,211		12/1/2022
Los Nietos	Los Angeles	Aeolian Elementary	57/64758-00-006	08/23/19	\$ 2,812,991	\$ -	12/1/2022
Elk Grove Unified	Sacramento	Joseph Kerr Middle	57/67314-00-036	08/23/19	\$ 2,188,989		12/1/2022
Lucia Mar Unified	San Luis Obispo	Oceano Elementary	57/68759-00-017	08/26/19	\$ 1,690,526		12/1/2022
Lucia Mar Unified	San Luis Obispo	Mesa Middle	57/68759-00-018	08/26/19	\$ 2,934,810	\$ -	12/1/2022

SFP APPLICATIONS Modernization School Facilities Program - Workload as of January 31, 2023 -

		- Workload as or barraary	Application	I OPSC Date	Estimated State	Financial	Notification
District	County	Site Name	Number	Received	Grant (a)***	Hardship (b)	Occurred**
Moraga Elementary	Contra Costa	Camino Pablo Elementary	57/61747-00-004	08/26/19	\$ 701,440	. , ,	12/2/2022
Le Grand Union	Merced	Le Grand Elementary	57/65722-00-002	08/26/19	\$ 302,660		12/2/2022
Colusa Unified	Colusa	Burchfield Primary	57/61598-00-001	08/28/19	\$ 1,147,073		12/1/2022
Colusa Unified	Colusa	Colusa High	57/61598-00-002	08/28/19	\$ 1,178,921		12/1/2022
Colusa Unified	Colusa	Egling Middle	57/61598-00-003	08/28/19	\$ 1,413,093		12/1/2022
Saddleback Valley Unified	Orange	Rancho Santa Margarita	57/73635-00-042	08/29/19	\$ 6,019,974		12/1/2022
Desert Sands Unified	Riverside	Indio Middle	57/67058-00-020	08/29/19	\$ 4,500,965		12/1/2022
Riverside Unified	Riverside	Magnolia Elementary	57/67215-00-042	08/29/19	\$ 670,308		12/2/2022
Riverside Unified	Riverside	Fremont Elementary	57/67215-00-043	08/29/19	\$ 1,494,294		12/1/2022
Azusa Unified	Los Angeles	Murray Elementary	57/64279-00-028	08/30/19	\$ 1,372,382		12/2/2022
San Francisco Unified	San Francisco	Garfield Elementary	57/68478-79-005	08/30/19	\$ 1,805,257		12/2/2022
Kern Union High	Kern	North High	57/63529-00-013	09/03/19	\$ 4,559,315		12/1/2022
Chicago Park Elementary	Nevada	Chicago Park Elementary	57/66316-00-004	09/04/19	\$ 242,080		12/1/2022
Chicago Park Elementary	Nevada	Chicago Park Community Charter	57/66316-00-005	09/04/19	\$ 439,813		12/1/2022
Bennett Valley Union Elementary	Sonoma	Yulupa Elementary	57/70623-00-007	09/12/19	\$ 264,042		12/1/2022
Hanford Elementary	Kings	Lincoln Elementary	57/63917-00-007	09/13/19	\$ 2,683,314		12/1/2022
Hanford Elementary	Kings	George Washington	57/63917-00-008	09/13/19	\$ 2,476,072		12/1/2022
Desert Sands Unified	Riverside	Kennedy Elementary	57/67058-00-021	09/16/19	\$ 402,918		12/1/2022
Newport-Mesa Unified	Orange	Wilson Elementary	57/66597-00-051	09/17/19	\$ 1,802,983	\$ -	12/2/2022
San Jose Unified	Santa Clara	Willow Glen High	57/69666-00-053	09/17/19	\$ 2,212,543		12/1/2022
San Jose Unified	Santa Clara	Lincoln High	57/69666-00-054	09/17/19	\$ 2,538,379		12/1/2022
Moreno Valley Unified	Riverside	Vista Heights	57/67124-00-026	09/19/19	\$ 6,163,856		12/2/2022
Riverside Unified	Riverside	Adams Elementary	57/67215-00-044	09/19/19	\$ 1,012,227		12/1/2022
Panama-Buena Vista Union	Kern	Panama Elementary	57/63362-00-006	09/26/19	\$ 3,301,060		1/4/2023
Saugus Union Elementary	Los Angeles	Plum Canyon Elementary	57/64998-00-010	09/26/19	\$ 1,233,580		1/4/2023
Etiwanda Elementary	San Bernardino	Windrows Elementary	57/67702-00-003	09/26/19	\$ 3,255,348		1/4/2023
Walnut Valley Unified	Los Angeles	Diamond Bar High	57/73460-00-013	09/30/19	\$ 13,519,632		1/4/2023
Center Joint Unified	Sacramento	Oak Hill Elementary	57/73973-00-006	09/30/19	\$ 3,641,528		1/4/2023
Garden Grove Unified	Orange	Genevieve M Crosby Elementary	57/66522-00-095	10/05/19	\$ 887,314		1/4/2023
Moreno Valley Unified	Riverside	Badger Springs Middle	57/67124-00-027	10/08/19	\$ 5,234,589		1/4/2023
Alta Vista Elementary	Tulare	Alta Vista Elementary	57/71811-00-003	10/08/19	\$ 1,656,832	\$ 1,104,555	1/4/2023
Rockford Elementary	Tulare	Rockford Elementary	57/72090-00-002	10/08/19	\$ 442,844	\$ -	1/4/2023
Wheatland Union High	Yuba	Wheatland Union High	57/72769-00-002	10/09/19	\$ 3,786,222		1/4/2023
Monterey Peninsula Unified	Monterey	George C Marshall Elementary	57/66092-00-033	10/11/19	\$ 691,138	\$ -	1/4/2023
Monterey Peninsula Unified	Monterey	Highland Elementary	57/66092-00-034	10/11/19	\$ 550,516	\$ -	1/4/2023
Monterey Peninsula Unified	Monterey	Monte Vista Elementary	57/66092-00-035	10/11/19	\$ 2,092,964	\$ -	1/4/2023
Monterey Peninsula Unified	Monterey	Marina Vista Elementary	57/66092-00-036	10/14/19	\$ 754,887	\$ -	1/4/2023
Garden Grove Unified	Orange	Excelsior Elementary	57/66522-00-094	10/15/19	\$ 422,067	\$ -	1/4/2023
Garden Grove Unified	Orange	Alamitos Intermediate	57/66522-00-096	10/15/19	\$ 319,123	\$ -	1/4/2023
Sacramento City Unified	Sacramento	American Legion High (Continuation)	57/67439-00-077	10/17/19	\$ 376,386	\$ -	1/4/2023
Sacramento City Unified	Sacramento	West Campus	57/67439-00-078	10/17/19	\$ 540,268	\$ -	1/4/2023
Washington Unified	Yolo	Washington Middle College High	57/72694-00-019	10/17/19	\$ 1,243,180	\$ -	1/4/2023
Visalia Unified	Tulare	Golden West High	57/72256-00-031	10/18/19	\$ 11,715,960	\$ -	1/4/2023
Whittier City Elementary	Los Angeles	Daniel Phelan Elementary	57/65110-00-019	10/23/19	\$ 1,769,640		1/4/2023
Whittier City Elementary	Los Angeles	Lydia Jackson Elementary	57/65110-00-020	10/23/19	\$ 1,434,996		1/4/2023
Whittier City Elementary	Los Angeles	West Whittier Elementary	57/65110-00-021	10/23/19	\$ 5,566,584		1/4/2023
Elk Grove Unified	Sacramento	Foulks Ranch Elementary	57/67314-00-037	10/24/19	\$ 2,043,360		1/4/2023

SFP APPLICATIONS Modernization School Facilities Program - Workload as of January 31, 2023 -

			Application	OPSC Date	Estimated State Financial		Notification
District	County	Site Name	Number	Received	Grant (a)***	Hardship (b)	Occurred**
Monterey Peninsula Unified	Monterey	La Mesa Elementary	57/66092-00-037	10/25/19	\$ 260,145	\$ -	1/4/2023
Monterey Peninsula Unified	Monterey	Foothill Elementary	57/66092-00-038	10/25/19	\$ 666,640		1/4/2023
Redwood City Elementary	San Mateo	Orion Alternative	57/69005-00-008	10/25/19	\$ 550,482		1/4/2023
North Cow Creek Elementary	Shasta	North Cow Creek Elementary	57/70078-00-001	10/25/19	\$ 252,263		1/4/2023
Palmdale Elementary	Los Angeles	Dos Caminos Elementary	57/64857-00-002	10/30/19	\$ 906,607	\$ -	1/4/2023
Glendale Unified	Los Angeles	College View	57/64568-00-049	10/31/19	\$ 1,313,607		1/4/2023
Mission Union Elementary	Monterey	Mission Elementary	57/66084-00-003	10/31/19	\$ 334,060	\$ 222,707	1/4/2023
Corcoran Joint Unified	Kings	John Muir Middle	57/63891-00-014	11/08/19	\$ 1,888,499	\$ -	1/4/2023
Corcoran Joint Unified	Kings	Mark Twain Elementary	57/63891-00-015	11/08/19	\$ 1,668,660	\$ -	1/4/2023
Riverside Unified	Riverside	University Heights Middle	57/67215-00-045	11/14/19	\$ 418,281	\$ -	1/4/2023
Sylvan Union Elementary	Stanislaus	Elizabeth Ustach Middle	57/71290-00-011	11/18/19	\$ 5,174,338	\$ -	1/4/2023
Plaza Elementary	Glenn	Plaza Elementary	57/62638-00-001	11/19/19	\$ 1,022,988	\$ 681,992	1/4/2023
Hanford Elementary	Kings	Lee Richmond Elementary	57/63917-00-009	11/19/19	\$ 1,533,537	\$ -	1/4/2023
Hesperia Unified	San Bernardino	Joshua Circle Elementary	57/75044-00-001	11/19/19	\$ 2,061,850	\$ -	1/4/2023
Hesperia Unified	San Bernardino	Sultana High	57/75044-00-002	11/19/19	\$ 2,040,420		1/4/2023
Whittier City Elementary	Los Angeles	Christian Sorensen Elementary	57/65110-00-022	11/20/19	\$ 3,126,055	\$ -	1/4/2023
Centralia Elementary	Orange	San Marino Elementary	57/66472-00-015	11/21/19	\$ 532,907		1/4/2023
Oak Park Unified	Ventura	Brookside Elementary	57/73874-00-004	11/21/19	\$ 2,943,843	\$ -	1/4/2023
Hanford Elementary	Kings	Roosevelt Elementary	57/63917-00-010	11/25/19	\$ 1,205,134	\$ -	1/6/2023
Burton Elementary	Tulare	Oak Grove Elementary	57/71837-00-005	11/25/19	\$ 2,939,952	\$ -	1/6/2023
Burton Elementary	Tulare	Burton Elementary	57/71837-00-006	11/25/19	\$ 1,776,355	\$ -	1/6/2023
Burton Elementary	Tulare	Jim Maples Academy	57/71837-00-007	11/25/19	\$ 2,122,800	\$ -	1/6/2023
Santa Paula Unified	Ventura	Barbara Webster Elementary	57/76828-00-005	11/25/19	\$ 1,791,587	\$ -	1/6/2023
Waterford Unified	Stanislaus	Richard M Moon Primary	57/75572-00-001	11/26/19	\$ 408,014	\$ 272,009	1/6/2023
Waterford Unified	Stanislaus	Lucille Whitehead Intermediate	57/75572-00-002	11/26/19	\$ 95,434		1/6/2023
Waterford Unified	Stanislaus	Waterford Junior High	57/75572-00-003	11/26/19	\$ 230,927	\$ 153,951	1/6/2023
Waterford Unified	Stanislaus	Sentinel High	57/75572-00-004	11/26/19	\$ 16,399		1/6/2023
Moraga Elementary	Contra Costa	Donald L Rheem Elementary	57/61747-00-005	12/02/19	\$ 2,671,694		1/6/2023
Morongo Unified	San Bernardino	Yucca Valley High	57/67777-00-009	12/02/19	\$ 1,384,070	\$ -	1/6/2023
Mountain View-Los Altos Union High	Santa Clara	Mountain View High	57/69609-00-005	12/02/19	\$ 3,835,811	\$ -	1/6/2023
Los Alamitos Unified	Orange	Rossmoor Elementary	57/73924-00-015	12/04/19	\$ 626,198		1/6/2023
Los Nietos	Los Angeles	Ada S Nelson Elementary	57/64758-00-007	12/06/19	\$ 2,021,740		1/6/2023
Whittier City Elementary	Los Angeles	Katherine Edwards Middle	57/65110-00-023	12/18/19	\$ 6,543,024		1/6/2023
Riverside Unified	Riverside	Alcott Elementary	57/67215-00-046	12/19/19	\$ 1,013,094	\$ -	1/6/2023
Los Angeles Unified	Los Angeles	Ninety-Third Street Elementary	57/64733-00-727	12/20/19	\$ 900,630	•	1/6/2023
Los Angeles Unified	Los Angeles	Foshay Learning Center	57/64733-00-728	12/20/19	\$ 4,012,461	\$ -	1/6/2023
Los Angeles Unified	Los Angeles	Venice Senior High	57/64733-00-729	12/20/19	\$ 7,478,560	\$ -	1/6/2023
San Rafael City High	Marin	San Rafael High	57/65466-00-007	12/20/19	\$ 986,446	\$ -	1/6/2023
Monterey Peninsula Unified	Monterey	Seaside Middle	57/66092-00-039	12/20/19	\$ 2,011,747		1/6/2023
Riverside Unified	Riverside	Longfellow Elementary	57/67215-00-047	12/26/19	\$ 1,356,938		1/6/2023
Rosemead Elementary	Los Angeles	Muscatel Middle	57/64931-00-015	01/06/20	\$ 4,030,939	\$ -	1/6/2023
Little Lake City Elementary	Los Angeles	Lakeside Middle	57/64717-00-010	01/13/20	\$ 4,543,695		1/6/2023
Corona-Norco Unified	Riverside	Jefferson Elementary	57/67033-00-023	01/15/20	\$ 2,544,857		1/6/2023
Center Joint Unified	Sacramento	Center High	57/73973-00-007	01/16/20	\$ 8,971,020		1/6/2023
Woodlake Unified	Tulare	Woodlake Valley Middle	57/76794-00-003	01/16/20	\$ 1,735,245		1/6/2023
Calexico Unified	Imperial	Calexico High	57/63099-00-005	01/21/20	\$ 18,119,529		1/6/2023
Redwood City Elementary	San Mateo	Hawes Elementary	57/69005-00-009	01/21/20	\$ 491,590	-	1/6/2023

Modernization School Facilities Program - Workload as of January 31, 2023 -

			Application	OPSC Date	Estimated State	Financial	Notification
District	County	Site Name	Number	Received	Grant (a)***	Hardship (b)	Occurred**
Los Nietos	Los Angeles	Los Nietos Middle	57/64758-00-008	01/24/20	\$ 569,446	\$ -	1/6/2023
Rosemead Elementary	Los Angeles	Muscatel Middle	57/64931-00-016	01/24/20	\$ 1,904,011	\$ -	1/6/2023
Oak Park Unified	Ventura	Medea Creek Middle	57/73874-00-005	01/24/20	\$ 5,746,358	\$ -	1/6/2023
Temecula Valley Unified	Riverside	James L Day Middle	57/75192-00-016	02/15/19	\$ 3,086,295	\$ -	1/6/2023
Monterey County Office of Education	Monterey	Bard Blades (TMR)	57/10272-00-002	01/27/20	\$ 814,737	\$ -	1/6/2023
San Lorenzo Unified	Alameda	Colonial Acres Elementary	57/61309-00-018	01/27/20	\$ 1,022,207	\$ -	1/6/2023
Los Angeles Unified	Los Angeles	Susan Miller Dorsey Senior High	57/64733-00-730	01/28/20	\$ 872,225	\$ -	1/6/2023
Anaheim Union High	Orange	Western High	57/66431-00-025	01/28/20	\$ 2,579,977	\$ -	1/6/2023
East Side Union High	Santa Clara	William C Overfelt High	57/69427-00-039	01/28/20	\$ 246,855		1/6/2023
Whittier City Elementary	Los Angeles	Longfellow Elementary	57/65110-00-024	01/29/20	\$ 3,420,166	\$ -	1/6/2023
Tulare City	Tulare	Roosevelt Elementary	57/72231-00-011	01/29/20	\$ 2,470,914	\$ -	1/6/2023
Central Union High	Imperial	Southwest High	57/63115-00-006	01/31/20	\$ 1,349,208	\$ -	1/6/2023
Las Virgenes Unified	Los Angeles	White Oak Elementary	57/64683-00-011	02/03/20	\$ 1,351,367	\$ -	
Garden Grove Unified	Orange	Morningside Elementary	57/66522-00-102	02/04/20	\$ 273,783	\$ -	
Walnut Valley Unified	Los Angeles	South Pointe Middle	57/73460-00-014	02/04/20	\$ 950,894		
Los Alamitos Unified	Orange	Jack L Weaver Elementary	57/73924-00-016	02/04/20	\$ 355,161	\$ -	
Castro Valley Unified	Alameda	Creekside Middle	57/61150-00-029	02/05/20	\$ 1,165,308		
Long Beach Unified	Los Angeles	Alvarado Elementary	57/64725-00-037	02/06/20	\$ 2,002,889	\$ -	
Long Beach Unified	Los Angeles	Bixby Elementary	57/64725-00-038	02/06/20	\$ 2,585,231	\$ -	
Greenfield Union	Kern	Planz Elementary	57/63503-00-004	02/07/20	\$ 228,942	\$ 152,628	
Greenfield Union	Kern	Plantation Elementary	57/63503-00-005	02/07/20	\$ 172,273		
Greenfield Union	Kern	Leon H Ollivier Middle	57/63503-00-006	02/07/20	\$ 899,293	\$ 599,529	
Greenfield Union	Kern	Raffaello Palla Elementary	57/63503-00-007	02/07/20	\$ 698,160	\$ 465,440	
Greenfield Union	Kern	McKee Middle	57/63503-00-008	02/07/20	\$ 655,251	\$ 436,834	
Greenfield Union	Kern	W A Kendrick Elementary	57/63503-00-009	02/07/20	\$ 615,801	\$ 410,534	
Greenfield Union	Kern	Greenfield Middle	57/63503-00-010	02/07/20	\$ 234,649	\$ 156,433	
Greenfield Union	Kern	Fairview Elementary	57/63503-00-011	02/07/20	\$ 423,162	\$ 282,108	
Long Beach Unified	Los Angeles	Muir Elementary	57/64725-00-039	02/07/20	\$ 7,924,918	\$ -	
Centralia Elementary	Orange	Los Coyotes Elementary	57/66472-00-016	02/07/20	\$ 125,931		
Fountain Valley Elementary	Orange	Tamura (Hisamatsu) Elementary	57/66498-00-018	02/10/20	\$ 1,476,090		
Fountain Valley Elementary	Orange	Newland (William T) Elementary	57/66498-00-019	02/10/20	\$ 2,318,769	\$ -	
Del Norte County Unified	Del Norte	Mary Peacock Elementary	57/61820-00-015	02/11/20	\$ 1,883,811	\$ 1,255,874	
Del Norte County Unified	Del Norte	Bess Maxwell Elementary	57/61820-00-016	02/11/20	\$ 1,423,794	\$ 949,196	
Del Norte County Unified	Del Norte	Pine Grove Elementary	57/61820-00-017	02/11/20	\$ 1,153,663	\$ 769,109	
Garden Grove Unified	Orange	Newhope Elementary	57/66522-00-103	02/11/20	\$ 432,606	\$ -	
Los Angeles Unified	Los Angeles	Venice Senior High	58/64733-00-005*	03/23/21	\$ 1,059,058	\$ -	
Los Angeles Unified	Los Angeles	Crenshaw Senior High	58/64733-00-006*	01/31/22	\$ 894,491	\$ -	
Fremont Union High	Santa Clara	Homestead High	58/69468-00-002*	12/21/22	\$ 6,771,160		
Anderson Union High	Shasta	Anderson High	58/69856-00-001	01/27/23	\$ 636,531		
Durham Unified	Butte	Durham High	58/61432-00-001	01/30/23	\$ 191,070		
<u> </u>		<u> </u>	•		\$ 611,122,235	\$ 50,595,744	
				!		\$ 661,717,979	1

MODERNIZATION FUNDING SUBTOTALS	\$ 601,569,925	\$ 50,595,744
MODERNIZATION FACILITY HARDSHIP - NON SEISMIC	\$ 827,601	\$ -
TOTAL MODERNIZATION FUNDING		\$ 652,993,270
MODERNIZATION FACILITY HARDSHIP - SEISMIC	\$ 8,724,709	\$ -

SFP APPLICATIONS Modernization School Facilities Program - Workload as of January 31, 2023 -

			Application	OPSC Date	Estimated State	Financial	Notification
District	County	Site Name	Number	Received	Grant (a)***	Hardship (b)	Occurred**

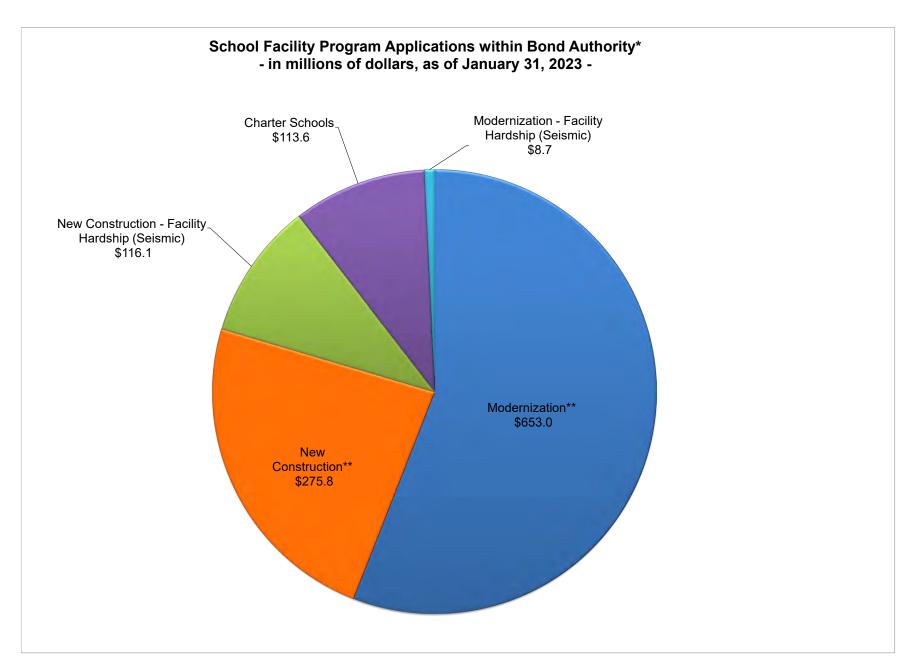
- (a) Represents estimated 60% state share of project including excessive cost grants. Sesimic Mitigation Program projects represents the estimated 50% state share of project. Amounts shown have not been reviewed by OPSC for compliance with all School Facility Program requirements.
- (b) Represents estimated financial hardship. Amounts shown have not been reviewed by OPSC for compliance with all School Facility Program requirements.

^{*}Facility Hardship project requesting Seismic Mitigation Program funding.

^{**}School districts have been notified that the Office of Public School Construction will begin processing the district's application in the near future.

CHARTER APPLICATIONS Submitted Applications for Preliminary Apportionment (Forms SAB 50-09) - as of January 31, 2023 -

Туре	County	District	Charter School	Application Number	Received Date	ı	nated Reserved Preliminary poortionment
New Construction	Los Angeles	Los Angeles Unified	Magnolia Science Academy 1	54/64733-39-001	05/02/22	\$	21,245,388.00
New Construction	Shasta	Shasta Union High	California Heritage YouthBuild Academy	54/70136-02-001	05/02/22	\$	39,064,667.64
New Construction	Placer	Rocklin Unified	MMCA Expansion	54/75085-00-003	05/03/22	\$	10,449,266.00
New Construction	Humboldt	Northern Humboldt Union High	Laurel Tree - 9-12	54/62687-00-001	05/29/22	\$	2,533,982.00
New Construction	Humboldt	McKinleyville Union Elementary	Laurel Tree Charter - TK-8	54/62950-00-001	05/29/22	\$	5,066,501.00
New Construction	Sacramento	Natomas Unified	Natomas Charter School	54/75283-00-011	06/01/22	\$	5,608,960.00
Rehabilitation	San Diego	Grossmont Union High	LCHS Alpine	54/68130-00-002	06/02/22	\$	9,321,157.00
New Construction	Shasta	Shasta Union High	Redding School of the Arts High School	54/70136-01-001	06/02/22	\$	14,101,438.00
New Construction	San Benito	Hollister Elementary	Hollister Prep	54/67470-00-001	06/02/22	\$	15,475,416.00
Rehabilitation	Alameda	Hayward Unified	Impact Academy	54/61192-02-005	06/02/22	\$	18,081,400.00
Rehabilitation	Fresno	Sanger Unified	Sanger Academy Charter School	54/62414-00-001	06/03/22	\$	21,007,350.00
New Construction	Shasta	Columbia Elementary	Redding School of the Arts TK	54/69948-00-001	06/03/22	\$	3,162,962.00
Rehabilitation	Sacramento	Twin Rivers Unified	Community Outreach Academy (6-8) (Rehab)	54/76505-03-001	06/03/22	\$	6,691,560.00
New Construction	Sacramento	Natomas Unified	Natomas Pacific Pathways Preparatory Elementary School	54/75283-00-012	06/03/22	\$	10,197,069.00
Rehabilitation	Sacramento	Natomas Unified	Natomas Pacific Pathways Preparatory Elementary School	54/75283-00-013	06/03/22	\$	2,761,022.00
New Construction	San Diego	San Diego Unified	Kavod Charter School	54/68338-00-014	06/03/22	\$	24,932,694.00
Rehabilitation	San Diego	San Diego Unified	Kavod Charter School	54/68338-00-013	06/03/22	\$	8,209,293.00
New Construction	San Diego	San Diego Unified	Health Sciences	54/68338-00-010	06/03/22	\$	52,457,756.00
Rehabilitation	San Diego	Chula Vista Elementary	Feaster Charter Modernization	54/68023-03-003	06/03/22	\$	20,052,170.00
Rehabilitation	San Diego	Chula Vista Elementary	Mueller Charter Rehab	54/68023-00-003	06/03/22	\$	14,043,278.00
					Total	\$	304,463,330



^{*}The projects on this report only represents completed applications that are awaiting Office of Public School Construction (OPSC) processing and scheduling to the State Allocation Board. It does not reflect the OPSC's complete workload or guarantee the project is within available bond authority.

This list includes future workload that is identified as:

^{**} Includes Facility Hardship Non-Seismic applications.

⁻ Pending reflects workload that has been processed by OPSC but awaiting further information/documentation from the district.

⁻ Reviewing reflects currently being processed by OPSC.

INFORMATION ITEM

SCHOOL FACILITY PROGRAM APPLICATIONS RECEIVED BEYOND BOND AUTHORITY LIST

(as of January 31, 2023)

The applications on this list represent School Facility Program (SFP) New Construction and Modernization projects in date order received that were received on or after February 13, 2020 through January 31, 2023. These applications have been received, but not reviewed, by the Office of Public School Construction (OPSC). This list is presented to the State Allocation Board for acknowledgement, but not approval pursuant to SFP Regulation Section 1859.95.1.

Published monthly in the SAB Agenda.

This report is also on the OPSC Website at: www.dgs.ca.gov/opsc

						Estimated
				50-04 Date	Estimated State	Financial
District	County	Site Name	DSA Number	Received	Grant (a)	Hardship (b)
Fountain Valley Elementary	Orange	Fulton (Harry C) Middle	50/66498-00-002	02/14/20		\$ -
Natomas Unified	Sacramento	Paso Verde	50/75283-00-024	02/18/20	\$ 20,495,845	
Irvine Unified	Orange	Heritage Field K-8	50/73650-00-048	02/20/20		\$ -
Albany City Unified	Alameda	Albany High	50/61127-00-004	02/21/20		\$ -
Martinez Unified	Contra Costa	John Muir Elementary	50/61739-00-004	02/24/20	\$ 4,662,545	
Salinas Union High	Monterey	Dolores Huerta Middle	50/66159-00-007	03/02/20	\$ 21,431,900	
Stockton Unified	San Joaquin	Valentine Peyton Elementary	50/68676-01-004	03/26/20		\$ -
Mendota Unified	Fresno	Mendota Junior High	50/75127-00-005	04/13/20	\$ 1,338,852	·
Mendota Unified	Fresno	Mendota High	50/75127-00-006	04/13/20	. , ,	\$ -
Mendota Unified	Fresno	Mendota High	50/75127-00-007	04/13/20		\$ -
Mendota Unified	Fresno	Mendota High	50/75127-00-008	04/13/20	\$ 74,948	
Humboldt County Office of Education	Humboldt	Glen W Paul School for PH	50/10124-00-002	04/21/20		\$ 251,906
Piedmont City Unified	Alameda	Piedmont High	50/61275-00-004	04/27/20		\$ -
Chico Unified	Butte	Emma Wilson Elementary	50/61424-00-011	06/04/20	\$ 1,249,142	
Anaheim Elementary	Orange	Sunkist Elementary	50/66423-00-011	06/05/20	\$ 1,656,567	
Brentwood Union Elementary	Contra Costa	Edna Hill Middle	50/61655-00-013	06/22/20	\$ 3,049,013	
Western Placer Unified	Placer	Glen Edwards Middle	50/66951-00-013	06/22/20		\$ -
Calexico Unified	Imperial	Calexico High	50/63099-00-004	07/01/20		\$ -
Roseville City Elementary	Placer	WB-60 Elementary	50/66910-00-016	07/03/20		\$ -
Sacramento County Office of Education	Sacramento	Gerber Jr/Sr High	50/10348-00-003	07/13/20		\$ 4,088,732
Tulare City	Tulare	Wilson Elementary	50/72231-00-006	07/17/20		\$ -
Menifee Union Elementary	Riverside	Harvest Hill STEAM Academy	50/67116-00-016	07/29/20	\$ 8,032,135	·
Stockton Unified	San Joaquin	Flora Arca Mata Elementary	50/68676-04-003	07/31/20		\$ -
Clovis Unified	Fresno	Young Elementary	50/62117-00-029	08/05/20	\$ 13,566,990	·
Lucerne Elementary	Lake	Lucerne Elementary	50/64048-00-001	08/06/20		\$ 1,854,086
Kern High	Kern	Vista West Continuation High	50/63529-00-013	08/07/20		\$ -
Menifee Union Elementary	Riverside	Menifee Valley Middle	50/67116-00-017	08/07/20	\$ 13,500,853	·
Kings Canyon Joint Unified	Fresno	Reedley High	50/62265-00-012	08/12/20		\$ -
Sanger Unified	Fresno	Fairmont Elementary	50/62414-00-028	08/17/20		\$ -
Kern High	Kern	Stockdale High	50/63529-00-014	08/20/20	\$ 1,222,217	
Kern High	Kern	Highland High	50/63529-00-015	08/20/20	\$ 1,015,239	
Alameda Unified	Alameda	Encinal Junior/Senior High	50/61119-02-002	08/26/20	\$ 3,465,835	
Banta Elementary	San Joaquin	NextGeneration STEAM Academy	50/68486-00-004	08/27/20	\$ 3,873,152	
Knights Ferry Elementary	Stanislaus	Knights Ferry Elementary	50/71142-00-001	08/28/20		\$ 830,572
Lemoore Union Elementary	Kings	Freedom Elementary	50/63974-00-006	09/11/20	\$ 9,100,949	
Natomas Unified	Sacramento	American Lakes Elementary	50/75283-00-025	09/14/20	\$ 4,100,810	
Jurupa Unified	Riverside	Rubidoux High	50/67090-00-017	09/24/20	\$ 1,912,855	
Kings River-Hardwick Union Elementary	Kings	Kings River-Hardwick Elementary	50/63941-00-002	09/30/20	\$ 8,751,298	
Jacoby Creek Elementary	Humboldt	Jacoby Creek Elementary	50/62893-00-001	10/02/20	\$ 4,311,564	
Escondido Union	San Diego	Orange Glen Elementary	50/68098-00-010	10/02/20	\$ 1,556,375	
Morgan Hill Unified	Santa Clara	Jackson Academy of Music and Math	50/69583-00-004	10/12/20	\$ 3,396,908	
Placentia-Yorba Linda Unified	Orange	Glenview Elementary	50/66647-00-037	10/14/20	\$ 410,469	
Golden Valley Unified	Madera	Stone Creek Elementary	50/75580-00-004	10/16/20	\$ 10,963,665	

						Estimated
				50-04 Date	Estimated State	Financial
District	County	Site Name	DSA Number	Received	Grant (a)	Hardship (b)
South Fork Union	Kern	South Fork Elementary	50/63784-00-002	10/20/20	\$ 195,623	
Garfield Elementary	Humboldt	Garfield Elementary	50/62836-00-004	10/23/20	\$ 187,236	
Imperial Unified	Imperial	Imperial High	50/63164-00-007	10/26/20	\$ 1,701,452	
Sonoma County Office of Education	Sonoma	El Colegio	50/10496-00-057	10/29/20	\$ 915,626	
Temecula Valley Unified	Riverside	STEAM Academy K-8	50/75192-00-040	10/29/20	\$ 8,625,543	
Lodi Unified	San Joaquin	Tokay High	50/68585-00-029	11/16/20	\$ 9,155,946	
Liberty Elementary	Tulare	Liberty Elementary	50/71985-00-005	11/16/20	\$ 427,203	
Millville Elementary	Shasta	Millville Elementary	50/70052-00-003	11/18/20	\$ 728,813	
Vacaville Unified	Solano	Edwin Markham Elementary	50/70573-00-002	11/19/20	\$ 5,451,185	
Lake Elsinore Unified	Riverside	Railroad Canyon Elementary	50/75176-00-022	11/23/20	\$ 899,927	
Murrieta Valley Unified	Riverside	Murrieta Canyon Academy	50/75200-00-026	11/24/20	\$ 8,054,742	
Liberty Elementary	Tulare	Liberty Elementary	50/71985-00-003	11/30/20	\$ 3,528,693	
Turlock Unified	Stanislaus	Turlock High	50/75739-00-006	12/01/20	\$ 4,622,896	
Alvina Elementary	Fresno	Alvina Elementary Charter	50/61994-00-001	12/09/20	\$ 359,209	
Kings Canyon Joint Unified	Fresno	Reedley High	50/62265-00-013	01/07/21	\$ 1,609,610	
Hemet Unified	Riverside	Winchester Elementary	50/67082-00-017	01/11/21	\$ 3,650,360	
Chaffey Joint Union High	San Bernardino	Etiwanda High	50/67652-00-022	01/11/21	\$ 5,955,938	
Jurupa Unified	Riverside	Jurupa Middle	50/67090-00-018	01/29/21	\$ 3,500,478	
Murrieta Valley Unified	Riverside	Murrieta Elementary	50/75200-00-027	01/29/21	\$ 4,732,721	
Lassen View Union Elementary	Tehama	Lassen View Elementary	50/71563-00-002	02/03/21	\$ 1,046,170	
Escondido Union	San Diego	Del Dios Academy of Arts and Sciences	50/68098-00-011	02/04/21	\$ 6,600,729	
Menifee Union Elementary	Riverside	Chester W Morrison Elementary	50/67116-00-018	02/12/21	\$ 1,262,376	
Sulphur Springs Union	Los Angeles	Sulphur Springs Community Elementary	50/65045-00-011	02/25/21	\$ 4,833,303	
Tracy Joint Unified	San Joaquin	North Elementary	50/75499-00-021	02/25/21	\$ 3,051,846	
Novato Unified	Marin	San Marin High	50/65417-00-004	02/26/21	\$ 2,747,397	
Novato Unified	Marin	Novato High	50/65417-00-005	02/26/21	\$ 845,651	
Livermore Valley Joint Unified	Alameda	East Avenue Middle	50/61200-00-004	03/01/21	\$ 3,840,483	
Downey Unified	Los Angeles	Griffiths (Gordon) Middle	50/64451-00-016	03/02/21	\$ 6,244,126	
Fairfield-Suisun Unified	Solano	Mary Bird Early Childhood Education Center	50/70540-00-033	03/11/21	\$ 1,576,330	
Downey Unified	Los Angeles	Sussman (Edward A.) Middle	50/64451-00-017	03/19/21	\$ 6,978,954	
Roseville Joint Union High	Placer	West Park High	50/66928-00-009	03/23/21	\$ 21,175,459	
Downey Unified	Los Angeles	Griffiths (Gordon) Middle	50/64451-00-018	03/25/21	\$ 8,937,895	
Downey Unified	Los Angeles	Sussman (Edward A.) Middle	50/64451-00-019	03/25/21	\$ 6,814,000	
Downey Unified	Los Angeles	Sussman (Edward A.) Middle	50/64451-00-020	03/25/21	\$ 8,176,800	
Natomas Unified	Sacramento	Bannon Creek	50/75283-00-026	03/26/21	\$ 1,343,394	
Natomas Unified	Sacramento	Jefferson Elementary	50/75283-00-027	03/26/21	\$ 5,212,918	
Hesperia Unified	San Bernardino	Joshua Circle Elementary	50/75044-00-037	03/31/21	\$ 716,491	
Hesperia Unified	San Bernardino	Krystal School of Science, Math & Technology	50/75044-00-038	03/31/21	\$ 716,491	
Riverside Unified	Riverside	Monroe Elementary	50/67215-00-040	04/01/21	\$ 3,192,154	
Rio Elementary	Ventura	Rio del Sol	50/72561-00-007	04/02/21	\$ 3,856,500	
Fresno Unified	Fresno	Ericson Elementary	50/62166-06-008	04/05/21	\$ 1,008,917	
Irvine Unified	Orange	Turtle Rock Elementary	50/73650-00-049	04/07/21	\$ 1,392,870	
McFarland Unified	Kern	McFarland High	50/73908-00-011	04/16/21	\$ 4,745,947	
s.iaila oliiloa	11.0111	sana riigii	1 307. 0000 00 011	0 1/ 10/Z1	÷ 1,7 10,0 17	Ψ

						Estimated
				50-04 Date	Estimated State	Financial
District	County	Site Name	DSA Number	Received	Grant (a)	Hardship (b)
Buckeye Union Elementary	El Dorado	Charter Montessori Valley View Campus	50/61838-00-009	05/05/21	\$ 436,875	
Chico Unified	Butte	Pleasant Valley High	50/61424-00-012	05/06/21	\$ 2,419,725	
Martinez Unified	Contra Costa	Las Juntas Elementary	50/61739-00-005	05/10/21		\$ -
Patterson Joint Unified	Stanislaus	Walnut Grove Elementary	50/71217-00-010	05/19/21		\$ -
Novato Unified	Marin	San Marin High	50/65417-00-006	05/19/21	\$ 578,909	
Novato Unified	Marin	Novato High	50/65417-00-007	06/01/21	\$ 545,664	
Bakersfield City	Kern	Bessie E. Owens Primary	50/63321-00-041	06/11/21	\$ 8,750,957	
Bakersfield City	Kern	Bessie E. Owens Intermediate	50/63321-00-042	06/11/21		\$ -
Kern High	Kern	Del Oro High	50/63529-00-016	06/14/21	\$ 56,047,017	
Visalia Unified	Tulare	Sequoia High	50/72256-00-032	06/14/21		\$ -
Los Banos Unified	Merced	Pacheco High	50/65755-00-015	06/15/21		\$ -
Beaumont Unified	Riverside	Summerwind K-8	50/66993-00-021	06/25/21		\$ -
Placer Union High	Placer	Placer High	50/66894-00-007	07/01/21	\$ 1,148,393	
Liberty Union High	Contra Costa	Freedom High	50/61721-00-008	07/02/21	\$ 1,029,633	
Downey Unified	Los Angeles	Stauffer (Mary R.) Middle	50/64451-00-021	07/12/21	\$ 13,982,312	
Chico Unified	Butte	Pleasant Valley High	50/61424-00-013	07/12/21	\$ 459,756	
Placer Union High	Placer	Placer High	50/66894-00-008	07/14/21	\$ 1,029,633	
Walnut Valley Unified	Los Angeles	Suzanne Middle	50/73460-00-013	07/15/21	\$ 8,316,177	
Downey Unified	Los Angeles	Doty (Wendy Lopour) Middle	50/64451-00-022	07/20/21		\$ -
Downey Unified	Los Angeles	Doty (Wendy Lopour) Middle	50/64451-00-023	07/20/21		\$ -
Hilmar Unified	Merced	Hilmar High	50/65698-00-005	07/21/21		\$ -
Beaumont Unified	Riverside	Beaumont Senior High	50/66993-00-022	07/30/21	\$ 12,300,336	\$ -
San Ramon Valley Unified	Contra Costa	Charlotte Wood Middle	50/61804-03-002	08/03/21	\$ 1,170,914	
Alisal Union	Monterey	Fremont Elementary	50/65961-00-012	08/03/21	\$ 5,216,024	
Elk Grove Unified	Sacramento	Pleasant Grove Elementary	50/67314-00-050	08/06/21	\$ 7,592,706	
Hollister	San Benito	Rancho Santana	50/67470-00-005	08/06/21		\$ -
Mountain View-Los Altos Union High	Santa Clara	Mountain View High	50/69609-00-001	08/06/21		\$ -
Mountain View-Los Altos Union High	Santa Clara	Los Altos High	50/69609-00-002	08/06/21		\$ -
San Juan Unified	Sacramento	Del Campo High	50/67447-00-001	08/09/21		\$ -
Elk Grove Unified	Sacramento	Joseph Kerr Middle	50/67314-00-051	08/10/21	\$ 2,969,223	\$ -
Washington Unified	Yolo	Westmore Oaks Elementary	50/72694-00-012	08/10/21	\$ 5,676,785	\$ -
Marysville Joint Unified	Yuba	Linda Elementary	50/72736-00-032	08/10/21	\$ 733,693	\$ -
Marysville Joint Unified	Yuba	Anna McKenney Intermediate	50/72736-00-033	08/10/21	\$ 1,311,740	\$ -
Panama-Buena Vista Union	Kern	Highgate Elementary	50/63362-00-043	08/11/21		\$ -
San Juan Unified	Sacramento	Arden Middle	50/67447-00-002	08/11/21	\$ 5,343,302	
Santa Clara Unified	Santa Clara	Abram Agnew Elementary	50/69674-00-001	08/11/21	\$ 26,173,222	
Santa Clara Unified	Santa Clara	Dolores Huerta Middle	50/69674-00-002	08/11/21	\$ 30,982,294	
Coachella Valley Unified	Riverside	Palm View Elementary	50/73676-02-006	08/11/21	\$ 2,343,049	
Livermore Valley Joint Unified	Alameda	Joe Michell Elementary	50/61200-00-005	08/12/21	\$ 9,593,714	
Sanger Unified	Fresno	Centerville Elementary	50/62414-00-029	08/12/21	\$ 407,958	
Sanger Unified	Fresno	John S. Wash Elementary	50/62414-00-030	08/12/21	\$ 1,051,987	
Sanger Unified	Fresno	Lone Star Elementary	50/62414-00-031	08/12/21	\$ 819,640	
Dublin Unified	Alameda	Frederiksen Elementary	50/75093-00-014	08/13/21	\$ 4,342,825	

						Estimated
				50-04 Date	Estimated State	Financial
District	County	Site Name	DSA Number	Received	Grant (a)	Hardship (b)
Patterson Joint Unified	Stanislaus	Grayson Elementary	50/71217-00-011	08/18/21	\$ 479,227	
Redlands Unified	San Bernardino	Mission Elementary	50/67843-00-010	08/20/21	\$ 1,362,800	
Placentia-Yorba Linda Unified	Orange	Glenview Elementary	50/66647-00-038	08/26/21	\$ 849,502	
Pleasanton Unified	Alameda	Amador Valley High	50/75101-00-010	08/27/21	\$ 4,955,013	
Pleasanton Unified	Alameda	Foothill High	50/75101-00-011	08/27/21	\$ 2,733,729	
Manteca Unified	San Joaquin	Manteca High	50/68593-00-027	08/29/21	\$ 4,597,560	
Riverside Unified	Riverside	Arlington High	50/67215-00-041	09/02/21	\$ 3,583,035	
Irvine Unified	Orange	Northwood Elementary	50/73650-00-050	09/08/21	\$ 1,304,508	
Irvine Unified	Orange	South Lake Middle	50/73650-00-051	09/08/21	\$ 447,209	
Turlock Unified	Stanislaus	Marvin A. Dutcher Middle	50/75739-00-007	09/23/21	\$ 3,438,709	
Woodland Joint Unified	Yolo	Spring Lake Elementary	50/72710-00-007	09/27/21	\$ 2,020,293	
Maple Elementary	Kern	Maple Elementary	50/63610-00-004	10/08/21	\$ 63,871	
Mountain View Elementary	San Bernardino	Park View Elementary	50/67785-00-003	10/13/21	\$ 12,571,121	
Liberty Union High	Contra Costa	Heritage High	50/61721-00-009	10/15/21	\$ 5,517,072	
Paso Robles Joint Unified	San Luis Obispo	George H. Flamson Middle	50/75457-00-006	12/14/21	\$ 3,611,520	
Cloverdale Unified	Sonoma	Jefferson Elementary	50/70656-00-001	01/03/22		\$ 6,084,991
Cloverdale Unified	Sonoma	Washington Middle	50/70656-00-001	01/04/22	\$ 1,813,572	
South Pasadena Unified	Los Angeles	Arroyo Vista Elementary	50/65029-00-006	01/06/22	\$ 464,094	
South Pasadena Unified	Los Angeles	Monterey Hills Elementary	50/65029-00-007	01/06/22	\$ 928,014	
South Pasadena Unified	Los Angeles	Marengo Elementary	50/65029-00-008	01/06/22	\$ 527,733	
Lodi Unified	San Joaquin	Lodi High	50/68585-00-030	01/07/22	\$ 20,571,536	
Chula Vista Elementary	San Diego	Otay Ranch Village 3	50/68023-00-030	01/01/22	\$ 13,795,399	
San Marcos Unified	San Diego	Richland Elementary	50/73791-00-021	01/11/22	\$ 15,715,309	
Riverside Unified	Riverside	Alcott Elementary	50/67215-00-042	02/02/22	\$ 3,792,255	
Pleasanton Unified	Alameda	Lydiksen Elementary	50/75101-00-012	02/02/22	\$ 1,368,404	
Butteville Union Elementary	Siskiyou	Butteville Elementary	50/70201-00-003	02/13/22	\$ 3,142,834	
Natomas Unified	Sacramento	Northpointe Elementary	50/75283-00-028	03/11/22	\$ 13,437,152	
Corona-Norco Unified	Riverside	George Washington Elementary	50/67033-00-049	03/11/22	\$ 1,916,904	
Riverside Unified	Riverside	Fremont Elementary	50/67215-00-043	03/15/22	\$ 3,768,997	
Clovis Unified	Fresno	Dry Creek Elementary	50/62117-00-030	04/04/22	\$ 2,573,050	
Irvine Unified	Orange	Oak Creek Elementary	50/73650-00-052	04/04/22	\$ 469,128	
Marysville Joint Unified	Yuba	Arboga Elementary	50/72736-00-032	04/04/22	\$ 5,348,981	
Natomas Unified	Sacramento	Natomas Pacific Pathways Prep Elementary	50/75283-00-039	04/13/22	\$ 8,148,166	
Standard Elementary	Kern	Highland Elementary	50/63792-00-004	04/13/22	\$ 3,036,485	
Standard Elementary	Kern	Wingland Elementary	50/63792-00-005	04/27/22	\$ 2,064,789	
Elk Grove Unified	Sacramento	Miwok Village	50/67314-00-052	05/04/22	\$ 18,870,984	
Etiwanda Elementary	San Bernardino	Grapeland Elementary	50/67702-00-019	05/06/22	\$ 2,977,000	
McFarland Unified	Kern	McFarland High School Early College	50/73908-00-012	05/00/22	\$ 2,291,506	
Robla Elementary	Sacramento	Bell Avenue Elementary	50/67421-00-004	05/10/22	\$ 3,708,068	
Pittsburg Unified	Contra Costa	Los Medanos Elementary	50/61788-00-012	05/16/22		
Corcoran Joint Unified		Corcoran High	50/63891-00-003	05/25/22		
Fresno Unified	Kings Fresno	Juan Felipe Herrera Elementary	50/62166-00-033	05/25/22		
Edison Elementary		Orangewood Elementary	50/62100-00-033			
Eulson Elementary	Kern	Totaligewood Elementary	30/03430-00-003	06/09/22	\$ 877,380	\$ 877,380

						Estimated
				50-04 Date	Estimated State	Financial
District	County	Site Name	DSA Number	Received	Grant (a)	Hardship (b)
Manteca Unified	San Joaquin	French Camp Elementary	50/68593-00-028	06/13/22	\$ 819,738	
Paradise Unified	Butte	Paradise Senior High	50/61531-00-003	06/14/22	\$ 6,147,080	
San Bernardino City Unified	San Bernardino	Paakuma K-8	50/67876-00-087	06/14/22	\$ 2,871,307	
Center Joint Unified	Sacramento	Rex Fortune Elementary	50/73973-00-004	06/17/22	\$ 13,713,610	
Firebaugh-Las Deltas Unified	Fresno	Arthur E. Mills Intermediate	50/73809-00-006	06/22/22	\$ 1,256,925	
Hilmar Unified	Merced	Hilmar Elementary	50/65698-00-006	06/29/22	\$ 10,834,354	
Beaumont Unified	Riverside	Beaumont Senior High	50/66993-00-023	06/29/22	\$ 10,420,773	
Patterson Joint Unified	Stanislaus	Patterson High	50/71217-00-012	06/29/22	\$ 7,500,512	
Plumas Lake Elementary	Yuba	Rio Del Oro Elementary	50/72744-00-004	07/20/22	\$ 962,762	
Plumas Lake Elementary	Yuba	Cobblestone Elementary	50/72744-00-005	07/20/22	\$ 864,934	
Santa Clara Unified	Santa Clara	Kathleen MacDonald High	50/69674-00-003	07/21/22	\$ 73,905,753	
Patterson Joint Unified	Stanislaus	Apricot Valley Elementary	50/71217-00-013	07/22/22	\$ 1,826,140	
Patterson Joint Unified	Stanislaus	Las Palmas Elementary	50/71217-00-014	07/22/22	\$ 2,134,604	
Sundale Union Elementary	Tulare	Sundale Elementary	50/72173-00-017	07/22/22	\$ 9,044,768	
Jurupa Unified	Riverside	Del Sol Academy	50/67090-00-019	07/26/22	\$ 2,615,669	
Greenfield Union	Kern	Crescent Elementary	50/63503-00-014	07/27/22		\$ 16,697,641
Banta Elementary	San Joaquin	EPIC Academy	50/68486-00-005	07/29/22	\$ 23,721,425	
Lodi Unified	San Joaquin	Clyde W. Needham Elementary	50/68585-00-031	07/31/22	\$ 5,871,784	
San Benito High	San Benito	San Benito High	50/67538-00-004	08/09/22	\$ 929,349	
Del Mar Union Elementary	San Diego	Pacific Sky Elementary	50/68056-00-005	08/09/22	\$ 29,146,296	
Milpitas Unified	Santa Clara	Mabel Mattos Elementary	50/73387-00-002	08/09/22	\$ 9,037,821	
Imperial County Office of Education	Imperial	Imperial Valley Center	50/10132-03-009	08/11/22	\$ 889,058	
Fresno Unified	Fresno	Ewing Elementary	50/62166-00-034	08/12/22	\$ 2,576,321	
Los Alamitos Unified	Orange	Los Alamitos High	50/73924-00-007	08/12/22	\$ 1,573,276	
Sanger Unified	Fresno	Lincoln Elementary	50/62414-00-032	08/15/22	\$ 1,107,227	
Sanger Unified	Fresno	Lone Star Elementary	50/62414-00-032	08/15/22	\$ 1,160,842	
Sanger Unified	Fresno	Centerville Elementary	50/62414-00-034	08/15/22	\$ 1,499,177	
Tulare City	Tulare	Mulcahy Middle	50/72231-00-007	08/15/22	\$ 2,176,943	
Fremont Unified	Alameda	Centerville Junior High	50/61176-07-001	08/16/22	\$ 11,130,087	
Fremont Unified	Alameda	William Hopkins Junior High	50/61176-07-001	08/16/22	\$ 7,048,216	
Vacaville Unified	Los Angeles	Buckingham Collegiate Charter Academy	50/70573-00-003	08/16/22	\$ 4,713,697	
Sanger Unified	Fresno	Sanger Educational Complex	50/62414-00-035	08/17/22	\$ 27,665,415	
Greenfield Union	Kern	Crescent Elementary	50/63503-00-018	08/17/22	\$ 5,124,000	
Hayward Unified	Alameda	Winton Middle	50/61192-00-001	08/26/22	\$ 687,147	
Porterville Unified	Tulare	West Putnam Elementary	50/75523-00-012	09/23/22	\$ 7,808,353	
Pleasanton Unified	Alameda	Thomas S. Hart Middle	50/75101-00-013	10/03/22	\$ 2,974,786	
	Contra Costa					
Liberty Union High Lamont Elementary	Kern	Liberty High Myrtle Avenue Elementary	50/61721-00-010 50/63560-00-002	11/16/22 11/21/22	\$ 5,887,612 \$ 4,358,375	
Lamont Elementary				11/21/22		
	Kern	Lamont Elementary	50/63560-00-003 50/63560-00-004	11/21/22	\$ 1,009,250	
Lamont Elementary	Kern Son Bornardina	Alicante Avenue Elementary			\$ 2,125,625	
San Bernardino City Unified	San Bernardino	Indian Springs High	50/67876-00-088	12/01/22	\$ 540,567	
Jefferson Elementary	San Joaquin	Coral Hollow Elementary	50/68544-00-006	12/09/22	\$ 22,212,742	
Lammersville Joint Unified	San Joaquin	Evelyn Costa Elementary	50/76760-00-010	12/09/22	\$ 16,172,546	Ф -

						Estimated
				50-04 Date	Estimated State	Financial
District	County	Site Name	DSA Number	Received	Grant (a)	Hardship (b)
San Juan Unified	Sacramento	Earl Legette Elementary	50/67447-00-003	01/09/23	\$ 4,050,597	\$ -
Brentwood Union Elementary	Contra Costa	William B. Bristow Middle	50/61655-00-014	01/26/23	\$ 10,030,671	\$ -
Hemet Unified	Riverside	Little Lake Elementary	50/67082-00-018	01/27/23	\$ 1,898,820	\$ -
					\$ 1,366,170,129	\$ 55,373,860
						\$ 1,421,543,989

						Estimated
				50-04 Date	Estimated State	Financial
District	County	Site Name	DSA Number	Received	Grant (a)	Hardship (b)
San Ramon Valley Unified	Contra Costa	Rancho Romero Elementary	57/61804-02-001	02/13/20	\$ 3,143,938	\$ -
San Ramon Valley Unified	Contra Costa	Vista Grande Elementary	57/61804-02-002	02/13/20	\$ 2,013,096	\$ -
Redwood City Elementary	San Mateo	Henry Ford Elementary	57/69005-00-010	02/18/20	\$ 1,857,848	
Martinez Unified	Contra Costa	John Muir Elementary	57/61739-00-009	02/24/20	\$ 863,677	\$ -
Kelseyville Unified	Lake	Riviera Elementary	57/64014-00-004	02/24/20	\$ 1,497,543	\$ 998,362
Kelseyville Unified	Lake	Mountain Vista Middle	57/64014-00-005	02/24/20	\$ 2,445,681	\$ -
Palo Alto Unified	Santa Clara	Palo Alto High	57/69641-01-001	02/24/20	\$ 2,528,747	\$ -
Kelseyville Unified	Lake	Kelseyville Elementary	57/64014-00-006	02/26/20	\$ 1,208,056	\$ 805,371
Chino Valley Unified	San Bernardino	Ruben S Ayala High	57/67678-00-030	02/27/20	\$ 7,953,343	\$ -
Moreno Valley Unified	Riverside	North Ridge Elementary	57/67124-00-028	02/28/20	\$ 3,739,924	\$ -
Cajon Valley Union	San Diego	Johnson Elementary	57/67991-00-011	02/28/20	\$ 126,661	\$ -
Downey Unified	Los Angeles	Stauffer (Mary R) Middle	57/64451-00-037	03/02/20	\$ 1,326,775	\$ -
Brentwood Union Elementary	Contra Costa	Edna Hill Middle	57/61655-00-004	03/03/20	\$ 3,020,040	\$ -
West Contra Costa Unified	Contra Costa	Wilson Elementary	57/61796-00-054	03/03/20	\$ 3,844,145	\$ -
Norwalk-La Mirada Unified	Los Angeles	La Mirada High	57/64840-00-035	03/03/20	\$ 976,743	
Long Beach Unified	Los Angeles	Madison Elementary	57/64725-00-040	03/04/20	\$ 3,795,170	
Carlsbad Unified	San Diego	Magnolia Elementary	57/73551-00-010	03/04/20	\$ 881,515	
Manhattan Beach Unified	Los Angeles	Opal Robinson Elementary	57/75333-00-010	03/04/20	\$ 5,158,125	\$ -
West Contra Costa Unified	Contra Costa	Richmond Unified Alter Ed	57/61796-00-055	03/05/20	\$ 1,245,850	\$ -
San Francisco Unified	San Francisco	Sheridan Elementary	57/68478-13-002	03/05/20	\$ 838,564	•
Sunnyside Union Elementary	Tulare	Sunnyside Elementary	57/72181-00-002	03/06/20		\$ 156,631
Santee	San Diego	Pepper Drive Elementary	57/68361-00-013	03/09/20	\$ 5,936,708	
Happy Valley Elementary	Santa Cruz	Happy Valley Elementary	57/69757-00-001	03/10/20	\$ 921,035	\$ 614,023
Little Lake City Elementary	Los Angeles	Lake Center Middle	57/64717-00-011	03/12/20	\$ 5,032,565	\$ -
Little Lake City Elementary	Los Angeles	Lakeland Elementary	57/64717-00-012	03/13/20	\$ 3,256,864	\$ -
Liberty Union High	Contra Costa	Liberty High	57/61721-00-004	03/16/20	\$ 5,750,850	\$ -
Los Angeles Unified	Los Angeles	Manhattan Place Elementary	57/64733-00-731	03/16/20	\$ 2,228,899	\$ -
Manhattan Beach Unified	Los Angeles	Meadows Avenue Elementary	57/75333-00-011	03/16/20	\$ 1,448,092	\$ -
Santee	San Diego	Sycamore Canyon Elementary	57/68361-00-014	03/17/20	\$ 280,308	
Santee	San Diego	PRIDE Academy at Prospect Avenue	57/68361-00-015	03/18/20	\$ 280,308	\$ -
Ontario-Montclair	San Bernardino	Central Language Academy	57/67819-00-039	03/19/20	\$ 493,206	\$ -
Ontario-Montclair	San Bernardino	Euclid Elementary	57/67819-00-040	03/19/20	\$ 493,206	\$ -
Santee	San Diego	Chet F Harritt Elementary	57/68361-00-016	03/19/20	\$ 1,391,641	\$ -
Mountain View Elementary	Los Angeles	Cogswell Elementary	57/64816-00-014	03/24/20	\$ 747,648	\$ -
Downey Unified	Los Angeles	Doty Middle	57/64451-00-038	03/26/20	\$ 6,509,783	\$ -
Anaheim Elementary	Orange	Sunkist Elementary	57/66423-00-034	03/31/20	\$ 8,021,867	·
Santa Monica-Malibu Unified	Los Angeles	Malibu High	57/64980-00-020	04/01/20	\$ 238,260	
Mountain View Elementary	Los Angeles	Jerry Voorhis Elementary	57/64816-00-015	04/08/20	\$ 2,412,065	
Dinuba Unified	Tulare	Dinuba High	57/75531-00-013	04/08/20	\$ 4,090,672	
Los Nietos	Los Angeles	Rancho Santa Gertrudes Elementary	57/64758-00-009	04/10/20	\$ 1,783,452	
Little Lake City Elementary	Los Angeles	Cresson Elementary	57/64717-00-013	04/15/20	\$ 3,314,669	
Little Lake City Elementary	Los Angeles	William W Orr Elementary	57/64717-00-014	04/15/20	\$ 3,552,290	
Little Lake City Elementary	Los Angeles	Paddison Elementary	57/64717-00-015		\$ 2,602,126	
Like Lake Oily Lieffering		, addison Elomontary	07701717-00-010	0 1/ 10/20	Ψ 2,002,120	Ψ -

						Estimated
				50-04 Date	Estimated State	Financial
District	County	Site Name	DSA Number	Received	Grant (a)	Hardship (b)
Little Lake City Elementary	Los Angeles	Jersey Avenue Elementary	57/64717-00-016	04/15/20	\$ 4,404,263	\$ -
Little Lake City Elementary	Los Angeles	Lakeview Elementary	57/64717-00-017	04/15/20	\$ 1,334,905	\$ -
Little Lake City Elementary	Los Angeles	Studebaker Elementary	57/64717-00-018	04/15/20	\$ 6,104,596	
Miller Creek (aka Dixie) Elementary	Marin	Miller Creek Middle	57/65318-00-008	04/20/20	\$ 3,011,768	
Azusa Unified	Los Angeles	Azusa High	57/64279-00-029	04/23/20	\$ 2,656,453	
Piedmont City Unified	Alameda	Millennium High Alternative	57/61275-00-007	04/27/20		
Piedmont City Unified	Alameda	Piedmont Middle	57/61275-00-008	04/27/20		
Woodville Union Elementary	Tulare	Woodville Elementary	57/72298-00-002	04/27/20	\$ 1,384,262	\$ 922,841
Cupertino Union	Santa Clara	Louis E. Stocklmeir Elementary	57/69419-00-035	05/05/20	\$ 2,553,029	\$ -
Whittier City Elementary	Los Angeles	Lydia Jackson Elementary	57/65110-00-025	05/07/20	\$ 2,420,600	\$ -
Standard Elementary	Kern	Standard Elementary	57/63792-00-003	05/08/20	\$ 2,438,578	\$ -
Santa Cruz City Elementary	Santa Cruz	Gault Elementary	57/69815-00-007	05/08/20	\$ 766,614	\$ 511,076
Benicia Unified	Solano	Benicia Middle	57/70524-00-016	05/13/20	\$ 3,201,689	\$ -
Santa Cruz City Elementary	Santa Cruz	Westlake Elementary	57/69815-00-008	05/26/20	\$ 337,743	\$ -
Santa Cruz City High	Santa Cruz	Mission Hill Middle	57/69823-00-012	05/26/20	\$ 963,477	\$ -
Santa Cruz City High	Santa Cruz	Mission Hill Middle	57/69823-00-013	05/26/20	\$ 345,040	\$ -
Los Angeles Unified	Los Angeles	Haddon Avenue Elementary	57/64733-28-017	05/27/20	\$ 567,071	\$ -
Keyes Union	Stanislaus	Keyes Elementary	57/71134-00-002	05/28/20	\$ 977,602	\$ -
San Francisco Unified	San Francisco	Clarendon Alternative Elementary	57/68478-00-061	06/05/20	\$ 1,221,651	\$ -
San Jose Unified	Santa Clara	Pioneer High	57/69666-00-055	06/08/20	\$ 5,396,312	\$ -
Sutter Union High	Sutter	Butte View High	57/71449-00-002	06/08/20	\$ 53,050	\$ 35,367
Exeter Unified	Tulare	Lincoln Elementary	57/76836-00-002	06/08/20	\$ 3,223,827	\$ -
Mountain View Elementary	Los Angeles	Baker Elementary	57/64816-00-016	06/09/20	\$ 1,216,485	\$ -
Mountain View Elementary	Los Angeles	Maxson Elementary	57/64816-00-017	06/09/20	\$ 2,070,824	
Desert Sands Unified	Riverside	James Monroe Elementary	57/67058-00-022	06/12/20	\$ 3,505,912	
Happy Camp Union Elementary	Siskiyou	Happy Camp Elementary	57/70334-00-001	06/12/20	\$ 151,321	\$ 100,881
Santa Cruz City Elementary	Santa Cruz	Bay View Elementary	57/69815-00-009	06/18/20	\$ 2,335,181	\$ -
Santa Cruz City Elementary	Santa Cruz	De Laveaga Elementary	57/69815-00-010	06/18/20	\$ 684,116	\$ -
Sanger Unified	Fresno	Wilson Elementary	57/62414-00-019	06/19/20	\$ 2,240,838	
Culver City Unified	Los Angeles	Linwood E Howe Elementary	57/64444-00-018	06/19/20	\$ 1,144,606	
Moraga Elementary	Contra Costa	Joaquin Moraga Intermediate	57/61747-00-006	06/22/20	\$ 816,506	\$ -
Western Placer Unified	Placer	Glen Edwards Middle	57/66951-00-005	06/22/20	\$ 97,093	\$ -
Chino Valley Unified	San Bernardino	Robert O Townsend Junior High	57/67678-00-031	06/22/20	\$ 5,692,017	
Chino Valley Unified	San Bernardino	Canyon Hills Junior High	57/67678-00-032	06/22/20		\$ -
Castro Valley Unified	Alameda	Castro Valley High	57/61150-00-030	06/25/20	\$ 3,614,585	\$ -
Culver City Unified	Los Angeles	El Rincon Elementary	57/64444-00-019	06/29/20	\$ 822,716	
North Cow Creek Elementary	Shasta	North Cow Creek Elementary	57/70078-00-001	06/29/20	\$ 872,946	
Whittier City Elementary	Los Angeles	Lydia Jackson Elementary	57/65110-00-026	06/30/20	\$ 1,302,684	
Redwood City Elementary	San Mateo	Selby Lane Elementary	57/69005-00-011	07/01/20	\$ 2,416,873	
Rosemead Elementary	Los Angeles	Mildred B Janson Elementary	57/64931-00-017	07/14/20	\$ 2,320,503	
Tulare City	Tulare	Wilson Elementary	57/72231-00-012	07/17/20	\$ 1,329,829	
Folsom-Cordova Unified	Sacramento	Sutter Middle	57/67330-21-007	07/20/20	\$ 6,814,963	
Los Alamitos Unified	Orange	Francis Hopkinson Elementary	57/73924-00-017	07/20/20	\$ 1,331,170	
	10.595		1 3.7. 332 1 33 317	0.,20,20	, ,,,,,,,,,,,,,,,,,,,,,,,,,,,,,,,,,,,,,	т

						Estimated
				50-04 Date	Estimated State	Financial
District	County	Site Name	DSA Number	Received	Grant (a)	Hardship (b)
Rowland Unified	Los Angeles	Stanley G Oswalt Academy	57/73452-00-034	07/23/20	\$ 4,323,818	
Campbell Union High	Santa Clara	Prospect High	57/69401-00-024	07/28/20	\$ 900,358	
Campbell Union High	Santa Clara	Del Mar High	57/69401-00-025	07/28/20	\$ 101,568	
Campbell Union High	Santa Clara	Westmont High	57/69401-00-026	07/28/20	\$ 454,481	
Santa Ana Unified	Orange	Muir Elementary	57/66670-00-065	07/30/20	\$ 4,894,661	
Fountain Valley Elementary	Orange	Gisler (Robert) Elementary	57/66498-00-020	08/05/20	\$ 833,071	
Culver City Unified	Los Angeles	Culver City High	57/64444-00-020	08/06/20	\$ 231,309	
Oakland Unified	Alameda	Manzanita Elementary	57/61259-00-071	08/07/20	\$ 3,004,306	
Menifee Union Elementary	Riverside	Menifee Valley Middle	57/67116-00-001	08/07/20	\$ 5,664,890	
San Dieguito Union High	San Diego	Sunset High (Continuation)	57/68346-00-009	08/07/20	\$ 1,189,752	
Azusa Unified	Los Angeles	Slauson Intermediate	57/64279-00-030	08/10/20	\$ 736,951	
Santa Barbara Unified	Santa Barbara	Santa Barbara Senior High	57/76786-00-016	08/10/20	\$ 37,749	
Mountain View Elementary	Los Angeles	Willard F Payne Elementary	57/64816-00-018	08/17/20	\$ 920,247	
Santa Paula Unified	Ventura	Thelma Bedell Elementary	57/76828-00-006	08/21/20		\$ -
Morgan Hill Unified	Santa Clara	Nordstrom Elementary	57/69583-00-015	08/25/20		\$ -
Plumas Unified	Plumas	Quincy Elementary	57/66969-00-009	08/28/20		\$ -
Knights Ferry Elementary	Stanislaus	Knights Ferry Elementary	57/71142-00-001	08/28/20	\$ 965,899	
Martinez Unified	Contra Costa	Alhambra Senior High	57/61739-00-011	08/31/20	\$ 2,013,416	
Grossmont Union High	San Diego	Granite Hills High	57/68130-12-002	08/31/20	\$ 1,100,157	
Benicia Unified	Solano	Matthew Turner Elementary	57/70524-00-017	09/01/20	\$ 513,549	
Pierce Joint Unified	Colusa	Pierce High	57/61614-00-009	09/02/20	\$ 1,321,723	
Garden Grove Unified	Orange	Rosita Elementary	57/66522-00-104	09/02/20	\$ 49,069	
Garden Grove Unified	Orange	Stanford Elementary	57/66522-00-105	09/02/20	\$ 218,640	
Garden Grove Unified	Orange	Agnes Ware Stanley Elementary	57/66522-00-106	09/02/20	\$ 295,479	
Garden Grove Unified	Orange	Louis G Zeyen Elementary	57/66522-00-107	09/02/20	\$ 96,002	
Arvin Union	Kern	Sierra Vista Elementary	57/63313-00-002	09/04/20	\$ 4,938,288	
Alameda City Unified	Alameda	Encinal Junior/Senior High	57/61119-00-024	09/09/20	\$ 1,106,364	
Los Alamitos Unified	Orange	Richard Henry Lee Elementary	57/73924-00-018	09/09/20	\$ 1,287,991	
Fountain Valley Elementary	Orange	Talbert (Samuel E) Middle	57/66498-00-021	09/09/20	\$ 1,704,866	
San Francisco Unified	San Francisco	Giannini (AP) Middle	57/68478-28-003	09/16/20	\$ 7,072,634	
Fairfield-Suisun Unified	Solano	Tolenas Elementary	57/70540-00-024	09/16/20	\$ 2,669,660	
Los Alamitos Unified	Orange	Rossmoor Elementary	57/73924-00-019	09/18/20	\$ 579,407	
Kings River-Hardwick Union Elementary	Kings	Kings River-Hardwick Elementary	57/63941-00-002	09/30/20	\$ 4,033,525	
Jacoby Creek Elementary	Humboldt	Jacoby Creek	57/62893-00-002	10/02/20	\$ 2,124,224	
Merced City Elementary	Merced	John C Fremont Elementary	57/65771-00-016	10/02/20	\$ 2,295,823	
Merced City Elementary	Merced	Charles Wright Elementary	57/65771-00-017	10/06/20	\$ 2,630,615	
		·	57/76786-00-017	10/00/20		
Santa Barbara Unified Lowell Joint	Santa Barbara	McKinley Elementary Macy Elementary	57/64766-00-002	10/12/20	\$ 629,634 \$ 3,670,918	
North Cow Creek Elementary	Los Angeles Shasta	North Cow Creek Elementary	57/70078-00-002	10/10/20		
Montague Elementary			57/70417-00-003	10/19/20		
Monterey Peninsula Unified	Siskiyou	Montague Elementary	57/66092-00-040		\$ 1,289,954	
	Monterey	Marina High		10/22/20	\$ 3,778,564	
Whittier City Elementary	Los Angeles	Wallen L Andrews Elementary Oak Run Elementary	57/65110-00-027	10/23/20	\$ 780,560	
Oak Run Elementary	Shasta	Oak Rull Elementary	57/70086-00-001	10/23/20	\$ 55,449	\$ 36,966

						Estimated
				50-04 Date	Estimated State	Financial
District	County	Site Name	DSA Number	Received	Grant (a)	Hardship (b)
Imperial Unified	Imperial	Imperial High	57/63164-00-004	10/26/20	\$ 2,178,524	,
Rosemead Elementary	Los Angeles	Savannah Elementary	57/64931-00-018	10/27/20	\$ 2,518,586	
Laguna Beach Unified	Orange	Thurston Middle	57/66555-00-005	10/28/20	\$ 1,292,376	
Sonoma County Office of Education	Sonoma	El Colegio	57/10496-00-005	10/29/20	\$ 397,070	
Long Beach Unified	Los Angeles	Cubberley K-8	57/64725-00-042	10/29/20	\$ 9,447,775	
Long Beach Unified	Los Angeles	Prisk Elementary	57/64725-00-042	10/29/20	\$ 600,627	
Long Beach Unified	Los Angeles	Wilson High	57/64725-00-044	10/29/20	\$ 17,001,370	
Long Beach Unified	Los Angeles	Naples Elementary	57/64725-00-045	10/29/20	\$ 2,159,336	
Palo Alto Unified	Santa Clara	Henry M Gunn High	57/69641-00-031	10/30/20	\$ 1,046,318	
Downey Unified	Los Angeles	Griffiths (Gordon) Middle	57/64451-00-039	11/02/20	\$ 5,499,618	
Garden Grove Unified	Orange	Ethan B Allen Elementary	57/66522-00-108	11/06/20	\$ 2,327,552	
Garden Grove Unified	Orange	Enders Elementary	57/66522-00-109	11/06/20	\$ 3,741,226	
Garden Grove Unified	Orange	Earl Warren Elementary	57/66522-00-110	11/06/20	\$ 686,694	
Garden Grove Unified	Orange	Mamie L Northcutt Elementary	57/66522-00-111	11/06/20	\$ 1,419,563	
Redwood City Elementary	San Mateo	Fair Oaks Elementary	57/69005-00-012	11/00/20	\$ 1,511,169	
	Los Angeles		57/64444-00-021	11/09/20	\$ 698,840	
Culver City Unified Ceres Unified	Stanislaus	Farragut Elementary Ceres High				
(1 0	57/71043-00-017	11/11/20		\$ -
Manhattan Beach Unified	Los Angeles	Aurelia Pennekamp Elementary	57/75333-00-012	11/12/20	\$ 2,072,536	
Lodi Unified	San Joaquin	Tokay High	57/68585-00-017	11/16/20	\$ 6,191,949	
Millville Elementary	Shasta	Millville Elementary	57/70052-00-004	11/18/20	\$ 8,875	
Tulare County Office of Education	Tulare	LB Hill Learning Center	57/10546-00-008	11/23/20	\$ 834,309	
Murrieta Valley Unified	Riverside	Murrieta Canyon Academy	57/75200-00-011	11/24/20	\$ 2,023,092	
Palo Alto Unified	Santa Clara	El Carmelo Elementary	57/69641-00-032	12/01/20	\$ 456,529	
Turlock Unified	Stanislaus	Turlock High	57/75739-00-017	12/01/20	\$ 8,679,594	
Sequoia Union High	San Mateo	Menlo-Atherton High	57/69062-01-001	12/08/20	\$ 3,270,273	
Santa Barbara Unified	Santa Barbara	Peabody Charter	57/76786-00-018	12/09/20	\$ 1,200,035	
Canyon Elementary	Contra Costa	Canyon Elementary	57/61671-00-001	12/10/20	\$ 51,899	
Lodi Unified	San Joaquin	Bear Creek High	57/68585-00-018	12/10/20	\$ 1,798,147	
Santa Monica-Malibu Unified	Los Angeles	John Muir Elementary	57/64980-00-021	12/14/20	\$ 3,288,633	
Santa Monica-Malibu Unified	Los Angeles	Grant Elementary	57/64980-00-022	12/14/20	\$ 491,283	
Pomona Unified	Los Angeles	Kellogg Polytechnic Elementary	57/64907-00-038	12/15/20	\$ 898,569	
Redwood City Elementary	San Mateo	Taft Elementary	57/69005-00-013	12/17/20	\$ 2,508,541	
Redwood City Elementary	San Mateo	Clifford Elementary	57/69005-00-014	12/17/20	\$ 1,974,531	
San Ramon Valley Unified	Contra Costa	Charlotte Wood Middle	57/61804-00-045	12/18/20	\$ 4,160,111	
Redwood City Elementary	San Mateo	Roosevelt Elementary	57/69005-00-015	12/18/20	\$ 2,983,678	
Redwood City Elementary	San Mateo	John Gill Elementary	57/69005-00-016	12/18/20	\$ 280,308	
Ceres Unified	Stanislaus	Carroll Fowler Elementary	57/71043-00-018	12/18/20	\$ 1,033,241	\$ -
Los Alamitos Unified	Orange	Los Alamitos High	57/73924-00-020	12/18/20	\$ 4,813,761	
Tulare City	Tulare	Live Oak Middle	57/72231-00-013	12/21/20	\$ 2,292,239	\$ -
Hemet Unified	Riverside	Winchester Elementary	57/67082-00-011	01/11/21	\$ 3,605,542	\$ -
Sequoia Union High	San Mateo	Menlo-Atherton High	57/69062-01-002	01/13/21	\$ 2,236,801	\$ -
Pomona Unified	Los Angeles	Roosevelt Elementary	57/64907-00-039	01/15/21	\$ 3,830,957	
Vacaville Unified	Solano	Sierra Vista K-8	57/70573-00-014	01/20/21	\$ 873,752	\$ -

Estimated Estimated								
				50-04 Date	Estimated State	Financial		
District	County	Site Name	DSA Number	Received	Grant (a)	Hardship (b)		
Vacaville Unified	Solano	Kairos Public School Vacaville Academy	57/70573-00-015	01/27/21	\$ 1,620,399			
Murrieta Valley Unified	Riverside	Murrieta Elementary	57/75200-00-012	01/29/21	\$ 2,935,085			
Pomona Unified	Los Angeles	Decker Elementary	57/64907-00-040	02/02/21	\$ 557,351			
South Bay Union Elementary	Humboldt	Pine Hill Elementary	57/63032-00-003	02/03/21	\$ 585,617			
Lassen View Union Elementary	Tehama	Lassen View Elementary	57/71563-00-001	02/03/21	\$ 460,366			
Vallecito Union	Calaveras	Avery Middle	57/61580-00-003	02/05/21	\$ 895,071			
Redding Elementary	Shasta	Sequoia Middle	57/70110-00-008	02/05/21	\$ 5,098,012			
Livermore Valley Joint Unified	Alameda	East Avenue Middle	57/61200-00-030	02/08/21	\$ 1,456,271			
Pomona Unified	Los Angeles	Vejar Elementary	57/64907-00-041	02/08/21	\$ 2,445,541			
Traver Joint Elementary	Tulare	Traver Elementary	57/72223-00-002	02/09/21	\$ 939,161			
Inglewood Unified	Los Angeles	Woodworth-Monroe K-8 Academy	57/64634-00-004	02/10/21	\$ 5,961,316			
Inglewood Unified	Los Angeles	Morningside High	57/64634-00-005	02/12/21	\$ 9,664,934			
Inglewood Unified	Los Angeles	Woodworth-Monroe K-8 Academy	57/64634-00-006	02/12/21	\$ 5,961,316			
Inglewood Unified	Los Angeles	Oak Street Elementary	57/64634-00-007	02/12/21	\$ 5,141,371			
Menifee Union Elementary	Riverside	Chester W Morrison Elementary	57/67116-00-002	02/12/21	\$ 2,277,282			
Temecula Valley Unified	Riverside	Rancho Elementary	57/75192-00-019	02/22/21	\$ 3,953,778			
Vacaville Unified	Solano	Vacaville High	57/70573-00-016	02/23/21	\$ 6,462,712			
Lindsay Unified	Tulare	Reagan Elementary	57/71993-00-010	02/25/21	\$ 1,273,276			
Tracy Joint Unified	San Joaquin	North Elementary	57/75499-00-013	02/25/21	\$ 6,087,113			
Liberty Union High	Contra Costa	Liberty High	57/61721-00-005	02/26/21	\$ 1,092,009			
San Bernardino City Unified	San Bernardino	Serrano Middle	57/67876-00-111	03/05/21	\$ 849,688			
San Bernardino City Unified	San Bernardino	Martin Luther King Jr. Middle	57/67876-00-112	03/08/21	\$ 3,391,128			
Chino Valley Unified	San Bernardino	Ruben S. Ayala High	57/67678-00-033	03/10/21	\$ 9,671,171			
Chico Unified	Butte	Pleasant Valley High	57/61424-00-010	03/15/21	\$ 3,859,045			
Oak Park Unified	Ventura	Red Oak Elementary	57/73874-00-006	03/15/21	\$ 3,083,378			
Pomona Unified	Los Angeles	Armstrong Elementary	57/64907-00-042	03/16/21	\$ 500,176			
San Bernardino City Unified	San Bernardino	Pacific High	57/67876-00-113	03/23/21	\$ 15,389,526			
Natomas Unified	Sacramento	Bannon Creek	57/75283-00-006	03/26/21	\$ 2,937,820			
Natomas Unified	Sacramento	Jefferson Elementary	57/75283-00-007	03/26/21	\$ 618,428			
Paramount Unified	Los Angeles	Frank J. Zamboni Middle	57/64873-00-013	03/30/21	\$ 5,037,676			
Reef-Sunset Unified	Kings	Avenal High	57/73932-00-012	03/31/21	\$ 908,286			
Reef-Sunset Unified	Kings	Avenal Elementary	57/73932-00-013	03/31/21	\$ 3,281,916	\$ -		
Reef-Sunset Unified	Kings	Avenal Elementary	57/73932-00-014	03/31/21	\$ 3,281,916	\$ -		
Riverside County Office of Education	Riverside	Menifee Valley Middle	57/10330-00-001	04/01/21	\$ 401,302			
Riverside Unified	Riverside	Monroe Elementary	57/67215-00-048	04/02/21	\$ 914,304			
Las Lomitas Elementary	San Mateo	La Entrada Middle	57/68957-00-003	04/06/21	\$ 1,776,821			
Las Lomitas Elementary	San Mateo	Las Lomitas Elementary	57/68957-00-004	04/06/21	\$ 647,349			
Visalia Unified	Tulare	Hurley Elementary	57/72256-00-032	04/06/21	\$ 2,916,805			
Clovis Unified	Fresno	Maple Creek Elementary	57/62117-00-063	04/07/21	\$ 3,258,566			
Clovis Unified	Fresno	Nelson Elementary	57/62117-00-064	04/07/21	\$ 180,538			
San Bernardino City Unified	San Bernardino	Shandin Hills Middle	57/67876-00-114	04/07/21	\$ 1,984,598			
Redding Elementary	Shasta	Cypress Elementary	57/70110-00-009	04/08/21	\$ 1,860,757			
Konocti Unified	Lake	Lower Lake High	57/64022-00-015	04/13/21	\$ 966,365			

District							Estimated
District County Site Name Size Nam					50-04 Date	Estimated State	
Los Angeles Unified	District	County	Site Name	DSA Number			
Buellton Union Elementary							
Downey Unified							
San Leandro Unified Alameda Garfield Elementary \$7761291-00-022 \$50021 \$ 821,661 \$ \$ \$ \$ \$ \$ \$ \$ \$ \$ \$ \$ \$ \$ \$ \$ \$ \$							
San Leandro Unified							
Desert Sands Unified							
Martinez Unified Contra Costa Las Juntas Elementary 57/61739-00-012 05/10/21 \$ 1.616,008 \$ Nerveside Riverside Alington High 57/67216-00-049 05/14/21 \$ 1.175.470 \$ -							
Riverside Unified Riverside Alington High 57/87215-00-049 05/14/21 \$ 1,175.470 \$ 5.85814 Union High Shasta High 57/70136-00-00 05/14/21 \$ 1,705.29 \$ 5.85814 Union High Shasta Union High Shasta High 57/70136-00-00 05/12/21 \$ 1,554.899 \$ 5.85814 Union High Shasta Unified Shasta Union High Shasta Unified Shasta Union High Shasta Unified Shasta Union High Shasta Unified Shasta Union High Shasta Unified Shasta Unified Shasta Unified Shasta Unified Shasta Unified Shasta Unified Shasta Union High Shasta Union Hig							
Shasta S							
Hermosa Beach City Elementary							
Castro Valley Unified							
Pittsburg Uniffied							
Val Verde Unified							
Val Verde Unified							
Val Verde Unified							
Palm Springs Unified							
Lowell Joint							
East Side Union High							
Val Verde Unified							
Placer Union High							
San Juan Unified Sacramento Casa Roble Fundamental High 57/67447-00-070 06/11/21 \$ 2,413,857 \$ - \$ Bakersfield City Kern Bessie E. Owens Primary 57/63321-00-018 06/11/21 \$ 4,048,293 \$ - \$ \$ Bakersfield City Kern Bessie E. Owens Intermediate 57/63321-00-019 06/11/21 \$ 5,114,606 \$ - \$ \$ \$ \$ \$ \$ \$ \$ \$ \$ \$ \$ \$ \$ \$ \$ \$							
Bakersfield City Kern Bessie E. Owens Primary 57/63321-00-018 06/11/21 \$ 4,048,293 \$ - \$ Bakersfield City Kern Bessie E. Owens Intermediate 57/63321-00-019 06/11/21 \$ 5,114,606 \$ - \$ \$ Visalia Unified Tulare Mtt. Whitney High 57/763321-00-019 06/11/21 \$ 2,244,397 \$ - \$ \$ Salida Union Elementary Stanislaus Salida Elementary 57/71266-00-030 06/17/21 \$ 943,006 \$ - \$ \$ Salida Union Elementary Stanislaus Independence Charter 57/71266-00-003 06/17/21 \$ 460,501 \$ - \$ \$ Salida Union Elementary Stanislaus Mildred Perkins Elementary 57/71266-00-003 06/17/21 \$ 1,820,378 \$ - \$ \$ Salida Union Elementary Stanislaus Mildred Perkins Elementary 57/71266-00-004 06/17/21 \$ 1,820,378 \$ - \$ \$ \$ Salida Union Elementary Stanislaus Mildred Perkins Elementary 57/71266-00-003 06/18/21 \$ 1,385,171 \$ - \$ \$ \$ \$ \$ \$ \$ \$ \$ \$ \$ \$ \$ \$ \$ \$ \$							
Bakersfield City Kern Bessie E. Owens Intermediate 57/63321-00-019 06/11/21 \$ 5,114,606 \$ - Visalia Unified Tulare Mt. Whitney High 57/72256-00-033 06/14/21 \$ 2,244,397 \$ - Salida Union Elementary Stanislaus Salida Elementary 57/71266-00-002 06/17/21 \$ 943,006 \$ - Salida Union Elementary Stanislaus Independence Charter 57/71266-00-003 06/17/21 \$ 460,501 \$ - Salida Union Elementary Stanislaus Mildred Perkins Elementary 57/71266-00-004 06/17/21 \$ 1,820,378 \$ - Santa Monica-Malibu Unified Los Angeles Lincoln Middle 57/64980-00-023 06/18/21 \$ 1,820,378 \$ - Santa Monica-Malibu Unified Los Angeles Lincoln Middle 57/64980-00-023 06/18/21 \$ 1,820,378 \$ - Santa Monica-Malibu Unified San Luis Obispo Arroyo Grande High 57/68759-00-019 06/15/21 \$ 1,186,650 \$ - Santa Monica-Malibu Unified San Joaquin Wagner-Holt Elementary 57/68585-00-019 06/15/21 \$ 1,186,650 \$ - Santa Monica-Malibu Unified Santa Joaquin Wagner-Holt Elementary 57/68585-00-019 06/21/21 \$ 1,800,953 \$ - Santa Monica-Malibu Unified Santa Meal Union High 57/72769-00-003 06/25/21 \$ 1,080,953 \$ - Santa Monica-Malibu Union High 57/72769-00-003 06/25/21 \$ 1,080,953 \$ - Santa Monica-Malibu Union High 57/67710-00-027 07/07/21 \$ 5,93,663 \$ - Santa Monica-Malibu Unified San Bernardino Locust Elementary 57/68750-00-004 07/08/21 \$ 1,460,131 \$ - Santa Monica-Malibu Unified Santa Meal Meal Meal Meal Meal Meal Meal Mea							
Visalia Unified Tulare Mt. Whitney High 57/72256-00-033 06/14/21 \$ 2,244,397 \$ - Salida Union Elementary Stanislaus Salida Elementary 57/71266-00-002 06/17/21 \$ 943,006 \$ - Salida Union Elementary Stanislaus Independence Charter 57/71266-00-004 06/17/21 \$ 460,501 \$ - Salida Union Elementary Stanislaus Mildred Perkins Elementary 57/71266-00-004 06/17/21 \$ 1,820,378 \$ - Santa Monica-Malibu Unified Los Angeles Lincoln Middle 57/64890-00-023 06/18/21 \$ 1,365,171 \$ - Lucia Mar Unified San Luis Obispo Arroy Grande High 57/68759-00-019 06/15/21 \$ 1,186,650 \$ - Undified San Joaquin Wagner-Holt Elementary 57/68585-00-019 06/12/21 \$ 664,542 \$ - Wheatland Union High 57/72769-00-003 06/25/21 \$ 1,080,953 \$ - Desert Sands Unified Riverside Abraham Lincoln Elementary 57/67758-00-004 07/02/21 \$ 1,839,667 \$ - Postata Uni							
Salida Union Elementary Stanislaus Salida Elementary 57/71266-00-002 06/17/21 \$ 943,006 \$ - Salida Union Elementary Stanislaus Independence Charter 57/71266-00-003 06/17/21 \$ 460,501 \$ - Salida Union Elementary Stanislaus Mildred Perkins Elementary 57/71266-00-004 06/17/21 \$ 1,820,378 \$ - Santa Monica-Malibu Unified Los Angeles Lincoln Middle 57/64980-00-023 06/18/21 \$ 1,820,378 \$ - Lucia Mar Unified San Luis Obispo Arroyo Grande High 57/68759-00-019 06/15/21 \$ 1,186,650 \$ - Lodi Unified San Joaquin Wagner-Holt Elementary 57/68858-00-019 06/21/21 \$ 664,542 \$ - Wheatland Union High 57/767688585-00-019 06/21/21 \$ 664,542 \$ - Wheatland Unified Riverside Abraham Lincoln Elementary 57/76768-00-003 06/22/21 \$ 1,880,953 \$ - Fontana Unified Riverside Abraham Lincoln Elementary 57/76788-00-024 07/02/21 \$ 1,880,963 \$ -		Tulare					
Salida Union Elementary Stanislaus Independence Charter 57/71266-00-003 06/17/21 \$ 460,501 \$ - Salida Union Elementary Stanislaus Mildred Perkins Elementary 57/71266-00-004 06/17/21 \$ 1,820,378 \$ - Santa Monica-Malibu Unified Los Angeles Lincoln Middle 57/64980-00-023 06/18/21 \$ 1,365,171 \$ - Lucia Mar Unified San Luis Obispo Arroyo Grande High 57/68759-00-019 06/21/21 \$ 1,186,650 \$ - Lodi Unified San Joaquin Wagner-Holt Elementary 57/68585-00-019 06/21/21 \$ 664,542 \$ - Wheatland Union High Yuba Wheatland Union High 57/72769-00-003 06/25/21 \$ 1,080,953 \$ - Webeatland Unified Riverside Abraham Lincoln Elementary 57/67058-00-024 07/02/21 \$ 1,839,667 \$ - Fontana Unified San Bernardino Locust Elementary 57/67058-00-024 07/02/21 \$ 1,839,667 \$ - Anderson Unified Fresno Mendota High 57/76710-00-027 07/08/21 \$ 1,460,131							
Salida Union Elementary Stanislaus Mildred Perkins Elementary 57/71266-00-004 06/17/21 \$ 1,820,378 \$ - Sant Monica-Malibu Unified Los Angeles Lincoln Middle 57/64980-00-023 06/18/21 \$ 1,365,171 \$ - Lucia Mar Unified San Luis Obispo Arroyo Grande High 57/68759-00-019 06/15/21 \$ 1,366,510 \$ - Lodi Unified San Joaquin Wagner-Holt Elementary 57/68585-00-019 06/21/21 664,542 \$ - Wheatland Union High 57/76790-00-003 06/25/21 \$ 1,080,953 \$ - Wheatland Union High 57/767958-00-004 07/02/21 \$ 1,839,667 \$ - Wheatland Union High 57/67058-00-004 07/07/21 \$ 1,839,667 \$ - Desert Sands Unified Riverside Abraham Lincoln Elementary 57/67058-00-004 07/07/21 \$ 1,839,667 \$ - Fontana Unified San Bernardino Locust Elementary 57/67710-00-027 07/07/21 \$ 593,663 \$ - Anderson Unified San Bernardino Mendota High 57/769856-00-004 07		+					
Santa Monica-Malibu Unified Los Angeles Lincoln Middle 57/64980-00-023 06/18/21 \$ 1,365,171 \$ - Lucia Mar Unified San Luis Obispo Arroyo Grande High 57/68759-00-019 06/15/21 \$ 1,186,650 \$ - Lodi Unified San Joaquin Wagner-Holt Elementary 57/68585-00-019 06/21/21 \$ 664,542 \$ - Wheatland Union High 57/72769-00-003 06/25/21 \$ 1,080,953 \$ - Desert Sands Unified Riverside Abraham Lincoln Elementary 57/67058-00-024 07/02/21 \$ 1,839,667 \$ - Fontana Unified San Bernardino Locust Elementary 57/67710-00-027 07/07/21 \$ 593,663 \$ - Anderson Union High Shasta West Valley High 57/69856-00-004 07/08/21 \$ 1,460,131 \$ - Mendota Unified Fresno Mendota High 57/75127-00-007 07/08/21 \$ 2,400,209 \$ - Chino Valley Unified San Bernardino Butterfield Ranch Elementary 57/67678-00-034 07/08/21 \$ 2,084,162 \$ - Chino Valley Unified<							
Lucia Mar Unified San Luis Obispo Arroyo Grande High 57/68759-00-019 06/15/21 \$ 1,186,650 \$ - Lodi Unified San Joaquin Wagner-Holt Elementary 57/68585-00-019 06/21/21 \$ 664,542 \$ - Wheatland Union High Yuba Wheatland Union High 57/72769-00-003 06/25/21 \$ 1,080,953 \$ - Desert Sands Unified Riverside Abraham Lincoln Elementary 57/6708-00-024 07/02/21 \$ 1,839,667 \$ - Fontana Unified San Bernardino Locust Elementary 57/67710-00-027 07/07/21 \$ 59,663 \$ - Anderson Union High Shasta West Valley High 57/69856-00-004 07/08/21 \$ 1,460,131 \$ - Mendota Unified Fresno Mendota High 57/75127-00-007 07/08/21 \$ 2,400,209 \$ - Chino Valley Unified San Bernardino Hidden Trails Elementary 57/67678-00-034 07/08/21 \$ 2,084,162 \$ - Chino Valley Unified San Bernardino Butterfield Ranch Elementary 57/67678-00-035 07/08/21 \$ 2,084,162 <		Los Angeles					
Lodi Unified San Joaquin Wagner-Holt Elementary 57/68585-00-019 06/21/21 \$ 664,542 \$ - Wheatland Union High Yuba Wheatland Union High 57/72769-00-003 06/25/21 \$ 1,080,953 \$ - Desert Sands Unified Riverside Abraham Lincoln Elementary 57/67058-00-024 07/02/21 \$ 1,839,667 \$ - Fontana Unified San Bernardino Locust Elementary 57/67710-00-027 07/07/21 \$ 593,663 \$ - Anderson Union High Shasta West Valley High 57/69856-00-004 07/08/21 \$ 1,460,131 \$ - Mendota Unified Fresno Mendota High 57/75127-00-007 07/08/21 \$ 2,400,209 \$ - Chino Valley Unified San Bernardino Hidden Trails Elementary 57/67678-00-034 07/08/21 \$ 2,084,162 \$ - Chino Valley Unified San Bernardino Butterfield Ranch Elementary 57/67678-00-035 07/08/21 \$ 2,084,162 \$ - Wacaville Unified Solano Edwin Markham Elementary 57/75333-00-013 07/13/21 \$ 3,557,507 <t< td=""><td>Lucia Mar Unified</td><td></td><td>Arroyo Grande High</td><td></td><td></td><td></td><td></td></t<>	Lucia Mar Unified		Arroyo Grande High				
Wheatland Union High Yuba Wheatland Union High 57/72769-00-003 06/25/21 \$ 1,080,953 \$ - Desert Sands Unified Riverside Abraham Lincoln Elementary 57/67058-00-024 07/02/21 \$ 1,839,667 \$ - Fontana Unified San Bernardino Locust Elementary 57/67710-00-027 07/07/21 \$ 593,663 \$ - Anderson Union High Shasta West Valley High 57/69856-00-004 07/08/21 \$ 1,460,131 \$ - Mendota Unified Fresno Mendota High 57/75127-00-007 07/08/21 \$ 2,400,209 \$ - Chino Valley Unified San Bernardino Hidden Trails Elementary 57/67678-00-034 07/08/21 \$ 2,084,162 \$ - Chino Valley Unified San Bernardino Butterfield Ranch Elementary 57/67678-00-034 07/08/21 \$ 2,084,162 \$ - Wanhattan Beach Unified Los Angeles Grand View Elementary 57/75533-00-013 07/08/21 \$ 3,857,507 \$ - Vacaville Unified Solano Edwin Markham Elementary 57/70573-00-017 07/16/21 \$ 3,873,519 <td>Lodi Unified</td> <td>San Joaquin</td> <td></td> <td>57/68585-00-019</td> <td>06/21/21</td> <td>\$ 664,542</td> <td>\$ -</td>	Lodi Unified	San Joaquin		57/68585-00-019	06/21/21	\$ 664,542	\$ -
Desert Sands Unified Riverside Abraham Lincoln Elementary 57/67058-00-024 07/02/21 \$ 1,839,667 \$ - Fontana Unified San Bernardino Locust Elementary 57/67710-00-027 07/07/21 \$ 593,663 \$ - Anderson Union High Shasta West Valley High 57/69856-00-004 07/08/21 \$ 1,460,131 \$ - Mendota Unified Fresno Mendota High 57/75127-00-007 07/08/21 \$ 2,400,209 \$ - Chino Valley Unified San Bernardino Hidden Trails Elementary 57/67678-00-034 07/08/21 \$ 2,084,162 \$ - Chino Valley Unified San Bernardino Butterfield Ranch Elementary 57/67678-00-035 07/08/21 \$ 2,084,162 \$ - Manhattan Beach Unified Los Angeles Grand View Elementary 57/75333-00-013 07/13/21 \$ 3,557,507 \$ - Vacaville Unified Solano Edwin Markham Elementary 57/70573-00-017 07/16/21 \$ 3,873,519 \$ - Long Beach Unified Los Angeles Robinson Academy 57/64725-00-006 07/21/21 \$ 4,793,886 <td>Wheatland Union High</td> <td>Yuba</td> <td></td> <td>57/72769-00-003</td> <td>06/25/21</td> <td>\$ 1,080,953</td> <td>\$ -</td>	Wheatland Union High	Yuba		57/72769-00-003	06/25/21	\$ 1,080,953	\$ -
Anderson Union High Shasta West Valley High 57/69856-00-004 07/08/21 \$ 1,460,131 \$ - Mendota Unified Fresno Mendota High 57/75127-00-007 07/08/21 \$ 2,400,209 \$ - Chino Valley Unified San Bernardino Hidden Trails Elementary 57/67678-00-034 07/08/21 \$ 2,084,162 \$ - Chino Valley Unified San Bernardino Butterfield Ranch Elementary 57/67678-00-035 07/08/21 \$ 2,084,162 \$ - Manhattan Beach Unified Los Angeles Grand View Elementary 57/75333-00-013 07/13/21 \$ 3,557,507 \$ - Vacaville Unified Solano Edwin Markham Elementary 57/70573-00-017 07/16/21 \$ 3,873,519 \$ - Long Beach Unified Los Angeles Robinson Academy 57/64725-00-006 07/21/21 \$ 4,793,886 \$ - Pleasanton Unified Alameda Amador Valley High 57/75101-00-018 07/21/21 \$ 1,552,152 \$ - Atascadero Unified San Luis Obispo San Benito Elementary 57/68700-00-012 07/30/21 \$ 2,726,484	Desert Sands Unified	Riverside	Abraham Lincoln Elementary	57/67058-00-024	07/02/21	\$ 1,839,667	\$ -
Mendota Unified Fresno Mendota High 57/75127-00-007 07/08/21 \$ 2,400,209 \$ - Chino Valley Unified San Bernardino Hidden Trails Elementary 57/67678-00-034 07/08/21 \$ 2,084,162 \$ - Chino Valley Unified San Bernardino Butterfield Ranch Elementary 57/67678-00-035 07/08/21 \$ 2,084,162 \$ - Manhattan Beach Unified Los Angeles Grand View Elementary 57/75333-00-013 07/13/21 \$ 3,557,507 \$ - Vacaville Unified Solano Edwin Markham Elementary 57/70573-00-017 07/16/21 \$ 3,873,519 \$ - Long Beach Unified Los Angeles Robinson Academy 57/64725-00-006 07/21/21 \$ 4,793,886 \$ - Pleasanton Unified Alameda Amador Valley High 57/75101-00-018 07/21/21 \$ 1,552,152 \$ - Atascadero Unified San Luis Obispo San Benito Elementary 57/68700-00-012 07/30/21 \$ 2,726,484 \$ -	Fontana Unified	San Bernardino	Locust Elementary	57/67710-00-027	07/07/21	\$ 593,663	\$ -
Chino Valley Unified San Bernardino Hidden Trails Elementary 57/67678-00-034 07/08/21 \$ 2,084,162 \$ - Chino Valley Unified San Bernardino Butterfield Ranch Elementary 57/67678-00-035 07/08/21 \$ 2,084,162 \$ - Manhattan Beach Unified Los Angeles Grand View Elementary 57/75333-00-013 07/13/21 \$ 3,557,507 \$ - Vacaville Unified Solano Edwin Markham Elementary 57/70573-00-017 07/16/21 \$ 3,873,519 \$ - Long Beach Unified Los Angeles Robinson Academy 57/64725-00-006 07/21/21 \$ 4,793,886 \$ - Pleasanton Unified Alameda Amador Valley High 57/75101-00-018 07/21/21 \$ 1,552,152 \$ - Atascadero Unified San Luis Obispo San Benito Elementary 57/68700-00-012 07/30/21 \$ 2,726,484 \$ -	Anderson Union High	Shasta	West Valley High	57/69856-00-004	07/08/21	\$ 1,460,131	\$ -
Chino Valley Unified San Bernardino Hidden Trails Elementary 57/67678-00-034 07/08/21 \$ 2,084,162 \$ - Chino Valley Unified San Bernardino Butterfield Ranch Elementary 57/67678-00-035 07/08/21 \$ 2,084,162 \$ - Manhattan Beach Unified Los Angeles Grand View Elementary 57/75333-00-013 07/13/21 \$ 3,557,507 \$ - Vacaville Unified Solano Edwin Markham Elementary 57/70573-00-017 07/16/21 \$ 3,873,519 \$ - Long Beach Unified Los Angeles Robinson Academy 57/64725-00-006 07/21/21 \$ 4,793,886 \$ - Pleasanton Unified Alameda Amador Valley High 57/75101-00-018 07/21/21 \$ 1,552,152 \$ - Atascadero Unified San Luis Obispo San Benito Elementary 57/68700-00-012 07/30/21 \$ 2,726,484 \$ -	Mendota Unified	Fresno	Mendota High	57/75127-00-007	07/08/21	\$ 2,400,209	\$ -
Chino Valley Unified San Bernardino Butterfield Ranch Elementary 57/67678-00-035 07/08/21 \$ 2,084,162 \$ - Manhattan Beach Unified Los Angeles Grand View Elementary 57/75333-00-013 07/13/21 \$ 3,557,507 \$ - Vacaville Unified Solano Edwin Markham Elementary 57/70573-00-017 07/16/21 \$ 3,873,519 \$ - Long Beach Unified Los Angeles Robinson Academy 57/64725-00-006 07/21/21 \$ 4,793,886 \$ - Pleasanton Unified Alameda Amador Valley High 57/75101-00-018 07/21/21 \$ 1,552,152 \$ - Atascadero Unified San Luis Obispo San Benito Elementary 57/68700-00-012 07/30/21 \$ 2,726,484 \$ -	Chino Valley Unified	San Bernardino		57/67678-00-034	07/08/21		
Vacaville Unified Solano Edwin Markham Elementary 57/70573-00-017 07/16/21 \$ 3,873,519 \$ - Long Beach Unified Los Angeles Robinson Academy 57/64725-00-006 07/21/21 \$ 4,793,886 \$ - Pleasanton Unified Alameda Amador Valley High 57/75101-00-018 07/21/21 \$ 1,552,152 \$ - Atascadero Unified San Luis Obispo San Benito Elementary 57/68700-00-012 07/30/21 \$ 2,726,484 \$ -		San Bernardino	Butterfield Ranch Elementary	57/67678-00-035	07/08/21		
Vacaville Unified Solano Edwin Markham Elementary 57/70573-00-017 07/16/21 \$ 3,873,519 \$ - Long Beach Unified Los Angeles Robinson Academy 57/64725-00-006 07/21/21 \$ 4,793,886 \$ - Pleasanton Unified Alameda Amador Valley High 57/75101-00-018 07/21/21 \$ 1,552,152 \$ - Atascadero Unified San Luis Obispo San Benito Elementary 57/68700-00-012 07/30/21 \$ 2,726,484 \$ -		Los Angeles					
Long Beach Unified Los Angeles Robinson Academy 57/64725-00-006 07/21/21 \$ 4,793,886 \$ - Pleasanton Unified Alameda Amador Valley High 57/75101-00-018 07/21/21 \$ 1,552,152 \$ - Atascadero Unified San Luis Obispo San Benito Elementary 57/68700-00-012 07/30/21 \$ 2,726,484 \$ -	Vacaville Unified						
Pleasanton Unified Alameda Amador Valley High 57/75101-00-018 07/21/21 \$ 1,552,152 \$ - Atascadero Unified San Luis Obispo San Benito Elementary 57/68700-00-012 07/30/21 \$ 2,726,484 \$ -							
Atascadero Unified San Luis Obispo San Benito Elementary 57/68700-00-012 07/30/21 \$ 2,726,484 \$ -							
	Atascadero Unified						
,	Clovis Unified	Fresno	Cole Elementary	57/62117-00-065	08/03/21		

District County Site Name Dist Name Received Grant Hardship (b)							Estimated
San Ardo Union Elementary					50-04 Date	Estimated State	Financial
Los Angeles Unified	District	County	Site Name	DSA Number	Received	Grant (a)	Hardship (b)
Los Angeles Unified	San Ardo Union Elementary	Monterey	San Ardo Elementary	57/66175-00-001	08/06/21	\$ 904,499	\$ -
East Side Union High				57/64733-00-733	08/10/21		
Livermore Valley Joint Unified			James Lick High	57/69427-00-041	08/11/21	\$ 9,249,390	\$ -
Los Angeles Hughes Middle 57/64725-00-047 08/13/21 \$ 10,336,081 \$ 5.	Livermore Valley Joint Unified	Alameda		57/61200-00-031	08/12/21	\$ 2,952,077	\$ -
Shasta Union High		Los Angeles	Hughes Middle	57/64725-00-047	08/13/21	\$ 10,336,081	\$ -
Fowler Unified Fresno Marshall Elementary 5762158-00-005 08/16/21 \$ 533,663 \$			Enterprise High	57/70136-00-006	08/13/21	\$ 405,965	\$ -
Val Verde Unified	Fowler Unified	Fresno		57/62158-00-005	08/16/21		
Chico Unified	Val Verde Unified		Rainbow Ridge Elementary	57/75242-00-008	08/16/21	\$ 3,183,778	\$ -
Chico Unified	Mountain View-Los Altos Union High	Santa Clara		57/69609-00-006			
Simi Valley Unified		Butte	Pleasant Valley High	57/61424-00-011	08/20/21	\$ 1,143,544	\$ -
Simi Valley Unified			Simi Valley High				
Los Angeles Unified							
Cloverdale Unified		Los Angeles					
Efferson Elementary							
San Juan Unified							
Frostro	·						
Irvine Unified			Malaga Elementary				
Elk Grove Unified							
Elk Grove Unified Sacramento Joseph Kerr Middle \$7/67314-00-039 09/15/21 \$ 1,887,743 \$ -			Pleasant Grove Elementary				
San Luis Coastal Unified San Luis Obispo Bishop's Peak Elementary 57/68809-00-029 09/23/21 \$ 1,028,097 \$ 1,029,097							
Val Verde Unified	San Luis Coastal Unified	San Luis Obispo	Bishop's Peak Elementary	57/68809-00-029	09/23/21		
Newport-Mesa Unified							
Hemet Unified	Newport-Mesa Unified						
Hemet Unified	Newport-Mesa Unified	Orange	Horace Ensign Intermediate	57/66597-00-053	09/27/21	\$ 3,521,366	\$ -
Sequoia Union Elementary	Hemet Unified			57/67082-00-012	09/27/21		
Sequoia Union Elementary	Victor Valley Union High	San Bernardino	Silverado High	57/67934-00-005	09/27/21	\$ 13,912,788	\$ -
Fower Unified			Sequoia Union Elementary	57/72116-00-002	09/29/21	\$ 2,272,945	\$ -
San Leandro Unified Alameda McKinley Elementary 57/61291-00-024 10/11/21 \$ 572,174 \$ - San Leandro Unified Alameda Washington Elementary 57/61291-00-025 10/11/21 \$ 635,413 \$ - San Marcos Unified San Diego Richland Elementary 57/73791-00-011 10/12/21 \$ 2,410,423 \$ - Santa Cruz City High Santa Cruz High 57/69823-00-014 10/13/21 \$ 1,097,306 \$ - Val Verde Unified Riverside Mary McLeod Bethune Elementary 57/75242-00-010 10/13/21 \$ 3,927,022 \$ - Val Verde Unified Riverside El Potrero Elementary 57/75242-00-011 10/14/21 \$ 1,085,424 \$ - San Bernardino City Unified San Bernardino Del Rosa Elementary 57/67876-00-115 10/15/21 \$ 4,576,808 \$ - San Bernardino City Unified San Bernardino Warm Springs Elementary 57/67876-00-015 10/15/21 \$ 4,811,962 \$ - Windsor Unified Sonoma Mattie Washburn Elementary 57/75358-00-005 10/20/21 \$ 2,467,229	Fowler Unified	Fresno		57/62158-00-007	10/07/21	\$ 1,620,174	\$ -
San Leandro Unified Alameda McKinley Elementary 57/61291-00-024 10/11/21 \$ 572,174 \$ - San Leandro Unified Alameda Washington Elementary 57/61291-00-025 10/11/21 \$ 635,413 \$ - San Marcos Unified San Diego Richland Elementary 57/73791-00-011 10/12/21 \$ 2,410,423 \$ - Santa Cruz City High Santa Cruz High 57/69823-00-014 10/13/21 \$ 1,097,306 \$ - Val Verde Unified Riverside Mary McLeod Bethune Elementary 57/75242-00-010 10/13/21 \$ 3,927,022 \$ - Val Verde Unified Riverside El Potrero Elementary 57/75242-00-011 10/14/21 \$ 1,085,424 \$ - San Bernardino City Unified San Bernardino Del Rosa Elementary 57/67876-00-115 10/15/21 \$ 4,576,808 \$ - San Bernardino City Unified San Bernardino Warm Springs Elementary 57/67876-00-115 10/15/21 \$ 4,811,962 \$ - Windsor Unified San Marcos Unified San Bernardino Warm Springs Elementary 57/75358-00-005 10/20/21	Newport-Mesa Unified	Orange	Costa Mesa High	57/66597-00-054	10/08/21	\$ 2,661,188	\$ -
San Leandro Unified Alameda Washington Elementary 57/61291-00-025 10/11/21 \$ 635,413 \$ - San Marcos Unified San Diego Richland Elementary 57/73791-00-011 10/12/21 \$ 2,410,423 \$ - Santa Cruz City High Santa Cruz Santa Cruz High 57/69823-00-014 10/13/21 \$ 1,097,306 \$ - Val Verde Unified Riverside Mary McLeod Bethune Elementary 57/75242-00-010 10/13/21 \$ 3,927,022 \$ - Val Verde Unified Riverside El Potrero Elementary 57/75242-00-011 10/14/21 \$ 1,085,424 \$ - San Bernardino City Unified San Bernardino Del Rosa Elementary 57/67876-00-011 10/14/21 \$ 4,576,808 \$ - San Bernardino City Unified San Bernardino Warm Springs Elementary 57/67876-00-116 10/15/21 \$ 4,576,808 \$ - San Bernardino City Unified San Bernardino Mattie Washburn Elementary 57/75358-00-011 10/15/21 \$ 4,811,962 \$ - McCabe Union Elementary McCabe Elementary 57/63180-00-002 10/25/21 \$	San Leandro Unified		McKinley Elementary	57/61291-00-024	10/11/21	\$ 572,174	\$ -
San Marcos Unified San Diego Richland Elementary 57/73791-00-011 10/12/21 \$ 2,410,423 \$ - Santa Cruz City High Santa Cruz Santa Cruz High 57/69823-00-014 10/13/21 \$ 1,097,306 \$ - Val Verde Unified Riverside Mary McLeod Bethune Elementary 57/75242-00-010 10/13/21 \$ 3,927,022 \$ - Val Verde Unified Riverside El Potrero Elementary 57/75242-00-011 10/14/21 \$ 1,085,424 \$ - San Bernardino City Unified San Bernardino Del Rosa Elementary 57/67876-00-115 10/15/21 \$ 4,576,808 \$ - San Bernardino City Unified San Bernardino Warm Springs Elementary 57/67876-00-115 10/15/21 \$ 4,811,962 \$ - Windsor Unified Sonoma Mattie Washburn Elementary 57/75358-00-005 10/20/21 \$ 2,467,229 \$ - McCabe Union Elementary McCabe Elementary 57/63180-00-002 10/25/21 \$ 877,698 \$ 587,878 Lowell Joint Los Angeles Jordan Elementary 57/64766-00-004 10/26/21 \$ 2,685,245	San Leandro Unified	Alameda		57/61291-00-025	10/11/21	\$ 635,413	\$ -
Val Verde Unified Riverside Mary McLeod Bethune Elementary 57/75242-00-010 10/13/21 \$ 3,927,022 \$ - Val Verde Unified Riverside El Potrero Elementary 57/75242-00-011 10/14/21 \$ 1,085,424 \$ - San Bernardino City Unified San Bernardino Del Rosa Elementary 57/67876-00-115 10/15/21 \$ 4,576,808 \$ - San Bernardino City Unified San Bernardino Warm Springs Elementary 57/67876-00-116 10/15/21 \$ 4,811,962 \$ - Windsor Unified Sonoma Mattie Washburn Elementary 57/75358-00-005 10/20/21 \$ 2,467,229 \$ - McCabe Union Elementary Imperial McCabe Elementary 57/63180-00-002 10/25/21 \$ 877,698 \$ 587,878 Lowell Joint Los Angeles Jordan Elementary 57/64766-00-004 10/26/21 \$ 2,685,245 \$ - Sutter Union High Sutter High 57/71449-00-003 10/27/21 \$ 1,958,886 \$ 1,305,924 Los Angeles Sherman Oaks Center for Enriched Studies 57/64733-00-736 10/29/21 \$ 15,234,395 \$ - <td>San Marcos Unified</td> <td>San Diego</td> <td>Richland Elementary</td> <td>57/73791-00-011</td> <td>10/12/21</td> <td></td> <td></td>	San Marcos Unified	San Diego	Richland Elementary	57/73791-00-011	10/12/21		
Val Verde Unified Riverside El Potrero Elementary 57/75242-00-011 10/14/21 \$ 1,085,424 \$ - San Bernardino City Unified San Bernardino Del Rosa Elementary 57/67876-00-115 10/15/21 \$ 4,576,808 \$ - San Bernardino City Unified San Bernardino Warm Springs Elementary 57/67876-00-116 10/15/21 \$ 4,811,962 \$ - Windsor Unified Sonoma Mattie Washburn Elementary 57/75358-00-005 10/20/21 \$ 2,467,229 \$ - McCabe Union Elementary Imperial McCabe Elementary 57/63180-00-002 10/25/21 \$ 877,698 \$ 587,878 Lowell Joint Los Angeles Jordan Elementary 57/64766-00-004 10/26/21 \$ 2,685,245 - Sutter Union High Sutter High 57/71449-00-003 10/27/21 \$ 1,958,886 \$ 1,305,924 Los Angeles Unified Los Angeles Sherman Oaks Center for Enriched Studies 57/64733-00-736 10/29/21 \$ 15,234,395 \$ -	Santa Cruz City High	Santa Cruz	Santa Cruz High	57/69823-00-014	10/13/21	\$ 1,097,306	\$ -
San Bernardino City Unified San Bernardino Del Rosa Elementary 57/67876-00-115 10/15/21 \$ 4,576,808 \$ - San Bernardino City Unified San Bernardino Warm Springs Elementary 57/67876-00-116 10/15/21 \$ 4,811,962 \$ - Windsor Unified Sonoma Mattie Washburn Elementary 57/75358-00-005 10/20/21 \$ 2,467,229 \$ - McCabe Union Elementary Imperial McCabe Elementary 57/63180-00-002 10/25/21 \$ 877,698 \$ 587,878 Lowell Joint Los Angeles Jordan Elementary 57/64766-00-004 10/26/21 \$ 2,685,245 \$ - Sutter Union High Sutter High 57/71449-00-003 10/27/21 \$ 1,958,886 \$ 1,305,924 Los Angeles Unified Los Angeles Sherman Oaks Center for Enriched Studies 57/64733-00-736 10/29/21 \$ 15,234,395 \$ -	Val Verde Unified	Riverside	Mary McLeod Bethune Elementary	57/75242-00-010	10/13/21	\$ 3,927,022	\$ -
San Bernardino City Unified San Bernardino Del Rosa Elementary 57/67876-00-115 10/15/21 \$ 4,576,808 \$ - San Bernardino City Unified San Bernardino Warm Springs Elementary 57/67876-00-116 10/15/21 \$ 4,811,962 \$ - Windsor Unified Sonoma Mattie Washburn Elementary 57/75358-00-005 10/20/21 \$ 2,467,229 \$ - McCabe Union Elementary Imperial McCabe Elementary 57/63180-00-002 10/25/21 \$ 877,698 \$ 587,878 Lowell Joint Los Angeles Jordan Elementary 57/64766-00-004 10/26/21 \$ 2,685,245 \$ - Sutter Union High Sutter High 57/71449-00-003 10/27/21 \$ 1,958,886 \$ 1,305,924 Los Angeles Unified Los Angeles Sherman Oaks Center for Enriched Studies 57/64733-00-736 10/29/21 \$ 15,234,395 \$ -	Val Verde Unified	Riverside	El Potrero Elementary	57/75242-00-011	10/14/21	\$ 1,085,424	\$ -
San Bernardino City Unified San Bernardino Warm Springs Elementary 57/67876-00-116 10/15/21 \$ 4,811,962 \$ - Windsor Unified Sonoma Mattie Washburn Elementary 57/75358-00-005 10/20/21 \$ 2,467,229 \$ - McCabe Union Elementary Imperial McCabe Elementary 57/63180-00-002 10/25/21 \$ 877,698 \$ 587,878 Lowell Joint Los Angeles Jordan Elementary 57/64766-00-004 10/26/21 \$ 2,685,245 \$ - Sutter Union High Sutter High 57/71449-00-003 10/27/21 \$ 1,958,886 \$ 1,305,924 Los Angeles Unified Los Angeles Sherman Oaks Center for Enriched Studies 57/64733-00-736 10/29/21 \$ 15,234,395 \$ -	San Bernardino City Unified	San Bernardino	Del Rosa Elementary	57/67876-00-115	10/15/21		
Windsor Unified Sonoma Mattie Washburn Elementary 57/75358-00-005 10/20/21 \$ 2,467,229 \$ - McCabe Union Elementary Imperial McCabe Elementary 57/63180-00-002 10/25/21 \$ 877,698 \$ 587,878 Lowell Joint Los Angeles Jordan Elementary 57/64766-00-004 10/26/21 \$ 2,685,245 \$ - Sutter Union High Sutter High 57/71449-00-003 10/27/21 \$ 1,958,886 \$ 1,305,924 Los Angeles Unified Los Angeles Sherman Oaks Center for Enriched Studies 57/64733-00-736 10/29/21 \$ 15,234,395 \$ -	San Bernardino City Unified	San Bernardino	Warm Springs Elementary	57/67876-00-116	10/15/21		
McCabe Union Elementary Imperial McCabe Elementary 57/63180-00-002 10/25/21 \$ 877,698 \$ 587,878 Lowell Joint Los Angeles Jordan Elementary 57/64766-00-004 10/26/21 \$ 2,685,245 \$ - Sutter Union High Sutter Sutter High 57/71449-00-003 10/27/21 \$ 1,958,886 \$ 1,305,924 Los Angeles Unified Los Angeles Sherman Oaks Center for Enriched Studies 57/64733-00-736 10/29/21 \$ 15,234,395 \$ -		Sonoma					
Lowell Joint Los Angeles Jordan Elementary 57/64766-00-004 10/26/21 \$ 2,685,245 \$ - Sutter Union High Sutter Sutter High 57/71449-00-003 10/27/21 \$ 1,958,886 \$ 1,305,924 Los Angeles Unified Los Angeles Sherman Oaks Center for Enriched Studies 57/64733-00-736 10/29/21 \$ 15,234,395 \$ -			· · · · · · · · · · · · · · · · · · ·				
Sutter Union High Sutter Sutter High 57/71449-00-003 10/27/21 \$ 1,958,886 \$ 1,305,924 Los Angeles Unified Los Angeles Sherman Oaks Center for Enriched Studies 57/64733-00-736 10/29/21 \$ 15,234,395 \$ -							
Los Angeles Unified Los Angeles Sherman Oaks Center for Enriched Studies 57/64733-00-736 10/29/21 \$ 15,234,395 \$ -			1				
		+	1				

						Estimated
				50-04 Date	Estimated State	Financial
District	County	Site Name	DSA Number	Received	Grant (a)	Hardship (b)
Vallejo City Unified	Solano	Vallejo High	57/70581-00-022	11/02/21	\$ 7,334,265	
Compton Unified	Los Angeles	Compton High	57/73437-01-044	11/09/21	\$ 11,859,646	
Thermalito Union Elementary	Butte	Poplar Avenue Elementary	57/61549-00-007	11/15/21	\$ 2,145,740	
Los Angeles Unified	Los Angeles	Theodore Roosevelt Senior High	57/64733-05-019	11/15/21	\$ 26,510,715	
San Bernardino City Unified	San Bernardino	Rio Vista Elementary	57/67876-00-117	11/15/21	\$ 1,706,152	
San Bernardino City Unified	San Bernardino	Barton Elementary	57/67876-00-118	11/15/21	\$ 1,969,764	
San Bernardino City Unified	San Bernardino	Cole Elementary	57/67876-00-119	11/15/21	\$ 312,681	
San Juan Unified	Sacramento	Arden Middle	57/67447-00-072	11/17/21	\$ 5,618,883	
Surprise Valley Joint Unified	Modoc	Surprise Valley High	57/65896-00-002	11/24/21	\$ 92,981	
Pittsburg Unified	Contra Costa	Willow Cove Elementary	57/61788-00-012	12/07/21	\$ 3,407,170	
San Diego Unified	San Diego	Linda Vista Elementary	57/68338-00-269	12/08/21	\$ 2,023,418	
San Diego Unified	San Diego	La Jolla Elementary	57/68338-00-270	12/09/21	\$ 2,506,714	
San Diego Unified	San Diego	Clairemont Canyons Academy	57/68338-00-271	12/09/21	\$ 1,588,882	
San Diego Unified	San Diego	Spreckels Elementary	57/68338-00-272	12/10/21	\$ 3,371,438	
Glendale Unified	Los Angeles	Benjamin Franklin Elementary	57/64568-00-050	12/17/21	\$ 2,693,602	
San Juan Unified	Sacramento	Greer Elementary	57/67447-00-073	12/17/21	\$ 2,122,725	
San Juan Unified	Sacramento	Sylvan Middle	57/67447-00-074	12/17/21	\$ 3,421,146	
Hermosa Beach City Elementary	Los Angeles	Hermosa Valley Elementary	57/64600-00-011	12/20/21		\$ -
Long Beach Unified	Los Angeles	Fremont Elementary	57/64725-00-048	12/20/21	\$ 3,811,046	
Stockton Unified	San Joaquin	Montezuma Elementary	57/68676-00-043	12/20/21	\$ 3,941,683	
Snowline Joint Unified	San Bernardino	Serrano High	57/73957-00-002	12/20/21	\$ 26,786,772	
Los Angeles Unified	Los Angeles	Pio Pico Middle	57/64733-00-737	12/23/21	\$ 3,881,973	\$ -
Los Angeles Unified	Los Angeles	Los Angeles Polytechnic High	57/64733-38-024	12/23/21	\$ 18,394,736	\$ -
Hanford Joint Union High	Kings	Hanford West High	57/63925-00-006	01/03/22	\$ 6,324,560	\$ -
Hanford Joint Union High	Kings	Hanford High	57/63925-00-007	01/03/22	\$ 9,031,588	\$ -
Cloverdale Unified	Sonoma	Jefferson Elementary	57/70656-00-004	01/03/22	\$ 226,175	\$ 150,783
San Juan Unified	Sacramento	Dyer-Kelly Elementary	57/67447-00-075	01/04/22	\$ 2,639,171	\$ -
South Pasadena Unified	Los Angeles	Arroyo Vista Elementary	57/65029-00-007	01/06/22	\$ 2,037,319	\$ -
South Pasadena Unified	Los Angeles	Monterey Hills Elementary	57/65029-00-008	01/06/22	\$ 2,764,964	
South Pasadena Unified	Los Angeles	Marengo Elementary	57/65029-00-009	01/06/22	\$ 1,300,812	
Santa Monica-Malibu Unified	Los Angeles	Santa Monica High	57/64980-00-024	01/07/22	\$ 2,263,976	
Lodi Unified	San Joaquin	Lodi High	57/68585-00-020	01/07/22	\$ 12,701,506	
Santa Monica-Malibu Unified	Los Angeles	Malibu Elementary	57/64980-00-025	01/10/22	\$ 211,730	
Santa Monica-Malibu Unified	Los Angeles	Roosevelt Elementary	57/64980-00-026	01/10/22	\$ 253,045	
San Juan Unified	Sacramento	Del Campo High	57/67447-00-076	01/11/22	\$ 1,718,782	
Vacaville Unified	Solano	Willis Jepson Middle	57/70573-00-018	01/12/22	\$ 2,510,040	
Lucia Mar Unified	San Luis Obispo	Dana Elementary	57/68759-00-020	01/13/22	\$ 1,545,027	
San Francisco Unified	San Francisco	Marina Middle	57/68478-79-006	01/14/22	\$ 5,087,190	
Visalia Unified	Tulare	Green Acres Middle	57/72256-00-034	01/18/22	\$ 5,041,833	
Mendocino Unified	Mendocino	Mendocino High	57/65581-00-007	01/19/22	\$ 1,822,028	
Oakland Unified	Alameda	Fremont High	57/61259-00-072	01/20/22	\$ 13,081,284	
Fremont Union High	Santa Clara	Cupertino High	57/69468-00-017	01/25/22	\$ 2,883,779	
Fremont Union High	Santa Clara	Fremont High	57/69468-00-018	01/25/22	\$ 1,831,159	\$ -

District							Estimated
Femont Union High					50-04 Date	Estimated State	Financial
Lucia Mar Uniffed	District	County	Site Name	DSA Number	Received	Grant (a)	Hardship (b)
Lucia Mar Unified	Fremont Union High	Santa Clara	Monta Vista High	57/69468-00-019	01/25/22	\$ 824,211	\$ -
Shiloh Elementary	Lucia Mar Unified	San Luis Obispo	Branch Elementary	57/68759-00-021	01/26/22	\$ 1,198,935	\$ -
San Ramon Valley Unified	Lucia Mar Unified	San Luis Obispo	Shell Beach Elementary	57/68759-00-022	01/26/22	\$ 1,267,161	\$ -
Santa Monica-Malibu Unified Los Angeles Will Rogers Elementary 57/64980-00-027 02/02/2 \$ 274,399 \$.	Shiloh Elementary	Stanislaus	Shiloh Elementary	57/71274-00-002	01/26/22	\$ 692,087	\$ -
Santa Monica-Malibu Unified Los Angeles John Adams Middle 57/64980-00-028 02/02/22 \$ 485.570 \$ Redlands Unified San Bernardino Lugonia Elementary 57/67843-00-017 02/02/22 \$ 402,314 \$ \$ Redlands Unified San Bernardino Crafton Elementary 57/67843-00-018 02/02/22 \$ 1.076,784 \$ \$ \$ \$ \$ \$ \$ \$ \$	San Ramon Valley Unified	Contra Costa	San Ramon Valley High	57/61804-00-046	01/31/22	\$ 13,278,135	\$ -
Santa Monica-Malibu Unified Los Angeles John Adams Middle 57/64980-00-028 02/02/22 \$ 685.570 \$ Rediands Unified San Bernardino Lugonia Elementary 57/67843-00-017 02/02/22 \$ 685.570 \$ Rediands Unified San Bernardino Craffon Elementary 57/67843-00-018 02/02/22 \$ 1.076.784 \$ Rediands Unified San Bernardino Craffon Elementary 57/67843-00-019 02/02/22 \$ 1.508.135 \$ Rediands Unified San Bernardino Craffon Elementary 57/67843-00-020 02/02/22 \$ 1.361.431 \$ Pomona Unified Los Angeles Arroys Elementary 57/68032-00-040 02/02/22 \$ 1.361.431 \$ Pacifica San Mateo Ocean Shore Elementary 57/68032-00-040 02/02/22 \$ 1.361.431 \$ Pomona Unified Los Angeles Helen Keller Middle 57/6497-00-044 02/08/22 \$ 1.361.481 \$ Pomona Unified Los Angeles Ganesta High 57/6497-00-044 02/08/22 \$ 2.222.143 \$ Pomona Unified Los Angeles Garey High 57/6497-00-044 02/08/22 \$ 2.222.143 \$ Pomona Unified Los Angeles Garey High 57/6497-00-044 02/08/22 \$ 2.222.143 \$ Pomona Unified Los Angeles Alcott Elementary 57/64907-00-044 02/08/22 \$ 2.222.143 \$ Pomona Unified Los Angeles Alcott Elementary 57/64907-00-044 02/08/22 \$ 2.222.143 \$ Paradise Unified Los Angeles San Pedro Senior High 57/64907-00-045 02/02/22 \$ 7/6.486 \$ Paradise Unified Butte Paradise Intermediate 57/61531-00-09 02/14/22 \$ 1.382.107 \$ Paradise Unified Butte Paradise Intermediate 57/61531-00-09 02/14/22 \$ 1.382.107 \$ Pleasanton Unified Alameda Lydiksen Elementary 57/7604-00-00 02/14/22 \$ 1.382.107 \$ Pleasanton Unified San Bernardino Kington Elementary 57/7604-00-00 02/15/22 \$ 635.093 \$ 2.222.143 \$ Pleaspria Unified San Bernardino Hesperia Unified San Bernardino		Los Angeles	Will Rogers Elementary	57/64980-00-027	02/02/22	\$ 274,399	\$ -
Redlands Unified San Bernardino Lugonia Elementary 57/6743-00-017 02/02/22 \$ 1,076,784 \$ - Redlands Unified San Bernardino Cope Middle 57/6743-00-018 02/02/22 \$ 1,076,784 \$ - Redlands Unified San Bernardino Carfon Elementary 57/6743-00-019 02/02/22 \$ 1,076,784 \$ - Redlands Unified San Bernardino Mentone Elementary 57/6743-00-019 02/02/22 \$ 1,361,431 \$ - Redlands Unified Los Angeles Arroyo Elementary 57/6743-00-010 02/03/22 \$ 1,399,555 \$ - Redlands Unified Los Angeles Arroyo Elementary 57/64907-00-043 02/03/22 \$ 1,999,555 \$ - Redlands Unified Los Angeles Arroyo Elementary 57/64907-00-043 02/03/22 \$ 1,999,555 \$ - Redlands Unified Los Angeles Helen Keller Middle 57/64725-00-049 02/04/22 \$ 2,222,143 \$ - Redlands Unified Los Angeles Garesh High 57/64907-00-044 02/08/22 \$ 1,011,559 \$ - Redlands Unified Los Angeles Garey High 57/64907-00-044 02/08/22 \$ 1,011,559 \$ - Redlands Unified Los Angeles Alcott Elementary 57/64907-00-045 02/04/22 \$ 1,024,6083 \$ - Redlands Unified Los Angeles Alcott Elementary 57/64907-00-046 02/04/22 \$ 1,024,6083 \$ - Redlands Unified Los Angeles Los Angeles San Pedro Senior High 57/64907-00-046 02/10/22 \$ 1,024,6083 \$ - Redlands Unified Butte Pine Ridge Elementary 57/64907-00-00 02/11/22 \$ 1,269,481 \$ - Redlands Unified Butte Pine Ridge Elementary 57/61531-00-008 02/14/22 \$ 1,269,481 \$ - Resperial Unified Riverside James Madison Elementary 57/7504-00-009 02/14/22 \$ 1,269,481 \$ - Resperia Unified Los Angeles Lementary 57/7504-00-009 02/14/22 \$ 1,269,481 \$ - Resperia Unified Los Angeles Emerson Middle 57/75044-00-009 02/15/22 \$ 2,709,586 \$ - Resperia Unified San Bernardino Hosperia High 57/75044-00-004 02/15/22 \$ 2,355,588 \$ 1,570,392 Resperia Unified San Bernardino Hosperia High 57/75044-00-004 02/15/22 \$ 635,093 \$ 423,085 Resperia Unified San Bernar	Santa Monica-Malibu Unified			57/64980-00-028	02/02/22	\$ 685,570	\$ -
Redlands Unified San Bernardino Carton Elementary 57/67843-00-019 02/02/22 \$ 5.081,35 \$ Redlands Unified San Bernardino Mentone Elementary 57/64907-00-043 02/03/22 \$ 1,361,431 \$ \$ Redlands Unified Los Angeles Arroyo Elementary 57/64907-00-043 02/03/22 \$ 1,999,555 \$ \$ \$ \$ \$ \$ \$ \$ \$ \$ \$ \$ \$ \$ \$ \$ \$	Redlands Unified		Lugonia Elementary	57/67843-00-017	02/02/22	\$ 402,314	\$ -
Redlands Unified	Redlands Unified	San Bernardino	Cope Middle	57/67843-00-018	02/02/22	\$ 1,076,784	\$ -
Redlands Unified	Redlands Unified	San Bernardino	Crafton Elementary	57/67843-00-019	02/02/22	\$ 508,135	\$ -
Pacifica	Redlands Unified			57/67843-00-020	02/02/22	\$ 1,361,431	\$ -
Pacifica	Pomona Unified	Los Angeles	Arroyo Elementary	57/64907-00-043	02/03/22	\$ 1,999,555	\$ -
Los Angeles Helen Keller Middle 57/64725-00-049 02/04/22 \$ 2,222,143 \$ - Pomona Unified Los Angeles Ganesha High 57/64907-00-045 02/08/22 \$ 1,011,959 \$ - Pomona Unified Los Angeles Garey High 57/64907-00-045 02/08/22 \$ 4,246,063 \$ - Pomona Unified Los Angeles Alcott Elementary 57/64907-00-046 02/10/22 \$ 976,486 \$ - Los Angeles Los Angeles Alcott Elementary 57/64907-00-046 02/10/22 \$ 976,486 \$ - Los Angeles Los Angeles Alcott Elementary 57/64907-00-046 02/10/22 \$ 976,486 \$ - Los Angeles Los Angeles Alcott Elementary 57/64733-02-03 02/11/22 \$ 21,899,618 \$ - Paradise Unified Butte Pine Ridge Elementary 57/61531-00-008 02/14/22 \$ 1,289,618 \$ - Paradise Unified Butte Pine Ridge Elementary 57/67058-00-025 02/15/22 \$ 1,382,107 \$ - Desert Sands Unified Riverside James Madison Elementary 57/67058-00-025 02/15/22 \$ 2,709,586 \$ - Paradise Unified Alameda Lydiksen Elementary 57/7601-00-019 02/15/22 \$ 973,948 \$ - Pomona Unified Los Angeles Elementary 57/7501-00-019 02/15/22 \$ 973,948 \$ - Pomona Unified Los Angeles Elementary 57/7504-00-003 02/15/22 \$ 80,119 \$ - Paradise Unified San Bernardino Hesperia High 57/7504-00-003 02/15/22 \$ 810,533 \$ 540,355 Hesperia Unified San Bernardino Hesperia High 57/75044-00-004 02/15/22 \$ 2,355,588 1,570,932 Hesperia Unified San Bernardino Hesperia Junior High 57/75044-00-004 02/15/22 \$ 6,140,40 \$ 409,360 Hesperia Unified San Bernardino Hesperia Junior High 57/75044-00-000 02/15/22 \$ 1,148,609 \$ - Paradise Unified Monterey Central Coast High 57/766092-00-041 02/17/22 \$ 1,148,609 \$ - Paradise Unified Riverside Rancho Verde High 57/766490-00-01 02/17/22 \$ 1,488,09 \$ - Paradise Unified Riverside Rancho Verde High 57/766490-00-01 02/17/22 \$ 1,488,09 \$ - Paradise Unified Riverside Rancho Verde High 57/766490-00-01 02/17/22 \$ 1,488,09 \$ - Parad	Pacifica			57/68932-00-010	02/03/22		
Pomona Unified	Long Beach Unified	Los Angeles		57/64725-00-049	02/04/22		
Pomona Unified			Ganesha High				
Formona Unified	Pomona Unified		<u>. </u>				
Los Angeles Unified Los Angeles San Pedro Senior High 57/64733-20-023 02/11/22 \$ 21,899,618 \$ - Paradise Unified Butte Pine Ridge Elementary 57/61531-00-008 02/14/22 \$ 1,382,107 \$ - Paradise Unified Butte Paradise Intermediate 57/61531-00-009 02/14/22 \$ 1,382,107 \$ - Paradise Unified Riverside James Madison Elementary 57/67058-00-025 02/15/22 \$ 2,709,586 \$ - Pleasanton Unified Los Angeles Emerson Middle 57/67058-00-025 02/15/22 \$ 973,948 \$ - Pleasanton Unified Los Angeles Emerson Middle 57/64907-00-047 02/15/22 \$ 980,019 \$ - Pleasanton Unified San Bernardino Hesperia Unified S7/64907-00-047 02/15/22 \$ 810,533 \$ 540,355 Pleasanton Unified San Bernardino Hesperia High 57/75044-00-003 02/15/22 \$ 2,355,588 \$ 1,570,392 Pleasanton Unified San Bernardino Mesa Grande Elementary 57/75044-00-004 02/15/22 \$ 2,355,588 \$ 1,570,392 Pleasanton Unified San Bernardino Mesa Grande Elementary 57/75044-00-004 02/15/22 \$ 635,093 \$ 423,395 Pleasanton Unified San Bernardino Mesa Grande Elementary 57/75044-00-006 02/15/22 \$ 614,040 \$ 409,360 Pleasanton Unified Monterey Central Coast High 57/75044-00-006 02/15/22 \$ 1,148,660 \$ 779,100 Monterey Peninsula Unified Monterey Central Coast High 57/66092-00-041 02/17/22 \$ 1,148,604 \$ - Pleasanton Unified Los Angeles McKinley Avenue Elementary 57/6433-00-738 02/15/22 \$ 4,349,403 \$ - Pleasanton Unified San Luis Cobispo San Luis Coastal Unified San Luis Obispo Ranchor Cucamonga High 57/66092-00-008 03/02/22 3,815,943 \$ - Plate San Luis Obispo San Luis Coastal Unified San Luis Obispo San Luis Coastal Unified San Luis Obispo San Luis Coastal Unified San Luis Obispo	Pomona Unified						
Paradise Unified	Los Angeles Unified						
Paradise Unified Butte Paradise Intermediate 57/61531-00-009 02/14/22 \$ 1,382,107 \$ - Desert Sands Unified Riverside James Madison Elementary 57/67058-00-025 02/15/22 \$ 2,709.586 \$ - Pleasanton Unified Alameda Lydiksen Elementary 57/75101-00-019 02/15/22 \$ 973,948 \$ - Pleasanton Unified Los Angeles Emerson Middle 57/64907-00-047 02/15/22 \$ 680,119 \$ - Pleasanton Unified Los Angeles Emerson Middle 57/64907-00-047 02/15/22 \$ 680,119 \$ - Pleasanton Unified San Bernardino Hesperia Unified San Bernardino Hesperia High 57/75044-00-003 02/15/22 \$ 810,533 \$ 540,355 \$ 1,570,392 Pleaseria Unified San Bernardino Mesa Grande Elementary 57/75044-00-004 02/15/22 \$ 635,093 \$ 423,395 Pleaseria Unified San Bernardino Mesa Grande Elementary 57/75044-00-004 02/15/22 \$ 635,093 \$ 423,395 Pleaseria Unified San Bernardino Hesperia Junior High 57/75044-00-006 02/15/22 \$ 614,040 \$ 409,360 Pleaseria Unified Monterey Central Coast High 57/75044-00-007 02/15/22 \$ 1,148,660 \$ 779,100 Pleaseria Unified Monterey Central Coast High 57/76042-00-004 02/17/22 \$ 1,148,604 \$ - Pleaseria Unified Monterey Central Coast High 57/76043-00-004 02/17/22 \$ 1,148,604 \$ - Pleaseria Unified					02/14/22		
Desert Sands Unified	Paradise Unified	Butte					
Pleasanton Unified	Desert Sands Unified	Riverside	James Madison Elementary		02/15/22		
Fomona Unified	Pleasanton Unified	Alameda	•	57/75101-00-019			
Hesperia Unified	Pomona Unified						
Hesperia Unified			Kingston Elementary				
Hesperia Unified							
Hesperia Unified							
Hesperia Unified							
Monterey Peninsula Unified Monterey Central Coast High 57/66092-00-041 02/17/22 \$ 1,149,664 \$ - Anaheim Union High Orange Ball Junior High 57/66431-04-001 02/17/22 \$ 1,448,209 \$ - Los Angeles Unified Los Angeles McKinley Avenue Elementary 57/64733-00-738 02/15/22 \$ 4,349,403 \$ - San Rafael City Elementary Marin Bahia Vista Elementary 57/65458-00-017 02/22/22 \$ 880,472 \$ - Val Verde Unified Riverside Rancho Verde High 57/75242-00-012 02/23/22 1,902,897 \$ - Tipton Elementary Tulare Tipton Elementary 57/72215-00-002 02/24/22 \$ 5,614,678 \$ - San Luis Coastal Unified San Luis Obispo C L Smith Elementary 57/68809-00-030 03/01/22 \$ 678,485 \$ - San Luis Coastal Unified San Luis Obispo Morro Bay High 57/68809-00-031 03/01/22 \$ 885,342 \$ - Redwood City Elementary San Mateo Roy Cloud Elementary 57/69005-00-017 03/03/22 \$ 3,943,536 \$							
Anaheim Union High Orange Ball Junior High 57/66431-04-001 02/17/22 \$ 1,448,209 \$ - Los Angeles Unified Los Angeles McKinley Avenue Elementary 57/64733-00-738 02/15/22 \$ 4,349,403 \$ - San Rafael City Elementary Marin Bahia Vista Elementary 57/65458-00-017 02/22/22 \$ 880,472 \$ - Val Verde Unified Riverside Rancho Verde High 57/75242-00-012 02/23/22 \$ 1,902,897 \$ - Tipton Elementary Tulare Tipton Elementary 57/72215-00-002 02/24/22 \$ 5,614,678 \$ - San Luis Coastal Unified San Luis Obispo C L Smith Elementary 57/68809-00-030 03/01/22 \$ 678,485 \$ - San Luis Coastal Unified San Luis Obispo Morro Bay High 57/68809-00-031 03/01/22 \$ 885,342 \$ - Redwood City Elementary San Mateo Roy Cloud Elementary 57/69005-00-017 03/03/22 \$ 3,943,536 \$ - Morgan Hill Unified Santa Clara Jackson Academy of Music and Math (JAMM) 57/69583-00-016 03/03/22							
Los Angeles Unified Los Angeles McKinley Avenue Elementary 57/64733-00-738 02/15/22 \$ 4,349,403 \$ - San Rafael City Elementary Marin Bahia Vista Elementary 57/65458-00-017 02/22/22 \$ 880,472 \$ - Val Verde Unified Riverside Rancho Verde High 57/75242-00-012 02/23/22 \$ 1,902,897 \$ - Tipton Elementary Tulare Tipton Elementary 57/72215-00-002 02/24/22 \$ 5,614,678 \$ - San Luis Coastal Unified San Luis Obispo C L Smith Elementary 57/68809-00-030 03/01/22 \$ 678,485 \$ - San Luis Coastal Unified San Luis Obispo Morro Bay High 57/68809-00-031 03/01/22 \$ 885,342 \$ - Redwood City Elementary San Mateo Roy Cloud Elementary 57/6905-00-017 03/03/22 \$ 3,943,536 \$ - Morgan Hill Unified Santa Clara Jackson Academy of Music and Math (JAMM) 57/69058-3-00-016 03/03/22 \$ 3,815,943 \$ - Santa Ana Unified Orange Raymond A. Villa Fundamental Intermediate 57/66670-00-066		 					
San Rafael City Elementary Marin Bahia Vista Elementary 57/65458-00-017 02/22/22 \$80,472 \$-2 Val Verde Unified Riverside Rancho Verde High 57/75242-00-012 02/23/22 \$1,902,897 \$-5 Tipton Elementary Tulare Tipton Elementary 57/72215-00-002 02/24/22 \$5,614,678 \$-5 San Luis Coastal Unified San Luis Obispo C L Smith Elementary 57/68809-00-030 03/01/22 \$678,485 \$-5 San Luis Coastal Unified San Luis Obispo Morro Bay High 57/68809-00-031 03/01/22 \$885,342 \$-5 Redwood City Elementary San Mateo Roy Cloud Elementary 57/69005-00-017 03/03/22 \$3,943,536 \$-5 Morgan Hill Unified Santa Clara Jackson Academy of Music and Math (JAMM) 57/69583-00-016 03/03/22 \$3,815,943 \$-5 Santa Ana Unified Orange Raymond A. Villa Fundamental Intermediate 57/66670-00-066 03/04/22 \$9,953,855 \$-5 Los Angeles Unified Los Angeles Sixth Avenue Elementary 57/64733-00-739 03/02/22					02/15/22		
Val Verde Unified Riverside Rancho Verde High 57/75242-00-012 02/23/22 \$ 1,902,897 \$ - Tipton Elementary Tulare Tipton Elementary 57/72215-00-002 02/24/22 \$ 5,614,678 \$ - San Luis Coastal Unified San Luis Obispo C L Smith Elementary 57/68809-00-030 03/01/22 \$ 678,485 \$ - San Luis Coastal Unified San Luis Obispo Morro Bay High 57/68809-00-031 03/01/22 \$ 885,342 \$ - Redwood City Elementary San Mateo Roy Cloud Elementary 57/69005-00-017 03/03/22 \$ 3,943,536 \$ - Morgan Hill Unified Santa Clara Jackson Academy of Music and Math (JAMM) 57/69583-00-016 03/03/22 \$ 3,815,943 \$ - Santa Ana Unified Orange Raymond A. Villa Fundamental Intermediate 57/66670-00-066 03/04/22 \$ 9,953,855 \$ - Los Angeles Unified Los Angeles Sixth Avenue Elementary 57/64733-00-739 03/02/22 \$ 3,138,562 \$ - Los Angeles Unified Los Angeles Grover Cleveland Charter High 57/67652-00-008							
Tipton Elementary Tulare Tipton Elementary 57/72215-00-002 02/24/22 \$ 5,614,678 \$ - San Luis Coastal Unified San Luis Obispo C L Smith Elementary 57/68809-00-030 03/01/22 \$ 678,485 \$ - San Luis Coastal Unified San Luis Obispo Morro Bay High 57/68809-00-031 03/01/22 \$ 885,342 \$ - Redwood City Elementary San Mateo Roy Cloud Elementary 57/69005-00-017 03/03/22 \$ 3,943,536 \$ - Morgan Hill Unified Santa Clara Jackson Academy of Music and Math (JAMM) 57/69583-00-016 03/03/22 \$ 3,815,943 \$ - Santa Ana Unified Orange Raymond A. Villa Fundamental Intermediate 57/66670-00-066 03/04/22 \$ 9,953,855 \$ - Los Angeles Unified Los Angeles Sixth Avenue Elementary 57/64733-00-739 03/02/22 \$ 3,138,562 \$ - Chaffey Joint Union High San Bernardino Rancho Cucamonga High 57/67652-00-008 03/10/22 \$ 10,643,989 \$ -							
San Luis Coastal Unified San Luis Obispo C L Smith Elementary 57/68809-00-030 03/01/22 \$ 678,485 \$ - San Luis Coastal Unified San Luis Obispo Morro Bay High 57/68809-00-031 03/01/22 \$ 885,342 \$ - Redwood City Elementary San Mateo Roy Cloud Elementary 57/69005-00-017 03/03/22 \$ 3,943,536 \$ - Morgan Hill Unified Santa Clara Jackson Academy of Music and Math (JAMM) 57/69583-00-016 03/03/22 \$ 3,815,943 \$ - Santa Ana Unified Orange Raymond A. Villa Fundamental Intermediate 57/66670-00-066 03/04/22 \$ 9,953,855 \$ - Los Angeles Unified Los Angeles Sixth Avenue Elementary 57/64733-00-739 03/02/22 \$ 3,138,562 \$ - Los Angeles Unified Los Angeles Grover Cleveland Charter High 57/64733-41-008 03/02/22 \$ 24,548,061 \$ - Chaffey Joint Union High San Bernardino Rancho Cucamonga High 57/67652-00-008 03/10/22 \$ 10,643,989 \$ -	Tipton Elementary						
San Luis Coastal Unified San Luis Obispo Morro Bay High 57/68809-00-031 03/01/22 \$ 885,342 \$ - Redwood City Elementary San Mateo Roy Cloud Elementary 57/69005-00-017 03/03/22 \$ 3,943,536 \$ - Morgan Hill Unified Santa Clara Jackson Academy of Music and Math (JAMM) 57/69583-00-016 03/03/22 \$ 3,815,943 \$ - Santa Ana Unified Orange Raymond A. Villa Fundamental Intermediate 57/66670-00-066 03/04/22 \$ 9,953,855 \$ - Los Angeles Unified Los Angeles Sixth Avenue Elementary 57/64733-00-739 03/02/22 \$ 3,138,562 \$ - Los Angeles Unified Los Angeles Grover Cleveland Charter High 57/64733-41-008 03/02/22 \$ 24,548,061 \$ - Chaffey Joint Union High San Bernardino Rancho Cucamonga High 57/67652-00-008 03/10/22 \$ 10,643,989 \$ -							
Redwood City Elementary San Mateo Roy Cloud Elementary 57/69005-00-017 03/03/22 \$ 3,943,536 \$ - Morgan Hill Unified Santa Clara Jackson Academy of Music and Math (JAMM) 57/69583-00-016 03/03/22 \$ 3,815,943 \$ - Santa Ana Unified Orange Raymond A. Villa Fundamental Intermediate 57/66670-00-066 03/04/22 \$ 9,953,855 \$ - Los Angeles Unified Los Angeles Sixth Avenue Elementary 57/64733-00-739 03/02/22 \$ 3,138,562 \$ - Los Angeles Unified Los Angeles Grover Cleveland Charter High 57/64733-41-008 03/02/22 \$ 24,548,061 \$ - Chaffey Joint Union High San Bernardino Rancho Cucamonga High 57/67652-00-008 03/10/22 \$ 10,643,989 \$ -							
Morgan Hill Unified Santa Clara Jackson Academy of Music and Math (JAMM) 57/69583-00-016 03/03/22 \$ 3,815,943 \$ - Santa Ana Unified Orange Raymond A. Villa Fundamental Intermediate 57/6670-00-066 03/04/22 \$ 9,953,855 \$ - Los Angeles Unified Los Angeles Sixth Avenue Elementary 57/64733-00-739 03/02/22 \$ 3,138,562 \$ - Los Angeles Unified Los Angeles Grover Cleveland Charter High 57/64733-41-008 03/02/22 \$ 24,548,061 \$ - Chaffey Joint Union High San Bernardino Rancho Cucamonga High 57/67652-00-008 03/10/22 \$ 10,643,989 \$ -	Redwood City Elementary						
Santa Ana Unified Orange Raymond A. Villa Fundamental Intermediate 57/66670-00-066 03/04/22 \$ 9,953,855 \$ - Los Angeles Unified Los Angeles Sixth Avenue Elementary 57/64733-00-739 03/02/22 \$ 3,138,562 \$ - Los Angeles Unified Los Angeles Grover Cleveland Charter High 57/64733-41-008 03/02/22 \$ 24,548,061 \$ - Chaffey Joint Union High San Bernardino Rancho Cucamonga High 57/67652-00-008 03/10/22 \$ 10,643,989 \$ -							
Los Angeles Unified Los Angeles Sixth Avenue Elementary 57/64733-00-739 03/02/22 \$ 3,138,562 \$ - Los Angeles Unified Los Angeles Grover Cleveland Charter High 57/64733-41-008 03/02/22 \$ 24,548,061 \$ - Chaffey Joint Union High San Bernardino Rancho Cucamonga High 57/67652-00-008 03/10/22 \$ 10,643,989 \$ -			• • • • • • • • • • • • • • • • • • • •				
Los Angeles Unified Los Angeles Grover Cleveland Charter High 57/64733-41-008 03/02/22 \$ 24,548,061 \$ - Chaffey Joint Union High San Bernardino Rancho Cucamonga High 57/67652-00-008 03/10/22 \$ 10,643,989 \$ -							
Chaffey Joint Union High San Bernardino Rancho Cucamonga High 57/67652-00-008 03/10/22 \$ 10,643,989 \$ -							
	Desert Sands Unified	Riverside	Harry S. Truman Elementary	57/67058-00-026	03/10/22		

		T		· 		Estimated
				50-04 Date	Estimated State	Financial
District	County	Site Name	DSA Number	Received	Grant (a)	Hardship (b)
Los Nietos	Los Angeles	Rancho Santa Gertrudes Elementary	57/64758-00-010	03/11/22	\$ 1,901,647	
Corona-Norco Unified	Riverside	George Washington Elementary	57/67033-00-024	03/15/22	\$ 3,081,248	
Natomas Unified	Sacramento	Natomas High	57/75283-00-024	03/15/22	\$ 2,785,949	
Pacifica	San Mateo	Ortega Elementary	57/68932-00-011	03/15/22	\$ 711,463	
Newport-Mesa Unified	Orange	Estancia High	57/66597-00-055	03/17/22	\$ 971,307	
Fresno Unified	Fresno	Jackson Elementary	57/62166-00-146	03/18/22	\$ 2,662,218	
Walnut Valley Unified	Los Angeles	Diamond Bar High	57/73460-00-140	03/25/22	\$ 12,510,472	
Anaheim Union High	Orange	Sycamore Junior High	57/66431-01-001	03/28/22	\$ 7,672,618	
Anaheim Union High	Orange	Magnolia High	57/66431-05-001	04/01/22	\$ 4,943,593	
Downey Unified	Los Angeles	Old River Elementary	57/64451-00-034	04/01/22	\$ 467,316	
Lowell Joint	Los Angeles	Meadow Green Elementary	57/64766-00-005	04/04/22	\$ 4,454,043	
Irvine Unified	Orange	Canyon View Elementary	57/73650-00-038	04/04/22	\$ 919,860	
Redding Elementary	Shasta	Bonny View Elementary	57/70110-00-010	04/04/22	\$ 1,689,660	
Marysville Joint Unified	Yuba	Arboga Elementary	57/72736-00-018	04/00/22	\$ 3,148,614	
Brawley Elementary	Imperial	Barbara Worth Junior High	57/63073-00-019	04/07/22		
Brawley Elementary	Imperial	Miguel Hidalgo Elementary	57/63073-00-009	04/08/22	\$ 591,616 \$ 259,394	
				04/08/22		
Brawley Elementary	Imperial	Phil D Swing Elementary	57/63073-00-011	04/08/22	\$ 107,415	
Brawley Elementary Napa Valley Unified	Imperial	Myron D Witter Elementary	57/63073-00-012		\$ 323,175	
	Napa	McPherson Elementary	57/66266-00-033	04/08/22	\$ 991,174	
Napa Valley Unified	Napa	Browns Valley Elementary	57/66266-00-034	04/08/22	\$ 828,732	
Napa Valley Unified	Napa	Alta Heights Elementary	57/66266-00-035	04/08/22	\$ 1,211,201	
Konocti Unified	Lake	Lower Lake High	57/64022-00-016	04/11/22	\$ 651,016	
Konocti Unified	Lake	Lower Lake High	57/64022-00-017	04/11/22	\$ 1,478,323	
Lucia Mar Unified	San Luis Obispo	Grover Heights Elementary	57/68759-00-023	04/11/22	\$ 2,512,552	
Fremont Unified	Alameda	G. M. Walters Middle	57/61176-00-056	04/12/22	\$ 2,067,993	
San Lorenzo Unified	Alameda	Lorenzo Manor Elementary	57/61309-00-019	04/12/22	\$ 725,024	
Natomas Unified	Sacramento	Natomas Pacific Pathways Prep Elementary	57/75283-00-009	04/13/22	\$ 1,371,220	
Anaheim Union High	Orange	Anaheim High	57/66431-01-002	04/14/22	\$ 976,302	
Anaheim Union High	Orange	Ball Junior High	57/66431-04-002	04/14/22	\$ 1,180,348	
South Pasadena Unified	Los Angeles	South Pasadena Middle	57/65029-00-010	04/19/22	\$ 1,380,396	
Chino Valley Unified	San Bernardino	Eagle Canyon Elementary	57/67678-00-036	04/25/22	\$ 3,570,964	
Del Norte County Unified	Del Norte	Del Norte High	57/61820-00-018	04/26/22	\$ 5,094,741	
Redwood City Elementary	San Mateo	Garfield Elementary	57/69005-00-018	04/26/22	\$ 2,259,978	
Redwood City Elementary	San Mateo	Hoover Elementary	57/69005-00-019	04/26/22	\$ 5,111,654	
Paradise Unified	Butte	Cedarwood Elementary	57/61531-00-010	04/27/22	\$ 1,362,022	
Los Angeles Unified	Los Angeles	North Hollywood Senior High	57/64733-22-015	04/27/22	\$ 37,353,240	
Pacifica	San Mateo	Vallemar Elementary	57/68932-00-012	04/29/22	\$ 623,940	
Pacifica	San Mateo	Sunset Ridge Elementary	57/68932-00-013	04/29/22	\$ 250,808	
Pacifica	San Mateo	Ingrid B. Lacy Middle	57/68932-00-014	04/29/22	\$ 342,573	
Castaic Union	Los Angeles	Live Oak Elementary	57/64345-00-001	05/02/22	\$ 3,406,493	
Pacifica	San Mateo	Cabrillo Elementary	57/68932-00-015	05/06/22	\$ 834,020	
Vallejo City Unified	Solano	Loma Vista Elementary	57/70581-00-023	05/06/22	\$ 366,250	
San Leandro Unified	Alameda	Roosevelt Elementary	57/61291-00-026	05/09/22	\$ 689,795	\$ -

						Estimated
				50-04 Date	Estimated State	Financial
District	County	Site Name	DSA Number	Received	Grant (a)	Hardship (b)
Capistrano Unified	Orange	Tesoro High	57/66464-00-022	01/22/19	\$ 1,938,922	
Robla Elementary	Sacramento	Robla Elementary	57/67421-00-004	05/13/22	\$ 1,035,307	
Robla Elementary	Sacramento	Glenwood Elementary	57/67421-00-005	05/13/22	\$ 2,218,515	
Robla Elementary	Sacramento	Bell Avenue Elementary	57/67421-00-006	05/13/22	\$ 1,183,208	
Pittsburg Unified	Contra Costa	Los Medanos Elementary	57/61788-00-013	05/16/22		\$ -
San Bernardino City Unified	San Bernardino	Oehl Elementary	57/67876-00-120	05/16/22		\$ -
San Bernardino City Unified	San Bernardino	San Bernardino High	57/67876-00-121	05/16/22	\$ 5,335,031	·
Napa Valley Unified	Napa	Shearer Elementary	57/66266-00-036	05/17/22	\$ 810,849	
San Juan Unified	Sacramento	Mira Loma High	57/67447-00-077	05/17/22		\$ -
Butteville Union Elementary	Siskiyou	Butteville Elementary	57/70201-00-003	05/17/22	\$ 2,404,047	
Santa Barbara Unified	Santa Barbara	Adams Elementary	57/76786-00-019	05/17/22		\$ -
Galt Joint Union Elementary	Sacramento	River Oaks Elementary	57/67348-00-005	05/26/22	\$ 1,503,956	
Oak Valley Union Elementary	Tulare	Oak Valley Elementary	57/72017-00-003	05/26/22	\$ 4,062,347	\$ -
Fallbrook Union High	San Diego	Fallbrook High	57/68122-00-002	06/07/22		\$ -
Desert Sands Unified	Riverside	James Earl Carter Elementary	57/67058-00-027	06/09/22	\$ 3,563,958	
Manteca Unified	San Joaquin	French Camp Elementary	57/68593-00-016	06/12/22	\$ 4,638,120	
Napa Valley Unified	Napa	Vintage High	57/66266-00-037	06/13/22	\$ 915,716	\$ -
Napa Valley Unified	Napa	Napa High	57/66266-00-038	06/13/22	\$ 865,309	\$ -
Oxnard	Ventura	Emilie Ritchen Elementary	57/72538-00-032	06/13/22	\$ 4,841,293	\$ -
Oxnard	Ventura	Christa McAuliffe Elementary	57/72538-00-033	06/13/22	\$ 5,265,275	\$ -
Napa Valley Unified	Napa	Bel Aire Park Elementary	57/66266-00-039	06/16/22	\$ 1,753,543	\$ -
Napa Valley Unified	Napa	Northwood Elementary	57/66266-00-040	06/16/22	\$ 1,336,277	\$ -
Napa Valley Unified	Napa	Napa Valley Language Academy	57/66266-00-041	06/16/22	\$ 807,786	\$ -
Napa Valley Unified	Napa	Donaldson Way Elementary	57/66266-00-042	06/16/22	\$ 1,439,884	\$ -
Washington Unified	Yolo	Westmore Oaks Elementary	57/72694-00-020	06/17/22	\$ 1,414,493	\$ -
Long Beach Unified	Los Angeles	Twain Elementary	57/64725-00-050	06/21/22	\$ 7,379,385	\$ -
Firebaugh-Las Deltas Unified	Fresno	Hazel M. Bailey Primary	57/73809-00-007	06/22/22	\$ 2,665,139	\$ -
Long Beach Unified	Los Angeles	Holmes Elementary	57/64725-00-051	06/30/22	\$ 5,242,796	\$ -
Napa Valley Unified	Napa	Shearer Elementary	57/66266-00-043	07/06/22	\$ 825,985	\$ -
Fresno Unified	Fresno	McLane High	57/62166-00-147	07/07/22		\$ -
Fresno Unified	Fresno	Roosevelt High	57/62166-00-148	07/07/22	\$ 4,761,015	
Folsom-Cordova Unified	Sacramento	Natoma Station Elementary	57/67330-21-008	07/08/22	\$ 2,887,576	
Anaheim Union High	Orange	Magnolia High	57/66431-05-002	07/15/22	\$ 1,175,602	\$ -
La Canada Unified	Los Angeles	Palm Crest Elementary	57/64659-00-009	07/18/22	\$ 1,690,836	\$ -
Temecula Valley Unified	Riverside	Vintage Hills Elementary	57/75192-00-020	07/18/22	\$ 4,976,650	
Pomona Unified	Los Angeles	Allison Elementary	57/64907-00-048	07/19/22	\$ 699,903	
Capistrano Unified	Orange	Tesoro High	57/66464-00-026	07/19/22	\$ 1,827,518	
Pomona Unified	Los Angeles	Harrison Elementary	57/64907-00-049	07/20/22	\$ 1,021,809	
Napa County Office of Education	Napa	Napa County Community	57/10280-00-001	07/26/22	\$ 1,522,528	
Los Angeles Unified	Los Angeles	Ninety-Second Street Elementary	57/64733-00-741	07/27/22	\$ 6,510,147	
San Juan Unified	Sacramento	San Juan High	57/67447-00-078	07/27/22	\$ 4,489,464	
Yuba County Office of Education	Yuba	Spring Valley School	57/10587-00-004	07/28/22	\$ 702,116	
Waterford Unified	Stanislaus	Waterford Junior High	57/75572-00-005	07/28/22	\$ 1,964,525	\$ -

						Estimated
				50-04 Date	Estimated State	Financial
District	County	Site Name	DSA Number	Received	Grant (a)	Hardship (b)
Waterford Unified	Stanislaus	Richard M. Moon Primary	57/75572-00-006	07/28/22		\$ 2,312,828
Greenfield Union	Kern	Fairview Elementary	57/63503-00-011	07/29/22		\$ 3,030,939
Mountain View Whisman	Santa Clara		57/69591-00-006	08/01/22		
	Santa Clara	Amy Imai Elementary Edith Landels Elementary		08/01/22		·
Mountain View Whisman			57/69591-00-007			\$ -
Mountain View Whisman	Santa Clara	Isaac Newton Graham Middle	57/69591-00-008	08/01/22	\$ 3,546,225	
Mountain View Whisman	Santa Clara	Benjamin Bubb Elementary	57/69591-00-009	08/01/22	\$ 2,494,672	
Mountain View-Los Altos Union High	Santa Clara	Mountain View High	57/69609-00-007	08/03/22	\$ 1,952,607	
Hanford Elementary	Kings	Lee Richmond Elementary	57/63917-00-011	08/05/22	\$ 620,015	
Hanford Elementary	Kings	Roosevelt Elementary	57/63917-00-012	08/05/22		\$ -
San Benito High	San Benito	San Benito High	57/67538-00-007	08/09/22	\$ 1,489,873	
San Benito High	San Benito	San Benito High	57/67538-00-008	08/09/22		\$ -
San Benito High	San Benito	San Benito High	57/67538-00-009	08/10/22		\$ -
Waukena Joint Union Elementary	Tulare	Waukena Joint Union Elementary	57/72264-00-001	08/10/22		\$ -
Lammersville Joint Unified	San Joaquin	Lammersville Elementary	57/76760-00-002	08/10/22	\$ 2,363,198	
Imperial County Office of Education	Imperial	Imperial Valley Center	57/10132-00-002	08/11/22	\$ 4,543,368	\$ -
Pomona Unified	Los Angeles	Golden Springs Elementary	57/64907-00-050	08/11/22	\$ 973,417	\$ -
Santa Barbara Unified	Santa Barbara	Harding University Partnership	57/76786-00-020	08/11/22	, , ,	\$ -
Anaheim Union High	Orange	Anaheim High	57/66431-01-003	08/15/22	\$ 937,125	\$ -
Yuba County Office of Education	Yuba	Agnes Weber Meade (Sdl)	57/10587-00-001	08/16/22	\$ 1,065,828	\$ -
Vacaville Unified	Los Angeles	Buckingham Collegiate Charter Academy	57/70573-00-019	08/16/22	\$ 3,058,512	\$ -
Alhambra Unified	Los Angeles	Marguerita Elementary	57/75713-00-030	08/16/22	\$ 4,081,175	\$ -
Alhambra Unified	Los Angeles	Monterey Highlands Elementary	57/75713-00-031	08/16/22	\$ 3,341,620	\$ -
Alhambra Unified	Los Angeles	Brightwood Elementary	57/75713-00-032	08/16/22	\$ 4,689,655	\$ -
Alhambra Unified	Los Angeles	Emery Park Elementary	57/75713-00-033	08/16/22	\$ 1,280,632	\$ -
Riverdale Joint Unified	Fresno	Fipps Primary	57/75408-00-007	08/17/22		\$ -
Riverdale Joint Unified	Fresno	Riverdale Elementary	57/75408-00-008	08/17/22		\$ -
Riverdale Joint Unified	Fresno	Riverdale High	57/75408-00-009	08/17/22	\$ 230,325	
San Luis Coastal Unified	San Luis Obispo	San Luis Obispo High	57/68809-00-032	08/18/22	\$ 2,952,034	\$ -
Windsor Unified	Sonoma	Cali Calmecac Language Academy	57/75358-00-006	08/24/22		\$ -
Visalia Unified	Tulare	La Joya Middle	57/72256-00-035	08/25/22		\$ -
Hayward Unified	Alameda	Winton Middle	57/61192-00-006	08/29/22	\$ 3,817,884	
Del Norte County Unified	Del Norte	Redwood Elementary	57/61820-00-019	08/31/22	\$ 954,538	
Del Norte County Unified	Del Norte	Smith River Elementary	57/61820-00-020	08/31/22	\$ 707,717	
San Mateo Union High	San Mateo	San Mateo High	57/69047-00-007	08/31/22		\$ -
San Mateo Union High	San Mateo	Capuchino High	57/69047-00-008	08/31/22	\$ 1,825,976	
San Mateo Union High	San Mateo	Mills High	57/69047-00-009	09/01/22	\$ 865,538	
San Mateo Union High	San Mateo	Burlingame High	57/69047-00-009	09/01/22	\$ 4,655,344	
San Mateo Union High	San Mateo	Hillsdale High	57/69047-00-010	09/01/22	\$ 5,337,097	
San Mateo Union High						
	San Mateo	Aragon High	57/69047-00-012	09/01/22	\$ 3,113,529	
Redding Elementary	Shasta	Juniper Elementary	57/70110-00-011	09/01/22	\$ 1,275,879	
Visalia Unified	Tulare	Redwood High	57/72256-00-036	09/07/22	\$ 8,601,516	
Vista Unified	San Diego	Rancho Buena Vista High	57/68452-00-013	09/09/22	\$ 1,462,014	
Vista Unified	San Diego	Vista Academy of Visual and Performing Arts	57/68452-00-014	09/09/22	\$ 693,680	5 -

						Estimated
				50-04 Date	Estimated State	Financial
District	County	Site Name	DSA Number	Received	Grant (a)	Hardship (b)
Vista Unified	San Diego	Vista Magnet Middle School of Technology, Science		09/09/22	\$ 1,253,731	
Redding Elementary	Shasta	Turtle Bay	57/70110-00-012	09/09/22	\$ 1,467,178	
Visalia Unified	Tulare	Valley Oak Middle	57/72256-00-037	09/13/22	\$ 2,894,248	
Long Beach Unified	Los Angeles	Burcham Elementary	57/64725-00-052	09/20/22	\$ 6,470,500	
Long Beach Unified	Los Angeles	Burcham Elementary	57/64725-00-053	09/20/22	\$ 7,193,025	
Long Beach Unified	Los Angeles	Bryant Elementary	57/64725-00-054	09/20/22	\$ 4,721,657	
Lucia Mar Unified	San Luis Obispo	Arroyo Grande High	57/68759-00-024	09/20/22	\$ 5,001,927	
San Juan Unified	Sacramento	Del Paso Manor Elementary	57/67447-00-079	09/21/22	\$ 662,218	
Colton Joint Unified	San Bernardino	Terrace Hills Middle	57/67686-00-027	09/22/22	\$ 952,923	
Snowline Joint Unified	San Bernardino	Baldy Mesa Elementary	57/73957-00-003	09/23/22	\$ 5,059,475	
Snowline Joint Unified	San Bernardino	Chaparral High	57/73957-00-003	09/23/22	\$ 2,121,725	
Lucia Mar Unified	San Luis Obispo	Fairgrove Elementary	57/68759-00-025	09/29/22	\$ 1,496,985	
Vallejo City Unified	Solano	Jesse M. Bethel High	57/70581-00-024	09/29/22	\$ 2,775,937	
Los Angeles Unified	Los Angeles	One Hundred Fifty-Third Street	57/64733-00-743	10/05/22	\$ 578,191	
Ocean View	Orange	Star View Elementary	57/66613-00-025	10/03/22	\$ 858,917	
Castro Valley Unified	Alameda	Chabot Elementary	57/61150-00-023	10/11/22	\$ 510,060	
San Juan Unified	Sacramento	Greer Elementary	57/67447-00-080	10/10/22	\$ 474,022	
Castro Valley Unified	Alameda	Independent Elementary	57/61150-00-033	10/13/22	\$ 2,053,061	
East Side Union High	Santa Clara	Independence High	57/69427-00-042	10/14/22	\$ 1,129,027	
San Juan Unified	Sacramento	Lichen K-8	57/67447-00-081	10/17/22	\$ 2,127,194	
Los Angeles Unified	Los Angeles	Garvanza Elementary	57/64733-00-744	10/11/22	\$ 2,019,801	
Capistrano Unified	Orange	Aliso Niguel High	57/66464-00-027	10/18/22	\$ 1,874,147	
Natomas Unified	Sacramento	American Lakes	57/75283-00-010	10/18/22	\$ 3,340,838	
San Diego Unified	San Diego	Balboa Elementary	57/68338-00-273	10/19/22	\$ 9,474,093	
Val Verde Unified	Riverside	Vista Verde Middle	57/75242-00-013	10/19/22	\$ 549,789	
Los Angeles Unified	Los Angeles	Aragon Avenue Elementary	57/64733-00-745	10/13/22	\$ 3,468,406	
Los Angeles Unified	Los Angeles	Belvedere Middle	57/64733-09-012	10/20/22	\$ 8,317,822	
Los Angeles Unified	Los Angeles	Thomas Jefferson Senior High	57/64733-13-011	10/20/22	\$ 26,205,856	
Castro Valley Unified	Alameda	Castro Valley Elementary	57/61150-00-034	10/25/22	\$ 889,525	
Castro Valley Unified	Alameda	Marshall Elementary	57/61150-00-035	10/25/22	\$ 1,000,074	
Castro Valley Unified	Alameda	Stanton Elementary	57/61150-00-036	10/25/22	\$ 1,006,248	
Castro Valley Unified	Alameda	Proctor Elementary	57/61150-00-037	10/25/22	\$ 1,517,774	
Monterey Peninsula Unified	Monterey	Martin Luther King	57/66092-00-043	10/25/22	\$ 329,990	
Pomona Unified	Los Angeles	Simons Middle	57/64907-00-051	10/26/22	\$ 2,993,985	
Pittsburg Unified	Contra Costa	Parkside Elementary	57/61788-00-014	10/27/22	\$ 139,907	
Los Angeles Unified	Los Angeles	Second Street Elementary	57/64733-00-746	11/03/22	\$ 3,357,743	
San Dieguito Union High	San Diego	Diegueno Middle	57/68346-00-010	11/04/22	\$ 6,378,380	
Los Angeles Unified	Los Angeles	Belvedere Middle	57/64733-09-013	11/07/22	\$ 8,317,822	
Los Angeles Unified	Los Angeles	Daniel Webster Middle	57/64733-24-009	11/07/22	\$ 2,502,777	
Los Angeles Unified	Los Angeles	Twenty-Fourth Street Elementary	57/64733-00-747	11/09/22	\$ 3,530,518	
Ocean View	Orange	Vista View Middle	57/66613-00-026	11/09/22	\$ 834,256	
Nevada Joint Union High	Nevada	Bear River High	57/66357-00-026	11/11/22	\$ 4,199,229	
Los Angeles Unified	Los Angeles	Castelar Street Elementary	57/64733-00-748	11/11/22	\$ 2,108,585	
Los / rigolos Offiliou	Lus Aligeles	Castolal Officet Elementary	01/07/00-00-140	11/10/22	Ψ 2,100,303	Ψ -

		T				Estimated
				50-04 Date	Estimated State	Financial
District	County	Site Name	DSA Number	Received	Grant (a)	Hardship (b)
Morongo Unified	San Bernardino	Twentynine Palms High	57/67777-00-010	11/17/22	\$ 2,382,390	
Chula Vista Elementary	San Diego	Feaster (Mae L.) Charter	57/68023-00-020	11/17/22	\$ 5,419,613	
Benicia Unified	Solano	Benicia High	57/70524-00-018	11/18/22	\$ 2,930,340	
Benicia Unified	Solano	Matthew Turner Elementary	57/70524-00-019	11/18/22	\$ 1,143,890	
Lamont Elementary	Kern	Alicante Avenue Elementary	57/63560-00-005	11/21/22	\$ 1,331,109	
Lamont Elementary	Kern	Lamont Elementary	57/63560-00-006	11/21/22	\$ 2,852,292	
Ocean View	Orange	Marine View Middle	57/66613-00-027	11/21/22	\$ 767,590	
Los Angeles Unified	Los Angeles	James Madison Middle	57/64733-00-749	11/22/22	\$ 2,451,838	
Los Angeles Unified	Los Angeles	Ambler Avenue Elementary	57/64733-00-750	11/22/22	\$ 1,158,703	
Jurupa Unified	Riverside	Jurupa Middle	57/67090-00-017	11/22/22	\$ 4,566,713	
Los Angeles Unified	Los Angeles	Anatola Avenue Elementary	57/64733-00-751	12/02/22	\$ 1,845,345	
Los Angeles Unified	Los Angeles	Bancroft (Hubert Howe) Junior	57/64733-31-009	12/02/22	\$ 5,340,325	
San Mateo Union High	San Mateo	Capuchino High	57/69047-00-013	12/02/22	\$ 935,967	
Los Angeles Unified	Los Angeles	Canfield Avenue Elementary	57/64733-00-752	12/05/22	\$ 2,026,799	
Sunnyvale	Santa Clara	Ellis Elementary	57/69690-00-014	12/06/22		
Sequoia Union High	San Mateo	Woodside High	57/69062-00-039	12/07/22	\$ 1,935,008	
Capistrano Unified	Orange	Dana Hills High	57/66464-00-028	12/08/22	\$ 796,991	
Natomas Unified	Sacramento	Natomas High	57/75283-00-011	12/08/22	\$ 4,513,367	
Santa Barbara Unified	Santa Barbara	Monroe Elementary	57/76786-00-021	12/09/22	\$ 999,273	
San Ramon Valley Unified	Contra Costa	Alamo Elementary	57/61804-00-047	12/12/22	\$ 837,192	
Vista Unified	San Diego	Vista High	57/68452-00-016	12/15/22	\$ 9,424,252	
Albany City Unified	Alameda	Marin Elementary	57/61127-00-007	12/22/22	\$ 1,578,838	
Los Angeles Unified	Los Angeles	Sixth Avenue Elementary	57/64733-00-753	01/03/23	\$ 2,637,353	
Ravenswood City Elementary	San Mateo	Cesar Chavez Ravenswood Middle	57/68999-00-018	01/05/23	\$ 3,985,647	
Santa Ana Unified	Orange	McFadden Institute of Technology	57/66670-00-068	01/06/23	\$ 2,361,364	
Visalia Unified	Tulare	Pinkham Elementary	57/72256-00-038	01/09/23	\$ 1,390,315	
Los Angeles Unified	Los Angeles	John A. Sutter Middle	57/64733-00-754	01/10/23	\$ 157,444	
Novato Unified	Marin	Sinaloa Middle	57/65417-00-027	01/10/23	\$ 566,114	
San Bernardino City Unified	San Bernardino	San Gorgonio High	57/67876-00-122	01/10/23	\$ 2,010,909	
Novato Unified	Marin	Rancho Elementary	57/65417-00-028	01/17/23	\$ 408,328	
Arcadia Unified	Los Angeles	Baldwin Stocker Elementary	57/64261-00-001	01/18/23	\$ 5,336,064	
Ukiah Unified	Mendocino	Nokomis Elementary	57/65615-00-009	01/18/23	\$ 1,673,124	
Ukiah Unified	Mendocino	Oak Manor Elementary	57/65615-00-010	01/18/23	\$ 1,989,893	
San Juan Unified	Sacramento	San Juan High	57/67447-00-082	01/18/23	\$ 5,326,686	
Vallejo City Unified	Solano	Solano Widenmann Leadership Academy	57/70581-00-025	01/18/23	\$ 2,649,036	
Arcadia Unified	Los Angeles	Camino Grove Elementary	57/64261-00-002	01/19/23	\$ 5,335,432	
Los Angeles Unified	Los Angeles	Luther Burbank Middle	57/64733-00-755	01/19/23	\$ 1,971,135	
Arcadia Unified	Los Angeles	First Avenue Middle	57/64261-00-003	01/20/23	\$ 5,620,528	
Arcadia Unified	Los Angeles	Hugo Reid Elementary	57/64261-00-004	01/20/23	\$ 3,809,130	
Arcadia Unified	Los Angeles	Highland Oaks Elementary	57/64261-00-005	01/20/23	\$ 4,210,379	
Cutten Elementary	Humboldt	Cutten Elementary	57/62745-00-002	01/23/23	\$ 539,768	
San Juan Unified	Sacramento	John Barrett Middle	57/67447-00-083	01/23/23	\$ 4,282,903	
Lakeside Union Elementary	San Diego	Lakeside Farms Elementary	57/68189-00-010	01/23/23	\$ 916,671	
Lancoldo Officia Liciticatiany	Touri Diego	Landolae i aimo Liementary	01700100-00-010	1 01/20/20	Ψ 310,071	Ψ -

SFP APPLICATIONS

Modernization Acknowledged Applications Received Past Existing Authority as of January 31, 2023

						Estimated
				50-04 Date	Estimated State	Financial
District	County	Site Name	DSA Number	Received	Grant (a)	Hardship (b)
Alhambra Unified	Los Angeles	Martha Baldwin Elementary	57/75713-00-034	01/23/23	\$ 5,183,132	\$ -
Alhambra Unified	Los Angeles	Ramona Elementary	57/75713-00-035	01/23/23	\$ 6,086,692	\$ -
Alhambra Unified	Los Angeles	Ynez Elementary	57/75713-00-036	01/23/23	\$ 5,358,027	\$ -
Los Angeles Unified	Los Angeles	Andrew Carnegie Middle	57/64733-00-756	01/25/23	\$ 2,135,675	\$ -
Los Angeles Unified	Los Angeles	Ascot Avenue Elementary	57/64733-00-757	01/26/23	\$ 8,993,561	\$ -
Los Angeles Unified	Los Angeles	Westchester Cont High	57/64733-61-010	01/26/23	\$ 3,352,088	\$ -
Gravenstein Union Elementary	Sonoma	Hillcrest Middle	57/70714-00-004	01/26/23	\$ 858,950	\$ -
Meridian Elementary	Sutter	Meridian Elementary	57/71415-00-002	01/27/23	\$ 254,933	\$ -
Arcadia Unified	Los Angeles	Hugo Reid Elementary	57/64261-00-006	01/31/23	\$ 1,268,194	\$ -
Arcadia Unified	Los Angeles	Richard Henry Dana Middle	57/64261-00-007	01/31/23	\$ 4,458,083	\$ -
Arcadia Unified	Los Angeles	Longley Way Elementary	57/64261-00-008	01/31/23	\$ 3,971,635	\$ -
San Diego Unified	San Diego	De Portola Middle	57/68338-00-274	01/31/23	\$ 2,671,782	\$ -
					\$ 1,808,409,680	\$ 27,426,188
						\$ 1,835,835,868

INF	OR	MAI	ΓΙΟΙ	۱ı	TEM
-----	----	-----	------	----	-----

FACILITY HARDSHIP/REHABILITATION APPROVALS WITHOUT FUNDING

As of January 25, 2023

FACILITY HARDSHIP/REHABILITATION APPROVALS WITHOUT FUNDING

As of January 25, 2023 State Allocation Board

FACILITY HARDSHIP

School District	County	Program	Application Number	School Site Name	SAB Approval Date	Funding Application Due Date	Estimated State Grant
Estimated Total Need (State Share)							

REHABILITATION

School District	County	Program	Application Number	School Site Name	SAB Approval Date	Funding Application Due Date	Estimated State Grant		te
Del Norte Unified	Del Norte	Facility Hardship	58/61820-00-009	Crescent Elk Middle	8/25/2021	Not Applicable*	\$	1,253,864	
Del Norte Unified	Del Norte	Facility Hardship	58/61820-00-010	Joe Hamilton Elementary	11/28/2021	Not Applicable*	\$	577,692	
				Estimated Total Need (State Share)				1,831,556	

Facility Hardship and Rehabilitation Estimated Total Need (State Share)	\$ 1,831,556

^{*}These projects have received conceptual approval from the State Allocation Board. Districts are no longer subject to a timeline to submit a funding request corresponding to these projects, however conceptual approval does not reseve Bond Authority.

Section 1859.81. Financial Hardship.

Except for Joint-Use Projects and Career Technical Education Facilities Projects, a district is eligible for financial hardship to fund all or a portion of its matching share requirement after demonstrating the requirements of (a), (c), and (d) below:

(a) The district is financially unable to provide all necessary matching funds for an eligible project. To determine this, an analysis shall be made of the district's financial records by the OPSC including data and records maintained by the CDE and the County Office of Education. The analysis shall consist of a review of the district's latest Independent Audit regarding funds available from all capital facility accounts, including, but not limited to, developer fees, funds generated from capital facility certificates of participation, federal grants, redevelopment funds, sale proceeds from surplus property, the appraised value of facilities approved for replacement pursuant to Section 1859.82, bond funds either encumbered, unencumbered or authorized but unsold, and savings from other SFP projects. All funds thus identified that have not been expended or encumbered by a contractual agreement for a specific capital outlay purpose prior to the initial request for financial hardship status shall be deemed available as a matching contribution.

After the initial request for financial hardship status is granted, no further encumbrances will be approved by the OPSC and all prospective revenue made available to the district's capital facility accounts shall be deemed available as matching contribution on the subsequent financial hardship review, with the exception of:

- (1) Approved interim housing expenditures.
- (2) Funding to pay for previously recognized multi-year encumbrances approved at the initial financial hardship approval.
- (3) Funding that is transferred into a Special Reserve Fund and is used for the express purpose of the Federal Renovation Program when the amount expended out of that fund does not exceed the maximum Federal Renovation Grant amount.
- (4) Funding that is transferred into a Special Reserve Fund and is used for the express purpose of the School Facilities Needs Assessment Grant Program or Emergency Repair Program when the amount expended out of that fund does not exceed the maximum grant amount apportioned.
- (5) Funding that is transferred into a Special Reserve Fund and is used for the express purpose of the Career Technical Education Facilities Program when the amount expended out of that fund does not exceed the applicant's share of the maximum grant amount apportioned.
- (6) Funding that is transferred into a Special Reserve Fund and used for the express purpose of the Overcrowding Relief Grant when the amount expended out of that fund does not exceed the amount of the site acquisition and design costs of the project and the district has submitted an approved Form SAB 50-11.
- (7) Funding that is used for the express purpose of reimbursing the State a proportionate share of financial hardship received when there has been a transfer of a special education program and title to the facility. In addition, the funding was used within five years of the title transfer.
- (8) Funding to pay for obtaining a structural report pursuant to Section 1859.82.2 for an approvable and funded seismic mitigation project.
- (9) All other capital facility funding for a period of three years when no subsequent financial hardship request is made during this period, with the exception of the funding identified in (6). The three-year period begins with the date of the most recent financial hardship new construction or modernization adjusted grant funding apportionment.

When Overcrowding Relief Grant funding is set aside pursuant to (6) and the School District has not submitted, or the OPSC has not accepted, a Form SAB 50-04 for an Overcrowding Relief Grant within three years from the date of deposit into the Special Reserve Fund, or the School District has not met the requirements in Sections 1859.90 or 1859.105, remaining funds plus interest accrued at the Pooled Money Investment Board rate at that time period shall be deemed available as matching contribution on a subsequent financial hardship project or be captured through an audit adjustment pursuant to Section 1859.106.

The financial hardship analysis is subject to approval by the Board.

- (b) From the funds deemed available as a matching contribution, the district may retain \$19,776 per classroom in each enrollment reporting period for the cost to provide interim housing for the currently unhoused pupils of the district. The amount shown shall be adjusted annually in the manner prescribed in Section 1859.71. The number of classrooms needed for interim housing for the currently unhoused pupils shall be the sum of the positive numbers determined in (b)(7) as follows:
- (1) Determine the current enrollment of the district by grade level as shown on the latest Form SAB 50-01.
- (2) Determine the New Construction Grants apportioned by grade level for all SFP projects and LPP funded under the provisions of Sections 1859.12 or 1859.13 where the district has submitted Form SAB 50-06 indicating that the project is 100 percent complete.
- (3) Subtract (b)(2) from (b)(1).
- (4) Determine the number of classrooms by grade level reported in Part 1, Line 8 on Form SAB 50-02.
- (5) Multiply the classrooms determined in (b)(4) by 25 for K-6, 27 for 7-12, 13 for Non-Severe and 9 for Severe.
- (6) Subtract the product determined in (b)(5) from the difference determined in (b)(3) by grade level.
- (7) Divide the difference by grade level determined in (b)(6) by 25 for K-6, 27 for 7-12, 13 for Non-Severe and 9 for Severe and round up to the nearest whole number.

From the funds deemed available as a matching contribution, the district may also retain \$19,776 per portable toilet unit in each reporting period for the cost to provide necessary interim toilet facilities for the currently unhoused pupils of the district. The amount shown shall be adjusted annually in the manner prescribed in Section 1859.71. The number of toilet facilities needed for interim housing shall be the sum of the positive numbers determined in (b)(7) divided by eight rounded up to the nearest whole number.

From the funds deemed available as a matching contribution, the district may also retain \$19,776 per classroom in each reporting period for the cost to provide necessary interim housing for the currently unhoused pupils displaced as a result of a SAB approved seismic mitigation project pursuant to Section 1859.82.2. The amount shown shall be adjusted annually in the manner prescribed in Section 1859.71. The number of classrooms needed for interim housing shall be the quotient of the displaced pupils by 25 for K-6, 27 for 7-12, 13 for Non-Severe and 9 for Severe and round up to the nearest whole number.

If the district's available funds, as determined by the OPSC analysis less costs for interim housing, is less than its matching share, the district will be deemed to have met the requirements of this Subsection.

- (c) The district has made all reasonable efforts to fund its matching share of the project by demonstrating it is levying the developer fee justified under law or an alternative revenue source equal to or greater than the developer fee otherwise justified under law at the time of request for hardship and the district meets at least one of the following:
- (1) The current outstanding bonded indebtedness of the district issued for the purpose of constructing school facilities in accordance with Education Code Section 17072.35 or 17074.25 as appropriate, at the time of request for financial hardship status, is at least 60 percent of the district's total bonding capacity. Outstanding bonded indebtedness includes that part of general obligation bonds, Mello-Roos Bonds, School Facility Improvement District Bonds and certificates of participation which the district is paying a debt service that was issued for capital outlay school facility purposes.
- (2) The district had a successful registered voter bond election for at least the maximum amount allowed under Proposition 39 within the previous two years from the date of request for financial hardship status. The proceeds from the bond election that represent the maximum amount allowed under the provisions of Proposition 39 must be used to fund the district's matching share requirement for SFP project(s).
- (3) It is a County Superintendent of Schools.

status.

- (4) The district's total bonding capacity at the time of the request for financial hardship status is \$5 million or less.
- (5) Other evidence of reasonable effort as approved by the SAB.

If the district's request for financial hardship status is denied by the Board, the district may be deemed eligible for rental payments of \$2,000 per year per classroom under the Emergency School Classroom Law of 1979 for a two year period when relocatable classroom buildings are available and the district provides financial documentation that it is unable to afford the full rental amount and any other information satisfactory to the Board that the rental reduction is necessary. The number of classrooms eligible for the \$2,000 rental payments shall be the sum of the numbers determined in (c)(5)(B) as follows:

(A) Determine the number of pupils by grade level that the district requested a New Construction Grant on the Form SAB 50-04 that were denied financial hardship

- (B) Divide the number by grade level determined in (c)(5)(A) by 25 for K-6, 27 for 7-
- 12, 13 for Non-Severe and 9 for Severe and round up to the nearest whole number.
- (d) The district has not signed a contract for acquisition or construction of classrooms that replace existing facility(ies), which were included in the determination of the district's new construction eligibility pursuant to Education Code Section 17071.75, in a locally funded project during the five-year period immediately preceding the district's application for financial hardship assistance. This restriction may be lifted if the Board finds that unforeseen and extenuating circumstances existed that required the district to use local funds to replace the facility(ies).
- (e) If the district meets the financial hardship requirements in this Section, the amount of financial hardship is equal to the district's matching share less funds deemed available in (a).
- (1) Once a district has been notified by OPSC that it meets the requirements of financial hardship in this Section, the district may file Form SAB 50-04 under the

provisions of financial hardship anytime within a period of 180 calendar days from the date of the OPSC notification.

- (2) If the district does not submit Form SAB 50-04 under the provisions of financial hardship within 180 calendar days of the OPSC notification of approval of financial hardship status, the district must re-qualify for financial hardship status under the provisions of this Section by submittal of a new request for financial hardship status.
- (3) If the project(s) has been included on an unfunded list for more than 180 calendar days, a review of the district's funds pursuant to (a) will be made to determine if additional district funds are available to fund the district's matching share of the project(s).

Financial hardship approval status by the OPSC for a separate design and/or site apportionment does not apply to any subsequent funding for the project(s).

- (f) If the district submits Form SAB 50-04 within 180 calendar days of the OPSC notification of approval of financial hardship and the project(s) has been included on the "Unfunded List (Lack of AB 55 Loans)" for more than 180 calendar days as a result of the State of California's inability to provide interim financing from the Pooled Money Investment Account (AB 55 loans), the Board may suspend the unfunded review requirement as defined in Regulation Section 1859.81(e). Projects added to any other unfunded list shall be subject to the review detailed in Regulation Section 1859.81(e). Regulation Section 1859.81(f) shall become inoperative July 1, 2011.
- (g) A project added to an unfunded list on or after July 1, 2011 will be subject to the review detailed in section (e)(3). For projects added to an unfunded list between February 25, 2009 and June 30, 2011, only the district's financial records on or after July 1, 2011 will be considered in calculating any adjustment to the district's matching share.
- (h) On or after September 22, 2017, a district may submit a request for funding in advance of obtaining a determination of Financial Hardship.
- (1) To be considered for Financial Hardship, the district must check the box on the Form SAB 50-04 requesting Financial Hardship pursuant to this subsection when submitting a request for funding.
- (2) Prior to processing an application OPSC will notify the district in writing to submit the necessary documentation for a Financial Hardship analysis pursuant to (a), (b), (c) and (d). OPSC will not accept any documents for a Financial Hardship analysis in advance of the notification. Failure to submit the requested documentation within 60 calendar
- days of OPSC's notification will result in either a. or b.:
- a. District may amend their Form SAB 50-04 to exclude the request for Financial Hardship determination.
- b. OPSC will return the request for funding and related materials to the district.
- (3) Upon notification of Financial Hardship approval, any Form SAB 50-04 processed within 180 calendar days of the approval date will be included in the approval.
- (4) For any Form SAB 50-04 processed more than 180 calendar days after the date of the Financial Hardship approval the district shall re-qualify for Financial Hardship status.

Note: Authority cited: Sections 17070.35, 17075.15, 17078.72 and 17592.73, Education Code.

Reference: Sections 17071.75, 17075.10, 17075.15, and 17079.20, Education Code.