State Allocation Board Meeting Notice and Agenda



Lisa Silverman, Executive Officer Office of Public School Construction 707 3rd Street, 4th Floor West Sacramento, CA 95605

Public Meeting
Monday, November 28, 2022
Department of General Services
Ziggurat Building
707 3rd Street, 4th Floor, Conference Room 4-221*
West Sacramento, CA 95605
4:00 p.m.*

The upcoming meeting of the State Allocation Board will be conducted by way of Zoom meeting and teleconference. This is consistent with Senate Bill 189 (Chapter 48, Statutes of 2022) to improve and enhance public access to state and local agency meetings during the COVID-19 pandemic and future state of emergencies by allowing broader access through teleconferencing options. The physical, publicly accessible teleconference location from which members of the public may observe and offer public comment is reflected above.

Interested persons may observe the meeting by going to Zoom Meeting at:

Join from a PC, Mac, iPad, iPhone or Android device: https://us06web.zoom.us/j/83888171218?pwd=S21vTENWTENYRkFtRGtaMGRGRVVVZz09

Passcode: 419761

Dial:

USA 213 787 0529 US Toll USA 888 808 6929 US Toll-free

Conference code: 991990

The Board will meet in Closed Session pursuant to Government Code Section 11126(e)(1).

General Information (916) 376-1771

For further information, please contact your Project Manager.

*Meeting location and time subject to change.

Individuals who need auxiliary aids for effective participation are invited to make their requests and preferences known to Ms. Lisa Jones at (279) 946-8459 five days prior to the meeting.

A copy of the 10-Day Meeting Notice can be found on OPSC's website.

November 28, 2022

Agenda

CLOSED SESSION

Pursuant to Government Code Section 11126(e)(1), the State Allocation Board will meet in Closed Session for the purpose of conferring with and receiving advice from legal counsel regarding pending litigation.

<u>SUBJECT</u>	<u>PRESENTER</u>	<u>PAGE</u>
Call Meeting to Order	Chair	
Roll Call	Secretary	
Table of Contents		i - ii
Alphabetical Listing		iii - xiv
Minutes of October 26, 2022		1 – 14
Executive Officer Statement		15 - 16
CONSENT AGENDA		
SCHOOL FACILITY PROGRAM		
Resolution Eligibility Approvals Unfunded Approvals Funding Amended Approval Closeouts Facility Hardship/Rehabilitation Program OTHER PROGRAMS		17 18 - 39 40 - 49 50 - 123 124 - 124a 125 - 128 129 - 141
Unused Sites Program		142 – 178

NEXT MONTHLY STATE ALLOCATION BOARD MEETING - JANUARY 25, 2023

November 28, 2022 Agenda

SUBJECT	<u>PAGE</u>
FINANCIAL REPORTS	179 - 198
ACTION ITEMS	
CALIFORNIA PRESCHOOL, TRANSITIONAL KINDERGARTEN AND FULL-DAY KINDERGARTEN FACILITIES GRANT PROGRAM To provide Apportionments for the third funding cycle of the California Preschool, Transitional Kindergarten and Full-Day Kindergarten Facilities Grant Program for the projects listed on Attachment B.	199 - 286
PRIORITY FUNDING SCHOOL CONSTRUCTION APPORTIONMENTS To provide priority School Facility Program Apportionments in the amount of \$109,921,868.67 for eligible new construction and modernization projects that submitted a valid certification as shown on Attachment B.	287 - 347
REPORTS, DISCUSSIONS, AND INFORMATION ITEMS	
State Allocation Board Three-Month Projected Workload Dates for 2023 State Allocation Board Meetings School Facility Program Unfunded List (Regulation Section 1859.95)	348 – 349 350 351 – 354
School Facility Program Workload List School Facility Program Acknowledged List (Regulation Section 1859.95.1) Facility Hardship/Rehabilitation Approvals Without Funding School Facility Program Financial Hardship Regulation Section 1859.81	355 – 368 369 – 387 388 – 389 390 – 393

School District	County	Category	Page No.
ACKERMAN ELEMENTARY	PLACER	Unused Sites	Consent 144
ADELANTO ELEMENTARY	SAN BERNARDINO	Unused Sites	Consent 144
ALAMEDA COUNTY OFFICE OF ED.	ALAMEDA	Unused Sites	Consent 144
ALISAL UNION	MONTEREY	Unused Sites	Consent 144
ALLENSWORTH ELEMENTARY	TULARE	Unused Sites	Consent 144
ALPAUGH UNIFIED	TULARE	Unused Sites	Consent 144
ALTA VISTA ELEMENTARY	TULARE	Unused Sites	Consent 144
AMADOR COUNTY UNIFIED	AMADOR	Unused Sites	Consent 144
ANTELOPE ELEMENTARY	TEHAMA	Unused Sites	Consent 144
ANTELOPE VALLEY UNION HIGH	LOS ANGELES	Unused Sites	Consent 144
ANTIOCH UNIFIED	CONTRA COSTA	Unused Sites	Consent 144
APPLE VALLEY UNIFIED	SAN BERNARDINO	Unused Sites	Consent 144
ARCADIA UNIFIED	LOS ANGELES	Unused Sites	Consent 144
ARCATA ELEMENTARY	HUMBOLDT	Unused Sites	Consent 144
ARENA UNION ELEMENTARY	MENDOCINO	Unused Sites	Consent 144
ARMONA UNION ELEMENTARY	KINGS	SFP - Mod.	Consent 50
ARMONA UNION ELEMENTARY	KINGS	SFP – Mod.	Consent 18
ARMONA UNION ELEMENTARY	KINGS	SFP – Mod.	Consent 21
ARMONA UNION ELEMENTARY	KINGS	Unused Sites	Consent 144
ATASCADERO UNIFIED	SAN LUIS OBISPO	SFP - Mod.	Consent 50
ATASCADERO UNIFIED	SAN LUIS OBISPO	SFP - Mod.	Consent 50
ATASCADERO UNIFIED	SAN LUIS OBISPO	SFP - Mod.	Consent 21
ATWATER ELEMENTARY	MERCED	Unused Sites	Consent 144
AUBURN UNION ELEMENTARY	PLACER	Unused Sites	Consent 144
AZUSA UNIFIED	LOS ANGELES	SFP - Mod.	Consent 50
AZUSA UNIFIED	LOS ANGELES	SFP – Mod.	Consent 21
BAKER VALLEY UNIFIED	SAN BERNARDINO	Unused Sites	Consent 144
BANNING UNIFIED	RIVERSIDE	Unused Sites	Consent 144
BEAUMONT UNIFIED	RIVERSIDE	Unused Sites	Consent 144
BENICIA UNIFIED	SOLANO	Unused Sites	Consent 144
BERRYESSA UNION ELEMENTARY	SANTA CLARA	Unused Sites	Consent 144
BEVERLY HILLS UNIFIED	LOS ANGELES	SFP - New Constr.	Consent 129
BIG VALLEY JOINT UNIFIED	LASSEN	Unused Sites	Consent 144
BORREGO SPRINGS UNIFIED	SAN DIEGO	Unused Sites	Consent 144
BRAWLEY ELEMENTARY	IMPERIAL	Unused Sites	Consent 144

^{**}Withdrawn

School District	County	Category	Page No.
BRENTWOOD UNION	CONTRA COSTA	Unused Sites	Consent 144
BRET HARTE UNION HIGH	CALAVERAS	Unused Sites	Consent 144
CAJON VALLEY UNION ELEMENTARY	SAN DIEGO	Unused Sites	Consent 144
CALIPATRIA UNIFIED	IMPERIAL	Unused Sites	Consent 144
CAMBRIAN	SANTA CLARA	Unused Sites	Consent 144
CAMPBELL UNION HIGH	SANTA CLARA	Unused Sites	Consent 144
CARMEL UNIFIED	MONTEREY	Unused Sites	Consent 144
CARPINTERIA UNIFIED	SANTA BARBARA	Unused Sites	Consent 144
CASTAIC UNION	LOS ANGELES	Unused Sites	Consent 144
CASTRO VALLEY UNIFIED	ALAMEDA	SFP – Mod.	Consent 21
CENTRAL UNIFIED	FRESNO	Unused Sites	Consent 144
CENTRAL UNION HIGH	IMPERIAL	Unused Sites	Consent 144
CERES UNIFIED	STANISLAUS	SFP - Mod.	Consent 50
CHAFFEY JOINT UNION HIGH	SAN BERNARDINO	Unused Sites	Consent 144
CHARTER OAK UNIFIED	LOS ANGELES	Unused Sites	Consent 144
CHICO UNIFIED	BUTTE	Unused Sites	Consent 144
CHOWCHILLA ELEMENTARY	MADERA	SFP - Mod.	Consent 50
CHOWCHILLA ELEMENTARY	MADERA	SFP – Mod.	Consent 18
CLOVIS UNIFIED	FRESNO	Unused Sites	Consent 144
COACHELLA VALLEY UNIFIED	RIVERSIDE	Unused Sites	Consent 144
COLFAX ELEMENTARY	PLACER	Unused Sites	Consent 144
COLUMBIA UNION ELEMENTARY	TUOLUMNE	Unused Sites	Consent 144
COMPTON UNIFIED	LOS ANGELES	Unused Sites	Consent 144
CONEJO VALLEY UNIFIED	VENTURA	Unused Sites	Consent 144
CORONADA UNIFIED	SAN DIEGO	Unused Sites	Consent 144
COTATI-ROHNERT PARK UNIFIED	SONOMA	Unused Sites	Consent 144
CORONA-NORCO UNIFIED	RIVERSIDE	Unused Sites	Consent 144
CULVER CITY UNIFIED	LOS ANGELES	SFP - Mod.	Consent 21
CULVER CITY UNIFIED	LOS ANGELES	SFP – Mod.	Consent 50
CULVER CITY UNIFIED	LOS ANGELES	Unused Sites	Consent 144
CUPERTINO UNION	SANTA CLARA	Unused Sites	Consent 144
CURTIS CREEK ELEMENTARY	TUOLUMNE	Unused Sites	Consent 144
CUYAMA JOINT UNIFIED	SANTA BARBARA	Unused Sites	Consent 144
CYPRESS ELEMENTARY	ORANGE	Unused Sites	Consent 144
*Unfunded Approval **Withdrawn	iv		

School District	County	Category	Page No.
DAVIS JOINT UNIFIED	YOLO	SFP - Mod.	Consent 50
DAVIS JOINT UNIFIED	YOLO	SFP - Mod.	Consent 50
DAVIS JOINT UNIFIED	YOLO	SFP – Mod.	Consent 21
DEHESA	SAN DIEGO	Unused Sites	Consent 144
DEL MAR UNION	SAN DIEGO	Unused Sites	Consent 144
DEL NORTE COUNTY UNIFIED	DEL NORTE	SFP - Mod.	Consent 135
DEL NORTE COUNTY UNIFIED	DEL NOTRE	Unused Sites	Consent 144
DELANO JOINT UNION HIGH	KERN	Unused Sites	Consent 144
DELANO UNION ELEMENTARY	KERN	Unused Sites	Consent 144
DESERT SANDS UNIFIED	RIVERSIDE	Unused Sites	Consent 144
DOWNEY UNIFIED	LOS ANGELES	SFP - Mod.	Consent 50
EASTSIDE UNION	LOS ANGELES	Unused Sites	Consent 144
EL DORADO COUNTY OFFICE OF ED.	EL DORADO	Unused Sites	Consent 144
EL RANCHO UNIFIED	LOS ANGELES	Unused Sites	Consent 144
ELK GROVE UNIFIED	SACRAMENTO	Unused Sites	Consent 144
ESPARTO UNIFIED	YOLO	Unused Sites	Consent 144
ETIWANDA ELEMENTARY	SAN BERNARDINO	SFP - Mod.	Consent 18
ETIWANDA ELEMENTARY	SAN BERNARDINO	SFP – Mod.	Consent 21
ETIWANDA ELEMENTARY	SAN BERNARDINO	SFP – Mod.	Consent 50
EUREKA CITY UNIFED	HUMBOLDT	Unused Sites	Consent 144
EVERGREEN ELEMENTARY	SANTA CLARA	Unused Sites	Consent 144
EVERGREEN UNION ELEMENTARY	TEHAMA	Unused Sites	Consent 144
FAIRFIELD-SUISUN UNIFIED	SOLANO	SFP - Mod.	Consent 21
FAIRFIELD-SUISUN UNIFIED	SOLANO	SFP - Mod.	Consent 50
FAIRFIELD-SUISUN UNIFIED	SOLANO	SFP – New Constr.	Consent 50
FARMERSVILLE UNIFIED	TULARE	Unused Sites	Consent 144
FONTANA UNIFIED	SAN BERNARDINO	Unused Sites	Consent 144
FORESTHILL UNION ELEMENTARY	PLACER	Unused Sites	Consent 144
FORKS OF SALMON ELEMENTARY	SISKIYOU	Unused Sites	Consent 144
FOUNTAIN VALLEY ELEMENTARY	ORANGE	SFP - Mod.	Consent 50
FOUNTAIN VALLEY ELEMENTARY	ORANGE	SFP - Mod.	Consent 50
FOUNTAIN VALLEY ELEMENTARY	ORANGE	SFP – Mod.	Consent 21

^{*}Unfunded Approval
**Withdrawn

School District	County	Category	Page No.
FRANKLIN-MCKINLEY ELEMENTARY	SANTA CLARA	SFP - Mod.	Consent 21
FRANKLIN-MCKINLEY ELEMENTARY	SANTA CLARA	SFP – Mod.	Consent 50
FREMONT UNIFIED	ALAMEDA	SFP - Mod.	Consent 18
FREMONT UNIFIED	ALAMEDA	SFP - Mod.	Consent 50
FREMONT UNIFIED	ALAMEDA	SFP - New Constr.	Consent 50
FREMONT UNIFIED	ALAMEDA	SFP - Mod.	Consent 50
FREMONT UNIFIED	ALAMEDA	SFP – Mod.	Consent 50
FREMONT UNIFIED	ALAMEDA	SFP – New Constr.	Consent 21
FREMONT UNIFIED	ALAMEDA	SFP – Mod.	Consent 21
FREMONT UNIFIED	ALAMEDA	Unused Sites	Consent 144
FREMONT UNION HIGH	SANTA CLARA	Unused Sites	Consent 144
FRESNO UNIFIED	FRESNO	SFP - Mod.	Consent 18
FRESNO UNIFIED	FRESNO	SFP - Mod.	Consent 21
FRESNO UNIFIED	FRESNO	SFP – Mod.	Consent 50
FRESNO UNIFIED	FRESNO	SFP – New Constr.	Consent 21
FRESNO UNIFIED	FRESNO	SFP – Mod.	Consent 50
FRESNO UNIFIED	FRESNO	Unused Sites	Consent 144
GALT JOINT UNION ELEMENTARY	SACRAMENTO	Unused Sites	Consent 144
GARDEN GROVE UNIFIED	ORANGE	SFP – Mod.	Consent 21
GATEWAY UNIFIED	SHASTA	Unused Sites	Consent 144
GLENDALE UNIFIED	LOS ANGELES	SFP - Mod.	Consent 21
GLENDALE UNIFIED	LOS ANGELES	SFP – Mod.	Consent 50
GLENDALE UNIFIED	LOS ANGELES	Unused Sites	Consent 144
GOLETA UNION ELEMENTARY	SANTA BARBARA	Unused Sites	Consent 144
GRASS VALLEY ELEMENTARY	NEVADA	SFP - Charter	Consent 125
GREENFIELD UNION	KERN	Unused Sites	Consent 144
GRIDLEY UNIFIED	BUTTE	Unused Sites	Consent 144
GROSSMONT UNION HIGH	SAN DIEGO	SFP - Mod.	Consent 21
GROSSMONT UNION HIGH	SAN DIEGO	SFP – Mod.	Consent 50
GUADALUPE UNION ELEMENTARY	SANTA BARBARA	Unused Sites	Consent 144
GUERNEVILLE ELEMENTARY	SONOMA	SFP - Mod.	Consent 50
HACIENDA LA PUENTA UNIFIED	LOS ANGELES	Unused Sites	Consent 144

^{*}Unfunded Approval
**Withdrawn

School District	County	Category	Page No.
HAYWARD UNIFIED	ALAMEDA	SFP - Charter	Consent 40*
HAYWARD UNIFIED	ALAMEDA	SFP - Charter	Consent 40*
HAYWARD UNIFIED	ALAMEDA	SFP – Mod.	Consent 21
HEMET UNIFIED	RIVERSIDE	Unused Sites	Consent 144
HESPERIA UNIFIED	SAN BERNARDINO	Unused Sites	Consent 144
HICKMAN ELEMENTARY	STANISLAUS	Unused Sites	Consent 144
HOPE ELEMENTARY	TULARE	Unused Sites	Consent 144
HUNTINGTON BEACH CITY ELEM.	ORANGE	SFP - Mod.	Consent 50
HUNTINGTON BEACH CITY ELEM.	ORANGE	SFP – Mod.	Consent 21
IMPERIAL COUNTY OFFICE OF ED.	IMPERIAL	Unused Sites	Consent 144
JEFFERSON UNION HIGH	SAN MATEO	Unused Sites	Consent 144
KEPPEL UNION ELEMENTARY	LOS ANGELES	Unused Sites	Consent 144
KERN COUNTY OFFICE OF ED.	KERN	Unused Sites	Consent 144
KINGS CANYON JOIN UNIFIED	FRESNO	Unused Sites	Consent 144
KONOCTI UNIFIED	LAKE	SFP - Mod.	Consent 138
LA CANADA UNIFIED	LOS ANGELES	Unused Sites	Consent 144
LAKE ELSINORE UNIFIED	RIVERSIDE	Unused Sites	Consent 144
LAKESIDE UNION	KERN	Unused Sites	Consent 144
LANCASTER ELEMENTARY	LOS ANGELES	Unused Sites	Consent 144
LARKSPUR-CORTE MADERA	MARIN	Unused Sites	Consent 144
LAS LOMITAS ELEMENTARY	SAN MATEO	Unused Sites	Consent 144
LIBERTY UNION HIGH	CONTRA COSTA	Unused Sites	Consent 144
LITTLE LAKE CITY ELEMENTARY	LOS ANGELES	Unused Sites	Consent 144
LIVINGSTON UNION	MERCED	Unused Sites	Consent 144
LODI UNIFIED	SAN JOAQUIN	Unused Sites	Consent 144
LOMPOC UNIFIED	SANTA BARBARA	Unused Sites	Consent 144
LOS ALTOS ELEMENTARY	SANTA CLARA	Unused Sites	Consent 144
LOS ANGELES UNIFIED	LOS ANGELES	SFP - Mod.	Consent 21
LOS ANGELES UNIFIED	LOS ANGELES	SFP - Mod.	Consent 50
LOS ANGELES UNIFIED	LOS ANGELES	SFP - Mod.	Consent 50
LOS ANGELES UNIFIED	LOS ANGELES	SFP - Mod.	Consent 50
LOS ANGELES UNIFIED	LOS ANGELES	SFP - Mod.	Consent 50

^{*}Unfunded Approval
**Withdrawn

School District	County	Category	Page No.
LOS ANGELES UNIFIED	LOS ANGELES	SFP – New Constr.	Consent 21
LOS ANGELES UNIFIED	LOS ANGELES	SFP – Mod.	Consent 50
LOS ANGELES UNIFIED	LOS ANGELES	SFP – Mod.	Consent 50
LOS ANGELES UNIFIED	LOS ANGELES	SFP – Mod.	Consent 50
LOS ANGELES UNIFIED	LOS ANGELES	SFP - Mod.	Consent 50
LOS ANGELES UNIFIED	LOS ANGELES	SFP – Mod.	Consent 50
LOS ANGELES UNIFIED	LOS ANGELES	Unused Sites	Consent 144
LOS GATOS-SARATOGA JT. UN. HIGH	SANTA CLARA	Unused Sites	Consent 144
LOWELL JOINT ELEMENTARY	LOS ANGELES	Unused Sites	Consent 144
LUCIA MAR UNIFIED	SAN LUIS OBISPO	Unused Sites	Consent 144
MAMMOTH UNIFIED	MONO	Unused Sites	Consent 144
MANHATTAN BEACH UNIFIED	LOS ANGELES	Unused Sites	Consent 144
MANTECA UNIFIED	SAN JOAQUIN	Unused Sites	Consent 144
MARICOPA UNIFIED	KERN	Unused Sites	Consent 144
MARIPOSA COUNTY UNIFIED	MARIPOSA	Unused Sites	Consent 144
MARK TWAIN UNION ELEMNTARY	CALAVERAS	Unused Sites	Consent 144
MARYSVILLE JOINT UNIFIED	YUBA	Unused Sites	Consent 144
MENDOCINO UNIFIED	MENDOCINO	Unused Sites	Consent 144
MERCED CITY ELEMENTARY	MERCED	Unused Sites	Consent 144
MERCED UNION HIGH	MERCED	Unused Sites	Consent 144
MILL VALLEY ELEMENTARY	MARIN	Unused Sites	Consent 144
MILLBRAE	SAN MATEO	Unused Sites	Consent 144
MILLER CREEK ELEMENTARY	MARIN	Unused Sites	Consent 144
MILPITAS UNIFIED	SANTA CLARA	Unused Sites	Consent 144
MOJAVE UNIFIED	KERN	Unused Sites	Consent 144
MONTEREY PENNISULA UNIFIED	MONTEREY	Unused Sites	Consent 144
MORELAND ELEMENTARY	SANTA CLARA	Unused Sites	Consent 144
MORENO VALLEY UNIFIED	RIVERSIDE	SFP – Mod.	Consent 18
MORENO VALLEY UNIFIED	RIVERSIDE	SFP - Mod.	Consent 21
MORENO VALLEY UNIFIED	RIVERSIDE	SFP - Mod.	Consent 50
MORENO VALLEY UNIFIED	RIVERSIDE	SFP – Mod.	Consent 50
MORENO VALLEY UNIFIED	RIVERSIDE	SFP – Mod.	Consent 50

^{*}Unfunded Approval
**Withdrawn

School District	County	Category	Page No.
MORENO VALLEY UNIFIED	RIVERSIDE	Unused Sites	Consent 144
MORGAN HILL UNIFIED	SANTA CLARA	SFP - Mod.	Consent 21
MORGAN HILL UNIFIED	SANTA CLARA	SFP – New Constr.	Consent 21
MORGAN HILL UNIFIED	SANTA CLARA	SFP – Mod.	Consent 50
MORONGO UNIFIED	SAN BERNARDINO	Unused Sites	Consent 144
MOUNTAIN VIEW ELEMENTARY	LOS ANGELES	SFP - Mod.	Consent 18
MOUNTAIN VIEW ELEMENTARY	LOS ANGELES	SFP - Mod.	Consent 50
MOUNTAIN VIEW ELEMENTARY	LOS ANGELES	SFP - Mod.	Consent 50
MOUNTAIN VIEW ELEMENTARY	LOS ANGELES	SFP - Mod.	Consent 50
MOUNTAIN VIEW ELEMENTARY	LOS ANGELES	SFP - Mod.	Consent 50
MOUNTAIN VIEW ELEMENTARY	LOS ANGELES	SFP – Mod.	Consent 50
MOUNTAIN VIEW ELEMENTARY	LOS ANGELES	SFP – Mod.	Consent 50
MOUNTAIN VIEW ELEMENTARY	LOS ANGELES	SFP – Mod.	Consent 21
MOUNTAIN VIEW-WHISMAN ELEM.	SANTA CLARA	Unused Sites	Consent 144
MT. DIABLO UNIFIED	CONTRA COSTA	Unused Sites	Consent 144
NATOMAS UNIFIED	SACRAMENTO	SFP – New Constr.	Consent 21
NATOMAS UNIFIED	SACRAMENTO	Unused Sites	Consent 144
NEEDLES UNIFIED	SAN BERNARDINO	Unused Sites	Consent 144
NEVADA CITY	NEVADA	Unused Sites	Consent 144
NEW HAVEN UNIFIED	ALAMEDA	Unused Sites	Consent 144
NORRIS	KERN	Unused Sites	Consent 144
NORTH MONTERY COUNTY UNIFIED	MONTEREY	Unused Sites	Consent 144
NORWALK-LA MIRADA UNIFIED	LOS ANGELES	Unused Sites	Consent 144
NOVATO UNIFIED	MARIN	SFP - Mod.	Consent 50
OAK GROVE ELEMENTARY	SANTA CLARA	Unused Sites	Consent 144
OAKDALE JOINT UNIFIED	STANISLAUS	Unused Sites	Consent 144
OAKLAND UNIFIED	ALAMEDA	SFP - Charter	Consent 40*
OAKLAND UNIFIED	ALAMEDA	SFP - Charter	Consent 40*
OAKLAND UNIFIED	ALAMEDA	SFP - Charter	Consent 40*
OAKLAND UNIFIED	ALAMEDA	SFP – Mod.	Consent 21
OAKLEY UNION ELEMENTARY	CONTRA COSTA	Unused Sites	Consent 144
OCEAN VIEW ELEMENTARY	VENTURA	SFP – Mod.	Consent 21

^{*}Unfunded Approval
**Withdrawn

School District	County	Category	Page No.
OCEAN VIEW ELEMENTARY	ORANGE	Unused Sites	Consent 144
OCEANSIDE CITY UNIFIED	SAN DIEGO	Unused Sites	Consent 144
ORANGE UNIFIED	ORANGE	Unused Sites	Consent 144
PALM SPRINGS UNIFIED	RIVERSIDE	Unused Sites	Consent 144
PALMDALE ELEMENTARY	LOS ANGELES	Unused Sites	Consent 144
PALO ALTO UNIFIED	SANTA CLARA	Unused Sites	Consent 144
PALOS VERDES PENINSULA UNIFIED	LOS ANGELES	Unused Sites	Consent 144
PARADISE UNIFIED	BUTTE	Unused Sites	Consent 144
PASADENA UNIFIED	LOS ANGELES	Unused Sites	Consent 144
PASO ROBLES JOINT UNIFIED	SAN LUIS OBISPO	Unused Sites	Consent 144
PATTERSON JOINT UNIFIED	STANISLAUS	Unused Sites	Consent 144
PERRIS UNION HIGH	RIVERSIDE	Unused Sites	Consent 144
PITTSBURG UNIFIED	CONTRA COSTA	SFP - Mod.	Consent 50
PITTSBURG UNIFIED	CONTRA COSTA	SFP – New Constr.	Consent 21
PITTSBURG UNIFIED	CONTRA COSTA	Unused Sites	Consent 144
PLEASANTON UNIFIED	ALAMEDA	Unused Sites	Consent 144
PLEASANTON RIDGE UNION ELEM.	NEVADA	Unused Sites	Consent 144
PLUMAS UNIFIED	PLUMAS	Unused Sites	Consent 144
POPE VALLEY UNION	NAPA	SFP - Mod.	Consent 18
POPE VALLEY UNION	NAPA	SFP – Mod.	Consent 50
PORTERVILLE UNIFIED	TULARE	Unused Sites	Consent 144
PRINCETON JOINT UNIFIED	GLENN	Unused Sites	Consent 144
RANCHO SANTA FE ELEMENTARY	SAN DIEGO	Unused Sites	Consent 144
RED BLUFF JOINT UNION HIGH	TEHAMA	SFP - Mod.	Consent 50
REDONDO BEACH UNIFIED	LOS ANGELES	Unused Sites	Consent 144
REEF-SUNSET UNIFIED	KINGS	Unused Sites	Consent 144
REEF-SUNSET UNIFIED	KINGS	SFP - Mod.	WITHDRAWN
RESCUE UNION	EL DORADA	Unused Sites	Consent 144
RICHLAND UNION ELEMENTARY	KERN	Unused Sites	Consent 144
RIM OF THE WORLD UNIFIED	SAN BERNARDINO	Unused Sites	Consent 144
RIVERDALE UNIFIED	FRESNO	Unused Sites	Consent 144
RIVERSIDE COUNTY OFFICE OF ED.	RIVERSIDE	Unused Sites	Consent 144

School District	County	Category	Page No.
RIVERSIDE UNIFIED	RIVERSIDE	SFP - Mod.	Consent 21
RIVERSIDE UNIFIED	RIVERSIDE	SFP – New Constr.	Consent 21
RIVERSIDE UNIFIED	RIVERSIDE	SFP – Mod.	Consent 50
RIVERSIDE UNIFIED	RIVERSIDE	Unused Sites	Consent 144
ROBERTS FERRY UNION ELEM.	STANISLAUS	Unused Sites	Consent 144
ROBLAS ELEMENTARY	SACRAMENTO	Unused Sites	Consent 144
ROCKFORD ELEMENTARY	TULARE	Unused Sites	Consent 144
ROMOLAND ELEMENTARY	RIVERSIDE	Unused Sites	Consent 144
ROSEVILLE JOINT UNION HIGH	PLACER	Unused Sites	Consent 144
ROSS VALLEY	MARIN	Unused Sites	Consent 144
SACRAMENTO CITY UNIFIED	SACRAMENTO	SFP - Charter	Consent 40*
SACRAMENTO CITY UNIFIED	SACRAMENTO	SFP - Charter	Consent 40*
SACRAMENTO CITY UNIFIED	SACRAMENTO	SFP – Mod.	Consent 18
SACRAMENTO CITY UNIFIED	SACRAMENTO	SFP – Mod.	Consent 21
SACRAMENTO CO. OFFICE OF ED.	SACRAMENTO	SFP – New Constr.	Consent 125
SALIDA UNION ELEMENTARY	STANISLAUS	Unused Sites	Consent 144
SALINAS UNION HIGH	MONTEREY	Unused Sites	Consent 144
SAN BERNARDINO CITY UNIFIED	SAN BERNARDINO	Unused Sites	Consent 144
SAN BERNARDINO CO. OFFICE OF ED.	SAN BERNARDINO	Unused Sites	Consent 144
SAN BRUNO PARK ELEMENTARY	SAN MATEO	Unused Sites	Consent 144
SAN DIEGO UNIFIED	SAN DIEGO	SFP - Mod.	Consent 21
SAN DIEGO UNIFIED	SAN DIEGO	SFP – Mod.	Consent 50
SAN DIEGO UNIFIED	SAN DIEGO	SFP – Mod.	Consent 50
SAN DIEGO UNIFIED	SAN DIEGO	Unused Sites	Consent 144
SAN FRANCISCO UNIFIED	SAN FRANCISCO	Unused Sites	Consent 142/144
SAN JACINTO UNIFIED	RIVERSIDE	Unused Sites	Consent 144
SAN JOSE UNIFIED	SANTA CLARA	Unused Sites	Consent 144
SAN LORENZO UNIFIED	ALAMEDA	Unused Sites	Consent 144
SAN LUCAS UNION ELEMENTARY	MONTEREY	Unused Sites	Consent 144
SAN LUIS COASTAL UNIFED	SAN LUIS OBISPO	Unused Sites	Consent 144
SAN MATEO-FOSTER CITY	SAN MATEO	Unused Sites	Consent 144
SAN PASQUAL VALLEY UNIFIED	IMPERIAL	Unused Sites	Consent 144

School District	County	Category	Page No.
SAN RAFAEL CITY ELEMENTARY	MARIN	SFP - Mod.	Consent 21
SAN RAFAEL CITY ELEMENTARY	MARIN	SFP - Mod.	Consent 50
SAN RAFAEL CITY ELEMENTARY	MARIN	SFP – Mod.	Consent 50
SANTA ANA UNIFIED	ORANGE	Unused Sites	Consent 144
SANTA BARBARA UNIFIED	SANTA BARBARA	Unused Sites	Consent 144
SANTA CLARA UNIFIED	SANTA CLARA	Unused Sites	Consent 144
SANTA CRUZ COUNTY OFFICE OF ED.	SANTA CRUZ	SFP - New Constr.	Consent 127
SANTA MONICA-MALIBU UNIFIED	LOS ANGELES	Unused Sites	Consent 144
SANTA PAULA UNIFIED	VENTURA	SFP - Mod.	Consent 21
SANTA PAULA UNIFIED	VENTURA	SFP – Mod.	Consent 50
SANTA ROSA ELEMENTARY	SONOMA	Unused Sites	Consent 144
SANTEE ELEMENTARY	SAN DIEGO	Unused Sites	Consent 144
SIERRA SANDS UNIFIED	KERN	Unused Sites	Consent 144
SIERRA UNIFIED	FRESNO	Unused Sites	Consent 144
SIMI VALLEY UNIFIED	VENTURA	Unused Sites	Consent 144
SNOWLINE JOIN UNIFIED	SAN BERNARDINO	Unused Sites	Consent 144
SONORA ELEMENTARY	TUOLUMNE	SFP - Mod.	Consent 50
SONORA ELEMENTARY	TUOLUMNE	Unused Sites	Consent 144
SOQUEL UNION ELEMENTARY	SANTA CRUZ	SFP - Mod.	Consent 21
SOQUEL UNION ELEMENTARY	SANTA CRUZ	SFP - Mod.	Consent 50
SOQUEL UNION ELEMENTARY	SANTA CRUZ	SFP – Mod.	Consent 50
SOUTH FORK UNION	KERN	SFP - Mod.	Consent 50
SOUTH PASADENA UNIFIED	LOS ANGELES	SFP – New Constr.	Consent 21
SOUTH PASADENA UNIFIED	LOS ANGELES	Unused Sites	Consent 144
SOUTH SAN FRANCISCO UNIFIED	SAN MATEO	SFP - Mod.	Consent 21
SOUTH SAN FRANCISCO UNIFIED	SAN MATEO	SFP – Mod.	Consent 50
SOUTH SAN FRANCSICO UNIFIED	SAN MATEO	Unused Sites	Consent 144
SOUTHERN KERN UNIFIED	KERN	Unused Sites	Consent 144
SPRINGVILLE UNION ELEMENTARY	TULARE	Unused Sites	Consent 144
STANDARD ELEMENTARY	KERN	Unused Sites	Consent 144
STOCKTON UNIFIED	SAN JOAQUIN	SFP - New Constr.	Consent 21
STOCKTON UNIFIED	SAN JOAQUIN	SFP - Mod.	Consent 50

School District	County	Category	Page No.
STOCKTON UNIFIED	SAN JOAQUIN	SFP – New Constr.	Consent 50
STOCKTON UNIFED	SAN JOAQUIN	Unused Sites	Consent 144
SUNNYVALE	SANTA CLARA	Unused Sites	Consent 144
SWEETWATER UNION HIGH	SAN DIEGO	Unused Sites	Consent 144
SYLVAN UNION ELEMENTARY	STANISLAUS	Unused Sites	Consent 144
TAHOE-TRUCKEE UNIFIED	PLACER	SFP - Mod.	Consent 21
TAHOE-TRUCKEE UNIFIED	PLACER	SFP – Mod.	Consent 50
TAHOE-TRUCKEE UNIFIED	PLACER	Unused Sites	Consent 144
TAMALPAIS UNION HIGH	MARIN	Unused Sites	Consent 144
TEHACHAPI UNIFIED	KERN	Unused Sites	Consent 144
TEHAMA COUNTY OFFICE OF ED.	TEHAMA	Unused Sites	Consent 144
TEMECULA VALLEY UNIFIED	RIVERSIDE	SFP - Mod.	Consent 18
TEMECULA VALLEY UNIFIED	RIVERSIDE	SFP - Mod.	Consent 50
TEMECULA VALLEY UNIFIED	RIVERSIDE	SFP – Mod.	Consent 50
TEMPLE CITY UNIFIED	LOS ANGELES	Unused Sites	Consent 144
TEMPLETON UNIFIED	SAN LUIS OBISPO	SFP - Mod.	Consent 21
TEMPLETON UNIFIED	SAN LUIS OBISPO	SFP – Mod.	Consent 50
TRAVIS UNIFIED	SOLANO	Unused Sites	Consent 144
TULARE CITY ELEMENTARY	TULARE	Unused Sites	Consent 144
TWIN RIVERS UNIFIED	SACRAMENTO	Unused Sites	Consent 144
UNION ELEMENTARY	SANTA CLARA	Unused Sites	Consent 144
VAL VERDA UNIFIED	RIVERSIDE	Unused Sites	Consent 144
VALLECITO UNION ELEMENTARY	CALAVARAS	Unused Sites	Consent 144
VALLEJO CITY UNIFIED	SOLANO	Unused Sites	Consent 144
VALLEY CENTER-PAUMA	SAN DIEGO	Unused Sites	Consent 144
VENTURA UNIFIED	VENTURA	Unused Sites	Consent 144
VICTOR ELEMENTARY	SAN BERNARDINO	Unused Sites	Consent 144
VISALIA UNIFIED	TULARE	SFP - Mod.	Consent 50
VISALIA UNIFIED	TULARE	Unused Sites	Consent 144
YUBA CITY UNIFIED	SUTTER	Unused Sites	Consent 144
WASCO UNION HIGH	KERN	Unused Sites	Consent 144
WASHINGTON UNIFIED	FRESNO	Unused Sites	Consent 144

^{*}Unfunded Approval
**Withdrawn

School District	County	Category	Page No.
WASHINGTON UNIFIED	YOLO	Unused Sites	Consent 144
WEST CONTRA COSTA	CONTRA COSTA	Unused Sites	Consent 144
WEST SIDE UNION ELEMENTARY	LOS ANGELES	Unused Sites	Consent 144
WESTMINSTER ELEMENTARY	ORANGE	SFP – Mod.	Consent 21
WESTMINSTER ELEMENTARY	ORANGE	SFP - Mod.	Consent 50
WESTWOOD UNIFIED	LASSEN	Unused Sites	Consent 144
WHEATLAND UNION HIGH	YUBA	Unused Sites	Consent 144
WILLIAM S. HART UNION HIGH	LOS ANGELES	Unused Sites	Consent 144
WINTERS JOINT UNIFIED	YOLO	Unused Sites	Consent 144
WRIGHT ELEMENTARY	SONOMA	Unused Sites	Consent 144

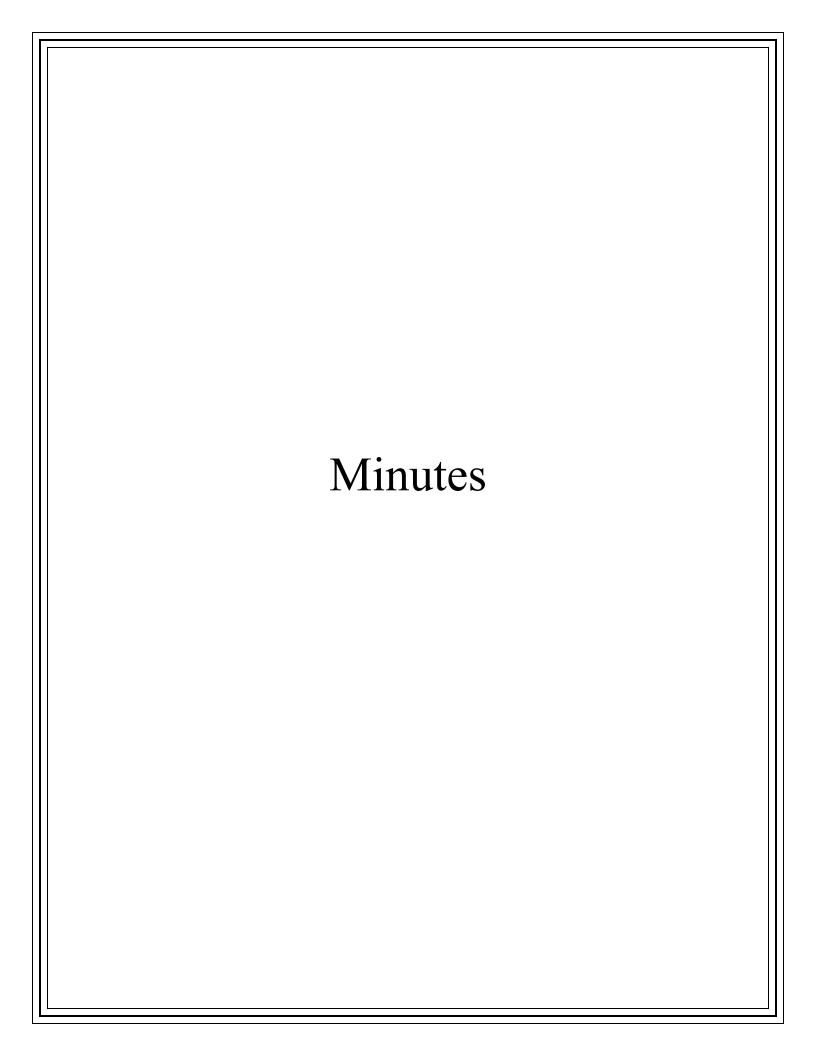
OPSC PROGRAM CODES

SCHOOL FACILITY PROGRAM (SFP)

- 50 NEW CONSTRUCTION
- 51 FACILITY HARDSHIP NEW CONSTRUCTION
- 52 SFP JOINT-USE
- 53 CRITICALLY OVERCROWDED SCHOOLS
- 54 CHARTER SCHOOL FACILITIES PROGRAM
- 55 CAREER TECH NEW CONSTRUCTION
- 56 OVERCROWDING RELIEF GRANT PROGRAM
- 57 MODERNIZATION
- 58 FACILITY HARDSHIP MODERNIZATION
- 59 CAREER TECH MODERNIZATION

OTHER PROGRAMS

- 25 STATE RELOCATABLE CLASSROOM PROGRAM
- 34 AIR CONDITIONING AND/OR INSULATION PROGRAM
- 40 DEFERRED MAINTENANCE PROGRAM
- 61 EMERGENCY REPAIR PROGRAM
- 70 FULL-DAY KINDERGARTEN FACILITIES GRANT PROGRAM NEW CONSTRUCTION
- 71 FULL-DAY KINDERGARTEN FACILITIES GRANT PROGRAM RETROFIT



MINUTES State Allocation Board October 26, 2022

Upon notice duly given, the meeting of the State Allocation Board (SAB) was held at the Department of General Services, Ziggurat Building, located at 707 3rd Street, 4th Floor, Room 4-221, in West Sacramento, California on October 26, 2022 at 4:00 p.m.

Ms. Gayle Miller, the SAB Chair, announced that pursuant to Senate Bill 189 (Chapter 48, Statutes of 2022) this meeting would be conducted by way of teleconference/Zoom meeting. The meeting was physically webcast from Room 4-221 in the Ziggurat Building in West Sacramento for anyone that would have liked to provide public comment in person.

Members of the SAB were present in order to establish a quorum for the meeting as follows:

- Gayle Miller, Chief Deputy Director, Policy, Department of Finance, designated representative for Joe Stephenshaw, Director, Department of Finance
- Ana Lasso, Director, Department of General Services
- Juan Mireles, Director, School Facilities and Transportation Services Division, California Department of Education (CDE), designated representative for Tony Thurmond, Superintendent of Public Instruction
- > Jeremy Smith, Governor's appointee
- Senator Scott Wilk
- Senator Connie Leyva
- Senator John Laird
- Assembly Member Patrick O'Donnell
- Assembly Member Mia Bonta

Member of the SAB absent was as follows:

Assembly Member Chad Mayes

Representative of the SAB was as follows:

Lisa Silverman, Executive Officer

Representatives of the Department of General Services, Office of Public School Construction (OPSC), were as follows:

- Lisa Silverman, Executive Officer
- Barbara Kampmeinert, Deputy Executive Officer

Representative of the Department of General Services, Office of Legal Services, was as follows:

Ephraim Egan, Staff Counsel

With a quorum present, Ms. Miller, Chair, called the meeting to order at 4:04 p.m.

PRIOR MINUTES

A motion was made, and seconded, to approve the September 21, 2022 meeting Minutes. The Chair called for a roll-call vote and the motion carried per the following votes:

MEMBER	AYE	NAY	ABSTAIN	ABSENT
Senator Wilk	Х			
Senator Leyva	X			
Senator Laird	X			
Assembly Member O'Donnell	X			
Assembly Member Mayes				Χ
Assembly Member Bonta	X			
Juan Mireles	X			
Jeremy Smith	X			
Ana Lasso	X			
Gayle Miller	X			
Total	9			1

-				_
M	Λt	in	n	

Carried	X
Failed	

EXECUTIVE OFFICER'S STATEMENT

The Executive Officer informed the SAB of the following:

23rd Priority Funding Round Apportionments

The 23rd Priority Funding Filing Round closed on June 9, 2022. Valid requests made during this time were eligible for apportionments from July 1, 2022 through December 31, 2022.

Fall Bond Sale Proceeds

The October Agenda includes Apportionments from the Fall General Obligation Bond Sale proceeds. Staff is presenting Priority Funding Apportionment requests for 125 projects, representing 77 school districts and qualifying applicants, based on the order of the Unfunded List (Lack of AB 55 Loans).

Districts that receive a Priority Funding Apportionment are required to submit a valid *Fund Release Authorization* (Form SAB 50-05) to OPSC by the end of Tuesday, January 24, 2023.

Expedited Priority Funding Apportionment process

School districts and charter schools who had projects that did not request to participate in Priority Funding during May/June 2022 or projects that received or are receiving Unfunded Approvals from June 22, 2022 through October 26, 2022 had the ability to submit a Priority Funding apportionment request outside of the regularly-scheduled filing period to receive an expedited Priority Funding apportionment at the October 26, 2022 SAB meeting.

Included in the October Agenda, Staff is presenting expedited Priority Funding Apportionment requests for 139 projects, representing 53 school districts and qualifying applicants, based on the order of the Unfunded List (Lack of AB 55 Loans).

Next SAB Meeting

The SAB and stakeholders were reminded that the next SAB meeting would be Monday, November 28, 2022 at 4:00 p.m. The meeting will be conducted by way of Zoom meeting and teleconference. Senate Bill 189 (Chapter 48, Statutes of 2022) permits the SAB to resume meetings remotely through June 30, 2023.

CONSENT ITEMS

A motion was made, and seconded, to approve the Consent calendar as presented. The Chair called for a roll-call vote and the motion carried per the following votes:

MEMBER	AYE	NAY	ABSTAIN	ABSENT
Senator Wilk	Х			
Senator Leyva	X			
Senator Laird	X			
Assembly Member O'Donnell	X			
Assembly Member Mayes				X
Assembly Member Bonta	X			
Juan Mireles	X			
Jeremy Smith	X			
Ana Lasso	X			
Gayle Miller	X			
Total	9			1

M	lo	ti	0	n	:

Carried	Χ_
Failed	

FINANCIAL REPORTS

The SAB accepted the Financial Reports as presented.

APPEAL ITEMS

Inglewood Unified (Today's Fresh Start Charter)/Los Angeles 54/64634-00-003

This Item was withdrawn from the Agenda.

Round Valley Unified/Mendocino 50/65607-00-001

A motion was made, and seconded, to approve the District's request, which reinstated a School Facility Program application for New Construction funding at Round Valley High School. It was further noted that this action would not set a precedent.

APPEAL ITEMS (cont.)

Round Valley Unified/Mendocino 50/65607-00-001 (cont.)

The Chair called for a roll-call vote and the motion carried per the following votes:

MEMBER	AYE	NAY	ABSTAIN	ABSENT
Senator Wilk	Х			
Senator Leyva	X			
Senator Laird	X			
Assembly Member O'Donnell	X			
Assembly Member Mayes				X
Assembly Member Bonta	X			
Juan Mireles	X			
Jeremy Smith		X		
Ana Lasso	X			
Gayle Miller		X		
Total	7	2		1

Motion:	
Carried	X
Failed	

ACTION ITEMS

California Preschool, Transitional Kindergarten and Full-Day Kindergarten Facilities Grant Program Apportionments

A motion was made, and seconded, to approve the staff's recommendations which 1) approved 18 Program projects in the amount of \$59,443,393.29 as shown on Attachment B for Apportionment; and 2) for an Apportionment request of an advance fund release for design, pursuant to Regulation Section 1860.16(f), the school district must submit a valid *Fund Release Authorization* (Form SAB 70-02) within 12 months of the Apportionment. The Chair called for a roll-call vote and the motion carried per the following votes:

MEMBER	AYE	NAY	ABSTAIN	ABSENT
Senator Wilk	X			
Senator Leyva	X			
Senator Laird	X			
Assembly Member O'Donnell	X			
Assembly Member Mayes				X
Assembly Member Bonta	X			
Juan Mireles	X			
Jeremy Smith	X			
Ana Lasso				X
Gayle Miller	X			
Total	8			2

Motion:		
Carried	Χ	
Failed		

ACTION ITEMS (cont.)

Charter School Facilities Program Preliminary Charter School Apportionments

A motion was made, and seconded, to approve the staff's recommendations which 1) approved the 13 projects for Preliminary Charter School Apportionments in the amount of \$142.8 million. Applicants must convert their projects to a Final Charter School Apportionment within four years from the date of SAB approval, pursuant to SFP Regulation Section 1859.166; and 2) place the separate advance fund release amounts for design and site, as applicable, for each Preliminary Charter School Apportionment on the Unfunded List (Lack of AB 55 Loans). The Chair called for a roll-call vote and the motion carried per the following votes:

MEMBER	AYE	NAY	ABSTAIN	ABSENT
Senator Wilk	X			
Senator Leyva	X			
Senator Laird	X			
Assembly Member O'Donnell	X			
Assembly Member Mayes				X
Assembly Member Bonta	X			
Juan Mireles	X			
Jeremy Smith	X			
Ana Lasso				X
Gayle Miller	X			
Total	8			2

Motion:	
Carried	Χ_
Failed	

Priority Funding School Construction Apportionments

A motion was made, and seconded, to approve the staff's recommendations which 1) approved Apportionments for projects in the amount of \$802,588,413.90; and 2) declared that all applications receiving Apportionments would be subject to the new construction grant adjustments pursuant to Education Code Section 17072.11(b) and would not be considered full and final until the SAB has made the adjustment. The Chair called for a roll-call vote and the motion carried per the following votes:

MEMBER	AYE	NAY	ABSTAIN	ABSENT
Senator Wilk	Х			
Senator Leyva	Х			
Senator Laird	X			
Assembly Member O'Donnell	X			
Assembly Member Mayes				X
Assembly Member Bonta	X			
Juan Mireles	X			
Jeremy Smith	X			
Ana Lasso				X
Gayle Miller	X			
Total	8			2

Motion:				
Carried	X			
Failed				

ACTION ITEMS (cont.)

Proposed Regulatory Amendments to the School Facility Program

A motion was made, and seconded, to approve the staff's recommendations which 1) approved the proposed amendments to the School Facility Program (SFP) Regulation Section 1859.103, along with any related referenced of this section in the SFP Regulations, an associated form (Form SAB 50-06), and the Grant Agreement master templates; 2) directed staff to inform school districts that financial hardship savings are no longer required to be repaid to the SFP and must be spent on high priority capital outlay. Districts are required to report the expenditure of project savings annually until all state and required matching funds have been expended; and 3) authorize the Executive Officer to file the proposed regulations, the Form SAB 50-06, and the Grant Agreement master templates with the Office of Administrative Law on a non-emergency basis and make the regulations permanent. The Chair called for a roll-call vote and the motion carried per the following votes:

MEMBER	AYE	NAY	ABSTAIN	ABSENT
Senator Wilk	Х			
Senator Leyva	X			
Senator Laird	X			
Assembly Member O'Donnell	X			
Assembly Member Mayes				X
Assembly Member Bonta	X			
Juan Mireles	X			
Jeremy Smith	X			
Ana Lasso				X
Gayle Miller	X			
Total	8			2

Motion:				
Carried	X			
Failed				

Options for the Return of Financial Hardship Savings

A motion was made, and seconded, to approve Option 1, which authorized repayment of \$29,376,842.79 (and does not include interest) and is the more favorable option to potential claimant school districts. Option 1 is the Four-Year Statute of Limitations and provides that school districts that returned savings to the Fund between May 24, 2019 and May 24, 2022 would have those funds returned. A total of \$29,376,842.79 would be paid back to school districts for 55 projects. This is not inclusive of interest due, which will be calculated based on the Pooled Money Investment Account yield rate and returned to school districts as well.

ACTION ITEMS (cont.)

Options for the Return of Financial Hardship Savings (cont.)

The Chair called for a roll-call vote and the motion carried per the following votes:

MEMBER	AYE	NAY	ABSTAIN	ABSENT
Senator Wilk	Х			
Senator Leyva			X	
Senator Laird			X	
Assembly Member O'Donnell	X			
Assembly Member Mayes				X
Assembly Member Bonta	X			
Juan Mireles	X			
Jeremy Smith	X			
Ana Lasso				X
Gayle Miller	X			
Total	6		2	2

N/	lot	.10	n:
IV	w	.IU	и.

Carried	_X
Failed	

REPORTS, DISCUSSION, AND INFORMATION ITEMS

The SAB acknowledged the following reports:

- State Allocation Board Three-Month Projected Workload
- State Allocation Board Meeting Dates Remaining for the 2022 Calendar Year
- School Facility Program Unfunded List as of September 21, 2022
- School Facility Program Workload List of Applications Received Through September 30, 2022
- Emergency Time Extension Request Log as of October 1, 2022
- California Preschool, Transitional Kindergarten and Full-Day Facilities Grant Program Workload List of Applications Through September 30, 2022
- School Facility Program Applications Received Beyond Bond Authority List as of September 30, 2022
- Facility Hardship/Rehabilitation Approvals Without Funding as of September 21, 2022

CLOSED SESSION

Although a Closed Session was noticed, the Chair announced that there would be no Closed Session held.

MISCELLANEOUS

The SAB acknowledged Ms. Silverman, Ms. Kampmeinert, Mr. Watanabe and the entire OPSC Team for their hard work and overall being an AWESOME Team!

ADJOURNMENT

Juan Stermen

There being no further business to come before the SAB, the Chair adjourned the meeting at 5:05 p.m.

Program	Application No.	School District	County Name
SFP - Mod.	58/65540-00-001	ANDERSON VALLEY UNIFIED	MENDOCINO
SFP - Mod.	57/68700-00-000	ATASCADERO UNIFIED	SAN LUIS OBISPO
SFP - Mod.	57/68700-00-009	ATASCADERO UNIFIED	SAN LUIS OBISPO
SFP – New Constr.	50/63321-00-000	BAKERSFIELD CITY ELEMENTARY	KERN
SFP - Mod.	57/63321-00-000	BAKERSFIELD CITY ELEMENTARY	KERN
SFP - Mod.	57/63321-00-017	BAKERSFIELD CITY ELEMENTARY	KERN
SFP – Mod.	57/67611-00-000	BARSTOW UNIFIED	SAN BERNARDINO
SFP – Mod.	57/67611-00-005	BARSTOW UNIFIED	SAN BERNARDINO
SFP – Mod.	57/61143-00-000	BERKELEY UNIFIED	ALAMEDA
SFP – Mod.	57/61143-00-023	BERKELEY UNIFIED	ALAMEDA
SFP – New Constr.	50/69914-00-000	CASCADE UNION ELEMENTARY	SHASTA
SFP – Mod.	57/61150-00-000	CASTRO VALLEY UNIFIED	ALAMEDA
SFP – Mod.	57/61150-00-027	CASTRO VALLEY UNIFIED	ALAMEDA
SFP – Mod.	57/61150-00-028	CASTRO VALLEY UNIFIED	ALAMEDA
SFP – Mod.	57/64352-00-000	CENTINELA VALLEY UNION HIGH	LOS ANGELES
SFP – Mod.	57/64352-00-008	CENTINELA VALLEY UNION HIGH	LOS ANGELES
SFP – Mod.	57/71043-00-000	CERES UNIFIED	STANISLAUS
SFP – Mod.	57/68023-00-000	CHULA VISTA ELEMENTARY	SAN DIEGO

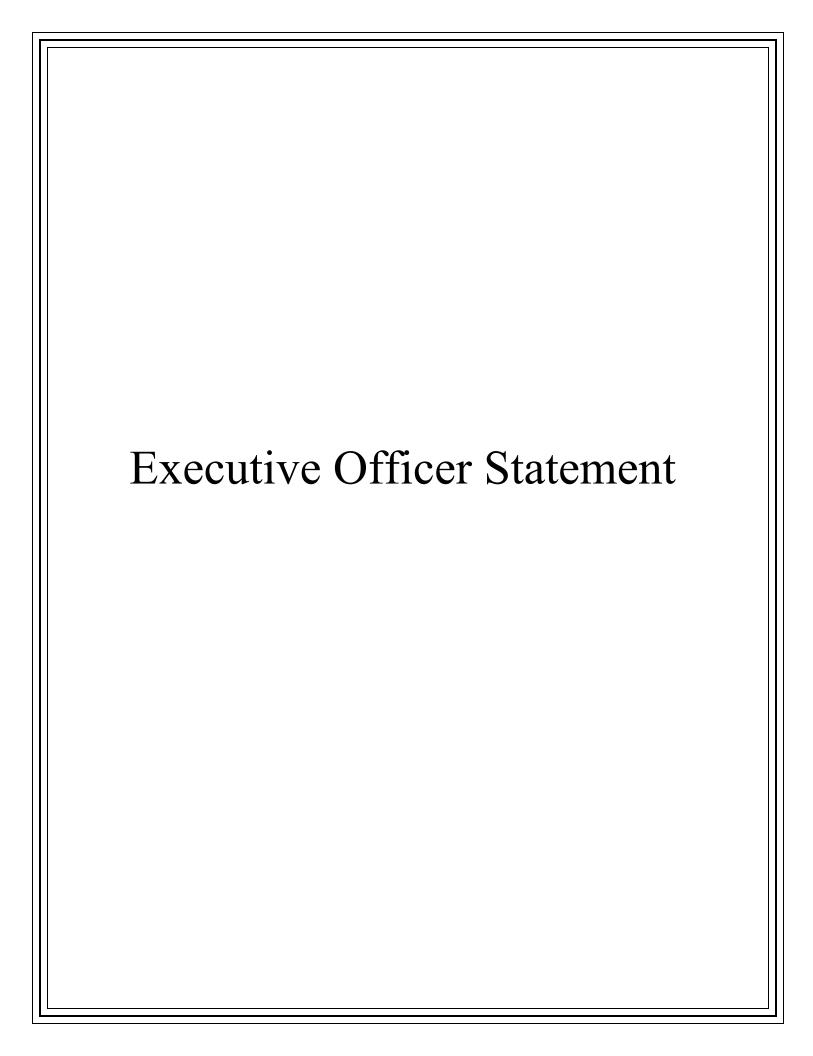
Program	Application No.	School District	County Name
SFP – Mod.	57/68023-00-018	CHULA VISTA ELEMENTARY	SAN DIEGO
SFP – Mod.	57/68023-00-019	CHULA VISTA ELEMENTARY	SAN DIEGO
SFP – Mod.	57/71506-00-000	CORNING UNION HIGH	TEHAMA
SFP – Mod.	57/71506-00-002	CORNING UNION HIGH	TEHAMA
SFP – New Constr.	50/72678-00-000	DAVIS JOINT UNIFIED	YOLO
SFP – Mod.	57/72678-00-000	DAVIS JOINT UNIFIED	YOLO
SFP – Mod.	57/72678-00-016	DAVIS JOINT UNIFIED	YOLO
SFP – Mod.	57/61820-00-000	DEL NORTE COUNTY UNIFIED	DEL NORTE
SFP – Mod.	57/75093-00-000	DUBLIN UNIFIED	ALAMEDA
SFP – Mod.	57/75093-00-016	DUBLIN UNIFIED	ALAMEDA
SFP – Mod.	57/69427-00-038	EAST SIDE UNION HIGH	SANTA CLARA
SFP – Mod.	57/70540-00-000	FAIRFIELD-SUISUN UNIFIED	SOLANO
SFP - Mod.	57/66498-00-000	FOUNTAIN VALLEY ELEMENTARY	ORANGE
SFP - Mod.	57/66498-00-014	FOUNTAIN VALLEY ELEMENTARY	ORANGE
SFP – Mod.	57/66498-00-015	FOUNTAIN VALLEY ELEMENTARY	ORANGE
SFP – New Constr.	50/61176-00-000	FREMONT UNIFIED	ALAMEDA
SFP - Mod.	57/61176-00-052	FREMONT UNIFIED	ALAMEDA
SFP - Mod.	57/61176-00-000	FREMONT UNIFIED	ALAMEDA

Program	Application No.	School District	County Name
SFP – New Constr.	50/69458-02-000	FREMONT UNION HIGH	SANTA CLARA
SFP - Mod.	57/62166-00-000	FRESNO UNIFIED	FRESNO
SFP – Mod.	57/62166-00-142	FRESNO UNIFIED	FRESNO
SFP – Mod.	57/62166-00-143	FRESNO UNIFIED	FRESNO
SFP - Mod.	57/66522-00-000	GARDEN GROVE UNIFIED	ORANGE
SFP - Mod.	57/66522-00-093	GARDEN GROVE UNIFIED	ORANGE
SFP – Mod.	57/66563-00-000	LA HABRA CITY ELEMENTARY	ORANGE
SFP - Mod.	57/61200-00-000	LIVERMORE VALLEY JOINT UNIFIED	ALAMEDA
SFP - Mod.	57/61200-00-025	LIVERMORE VALLEY JOINT UNIFIED	ALAMEDA
SFP – Mod.	57/64733-00-000	LOS ANGELES UNIFIED	LOS ANGELES
SFP – Mod.	57/64733-15-000	LOS ANGELES UNIFIED	LOS ANGELES
SFP – Mod.	57/64733-18-000	LOS ANGELES UNIFIED	LOS ANGELES
SFP – Mod.	57/64733-20-000	LOS ANGELES UNIFIED	LOS ANGELES
SFP – Mod.	5764733-00-714	LOS ANGELES UNIFIED	LOS ANGELES
SFP – New Constr.	51/64733-20-001	LOS ANGELES UNIFIED	LOS ANGELES
SFP – Mod.	57/64733-18-004	LOS ANGELES UNIFIED	LOS ANGELES
SFP – Mod.	57/64733-15-012	LOS ANGELES UNIFIED	LOS ANGELES
SFP - Mod.	57/75333-00-000	MANHATTAN BEACH UNIFIED	LOS ANGELES

Program	Application No.	School District	County Name
SFP - Mod.	57/75333-00-007	MANHATTAN BEACH UNIFIED	LOS ANGELES
SFP - Mod.	57/69252-00-000	MONTECITO UNION ELEMENTARY	SANTA BARBARA
SFP - Mod.	57/69252-00-001	MONTECITO UNION ELEMENTARY	SANTA BARBARA
SFP - Mod.	57/66092-00-029	MONTEREY PENINSULA UNIFIED	MONTEREY
SFP - Mod.	57/66092-00-030	MONTEREY PENINSULA UNIFIED	MONTEREY
SFP - Mod.	57/66092-00-042	MONTEREY PENINSULA UNIFIED	MONTEREY
SFP - Mod.	57/67124-00-000	MORENO VALLEY UNIFIED	RIVERSIDE
SFP - Mod.	57/67124-00-011	MORENO VALLEY UNIFIED	RIVERSIDE
SFP - Mod.	57/66266-00-000	NAPA VALLEY UNIFIED	NAPA
SFP - Mod.	57/66266-00-032	NAPA VALLEY UNIFIED	NAPA
SFP - Mod.	57/66597-00-000	NEWPORT-MESA UNIFIED	ORANGE
SFP - Mod.	57/66597-00-046	NEWPORT-MESA UNIFIED	ORANGE
SFP – Mod.	57/65417-00-000	NOVATO UNIFIED	MARIN
SFP – Mod.	57/66613-00-000	OCEAN VIEW ELEMENTARY	ORANGE
SFP – Mod.	57/66613-00-024	OCEAN VIEW ELEMENTARY	ORANGE
SFP – New Constr.	51/73379-00-001	PIONEER UNION ELEMENTARY	BUTTE
SFP - Mod.	57/61788 -00-000	PITTSBURG UNIFIED	CONTRA COSTA
SFP - Mod.	57/71639-00-000	RED BLUFF JOINT UNION HIGH	TEHAMA

Program	Application No.	School District	County Name
SFP - Mod.	57/69005-00-000	REDWOOD CITY ELEMENTARY	SAN MATEO
SFP – Mod.	57/69005-00-006	REDWOOD CITY ELEMENTARY	SAN MATEO
SFP - Mod.	50/73932-00-010	REEF-SUNSET UNIFIED	KINGS
SFP - Mod.	57/67215-00-000	RIVERSIDE UNIFIED	RIVERSIDE
SFP - Mod.	57/67215-00-036	RIVERSIDE UNIFIED	RIVERSIDE
SFP - Mod.	57/64931-00-000	ROSEMEAD ELEMENTARY	LOS ANGELES
SFP - Mod.	57/64931-00-013	ROSEMEAD ELEMENTARY	LOS ANGELES
SFP - Mod.	57/66928-00-005	ROSEVILLE JOINT UNION HIGH	PLACER
SFP - Mod.	57/65458-00-000	SAN RAFAEL CITY ELEMENTARY	MARIN
SFP - Mod.	57/61804-00-000	SAN RAMON VALLEY UNIFIED	CONTRA COSTA
SFP - Mod.	57/61804-00-042	SAN RAMON VALLEY UNIFIED	CONTRA COSTA
SFP - Mod.	57/61804-00-041	SAN RAMON VALLEY UNIFIED	CONTRA COSTA
SFP - Mod.	57/62414-00-000	SANGER UNIFIED	FRESNO
SFP - Mod.	57/62414-00-018	SANGER UNIFIED	FRESNO
SFP – New Constr.	50/65029-00-000	SOUTH PASADENA UNIFIED	LOS ANGELES
SFP - Mod.	57/65029-00-006	SOUTH PASADENA UNIFIED	LOS ANGELES
SFP - Mod.	58/69690-00-002	SUNNYVALE ELEMENTARY	SANTA CLARA
SFP - Mod.	58/69690-00-001	SUNNYVALE ELEMENTARY	SANTA CLARA

Application No.	School District	County Name
57/75192-00-000	TEMECULA VALLEY UNIFIED	RIVERSIDE
58/76505-00-003	TWIN RIVERS UNIFIED	SACRAMENTO
57/63859-00-002	WASCO UNION HIGH	KERN
57/62539-00-001	WEST PARK ELEMENTARY	FRESNO
57/61622-00-000	WILLIAMS UNIFIED	COLUSA
	57/75192-00-000 58/76505-00-003 57/63859-00-002 57/62539-00-001	58/76505-00-003 TWIN RIVERS UNIFIED 57/63859-00-002 WASCO UNION HIGH 57/62539-00-001 WEST PARK ELEMENTARY



EXECUTIVE OFFICER STATEMENT State Allocation Board Meeting, November 28, 2022

FACILITY INSPECTION TOOL - NOW AVAILABLE IN MICROSOFT EXCEL

The Office of Public School Construction (OPSC) is pleased to announce the availability of the Facility Inspection Tool in Microsoft Excel format! The State Allocation Board (SAB) approved a revision to the current form at the April 27, 2022 SAB meeting.

The new Excel version has the following features included:

- Ability to automatically insert rows for additional Building Areas/Names.
- Automatic calculation of ratings for the Cleanliness category on the new Cleanliness Detail worksheet.
- Automatic transfer of Cleanliness ratings to the Evaluation Detail.
- Automatic transfer of Evaluation Detail ratings to the Totals and Rankings Summary page.
- Automatic calculation of the Category Rank and the Overall School Rating.

In the future, OPSC will post a web-based form that will be exportable to a pdf. If there are questions, please contact OPSC's Communication Team at OPSCCommunications@dgs.ca.gov.

REGULATORY AMENDMENTS FOR DIRECT APPORTIONMENTS

On September 21, 2022, the SAB approved regulatory amendments to amend the fund release deadlines for funding approvals for eligible School Facility Program (SFP) new construction and modernization projects to move to a direct Apportionment process, provided cash is available for the SAB to do so. These regulatory amendments were approved by the Office of Administrative Law (OAL) on an emergency basis on November 7, 2022. As a result, staff is presenting the first School Facility Program Direct Apportionments in Consent this month in the amount of \$213,956,598.67 for 70 projects.

As such, we are presenting expedited Priority Funding Apportionment requests in the amount of \$109.9 million for 50 projects, representing 37 school districts and qualifying applicants, based on the order of the Unfunded List (Lack of AB 55 Loans).

CALIFORNIA PRESCHOOL, TRANSITIONAL KINDERGARTEN AND FULL-DAY KINDERGARTEN FACILITIES GRANT PROGRAM PROJECTS

The first filing round for the expanded California Preschool, Transitional Kindergarten and Full-Day Kindergarten Facilities Grant Program occurred from April 1, 2022 through April 30, 2022. As of April 30, 2022, OPSC received a total of 417 applications requesting an estimated \$1.5 billion.

The final funding requests from this round are presented in today's agenda for the Board's consideration. Cumulatively, this round included approximately \$225 million in Apportionments for 73 projects, representing 73 school districts. All remaining applications will be returned to the applicants who are encouraged to resubmit in the next filing round that opens February 1, 2023.

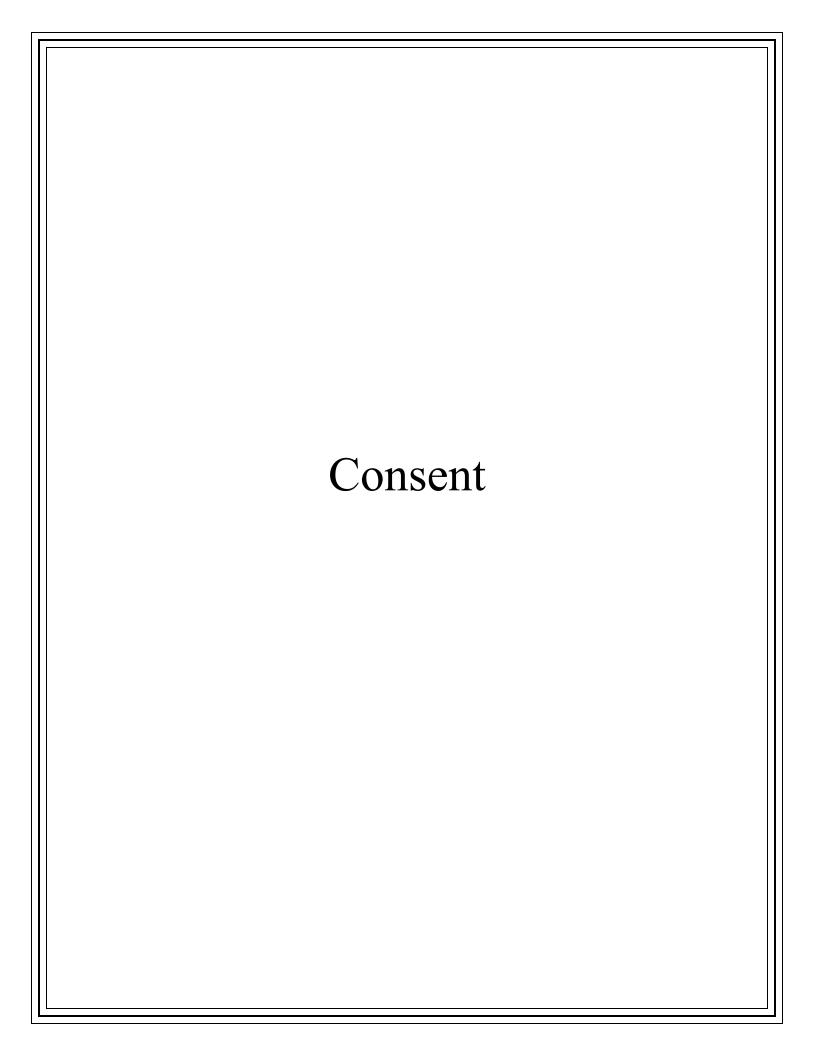
<u>UPCOMING WEBINAR – FINANCIAL HARDSHIP AND THE CALIFORNIA</u> <u>PRESCHOOL, TRANSITIONAL KINDERGARTEN AND FULL-DAY KINDERGARTEN</u> FACILITIES GRANT PROGRAM

In anticipation of the upcoming California Preschool, Transitional Kindergarten and Full-Day Kindergarten Facilities Grant Program filing round opening on February 1, 2023, OPSC is holding a webinar on the program and the Financial Hardship Program, with a focus on completing applications in OPSC Online. This webinar is currently scheduled for January 18, 2023 from 10:00 a.m. to 12:00 p.m. via Zoom meeting and teleconference.

NEXT MEETING

As a result of Senate Bill 189 (Chapter 48, Statutes of 2022), the Board is permitted to resume meetings remotely via Zoom and teleconference through June 30, 2023.

The next meeting is scheduled for Wednesday, January 25, 2023 at 4:00 p.m. by way of Zoom meeting and teleconference.



Resolution: 2022-11-11

State of California State Allocation Board

SCHOOL FACILITY PROGRAM

This Resolution of the State Allocation Board (hereafter referred to as the "Board") is applicable to the appropriate sections of the Education Code and is described and filed in the office of the Executive Officer and will be made available to all interested parties as the Resolution pertains to the documents attached hereto. Said documents were acted upon by the Board at its meeting on November 28, 2022.

WHEREAS, the Board has previously approved or determined to be approvable a number of projects for construction or modernization eligibility of facilities for school districts and is making apportionments and/or unfunded approvals for the grant amounts for projects that meet the Board's criteria for the apportionment of grants pursuant to Education Code Sections 17072.10, 17078.52, 17078.70, 17079 or 17074.10 or Board Regulations 1859.81.1 or 1859.83;

WHEREAS, Treasury Regulations Section 1.150-2 require the State (on whose behalf the Board is acting) to declare its reasonable intent to provide grant funding to school districts, in accordance with Board policy and law, for costs of the projects with proceeds of State bonds.

NOW THEREFORE, BE IT RESOLVED:

- 1. This Resolution is adopted by the Board for the purposes of establishing compliance with Treasury Regulations Section 1.150-2 and this Resolution does not bind the Board to make any additional apportionment or bind the State to incur any indebtedness.
- 2. The Board anticipates that some or all of the school districts listed on the list of "Projects" referred to in this Resolution will pay certain capital expenditures in connection with some or all of the project's cost prior to the issuance of bonds by the State to pay for the grants for the projects. The reimbursement of such costs is consistent with the State's budgetary and financial circumstances, and in accordance with Board policy, as no other funds or accounts of the State have been budgeted or are available to pay the costs of the projects on either a short-term or a long-term basis.
- 3. The Board, acting on behalf of the State, hereby declares that it is the State's official intent to use proceeds of general obligation bonds and/or General Fund proceeds that may become available for such purpose, consistent with the requirements of law that are in effect at the time the funds are available, to provide grants, in accordance with applicable, laws and regulations.
- 4. This Resolution shall be continuously available for inspection by the general public during normal business hours at the offices of the Board at 707 Third Street, West Sacramento, California, commencing within one week after the date of enactment of this Resolution.
- 5. Any eligibility determination does not constitute a commitment of future funding by the Board.

REPORT OF THE EXECUTIVE OFFICER State Allocation Board Meeting, November 28, 2022

SCHOOL FACILITY PROGRAM ELIGIBILITY ESTABLISHMENTS

PURPOSE OF REPORT

To present the Districts' requests for School Facility Program (SFP) eligibility approval.

DESCRIPTION

The school districts shown in the following sections have complied with State Allocation Board (Board) regulations regarding new construction or modernization eligibility determinations for the projects listed.

RECOMMENDATIONS

- 1. Approve the eligibility determinations for the districts/projects shown on the Attachment.
- 2. Provide that this approval of eligibility determination for the districts/projects listed does not constitute a commitment for future funding by the Board.
- For purposes of any application for funding, provide that the district must comply with all requirements of law and regulations pertaining to the SFP.

ELIGIBILITY APPROVALS MODERNIZATION

<u>District</u>	School Name	County	Application Number 57/	Justification Document Date	Site Baseline Eligibility K-6	Site Baseline Eligibility 7-8	Site Baseline Eligibility 9-12	Site Baseline Eligibility Non Severe	Site Baseline Eligibility Severe
Armona Union Elementary	Armona Elementary	Kings	63875-00-000	10/19/2022	450	0	0	13	0
Chowchilla Elementary	Fuller (Merle L.) Elementary	Madera	65193-00-000	09/15/2022	489	0	0	0	0
Etiwanda Elementary	Caryn Elementary	San Bernardino	67702-00-000	09/02/2022	506	0	0	0	0
Fremont Unified	Forest Park Elementary	Alameda	61176-00-000	10/27/2015	100	0	0	0	0
Fremont Unified	Warwick Elementary	Alameda	61176-00-000	10/27/2015	108	0	0	7	0
Fresno Unified	Florence E. Rata	Fresno	62166-00-000	10/13/2017	0	0	0	0	47
Moreno Valley Unified	Palm Middle	Riverside	67124-00-000	09/29/2022	0	1,118	0	39	20
Mountain View Elementary	Baker Elementary	Los Angeles	64816-00-000	10/28/2022	550	0	0	13	0
Mountain View Elementary	La Primaria Elementary	Los Angeles	64816-00-000	11/2/2022	325	0	0	0	0
Mountain View Elementary	Maxson Elementary	Los Angeles	64816-00-000	09/30/2022	325	0	0	0	0
Mountain View Elementary	Parkview Elementary	Los Angeles	64816-00-000	8/28/2016	325	0	0	13	0
Mountain View Elementary	Payne (Willard F.) Elementary	Los Angeles	64816-00-000	11/2/2022	250	0	0	0	0
Mountain View Elementary	Twin Lakes Elementary	Los Angeles	64816-00-000	10/11/2022	435	0	0	0	0

<u>District</u>	School Name	County	Application Number	Justification Document	Site Baseline Eligibility				
			<u>57/</u>	<u>Date</u>	<u>K-6</u>	<u>7-8</u>	<u>9-12</u>	Non Severe	<u>Severe</u>
Pope Valley Union	Pope Valley	Napa	66282-00-000	10/06/2022	37	17	0	3	0
	Elementary								
Sacramento City	California	Sacramento	67439-00-000	10/05/2022	293	38	0	1	0
Unified	Montessori								
	Project - Capitol								
	Campus								
Temecula Valley	Helen Hunt	Riverside	75192-00-000	9/15/2022	50	0	0	130	0
Unified	Jackson								
	Elementary								
Temecula Valley	Vail Ranch	Riverside	75192-00-000	10/12/2022	0	936	0	13	9
Unified	Middle								

REPORT OF THE EXECUTIVE OFFICER State Allocation Board Meeting, November 28, 2022

SCHOOL FACILITY PROGRAM ELIGIBILITY ADJUSTMENTS

PURPOSE OF REPORT

To adjust the baseline eligibility for new construction and modernization projects under the Leroy F. Greene School Facilities Act of 1998.

DESCRIPTION

The districts listed on Attachment A have received eligibility approval for new construction. There has been a change in their baseline in accordance with the California Code of Regulations relating to the Leroy F. Greene School Facilities Act of 1998, Section 1859.51.

The districts listed on Attachment B have received eligibility approval for modernization. There has been a change in their baseline in accordance with the California Code of Regulations relating to the Leroy F. Greene School Facilities Act of 1998, Section 1859.61.

RECOMMENDATIONS

- 1. Approve an adjustment to the new construction eligibility baseline determination as shown on Attachment A.
- Approve an adjustment to the modernization eligibility baseline determination as shown on Attachment B.
- 3. Provide that this approval of adjusted eligibility determination does not constitute a commitment for future funding by the State Allocation Board.

KEY TO ADJUSTMENTS

NEW CONSTRUCTION ONLY

- (a) Reduced by the number of pupils provided grants in a new construction School Facility Program (SFP) project and by the number of pupils that received a Preliminary Apportionment pursuant to Section 1859.140 or a Preliminary Charter School Apportionment pursuant to Regulation Section 1859.162.2.
- (b) Reduced by the number of pupils housed, based on the loading standards pursuant to Ed. Code Section 17071.25(a)(2)(A), in a new construction LPP project funded under the provisions of the LPP pursuant to Regulation Section 1859.12 or 1859.13.
- (c) Reduced by the number of pupils housed in additional classrooms constructed or purchased based on the loading standards, pursuant to Ed. Code Section 17071.25(a)(2)(A), in a modernization SFP project.
- (d) Adjusted as a result of audit findings made pursuant to Regulation Sections 1859.90 and 1859.105.
- (e) Increased/decreased by changes in projected enrollment in subsequent enrollment reporting years, except as provided in (j) below.
- (f) Adjusted as a result of errors or omissions by the district or by the Office of Public School Construction (OPSC).
- (g) Adjusted as result of amendments to the SFP Regulations that affect the eligibility.
- (h) Increased by the number of pupils eligible for grants pursuant to Regulation Section 1859.82(a).
- (i) Reduced by the number of pupils housed in classrooms provided after the baseline eligibility was determined by the State Allocation Board, with 12 exceptions at Regulation Section 1859.51(i).
- (j) For Small School Districts, following a 3-year period after the district's eligibility was approved by the Board, decreased by any reduction in projected enrollment, and by any increase in pupils in the latest CDE operational grant report per Ed. Code Sec. 42268.
- (k) Adjusted for any changes in classroom inventory as a result of a reorganization election.
- (I) For classroom loading standards adopted by the Board for non-severely and severely disabled individuals with exceptional needs.
- (m) As directed by the SAB due to finding a Material Inaccuracy pursuant to Section 1859.104.1.
- (n) Increased by the number of pupils that received a Preliminary Apportionment that was rescinded pursuant to Section 1859.148 or a Preliminary Charter School Apportionment that was rescinded pursuant to Section 1859.166.
- (o) Adjusted for operational grant changes as determined/provided by the California Department of Education.
- (p) For High School Attendance Area (HSAA) districts with Preliminary Apportionments within the 2002 or 2004 Critically Overcrowded School Facilities Account, adjusted in accordance with Regulation Section 1859.51(p)(1), (2), or (3).
- (q) Adjusted by the difference between the Alternative Enrollment Projection for the current enrollment reporting year and the projected enrollment determined pursuant to Section 1859.42 for the current enrollment reporting year, or by the eligibility remaining from this calculation that can no longer be utilized if the funds made available pursuant to EC Section 17071.75(a)(1)(A) have been exhausted.
- (r) Adjusted per Ed. Code Sec. 17071.75(b)(2) by the number of pupils housed, based on the loading standards per Ed. Code Sec. 17071.25(a)(2)(A), in any classroom(s) where title was relinquished to the School District receiving the transferred classrooms.

KEY TO ADJUSTMENTS

MODERNIZATION ONLY

- (a) Reduced by the number of pupils provided grants in a modernization SFP project or CSFP Rehabilitation project at the specific site.
- (b) Reduced by the number of pupils housed, based on the loading standard pursuant to EC Section 17071.25(a)(2), in a modernization LPP project funded under the LPP pursuant to Regulation Section 1859.14 and 1859.15.
- (c) Increased by changes in projected enrollment in subsequent enrollment reporting years.
- (d) (1) Increased for additional facilities not previously modernized with State funds, that become 25 years old, if permanent, or 20 years old, if portable or, (2) as a result of audit findings made pursuant to Regulation Sections 1859.90 and 1859.105.
- (e) Adjusted as a result of errors or omissions by the district or by the OPSC.
- (f) Adjusted as result of amendments to the Subgroup 5.5 Regulations that affect the eligibility.
- (g) For classroom loading standards adopted by the Board for non-severely and severely disabled individuals with exceptional needs.
- (h) As directed by the SAB due to finding a Material Inaccuracy pursuant to Regulation Section 1859.104.1.
- (i) Increased for facilities previously modernized with State funds, which qualify for an additional modernization apportionment pursuant to Regulation Section 1859.78.8.
- (j) Adjusted as a result of the Reconfiguration of an existing high school under the Small High School Program.
- (k) Decreased for facilities that were deemed eligible for modernization pursuant to Regulation Sections 1859.60 and 1859.61(d) and subsequently replaced, or will be replaced under a signed contract for construction or acquisition of facilities, in a project funded by the district without participation from the State.
- (I) Adjusted as a result of replaced eligible portables funded with the Overcrowding Relief Grant, per Ed. Code Section 17079 et seq.
- (m) Adjusted as a result of classrooms demolished and replaced pursuant to Regulation Section 1859.82.

District: <u>Fairfield-Suisun Unified</u> Attendance Area: <u>District-Wide</u>

County: Solano

Application Number: <u>50/70540-00-000</u>

nent Type	K-6	7-8	9-12	Non-Severe	Severe
	360	-269	-314	-408	163
е	-1,514	-204	88	25	-26
•	-1,154	-473	-226	-383	137
	•	360 e <u>-1,514</u>	360 -269 e <u>-1,514 -204</u>	360 -269 -314 e -1,514 -204 88	360 -269 -314 -408 e -1,514 -204 88 25

District: Fremont Unified

Attendance Area: Kennedy, American, Irvington

County: Alameda

Application Number: <u>50/61176-09-000</u>

Ac	djustment Type	K-6	7-8	9-12	Non-Severe	Severe
Current Baseline Eligibility	_	-2,599	-171	-542	-105	284
Adjustment Per This Item	i	0	-513	0	-13	0
Adjustment Per This Item	i	-75	0	-81	0	0
Net Baseline Eligibility	_	-2,674	-684	-623	-118	284

District: Fremont Union High Attendance Area: Lynbrook County: Santa Clara

Application Number: <u>50/69468-03-000</u>

Ad	djustment Type	K-6	7-8	9-12	Non-Severe	Severe
Current Baseline Eligibility		0	0	-310	36	5
Adjustment Per This Item	f	0	0	252	13	-6
Adjustment Per This Item	е	0	0	-252	-13	6
Net Baseline Eligibility		0	0	-310	36	5

District: Fresno Unified

Attendance Area: Super HSAA - Edison, Bullard, Fresno

County: Fresno

Application Number: <u>50/62166-08-000</u>

Ac	ljustment Type	K-6	7-8	9-12	Non-Severe	Severe
Current Baseline Eligibility		1,313	752	2,311	-1,019	54
Adjustment Per This Item	С	0	0	0	0	-18
Net Baseline Eligibility		1,313	752	2,311	-1,019	36

District: Los Angeles Unified
Attendance Area: District-Wide

County: Los Angeles

Application Number: 50/64733-00-000

Adjus	stment Type	K-6	7-8	9-12	Non-Severe	Severe
Current Baseline Eligibility		-54,520	7,420	-29,996	5,775	-7,846
Adjustment Per This Item	С	0	0	-27	0	0
Net Baseline Eligibility	_	-54,520	7,420	-30,023	5,775	-7,846

District: Morgan Hill Unified
Attendance Area: District-Wide

County: Santa Clara

Application Number: <u>50/69583-00-000</u>

Adju	stment Type	K-6	7-8	9-12	Non-Severe	Severe
Current Baseline Eligibility		-1,243	-1,608	443	11	-19
Adjustment Per This Item	С	0	-54	0	0	0
Net Baseline Eligibility		-1,243	-1,662	443	11	-19

District: Natomas Unified
Attendance Area: District-Wide

County: Sacramento

Application Number: <u>50/75283-00-000</u>

Ac	djustment Type	K-6	7-8	9-12	Non-Severe	Severe
Current Baseline Eligibility		1,312	147	632	43	245
Adjustment Per This Item	a	0	0	-51	0	0
Adjustment Per This Item	е	-2,507	-350	95	31	-2
Net Baseline Eligibility		-1,195	-203	676	74	243

District: Pittsburg Unified
Attendance Area: District-Wide

County: Contra Costa

Application Number: <u>50/61788-00-000</u>

stment Type	K-6	7-8	9-12	Non-Severe	Severe
	2,479	112	911	-157	89
С	-175	0	0	0	0
i	0	0	-459	0	0
_	2,304	112	452	-157	89
	c c i	2,479 c -175 i 0	2,479 112 c -175 0 i 0 0	2,479 112 911 c -175 0 0 i 0 0 -459	2,479 112 911 -157 c -175 0 0 0 i 0 0 -459 0

District: <u>Riverside Unified</u>
Attendance Area: <u>District-Wide</u>

County: Riverside

Application Number: <u>50/67215-00-000</u>

Ac	ljustment Type	K-6	7-8	9-12	Non-Severe	Severe
Current Baseline Eligibility		4,809	-221	4,493	699	370
Adjustment Per This Item	С	-25	0	0	-13	-18
Net Baseline Eligibility	_	4,784	-221	4,493	686	352

District: <u>South Pasadena Unified</u> Attendance Area: <u>District-Wide</u>

County: Los Angeles

Application Number: 50/65029-00-000

				Severe
315	1	-97	-1	6
-185	-46	-75	3	-21
130	-45	-172	2	-15
	-185	-185 -46	-185 -46 -75	-185 -46 -75 3

District: Stockton Unified Attendance Area: Edison County: San Joaquin

Application Number: <u>50/68676-02-000</u>

Ac	djustment Type	K-6	7-8	9-12	Non-Severe	Severe
Current Baseline Eligibility		36	0	-122	37	-34
Adjustment Per This Item	С	0	0	-162	0	0
Net Baseline Eligibility		36	0	-284	37	-34

District: <u>Armona Union Elementary</u> School Name: <u>Armona Elementary</u>

County: Kings

Application Number: <u>57/63875-00-000</u>

Ac	ljustment Type	K-6	7-8	9-12	Non-Severe	Severe
Current Baseline Eligibility		450	0	0	13	0
Adjustment Per This Item	d1	100	0	0	0	0
Net Baseline Eligibility	_	550	0	0	13	0

District: Atascadero Unified

School Name: Fine Arts Academy

County: San Luis Obispo

Application Number: <u>57/68700-00-000</u>

djustment Type	K-6	7-8	9-12	Non-Severe	Severe
	124	119	0	0	0
d1	0	0	0	0	0
С	34	-10	0	0	0
	158	109	0	0	0
	djustment Type d1 c	124 d1 0 c 34	124 119 d1 0 0 c 34 -10	124 119 0 d1 0 0 0 c 34 -10 0	124 119 0 0 d1 0 0 0 0 c 34 -10 0 0

District: Azusa Unified

School Name: Lee (Charles H.) Elementary

County: Los Angeles

Application Number: <u>57/64279-00-000</u>

Ac	djustment Type	K-6	7-8	9-12	Non-Severe	Severe
Current Baseline Eligibility		75	0	0	13	0
Adjustment Per This Item	е	25	0	0	-13	0
Adjustment Per This Item	d1	425	0	0	13	0
Net Baseline Eligibility		525	0	0	13	0

District: <u>Castro Valley Unified</u> School Name: <u>Castro Valley High</u>

County: Alameda

Application Number: <u>57/61150-00-000</u>

Ac	ljustment Type	K-6	7-8	9-12	Non-Severe	Severe
Current Baseline Eligibility		0	0	0	0	0
Adjustment Per This Item	d1	0	0	129	2	1
Net Baseline Eligibility		0	0	129	2	1

District: Culver City Unified

School Name: El Marino Elementary

County: Los Angeles

Application Number: <u>57/64444-00-000</u>

Ac	ljustment Type	K-6	7-8	9-12	Non-Severe	Severe
Current Baseline Eligibility		76	0	0	0	0
Adjustment Per This Item	С	15	0	0	0	0
Net Baseline Eligibility		91	0	0	0	0

District: Davis Joint Unified

School Name: Da Vinci Charter Academy Aka Valley Oak ES

County: Yolo

Application Number: <u>57/72678-00-000</u>

Ac	ljustment Type	K-6	7-8	9-12	Non-Severe	Severe
Current Baseline Eligibility		83	0	0	7	3
Adjustment Per This Item	е	-83	0	0	-7	-3
Adjustment Per This Item	е	0	0	518	0	0
Adjustment Per This Item	а	0	0	-425	0	0
Adjustment Per This Item	d1	0	0	3	0	0
Adjustment Per This Item	d1	0	0	28	0	0
Net Baseline Eligibility	_	0	0	124	0	0

District: <u>Davis Joint Unified</u>

School Name: Holmes (Oliver Wendell) Junior

County: Yolo

Application Number: <u>57/72678-00-000</u>

Ac	djustment Type	K-6	7-8	9-12	Non-Severe	Severe
Current Baseline Eligibility		0	0	89	0	0
Adjustment Per This Item	d1	0	24	13	0	0
Adjustment Per This Item	d1	0	66	38	0	0
Net Baseline Eligibility		0	90	140	0	0

District: <u>Etiwanda Elementary</u> School Name: <u>Caryn Elementary</u>

County: San Bernardino

Application Number: <u>57/67702-00-000</u>

nent Type	K-6	7-8	9-12	Non-Severe	Severe
	506	0	0	0	0
d1	70	0	0	0	0
	576	0	0	0	0
	d1 _	506 d1 70	506 0 d1 70 0	506 0 0 d1 70 0 0	506 0 0 0 d1 70 0 0

District: Fountain Valley Elementary

School Name: Courreges (Roch) Elementary

County: Orange

Application Number: <u>57/66498-00-000</u>

Ad	djustment Type	K-6	7-8	9-12	Non-Severe	Severe
Current Baseline Eligibility		0	0	0	0	0
Adjustment Per This Item	d1	0	0	0	0	0
Adjustment Per This Item	С	18	0	0	19	0
Net Baseline Eligibility		18	0	0	19	0

District: <u>Fountain Valley Elementary</u> School Name: <u>Fulton (Harry C.) Middle</u>

County: Orange

Application Number: <u>57/66498-00-000</u>

Ad	ljustment Type	K-6	7-8	9-12	Non-Severe	Severe
Current Baseline Eligibility		0	0	0	0	0
Adjustment Per This Item	d1	0	62	0	0	0
Adjustment Per This Item	С	0	115	0	16	10
Net Baseline Eligibility	_	0	177	0	16	10

District: Franklin-McKinley Elementary
School Name: Santee Elementary

County: Santa Clara

Application Number: <u>57/69450-00-000</u>

Ac	djustment Type	K-6	7-8	9-12	Non-Severe	Severe
Current Baseline Eligibility		0	0	0	0	0
Adjustment Per This Item	g	0	0	0	0	0
Adjustment Per This Item	d1	74	0	0	0	0
Net Baseline Eligibility		74	0	0	0	0

District: Fremont Unified

School Name: Forest Park Elementary

County: Alameda

Application Number: <u>57/61176-00-000</u>

Ac	ljustment Type	K-6	7-8	9-12	Non-Severe	Severe
Current Baseline Eligibility		100	0	0	0	0
Adjustment Per This Item	d1	872	0	0	0	0
Net Baseline Eligibility	_	972	0	0	0	0

District: <u>Fremont Unified</u> School Name: <u>Mission Valley Elementary</u>

County: Alameda

Application Number: <u>57/61176-00-000</u>

Ad	ljustment Type	K-6	7-8	9-12	Non-Severe	Severe
Current Baseline Eligibility	_	33	0	0	-33	0
Adjustment Per This Item	g	-25	0	0	13	0
Adjustment Per This Item	f	-8	0	0	20	0
Adjustment Per This Item	d1	146	0	0	25	0
Net Baseline Eligibility	_	146	0	0	25	0

District: Fremont Unified

School Name: Warwick Elementary

County: Alameda

Application Number: <u>57/61176-00-000</u>

Ad	djustment Type	K-6	7-8	9-12	Non-Severe	Severe
Current Baseline Eligibility		108	0	0	7	0
Adjustment Per This Item	С	9	0	0	-1	0
Adjustment Per This Item	d1	88	0	0	5	0
Net Baseline Eligibility		205	0	0	11	0

District: Fresno Unified

School Name: Slater Elementary

County: Fresno

Application Number: <u>57/62166-00-000</u>

Ac	ljustment Type	K-6	7-8	9-12	Non-Severe	Severe
Current Baseline Eligibility		650	0	0	26	0
Adjustment Per This Item	d1	441	0	0	4	0
Net Baseline Eligibility		1,091	0	0	30	0

District: Garden Grove Unified

School Name: Alamitos Intermediate

County: Orange

Application Number: <u>57/66522-00-000</u>

Ac	ljustment Type	K-6	7-8	9-12	Non-Severe	Severe
Current Baseline Eligibility		0	0	0	0	0
Adjustment Per This Item	d1	0	51	0	2	0
Net Baseline Eligibility		0	51	0	2	0

District: Garden Grove Unified

School Name: Crosby (Genevieve M.) Elementary

County: Orange

Application Number: <u>57/66522-00-000</u>

Ac	ljustment Type	K-6	7-8	9-12	Non-Severe	Severe
Current Baseline Eligibility		0	0	0	0	0
Adjustment Per This Item	d1	112	0	0	10	0
Net Baseline Eligibility		112	0	0	10	0

District: <u>Garden Grove Unified</u> School Name: <u>Excelsior Elementary</u>

County: Orange

Application Number: <u>57/66522-00-000</u>

Ad	ljustment Type	K-6	7-8	9-12	Non-Severe	Severe
Current Baseline Eligibility		0	0	0	0	0
Adjustment Per This Item	d1	37	0	0	10	0
Net Baseline Eligibility	_	37	0	0	10	0

District: Glendale Unified

School Name: Crescenta Valley Senior High

County: Los Angeles

Application Number: <u>57/64568-00-000</u>

Ac	djustment Type	K-6	7-8	9-12	Non-Severe	Severe
Current Baseline Eligibility	-	0	0	46	-24	-22
Adjustment Per This Item	е	0	0	78	0	0
Adjustment Per This Item	g	0	0	-44	24	22
Adjustment Per This Item	С	0	0	147	137	44
Adjustment Per This Item	d1	0	0	31	2	0
Net Baseline Eligibility		0	0	258	139	44

District: <u>Grossmont Union High</u> School Name: <u>Mt. Miguel High</u>

County: San Diego

Application Number: <u>57/68130-00-000</u>

Ac	ljustment Type	K-6	7-8	9-12	Non-Severe	Severe
Current Baseline Eligibility	<u>-</u>	0	0	-703	-47	0
Adjustment Per This Item	е	0	0	0	0	0
Adjustment Per This Item	С	0	0	-115	14	15
Adjustment Per This Item	С	0	0	-196	2	2
Net Baseline Eligibility		0	0	-1,014	-31	17

District: <u>Hayward Unified</u>

School Name: English Language Ctr

County: Alameda

Application Number: <u>57/61192-00-000</u>

Ac	ljustment Type	K-6	7-8	9-12	Non-Severe	Severe
Current Baseline Eligibility		0	100	238	0	12
Adjustment Per This Item	а	0	-100	-238	0	-12
Net Baseline Eligibility		0	0	0	0	0

District: <u>Huntington Beach City Elementary</u> School Name: <u>Moffett (S. A.) Elementary</u>

County: Orange

Application Number: <u>57/66530-00-000</u>

Ac	ljustment Type	K-6	7-8	9-12	Non-Severe	Severe
Current Baseline Eligibility	_	0	0	0	0	0
Adjustment Per This Item	С	68	0	0	0	0
Net Baseline Eligibility	_	68	0	0	0	0

District: Los Angeles Unified

School Name: Carpenter Avenue Elementary

County: Los Angeles

Application Number: <u>57/64733-00-000</u>

djustment Type	K-6	7-8	9-12	Non-Severe	Severe
	237	0	0	16	1
d1	407	0	0	17	1
С	63	0	0	25	33
	707	0	0	58	35
,		237 d1 407 c 63	237 0 d1 407 0 c 63 0	237 0 0 d1 407 0 0 c 63 0 0	237 0 0 16 d1 407 0 0 17 c 63 0 0 25

District: Los Angeles Unified

School Name: Columbus (Christopher) Middle

County: Los Angeles

Application Number: <u>57/64733-00-000</u>

Ac	ljustment Type	K-6	7-8	9-12	Non-Severe	Severe
Current Baseline Eligibility	<u>-</u>	0	734	0	28	-24
Adjustment Per This Item	е	0	0	0	5	0
Net Baseline Eligibility		0	734	0	33	-24

District: <u>Los Angeles Unified</u> School Name: <u>Edison (Thomas A.) Junior High</u>

County: Los Angeles

Application Number: <u>57/64733-00-000</u>

Ac	ljustment Type	K-6	7-8	9-12	Non-Severe	Severe
Current Baseline Eligibility		0	177	0	0	0
Adjustment Per This Item	d1	0	1,507	0	69	8
Net Baseline Eligibility		0	1,684	0	69	8

District: Los Angeles Unified

School Name: Muir (John) Junior High

County: Los Angeles

Application Number: <u>57/64733-14-000</u>

Ac	ljustment Type	K-6	7- 8	9-12	Non-Severe	Severe
Current Baseline Eligibility	_	0	1,033	0	100	16
Adjustment Per This Item	е	0	1,086	0	30	8
Net Baseline Eligibility	_	0	2,119	0	130	24

District: Los Angeles Unified

School Name: University Senior High

County: Los Angeles

Application Number: <u>57/64733-21-000</u>

Ad	djustment Type	K-6	7-8	9-12	Non-Severe	Severe
Current Baseline Eligibility		0	0	950	34	0
Adjustment Per This Item	d1	0	0	688	32	0
Net Baseline Eligibility		0	0	1,638	66	0

District: Los Angeles Unified

School Name: One Hundred Thirty-Fifth Street

County: Los Angeles

Application Number: <u>57/64733-33-000</u>

Ac	ljustment Type	K-6	7-8	9-12	Non-Severe	Severe
Current Baseline Eligibility		127	0	0	0	0
Adjustment Per This Item	е	-9	0	0	0	0
Adjustment Per This Item	е	1	0	0	0	0
Adjustment Per This Item	l	168	0	0	3	0
Adjustment Per This Item	d1	0	0	0	0	0
Net Baseline Eligibility		287	0	0	3	0

District: Los Angeles Unified

School Name: <u>Jordan (David Starr) Senior High</u>

County: Los Angeles

Application Number: <u>57/64733-68-000</u>

Ac	ljustment Type	K-6	7-8	9-12	Non-Severe	Severe
Current Baseline Eligibility		0	0	1,080	5	0
Adjustment Per This Item	1	0	0	0	0	0
Adjustment Per This Item	е	0	0	0	-5	0
Net Baseline Eligibility		0	0	1,080	0	0

District: Moreno Valley Unified School Name: Moreno Valley High

County: Riverside

Application Number: <u>57/67124-00-000</u>

Ad	djustment Type	K-6	7-8	9-12	Non-Severe	Severe
Current Baseline Eligibility		0	0	858	87	0
Adjustment Per This Item	е	0	0	17	0	0
Adjustment Per This Item	е	0	0	1	0	0
Net Baseline Eligibility	_	0	0	876	87	0

District: Morgan Hill Unified

School Name: Britton (Lewis H.) Middle

County: Santa Clara

Application Number: <u>57/69583-00-000</u>

Ac	ljustment Type	K-6	7-8	9-12	Non-Severe	Severe
Current Baseline Eligibility		0	116	0	5	2
Adjustment Per This Item	d1	0	509	0	0	8
Adjustment Per This Item	е	0	-97	0	-16	-2
Adjustment Per This Item	е	0	-12	0	11	0
Adjustment Per This Item	е	0	76	0	0	0
Adjustment Per This Item	С	0	41	0	-28	6
Net Baseline Eligibility	_	0	633	0	-28	14

District: Mountain View Elementary School Name: Baker Elementary

County: Los Angeles

Application Number: <u>57/64816-00-000</u>

Ad	ljustment Type	K-6	7-8	9-12	Non-Severe	Severe
Current Baseline Eligibility	_	550	0	0	13	0
Adjustment Per This Item	d1	74	0	0	14	0
Net Baseline Eligibility	_	624	0	0	27	0

District: Mountain View Elementary
School Name: Maxson Elementary

County: Los Angeles

Application Number: <u>57/64816-00-000</u>

Ac	djustment Type	K-6	7-8	9-12	Non-Severe	Severe
Current Baseline Eligibility		325	0	0	0	0
Adjustment Per This Item	d1	50	0	0	0	0
Adjustment Per This Item	d1	222	0	0	0	8
Net Baseline Eligibility		597	0	0	0	8

District: Mountain View Elementary School Name: Parkview Elementary

County: Los Angeles

Application Number: <u>57/64816-00-000</u>

Ad	ljustment Type	K-6	7-8	9-12	Non-Severe	Severe
Current Baseline Eligibility		325	0	0	13	0
Adjustment Per This Item	С	0	0	0	0	0
Adjustment Per This Item	d1	528	0	0	0	3
Net Baseline Eligibility	_	853	0	0	13	3

District: Mountain View Elementary

School Name: Payne (Willard F.) Elementary

County: Los Angeles

Application Number: <u>57/64816-00-000</u>

Ac	ljustment Type	K-6	7-8	9-12	Non-Severe	Severe
Current Baseline Eligibility		250	0	0	0	0
Adjustment Per This Item	i	250	0	0	10	4
Net Baseline Eligibility		500	0	0	10	4

District: Oakland Unified

School Name: Golden Gate Elementary

County: Alameda

Application Number: <u>57/61259-00-000</u>

Ac	ljustment Type	K-6	7-8	9-12	Non-Severe	Severe
Current Baseline Eligibility		75	0	0	0	9
Adjustment Per This Item	а	-75	0	0	0	-9
Net Baseline Eligibility		0	0	0	0	0

District: Ocean View Elementary
School Name: Mar Vista Elementary

County: Ventura

Application Number: <u>57/72512-00-000</u>

Ad	djustment Type	K-6	7-8	9-12	Non-Severe	Severe
Current Baseline Eligibility		52	0	0	0	0
Adjustment Per This Item	е	0	0	0	0	0
Adjustment Per This Item	е	0	0	0	0	0
Net Baseline Eligibility		52	0	0	0	0

District: Riverside Unified

School Name: <u>Harrison Elementary</u>

County: Riverside

Application Number: <u>57/67215-00-000</u>

Ac	ljustment Type	K-6	7-8	9-12	Non-Severe	Severe
Current Baseline Eligibility		0	0	0	0	0
Adjustment Per This Item	d1	287	0	0	4	0
Net Baseline Eligibility		287	0	0	4	0

District: Sacramento City Unified

School Name: California Montessori Project - Capitol Campus

County: Sacramento

Application Number: 57/67439-00-000

Ad	djustment Type	K-6	7-8	9-12	Non-Severe	Severe
Current Baseline Eligibility		293	38	0	1	0
Adjustment Per This Item	a	-260	0	0	-26	0
Adjustment Per This Item	f	0	-25	0	25	0
Adjustment Per This Item	а	-33	-13	0	0	0
Net Baseline Eligibility		0	0	0	0	0

District: San Diego Unified

School Name: Longfellow Elementary

County: San Diego

Application Number: <u>57/68338-00-000</u>

Aa	ljustment Type	K-6	7-8	9-12	Non-Severe	Severe
Current Baseline Eligibility		149	0	0	0	0
Adjustment Per This Item	d1	25	0	0	0	0
Net Baseline Eligibility		174	0	0	0	0

District: <u>San Rafael City Elementary</u> School Name: <u>James B. Davidson Middle</u>

County: Marin

Application Number: <u>57/65458-00-000</u>

Ac	ljustment Type	K-6	7-8	9-12	Non-Severe	Severe
Current Baseline Eligibility		0	0	0	0	0
Adjustment Per This Item	g	0	-44	0	39	0
Adjustment Per This Item	f	0	44	0	-39	0
Adjustment Per This Item	С	0	240	0	-20	0
Adjustment Per This Item	С	0	63	0	14	0
Net Baseline Eligibility	_	0	303	0	-6	0

District: Santa Paula Unified

School Name: Blanchard Elementary

County: Ventura

Application Number: <u>57/76828-00-000</u>

_					
	32	0	0	0	0
е	0	0	0	-13	9
d1	22	0	0	0	1
С	-14	0	0	0	11
е	20	0	0	-2	0
f	0	0	0	13	-9
_	60	0	0	-2	12
	d1 c	e 0 d1 22 c -14 e 20 f 0	e 0 0 0 d1 22 0 c -14 0 e 20 0 f 0 0	e 0 0 0 0 0 d1 22 0 0 c -14 0 0 e 20 0 0 f 0 0	e 0 0 0 0 -13 d1 22 0 0 0 c -14 0 0 0 e 20 0 0 -2 f 0 0 0 13

District: <u>Santa Paula Unified</u> School Name: <u>Isbell Middle</u>

County: Ventura

Application Number: <u>57/76828-00-000</u>

Ac	ljustment Type	K-6	7-8	9-12	Non-Severe	Severe
Current Baseline Eligibility		0	106	0	-5	0
Adjustment Per This Item	С	0	44	0	8	1
Adjustment Per This Item	d1	0	694	0	30	8
Adjustment Per This Item	d1	0	54	0	2	0
Net Baseline Eligibility		0	898	0	35	9

District: <u>Soquel Union Elementary</u> School Name: <u>New Brighton Middle School</u>

County: Santa Cruz

Application Number: <u>57/69849-00-000</u>

Ac	ljustment Type	K-6	7- 8	9-12	Non-Severe	Severe
Current Baseline Eligibility		0	496	0	6	0
Adjustment Per This Item	е	0	-496	0	-6	0
Adjustment Per This Item	е	0	765	0	6	0
Adjustment Per This Item	а	0	-269	0	0	0
Adjustment Per This Item	а	0	-176	0	0	0
Adjustment Per This Item	d1	0	0	0	0	0
Net Baseline Eligibility		0	320	0	6	0

District: South San Francisco Unified School Name: Alta Loma Junior High

County: San Mateo

Application Number: <u>57/69070-00-000</u>

Ac	ljustment Type	K-6	7-8	9-12	Non-Severe	Severe
Current Baseline Eligibility		0	63	0	13	0
Adjustment Per This Item	е	0	0	0	0	0
Adjustment Per This Item	е	0	0	0	0	0
Adjustment Per This Item	е	0	0	0	0	0
Adjustment Per This Item	е	0	0	0	-26	0
Net Baseline Eligibility		0	63	0	-13	0

District: <u>Tahoe-Truckee Unified</u> School Name: <u>Tahoe-Truckee High</u>

County: Placer

Application Number: <u>57/66944-00-000</u>

Ac	ljustment Type	K-6	7-8	9-12	Non-Severe	Severe
Current Baseline Eligibility		0	0	0	0	0
Adjustment Per This Item	g	0	0	0	0	0
Adjustment Per This Item	С	0	0	0	0	0
Adjustment Per This Item	d1	0	0	243	0	0
Adjustment Per This Item	i _	0	0	69	20	0
Net Baseline Eligibility	_	0	0	312	20	0

District: <u>Templeton Unified</u> School Name: <u>Templeton Elementary</u>

County: San Luis Obispo
Application Number: 57/68841-00-000

Ac	djustment Type	K-6	7-8	9-12	Non-Severe	Severe
Current Baseline Eligibility		0	0	0	0	0
	С	0	0	0	0	0
Adjustment Per This Item	d1	410	0	0	0	8
Net Baseline Eligibility		410	0	0	0	8

District: Westminster Elementary School Name: <u>DeMille Elementary</u>

County: Orange

Application Number: <u>57/66746-00-000</u>

Ad	ljustment Type	K-6	7-8	9-12	Non-Severe	Severe
Current Baseline Eligibility		56	0	0	0	2
Adjustment Per This Item	d1	21	0	0	0	3
Net Baseline Eligibility	•	77	0	0	0	5

REPORT OF THE EXECUTIVE OFFICER State Allocation Board Meeting, November 28, 2022

SCHOOL FACILITY PROGRAM UNFUNDED APPROVALS

(Lack of AB 55 Loans)

PURPOSE OF REPORT

To present to the State Allocation Board (Board) a list of School Facility Program (SFP) applications for unfunded approval.

DESCRIPTION

At the February 2022 Board meeting, the Board elected to provide an increase adjustment of 15.80 percent to SFP projects for calendar year 2022. The projects listed on the Attachment reflect the Board's action of the adoption of the 15.80 percent increase based on the RS Means Construction Cost Index. In addition, the project applications represent SFP New Construction, Modernization, Charter School and Overcrowding Relief Grant projects in date order of a complete application being received by the Office of Public School Construction (OPSC).

AUTHORITY

SFP Regulation Section 1859.2 defines an Unfunded List (Lack of AB 55 Loans) as an information list of unfunded projects that was created due to the State's inability to provide interim financing from the Pooled Money Investment Account (AB 55 loans) to fund school construction projects as declared in the Department of Finance Budget Letter #33 issued on December 18, 2008.

SFP Regulation Section 1859.95 states:

"When the Board has no funds to apportion ..., the Board will also accept and process applications for apportionment for purposes of developing an Unfunded List based on the date the application is ready for Apportionment, with the exception of New Construction funding applications that utilize eligibility generated by the Alternative Enrollment Projection.

An application for funding included on an Unfunded List is eligible for reimbursement subject to adjustments in the New Construction Grants amount pursuant to Section 1859.77."

BACKGROUND

At the March 11, 2009 SAB meeting, the Board requested that Staff continue to process applications to the Board for unfunded approval, up to the bonding authority. The Attachment reflects applications being presented for unfunded approval, including SFP modernization and new construction projects in date order of a complete application being received by the OPSC. The list also includes health and safety facility hardship applications for funding that have been processed and are ready for approval regardless of received date. The unfunded approval of the applications as reflected on the Attachment does not constitute a guarantee of future funding.

RECOMMENDATIONS

- 1. Approve the SFP applications as presented on the Attachment.
- 2. Provide that these unfunded approvals do not constitute a guarantee of future funding.

ATTACHMENT UNFUNDED APPROVALS (Lack of AB 55 Loans)

State Allocation Board Meeting, November 28, 2022

County	District	School Site	Application Number	Received Date	Grant Amount
ALAMEDA	HAYWARD UNIFIED	LEADERSHIP PUBLIC SCHOOLS - HAYWARD	54/61192-02-003	3/29/2022	\$16,401,506.80
ALAMEDA	HAYWARD UNIFIED	LEADERSHIP PUBLIC SCHOOLS - HAYWARD	54/61192-02-004	3/29/2022	\$9,772,039.20
ALAMEDA	OAKLAND UNIFIED	ASPIRE BERKLEY MAYNARD ACADEMY	54/61259-00-011	7/19/2022	\$7,846,891.40
ALAMEDA	OAKLAND UNIFIED	LPS OAKLAND R&D	54/61259-09-008	7/19/2022	\$15,999,127.60
ALAMEDA	OAKLAND UNIFIED	LPS OAKLAND R&D	54/61259-09-009	7/19/2022	\$1,759,056.00
SACRAMENTO	SACRAMENTO CITY UNIFIED	ST. HOPE PUBLIC SCHOOL 7 ELEMENTARY	54/67439-00-007	8/8/2022	\$13,401,681.40
SACRAMENTO	SACRAMENTO CITY UNIFIED	ST. HOPE PUBLIC SCHOOL 7 ELEMENTARY	54/57439-00-008	8/8/2022	\$12,165,054.40

Program	Amount (in Dollars)
Charter School Facilities Program	\$77,345,356.80
Total	\$77,345,356.80

SAB Meeting:

November 28, 2022

			Renabilitation Adjusted Grant Approval
		APPLICANT DATA	
Applicant:	Leadership Public Schools	PTN:	61192-100
Application No:	54/61192-02-003	County:	Alameda
School Name:	Leadership Public Schools - Hayward	District:	Hayward Unified

HISTORY OF PROJECT FUNDING							
	Preliminary					Unfunded	
	Fund	Proposition		Preliminary	Apportionment	Authorized	Approval
	Code			Apportionment	This Action	This Action	This Action
State Share							
CSFP Rehab/Add. Grant	957-540	1D	\$	7,006,307.40 \$	(7,006,307.40) \$	8,200,753.40 \$	8,200,753.40
CSFP Rehab/Add. Grant	057-540	1D		778,478.60	(778,478.60)	778,478.60	
Applicant Share							
CSFA Lease Amount	957-540	1D		7,006,307.40	(\$7,006,307.40)		
CSFA Lease Amount	057-540	1D		778,478.60	(778,478.60)	778,478.60	
CSFA Lease Amount	951-544	51				8,200,753.40	8,200,753.40
Total			\$	15,569,572.00 \$	(15,569,572.00) \$	17,958,464.00 \$	16,401,506.80

Funding Sources: Proposition 1D Bonds/2006-Nov.; Proposition 51 Bonds/2016-Nov.

APPLICATION DATA		PROGRAM GRANT DATA			
Type of Project:	High School	Base Grant	\$	7,015,710.00	
Toilet Square Feet:	1,041	Two-Stop Elevator	\$	123,964.00	
Other Square Feet:	27,367	Urban/Impacted Site	\$	\$1,629,087.00	
Number of Classrooms:	15	Accessibility/Fire Code	\$	210,471.00	
Recommended Acres:	27.1	Total State Share (50%)		8,979,232.00	
Existing Acres:	9.57	Applicant Share (50%)		8,979,232.00	
		Total Project Cost	\$	17,958,464.00	

STIPULATED TERMS & NEXT STEPS

This application is placed on the Unfunded List (Lack of AB 55 Loans) pursuant to the Board's action on March 11, 2009. This approval does not constitute a guarantee or commitment of future state funding.

The Applicant shall ensure that it is in compliance with all applicable laws, regulations and certifications it made on the program forms.

The Applicant is responsible for ensuring that the project is compliant with Prevailing Wage Monitoring and/or Labor Compliance Program requirements at the time construction contracts are executed and/or construction commenced.

The Applicant is required to submit a signed Grant Agreement pursuant to School Facility Program Regulation Section 1859.90.4 for the project prior to or concurrent with a request for the release of funds.

The Applicant previously received \$1,556,957.20 for advance design costs.

<u> </u>			New Constitution Adjusted Craft Approval
		APPLICANT DATA	
Applicant:	Leadership Public Schools	PTN:	61192-100
Application No:	54/61192-02-004	County:	Alameda
School Name:	Leadership Public Schools	District:	Hayward Unified
	Hayward	Filing Basis:	District Wide
		HISTORY OF PROJECT FUNDING	

					Preliminary		Unfunded
	Fund	Proposition		Preliminary	Apportionment	Authorized	Approval
	Code			Apportionment	This Action	This Action	This Action
State Share							
CSFP NC/Add. Grant	957-540	1D	\$	4,550,241.60 \$	(4,550,241.60) \$	4,886,019.60 \$	4,886,019.60
CSFP NC/Add. Grant	057-540	1D		505,582.40	(505,582.40)	505,582.40	
Applicant Share							
CSFA Lease Amount	957-540	1D		4,550,241.60	(\$4,550,241.60)		
CSFA Lease Amount	057-540	1D		505,582.40	(505,582.40)	505,582.40	
CSFA Lease Amount	951-544	51				4,886,019.60	4,886,019.60
Total			\$	10,111,648.00 \$	(10,111,648.00) \$	10,783,204.00 \$	9,772,039.20
			_				

Funding Sources: Proposition 1D Bonds/2006-Nov.; Proposition 51 Bonds/2016-Nov.

APPLICATION D	DATA	PROGRAM	GRANT DATA	
Type of Project:	High School	Base Grant	\$	3,187,998.00
Pupils Assigned:	9-12 162	Multilevel (6 CRs)	\$	382,560.00
Number of Classrooms:	6	Service Ste	\$	220,925.00
Addition to Existing Site:	Yes	Off-Site	\$	8,620.00
Recommended Acres:	27.1	Utilities	\$	189,339.00
Master Plan Acres	27.1	Urban/Impacted Site	\$	\$1,395,842.00
Proposed Acres:		Fire Alarm	\$	6,318.00
Existing Acres:	9.57	Total State Share (50%)		5,391,602.00
		Applicant Share (50%)		5,391,602.00
		Total Project Cost	\$	10,783,204.00

STIPULATED TERMS & NEXT STEPS

This application is placed on the Unfunded List (Lack of AB 55 Loans) pursuant to the Board's action on March 11, 2009. This approval does not constitute a guarantee or commitment of future state funding.

The Applicant shall ensure that it is in compliance with all applicable laws, regulations and certifications it made on the program forms.

The Applicant is responsible for ensuring that the project is compliant with Prevailing Wage Monitoring and/or Labor Compliance Program requirements at the time construction contracts are executed and/or construction commenced.

The Applicant is required to submit a signed Grant Agreement pursuant to School Facility Program Regulation Section 1859.90.4 for the project prior to or concurrent with a request for the release of funds.

The Applicant previously received \$1,011,164.80 for advance design costs.

SAB Meeting:

APPLICANT DATA

Applicant:Aspire Public SchoolsApplication No:54/61259-00-011School Name:Aspire Berkley Maynard

PTN: County: District:

Alameda Oakland Unified

61259-374

Academy

HISTORY	OF PRO	LIFCT	FUNDING

					Preliminary		Unfunded
	Fund	Proposition		Preliminary	Apportionment	Authorized	Approval
	Code			Apportionment	This Action	This Action	This Action
State Share							
CSFP Grant	957-540	1D			\$	1,147,236.00 \$	1,147,236.00
CSFP Rehab/Add. Grant	951-540	51	\$	9,184,988.70 \$	(9,184,988.70)	2,776,209.70	2,776,209.70
CSFP Rehab/Add. Grant	051-540	51		1,020,554.30	(1,020,554.30)	1,020,554.30	
Applicant Share							
CSFA Lease Amount	951-544	51		9,184,988.70	(9,184,988.70)	3,923,445.70	3,923,445.70
CSFA Lease Amount	051-544	51		1,020,554.30	(1,020,554.30)	1,020,554.30	
Total			\$	20,411,086.00 \$	(20,411,086.00) \$	9,888,000.00 \$	7,846,891.40
E . P O			=				· · · · · · · · · · · · · · · · · · ·

Funding Sources: Prop. 1D Bonds/2006-Nov.; Prop. 51 Bonds/2016-Nov.

APPLICATION DATA	4	PROGRAM	I GRANT DATA	
Type of Project:	Middle	Base Grant	\$	4,800,000.00
Toilet Square Feet:		Accessibility/Fire Code	\$	144,000.00
Other Square Feet:	20,000	Total State Share (50%)		4,944,000.00
Number of Classrooms:	24	Applicant Share (50%)		4,944,000.00
Recommended Acres:	14.2	Total Project Cost	\$	9,888,000.00
Existing Acres:	3.4			

STIPULATED TERMS & NEXT STEPS

This application is placed on the Unfunded List (Lack of AB 55 Loans) pursuant to the Board's action on March 11, 2009. This approval does not constitute a guarantee or commitment of future state funding.

The Applicant shall ensure that it is in compliance with all applicable laws, regulations and certifications it made on the program forms.

The Applicant is responsible for ensuring that the project is compliant with Prevailing Wage Monitoring and/or Labor Compliance Program requirements at the time construction contracts are executed and/or construction commenced.

The Applicant is required to submit a signed Grant Agreement pursuant to School Facility Program Regulation Section 1859.90.4 for the project prior to or concurrent with a request for the release of funds.

The Applicant previously received \$2,041,108.60 for advance design costs.

SAB Meeting: November 28, 2022

PTN: Applicant: Leadership Public Schools 61259-383 54/61259-09-008 **Application No:** County: Alameda LPS Oakland R&D District: Oakland Unified **School Name:**

HISTORY OF PROJECT FUNDING									
				Preliminary				Unfunded	
	Fund	Proposition		Preliminary	Apportionment		Authorized	Approval	
	Code			Apportionment	This Action		This Action	This Action	
State Share									
CSFP Rehab/Add. Grant	957-540	1D			\$	5	7,999,561.30 \$	7,999,561.30	
CSFP Rehab/Add. Grant	951-540	51	\$	1,109,148.30 \$	(1,109,148.30)				
CSFP Rehab/Add. Grant	051-540	51		123,238.70	(123,238.70)		123,238.70		
Applicant Share									
CSFA Lease Amount	951-544	51		1,109,148.30	(1,109,148.30)		7,999,561.30	7,999,561.30	
CSFA Lease Amount	051-544	51		123,238.70	(123,238.70)		123,238.70		
Total			\$	2,464,774.00 \$	(2,464,774.00)	\$	16,245,600.00 \$	15,999,122.60	

APPLICANT DATA

Funding Sources: Proposition 1D Bonds/2006-Nov.; Proposition 51 Bonds/2016-Nov.

APPLICATION DA	TA	PROGRAM	II GRANT DATA	
Type of Project:	High School	Base Grant	\$	8,122,800.00
Toilet Square Feet:		Total State Share (50%)		8,122,800.00
Other Square Feet:	33,845	Applicant Share (50%)		8,122,800.00
Number of Classrooms:	20	Total Project Cost	\$	16,245,600.00
Recommended Acres:	25.4			
Existing Acres:	13.1			

STIPULATED TERMS & NEXT STEPS

This application is placed on the Unfunded List (Lack of AB 55 Loans) pursuant to the Board's action on March 11, 2009. This approval does not constitute a guarantee or commitment of future state funding.

The Applicant shall ensure that it is in compliance with all applicable laws, regulations and certifications it made on the program forms.

The Applicant is responsible for ensuring that the project is compliant with Prevailing Wage Monitoring and/or Labor Compliance Program requirements at the time construction contracts are executed and/or construction commenced.

The Applicant is required to submit a signed Grant Agreement pursuant to School Facility Program Regulation Section 1859.90.4 for the project prior to or concurrent with a request for the release of funds.

The Applicant previously received \$246,477.40 for advance design costs.

Existing Acres:

APPLICANT DATA						
Applicant:	Leadership Public Schools	PTN:	61259-383			
Application No:	54/61259-09-009	County:	Alameda			
School Name:	LPS Oakland R&D	District:	Oakland Unified			
		Filing Basis:	District Wide			
HISTORY OF PROJECT FUNDING						

				Preliminary		Unfunded
	Fund	Proposition	Preliminary	Apportionment	Authorized	Approval
	Code		Apportionment	This Action	This Action	This Action
State Share						
CSFP NC/Add. Grant	957-540	1D			\$ 879,528.00 \$	879,528.00
CSFP NC/Add. Grant	951-540	51	\$ 11,544,660.00 \$	(11,544,660.00)		
CSFP NC/Add. Grant	051-540	51	1,282,740.00	(1,282,740.00)	1,282,740.00	
Applicant Share						
CSFA Lease Amount	951-544	51	11,544,660.00	(11,544,660.00)	879,528.00	879,528.00
CSFA Lease Amount	051-544	51	1,282,740.00	(1,282,740.00)	1,282,740.00	
Total			\$ 25,654,800.00 \$	(25,654,800.00)	\$ 4,324,536.00 \$	1,759,056.00

Funding Sources: Proposition 1D Bonds/2006-Nov.; Proposition 51 Bonds/2016-Nov.

13.1

APPLICATION DATA		PROGRAM GRANT DATA			
Type of Project:	High School	Base Grant	\$	2,125,332.00	
Pupils Assigned:	9-12 108	Fire Detection/Alarm	\$	4,212.00	
Number of Classrooms:	4	Fire Sprinkler	\$	32,724.00	
Addition to Existing Site:	Yes	Total State Share (50%)		2,162,268.00	
Recommended Acres:	25.4	Applicant Share (50%)		2,162,268.00	
Master Plan Acres	25.4	Total Project Cost	\$	4,324,536.00	
Proposed Acres:					

STIPULATED TERMS & NEXT STEPS

This application is placed on the Unfunded List (Lack of AB 55 Loans) pursuant to the Board's action on March 11, 2009. This approval does not constitute a guarantee or commitment of future state funding.

The Applicant shall ensure that it is in compliance with all applicable laws, regulations and certifications it made on the program forms.

The Applicant is responsible for ensuring that the project is compliant with Prevailing Wage Monitoring and/or Labor Compliance Program requirements at the time construction contracts are executed and/or construction commenced.

The Applicant is required to submit a signed Grant Agreement pursuant to School Facility Program Regulation Section 1859.90.4 for the project prior to or concurrent with a request for the release of funds.

The Applicant previously received \$2,565,480.00 for advance design costs.

	APPLICANT DATA							
Applicant:	St. Hope Public Schools	PTN:	67439-342					
Application No:	54/67439-00-007	County:	Sacramento					
School Name:	St. Hope Public School 7 Elementary	District:	Sacramento City Unified					

HISTORY OF PROJECT FUNDING								
	Fund Code	Proposition	n	Preliminary Apportionment	Preliminary Apportionment This Action	Authorized This Action	Unfunded Approval This Action	
State Share								
CSFP Rehab/Add. Grant	951-540	51	\$	5,049,542.70 \$	(5,049,542.70) \$	6,700,840.70 \$	6,700,840.70	
CSFP Rehab/Add. Grant	051-540	51		561,060.30	(561,060.30)	561,060.30		
Applicant Share								
CSFA Lease Amount	951-544	51		5,049,542.70	(\$5,049,542.70)	6,700,840.70	6,700,840.70	
CSFA Lease Amount	051-544	51		561,060.30	(561,060.30)	561,060.30		
Total			\$	11,221,206.00 \$	(11,221,206.00) \$	14,523,802.00 \$	13,401,681.40	
Funding Source:	Proposition 5	51 Bonds/2016	= 6-Nov.					

APPLICATION DATA PROGRAM GRANT DATA Type of Project: Elementary School Base Grant 5,849,200.00 \$ **Toilet Square Feet:** 1.451 **Urban/Impacted Site** \$ 1,237,225.00 Other Square Feet: 22,378 Accessibility/Fire Code 175,476.00

 Other Square Feet:
 22,378
 Accessibility/Fire Code
 \$ 175,476.00

 Number of Classrooms:
 16
 Total State Share (50%)
 7,261,901.00

 Recommended Acres:
 11.8
 Applicant Share (50%)
 7,261,901.00

 Existing Acres:
 4.9
 Total Project Cost
 \$ 14,523,802.00

STIPULATED TERMS & NEXT STEPS

This application is placed on the Unfunded List (Lack of AB 55 Loans) pursuant to the Board's action on March 11, 2009. This approval does not constitute a guarantee or commitment of future state funding.

The Applicant shall ensure that it is in compliance with all applicable laws, regulations and certifications it made on the program forms.

The Applicant is responsible for ensuring that the project is compliant with Prevailing Wage Monitoring and/or Labor Compliance Program requirements at the time construction contracts are executed and/or construction commenced.

The Applicant is required to submit a signed Grant Agreement pursuant to School Facility Program Regulation Section 1859.90.4 for the project prior to or concurrent with a request for the release of funds.

The Applicant previously received \$1,122,120.60 for advance design costs.

The Base Grant was capped at the new construction capacity of the project as required by School Facility Program Regulation Section 1859.163.5.

SAB Meeting:

November 28, 2022

APPLICANT DATA							
Applicant:	St. Hope Public Schools	PTN:	67439-343				
Application No:	54/67439-00-008	County:	Sacramento				
School Name:	St. Hope Public School 7	District:	Sacramento City Unified				
Elementary	Elementary	Filing Basis:	District Wide				
		HISTORY OF PROJECT FUNDING					

				OKT OF TROOLST FORD				
					Preliminary			Unfunded
	Fund	Proposition	n	Preliminary	Apportionment		Authorized	Approval
	Code			Apportionment	This Action		This Action	This Action
State Share								
CSFP NC/Add. Grant	951-540	51	\$	6,500,953.20 \$	(6,500,953.20)	\$	6,082,527.20 \$	6,082,527.20
CSFP NC/Add. Grant	051-540	51		695,626.80	(695,626.80)		695,626.80	
Applicant Share								
CSFA Lease Amount	951-544	51		6,500,953.20	(\$6,500,953.20)		6,082,527.20	6,082,527.20
CSFA Lease Amount	051-544	51		695,626.80	(695,626.80)		695,626.80	
Total			\$	14,393,160.00 \$	(14,393,160.00)	\$	13,556,308.00 \$	12,165,054.40
Funding Source:	Proposition 5	51 Bonds/201	= 6-Nov.			-		

runding Source.	Proposition 51 Bonds/2016-No	JV.			
APPLICATION DATA		PROGRAM GRANT DATA			
Type of Project:	High School	Base Grant	\$	5,483,625.00	
Pupils Assigned:	K-6 375	Service Ste	\$	768,245.00	
Number of Classrooms:	15	Off-Site	\$	173,178.00	
Addition to Existing Site:	Yes	Utilities	\$	254,856.00	
Recommended Acres:	11.8	Fire Alarm	\$	6,375.00	
Master Plan Acres	15	Automatic Sprinkler	\$	91,875.00	
Proposed Acres:		Total State Share (50%)		6,778,154.00	
Existing Acres:	4.9	Applicant Share (50%)		6,778,154.00	
		Total Project Cost	\$	13,556,308.00	
	STII	PULATED TERMS & NEXT STEPS			

This application is placed on the Unfunded List (Lack of AB 55 Loans) pursuant to the Board's action on March 11, 2009. This approval does not constitute a guarantee or commitment of future state funding.

The Applicant shall ensure that it is in compliance with all applicable laws, regulations and certifications it made on the program forms.

The Applicant is responsible for ensuring that the project is compliant with Prevailing Wage Monitoring and/or Labor Compliance Program requirements at the time construction contracts are executed and/or construction commenced.

The Applicant is required to submit a signed Grant Agreement pursuant to School Facility Program Regulation Section 1859.90.4 for the project prior to or concurrent with a request for the release of funds.

The Applicant previously received \$1,391,253.60 for advance design costs.

REPORT OF THE EXECUTIVE OFFICER State Allocation Board Meeting, November 28, 2022

SCHOOL FACILITY PROGRAM APPORTIONMENTS

PURPOSE OF REPORT

To present to the State Allocation Board (Board) a list of School Facility Program (SFP) applications for Apportionment.

DESCRIPTION

On September 21, 2022, the Board took action, due to the availability of General Fund proceeds, to return to making direct Apportionments while keeping the same benefits of the quick distribution of funds, as the priority funding system, by adopting proposed emergency regulations that revised the fund release deadlines from 18 months to either 180 calendar days for non-financial hardship school districts or 365 calendar days for school districts that qualify for financial hardship. The SFP new construction and modernization projects presented on the Attachment are in date order of a complete application being received by the Office of Public School Construction (OPSC) and are Ready for Apportionment. The list also includes health and safety facility hardship applications for funding that have been processed and are ready for approval regardless of received date.

<u>AUTHORITY</u>

SFP Regulation Section 1859.90 states:

- "(a) With the exception of an apportionment made pursuant to Sections 1859.81.1(e) or 1859.81.2, apportionments provided through the Priority Funding Process and subject to 1859.90.2, or of an Inactive Apportionment subject to Section 1859.96, the OPSC will release State funds that the Board has apportioned to the district after submittal, by the district, of the Form SAB 50-05 and a Grant Agreement, pursuant to Section 1859.90.4.
- (b) With the exception of an apportionment made for a Type II Joint-Use Project, not part of a qualifying SFP Modernization project, pursuant to Article 12 of these Regulations, a district must submit the Form SAB 50-05 and Grant Agreement, within 180 calendar days of the Apportionment of the SFP grant for the project or within 365 calendar days for Apportionments that include financial hardship assistance. If the district does not submit the Form SAB 50-05 and Grant Agreement within the above specified time, the entire New Construction Adjusted Grant, or Modernization Adjusted Grant or Type I or II, part of a qualifying SFP Modernization, or Joint-Use Project apportionment shall be rescinded without

further Board action, and the pupils housed in the project, if applicable, will be added back to the district's baseline eligibility. The district may refile a new application for the project subject to district eligibility and available State funds at the time of resubmittal.

. . . . "

BACKGROUND

As part of the Governor's approved Budget Act for the 2022-2023 fiscal year, one-time General Fund dollars were appropriated to the Board in the amount of \$1.3 billion for new construction and modernization projects under the SFP. As a result of receiving funding for the SFP that is not contingent on bond sales, the Board was able to return to using an existing regulatory process that allows for Apportionments to be made on a flow basis outside the current Priority Funding process, which is designed to accommodate twice yearly bond sales. Making Apportionments on a flow basis will enable school districts to more quickly and efficiently access much needed cash for construction projects. In order to ensure that cash moves quickly once allocated to school districts, regulations were changed to shorten the deadlines for fund release from 18 months to either 180 calendar days or 365 calendar days for districts that qualify for financial hardship.

School districts must submit the Grant Agreement and a valid *Fund Release Authorization* (Form SAB 50-05) 180 calendar days from Board approval for non-financial hardship projects and 365 calendar days from Board approval for financial hardship projects.

RECOMMENDATIONS

- 1. Approve the SFP applications as presented on the Attachment.
- Specify that the projects are subject to the fund release deadlines as outlined in SFP Regulation Section 1859.90.

ATTACHMENT School Facility Program Apportionments State Allocation Board Meeting, November 28, 2022

County	District	School Site	Application Number	Received Date	Grant Amount
SAN JOAQUIN	STOCKTON UNIFIED	KENNEDY ELEMENTARY	50/68676-05-001	9/11/2018	\$8,572,726.00
ALAMEDA	FREMONT UNIFIED	WALTERS (G. M.) JUNIOR HIGH	50/61176-09-003	10/24/2018	\$1,323,661.00
SOLANO	FAIRFIELD-SUISUN UNIFIED	SHELDON (E. RUTH) ELEMENTARY	57/70540-00-021	11/8/2018	\$3,506,898.00
ALAMEDA	FREMONT UNIFIED	FOREST PARK ELEMENTARY	57/61176-00-046	1/31/2019	\$607,691.00
ALAMEDA	FREMONT UNIFIED	WARWICK ELEMENTARY	57/61176-00-049	2/1/2019	\$752,255.00
SANTA CLARA	MORGAN HILL UNIFIED	BRITTON (LEWIS H.) MIDDLE	57/69583-00-014	2/6/2019	\$4,688,841.00
YOLO	DAVIS JOINT UNIFIED	DA VINCI CHARTER ACADEMY (AKA VALLEY OAK ELEM.)	57/72678-00-017	2/11/2019	\$1,236,319.00
LOS ANGELES	LOS ANGELES UNIFIED	SYLMAR SENIOR HIGH	57/64733-00-715	2/11/2019	\$5,045,072.00
LOS ANGELES	LOS ANGELES UNIFIED	CARPENTER AVENUE ELEMENTARY	57/64733-00-716	2/11/2019	\$608.820.00
LOS ANGELES	LOS ANGELES UNIFIED	MUIR (JOHN) JUNIOR HIGH	57/64733-14-004	2/11/2019	\$2,656,101.00
		CARYN ELEMENTARY	57/67702-00-002	2/12/2019	\$2,934,356.00
SAN BERNARDINO YOLO	ETIWANDA ELEMENTARY	HOLMES (OLIVER WENDELL) JUNIOR	57/72678-00-018	2/15/2019	\$2,934,336.00
	DAVIS JOINT UNIFIED	,	57/69070-00-010	2/20/2019	\$605,022.00
SAN MATEO MARIN	SOUTH SAN FRANCISCO UNIFIED	ALTA LOMA JUNIOR HIGH JAMES B. DAVISON MIDDLE	57/65458-00-014	2/20/2019	\$2.662.127.00
	SAN RAFAEL CITY ELEMENTARY				+ , ,
LOS ANGELES	LOS ANGELES UNIFIED	COLUMBUS (CHRISTOPHER) MIDDLE	57/64733-00-719	2/22/2019	\$6,527,723.00
SAN DIEGO	SAN DIEGO UNIFIED	LONGFELLOW ELEMENTARY	57/68338-00-268	2/22/2019	\$1,938,964.00
SAN DIEGO	SAN DIEGO UNIFIED	PACIFIC BEACH MIDDLE	57/68338-00-267	2/22/2019	\$1,855,279.00
ORANGE	WESTMINSTER ELEMENTARY	DEMILLE ELEMENTARY	57/66746-00-019	2/22/2019	\$595,086.00
LOS ANGELES	LOS ANGELES UNIFIED	SAN PEDRO SENIOR HIGH	57/64733-20-021	2/25/2019	\$2,276,575.00
LOS ANGELES	LOS ANGELES UNIFIED	UNIVERSITY SENIOR HIGH	57/64733-21-035	2/25/2019	\$14,672,117.00
SAN DIEGO	GROSSMONT UNION HIGH	MT. MIGUEL HIGH	57/68130-00-034	2/26/2019	\$474,581.00
MARIN	SAN RAFAEL CITY ELEMENTARY	SAN PEDRO ELEMENTARY	57/65458-00-015	2/26/2019	\$1,609,978.00
STANISLAUS	CERES UNIFIED	CASWELL ELEMENTARY	57/71043-00-016	2/27/2019	\$1,015,329.00
LOS ANGELES	LOS ANGELES UNIFIED	SAN FERNANDO SENIOR HIGH	57/64733-73-006	2/28/2019	\$1,268,719.00
LOS ANGELES	MOUNTAIN VIEW ELEMENTARY	BAKER ELEMENTARY	57/64816-00-001	2/28/2019	\$3,299,451.00
LOS ANGELES	MOUNTAIN VIEW ELEMENTARY	PAYNE (WILLARD F.) ELEMENTARY	57/64816-00-002	2/28/2019	\$3,028,436.00
LOS ANGELES	MOUNTAIN VIEW ELEMENTARY	PARKVIEW ELEMENTARY	57/64816-00-003	2/28/2019	\$3,689,249.00
LOS ANGELES	MOUNTAIN VIEW ELEMENTARY	MAXSON ELEMENTARY	57/64816-00-004	2/28/2019	\$2,671,961.00
LOS ANGELES	MOUNTAIN VIEW ELEMENTARY	TWIN LAKES ELEMENTARY	57/64816-00-006	2/28/2019	\$2,494,742.00
TEHAMA	RED BLUFF JOINT UNION HIGH	RED BLUFF HIGH	57/71639-00-004	2/28/2019	\$12,223,944.00
SAN LUIS OBISPO	ATASCADERO UNIFIED	ATASCADERO HIGH	57/68700-00-010	3/1/2019	\$6,985,002.00
RIVERSIDE	MORENO VALLEY UNIFIED	MORENO VALLEY HIGH	57/67124-00-012	3/1/2019	\$6,502,537.00
SANTA CLARA	FRANKLIN-MCKINLEY ELEMENTARY	SANTEE ELEMENTARY	57/69450-00-014	3/4/2019	\$671,643.00
LOS ANGELES	LOS ANGELES UNIFIED	ONE HUNDRED THIRTY-FIFTH STREET	57/64733-33-022	3/4/2019	\$2,762,683.00
FRESNO	FRESNO UNIFIED	SLATER ELEMENTARY	57/62166-00-144	3/5/2019	\$6,390,584.00
SAN JOAQUIN	STOCKTON UNIFIED	EDISON SENIOR HIGH	57/68676-00-041	3/6/2019	\$1,249,635.00
RIVERSIDE	TEMECULA VALLEY UNIFIED	VAIL RANCH MIDDLE	57/75192-00-017	3/6/2019	\$5,703,559.00
LOS ANGELES	LOS ANGELES UNIFIED	EDISION (THOMAS A.) JUNIOR HIGH	57/64733-00-722	3/7/2019	\$8,562,406.00
SAN LUIS OBISPO	ATASCADERO UNIFIED	FINE ARTS ACADEMY	57/68700-00-011	3/8/2019	\$1,216,028.00
LOS ANGELES	LOS ANGELES UNIFIED	JORDAN (DAVID STARR) SENIOR HIGH	57/64733-68-009	3/11/2019	\$4,148,170.00
TULARE	VISALIA UNIFIED	REDWOOD HIGH	57/72256-00-030	3/13/2019	\$1,754,417.00
KINGS	REEF-SUNSET UNIFIED	KETTLEMAN CITY ELEMENTARY	57/73932-00-011	3/13/2019	WITHDRAWN
LOS ANGELES	CULVER CITY UNIFIED	EL MARINO ELEMENTARY	57/64444-00-016	3/15/2019	\$918,671.00
ORANGE	FOUNTAIN VALLEY ELEMENTARY	COURREGES (ROCH) ELEMENTARY	57/66498-00-016	3/18/2019	\$374,682.00
ORANGE	FOUNTAIN VALLEY ELEMENTARY	FULTON (HARRY C.) MIDDLE	57/66498-00-017	3/18/2019	\$2,109,712.00
VENTURA	SANTA PAULA UNIFIED	ISBELL MIDDLE	57/76828-00-003	3/20/2019	\$3,454,851.00
TUOLUMNE	SONORA ELEMENTARY	SONORA ELEMENTARY	57/72371-00-006	3/20/2019	\$2,284,516.00
MARIN	NOVATO UNIFIED	SAN JOSE MIDDLE	57/65417-00-022	3/21/2019	\$1,348,065.00
SANTA CRUZ	SOQUEL UNION ELEMENTARY	NEW BRIGHTON MIDDLE	57/69849-00-010	3/21/2019	\$2,853,532.00
LOS ANGELES	GLENDALE UNIFIED	CRESCENTA VALLEY SENIOR HIGH	57/64568-00-048	3/22/2019	\$5,031,109.00

ATTACHMENT School Facility Program Apportionments State Allocation Board Meeting, November 28, 2022

County	District	School Site	Application Number	Received Date	Grant Amount
NAPA	POPE VALLEY UNION	POPE VALLEY ELEMENTARY	57/66282-00-001	3/22/2019	\$408,537.00
SOLANO	FAIRFIELD-SUISUN UNIFIED	SUISUN VALLEY ELEMENTARY	57/70540-00-023	3/25/2019	\$2,349,591.00
LOS ANGELES	AZUSA UNIFIED	LEE (CHARLES H.) ELEMENTARY	57/64279-00-023	3/27/2019	\$2,334,508.00
CONTRA COSTA	PITTSBURG UNIFIED	PARKSIDE ELEMENTARY	57/61788-00-010	3/28/2019	\$2,553,716.00
MADERA	CHOWCHILLA ELEMENTARY	FULLER (MERLE L.) ELEMENTARY	57/65193-00-002	4/2/2019	\$2,809,205.00
ORANGE	HUNTINGTON BEACH CITY ELEMENTARY	MOFFETT (S. A.) ELEMENTARY	57/66530-00-021	4/2/2019	\$435,418.00
LOS ANGELES	LOS ANGELES UNIFIED	PORTER (GEORGE K.) JUNIOR HIGH	57/64733-00-723	4/2/2019	\$7,913,759.00
SANTA CRUZ	SOQUEL UNION ELEMENTARY	MAIN STREET ELEMENTARY	57/69849-00-011	4/2/2019	\$2,347,009.00
KERN	SOUTH FORK UNION	SOUTH FORK ELEMENTARY	57/63784-00-001	4/2/2019	\$351,566.00
PLACER	TAHOE-TRUCKEE UNIFIED	TAHOE-TRUCKEE HIGYH	57/66944-00-019	4/2/2019	\$4,492,627.00
SAN LUIS OBISPO	TEMPLETON UNIFIED	TEMPLETON ELEMENTARY	57/68841-00-004	4/3/2019	\$2,512,396.00
KINGS	ARMONA UNION ELEMENTARY	ARMONA ELEMENTARY	57/63875-00-002	4/4/2019	\$3,421,913.00
RIVERSIDE	RIVERSIDE UNIFIED	HARRISION ELEMENTARY	57/67215-00-037	4/4/2019	\$1,748,156.00
RIVERSIDE	TEMECULA VALLEY UNIFIED	HELEN HUNT JACKSON ELEMENTARY	57/75192-00-018	4/4/2019	\$1,756,342.00
FRESNO	FRESNO UNIFIED	FLORENCE E. RATA	57/62166-00-145	4/8/2019	\$982,577.00
SONOMA	GUERNEVILLE ELEMENTARY	GUERNEVILLE ELEMENTARY	57/70722-00-002	4/8/2019	\$505,328.00
RIVERSIDE	MORENO VALLEY UNIFIED	PALM MIDDLE	57/67124-00-014	4/9/2019	\$8,147,908.00
LOS ANGELES	DOWNEY UNIFIED	DOWNEY HIGH	57/64451-00-033	4/11/2019	\$1,533,515.00
ALAMEDA	FREMONT UNIFIED	MISSION VALLEY ELEMENTARY	57/61176-00-053	4/15/2019	\$1,684,138.00
ALAMEDA	FREMONT UNIFIED	OLIVEIRA ELEMENTARY	57/61176-00-054	4/16/2019	\$2,376,105.00

Program	Amount (in Dollars)
New Construction	\$9,896,387.00
Modernization	\$201,998,550.00
Total	\$211,894,937.00

Applicant:Stockton UnifiedPTN:68676 - 215Application No:50/68676-05-001County:San JoaquinSchool Name:Kennedy ElementaryFiling Basis:Chavez-Stagg

HISTORY OF PROJECT FUNDING

	Fund Code	Proposition	Previously Authorized		Authorized This Action	State Apportionment This Action
State Share						
NC/Add. Grant	001-2223	NA	\$	\$	8,572,726.00 \$	8,572,726.00
Applicant Share						
District Contribution					8,572,726.00	
Total			\$ 0.00	\$	17,145,452.00 \$	8,572,726.00
Funding Source:	GF 2022/23			_		
APPLI	CATION DATA		PRO)GF	RAM GRANT DATA	

APPLICATION	DATA	PROGRAM	GRANI DATA	•
Type of Project:	Elementary School	Base Grant	\$	8,029,032.00
Pupils Assigned:		Fire Detection	\$	15,912.00
	9-12 : 408	Service Site Development	\$	527,782.00
Number of Classrooms:	16	Total State Share (50%)		8,572,726.00
Addition to Existing Site:	No	Applicant Share (50%)		8,572,726.00
Use of Grants 1859.77.3(a):	No	Total Project Cost	\$	17,145,452.00
Use of Grants 1859 77 3(h).	Yes			

Use of Grants 1859.77.3(b):

Master Plan Acres:

13.6

Recommended Acres:

14.2

Existing Acres: 9.9

Proposed Acres: 0.0

STIPULATED TERMS & NEXT STEPS

A valid Fund Release Authorization (Form SAB 50-05) must be signed by the designated District Representative and must be received by the Office of Public School Construction prior to 11:59 p.m. within 180 calendar days of SAB approval of the Apportionment for this project. The form may be submitted electronically via OPSC Online or via email to OPSCApplicationReviewTeam@dgs.ca.gov.

The Applicant shall ensure that it is in compliance with all applicable laws, regulations and certifications it made on the program forms.

The Applicant is required to submit a signed Grant Agreement for the project prior to or concurrent with a valid Fund Release Authorization (Form SAB 50-05). Failure to submit an executed Grant Agreement and valid Form SAB 50-05 prior to the deadline shall result in the Apportionment being rescinded without further board action.

Applicant:Fremont UnifiedPTN:61176 - 231Application No:50/61176-09-003County:Alameda

School Name: Walters (G. M.) Junior High Filing Basis: Kennedy, American and Irvington

HISTORY OF PROJECT FUNDING

						State
	Fund Code	Proposition	Previously Authorized		Authorized This Action	Apportionment This Action
State Share						
NC/Add. Grant Applicant Share	001-2223	NA	\$	\$	1,323,661.00 \$	1,323,661.00
District Contribution					1,323,661.00	
Total			\$ 0.0	0 \$	2,647,322.00 \$	1,323,661.00
Funding Source:	CE 2022/22					

Funding Source: GF 2022/23

APPLICATION I	DATA	PROGRAM (GRANT DATA	
Type of Project:	Middle School	Base Grant	\$	739,620.00
Pupils Assigned:		Fire Detection	\$	1,314.00
	Severe: 18	Service Site Development	\$	276,985.00
Number of Classrooms:	22	Utilities	\$	305,742.00
Addition to Existing Site:	No	Total State Share (50%)	·	1,323,661.00
Master Plan Acres:	24.9	Applicant Share (50%)		1,323,661.00
Recommended Acres:	24.9	Total Project Cost	\$	2,647,322.00
Existing Acres:	23.8		·	

STIPULATED TERMS & NEXT STEPS

A valid Fund Release Authorization (Form SAB 50-05) must be signed by the designated District Representative and must be received by the Office of Public School Construction prior to 11:59 p.m. within 180 calendar days of SAB approval of the Apportionment for this project. The form may be submitted electronically via OPSC Online or via email to OPSCApplicationReviewTeam@dgs.ca.gov.

The Applicant shall ensure that it is in compliance with all applicable laws, regulations and certifications it made on the program forms.

The Applicant is required to submit a signed Grant Agreement for the project prior to or concurrent with a valid Fund Release Authorization (Form SAB 50-05). Failure to submit an executed Grant Agreement and valid Form SAB 50-05 prior to the deadline shall result in the Apportionment being rescinded without further board action.

70540 - 132

APPLICANT DATA

Applicant: Fairfield-Suisun Unified PTN:

Application No: 57/70540-00-021 County: Solano

School Name: Sheldon (E. Ruth) Elementary

HIS	TORY	OF	PROJECT	FUNDING

	Fund Code	Proposition	Previously Authorized	Authorized This Action	State Apportionment This Action
State Share					
Mod/Add. Grant Applicant Share	001-2223	NA	\$ \$	3,506,898.00	\$ 3,506,898.00
District Contribution			\$	2,337,932.00	
Total			\$ 0.00 \$	5,844,830.00	\$ 3,506,898.00

Funding Source: GF 2022/23

APPLICATION DATA			PROGRAM GRANT DATA			
Type of Project:	Elemer	ntary School	Accessibility Fire Grant		\$	85,578.00
Pupils Assigned Under 50 Yrs:	K-6:	176	Base Gra	ant - Over 50Yr	\$	2,852,607.00
	7-8 :	93	Fire Dete	ection	\$	79,278.00
			Urban / S	Security / Impacted Site	\$	489,435.00
Pupils Assigned Over 50 Yrs:	K-6:	129	Total Sta	ate Share (60%)		3,506,898.00
	7-8:	40	Applican	nt Share (40%)		2,337,932.00
			Total Pro	ject Cost	\$	5,844,830.00

Recommended Acres: 14.2 Existing Acres: 7.6

STIPULATED TERMS & NEXT STEPS

A valid Fund Release Authorization (Form SAB 50-05) must be signed by the designated District Representative and must be received by the Office of Public School Construction prior to 11:59 p.m. within 180 calendar days of SAB approval of the Apportionment for this project. The form may be submitted electronically via OPSC Online or via email to OPSCApplicationReviewTeam@dgs.ca.gov.

The Applicant shall ensure that it is in compliance with all applicable laws, regulations and certifications it made on the program forms.

The Applicant is required to submit a signed Grant Agreement for the project prior to or concurrent with a valid Fund Release Authorization (Form SAB 50-05). Failure to submit an executed Grant Agreement and valid Form SAB 50-05 prior to the deadline shall result in the Apportionment being rescinded without further board action.

 Applicant:
 Fremont Unified
 PTN:
 61176 - 200

 Application No:
 57/61176-00-046
 County:
 Alameda

School Name: Forest Park Elementary

	HISTORY OF PROJECT FUNDING										
	Fund Code	Proposition		Previously Authorized	Authorized This Action		State Apportionment This Action				
State Share											
Mod/Add. Grant Applicant Share	001-2223	NA	\$	\$	607,691.00	\$	607,691.00				
District Contribution					405,127.33						
Total			\$	0.00 \$	1,012,818.33	\$	607,691.00				
Funding Source:	GF 2022/23		_			=					

APPLICATION D	ATA		PROGRAM GRANT DATA				
Type of Project:	ct: Elementary School		Accessibility Fire Grant	\$	17,038.00		
Pupils Assigned Under 50 Yrs:	K-6:	102	Base Grant - Under 50Yr	\$	567,936.00		
			Small Size Project	\$	22,717.00		
			Total State Share (60%)		607,691.00		
			Applicant Share (40%)		405,127.33		
Recommended Acres:		16.7	Total Project Cost	\$	1,012,818.33		
Existing Acres:		5.41					

STIPULATED TERMS & NEXT STEPS

A valid Fund Release Authorization (Form SAB 50-05) must be signed by the designated District Representative and must be received by the Office of Public School Construction prior to 11:59 p.m. within 180 calendar days of SAB approval of the Apportionment for this project. The form may be submitted electronically via OPSC Online or via email to OPSCApplicationReviewTeam@dgs.ca.gov.

The Applicant shall ensure that it is in compliance with all applicable laws, regulations and certifications it made on the program forms.

The Applicant is required to submit a signed Grant Agreement for the project prior to or concurrent with a valid Fund Release Authorization (Form SAB 50-05). Failure to submit an executed Grant Agreement and valid Form SAB 50-05 prior to the deadline shall result in the Apportionment being rescinded without further board action.

 Applicant:
 Fremont Unified
 PTN:
 61176 - 203

 Application No:
 57/61176-00-049
 County:
 Alameda

School Name: Warwick Elementary

	HISTORY OF PROJECT FUNDING										
	Fund Code	Proposition		Previously Authorized	Authorized This Action		State Apportionment This Action				
State Share Mod/Add. Grant Applicant Share	001-2223	NA	\$	\$	752,255.0	0 \$	752,255.00				
District Contribution Total			\$ <u></u>	0.00	501,503.3 1,253,758.3		752,255.00				

Funding Source: GF 2022/23

APPLICATION DATA			PROGRAM GRANT DATA					
Type of Project:	Elemer	ntary School	Accessibility Fire Grant	\$	21,091.00			
Pupils Assigned Under 50 Yrs:	K-6:	122	Base Grant - Under 50Yr	\$	703,042.00			
Non-	Severe:	2	Small Size Project	\$	28,122.00			
			Total State Share (60%)		752,255.00			
			Applicant Share (40%)		501,503.33			
			Total Project Cost	\$	1,253,758.33			
Recommended Acres:		14.7						

Existing Acres: 10.0

STIPULATED TERMS & NEXT STEPS

A valid Fund Release Authorization (Form SAB 50-05) must be signed by the designated District Representative and must be received by the Office of Public School Construction prior to 11:59 p.m. within 180 calendar days of SAB approval of the Apportionment for this project. The form may be submitted electronically via OPSC Online or via email to OPSCApplicationReviewTeam@dgs.ca.gov.

The Applicant shall ensure that it is in compliance with all applicable laws, regulations and certifications it made on the program forms.

The Applicant is required to submit a signed Grant Agreement for the project prior to or concurrent with a valid Fund Release Authorization (Form SAB 50-05). Failure to submit an executed Grant Agreement and valid Form SAB 50-05 prior to the deadline shall result in the Apportionment being rescinded without further board action.

HISTORY OF PROJECT FUNDING

Applicant:Morgan Hill UnifiedPTN:69583 - 96Application No:57/69583-00-014County:Santa Clara

School Name: Britton (Lewis H.) Middle

					State
	Fund Code	Proposition	Previously Authorized	Authorized This Action	Apportionment This Action
State Share Mod/Add. Grant Applicant Share	001-2223	NA	\$	\$ 4,688,841.00 \$	4,688,841.00

Applicant Share
District Contribution

 District Contribution
 3,125,894.00

 Total
 \$ 0.00 \$ 7,814,735.00 \$ 4,688,841.00

Funding Source: GF 2022/23

APPLICATION DATA			PROGRAM G	ı	
Type of Project:	M	liddle School	Accessibility Fire Grant	\$	133,028.00
Pupils Assigned Under 50 Yrs:			Base Grant - Over 50Yr	\$	4,434,268.00
	7-8:	445	Fire Detection	\$	121,545.00
	Severe:	10	Total State Share (60%)		4,688,841.00
			Applicant Share (40%)		3,125,894.00
Pupils Assigned Over 50 Yrs:			Total Project Cost	\$	7,814,735.00

7-8: 188 **Severe:** 4

Recommended Acres: 22.8 Existing Acres: 20.34

STIPULATED TERMS & NEXT STEPS

A valid Fund Release Authorization (Form SAB 50-05) must be signed by the designated District Representative and must be received by the Office of Public School Construction prior to 11:59 p.m. within 180 calendar days of SAB approval of the Apportionment for this project. The form may be submitted electronically via OPSC Online or via email to OPSCApplicationReviewTeam@dgs.ca.gov.

The Applicant shall ensure that it is in compliance with all applicable laws, regulations and certifications it made on the program forms.

The Applicant is required to submit a signed Grant Agreement for the project prior to or concurrent with a valid Fund Release Authorization (Form SAB 50-05). Failure to submit an executed Grant Agreement and valid Form SAB 50-05 prior to the deadline shall result in the Apportionment being rescinded without further board action.

 Applicant:
 Davis Joint Unified
 PTN:
 72678 - 52

 Application No:
 57/72678-00-017
 County:
 Yolo

School Name: Da Vinci Charter Academy Aka Valley Oak Elementary

HISTORY OF PROJECT FUNDING

	Fund Code	Proposition		Previously Authorized	Authorized This Action		State Apportionment This Action
State Share							
Mod/Add. Grant	001-2223	NA	\$	\$	1,236,319.00	\$	1,236,319.00
Applicant Share							
District Contribution					824,212.67		
Total			\$	0.00 \$	2,060,531.67	\$	1,236,319.00
	0= 0000/00		=			=	

Funding Source: GF 2022/23

_					
APPLICATION D	ATA		PROGRAM GRA	NT DATA	_
Type of Project:		High School	Accessibility Fire Grant	\$	27,680
Pupils Assigned Under 50 Yrs:			Base Grant - Over 50Yr	\$	922,662
	9-12	53	Fire Detection	\$	18,281
			Small Size Project	\$	36,906
Pupils Assigned Over 50 Yrs:			Urban / Security / Impacted Site	\$	230,790
	9-12	48	Total State Share (60%)		1,236,319
			Applicant Share (40%)		824,212
			Total Project Cost	\$	2,060,531
D 1 1 A		05.0			

Recommended Acres: 25.9
Existing Acres: 8.5

STIPULATED TERMS & NEXT STEPS

A valid Fund Release Authorization (Form SAB 50-05) must be signed by the designated District Representative and must be received by the Office of Public School Construction prior to 11:59 p.m. within 180 calendar days of SAB approval of the Apportionment for this project. The form may be submitted electronically via OPSC Online or via email to OPSCApplicationReviewTeam@dgs.ca.gov.

The Applicant shall ensure that it is in compliance with all applicable laws, regulations and certifications it made on the program forms.

The Applicant is required to submit a signed Grant Agreement for the project prior to or concurrent with a valid Fund Release Authorization (Form SAB 50-05). Failure to submit an executed Grant Agreement and valid Form SAB 50-05 prior to the deadline shall result in the Apportionment being rescinded without further board action.

School Name:

Sylmar Senior High

APPLICANT DATA

 Applicant:
 Los Angeles Unified
 PTN:
 64733 - 5460

 Application No:
 57/64733-00-715
 County:
 Los Angeles

		HISTORY O	F PI	ROJECT FUNDING				
	Fund Code	Proposition		Previously Authorized		Authorized This Action		State Apportionment This Action
State Share								
Mod/Add. Grant	001-2223	NA	\$	\$	i	5,045,072.00	\$	5,045,072.00
Applicant Share District Contribution						3,363,381.33		
Total			\$	0.00 \$;_	8,408,453.33	\$	5,045,072.00
Funding Source:	GF 2022/23		_					
APPL	ICATION DATA] ,	PR	100	GRAM GRANT DA	AΤ	Α
Type of Project:		High School	1	Accessibility Fire Gr	ran	t \$		144,572.00
Pupils Assigned Under	r 50 Yrs:			Base Grant - Over 50	0Yr	\$		4,819,050.00
	9-12	0		Fire Detection		\$		81,450.00
				Total State Share (60	0%)		5,045,072.00
Pupils Assigned Over 5	50 Yrs:			Applicant Share (409	1%)			3,363,381.33
	9-12	450		Total Project Cost		\$	_	8,408,453.33
Recommended Acres:		46.5						
Existing Acres:		30.1						

STIPULATED TERMS & NEXT STEPS

A valid Fund Release Authorization (Form SAB 50-05) must be signed by the designated District Representative and must be received by the Office of Public School Construction prior to 11:59 p.m. within 180 calendar days of SAB approval of the Apportionment for this project. The form may be submitted electronically via OPSC Online or via email to OPSCApplicationReviewTeam@dgs.ca.gov.

The Applicant shall ensure that it is in compliance with all applicable laws, regulations and certifications it made on the program forms.

The Applicant is required to submit a signed Grant Agreement for the project prior to or concurrent with a valid Fund Release Authorization (Form SAB 50-05). Failure to submit an executed Grant Agreement and valid Form SAB 50-05 prior to the deadline shall result in the Apportionment being rescinded without further board action.

SAB Meeting:

November 28, 2022

APPLICANT DATA

 Applicant:
 Los Angeles Unified
 PTN:
 64733 - 5359

 Application No:
 57/64733-00-716
 County:
 Los Angeles

School Name: Carpenter Avenue Elementary

HISTORY OF PROJECT FUNDING

							State
	Fund	Proposition		Previously	Authorized		Apportionment
	Code			Authorized	This Action		This Action
State Share							
Mod/Add. Grant	001-2223	NA	\$	\$	608,820.00	\$	608,820.00
Applicant Share							
District Contribution					405,880.00		
Total			\$	0.00 \$	1,014,700.00	\$	608,820.00
Frankling Correct	CE 2022/22		=			=	

Funding Source: GF 2022/23

APPLICATION DATA			PROGRAM GRANT DATA				
Type of Project:	Elemei	ntary School	Base Grant - Over 50Yr	\$	590,539.00		
Pupils Assigned Under 50 Yrs:	K-6:	88	Fire Detection	\$	18,281.00		
			Total State Share (60%)		608,820.00		
Pupils Assigned Over 50 Yrs:	K-6:	13	Applicant Share (40%)		405,880.00		
			Total Project Cost	\$	1,014,700.00		

Recommended Acres: 14.3 Existing Acres: 5.8

STIPULATED TERMS & NEXT STEPS

A valid Fund Release Authorization (Form SAB 50-05) must be signed by the designated District Representative and must be received by the Office of Public School Construction prior to 11:59 p.m. within 180 calendar days of SAB approval of the Apportionment for this project. The form may be submitted electronically via OPSC Online or via email to OPSCApplicationReviewTeam@dgs.ca.gov.

The Applicant shall ensure that it is in compliance with all applicable laws, regulations and certifications it made on the program forms.

The Applicant is required to submit a signed Grant Agreement for the project prior to or concurrent with a valid Fund Release Authorization (Form SAB 50-05). Failure to submit an executed Grant Agreement and valid Form SAB 50-05 prior to the deadline shall result in the Apportionment being rescinded without further board action.

\$

\$

\$

63,641.00

43,894.00

84,855.00

338,363.00 2,656,101.00

1,770,734.00

4,426,835.00

3,978.00

2,121,370.00

APPLICANT DATA

PTN: 64733 - 4824, 4824 Applicant: Los Angeles Unified

57/64733-14-004 **Application No:** County: Los Angeles

School Name: Muir (John) Junior High

HISTORY	OF PROJECT	FUNDING

	Freed	Dranasition		Dreviewsky	A 4 lo o vi = o d		State
	Fund Code	Proposition		Previously Authorized	Authorized This Action		Apportionment This Action
State Share	Code			Authorizeu	Tills Action		Tills Action
Mod/Add. Grant	001-2223	NA	\$	\$	2,656,101.00	\$	2,656,101.00
Applicant Share			•	•	, ,	•	, ,
District Contribution					1,770,734.00		
Total			\$	0.00 \$	4,426,835.00	\$	2,656,101.00
Funding Source	GE 2022/22		_		-		

Fire Detection

Small Size Project

Total State Share (60%)

Applicant Share (40%)

Total Project Cost

Prevailing Wage Monitoring

Urban / Security / Impacted Site

Funding Source: GF 2022/23

APPLICATION DATA			PROGRAM G	RANT DATA
Type of Project:	Middle School	Accessi	ibility Fire Grant	\$
Pupils Assigned Under 50 Yrs:		Base G	rant - Over 50Yr	\$

0 Non-Severe: 0 Severe:

7-8:

7-8: 62 Non-Severe: 68 Severe: 20

17.8

Recommended Acres: Existing Acres:

Pupils Assigned Over 50 Yrs:

10.5

0

STIPULATED TERMS & NEXT STEPS

A valid Fund Release Authorization (Form SAB 50-05) must be signed by the designated District Representative and must be received by the Office of Public School Construction prior to 11:59 p.m. within 180 calendar days of SAB approval of the Apportionment for this project. The form may be submitted electronically via OPSC Online or via email to OPSCApplicationReviewTeam@dgs.ca.gov.

The Applicant shall ensure that it is in compliance with all applicable laws, regulations and certifications it made on the program forms.

The Applicant is required to submit a signed Grant Agreement for the project prior to or concurrent with a valid Fund Release Authorization (Form SAB 50-05). Failure to submit an executed Grant Agreement and valid Form SAB 50-05 prior to the deadline shall result in the Apportionment being rescinded without further board action.

Applicant:Etiwanda ElementaryPTN:67702 - 0089Application No:57/67702-00-002County:San Bernardino

School Name: Caryn Elementary

HISTORY OF PROJECT FUNDING

<u>-</u>							State
	Fund	Proposition		Previously	Authorized		Apportionment
	Code			Authorized	This Action		This Action
State Share							
Mod/Add. Grant	001-2223	NA	\$	\$	2,934,356.00	\$	2,934,356.00
Applicant Share							
District Contribution					1,956,237.33		
Total			\$	0.00 \$	4,890,593.33	\$	2,934,356.00
Frankling Correct	OF 2022/22		=			=	

Funding Source: GF 2022/23

APPLICATION DATA			PROGRAM GRANT DATA		
Type of Project:	Eleme	ntary School	Accessibility Fire Grant	\$	82,852.00
Pupils Assigned Under 50 Yrs:	K-6:	496	Base Grant - Under 50Yr	\$	2,761,728.00
			Fire Detection	\$	89,776.00
			Total State Share (60%)		2,934,356.00
			Applicant Share (40%)		1,956,237.33
Recommended Acres:		11.4	Total Project Cost	\$	4,890,593.33
Existing Acres:		8.5			

STIPULATED TERMS & NEXT STEPS

A valid Fund Release Authorization (Form SAB 50-05) must be signed by the designated District Representative and must be received by the Office of Public School Construction prior to 11:59 p.m. within 180 calendar days of SAB approval of the Apportionment for this project. The form may be submitted electronically via OPSC Online or via email to OPSCApplicationReviewTeam@dgs.ca.gov.

The Applicant shall ensure that it is in compliance with all applicable laws, regulations and certifications it made on the program forms.

The Applicant is required to submit a signed Grant Agreement for the project prior to or concurrent with a valid Fund Release Authorization (Form SAB 50-05). Failure to submit an executed Grant Agreement and valid Form SAB 50-05 prior to the deadline result in the Apportionment being rescinded without further board action.

 Applicant:
 Davis Joint Unified
 PTN:
 72678 - 51

 Application No:
 57/72678-00-018
 County:
 Yolo

School Name: Holmes (Oliver Wendell) Junior

HISTORY	OF PRO	DJECT	FUNDING
---------	--------	--------------	---------

	Fund Code	Proposition		Previously Authorized	Authorized This Action		State Apportionment This Action
State Share							
Mod/Add. Grant	001-2223	NA	\$	\$	2,066,798.00	\$	2,066,798.00
Applicant Share							
District Contribution					1,377,865.33		
Total			\$	0.00 \$	3,444,663.33	\$	2,066,798.00
Funding Source:	GE 2022/23		=			=	

Funding Source: GF 2022/23

APPLICATION D	ATA		PROGRAM (GRANT DATA	
Type of Project:	Ī	Middle School	Accessibility Fire Grant	\$	58,985.00
Pupils Assigned Under 50 Yrs:			Base Grant - Over 50Yr	\$	1,966,183.00
	7-8:	39	Fire Detection	\$	41,630.00
	9-12	60	Total State Share (60%)		2,066,798.00
			Applicant Share (40%)		1,377,865.33
Pupils Assigned Over 50 Yrs:			Total Project Cost	\$	3,444,663.33
	7.0.	EA			

7-8: 51 **9-12** 80

Recommended Acres: 11.9 Existing Acres: 19.5

STIPULATED TERMS & NEXT STEPS

A valid Fund Release Authorization (Form SAB 50-05) must be signed by the designated District Representative and must be received by the Office of Public School Construction prior to 11:59 p.m. within 180 calendar days of SAB approval of the Apportionment for this project. The form may be submitted electronically via OPSC Online or via email to OPSCApplicationReviewTeam@dgs.ca.gov.

The Applicant shall ensure that it is in compliance with all applicable laws, regulations and certifications it made on the program forms.

The Applicant is required to submit a signed Grant Agreement for the project prior to or concurrent with a valid Fund Release Authorization (Form SAB 50-05). Failure to submit an executed Grant Agreement and valid Form SAB 50-05 prior to the deadline shall result in the Apportionment being rescinded without further board action.

Applicant:South San Francisco UnifiedPTN:69070 - 31Application No:57/69070-00-022County:San Mateo

School Name: Alta Loma Junior High

HISTORY OF PROJECT FUNDING

							State
	Fund	Proposition		Previously	Authorized		Apportionment
	Code			Authorized	This Action		This Action
State Share							
Mod/Add. Grant	001-2223	NA	\$	\$	605,022.00	\$	605,022.00
Applicant Share							
District Contribution					403,348.00		
Total			\$	0.00 \$	1,008,370.00	\$	605,022.00
Eunding Courses	CE 2022/22		=			=	

Funding Source: GF 2022/23

APPLICATION DATA			PROGRAM GRANT DATA			
Type of Project:	М	iddle School	Accessibility Fire Grant	\$	15,462.00	
Pupils Assigned Under 50 Yrs:			Base Grant - Over 50Yr	\$	515,403.00	
	7-8:	0	Fire Detection	\$	11,403.00	
			Prevailing Wage Monitoring	\$	906.00	
Pupils Assigned Over 50 Yrs:			Small Size Project	\$	61,848.00	
	7-8:	63	Total State Share (60%)		605,022.00	
			Applicant Share (40%)		403,348.00	
			Total Project Cost	\$	1,008,370.00	

Recommended Acres: 11.9 Existing Acres: 25.6

STIPULATED TERMS & NEXT STEPS

A valid Fund Release Authorization (Form SAB 50-05) must be signed by the designated District Representative and must be received by the Office of Public School Construction prior to 11:59 p.m. within 180 calendar days of SAB approval of the Apportionment for this project. The form may be submitted electronically via OPSC Online or via email to OPSCApplicationReviewTeam@dgs.ca.gov.

The Applicant shall ensure that it is in compliance with all applicable laws, regulations and certifications it made on the program forms.

The Applicant is required to submit a signed Grant Agreement for the project prior to or concurrent with a valid Fund Release Authorization (Form SAB 50-05). Failure to submit an executed Grant Agreement and valid Form SAB 50-05 prior to the deadline shall result in the Apportionment being rescinded without further board action.

Applicant:San Rafael City ElementaryPTN:65458 - 45Application No:57/65458-00-014County:Marin

School Name: James B. Davidson Middle

HISTORY OF PROJECT FUNDING

							State
	Fund	Proposition		Previously	Authorized		Apportionment
	Code			Authorized	This Action		This Action
State Share							
Mod/Add. Grant	001-2223	NA	\$	\$	2,662,127.00	\$	2,662,127.00
Applicant Share							
District Contribution					1,774,751.33		
Total			\$	0.00 \$	4,436,878.33	\$	2,662,127.00
F	OF 0000/00		=			=	

Funding Source: GF 2022/23

APPLICATION D	ATA		PROGRAM (GRANT DATA	
Type of Project:	M	iddle School	2 Stop Elevator	\$	148,757.00
Pupils Assigned Under 50 Yrs:			Accessibility Fire Grant	\$	71,666.00
	7-8:	0	Base Grant - Over 50Yr	\$	2,388,852.00
			Fire Detection	\$	52,852.00
Pupils Assigned Over 50 Yrs:			Total State Share (60%)		2,662,127.00
	7-8:	292	Applicant Share (40%)		1,774,751.33
			Total Project Cost	\$	4,436,878.33

Recommended Acres: 24.9
Existing Acres: 18.05

STIPULATED TERMS & NEXT STEPS

A valid Fund Release Authorization (Form SAB 50-05) must be signed by the designated District Representative and must be received by the Office of Public School Construction prior to 11:59 p.m. within 180 calendar days of SAB approval of the Apportionment for this project. The form may be submitted electronically via OPSC Online or via email to OPSCApplicationReviewTeam@dgs.ca.gov.

The Applicant shall ensure that it is in compliance with all applicable laws, regulations and certifications it made on the program forms.

The Applicant is required to submit a signed Grant Agreement for the project prior to or concurrent with a valid Fund Release Authorization (Form SAB 50-05). Failure to submit an executed Grant Agreement and valid Form SAB 50-05 prior to the deadline shall result in the Apportionment being rescinded without further board action.

 Applicant:
 Los Angeles Unified
 PTN:
 64733 - 5295

 Application No:
 57/64733-00-719
 County:
 Los Angeles

School Name: Columbus (Christopher) Middle

HISTORY OF PROJECT FUNDING

	Fund Code	Proposition		Previously Authorized	Authorized This Action	State Apportionment This Action
State Share						
Mod/Add. Grant	001-2223	NA	\$	\$	6,527,723.00 \$	6,527,723.00
Applicant Share						
District Contribution					4,351,815.33	
Total			\$	0.00 \$	10,879,538.33 \$	6,527,723.00
	0=000000		=			

Funding Source: GF 2022/23

APPLICATION DATA		PROGRAM (GRANT DATA	1
Type of Project:	Middle School	Accessibility Fire Grant	\$	186,159.00
Pupils Assigned Under 50 Yrs:		Base Grant - Over 50Yr	\$	6,205,290.00
7-8	: 0	Fire Detection	\$	136,274.00
Non-Severe	: 0	Total State Share (60%)		6,527,723.00
		Applicant Share (40%)		4,351,815.33
Pupils Assigned Over 50 Yrs:		Total Project Cost	\$	10,879,538.33

7-8: 692

Non-Severe: 33

Recommended Acres: 11.9 Existing Acres: 22.7

STIPULATED TERMS & NEXT STEPS

A valid Fund Release Authorization (Form SAB 50-05) must be signed by the designated District Representative and must be received by the Office of Public School Construction prior to 11:59 p.m. within 180 calendar days of SAB approval of the Apportionment for this project. The form may be submitted electronically via OPSC Online or via email to OPSCApplicationReviewTeam@dgs.ca.gov.

The Applicant shall ensure that it is in compliance with all applicable laws, regulations and certifications it made on the program forms.

The Applicant is required to submit a signed Grant Agreement for the project prior to or concurrent with a valid Fund Release Authorization (Form SAB 50-05). Failure to submit an executed Grant Agreement and valid Form SAB 50-05 prior to the deadline shall result in the Apportionment being rescinded without further board action.

 Applicant:
 San Diego Unified
 PTN:
 68338 - 1002

 Application No:
 57/68338-00-268
 County:
 San Diego

School Name: Longfellow Elementary

HISTORY	OF PROJEC	T FUNDING
---------	-----------	-----------

						State
Fund	Proposition		Previously	Authorized		Apportionment
Code			Authorized	This Action		This Action
001-2223	NA	\$	\$	1,938,964.00	\$	1,938,964.00
				1,292,642.67		
		\$	0.00 \$	3,231,606.67	\$	1,938,964.00
	Code	Code	Code	Code Authorized 001-2223 NA \$ \$	Code Authorized This Action 001-2223 NA \$ 1,938,964.00 1,292,642.67 1,292,642.67	Code Authorized This Action 001-2223 NA \$ 1,938,964.00 \$ 1,292,642.67 \$ 1,292,642.67

Funding Source: GF 2022/23

APPLICATION D	ATA		PROGRAM GRANT DATA			
Type of Project: Elementary School		2 Stop Elevator	\$	148,757.0		
Pupils Assigned Under 50 Yrs:	K-6:	0	Accessibility Fire Grant	\$	40,377.00	
			Base Grant - Over 50Yr	\$	1,345,890.00	
Pupils Assigned Over 50 Yrs: K-6:		174	Fire Detection	\$	31,494.00	
			Small Size Project	\$	53,836.00	
			Urban / Security / Impacted Site	\$	318,610.00	
Recommended Acres:		14.5	Total State Share (60%)		1,938,964.00	
Existing Acres:		5.32	Applicant Share (40%)		1,292,642.67	
			Total Project Cost	\$	3,231,606.67	

STIPULATED TERMS & NEXT STEPS

A valid Fund Release Authorization (Form SAB 50-05) must be signed by the designated District Representative and must be received by the Office of Public School Construction prior to 11:59 p.m. within 180 calendar days of SAB approval of the Apportionment for this project. The form may be submitted electronically via OPSC Online or via email to OPSCApplicationReviewTeam@dgs.ca.gov.

The Applicant shall ensure that it is in compliance with all applicable laws, regulations and certifications it made on the program forms.

The Applicant is required to submit a signed Grant Agreement for the project prior to or concurrent with a valid Fund Release Authorization (Form SAB 50-05). Failure to submit an executed Grant Agreement and valid Form SAB 50-05 prior to the deadline shall result in the Apportionment being rescinded without further board action.

School Name:

APPLICANT DATA

San Diego Unified 68338 - 1311 **Applicant:** PTN: 57/68338-00-267 San Diego **Application No:** County:

Pacific Beach Middle

HISTORY OF PROJECT FUNDING

						State
	Fund	Proposition	Previously	Authorized		Apportionment
	Code		Authorized	This Action		This Action
State Share						
Mod/Add. Grant	001-2223	NA	\$ \$	1,855,279.00	\$	1,855,279.00
Applicant Share						
District Contribution				1,236,852.67		
Total			\$ 0.00 \$	3,092,131.67	\$	1,855,279.00
Funding Source:	GF 2022/23				=	

-unding Source: GF 2022/23

APPLICATION DATA			PROGRAM GRANT DATA			
N	Middle School	2 Stop Elevator	\$	148,757.00		
		Accessibility Fire Grant	\$	46,877.00		
7-8:	0	Base Grant - Over 50Yr	\$	1,562,571.00		
		Fire Detection	\$	34,571.00		
		Small Size Project	\$	62,503.00		
7-8:	191	Total State Share (60%)		1,855,279.00		
		Applicant Share (40%)		1,236,852.67		
		Total Project Cost	\$	3,092,131.67		
	7-8:	Middle School 7-8: 0	Middle School 2 Stop Elevator Accessibility Fire Grant 7-8: 0 Base Grant - Over 50Yr Fire Detection Small Size Project 7-8: 191 Total State Share (60%) Applicant Share (40%)	Middle School 2 Stop Elevator Accessibility Fire Grant 7-8: 0 Base Grant - Over 50Yr Fire Detection Small Size Project 7-8: 191 Total State Share (60%) Applicant Share (40%)		

11.9 **Recommended Acres: Existing Acres:** 13.48

STIPULATED TERMS & NEXT STEPS

A valid Fund Release Authorization (Form SAB 50-05) must be signed by the designated District Representative and must be received by the Office of Public School Construction prior to 11:59 p.m. within 180 calendar days of SAB approval of the Apportionment for this project. The form may be submitted electronically via OPSC Online or via email to OPSCApplicationReviewTeam@dgs.ca.gov.

The Applicant shall ensure that it is in compliance with all applicable laws, regulations and certifications it made on the program forms.

The Applicant is required to submit a signed Grant Agreement for the project prior to or concurrent with a valid Fund Release Authorization (Form SAB 50-05). Failure to submit an executed Grant Agreement and valid Form SAB 50-05 prior to the deadline shall result in the Apportionment being rescinded without further board action.

Applicant:Westminster ElementaryPTN:66746 - 75Application No:57/66746-00-019County:Orange

School Name: Demille Elementary

HISTORY OF PROJECT FUNDING

-								State
	Fund	Proposition		Previously		Authorized		Apportionment
	Code			Authorized		This Action		This Action
State Share								
Mod/Add. Grant	001-2223	NA	\$	\$	5	595,086.00	\$	595,086.00
Applicant Share								
District Contribution						396,724.00		
Total			\$	0.00 \$	<u> </u>	991,810.00	\$	595,086.00
Funding Source:	CE 2022/22		=		_		=	

Funding Source: GF 2022/23

APPLICATION DATA			PROGRAM GRANT DATA			
Type of Project:	Elemer	ntary School	Accessibility Fire Grant	\$	15,524.00	
Pupils Assigned Under 50 Yrs:	K-6:	77	Base Grant - Under 50Yr	\$	517,466.00 62,096.00	
	Severe:	5	Small Size Project	\$		
			Total State Share (60%)		595,086.00	
			Applicant Share (40%)		396,724.00	
			Total Project Cost	\$	991,810.00	

Recommended Acres: 10.1 Existing Acres: 10.0

STIPULATED TERMS & NEXT STEPS

A valid Fund Release Authorization (Form SAB 50-05) must be signed by the designated District Representative and must be received by the Office of Public School Construction prior to 11:59 p.m. within 180 calendar days of SAB approval of the Apportionment for this project. The form may be submitted electronically via OPSC Online or via email to OPSCApplicationReviewTeam@dgs.ca.gov.

The Applicant shall ensure that it is in compliance with all applicable laws, regulations and certifications it made on the program forms.

The Applicant is required to submit a signed Grant Agreement for the project prior to or concurrent with a valid Fund Release Authorization (Form SAB 50-05). Failure to submit an executed Grant Agreement and valid Form SAB 50-05 prior to the deadline shall result in the Apportionment being rescinded without further board action.

 Applicant:
 Los Angeles Unified
 PTN:
 64733 - 4844, 4835

 Application No:
 57/64733-20-021
 County:
 Los Angeles

School Name: San Pedro Senior High

HISTORY OF PROJECT FUNDING

							State
	Fund	Proposition		Previously	Authorized		Apportionment
	Code			Authorized	This Action		This Action
State Share							
Mod/Add. Grant	001-2223	NA	\$	\$	2,276,575.00	\$	2,276,575.00
Applicant Share							
District Contribution					1,517,716.67		
Total			\$	0.00 \$	3,794,291.67	\$	2,276,575.00
F	OF 0000/00		=			=	

Funding Source: GF 2022/23

APPLICATION DATA		PROGRAM GRA	NT DATA	4	
Type of Project:	High School	Accessibility Fire Grant	\$	51,617.00	
Pupils Assigned Under 50 Yrs:		Base Grant - Over 50Yr	\$	1,720,580.00	
9-12	0	Fire Detection	\$	32,505.00	
Non-Severe:	0	Prevailing Wage Monitoring	\$	3,410.00	
Severe:	1	Small Size Project	\$	68,823.00	
		Urban / Security / Impacted Site	\$	399,640.00	
Pupils Assigned Over 50 Yrs:		Total State Share (60%)		2,276,575.00	
9-12	69	Applicant Share (40%)		1,517,716.67	
Non-Severe:	48	Total Project Cost	\$	3,794,291.67	

60.3

Severe:

7

Existing Acres: 22.9

Recommended Acres:

STIPULATED TERMS & NEXT STEPS

A valid Fund Release Authorization (Form SAB 50-05) must be signed by the designated District Representative and must be received by the Office of Public School Construction prior to 11:59 p.m. within 180 calendar days of SAB approval of the Apportionment for this project. The form may be submitted electronically via OPSC Online or via email to OPSCApplicationReviewTeam@dgs.ca.gov.

The Applicant shall ensure that it is in compliance with all applicable laws, regulations and certifications it made on the program forms.

The Applicant is required to submit a signed Grant Agreement for the project prior to or concurrent with a valid Fund Release Authorization (Form SAB 50-05). Failure to submit an executed Grant Agreement and valid Form SAB 50-05 prior to the deadline shall result in the Apportionment being rescinded without further board action.

64733 - 4926, 4440, **Applicant:** Los Angeles Unified PTN: 57/64733-21-035 Los Angeles **Application No:** County:

School Name: University Senior High

HISTORY OF PROJECT FUNDING

						State
	Fund	Proposition		Previously	Authorized	Apportionment
	Code			Authorized	This Action	This Action
State Share						
Mod/Add. Grant	001-2223	NA	\$	\$	14,672,117.00 \$	14,672,117.00
Applicant Share						
District Contribution					9,781,411.33	
Total			\$	0.00 \$	24,453,528.33 \$	14,672,117.00
			_			

Funding Source: GF 2022/23

APPLICATION DATA	PROGRAM GRANT DATA			
Type of Project:	High School	Accessibility Fire Grant	\$	419,545.00
Pupils Assigned Under 50 Yrs:		Base Grant - Over 50Yr	\$	13,984,837.00
9-12	84	Fire Detection	\$	245,760.00
Non-Severe:	19	Prevailing Wage Monitoring	\$	21,975.00
		Total State Share (60%)		14,672,117.00
Pupils Assigned Over 50 Yrs:		Applicant Share (40%)		9,781,411.33
9-12	1152	Total Project Cost	\$	24,453,528.33
Non-Severe:	47			

Recommended Acres: 40.7 **Existing Acres:** 25.3

STIPULATED TERMS & NEXT STEPS

A valid Fund Release Authorization (Form SAB 50-05) must be signed by the designated District Representative and must be received by the Office of Public School Construction prior to 11:59 p.m. within 180 calendar days of SAB approval of the Apportionment for this project. The form may be submitted electronically via OPSC Online or via email to OPSCApplicationReviewTeam@dgs.ca.gov.

The Applicant shall ensure that it is in compliance with all applicable laws, regulations and certifications it made on the program forms.

The Applicant is required to submit a signed Grant Agreement for the project prior to or concurrent with a valid Fund Release Authorization (Form SAB 50-05). Failure to submit an executed Grant Agreement and valid Form SAB 50-05 prior to the deadline shall result in the Apportionment being rescinded without further board action.

 Applicant:
 Grossmont Union High
 PTN:
 68130 - 233

 Application No:
 57/68130-00-034
 County:
 San Diego

School Name: Mt. Miguel High

HISTORY OF PROJECT FUNDING

							State
	Fund	Proposition		Previously	Authorized		Apportionment
	Code			Authorized	This Action		This Action
State Share							
Mod/Add. Grant	001-2223	NA	\$	\$	474,581.00	\$	474,581.00
Applicant Share							
District Contribution					316,387.33		
Total			\$	0.00 \$	790,968.33	\$	474,581.00
Funding Courses	CE 2022/22		_			=	

Funding Source: GF 2022/23

APPLICATION	DATA		PROGRAM	GRANT DATA	RANT DATA		
Type of Project:		High School	Accessibility Fire Grant	\$	12,160.00		
Pupils Assigned Under 50 Yrs:			Base Grant - Over 50Yr	\$	405,317.00		
	Severe:	2	Fire Detection	\$	8,466.00		
			Small Size Project	\$	48,638.00		
Pupils Assigned Over 50 Yrs:			Total State Share (60%)		474,581.00		
	Severe:	15	Applicant Share (40%)		316,387.33		
			Total Project Cost	\$	790,968.33		

Recommended Acres: 38.9 Existing Acres: 45.0

STIPULATED TERMS & NEXT STEPS

A valid Fund Release Authorization (Form SAB 50-05) must be signed by the designated District Representative and must be received by the Office of Public School Construction prior to 11:59 p.m. within 180 calendar days of SAB approval of the Apportionment for this project. The form may be submitted electronically via OPSC Online or via email to OPSCApplicationReviewTeam@dgs.ca.gov.

The Applicant shall ensure that it is in compliance with all applicable laws, regulations and certifications it made on the program forms.

The Applicant is required to submit a signed Grant Agreement for the project prior to or concurrent with a valid Fund Release Authorization (Form SAB 50-05). Failure to submit an executed Grant Agreement and valid Form SAB 50-05 prior to the deadline shall result in the Apportionment being rescinded without further board action.

Applicant:San Rafael City ElementaryPTN:65458 - 42Application No:57/65458-00-015County:Marin

School Name: San Pedro Elementary

HISTORY OF PROJECT FUNDING

	Fund Code	Proposition	Previously Authorized	Authorized This Action		State Apportionment This Action
State Share			7.04.101.1204	7 1000		
Mod/Add. Grant	001-2223	NA	\$ \$	1,609,978.00	\$	1,609,978.00
Applicant Share						
District Contribution				1,073,318.67		
Total			\$ 0.00 \$	2,683,296.67	\$	1,609,978.00
F	OF 0000/00				_	

Funding Source: GF 2022/23

APPLICATION D	ATA		PROGRAM (GRANT DATA			
Type of Project:	Elementary School		Accessibility Fire Grant	\$	45,796.00		
Pupils Assigned Under 50 Yrs:	K-6:	38	Base Grant - Over 50Yr	\$	1,526,534.00		
			Fire Detection	\$	37,648.00		
Pupils Assigned Over 50 Yrs:	K-6:	170	Total State Share (60%)		1,609,978.00		
			Applicant Share (40%)		1,073,318.67		
			Total Project Cost	\$	2,683,296.67		
Recommended Acres		10 1					

Recommended Acres: 10.1 Existing Acres: 6.71

STIPULATED TERMS & NEXT STEPS

A valid Fund Release Authorization (Form SAB 50-05) must be signed by the designated District Representative and must be received by the Office of Public School Construction prior to 11:59 p.m. within 180 calendar days of SAB approval of the Apportionment for this project. The form may be submitted electronically via OPSC Online or via email to OPSCApplicationReviewTeam@dgs.ca.gov.

The Applicant shall ensure that it is in compliance with all applicable laws, regulations and certifications it made on the program forms.

The Applicant is required to submit a signed Grant Agreement for the project prior to or concurrent with a valid Fund Release Authorization (Form SAB 50-05). Failure to submit an executed Grant Agreement and valid Form SAB 50-05 prior to the deadline shall result in the Apportionment being rescinded without further board action.

 Applicant:
 Ceres Unified
 PTN:
 71043 - 103

 Application No:
 57/71043-00-016
 County:
 Stanislaus

School Name: Caswell Elementary

HISTORY OF PROJECT FUNDING

							State
	Fund	Proposition		Previously	Authorized		Apportionment
	Code			Authorized	This Action		This Action
State Share							
Mod/Add. Grant	001-2223	NA	\$	\$	1,015,329.00	\$	1,015,329.00
Applicant Share							
District Contribution					676,886.00		
Total			\$	0.00 \$	1,692,215.00	\$	1,015,329.00
F	OF 0000/00		=			=	

Funding Source: GF 2022/23

APPLICATION D	ATA		PROGRAM (RANT DATA			
Type of Project:	of Project: Elementary School Ac			\$	27,731.00		
Pupils Assigned Under 50 Yrs:	K-6:	91	Base Grant - Over 50Yr	\$	924,378.00		
			Fire Detection	\$	26,245.00		
Pupils Assigned Over 50 Yrs:	K-6:	54	Small Size Project	\$	36,975.00		
			Total State Share (60%)		1,015,329.00		
			Applicant Share (40%)		676,886.00		
Recommended Acres:		10.8	Total Project Cost	\$	1,692,215.00		
Existing Acres:		10.0					

STIPULATED TERMS & NEXT STEPS

A valid Fund Release Authorization (Form SAB 50-05) must be signed by the designated District Representative and must be received by the Office of Public School Construction prior to 11:59 p.m. within 180 calendar days of SAB approval of the Apportionment for this project. The form may be submitted electronically via OPSC Online or via email to OPSCApplicationReviewTeam@dgs.ca.gov.

The Applicant shall ensure that it is in compliance with all applicable laws, regulations and certifications it made on the program forms.

The Applicant is required to submit a signed Grant Agreement for the project prior to or concurrent with a valid Fund Release Authorization (Form SAB 50-05). Failure to submit an executed Grant Agreement and valid Form SAB 50-05 prior to the deadline shall result in the Apportionment being rescinded without further board action.

 Applicant:
 Los Angeles Unified
 PTN:
 64733 - 5068

 Application No:
 57/64733-73-006
 County:
 Los Angeles

School Name: San Fernando Senior High

HISTORY	OF PROJECT	FUNDING
---------	------------	---------

5							State
	Fund	Proposition		Previously	Authorized		Apportionment
	Code			Authorized	This Action		This Action
State Share							
Mod/Add. Grant	001-2223	NA	\$	\$	1,268,719.00	\$	1,268,719.00
Applicant Share							
District Contribution					845,812.67		
Total			\$	0.00 \$	2,114,531.67	\$	1,268,719.00
Funding Source:	GE 2022/22		=			=	

Funding Source: GF 2022/23

APPLICATION D	APPLICATION DATA			GRANT DATA	NT DATA		
Type of Project:		High School	Accessibility Fire Grant	\$	35,018.00		
Pupils Assigned Under 50 Yrs:			Base Grant - Over 50Yr	\$	1,167,281.00		
	9-12	0	Fire Detection	\$	19,729.00		
			Small Size Project	\$	46,691.00		
Pupils Assigned Over 50 Yrs:			Total State Share (60%)		1,268,719.00		
	9-12	109	Applicant Share (40%)		845,812.67		
			Total Project Cost	\$	2,114,531.67		

Recommended Acres: 52.1 Existing Acres: 33.78

STIPULATED TERMS & NEXT STEPS

A valid Fund Release Authorization (Form SAB 50-05) must be signed by the designated District Representative and must be received by the Office of Public School Construction prior to 11:59 p.m. within 180 calendar days of SAB approval of the Apportionment for this project. The form may be submitted electronically via OPSC Online or via email to OPSCApplicationReviewTeam@dgs.ca.gov.

The Applicant shall ensure that it is in compliance with all applicable laws, regulations and certifications it made on the program forms.

The Applicant is required to submit a signed Grant Agreement for the project prior to or concurrent with a valid Fund Release Authorization (Form SAB 50-05). Failure to submit an executed Grant Agreement and valid Form SAB 50-05 prior to the deadline shall result in the Apportionment being rescinded without further board action.

SAB Meeting:

November 28, 2022

APPLICANT DATA

Applicant:Mountain View ElementaryPTN:64816 - 18Application No:57/64816-00-001County:Los Angeles

School Name: Baker Elementary

HISTORY OF PROJECT FUNDING

-						State
	Fund	Proposition	Previously		Authorized	Apportionment
	Code		Authorized		This Action	This Action
State Share						
Mod/Add. Grant	001-2223	NA	\$ 9	\$	3,299,451.00	\$ 3,299,451.00
Applicant Share						
District Contribution					2,199,634.00	
Total			\$ 0.00	\$ <u></u>	5,499,085.00	\$ 3,299,451.00

Funding Source: GF 2022/23

APPLICATION D	ATA		PROGRAM C	RAM GRANT DATA			
Type of Project:	Eleme	ntary School	Base Grant - Under 50Yr	\$	3,299,451.00		
Pupils Assigned Under 50 Yrs:	K-6:	535	Total State Share (60%)		3,299,451.00		
Non	-Severe:	27	Applicant Share (40%)		2,199,634.00		
			Total Project Cost	\$	5,499,085.00		

Recommended Acres: 13.4 Existing Acres: 11.0

STIPULATED TERMS & NEXT STEPS

A valid Fund Release Authorization (Form SAB 50-05) must be signed by the designated District Representative and must be received by the Office of Public School Construction prior to 11:59 p.m. within 180 calendar days of SAB approval of the Apportionment for this project. The form may be submitted electronically via OPSC Online or via email to OPSCApplicationReviewTeam@dgs.ca.gov.

The Applicant shall ensure that it is in compliance with all applicable laws, regulations and certifications it made on the program forms.

The Applicant is required to submit a signed Grant Agreement for the project prior to or concurrent with a valid Fund Release Authorization (Form SAB 50-05). Failure to submit an executed Grant Agreement and valid Form SAB 50-05 prior to the deadline shall result in the Apportionment being rescinded without further board action.

Applicant:Mountain View ElementaryPTN:64816 - 38Application No:57/64816-00-002County:Los Angeles

School Name: Payne (Willard F.) Elementary

HISTORY OF PROJECT FUNDING

	Fund Code	Proposition		Previously Authorized	Authorized This Action		State Apportionment This Action
State Share							
Mod/Add. Grant	001-2223	NA	\$	\$	3,028,436.00	\$	3,028,436.00
Applicant Share							
District Contribution					2,018,957.33		
Total			\$	0.00 \$	5,047,393.33	\$	3,028,436.00
	0= 0000/00		=			-	

Funding Source: GF 2022/23

APPLICATION D	ATA		PROGRAM (RANT DATA				
Type of Project: Elementary		ntary School	Accessibility Fire Grant	\$,			
Pupils Assigned Under 50 Yrs:	K-6:	348	Base Grant - Over 50Yr	\$	2,808,058.00			
Non	-Severe:	10	Utilities	\$	136,136.00			
	Severe:	4	Total State Share (60%)		3,028,436.00			
			Applicant Share (40%)		2,018,957.33			
Pupils Assigned Over 50 Yrs:	K-6:	88	Total Project Cost	\$	5,047,393.33			

Recommended Acres: 6.8 Existing Acres: 6.7

STIPULATED TERMS & NEXT STEPS

A valid Fund Release Authorization (Form SAB 50-05) must be signed by the designated District Representative and must be received by the Office of Public School Construction prior to 11:59 p.m. within 180 calendar days of SAB approval of the Apportionment for this project. The form may be submitted electronically via OPSC Online or via email to OPSCApplicationReviewTeam@dgs.ca.gov.

The Applicant shall ensure that it is in compliance with all applicable laws, regulations and certifications it made on the program forms.

The Applicant is required to submit a signed Grant Agreement for the project prior to or concurrent with a valid Fund Release Authorization (Form SAB 50-05). Failure to submit an executed Grant Agreement and valid Form SAB 50-05 prior to the deadline shall result in the Apportionment being rescinded without further board action.

SAB Meeting:

November 28, 2022

APPLICANT DATA

Applicant:Mountain View ElementaryPTN:64816 - 41Application No:57/64816-00-003County:Los Angeles

School Name: Parkview Elementary

HISTORY	OF PROJEC	T FUNDING
---------	-----------	-----------

<u>-</u>					State
	Fund	Proposition	Previously	Authorized	Apportionment
	Code		Authorized	This Action	This Action
State Share					
Mod/Add. Grant	001-2223	NA	\$ \$	3,689,249.00	\$ 3,689,249.00
Applicant Share					
District Contribution				2,459,499.33	
Total			\$ 0.00 \$	6,148,748.33	\$ 3,689,249.00

Funding Source: GF 2022/23

APPLICATION D	ATA		PROGRAM GRANT DATA				
Type of Project:	Eleme	ntary School	Accessibility Fire Grant	\$	107,454.00		
Pupils Assigned Under 50 Yrs:	K-6:	606	Base Grant - Under 50Yr	\$	3,581,795.00		
Non	-Severe:	13	Total State Share (60%)		3,689,249.00		
	Severe:	3	Applicant Share (40%)		2,459,499.33		
			Total Project Cost	\$	6.148.748.33		

Recommended Acres: 11.7
Existing Acres: 8.6

STIPULATED TERMS & NEXT STEPS

A valid Fund Release Authorization (Form SAB 50-05) must be signed by the designated District Representative and must be received by the Office of Public School Construction prior to 11:59 p.m. within 180 calendar days of SAB approval of the Apportionment for this project. The form may be submitted electronically via OPSC Online or via email to OPSCApplicationReviewTeam@dgs.ca.gov.

The Applicant shall ensure that it is in compliance with all applicable laws, regulations and certifications it made on the program forms.

The Applicant is required to submit a signed Grant Agreement for the project prior to or concurrent with a valid Fund Release Authorization (Form SAB 50-05). Failure to submit an executed Grant Agreement and valid Form SAB 50-05 prior to the deadline shall result in the Apportionment being rescinded without further board action.

Applicant:Mountain View ElementaryPTN:64816 - 42Application No:57/64816-00-004County:Los Angeles

School Name: Maxson Elementary

HISTORY OF PROJECT FUNDING

					State
	Fund	Proposition	Previously	Authorized	Apportionment
	Code		Authorized	This Action	This Action
State Share					
Mod/Add. Grant	001-2223	NA	\$ \$	2,671,961.00	\$ 2,671,961.00
Applicant Share					
District Contribution				1,781,307.33	
Total			\$ 0.00 \$	4,453,268.33	\$ 2,671,961.00

Funding Source: GF 2022/23

APPLICATION	DATA		PROGRAM GRANT DATA			
Type of Project:	Eleme	ntary School	Accessibility Fire Grant	\$	67,215.00	
Pupils Assigned Under 50 Yrs:	K-6:	363	Base Grant - Over 50Yr	\$	2,240,502.00	
	Severe:	8	Urban / Security / Impacted Site	\$	364,244.00	
			Total State Share (60%)		2,671,961.00	
Pupils Assigned Over 50 Yrs:	K-6:	10	Applicant Share (40%)		1,781,307.33	
			Total Project Cost	\$	4,453,268.33	

Recommended Acres: 9.8 Existing Acres: 5.51

STIPULATED TERMS & NEXT STEPS

A valid Fund Release Authorization (Form SAB 50-05) must be signed by the designated District Representative and must be received by the Office of Public School Construction prior to 11:59 p.m. within 180 calendar days of SAB approval of the Apportionment for this project. The form may be submitted electronically via OPSC Online or via email to OPSCApplicationReviewTeam@dgs.ca.gov.

The Applicant shall ensure that it is in compliance with all applicable laws, regulations and certifications it made on the program forms.

The Applicant is required to submit a signed Grant Agreement for the project prior to or concurrent with a valid Fund Release Authorization (Form SAB 50-05). Failure to submit an executed Grant Agreement and valid Form SAB 50-05 prior to the deadline shall result in the Apportionment being rescinded without further board action.

Applicant:Mountain View ElementaryPTN:64816 - 35Application No:57/64816-00-006County:Los Angeles

School Name: Twin Lakes Elementary

HISTORY	OF PROJECT	FUNDING

	Fund Code	Proposition		Previously Authorized	Authorized This Action		State Apportionment This Action
State Share	Code			Addionzod	This Action		This Addon
Mod/Add. Grant	001-2223	NA	\$	\$	2,494,742.00	\$	2,494,742.00
Applicant Share							
District Contribution					1,663,161.33		
Total			\$	0.00 \$	4,157,903.33	\$	2,494,742.00
Funding Source:	GE 2022/23		_			=	

Funding Source: GF 2022/23

APPLICATION DATA			PROGRAM GRANT DATA			
Type of Project:	Eleme	ntary School	Accessibility Fire Grant	\$	72,662.00	
Pupils Assigned Under 50 Yrs:	K-6:	435	Base Grant - Under 50Yr	\$	2,422,080.00	
			Total State Share (60%)		2,494,742.00	
			Applicant Share (40%)		1,663,161.33	
			Total Project Cost	\$	4,157,903.33	
B 1.14		0.0				

Recommended Acres: 9.8 Existing Acres: 6.4

STIPULATED TERMS & NEXT STEPS

A valid Fund Release Authorization (Form SAB 50-05) must be signed by the designated District Representative and must be received by the Office of Public School Construction prior to 11:59 p.m. within 180 calendar days of SAB approval of the Apportionment for this project. The form may be submitted electronically via OPSC Online or via email to OPSCApplicationReviewTeam@dgs.ca.gov.

The Applicant shall ensure that it is in compliance with all applicable laws, regulations and certifications it made on the program forms.

The Applicant is required to submit a signed Grant Agreement for the project prior to or concurrent with a valid Fund Release Authorization (Form SAB 50-05). Failure to submit an executed Grant Agreement and valid Form SAB 50-05 prior to the deadline shall result in the Apportionment being rescinded without further board action.

Applicant:Red Bluff Joint Union HighPTN:71639 - 9Application No:57/71639-00-004County:Tehama

School Name: Red Bluff High

HISTORY OF PROJECT FUNDING

<u>-</u>					State
	Fund	Proposition	Previously	Authorized	Apportionment
	Code		Authorized	This Action	This Action
State Share					
Mod/Add. Grant	001-2223	NA	\$ \$	12,223,944.00	\$ 12,223,944.00
Applicant Share					
District Contribution				8,149,296.00	
Total			\$ 0.00 \$	20,373,240.00	\$ 12,223,944.00
Funding Source:	GE 2022/23				

Funding Source: GF 2022/23

APPLICATION DATA		PROGRAM C	RANT DATA	ı
Type of Project:	High School	Accessibility Fire Grant	\$	1,682,517.00
Pupils Assigned Under 50 Yrs:		Base Grant - Over 50Yr	\$	10,350,898.00
9-12	202	Fire Detection	\$	185,759.00
Non-Severe:	0	Project Assistance	\$	4,770.00
Severe:	0	Total State Share (60%)		12,223,944.00
		Applicant Share (40%)		8,149,296.00
Pupils Assigned Over 50 Yrs:		Total Project Cost	\$	20,373,240.00

9-12 805 Non-Severe: 3

Severe: 5

Recommended Acres: 41.2 Existing Acres: 90.0

STIPULATED TERMS & NEXT STEPS

A valid Fund Release Authorization (Form SAB 50-05) must be signed by the designated District Representative and must be received by the Office of Public School Construction prior to 11:59 p.m. within 180 calendar days of SAB approval of the Apportionment for this project. The form may be submitted electronically via OPSC Online or via email to OPSCApplicationReviewTeam@dgs.ca.gov.

The Applicant shall ensure that it is in compliance with all applicable laws, regulations and certifications it made on the program forms.

The Applicant is required to submit a signed Grant Agreement for the project prior to or concurrent with a valid Fund Release Authorization (Form SAB 50-05). Failure to submit an executed Grant Agreement and valid Form SAB 50-05 prior to the deadline shall result in the Apportionment being rescinded without further board action.

Applicant:Atascadero UnifiedPTN:68700 - 28Application No:57/68700-00-010County:San Luis Obispo

School Name: Atascadero High

HISTORY OF PROJECT FUNDING

							State
	Fund	Proposition		Previously	Authorized		Apportionment
	Code			Authorized	This Action		This Action
State Share							
Mod/Add. Grant	001-2223	NA	\$	\$	6,985,002.00	\$	6,985,002.00
Applicant Share							
District Contribution					4,656,668.00		
Total			\$	0.00 \$	11,641,670.00	\$	6,985,002.00
Funding Source:	GE 2022/22		=			_	

Funding Source: GF 2022/23

APPLICATION DA	ATA		PROGRAM (GRANT DATA	
Type of Project:		High School	Accessibility Fire Grant	\$	199,424.00
Pupils Assigned Under 50 Yrs:			Base Grant - Over 50Yr	\$	6,647,475.00
	9-12	508	Fire Detection	\$	138,103.00
			Total State Share (60%)	<u></u>	6,985,002.00
Pupils Assigned Over 50 Yrs:			Applicant Share (40%)		4,656,668.00
	9-12	255	Total Project Cost	\$	11,641,670.00

Recommended Acres: 38.9 Existing Acres: 29.0

STIPULATED TERMS & NEXT STEPS

A valid Fund Release Authorization (Form SAB 50-05) must be signed by the designated District Representative and must be received by the Office of Public School Construction prior to 11:59 p.m. within 180 calendar days of SAB approval of the Apportionment for this project. The form may be submitted electronically via OPSC Online or via email to OPSCApplicationReviewTeam@dgs.ca.gov.

The Applicant shall ensure that it is in compliance with all applicable laws, regulations and certifications it made on the program forms.

The Applicant is required to submit a signed Grant Agreement for the project prior to or concurrent with a valid Fund Release Authorization (Form SAB 50-05). Failure to submit an executed Grant Agreement and valid Form SAB 50-05 prior to the deadline shall result in the Apportionment being rescinded without further board action.

Applicant:Moreno Valley UnifiedPTN:67124 - 178Application No:57/67124-00-012County:Riverside

School Name: Moreno Valley High

	Fund	Proposition		Previously	Authorized	State Apportionment
	Code			Authorized	This Action	This Action
State Share						
Mod/Add. Grant	001-2223	NA	\$	\$	6,502,537.00	\$ 6,502,537.00
Applicant Share						
District Contribution					4,335,024.67	
Total			\$	0.00 \$	10,837,561.67	\$ 6,502,537.00
	0= 0000/00		_ =		. ,	 , ,

Funding Source: GF 2022/23

APPLICATION DAT	TA		PROGRAM (RANT DATA	
Type of Project:		High School	Accessibility Fire Grant	\$	186,337.00
Pupils Assigned Under 50 Yrs:			Base Grant - Over 50Yr	\$	6,211,220.00
	9-12	0	Fire Detection	\$	104,980.00
			Total State Share (60%)		6,502,537.00
Pupils Assigned Over 50 Yrs:			Applicant Share (40%)		4,335,024.67
	9-12	580	Total Project Cost	\$	10,837,561.67

Recommended Acres: 55.2 Existing Acres: 52.0

STIPULATED TERMS & NEXT STEPS

A valid Fund Release Authorization (Form SAB 50-05) must be signed by the designated District Representative and must be received by the Office of Public School Construction prior to 11:59 p.m. within 180 calendar days of SAB approval of the Apportionment for this project. The form may be submitted electronically via OPSC Online or via email to OPSCApplicationReviewTeam@dgs.ca.gov.

The Applicant shall ensure that it is in compliance with all applicable laws, regulations and certifications it made on the program forms.

The Applicant is required to submit a signed Grant Agreement for the project prior to or concurrent with a valid Fund Release Authorization (Form SAB 50-05). Failure to submit an executed Grant Agreement and valid Form SAB 50-05 prior to the deadline shall result in the Apportionment being rescinded without further board action.

Applicant:Franklin-Mckinley ElementaryPTN:69450 - 120Application No:57/69450-00-014County:Santa Clara

School Name: Santee Elementary

HISTORY OF PROJECT FUNDING

							State
	Fund	Proposition		Previously	Authorized		Apportionment
	Code			Authorized	This Action		This Action
State Share							
Mod/Add. Grant	001-2223	NA	\$	\$	671,643.00	\$	671,643.00
Applicant Share							
District Contribution					447,762.00		
Total			\$	0.00 \$	1,119,405.00	\$	671,643.00
Frankling Correct	OF 0000/00		=			=	

Funding Source: GF 2022/23

APPLICATION D	ATA		PROGRAM GRANT DATA				
Type of Project:	Elemei	ntary School	Accessibility Fire Grant	\$	17,172.00		
Pupils Assigned Under 50 Yrs:	K-6:	0	Base Grant - Over 50Yr	\$	572,390.00		
			Fire Detection	\$	13,394.00		
Pupils Assigned Over 50 Yrs:	K-6:	74	Small Size Project	\$	68,687.00		
			Total State Share (60%)	·	671,643.00		
			Applicant Share (40%)		447,762.00		
Recommended Acres:		7.2	Total Project Cost	\$	1,119,405.00		
Existing Acres:		9.8					

STIPULATED TERMS & NEXT STEPS

A valid Fund Release Authorization (Form SAB 50-05) must be signed by the designated District Representative and must be received by the Office of Public School Construction prior to 11:59 p.m. within 180 calendar days of SAB approval of the Apportionment for this project. The form may be submitted electronically via OPSC Online or via email to OPSCApplicationReviewTeam@dgs.ca.gov.

The Applicant shall ensure that it is in compliance with all applicable laws, regulations and certifications it made on the program forms.

The Applicant is required to submit a signed Grant Agreement for the project prior to or concurrent with a valid Fund Release Authorization (Form SAB 50-05). Failure to submit an executed Grant Agreement and valid Form SAB 50-05 prior to the deadline shall result in the Apportionment being rescinded without further board action.

 Applicant:
 Los Angeles Unified
 PTN:
 64733 - 5489

 Application No:
 57/64733-33-022
 County:
 Los Angeles

School Name: One Hundred Thirty-Fifth Street

HISTORY OF PROJECT FUNDING

							State
	Fund	Proposition		Previously	Authorized		Apportionment
	Code			Authorized	This Action		This Action
State Share							
Mod/Add. Grant	001-2223	NA	\$	\$	2,762,683.00	\$	2,762,683.00
Applicant Share							
District Contribution					1,841,788.67		
Total			\$	0.00 \$	4,604,471.67	\$	2,762,683.00
Frankling Correct	OF 2022/22		=			=	

Funding Source: GF 2022/23

APPLICATION D	ATA		PROGRAM GRA	PROGRAM GRANT DATA				
Type of Project:	Elemer	ntary School	Accessibility Fire Grant	\$	68,082.00			
Pupils Assigned Under 50 Yrs:	K-6:	0	Base Grant - Over 50Yr	\$	2,269,403.00			
Non-Severe: 0		0	Urban / Security / Impacted Site	\$	425,198.00			
			Total State Share (60%)		2,762,683.00			
Pupils Assigned Over 50 Yrs:	K-6:	287	Applicant Share (40%)		1,841,788.67			
Non-	-Severe:	3	Total Project Cost	\$	4,604,471.67			

Recommended Acres: 12.3 Existing Acres: 6.0

STIPULATED TERMS & NEXT STEPS

A valid Fund Release Authorization (Form SAB 50-05) must be signed by the designated District Representative and must be received by the Office of Public School Construction prior to 11:59 p.m. within 180 calendar days of SAB approval of the Apportionment for this project. The form may be submitted electronically via OPSC Online or via email to OPSCApplicationReviewTeam@dgs.ca.gov.

The Applicant shall ensure that it is in compliance with all applicable laws, regulations and certifications it made on the program forms.

The Applicant is required to submit a signed Grant Agreement for the project prior to or concurrent with a valid Fund Release Authorization (Form SAB 50-05). Failure to submit an executed Grant Agreement and valid Form SAB 50-05 prior to the deadline shall result in the Apportionment being rescinded without further board action.

 Applicant:
 Fresno Unified
 PTN:
 62166 - 276

 Application No:
 57/62166-00-144
 County:
 Fresno

School Name: Slater Elementary

HISTORY OF PROJECT FUNDING

-							State
	Fund	Proposition		Previously	Authorized		Apportionment
	Code			Authorized	This Action		This Action
State Share							
Mod/Add. Grant	001-2223	NA	\$	\$	6,390,584.00	\$	6,390,584.00
Applicant Share							
District Contribution					4,260,389.33		
Total			\$	0.00 \$	10,650,973.33	\$	6,390,584.00
Funding Source:	GE 2022/22		=			=	

Funding Source: GF 2022/23

APPLICATION D	ATA		PROGRAM GRANT DATA			
Type of Project:	Eleme	ntary School	Accessibility Fire Grant	\$	180,477.00	
Pupils Assigned Under 50 Yrs:	K-6:	1025	Base Grant - Under 50Yr	\$	6,015,898.00	
Non	Non-Severe:		Fire Detection	\$	194,209.00	
			Total State Share (60%)		6,390,584.00	
			Applicant Share (40%)		4,260,389.33	
			Total Project Cost	\$	10,650,973.33	

Recommended Acres: 10.1 Existing Acres: 8.4

STIPULATED TERMS & NEXT STEPS

A valid Fund Release Authorization (Form SAB 50-05) must be signed by the designated District Representative and must be received by the Office of Public School Construction prior to 11:59 p.m. within 180 calendar days of SAB approval of the Apportionment for this project. The form may be submitted electronically via OPSC Online or via email to OPSCApplicationReviewTeam@dgs.ca.gov.

The Applicant shall ensure that it is in compliance with all applicable laws, regulations and certifications it made on the program forms.

The Applicant is required to submit a signed Grant Agreement for the project prior to or concurrent with a valid Fund Release Authorization (Form SAB 50-05). Failure to submit an executed Grant Agreement and valid Form SAB 50-05 prior to the deadline result in the Apportionment being rescinded without further board action.

 Applicant:
 Stockton Unified
 PTN:
 68676 - 209

 Application No:
 57/68676-00-041
 County:
 San Joaquin

School Name: Edison Senior High

HISTORY OF PROJECT FUNDING

							State
	Fund	Proposition		Previously	Authorized		Apportionment
	Code			Authorized	This Action		This Action
State Share							
Mod/Add. Grant	001-2223	NA	\$	\$	1,249,635.00	\$	1,249,635.00
Applicant Share							
District Contribution					833,090.00		
Total			\$	0.00 \$	2,082,725.00	\$	1,249,635.00
Funding Courses	CE 2022/22		_			_	

Funding Source: GF 2022/23

APPLICATION D	ATA		PROGRAM	GRANT DATA	
Type of Project:		High School	Accessibility Fire Grant	\$	32,127.00
Pupils Assigned Under 50 Yrs:			Base Grant - Over 50Yr	\$	1,070,900.00
	9-12	0	Fire Detection	\$	18,100.00
			Small Size Project	\$	128,508.00
Pupils Assigned Over 50 Yrs:			Total State Share (60%)		1,249,635.00
	9-12	100	Applicant Share (40%)		833,090.00
			Total Project Cost	\$	2,082,725.00

Recommended Acres: 63.4 Existing Acres: 41.18

STIPULATED TERMS & NEXT STEPS

A valid Fund Release Authorization (Form SAB 50-05) must be signed by the designated District Representative and must be received by the Office of Public School Construction prior to 11:59 p.m. within 180 calendar days of SAB approval of the Apportionment for this project. The form may be submitted electronically via OPSC Online or via email to OPSCApplicationReviewTeam@dgs.ca.gov.

The Applicant shall ensure that it is in compliance with all applicable laws, regulations and certifications it made on the program forms.

The Applicant is required to submit a signed Grant Agreement for the project prior to or concurrent with a valid Fund Release Authorization (Form SAB 50-05). Failure to submit an executed Grant Agreement and valid Form SAB 50-05 prior to the deadline shall result in the Apportionment being rescinded without further board action.

Applicant:Temecula Valley UnifiedPTN:75192 - 175Application No:57/75192-00-017County:Riverside

School Name: Vail Ranch Middle

HISTORY OF PROJECT FUNDING

5					State
	Fund	Proposition	Previously	Authorized	Apportionment
	Code		Authorized	This Action	This Action
State Share					
Mod/Add. Grant	001-2223	NA	\$ \$	5,703,559.00	\$ 5,703,559.00
Applicant Share					
District Contribution				3,802,372.67	
Total			\$ 0.00 \$	9,505,931.67	\$ 5,703,559.00
Funding Courses	GE 2022/22				

Funding Source: GF 2022/23

APPLICATION DATA		PROGRAM (RANT DATA	
Type of Project:	Middle School	Accessibility Fire Grant	\$	161,332.00
Pupils Assigned Under 50 Yrs:		Base Grant - Under 50Yr	\$	5,377,743.00
7-8:	860	Fire Detection	\$	164,484.00
Non-Severe:	: 13	Total State Share (60%)		5,703,559.00
Severe:	9	Applicant Share (40%)		3,802,372.67
		Total Project Cost	\$	9,505,931.67

Recommended Acres: 21.9
Existing Acres: 20.0

STIPULATED TERMS & NEXT STEPS

A valid Fund Release Authorization (Form SAB 50-05) must be signed by the designated District Representative and must be received by the Office of Public School Construction prior to 11:59 p.m. within 180 calendar days of SAB approval of the Apportionment for this project. The form may be submitted electronically via OPSC Online or via email to OPSCApplicationReviewTeam@dgs.ca.gov.

The Applicant shall ensure that it is in compliance with all applicable laws, regulations and certifications it made on the program forms.

The Applicant is required to submit a signed Grant Agreement for the project prior to or concurrent with a valid Fund Release Authorization (Form SAB 50-05). Failure to submit an executed Grant Agreement and valid Form SAB 50-05 prior to the deadline shall result in the Apportionment being rescinded without further board action.

 Applicant:
 Los Angeles Unified
 PTN:
 64733 - 5209

 Application No:
 57/64733-00-722
 County:
 Los Angeles

School Name: Edison (Thomas A.) Junior High

HISTORY	OF	PROJE	CT Fl	JNDING
---------	----	-------	-------	--------

-						State
	Fund	Proposition		Previously	Authorized	Apportionment
	Code			Authorized	This Action	This Action
State Share						
Mod/Add. Grant	001-2223	NA	\$	\$	8,562,406.00 \$	8,562,406.00
Applicant Share						
District Contribution					5,708,270.67	
Total			\$	0.00 \$	14,270,676.67 \$	8,562,406.00
F 0	OF 0000/00		=			

Funding Source: GF 2022/23

APPLICATION DATA		PROGRAM GRA	NT DATA	4
Type of Project:	Middle School	Accessibility Fire Grant	\$	215,823.00
Pupils Assigned Under 50 Yrs:		Base Grant - Over 50Yr	\$	7,194,108.00
7-8:	546	Urban / Security / Impacted Site	\$	1,152,475.00
Non-Severe:	29	Total State Share (60%)		8,562,406.00
Severe:	6	Applicant Share (40%)		5,708,270.67

Total Project Cost

Pupils Assigned Over 50 Yrs:

7-8: 389

Non-Severe: 18

Severe: 2

Recommended Acres: 20.9 Existing Acres: 11.9

STIPULATED TERMS & NEXT STEPS

A valid Fund Release Authorization (Form SAB 50-05) must be signed by the designated District Representative and must be received by the Office of Public School Construction prior to 11:59 p.m. within 180 calendar days of SAB approval of the Apportionment for this project. The form may be submitted electronically via OPSC Online or via email to OPSCApplicationReviewTeam@dgs.ca.gov.

The Applicant shall ensure that it is in compliance with all applicable laws, regulations and certifications it made on the program forms.

The Applicant is required to submit a signed Grant Agreement for the project prior to or concurrent with a valid Fund Release Authorization (Form SAB 50-05). Failure to submit an executed Grant Agreement and valid Form SAB 50-05 prior to the deadline result in the Apportionment being rescinded without further board action.

The Applicant is responsible for ensuring that the project is compliant with Prevailing Wage Monitoring and/or Labor Compliance Program requirements at the time construction contracts are executed and/or construction commenced.

14,270,676.67

Applicant:Atascadero UnifiedPTN:68700 - 44

Application No:57/68700-00-011County:San Luis Obispo

School Name: Fine Arts Academy

HISTORY OF PROJECT FUNDING

	Fund Code	Proposition		Previously Authorized	Authorized This Action	State Apportionment This Action
State Share						
Mod/Add. Grant	001-2223	NA	\$	\$	1,216,028.00	\$ 1,216,028.00
Applicant Share						
District Contribution					810,685.33	
Total			\$	0.00 \$	2,026,713.33	\$ 1,216,028.00
			=			

Funding Source: GF 2022/23

Existing Acres:

APPLICATION DATA			PROGRAM GRANT DATA			
Type of Project:	M	liddle School	Accessibility Fire Grant	\$	28,256.00	
Pupils Assigned Under 50 Yrs:	K-6:	137	Base Grant - Over 50Yr	\$	941,861.00	
	7-8:	8	Fire Detection	\$	29,322.00	
			Small Size Project	\$	37,674.00	
Pupils Assigned Over 50 Yrs:	K-6:	16	Urban / Security / Impacted Site	\$	178,915.00	
	7-8:	1	Total State Share (60%)		1,216,028.00	
			Applicant Share (40%)		810,685.33	
			Total Project Cost	\$	2,026,713.33	
Recommended Acres:		10.3				

STIPULATED TERMS & NEXT STEPS

A valid Fund Release Authorization (Form SAB 50-05) must be signed by the designated District Representative and must be received by the Office of Public School Construction prior to 11:59 p.m. within 180 calendar days of SAB approval of the Apportionment for this project. The form may be submitted electronically via OPSC Online or via email to OPSCApplicationReviewTeam@dgs.ca.gov.

5.17

The Applicant shall ensure that it is in compliance with all applicable laws, regulations and certifications it made on the program forms.

The Applicant is required to submit a signed Grant Agreement for the project prior to or concurrent with a valid Fund Release Authorization (Form SAB 50-05). Failure to submit an executed Grant Agreement and valid Form SAB 50-05 prior to the deadline shall result in the Apportionment being rescinded without further board action.

 Applicant:
 Los Angeles Unified
 PTN:
 64733 - 5537

 Application No:
 57/64733-68-009
 County:
 Los Angeles

School Name: Jordan (David Starr) Senior High

							State
	Fund	Proposition		Previously	Authorized		Apportionment
	Code			Authorized	This Action		This Action
State Share							
Mod/Add. Grant	001-2223	NA	\$	\$	4,148,170.00	\$	4,148,170.00
Applicant Share							
District Contribution					2,765,446.67		
Total			\$	0.00 \$	6,913,616.67	\$	4,148,170.00
Funding Source:	GF 2022/23		_			=	

Funding Source: GF 2022/23

APPLICATION DA	TA		PROGRAM (RANT DATA	
Type of Project:		High School	Accessibility Fire Grant	\$	118,870.00
Pupils Assigned Under 50 Yrs:			Base Grant - Over 50Yr	\$	3,962,330.00
	9-12	0	Fire Detection	\$	66,970.00
			Total State Share (60%)		4,148,170.00
Pupils Assigned Over 50 Yrs:			Applicant Share (40%)		2,765,446.67
	9-12	370	Total Project Cost	\$	6,913,616.67

Recommended Acres: 33.0 Existing Acres: 21.1

STIPULATED TERMS & NEXT STEPS

A valid Fund Release Authorization (Form SAB 50-05) must be signed by the designated District Representative and must be received by the Office of Public School Construction prior to 11:59 p.m. within 180 calendar days of SAB approval of the Apportionment for this project. The form may be submitted electronically via OPSC Online or via email to OPSCApplicationReviewTeam@dgs.ca.gov.

The Applicant shall ensure that it is in compliance with all applicable laws, regulations and certifications it made on the program forms.

The Applicant is required to submit a signed Grant Agreement for the project prior to or concurrent with a valid Fund Release Authorization (Form SAB 50-05). Failure to submit an executed Grant Agreement and valid Form SAB 50-05 prior to the deadline result in the Apportionment being rescinded without further board action.

 Applicant:
 Visalia Unified
 PTN:
 72256 - 114

 Application No:
 57/72256-00-030
 County:
 Tulare

School Name: Redwood High

HISTORY	OF PROJ	ECT FU	INDING
---------	---------	--------	--------

							State
	Fund	Proposition		Previously	Authorized	1	Apportionment
	Code			Authorized	This Action		This Action
State Share							
Mod/Add. Grant	001-2223	NA	\$	\$	1,754,417.00	\$	1,754,417.00
Applicant Share							
District Contribution					1,169,611.33		
Total			\$ _	0.00 \$	2,924,028.33	\$	1,754,417.00
Funding Courses	GE 2022/22		=				

Funding Source: GF 2022/23

APPLICATION DA	TA		PROGRAM (GRANT DATA	
Type of Project:		High School	Accessibility Fire Grant	\$	49,961.00
Pupils Assigned Under 50 Yrs:			Base Grant - Under 50Yr	\$	1,665,360.00
	9-12	216	Fire Detection	\$	39,096.00
			Total State Share (60%)		1,754,417.00
			Applicant Share (40%)		1,169,611.33
			Total Project Cost	\$	2,924,028.33

Recommended Acres: 55.3 Existing Acres: 44.62

STIPULATED TERMS & NEXT STEPS

A valid Fund Release Authorization (Form SAB 50-05) must be signed by the designated District Representative and must be received by the Office of Public School Construction prior to 11:59 p.m. within 180 calendar days of SAB approval of the Apportionment for this project. The form may be submitted electronically via OPSC Online or via email to OPSCApplicationReviewTeam@dgs.ca.gov.

The Applicant shall ensure that it is in compliance with all applicable laws, regulations and certifications it made on the program forms.

The Applicant is required to submit a signed Grant Agreement for the project prior to or concurrent with a valid Fund Release Authorization (Form SAB 50-05). Failure to submit an executed Grant Agreement and valid Form SAB 50-05 prior to the deadline shall result in the Apportionment being rescinded without further board action.

THE REEF-SUNSET UNIFIED SCHOOL DISTRICT/KINGS COUNTY,

PROJECT #57/73932-00-011, CONSENT ITEM

HAS BEEN WITHDRAWN

FROM THIS AGENDA

 Applicant:
 Culver City Unified
 PTN:
 64444 - 35

 Application No:
 57/64444-00-016
 County:
 Los Angeles

School Name: El Marino Elementary

HISTORY OF PROJECT FUNDING

							State
	Fund	Proposition		Previously	Authorized		Apportionment
	Code			Authorized	This Action		This Action
State Share							
Mod/Add. Grant	001-2223	NA	\$	\$	918,671.00	\$	918,671.00
Applicant Share							
District Contribution					612,447.33		
Total			\$ _	0.00 \$	1,531,118.33	\$	918,671.00
Frankling Correct	CE 2022/22		=			: =	

Funding Source: GF 2022/23

APPLICATION DATA			PROGRAM GRANT DATA			
Type of Project:	Elementary School Accessibility Fire Grant		Elementary School		\$	20,401.00
Pupils Assigned Under 50 Yrs:	K-6:	11	Base Grant - Over 50Yr	\$	680,048.00	
			Small Size Project	\$	81,606.00	
Pupils Assigned Over 50 Yrs:	K-6:	80	Urban / Security / Impacted Site	\$	136,616.00	
			Total State Share (60%)		918,671.00	
			Applicant Share (40%)		612,447.33	
Recommended Acres:		12.7	Total Project Cost	\$	1,531,118.33	
Existing Acres:		6.5				

STIPULATED TERMS & NEXT STEPS

A valid Fund Release Authorization (Form SAB 50-05) must be signed by the designated District Representative and must be received by the Office of Public School Construction prior to 11:59 p.m. within 180 calendar days of SAB approval of the Apportionment for this project. The form may be submitted electronically via OPSC Online or via email to OPSCApplicationReviewTeam@dgs.ca.gov.

The Applicant shall ensure that it is in compliance with all applicable laws, regulations, and certifications it made on the program forms.

The Applicant is required to submit a signed Grant Agreement for the project prior to or concurrent with a valid Fund Release Authorization (Form SAB 50-05). Failure to submit an executed Grant Agreement and valid Form SAB 50-05 prior to the deadline result in the Apportionment being rescinded without further board action.

Applicant:Fountain Valley ElementaryPTN:66498 - 24Application No:57/66498-00-016County:Orange

School Name: Courreges (Roch) Elementary

HISTORY OF PROJECT FUNDING

						State
	Fund	Proposition		Previously	Authorized	Apportionment
	Code			Authorized	This Action	This Action
State Share						
Mod/Add. Grant	001-2223	NA	\$	\$	374,682.00	\$ 374,682.00
Applicant Share						
District Contribution					249,788.00	
Total			\$	0.00 \$	624,470.00	\$ 374,682.00
			=			

Funding Source: GF 2022/23

APPLICATION DATA			PROGRAM GRANT DATA			
Type of Project:	Elemer	ntary School	Accessibility Fire Grant	\$	9,774.00	
Pupils Assigned Under 50 Yrs:	K-6:	18	Base Grant - Under 50Yr	\$	325,811.00	
Non	Non-Severe: 19		Small Size Project	\$	39,097.00	
			Total State Share (60%)		374,682.00	
			Applicant Share (40%)		249,788.00	
			Total Project Cost	\$	624,470.00	

Recommended Acres: 11.4 Existing Acres: 11.5

STIPULATED TERMS & NEXT STEPS

A valid Fund Release Authorization (Form SAB 50-05) must be signed by the designated District Representative and must be received by the Office of Public School Construction prior to 11:59 p.m. within 180 calendar days of SAB approval of the Apportionment for this project. The form may be submitted electronically via OPSC Online or via email to OPSCApplicationReviewTeam@dgs.ca.gov.

The Applicant shall ensure that it is in compliance with all applicable laws, regulations and certifications it made on the program forms.

The Applicant is required to submit a signed Grant Agreement for the project prior to or concurrent with a valid Fund Release Authorization (Form SAB 50-05). Failure to submit an executed Grant Agreement and valid Form SAB 50-05 prior to the deadline shall result in the Apportionment being rescinded without further board action.

Applicant:Fountain Valley ElementaryPTN:66498 - 29Application No:57/66498-00-017County:Orange

School Name: Fulton (Harry C.) Middle

HISTORY OF PROJECT FUNDING

						State
	Fund	Proposition	Previously	Authorized		Apportionment
	Code		Authorized	This Action		This Action
State Share						
Mod/Add. Grant	001-2223	NA	\$ \$	2,109,712.00	\$	2,109,712.00
Applicant Share						
District Contribution				1,406,474.67		
Total			\$ 0.00 \$	3,516,186.67	\$	2,109,712.00
Funding Courses	GE 2022/22				_	

Funding Source: GF 2022/23

APPLICATION DATA		PROGRAM (RANT DATA	
Type of Project:	Middle School	Accessibility Fire Grant	\$	57,876.00
Pupils Assigned Under 50 Yrs:		Base Grant - Over 50Yr	\$	1,929,207.00
7-8:	: 0	Fire Detection	\$	41,818.00
Non-Severe	: 1	Small Size Project	\$	77,168.00
Severe:	: 0	Utilities	\$	3,643.00
		Total State Share (60%)		2,109,712.00
Pupils Assigned Over 50 Yrs:		Applicant Share (40%)		1,406,474.67
7-8:	: 174	Total Project Cost	\$	3,516,186.67

Non-Severe: 15

Severe: 10

Recommended Acres: 20.9 Existing Acres: 13.4

STIPULATED TERMS & NEXT STEPS

A valid Fund Release Authorization (Form SAB 50-05) must be signed by the designated District Representative and must be received by the Office of Public School Construction prior to 11:59 p.m. within 180 calendar days of SAB approval of the Apportionment for this project. The form may be submitted electronically via OPSC Online or via email to OPSCApplicationReviewTeam@dgs.ca.gov.

The Applicant shall ensure that it is in compliance with all applicable laws, regulations and certifications it made on the program forms.

The Applicant is required to submit a signed Grant Agreement for the project prior to or concurrent with a valid Fund Release Authorization (Form SAB 50-05). Failure to submit an executed Grant Agreement and valid Form SAB 50-05 prior to the deadline shall result in the Apportionment being rescinded without further board action.

Applicant:Santa Paula UnifiedPTN:76828 - 6, 16Application No:57/76828-00-003County:Ventura

School Name: Isbell Middle

HISTORY	OF PROJ	ECT F	UNDING
---------	---------	-------	--------

-					State
	Fund	Proposition	Previously	Authorized	Apportionment
	Code		Authorized	This Action	This Action
State Share					
Mod/Add. Grant	001-2223	NA	\$ \$	3,454,851.00 \$	3,454,851.00
Applicant Share					
District Contribution				2,303,234.00	
Total			\$ 0.00 \$	5,758,085.00 \$	3,454,851.00

Funding Source: GF 2022/23

APPLICATION DATA		PROGRAM (GRANT DATA	
Type of Project:	Middle School	Accessibility Fire Grant	\$	98,316.00
Pupils Assigned Under 50 Yrs:		Base Grant - Over 50Yr	\$	3,277,194.00
7-8:	98	Fire Detection	\$	79,341.00
Non-Severe:	24	Total State Share (60%)		3,454,851.00
Severe:	6	Applicant Share (40%)		2,303,234.00
		Total Project Cost	\$	5,758,085.00

Pupils Assigned Over 50 Yrs:

7-8: 251

Non-Severe: 11

Severe: 3

Recommended Acres: 19.9 Existing Acres: 12.77

STIPULATED TERMS & NEXT STEPS

A valid Fund Release Authorization (Form SAB 50-05) must be signed by the designated District Representative and must be received by the Office of Public School Construction prior to 11:59 p.m. within 180 calendar days of SAB approval of the Apportionment for this project. The form may be submitted electronically via OPSC Online or via email to OPSCApplicationReviewTeam@dgs.ca.gov.

The Applicant shall ensure that it is in compliance with all applicable laws, regulations and certifications it made on the program forms.

The Applicant is required to submit a signed Grant Agreement for the project prior to or concurrent with a valid Fund Release Authorization (Form SAB 50-05). Failure to submit an executed Grant Agreement and valid Form SAB 50-05 prior to the deadline shall result in the Apportionment being rescinded without further board action.

School Name:

Sonora Elementary

APPLICANT DATA

Applicant:Sonora ElementaryPTN:72371 - 13Application No:57/72371-00-006County:Tuolumne

HISTORY OF PROJECT FUNDING

							State
	Fund	Proposition		Previously	Authorized		Apportionment
	Code			Authorized	This Action		This Action
State Share							
Mod/Add. Grant	001-2223	NA	\$	\$	2,284,516.00	\$	2,284,516.00
Applicant Share							
District Contribution					1,523,010.67		
Total			\$	0.00 \$	3,807,526.67	\$	2,284,516.00
Funding Source:	GE 2022/23		=			=	

Funding Source: GF 2022/23

APPLICATION D	ATA		PROGRAM GRANT DATA			
Type of Project:	Eleme	ntary School	Accessibility Fire Grant	\$	61,304.0	
Pupils Assigned Under 50 Yrs:	K-6:	367	Base Grant - Under 50Yr	\$	2,043,456.0	
			Fire Detection	\$	66,427.0	
			Geographic Location	\$	108,559.0	
			Project Assistance	\$	4,770.0	
Recommended Acres:		16.9	Total State Share (60%)		2,284,516.00	
Existing Acres:		13.0	Applicant Share (40%)		1,523,010.67	
			Total Project Cost	\$	3,807,526.6	

STIPULATED TERMS & NEXT STEPS

A valid Fund Release Authorization (Form SAB 50-05) must be signed by the designated District Representative and must be received by the Office of Public School Construction prior to 11:59 p.m. within 180 calendar days of SAB approval of the Apportionment for this project. The form may be submitted electronically via OPSC Online or via email to OPSCApplicationReviewTeam@dgs.ca.gov.

The Applicant shall ensure that it is in compliance with all applicable laws, regulations and certifications it made on the program forms.

The Applicant is required to submit a signed Grant Agreement for the project prior to or concurrent with a valid Fund Release Authorization (Form SAB 50-05). Failure to submit an executed Grant Agreement and valid Form SAB 50-05 prior to the deadline shall result in the Apportionment being rescinded without further board action.

 Applicant:
 Novato Unified
 PTN:
 65417 - 129

 Application No:
 57/65417-00-022
 County:
 Marin

School Name: San Jose Middle

HISTORY OF PROJECT FUNDING

	State Apportionment This Action
\$	1,348,065.00
)	
) \$	1,348,065.00
_	<u>0</u>

Funding Source: GF 2022/23

APPLICATION DA	ATA		PROGRAM (GRANT DATA	
Type of Project:	M	iddle School	Accessibility Fire Grant	\$	37,796.00
Pupils Assigned Under 50 Yrs:			Base Grant - Over 50Yr	\$	1,259,874.00
	7-8:	0	Small Size Project	\$	50,395.00
			Total State Share (60%)		1,348,065.00
Pupils Assigned Over 50 Yrs:			Applicant Share (40%)		898,710.00
	7-8:	154	Total Project Cost	\$	2,246,775.00

Recommended Acres: 11.9
Existing Acres: 17.6

STIPULATED TERMS & NEXT STEPS

A valid Fund Release Authorization (Form SAB 50-05) must be signed by the designated District Representative and must be received by the Office of Public School Construction prior to 11:59 p.m. within 180 calendar days of SAB approval of the Apportionment for this project. The form may be submitted electronically via OPSC Online or via email to OPSCApplicationReviewTeam@dgs.ca.gov.

The Applicant shall ensure that it is in compliance with all applicable laws, regulations and certifications it made on the program forms.

The Applicant is required to submit a signed Grant Agreement for the project prior to or concurrent with a valid Fund Release Authorization (Form SAB 50-05). Failure to submit an executed Grant Agreement and valid Form SAB 50-05 prior to the deadline shall result in the Apportionment being rescinded without further board action.

Applicant:Soquel Union ElementaryPTN:69849 - 24Application No:57/69849-00-010County:Santa Cruz

School Name: New Brighton Middle

HISTORY (OF PROJEC	CT FUNDING
-----------	-----------	------------

							State
	Fund	Proposition		Previously	Authorized		Apportionment
	Code			Authorized	This Action		This Action
State Share							
Mod/Add. Grant	001-2223	NA	\$	\$	2,853,532.00	\$	2,853,532.00
Applicant Share							
District Contribution					1,902,354.67		
Total			\$	0.00 \$	4,755,886.67	\$	2,853,532.00
Funding Source:	GE 2022/22		=			_	

Funding Source: GF 2022/23

APPLICATION DATA		PROGRAM (RANT DATA	
Type of Project:	Middle School	Accessibility Fire Grant	\$	81,228.00
Pupils Assigned Under 50 Yrs:		Base Grant - Over 50Yr	\$	2,707,610.00
7-8:	0	Fire Detection	\$	59,924.00
Non-Severe:	2	Project Assistance	\$	4,770.00
		Total State Share (60%)		2,853,532.00
Pupils Assigned Over 50 Yrs:		Applicant Share (40%)		1,902,354.67
7-8:	320	Total Project Cost	\$	4,755,886.67

Non-Severe: 4

Recommended Acres: 11.9 Existing Acres: 10.5

STIPULATED TERMS & NEXT STEPS

A valid Fund Release Authorization (Form SAB 50-05) must be signed by the designated District Representative and must be received by the Office of Public School Construction prior to 11:59 p.m. within 180 calendar days of SAB approval of the Apportionment for this project. The form may be submitted electronically via OPSC Online or via email to OPSCApplicationReviewTeam@dgs.ca.gov.

The Applicant shall ensure that it is in compliance with all applicable laws, regulations and certifications it made on the program forms.

The Applicant is required to submit a signed Grant Agreement for the project prior to or concurrent with a valid Fund Release Authorization (Form SAB 50-05). Failure to submit an executed Grant Agreement and valid Form SAB 50-05 prior to the deadline shall result in the Apportionment being rescinded without further board action.

 Applicant:
 Glendale Unified
 PTN:
 64568 - 105

 Application No:
 57/64568-00-048
 County:
 Los Angeles

School Name: Crescenta Valley Senior High

HISTORY	OF PROJEC	T FUNDING
---------	-----------	-----------

						State
Fund	Proposition		Previously	Authorized		Apportionment
Code			Authorized	This Action		This Action
001-2223	NA	\$	\$	5,031,109.00	\$	5,031,109.00
				3,354,072.67		
		\$	0.00 \$	8,385,181.67	\$	5,031,109.00
	Code	Code	Code	Code Authorized 001-2223 NA \$ \$	Code Authorized This Action 001-2223 NA \$ 5,031,109.00 3,354,072.67 3,354,072.67	Code Authorized This Action 001-2223 NA \$ 5,031,109.00 \$ 3,354,072.67 \$ 3,354,072.67

Funding Source: GF 2022/23

APPLICATION DATA	PROGRAM GRANT DATA			
Type of Project:	High School	Accessibility Fire Grant	\$	115,633.00
Pupils Assigned Under 50 Yrs:		Base Grant - Over 50Yr	\$	3,854,435.00
9-12	1	Fire Detection	\$	76,358.00
Non-Severe:	0	Urban / Security / Impacted Site	\$	984,683.00
Severe:	0	Total State Share (60%)		5,031,109.00
		Applicant Share (40%)		3,354,072.67
Pupils Assigned Over 50 Yrs:		Total Project Cost	\$	8,385,181.67

9-12 47 **Non-Severe:** 137

Severe: 44

Recommended Acres: 63.4 Existing Acres: 17.96

STIPULATED TERMS & NEXT STEPS

A valid Fund Release Authorization (Form SAB 50-05) must be signed by the designated District Representative and must be received by the Office of Public School Construction prior to 11:59 p.m. within 180 calendar days of SAB approval of the Apportionment for this project. The form may be submitted electronically via OPSC Online or via email to OPSCApplicationReviewTeam@dgs.ca.gov.

The Applicant shall ensure that it is in compliance with all applicable laws, regulations and certifications it made on the program forms.

The Applicant is required to submit a signed Grant Agreement for the project prior to or concurrent with a valid Fund Release Authorization (Form SAB 50-05). Failure to submit an executed Grant Agreement and valid Form SAB 50-05 prior to the deadline shall result in the Apportionment being rescinded without further board action.

 Applicant:
 Pope Valley Union
 PTN:
 66282 - 1

 Application No:
 57/66282-00-001
 County:
 Napa

School Name: Pope Valley Elementary

HISTORY OF PROJECT FUNDING

							State
	Fund	Proposition		Previously	Authorized		Apportionment
	Code			Authorized	This Action		This Action
State Share							
Mod/Add. Grant	001-2223	NA	\$	\$	408,537.00	\$	408,537.00
Applicant Share							
District Contribution					272,358.00		
Total			\$	0.00 \$	680,895.00	\$	408,537.00
Funding Courses	OF 2022/22		=			=	

Funding Source: GF 2022/23

Existing Acres:

APPLICATION DATA			PROGRAM GRANT DATA			
Type of Project:	Elemer	ntary School	Accessibility Fire Grant	\$	10,252.00	
Pupils Assigned Under 50 Yrs:	K-6:	37	Base Grant - Under 50Yr	\$	341,731.00	
	7-8:	17	Fire Detection	\$	10,776.00	
Non	-Severe:	3 Pro	Project Assistance	\$	4,770.00	
			Small Size Project	\$	41,008.00	
			Total State Share (60%)		408,537.00	
			Applicant Share (40%)		272,358.00	
Recommended Acres:		3.8	Total Project Cost	\$	680,895.00	

STIPULATED TERMS & NEXT STEPS

A valid Fund Release Authorization (Form SAB 50-05) must be signed by the designated District Representative and must be received by the Office of Public School Construction prior to 11:59 p.m. within 180 calendar days of SAB approval of the Apportionment for this project. The form may be submitted electronically via OPSC Online or via email to OPSCApplicationReviewTeam@dgs.ca.gov.

5.83

The Applicant shall ensure that it is in compliance with all applicable laws, regulations and certifications it made on the program forms.

The Applicant is required to submit a signed Grant Agreement for the project prior to or concurrent with a valid Fund Release Authorization (Form SAB 50-05). Failure to submit an executed Grant Agreement and valid Form SAB 50-05 prior to the deadline shall result in the Apportionment being rescinded without further board action.

Applicant:Fairfield-Suisun UnifiedPTN:70540 - 116Application No:57/70540-00-023County:Solano

School Name: Suisun Valley Elementary

HISTORY OF PROJECT FUNDING

	Fund Code	Proposition		Previously Authorized	Authorized This Action		State Apportionment This Action
State Share							
Mod/Add. Grant	001-2223	NA	\$	\$	2,349,591.00	\$	2,349,591.00
Applicant Share							
District Contribution					1,566,394.00	1	
Total			\$	0.00 \$	3,915,985.00	\$	2,349,591.00
	0 = 0000/00		=			: =	

Funding Source: GF 2022/23

APPLICATION DATA			PROGRAM GRANT DATA			
Type of Project:	Eleme	ntary School	Accessibility Fire Grant	\$	66,695.00	
Pupils Assigned Under 50 Yrs:	K-6:	152	Base Grant - Over 50Yr	\$	2,223,166.00	
			Fire Detection	\$	59,730.00	
Pupils Assigned Over 50 Yrs:	K-6:	178	Total State Share (60%)		2,349,591.00	
			Applicant Share (40%)		1,566,394.00	
			Total Project Cost	\$	3,915,985.00	
Recommended Acres		13.9				

Recommended Acres: 13.9
Existing Acres: 11.59

STIPULATED TERMS & NEXT STEPS

A valid Fund Release Authorization (Form SAB 50-05) must be signed by the designated District Representative and must be received by the Office of Public School Construction prior to 11:59 p.m. within 180 calendar days of SAB approval of the Apportionment for this project. The form may be submitted electronically via OPSC Online or via email to OPSCApplicationReviewTeam@dgs.ca.gov.

The Applicant shall ensure that it is in compliance with all applicable laws, regulations and certifications it made on the program forms.

The Applicant is required to submit a signed Grant Agreement for the project prior to or concurrent with a valid Fund Release Authorization (Form SAB 50-05). Failure to submit an executed Grant Agreement and valid Form SAB 50-05 prior to the deadline shall result in the Apportionment being rescinded without further board action.

 Applicant:
 Azusa Unified
 PTN:
 64279 - 72

 Application No:
 57/64279-00-023
 County:
 Los Angeles

School Name: Lee (Charles H.) Elementary

HISTORY OF P	ROJECT FL	JNDING

							State
	Fund	Proposition		Previously	Authorized		Apportionment
	Code			Authorized	This Action		This Action
State Share							
Mod/Add. Grant	001-2223	NA	\$	\$	2,334,508.00	\$	2,334,508.00
Applicant Share							
District Contribution					1,556,338.67		
Total			\$	0.00 \$	3,890,846.67	\$	2,334,508.00
Funding Source:	GE 2022/23		=			=	

Funding Source: GF 2022/23

APPLICATION DATA			PROGRAM GRANT DATA			
Type of Project:	Eleme	ntary School	Accessibility Fire Grant	\$	65,934.00	
Pupils Assigned Under 50 Yrs:	K-6:	367	Base Grant - Under 50Yr	\$	2,197,805.00	
Non-	-Severe:	13	Fire Detection	\$	70,769.00	
			Total State Share (60%)		2,334,508.00	
			Applicant Share (40%)		1,556,338.67	
			Total Project Cost	\$	3,890,846.67	

Recommended Acres: 6.1 Existing Acres: 8.5

STIPULATED TERMS & NEXT STEPS

A valid Fund Release Authorization (Form SAB 50-05) must be signed by the designated District Representative and must be received by the Office of Public School Construction prior to 11:59 p.m. within 180 calendar days of SAB approval of the Apportionment for this project. The form may be submitted electronically via OPSC Online or via email to OPSCApplicationReviewTeam@dgs.ca.gov.

The Applicant shall ensure that it is in compliance with all applicable laws, regulations, and certifications it made on the program forms.

The Applicant is required to submit a signed Grant Agreement for the project prior to or concurrent with a valid Fund Release Authorization (Form SAB 50-05). Failure to submit an executed Grant Agreement and valid Form SAB 50-05 prior to the deadline results in the Apportionment being rescinded without further board action.

School Name:

Parkside Elementary

APPLICANT DATA

Applicant:Pittsburg UnifiedPTN:61788 - 90Application No:57/61788-00-010County:Contra Costa

HISTORY OF PROJECT FUNDING

							State
	Fund	Proposition		Previously	Authorized		Apportionment
	Code			Authorized	This Action		This Action
State Share							
Mod/Add. Grant	001-2223	NA	\$	\$	2,553,716.00	\$	2,553,716.00
Applicant Share							
District Contribution					1,702,477.33		
Total			\$	0.00 \$	4,256,193.33	\$	2,553,716.00
Funding Source:	GF 2022/23		_			_	

APPLICATION D)ATA		PROGRAM GRANT DATA			
Type of Project:	Eleme	ntary School	2 Stop Elevator	\$	148,757.0	
Pupils Assigned Under 50 Yrs:	K-6:	32	Accessibility Fire Grant	\$	58,569.0	
Nor	n-Severe:	3	Base Grant - Over 50Yr	\$	1,952,301.00	
			Fire Detection	\$	46,388.00	
Pupils Assigned Over 50 Yrs:	K-6:	180	Utilities	\$	347,701.00	
Nor	n-Severe:	21	Total State Share (60%)		2,553,716.00	
			Applicant Share (40%)		1,702,477.33	
			Total Project Cost	<u> </u>	4.256.193.33	

Recommended Acres: 12.6
Existing Acres: 10.2

STIPULATED TERMS & NEXT STEPS

A valid Fund Release Authorization (Form SAB 50-05) must be signed by the designated District Representative and must be received by the Office of Public School Construction prior to 11:59 p.m. within 180 calendar days of SAB approval of the Apportionment for this project. The form may be submitted electronically via OPSC Online or via email to OPSCApplicationReviewTeam@dgs.ca.gov.

The Applicant shall ensure that it is in compliance with all applicable laws, regulations and certifications it made on the program forms.

The Applicant is required to submit a signed Grant Agreement for the project prior to or concurrent with a valid Fund Release Authorization (Form SAB 50-05). Failure to submit an executed Grant Agreement and valid Form SAB 50-05 prior to the deadline shall result in the Apportionment being rescinded without further board action.

Applicant:Chowchilla ElementaryPTN:65193 - 14Application No:57/65193-00-002County:Madera

School Name: Fuller (Merle L.) Elementary

HISTORY OF PROJECT FUNDING

	Fund	Proposition	Previously	Authorized		State Apportionment
	Code	Fioposition	Authorized	This Action		This Action
State Share						
Mod/Add. Grant	001-2223	NA	\$ \$	2,809,205.00	\$	2,809,205.00
Applicant Share						
District Contribution				1,872,803.33		
Total			\$ 0.00 \$	4,682,008.33	\$	2,809,205.00
F	05 0000/00				_	

Funding Source: GF 2022/23

APPLICATION DATA			PROGRAM GRANT DATA			
Type of Project:	Eleme	ntary School	Accessibility Fire Grant	\$	81,683.00	
Pupils Assigned Under 50 Yrs:	K-6:	489	Base Grant - Under 50Yr	\$	2,722,752.00	
			Project Assistance	\$	4,770.00	
			Total State Share (60%)		2,809,205.00	
			Applicant Share (40%)		1,872,803.33	
Recommended Acres:		5.5	Total Project Cost	\$	4,682,008.33	
Existing Acres:		9.84		·		

STIPULATED TERMS & NEXT STEPS

A valid Fund Release Authorization (Form SAB 50-05) must be signed by the designated District Representative and must be received by the Office of Public School Construction prior to 11:59 p.m. within 180 calendar days of SAB approval of the Apportionment for this project. The form may be submitted electronically via OPSC Online or via email to OPSCApplicationReviewTeam@dgs.ca.gov.

The Applicant shall ensure that it is in compliance with all applicable laws, regulations and certifications it made on the program forms.

The Applicant is required to submit a signed Grant Agreement for the project prior to or concurrent with a valid Fund Release Authorization (Form SAB 50-05). Failure to submit an executed Grant Agreement and valid Form SAB 50-05 prior to the deadline shall result in the Apportionment being rescinded without further board action.

Applicant:Huntington Beach City ElementaryPTN:66530 - 51Application No:57/66530-00-021County:Orange

School Name: Moffett (S. A.) Elementary

HISTORY (OF PROJECT	FUNDING
-----------	------------	----------------

							State
	Fund	Proposition		Previously	Authorized		Apportionment
	Code			Authorized	This Action		This Action
State Share							
Mod/Add. Grant	001-2223	NA	\$	\$	435,418.00	\$	435,418.00
Applicant Share							
District Contribution					290,278.67		
Total			\$ _	0.00 \$	725,696.67	\$	435,418.00
Funding Course	OF 2022/22		=			: =	

Funding Source: GF 2022/23

APPLICATION DATA			PROGRAM GRANT DATA			
Type of Project:	Elemei	ntary School	Accessibility Fire Grant	\$	11,359.00	
Pupils Assigned Under 50 Yrs:	K-6:	68	Base Grant - Under 50Yr	\$	378,624.00	
			Small Size Project	\$	45,435.00	
			Total State Share (60%)		435,418.00	
			Applicant Share (40%)		290,278.67	
Recommended Acres:		9.8	Total Project Cost	\$	725,696.67	
Existing Acres:		8.12				

STIPULATED TERMS & NEXT STEPS

A valid Fund Release Authorization (Form SAB 50-05) must be signed by the designated District Representative and must be received by the Office of Public School Construction prior to 11:59 p.m. within 180 calendar days of SAB approval of the Apportionment for this project. The form may be submitted electronically via OPSC Online or via email to OPSCApplicationReviewTeam@dgs.ca.gov.

The Applicant shall ensure that it is in compliance with all applicable laws, regulations and certifications it made on the program forms.

The Applicant is required to submit a signed Grant Agreement for the project prior to or concurrent with a valid Fund Release Authorization (Form SAB 50-05). Failure to submit an executed Grant Agreement and valid Form SAB 50-05 prior to the deadline shall result in the Apportionment being rescinded without further board action.

 Applicant:
 Los Angeles Unified
 PTN:
 64733 - 4963, 5401

 Application No:
 57/64733-00-723
 County:
 Los Angeles

School Name: Porter (George K.) Junior High

HISTORY OF PROJECT FUNDING

	Fund	Proposition		Previously	Authorized		State Apportionment
	Code			Authorized	This Action		This Action
State Share							
Mod/Add. Grant	001-2223	NA	\$	\$	7,913,759.00	\$	7,913,759.00
Applicant Share							
District Contribution					5,275,839.33		
Total			\$	0.00 \$	13,189,598.33	\$	7,913,759.00
	0=00000		=		<u>.</u>	=	· · · · · · · · · · · · · · · · · · ·

Funding Source: GF 2022/23

APPLICATION DA	TA		PROGRAM (GRANT DATA	1
Type of Project:	М	iddle School	Accessibility Fire Grant	\$	230,498.00
Pupils Assigned Under 50 Yrs:			Base Grant - Over 50Yr	\$	7,683,261.00
	7-8:	3	Total State Share (60%)		7,913,759.00
			Applicant Share (40%)		5,275,839.33
Pupils Assigned Over 50 Yrs:			Total Project Cost	\$	13,189,598.33

7-8: 937

Recommended Acres: 19.9 Existing Acres: 19.4

STIPULATED TERMS & NEXT STEPS

A valid Fund Release Authorization (Form SAB 50-05) must be signed by the designated District Representative and must be received by the Office of Public School Construction prior to 11:59 p.m. within 180 calendar days of SAB approval of the Apportionment for this project. The form may be submitted electronically via OPSC Online or via email to OPSCApplicationReviewTeam@dgs.ca.gov.

The Applicant shall ensure that it is in compliance with all applicable laws, regulations and certifications it made on the program forms.

The Applicant is required to submit a signed Grant Agreement for the project prior to or concurrent with a valid Fund Release Authorization (Form SAB 50-05). Failure to submit an executed Grant Agreement and valid Form SAB 50-05 prior to the deadline result in the Apportionment being rescinded without further board action.

Applicant:Soquel Union ElementaryPTN:69849 - 23Application No:57/69849-00-011County:Santa Cruz

School Name: Main Street Elementary

HISTORY	OF PROJECT	FUNDING

	Fund	Proposition		Previously	Authorized		State Apportionment
	Code			Authorized	This Action		This Action
State Share							
Mod/Add. Grant	001-2223	NA	\$	\$	2,347,009.00	\$	2,347,009.00
Applicant Share							
District Contribution					1,564,672.67	•	
Total			\$	0.00 \$	3,911,681.67	, \$	2,347,009.00
Funding Source:	GE 2022/23		_			= =	

Funding Source: GF 2022/23

APPLICATION D	ATA		PROGRAM GRANT DATA				
Type of Project:		ntary School	2 Stop Elevator	\$	148,757.00		
Pupils Assigned Under 50 Yrs:	K-6:	357	Accessibility Fire Grant	\$	61,943.00		
Non	-Severe:	2	Base Grant - Under 50Yr	\$	2,064,760.00		
Severe:		3	Fire Detection	\$	66,779.00		
			Project Assistance	\$	4,770.00		
			Total State Share (60%)		2,347,009.00		
			Applicant Share (40%)		1,564,672.67		
Recommended Acres:		9.5	Total Project Cost	\$	3,911,681.67		
Existing Acres:		8.84					

STIPULATED TERMS & NEXT STEPS

A valid Fund Release Authorization (Form SAB 50-05) must be signed by the designated District Representative and must be received by the Office of Public School Construction prior to 11:59 p.m. within 180 calendar days of SAB approval of the Apportionment for this project. The form may be submitted electronically via OPSC Online or via email to OPSCApplicationReviewTeam@dgs.ca.gov.

The Applicant shall ensure that it is in compliance with all applicable laws, regulations and certifications it made on the program forms.

The Applicant is required to submit a signed Grant Agreement for the project prior to or concurrent with a valid Fund Release Authorization (Form SAB 50-05). Failure to submit an executed Grant Agreement and valid Form SAB 50-05 prior to the deadline shall result in the Apportionment being rescinded without further board action.

 Applicant:
 South Fork Union
 PTN:
 63784 - 2

 Application No:
 57/63784-00-001
 County:
 Kern

School Name: South Fork Elementary

			HISTORY OF	PR	OJECT FUNDING				
	Func		Proposition		Previously		Authorized		State Apportionment
	Code)			Authorized	Т	his Action		This Action
State Share									
Mod Design Grant	001-22	23	NA	\$	\$		229,680.00	\$	229,680.00
Applicant Share									
District Contribution							31,234.00		
Financial Hardship	001-22	23	NA				121,886.00		121,886.00
Total				\$	0.00 \$		382,800.00	\$	351,566.00
Funding Source:	GF 2022/23			=				=	
APPI	LICATION DATA	1			PR	OGR	AM GRANT D	4 T/	1
Type of Project:		Elem	entary School		Separate Design Grar	<u>nt</u>			
Pupils Assigned Under	50 Yrs:	K-6:	275		Total Design (25% of	Mod	Grant) \$		382,800.00
				•	Total State Share (60°	%)			229,680.00
					Applicant Share (40%	6)			153,120.00

A valid Fund Release Authorization (Form SAB 50-05) must be signed by the designated District Representative and must be received by the Office of Public School Construction prior to 11:59 p.m. within 365 calendar days of SAB approval of the Apportionment for this project. The form may be submitted electronically via OPSC Online or via email to OPSCApplicationReviewTeam@dgs.ca.gov.

STIPULATED TERMS & NEXT STEPS

The Applicant shall ensure that it is in compliance with all applicable laws, regulations and certifications it made on the program forms.

The Applicant is required to submit a signed Grant Agreement for the project prior to or concurrent with a valid Fund Release Authorization (Form SAB 50-05). Failure to submit an executed Grant Agreement and valid Form SAB 50-05 prior to the deadline shall result in the Apportionment being rescinded without further board action.

The Applicant is responsible for ensuring that the project is compliant with Prevailing Wage Monitoring and/or Labor Compliance Program requirements at the time construction contracts are executed and/or construction commenced.

The Applicant qualifies for financial hardship pursuant to School Facility Program Regulation Section 1859.81(c)(4). The Applicant's total bonding capacity as of October 25, 2022 is \$5 million or less.

 Applicant:
 Tahoe-Truckee Unified
 PTN:
 66944 - 38

 Application No:
 57/66944-00-019
 County:
 Placer

School Name: Tahoe-Truckee High

HISTORY OF PROJECT FUNDING

5					State
	Fund	Proposition	Previously	Authorized	Apportionment
	Code		Authorized	This Action	This Action
State Share					
Mod/Add. Grant	001-2223	NA	\$ \$	4,492,627.00	\$ 4,492,627.00
Applicant Share					
District Contribution				2,995,084.67	
Total			\$ 0.00 \$	7,487,711.67	\$ 4,492,627.00
Funding Source:	GE 2022/23				

Funding Source: GF 2022/23

APPLICATION DATA	PROGRAM GRANT DATA			
Type of Project:	High School	Accessibility Fire Grant	\$	366,369.00
Pupils Assigned Under 50 Yrs:		Base Grant - Over 50Yr	\$	2,939,422.00
9-12	0	Fire Detection	\$	51,568.00
Non-Severe:	10	Geographic Location	\$	585,995.00
		Urban / Security / Impacted Site	\$	549,273.00
Pupils Assigned Over 50 Yrs:		Total State Share (60%)		4,492,627.00
9-12	248	Applicant Share (40%)		2,995,084.67
Non-Severe:	10	Total Project Cost	\$	7,487,711.67

Recommended Acres: 32.7
Existing Acres: 16.0

STIPULATED TERMS & NEXT STEPS

A valid Fund Release Authorization (Form SAB 50-05) must be signed by the designated District Representative and must be received by the Office of Public School Construction prior to 11:59 p.m. within 180 calendar days of SAB approval of the Apportionment for this project. The form may be submitted electronically via OPSC Online or via email to OPSCApplicationReviewTeam@dgs.ca.gov.

The Applicant shall ensure that it is in compliance with all applicable laws, regulations and certifications it made on the program forms.

The Applicant is required to submit a signed Grant Agreement for the project prior to or concurrent with a valid Fund Release Authorization (Form SAB 50-05). Failure to submit an executed Grant Agreement and valid Form SAB 50-05 prior to the deadline shall result in the Apportionment being rescinded without further board action.

 Applicant:
 Templeton Unified
 PTN:
 68841 - 19, 26

 Application No:
 57/68841-00-004
 County:
 San Luis Obispo

School Name: Templeton Elementary

HISTORY OF PROJECT	FUNDING
--------------------	---------

<u>-</u>						State
	Fund	Proposition		Previously	Authorized	Apportionment
	Code			Authorized	This Action	This Action
State Share						
Mod/Add. Grant	001-2223	NA	\$	\$	2,512,396.00	\$ 2,512,396.00
Applicant Share						
District Contribution					1,674,930.67	
Total			\$	0.00 \$	4,187,326.67	\$ 2,512,396.00
Funding Courses	GE 2022/22		=			

Funding Source: GF 2022/23

APPLICATION	DATA		PROGRAM GRANT DATA			
Type of Project:	Eleme	ntary School	Accessibility Fire Grant	\$	70,814.00	
Pupils Assigned Under 50 Yrs:	K-6:	408	Base Grant - Under 50Yr	\$	2,360,474.00	
	Severe:	5	Fire Detection	\$	76,338.00	
			Project Assistance	\$	4,770.00	
			Total State Share (60%)		2,512,396.00	
			Applicant Share (40%)		1,674,930.67	
Recommended Acres:		6.4	Total Project Cost	\$	4,187,326.67	
Existing Acres:		4.4				

STIPULATED TERMS & NEXT STEPS

A valid Fund Release Authorization (Form SAB 50-05) must be signed by the designated District Representative and must be received by the Office of Public School Construction prior to 11:59 p.m. within 180 calendar days of SAB approval of the Apportionment for this project. The form may be submitted electronically via OPSC Online or via email to OPSCApplicationReviewTeam@dgs.ca.gov.

The Applicant shall ensure that it is in compliance with all applicable laws, regulations and certifications it made on the program forms.

The Applicant is required to submit a signed Grant Agreement for the project prior to or concurrent with a valid Fund Release Authorization (Form SAB 50-05). Failure to submit an executed Grant Agreement and valid Form SAB 50-05 prior to the deadline shall result in the Apportionment being rescinded without further board action.

63875 - 14

PTN:

APPLICANT DATA

Applicant: Armona Union Elementary

Application No: 57/63875-00-002 County: Kings

School Name: Armona Elementary

HISTORY OF PROJECT FUNDING									
	Fund Code	Proposition		Previously Authorized	Authorized This Action		State Apportionment This Action		
State Share Mod/Add. Grant Applicant Share	001-2223	NA	\$	\$	3,421,913.00	\$	3,421,913.00		
District Contribution Total			\$ -	0.00 \$	2,281,275.33 5,703,188.33		3,421,913.00		

Funding Source: GF 2022/23

APPLICATION DATA			PROGRAM GRANT DATA				
Type of Project: Elementary School			Accessibility Fire Grant	\$	96,502.00		
Pupils Assigned Under 50 Yrs:	K-6:	550		Base Grant - Under 50Yr	\$	3,216,749.00	
Non-	Severe:	13		Fire Detection	\$	103,892.00	
				Project Assistance	\$	4,770.00	
				Total State Share (60%)		3,421,913.00	
				Applicant Share (40%)		2,281,275.33	
Recommended Acres:		7.8		Total Project Cost	\$	5,703,188.33	
Existing Acres:		8.69					

STIPULATED TERMS & NEXT STEPS

A valid Fund Release Authorization (Form SAB 50-05) must be signed by the designated District Representative and must be received by the Office of Public School Construction prior to 11:59 p.m. within 180 calendar days of SAB approval of the Apportionment for this project. The form may be submitted electronically via OPSC Online or via email to OPSCApplicationReviewTeam@dgs.ca.gov.

The Applicant shall ensure that it is in compliance with all applicable laws, regulations and certifications it made on the program forms.

The Applicant is required to submit a signed Grant Agreement for the project prior to or concurrent with a valid Fund Release Authorization (Form SAB 50-05). Failure to submit an executed Grant Agreement and valid Form SAB 50-05 prior to the deadline shall result in the Apportionment being rescinded without further board action.

 Applicant:
 Riverside Unified
 PTN:
 67215 - 261

 Application No:
 57/67215-00-037
 County:
 Riverside

School Name: Harrison Elementary

HISTORY	OF PROJE	CT FUNDING
---------	----------	------------

							State
	Fund	Proposition		Previously	Authorized		Apportionment
	Code			Authorized	This Action		This Action
State Share							
Mod/Add. Grant	001-2223	NA	\$	\$	1,748,156.00	\$	1,748,156.00
Applicant Share							
District Contribution					1,165,437.33		
Total			\$	0.00 \$	2,913,593.33	\$	1,748,156.00
Funding Courses	CE 2022/22		=			_	

Funding Source: GF 2022/23

ATA		PROGRAM GRANT DATA			
Eleme	ntary School	Accessibility Fire Grant	\$	49,365.00	
K-6:	287	Base Grant - Under 50Yr	\$	1,645,508.00	
Non-Severe: 4		Fire Detection	\$	53,283.00	
		Total State Share (60%)		1,748,156.00	
		Applicant Share (40%)		1,165,437.33	
		Total Project Cost	\$	2,913,593.33	
	Eleme	Elementary School K-6: 287	Elementary School K-6: 287 Base Grant - Under 50Yr Fire Detection Total State Share (60%) Applicant Share (40%)	Elementary School K-6: 287 Base Grant - Under 50Yr Fire Detection Total State Share (60%) Applicant Share (40%)	

Recommended Acres: 9.8 Existing Acres: 10.0

STIPULATED TERMS & NEXT STEPS

A valid Fund Release Authorization (Form SAB 50-05) must be signed by the designated District Representative and must be received by the Office of Public School Construction prior to 11:59 p.m. within 180 calendar days of SAB approval of the Apportionment for this project. The form may be submitted electronically via OPSC Online or via email to OPSCApplicationReviewTeam@dgs.ca.gov.

The Applicant shall ensure that it is in compliance with all applicable laws, regulations and certifications it made on the program forms.

The Applicant is required to submit a signed Grant Agreement for the project prior to or concurrent with a valid Fund Release Authorization (Form SAB 50-05). Failure to submit an executed Grant Agreement and valid Form SAB 50-05 prior to the deadline shall result in the Apportionment being rescinded without further board action.

Applicant:Temecula Valley UnifiedPTN:75192 - 177Application No:57/75192-00-018County:Riverside

School Name: Helen Hunt Jackson Elementary

HISTORY OF PROJECT FUNDING

	Fund Code	Proposition		Previously Authorized	Authorized This Action		State Apportionment This Action
State Share							
Mod/Add. Grant	001-2223	NA	\$	\$	1,756,342.00	\$	1,756,342.00
Applicant Share							
District Contribution					1,170,894.67		
Total			\$	0.00 \$	2,927,236.67	\$	1,756,342.00
Eunding Courses	GE 2022/22		=			=	

Funding Source: GF 2022/23

APPLICATION DATA			PROGRAM GRANT DATA				
Type of Project:	Eleme	ntary School	Accessibility Fire Grant	\$	47,975.00		
Pupils Assigned Under 50 Yrs:	K-6:	10	Base Grant - Under 50Yr	\$	1,599,170.00		
Non	-Severe:	130	Fire Detection	\$	45,230.00		
			Small Size Project	\$	63,967.00		
			Total State Share (60%)		1,756,342.00		
			Applicant Share (40%)		1,170,894.67		
Recommended Acres:		7.2	Total Project Cost	\$	2,927,236.67		
Existing Acres:		9.45					

STIPULATED TERMS & NEXT STEPS

A valid Fund Release Authorization (Form SAB 50-05) must be signed by the designated District Representative and must be received by the Office of Public School Construction prior to 11:59 p.m. within 180 calendar days of SAB approval of the Apportionment for this project. The form may be submitted electronically via OPSC Online or via email to OPSCApplicationReviewTeam@dgs.ca.gov.

The Applicant shall ensure that it is in compliance with all applicable laws, regulations and certifications it made on the program forms.

The Applicant is required to submit a signed Grant Agreement for the project prior to or concurrent with a valid Fund Release Authorization (Form SAB 50-05). Failure to submit an executed Grant Agreement and valid Form SAB 50-05 prior to the deadline shall result in the Apportionment being rescinded without further board action.

Fresno Unified **Applicant:** PTN: 62166 - 307 57/62166-00-145 Fresno **Application No:** County:

School Name: Florence E. Rata

HISTORY OF PROJECT FUNDING

						State
	Fund	Proposition		Previously	Authorized	Apportionment
	Code			Authorized	This Action	This Action
State Share						
Mod/Add. Grant	001-2223	NA	\$	\$	982,577.00	\$ 982,577.00
Applicant Share						
District Contribution					655,051.33	
Total			\$	0.00 \$	1,637,628.33	\$ 982,577.00
Funding Source:	GF 2022/23		_			

Funding Source: · 2022/23

APPLICATION DATA			PROGRAM (
Type of Project:		High School	Accessibility Fire Grant	\$	25,022.00
Pupils Assigned Under 50 Yrs:			Base Grant - Under 50Yr	\$	834,062.00
	Severe:	47	Fire Detection	\$	23,406.00
			Small Size Project	\$	100,087.00
			Total State Share (60%)		982,577.00
			Applicant Share (40%)		655,051.33
Recommended Acres:		1.5	Total Project Cost	\$	1,637,628.33

Existing Acres: 4.44

STIPULATED TERMS & NEXT STEPS

A valid Fund Release Authorization (Form SAB 50-05) must be signed by the designated District Representative and must be received by the Office of Public School Construction prior to 11:59 p.m. within 180 calendar days of SAB approval of the Apportionment for this project. The form may be submitted electronically via OPSC Online or via email to OPSCApplicationReviewTeam@dgs.ca.gov.

The Applicant shall ensure that it is in compliance with all applicable laws, regulations and certifications it made on the program forms.

The Applicant is required to submit a signed Grant Agreement for the project prior to or concurrent with a valid Fund Release Authorization (Form SAB 50-05). Failure to submit an executed Grant Agreement and valid Form SAB 50-05 prior to the deadline result in the Apportionment being rescinded without further board action.

Applicant:Guerneville ElementaryPTN:70722 - 3Application No:57/70722-00-002County:Sonoma

School Name: Guerneville Elementary

HISTORY OF PROJECT FUNDING

							State
	Fund	Proposition		Previously	Authorized		Apportionment
	Code			Authorized	This Action		This Action
State Share							
Mod/Add. Grant	001-2223	NA	\$	\$	505,328.00	\$	505,328.00
Applicant Share							
District Contribution					336,885.33		
Total			\$ _	0.00 \$	842,213.33	\$	505,328.00
Frankling Correct	CE 2022/22		=			=	

Funding Source: GF 2022/23

APPLICATION DATA			PROGRAM GRANT DATA			
Type of Project:	Elementary School		Accessibility Fire Grant	\$	12,718.00	
Pupils Assigned Under 50 Yrs:			Base Grant - Under 50Yr	\$	423,936.00	
	7-8:	72	Fire Detection	\$	13,032.00	
			Project Assistance	\$	4,770.00	
			Small Size Project	\$	50,872.00	
			Total State Share (60%)		505,328.00	
Recommended Acres:		8.6	Applicant Share (40%)		336,885.33	
Existing Acres:		12.4	Total Project Cost	\$	842,213.33	

STIPULATED TERMS & NEXT STEPS

A valid Fund Release Authorization (Form SAB 50-05) must be signed by the designated District Representative and must be received by the Office of Public School Construction prior to 11:59 p.m. within 180 calendar days of SAB approval of the Apportionment for this project. The form may be submitted electronically via OPSC Online or via email to OPSCApplicationReviewTeam@dgs.ca.gov.

The Applicant shall ensure that it is in compliance with all applicable laws, regulations and certifications it made on the program forms.

The Applicant is required to submit a signed Grant Agreement for the project prior to or concurrent with a valid Fund Release Authorization (Form SAB 50-05). Failure to submit an executed Grant Agreement and valid Form SAB 50-05 prior to the deadline shall result in the Apportionment being rescinded without further board action.

Applicant:Moreno Valley UnifiedPTN:67124 - 224Application No:57/67124-00-014County:Riverside

School Name: Palm Middle

HISTORY (OF PROJEC	CT FUNDING
-----------	-----------	------------

·						State
	Fund	Proposition	Previously	Authorized		Apportionment
	Code		Authorized	This Action		This Action
State Share						
Mod/Add. Grant	001-2223	NA	\$ \$	8,147,908.00	\$	8,147,908.00
Applicant Share						
District Contribution				5,431,938.67		
Total			\$ 0.00 \$	13,579,846.67	\$	8,147,908.00
Eunding Courses	GE 2022/22				_	

Funding Source: GF 2022/23

APPLICATION DATA		PROGRAM O	RANT DATA	
Type of Project:	Middle School	Accessibility Fire Grant	\$	230,501.00
Pupils Assigned Under 50 Yrs:		Base Grant - Under 50Yr	\$	7,683,375.00
7-8:	1166	Fire Detection	\$	234,032.00
Non-Severe:	39	Total State Share (60%)		8,147,908.00
Severe:	20	Applicant Share (40%)		5,431,938.67
		Total Project Cost	\$	13,579,846.67

Recommended Acres: 19.9 Existing Acres: 20.0

STIPULATED TERMS & NEXT STEPS

A valid Fund Release Authorization (Form SAB 50-05) must be signed by the designated District Representative and must be received by the Office of Public School Construction prior to 11:59 p.m. within 180 calendar days of SAB approval of the Apportionment for this project. The form may be submitted electronically via OPSC Online or via email to OPSCApplicationReviewTeam@dgs.ca.gov.

The Applicant shall ensure that it is in compliance with all applicable laws, regulations and certifications it made on the program forms.

The Applicant is required to submit a signed Grant Agreement for the project prior to or concurrent with a valid Fund Release Authorization (Form SAB 50-05). Failure to submit an executed Grant Agreement and valid Form SAB 50-05 prior to the deadline shall result in the Apportionment being rescinded without further board action.

 Applicant:
 Downey Unified
 PTN:
 64451 - 59

 Application No:
 57/64451-00-033
 County:
 Los Angeles

School Name: Downey High

	Fund Code	Proposition	Previously Authorized	Authorized This Action	State Apportionment This Action
State Share	Coue		Authorizeu	i ilis Action	THIS ACTION
Mod/Add. Grant	001-2223	NA	\$ \$	1,533,515.00	\$ 1,533,515.00
Applicant Share District Contribution				1,022,343.33	
Total			\$ 0.00 \$	2,555,858.33	\$ 1,533,515.00

Funding Source: GF 2022/23

APPLICATION D	ATA		PROGRAM GRA	NT DATA	
Type of Project:		High School	Accessibility Fire Grant	\$	
Pupils Assigned Under 50 Yrs:			Base Grant - Over 50Yr	\$	
	9-12	0	Fire Detection	\$	
			Small Size Project	\$	
Pupils Assigned Over 50 Yrs:			Urban / Security / Impacted Site	\$	
	9-12	113	Total State Share (60%)		
			Applicant Share (40%)		
			Total Project Cost	\$	
		00.04			

Recommended Acres: 80.61 Existing Acres: 42.7

STIPULATED TERMS & NEXT STEPS

A valid Fund Release Authorization (Form SAB 50-05) must be signed by the designated District Representative and must be received by the Office of Public School Construction prior to 11:59 p.m. within 180 calendar days of SAB approval of the Apportionment for this project. The form may be submitted electronically via OPSC Online or via email to OPSCApplicationReviewTeam@dgs.ca.gov.

The Applicant shall ensure that it is in compliance with all applicable laws, regulations and certifications it made on the program forms.

The Applicant is required to submit a signed Grant Agreement for the project prior to or concurrent with a valid Fund Release Authorization (Form SAB 50-05). Failure to submit an executed Grant Agreement and valid Form SAB 50-05 prior to the deadline result in the Apportionment being rescinded without further board action.

 Applicant:
 Fremont Unified
 PTN:
 61176 - 259

 Application No:
 57/61176-00-053
 County:
 Alameda

School Name: Mission Valley Elementary

HISTORY OF PROJECT FUNDING

	Fund Code	Proposition		Previously Authorized		Authorized This Action		State Apportionment This Action
State Share								
Mod/Add. Grant	001-2223	NA	\$	\$	\$	1,684,138.00	\$	1,684,138.00
Applicant Share								
District Contribution						1,122,758.67		
Total			\$	0.00 \$	\$	2,806,896.67	\$	1,684,138.00
Funding Courses	CE 2022/22		=		_	-	_	

Funding Source: GF 2022/23

APPLICATION D	ATA		PROGRAM GRANT DATA			
Type of Project:	Elemer	ntary School	Accessibility Fire Grant	\$	46,244.00	
Pupils Assigned Under 50 Yrs:	K-6:	0	Base Grant - Over 50Yr	\$	1,541,460.00	
Non	-Severe:	0	Fire Detection	\$	34,776.00	
			Small Size Project	\$	61,658.00	
Pupils Assigned Over 50 Yrs:	K-6:	146	Total State Share (60%)		1,684,138.00	
Non	-Severe:	25	Applicant Share (40%)		1,122,758.67	
			Total Project Cost	\$	2,806,896.67	

Recommended Acres: 10.5 Existing Acres: 9.0

STIPULATED TERMS & NEXT STEPS

A valid Fund Release Authorization (Form SAB 50-05) must be signed by the designated District Representative and must be received by the Office of Public School Construction prior to 11:59 p.m. within 180 calendar days of SAB approval of the Apportionment for this project. The form may be submitted electronically via OPSC Online or via email to OPSCApplicationReviewTeam@dgs.ca.gov.

The Applicant shall ensure that it is in compliance with all applicable laws, regulations and certifications it made on the program forms.

The Applicant is required to submit a signed Grant Agreement for the project prior to or concurrent with a valid Fund Release Authorization (Form SAB 50-05). Failure to submit an executed Grant Agreement and valid Form SAB 50-05 prior to the deadline result in the Apportionment being rescinded without further board action.

School Name:

Oliveira Elementary

APPLICANT DATA

Applicant:Fremont UnifiedPTN:61176 - 256Application No:57/61176-00-054County:Alameda

HISTORY OF PROJECT FUNDING

							State
	Fund	Proposition		Previously	Authorized		Apportionment
	Code			Authorized	This Action		This Action
State Share							
Mod/Add. Grant	001-2223	NA	\$	\$	2,376,105.00	\$	2,376,105.00
Applicant Share							
District Contribution					1,584,070.00		
Total			\$	0.00 \$	3,960,175.00	\$	2,376,105.00
Funding Course.	CE 2022/22		_			=	

Funding Source: GF 2022/23

APPLICATION D	ATA		PROGRAM G	RANT DATA	
Type of Project:	Elemer	ntary School	Accessibility Fire Grant	\$	69,207.00
Pupils Assigned Under 50 Yrs:	K-6:	0	Base Grant - Over 50Yr	\$	2,306,898.00
Non-	Severe:	4	Total State Share (60%)		2,376,105.00
			Applicant Share (40%)		1,584,070.00
Pupils Assigned Over 50 Yrs:	K-6:	258	Total Project Cost	\$	3,960,175.00

Non-Severe: 16

Recommended Acres: 12.7
Existing Acres: 9.0

STIPULATED TERMS & NEXT STEPS

A valid Fund Release Authorization (Form SAB 50-05) must be signed by the designated District Representative and must be received by the Office of Public School Construction prior to 11:59 p.m. within 180 calendar days of SAB approval of the Apportionment for this project. The form may be submitted electronically via OPSC Online or via email to OPSCApplicationReviewTeam@dgs.ca.gov.

The Applicant shall ensure that it is in compliance with all applicable laws, regulations and certifications it made on the program forms.

The Applicant is required to submit a signed Grant Agreement for the project prior to or concurrent with a valid Fund Release Authorization (Form SAB 50-05). Failure to submit an executed Grant Agreement and valid Form SAB 50-05 prior to the deadline shall result in the Apportionment being rescinded without further board action.

	APPLICANT DATA							
Applicant:	Sacramento Co. Office of Ed.	PTN:	10348 - 10					
Application No:	50/10348-00-003	County:	Sacramento					
School Name:	Gerber Jr./Sr. High	Filing Basis:	District-wide					

HISTORY	OF	PRO	JECT	FIII	NDING

					State
	Fund	Proposition	Previously	Authorized	Apportionment
	Code		Authorized	This Action	This Action
State Share					
NC Site Grant	001-2223	NA	\$	\$ 25,200.00 \$	25,200.00
NC/Add. Grant	051-500	51	\$ 447,390.00		
NC/Add. Grant	051-500	51	642,773.50		
NC Design Grant	951-500	51	447,390.00		
NC/Add. Grant	951-500	51	(447,390.00)		
NC Site Grant	951-500	51	642,773.50		
NC/Add. Grant	951-500	51	(642,773.50)		
Applicant Share					
District Contribution					
Financial Hardship	001-2223	NA		25,200.00	25,200.00
Financial Hardship	051-500	51	1,090,163.50		
Total			\$ 2,180,327.00	\$ 50,400.00 \$	50,400.00

Funding Sources: Proposition 51 Bonds/2016-Nov.; GF 2022/23

APPLICATION DATA	A	PROGRAM GRANT DATA		
Type of Project:	High School	Estimated Total Grant		
Addition to Existing Site:	No	2% of Appraised or Actual Value	\$	25,200.00
Master Plan Acres:	3.6	Base Grant	\$	447,390.00
Proposed Acres:	3.37	DTSC Fees	\$	12,773.50
		NC Site Acquisition	\$	630,000.00
		Total State Share (50%)		1,115,363.50
		Applicant Share (50%)		1,115,363.50
		Total Estimated Cost	\$	2,230,727.00
		Separate Site Grant		
		Total Site Acquisition	\$	2,230,727.00
		Total State Share (50%)		1,115,363.50
		Applicant Share (50%)	\$	1,115,363.50

STIPULATED TERMS & NEXT STEPS

A valid Fund Release Authorization (Form SAB 50-05) must be signed by the designated District Representative and must be received by the Office of Public School Construction prior to 11:59 p.m. within 365 calendar days of SAB approval of the Apportionment for this project. The form may be submitted electronically via OPSC Online or via email to OPSCApplicationReviewTeam@dgs.ca.gov.

The Applicant shall ensure that it is in compliance with all applicable laws, regulations and certifications it made on the program forms.

The Applicant is required to submit a signed Grant Agreement for the project prior to or concurrent with a valid Fund Release Authorization (Form SAB 50-05). Failure to submit an executed Grant Agreement and valid Form SAB 50-05 prior to the deadline shall result in the Apportionment being rescinded without further board action.

The Applicant is responsible for ensuring that the project is compliant with Prevailing Wage Monitoring and/or Labor Compliance Program requirements at the time construction contracts are executed and/or construction commenced.

The Applicant qualifies for financial hardship pursuant to School Facility Program Regulation Section 1859.81(c)(3). The Applicant qualifies as a County Superintendent of Schools.

SAB Meeting: November 28, 2022

SCHOOL DISTRICT DATA

Application Number: <u>54/66332-00-002</u> School District: <u>Grass Valley Elementary</u>

County: Nevada School Name: Yuba River Charter

Financial Hardship: No

PURPOSE OF REPORT

To recommend accounting revisions to close out a completed project.

DESCRIPTION

A review of expenditures reported by the District has been made in accordance with School Facility Program (SFP) Regulation Section 1859.106 and the revisions indicated are necessary to close out this completed project.

The District incurred additional eligible expenditures per SFP Regulation Sections 1859.74 and 1859.106 and may receive additional Department of Toxic Substances Control (DTSC), funding in the amount of \$105,487.38. The District was also over-funded for site acquisition and hazardous waste costs in the amount of \$154,039.31. The District has concurred with the findings and agrees to return the State funds in the amount of \$48,551.93.

Detail of Final Cost & Financing

Budget Item	Currently Approved	Required Change	Revised Approval
2% of Appraised or Actual Value	\$25,000.00	-	\$25,000.00
Automatic Sprinkler System	51,498.00	-	51,498.00
Base Grant	2,999,988.00	-	2,999,988.00
CSFA Lease Amount	4,398,052.77	(24,275.96)	4,373,776.81
DTSC Fees	2,190.00	52,743.69	54,933.69
Fire Detection	3,618.00	-	3,618.00
General Site	392,130.00	-	392,130.00
Geographic Location	171,681.00	-	171,681.00
Hazardous Waste Removal	375,347.00	(15,359.28)	359,987.72
NC New Site Acquisition	415,000.00	(61,660.38)	353,339.62
Off Site	71,967.00	-	71,967.00
Service Site Development	272,045.00	-	272,045.00
Utilities	28,865.00	-	28,865.00
Total State Apportionment	\$9,207,381.77	\$(48,551.93)	\$9,158,829.84
Financing	Currently Approved	Required Change	Revised Approval
State (SFP)	\$4,809,329.00	\$(24,275.97)	\$4,785,053.03
District Contribution	412,376.23	-	412,376.23
CSFA Lease Amount	4,397,052.77	(24,275.96)	4,372,776.81
Total Project Costs	\$9,618,758.00	\$(48,551.93)	\$9,570,206.07

RECOMMENDATIONS

- 1. Approve a decrease of \$48,551.93 in the total project cost from \$9,618,758.00 to \$9,570,206.07.
- 2. Approve a decrease of \$24,275.97 in the State Apportionment [Bonds/2006-Nov.; 057-540] from \$4,809,329.00 to \$4,785,053.03.
- 3. Approve a decrease of \$24,275.96 in the CSFA Lease Amount [Bonds/2006-Nov.; 057-540] from \$4,397,052.77 to \$4,372,776.81.
- 4. Require the District to return State funds in the amount of \$48,551.93.

SAB Meeting: November 28, 2022

SCHOOL DISTRICT DATA

Application Number: 50/10447-00-002 School District: Santa Cruz County Office of

County: Santa Cruz Education

Financial Hardship: Yes School Name: Green Valley Community School

Date of Financial Hardship Status: July 16, 2014

The District qualifies for financial hardship pursuant to SFP Regulation Section 1859.81(c)(3).

PURPOSE OF REPORT

To recommend accounting revisions to close out a completed project.

DESCRIPTION

A review of expenditures reported by the District has been made in accordance with School Facility Program (SFP) Regulation Section 1859.106 and the revisions indicated are necessary to close out this completed project.

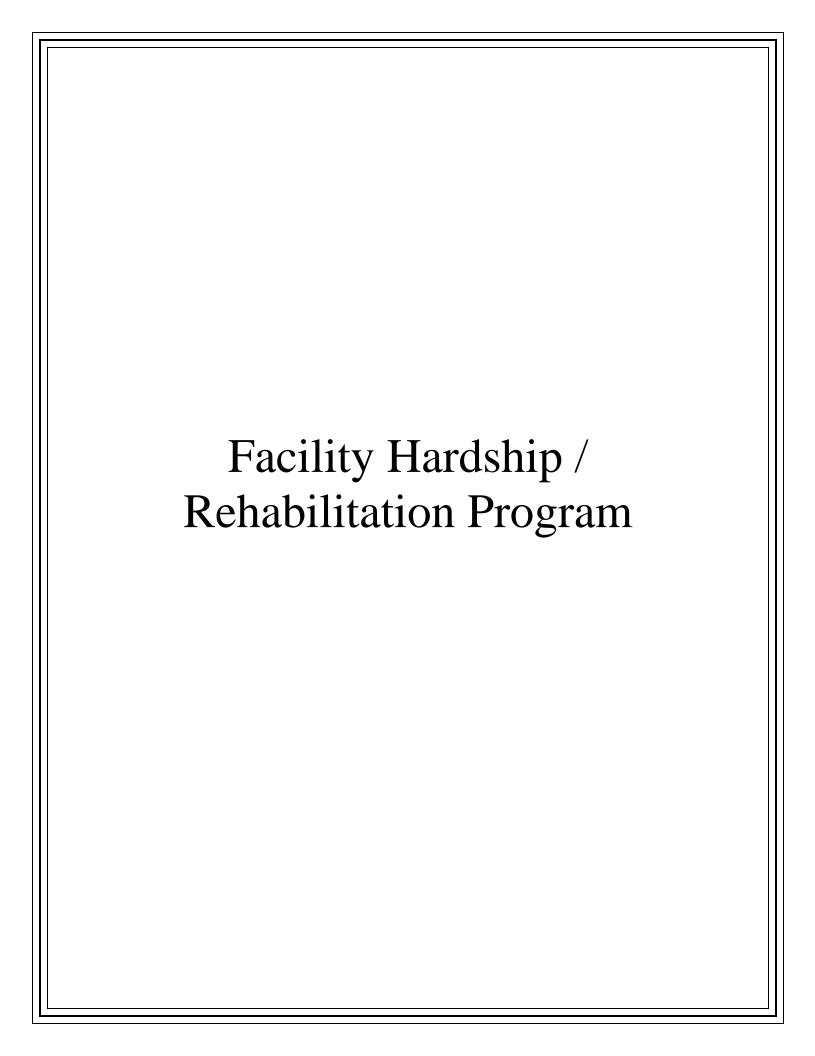
A review of expenditures reported by the District indicates that per SFP Regulation Sections 1859.74 and 1859.106, the District was over-funded for Department of Toxic Substances Control (DTSC) costs in the amount of \$13,952.00. The District has concurred with the findings and agrees to return the State funds in the amount of \$13,952.00.

Detail of Final Cost & Financing

Budget Item	Curi	rently Approved	Regi	uired Change	Rev	ised Approval
2% of Appraised or Actual Value	\$	25,962.00	itcqt	inca onange	\$	25,962.00
Automatic Sprinkler System	Ψ	60,966.00		_	Ψ	60,966.00
Base Grant		3,886,947.00		_		3,886,947.00
DTSC Fees		6,976.00	\$	(6,976.00)		3,000,347.00
		•	Φ	, ,		7 757 252 00
Financial Hardship		7,764,329.00		(6,976.00)		7,757,353.00
Fire Detection		7,479.00		-		7,479.00
Multi Level Construction		466,434.00		-		466,434.00
NC Site Acquisition Appraised/Actual		649,040.00		-		649,040.00
Off Site		16,213.00		-		16,213.00
Prevailing Wage Monitoring		19,465.00		_		19,465.00
Project Assistance		5,986.00		-		5,986.00
Service Site Development		211,737.00		-		211,737.00
Urban / Security / Impacted Site		2,414,043.00		-		2,414,043.00
Utilities		34,388.00		-		34,388.00
Total State Apportionment	\$	15,569,965.00	\$	(13,952.00)	\$	15,556,013.00
Financing	Curi	rently Approved	Requ	uired Change	Rev	ised Approval
State (SFP)	\$	7,805,636.00	\$	(6,976.00)	\$	7,798,660.00
District Contribution		41,307.00		-		41,307.00
Financial Hardship (SFP)		7,764,329.00		(6,976.00)		7,757,353.00
Total Project Costs	\$	15,611,272.00	\$	(13,952.00)	\$	15,597,320.00

RECOMMENDATIONS

- 1. Approve a decrease of \$13,952.00 in the total project cost from \$15,611,272.00 to \$15,597,320.00.
- 2. Approve a decrease of \$6,976.00 in the State Apportionment [Bonds/2004-Mar.; 055-500] from \$7,805,636.00 to \$7,798,660.00.
- 3. Approve a decrease of \$6,976.00 in the Financial Hardship Contribution [Bonds/2004-Mar.; 055-500] from \$7,764,329.00 to \$7,757,353.00.
- 4. Require the District to return State funds in the amount of \$13,952.00.



REPORT OF THE EXECUTIVE OFFICER State Allocation Board Meeting, November 28, 2022

FACILITY HARDSHIP / REHABILITATION PROGRAM

SCHOOL DISTRICT DATA

School District: <u>Beverly Hills Unified</u>
Application Number: 51/64311-00-007

Total District Enrollment: 3,160

County: Los Angeles

School Name: Beverly Hills High

Project Grade Level: <u>9-12</u> Financial Hardship: <u>No</u>

TYPE OF REQUEST

State Allocation Board (Board) approval for Apportionment for a School Facility Program (SFP) Seismic Mitigation Program (SMP) Replacement Project.

Total Project Cost: \$32,458,560.00 Cost to the State: \$16,229,280.00

DESCRIPTION

DESCRIPTION OF HEALTH AND SAFETY THREAT

Two reports by Saiful/Bouquet Structural Engineers, dated December 9, 2013 and December 19, 2013 respectively, identifies several structural deficiencies in Building B3 (Auditorium Building) and Building B4 (Arts and Music Building) located at the Beverly Hills High School site. The report for Building B3 identified critical structural deficiencies such as with discontinuous side walls, an inadequately braced balcony, and an unbraced auditorium ceiling. The report for Building B4 referenced material insufficiencies with the wall anchorage and wall support designs of the structure. All the material insufficiencies identified in these reports render both Building B3 and Building B4 at high risk of collapse in the event of seismic activity. The two buildings qualify for the SMP based on the qualifying criteria in Education Code Section 17075.10 and SFP Regulation Section 1859.82.2.

SCOPE OF PROJECT

The scope of this project includes the seismic mitigation and rehabilitation of Building B3 (Auditorium Building) and Building B4 (Arts and Music Building) at the Beverly Hills High School site.

STATUS OF SCHOOL SITE

The District is currently over 50 percent complete with the construction work for the seismic mitigation of both Building B3 and Building B4. The project has an anticipated completion date of June 2025.

QUALIFYING CRITERIA

GOVERNMENT/STATE LEVEL CONCURRENCE

Building B3 (Auditorium Building) and Building B4 (Arts and Music Building) were classified as a Most Vulnerable Category 2 Building type as defined in SFP regulations and have met qualifying criteria of the SMP. The Division of the State Architect (DSA) has approved the District for Phase One (Eligibility Evaluation) and Phase Three (Evaluation and Design Criteria), provided Phase Four concurrence to minimum scope, provide final plan approval. These approvals enable the District to apply for funding from the Board.

SITE VISIT COMPLETED BY STAFF

Staff accepted detailed reports from industry specialists and DSA approval in lieu of a site visit.

<u>AUTHORITY</u>

See Attachment A

RECOMMENDATION(S)

- 1. Approve the District's request for an Apportionment for Replacement funding for the seismic mitigation of Building B3 (Auditorium Building) and Building B4 (Arts and Music Building) at the Beverly Hills High School Site, pursuant to SFP Regulation Section 1859.82.2(b) as shown on Attachment B.
- 2. Provide that the District's Modernization eligibility will be reset for the Building B3 (Auditorium Building) and Building B4 (Arts and Music Building) to the date of Apportionment for this project.

<u>AUTHORITY</u>

Seismic Mitigation Program – Replacement Projects

(as of August 31, 2020)

Education Code (EC) Section 17075.10(a) states:

A school district may apply for hardship assistance in cases of extraordinary circumstances. Extraordinary circumstances may include, but are not limited to, the need to repair, reconstruct, or replace the most vulnerable school facilities that are identified as a Category 2 building, as defined in the report submitted pursuant to Section 17317, determined by the department to pose an unacceptable risk of injury to its occupants in the event of a seismic event.

SFP Regulation Section 1859.82 states, "A school district may apply for Facility Hardship, including Seismic Mitigation, Program assistance in cases of extraordinary circumstances that have caused an imminent health and safety threat."

SFP Regulation Section 1859.82.2 states that "A school district is eligible for funding to repair, reconstruct, or replace the Most Vulnerable Category 2 Buildings which were originally constructed to be used as School Facilities and pose an unacceptable risk of injury to its occupants in the event of seismic activity. Program eligibility is determined by the Division of the State Architect while determination of grant funding is determined by the Board based on the following criteria.

Notwithstanding Sections 1859.93 and 1859.93.1, all applications for the seismic mitigation of the Most Vulnerable Category 2 Buildings shall be funded in the order of receipt of an Approved Application for funding. Any grants provided for the purpose of this section shall be provided as a new construction project and allocated on a 50 percent state share basis."

SFP Regulation Section 1859.82.2(a) states,

- (a) Seismic mitigation projects must meet all of the following requirements:
- (1) The construction contract was executed on or after May 20, 2006;
- (2) The project funding provided shall be for the minimum work necessary to obtain DSA approval;
- (3) The School Building is designed for occupancy by students and staff; and
- (4) The DSA concurs with a report by a structural engineer, which identifies structural deficiencies that pose an unacceptable risk of injury to its occupants in a seismic event. The structural engineers report shall conform to the guidelines prepared by the DSA, in accordance with Education Code Section 17310.

If the unacceptable risk of injury is due to the presence of faulting, liquefaction or landslide, these hazards must be documented by a geological hazards report prepared by an engineering geologist in accordance with California Building Code, Part 2, Chapter 18, section 1803A and with concurrence of the California Geological Survey

SFP Regulation Section 1859.82.2(b) states in part, "To qualify for replacement funding for School Buildings, the district must submit an Approved Application for funding and either (1) or (2) below:

- (1) For School Buildings that are lost, destroyed, or unable to be repaired, ...
 (2) For School Buildings with interior square footage to be mitigated"

Facility	Elementary School Pupils	Middle School Pupils	High School Pupils
Multi-Purpose (includes food service)	5.3 sq. ft. per pupil minimum 4,000 sq. ft.	5.3 sq. ft. per pupil minimum 5,000 sq. ft.	6.3 sq. ft. per pupil minimum 8,200 sq. ft.
Toilet	3 sq. ft. per pupil minimum 300 sq. ft.	4 sq. ft. per pupil minimum 300 sq. ft.	5 sq. ft. per pupil minimum 300 sq. ft.
Gymnasium (includes shower/locker area)	N/A	12.9 sq. ft. per pupil minimum 6,828 sq. ft. maximum 16,000 sq. ft.	15.3 sq. ft. per pupil minimum 8,380 sq. ft. maximum 18,000 sq. ft.
School Administration	3 sq. ft. per pupil minimum 600 sq. ft.	3 sq. ft. per pupil minimum 600 sq. ft.	4 sq. ft. per pupil minimum 800 sq. ft.
Library/Media Center	2.3 sq. ft. per pupil plus 600 sq. ft., minimum 960 sq. ft.	3.3 sq. ft. per pupil plus 600 sq. ft. minimum 960 sq. ft.	4.3 sq. ft. per pupil plus 600 sq. ft. minimum 960 sq. ft.
Kindergarten Classrooms (including Transitional Kindergarten)	1,350 sq. ft. for each replacement classroom.	NA	NA
Classrooms (1 st -12 th grade)	960 sq. ft. for each replacement classroom	960 sq. ft. for each replacement classroom	960 sq. ft. for each replacement classroom
Computer instructional support area, Industrial and Technology/Education Laboratory	960 sq. ft. for each replacement classroom.	960 sq. ft. for each replacement classroom.	960 sq. ft. for each replacement classroom.
Laboratory Classrooms (including science and consumer home economics. (Does not include Industrial and Technology/Education Laboratory)	1,300 sq. ft. for each replacement classroom.	1,300 sq. ft. for each replacement classroom.	1,300 sq. ft. for each replacement classroom.

SFP Regulation Section 1859.82.2(b)(4)(C) states in part, "If the district qualifies for replacement funding, the funding may be used to rehabilitate the facility as long as the seismic hazard is fully mitigated."

Section 1859.61. Adjustments to the Modernization Baseline Eligibility.

- (I) Adjusted upon Board receipt of the local school board resolution acknowledging that the buildings have been removed from K-12 classroom use, as follows:
- (1) School Buildings and/or classrooms that receive replacement funding via the New Construction Grant or the Facility Hardship Square Footage Grant pursuant to Section 1859.82.1 or Section 1859.82.2.
- (2) School Buildings and/or classrooms that were originally included in the district's baseline eligibility and were later demolished or removed from classroom use due to health and/or safety concerns that meet the requirements of Regulation Section 1859.82.1 or 1859.82.2 as verified by OPSC, except the district did not have the current enrollment to support the replacement and funding of those School Buildings and/or classrooms.—School-Buildings and/or classrooms removed from K-12 classroom use that remain on the school site will be identified on a list published on OPSC's website.

For (I)(1) the building age shall be reset to the date of the Apportionment for the corresponding project. For (I)(2) the building shall be removed from the classroom inventory used to establish modernization eligibility at the site.

SAB Meeting: November 28, 2022

APPLICANT DATA

Applicant: Beverly Hills Unified **PTN:** 64311 - 73, 74

Application No:51/64311-00-007County:Los Angeles

School Name: BEVERLY HILLS HIGH Filing Basis: District-wide

	HISTORY OF PROJECT FUNDING						
	Fund Code	Proposition		Previously Authorized		Authorized This Action	State Apportionment This Action
State Share							
Seismic Mitigation Grant	001-2223	NA	\$		\$	16,229,280.00 \$	16,229,280.00
Applicant Share							
District Contribution						16,229,280.00	
Total			\$	0.00	\$	32,458,560.00 \$	16,229,280.00

APPLICATION DATA
PROGRAM GRANT DATA

Type of Project: High School Facility Hardship Replacement Other \$ 16,229,280.00

 Facility Hardship Replacement Other
 \$ 16,229,280.00

 Total State Share (50%)
 16,229,280.00

Addition to Existing Site: No Applicant Share (50%) 16,229,280.00

Recommended Acres: 41.2 Total Project Cost \$ 32,458,560.00

Existing Acres: 25.05

GF 2022/23

Fac. Hardship Replacement 0.00

Toilet (sq. ft.):

Funding Source:

Fac. Hardship Replacement 67,622.00

Other (sq.ft.):

STIPULATED TERMS & NEXT STEPS

A valid Fund Release Authorization (Form SAB 50-05) must be signed by the designated District Representative and must be received by the Office of Public School Construction prior to 11:59 p.m. within 180 calendar days of SAB approval of the Apportionment for this project. The form may be submitted electronically via OPSC Online or via email to OPSCApplicationReviewTeam@dgs.ca.gov.

The Applicant shall ensure that it is in compliance with all applicable laws, regulations and certifications it made on the program forms.

The Applicant is required to submit a signed Grant Agreement for the project prior to or concurrent with a valid Fund Release Authorization (Form SAB 50-05). Failure to submit an executed Grant Agreement and valid Form SAB 50-05 prior to the deadline shall result in the Apportionment being rescinded without further board action.

The Applicant is responsible for ensuring that the project is compliant with Prevailing Wage Monitoring and/or Labor Compliance Program requirements at the time construction contracts are executed and/or construction commenced.

REPORT OF THE EXECUTIVE OFFICER State Allocation Board Meeting, November 28, 2022

FACILITY HARDSHIP / REHABILITATION PROGRAM

SCHOOL DISTRICT DATA

School District: <u>Del Norte County Unified</u> Application Number: <u>58/61820-00-010</u>

Total District Enrollment: 3,794

County: Del Norte

School Name: <u>Joe Hamilton Elementary</u>

Project Grade Level: <u>K-5</u> Financial Hardship: <u>No</u>

TYPE OF REQUEST

State Allocation Board (Board) Conceptual Approval for a School Facility Program (SFP) Facility Hardship Program Rehabilitation Project

Estimated Total Project Cost: \$962,820.00 Estimated Cost to the State: \$577,692.00

DESCRIPTION

DESCRIPTION OF HEALTH AND SAFETY THREAT

A full electrical system assessment and report by Solomon Electric and Data, Inc., dated April 2022 identifies critical deficiencies in the electrical system, including multiple electrical service panels, throughout the Joe Hamilton Elementary School site. The failures include malfunctioning circuit breakers, failed grounding systems, and severe corrosion to critical components caused by water intrusion in several areas. The electrical report indicates that such failures and issues in the electrical equipment will likely require "correction carrying from the replacement of an individual component to the replacement of an entire system". Furthermore, the report notes that "Deficiencies in the physical condition of electrical equipment will expose staff, students, and equipment to the risk of electric shock", which renders such deficiencies "a direct threat to the life and safety of students and staff". A supplementary report by PBK investigated the sources of water intrusion and concluded "The adverse impact of the coastal climate has had a big impact on the current condition. Selection of materials has no doubt influenced the deterioration, in particular, exterior panels" and that "This has resulted in extensive corrosive damage to the exterior and interior of the panels. This issue would also create a life safety issue for those maintaining the electrical systems."

SCOPE OF PROJECT

The scope of the project conceptually includes the replacement of the failed electrical equipment on the Joe Hamilton Elementary School site and ancillary work as required to mitigate underlying water intrusion into the system.

STATUS OF SCHOOL SITE

The District is currently in the process of designing the plans for this project.

QUALIFYING CRITERIA

GOVERNMENT/STATE LEVEL CONCURRENCE

Crescent City Fire & Rescue has provided written concurrence to the industry specialist's findings regarding the condition of the electrical system and proposed recommended work to mitigate the health and safety threat.

Staff Supports the District's Request: Yes

SITE VISIT COMPLETED BY STAFF

Staff accepted detailed reports from an industry specialist in lieu of a site visit.

<u>AUTHORITY</u>

See Attachment A

RECOMMENDATION

Approve the District's request for a conceptual approval to replace the failed components of the electrical system at the Joe Hamilton Elementary School site, pursuant to the SFP Regulation Section 1859.82.3(a).

AUTHORITY

Facility Hardship Program Conceptual Approval – Rehabilitation Projects

Education Code (EC) Section 17075.10(a) states:

A school district may apply for hardship assistance in cases of extraordinary circumstances. Extraordinary circumstances may include, but are not limited to, the need to repair, reconstruct, or replace the most vulnerable school facilities that are identified as a Category 2 building, as defined in the report submitted pursuant to Section 17317, determined by the department to pose an unacceptable risk of injury to its occupants in the event of a seismic event.

SFP Regulation Section 1859.82 states:

"A school district may apply for Facility Hardship, including Seismic Mitigation, Program assistance in cases of extraordinary circumstances that have caused an imminent health and safety threat."

SFP Regulation Section 1859.82.1 states:

"A district is eligible for Facility Hardship funding to repair, replace, or construct School Buildings or related required components that are currently causing a health and safety threat to the students and/or staff. Projects solely to replace components that have reached the end of their useful life, perform routine maintenance or repair, issues resulting from the deferment of routine maintenance or repair, lack of current code compliance, or the addition of components that were not previously existing, do not meet the qualifying criteria of the program. However, this work may be incorporated into a qualifying Facility Hardship application if it is required to be completed to gain DSA approval."

SFP Regulation Section 1859.82.1(c) states:

Districts may qualify for funding to rehabilitate their School Buildings, components of School Buildings, or school site conditions. Factors to be considered by the Board may include (1) or (2) below:

- (1) School Buildings where the minimum cost to mitigate the health and safety threat and remain in the School Building is 50 percent or less of the Current Replacement Cost.
- (2) Components of the School Buildings or school sites conditions are causing a health and safety threat to students and/or staff.

SFP Regulation Section 1859.82.3 states:

A district may request approval from the Board to determine eligibility for facility hardship or seismic mitigation programs in advance of project funding. Board approval does not constitute a reservation of bond authority. Board approval only confirms the district meets the criteria in Section 1859.82.

- (a) To request conceptual approval for facility hardship projects, the district must submit an *Application For Funding* (Form SAB 50-04) indicating the request for conceptual approval and all documents listed below:
- (1) For replacement projects, all of the documents listed in Section 1859.82.1(b)(2)(A) through Section 1859.82.1(b)(2)(D).
- (2) For rehabilitation projects, all of the documents listed in Section 1859.82.1(c)(3)(A) through Section 1859.82.1(c)(3)(D)3.

137

REPORT OF THE EXECUTIVE OFFICER State Allocation Board Meeting, November 28, 2022

FACILITY HARDSHIP / REHABILITATION PROGRAM

SCHOOL DISTRICT DATA

School District: Konocti Unified School Name: Konocti Education Center

Application Number: <u>58/64022-00-001</u> Project Grade Level: <u>4-12</u> Total District Enrollment: <u>3,763</u> Financial Hardship: <u>No</u>

County: Lake

TYPE OF REQUEST

State Allocation Board (Board) Apportionment for a School Facility Program (SFP) Facility Hardship Program rehabilitation project.

Total Project Cost: \$566,053.33 Cost to the State: \$339,632.00

DESCRIPTION

DESCRIPTION OF HEALTH AND SAFETY THREAT

Two reports by ZFA Structural Engineers, dated September 17, 2021 and November 2021 respectively, identified the existence of structural deficiencies with the roof support system in the Multi-Purpose Building (Cornelison Event Center) at the Konocti Education Center site following a site visit on April 13, 2021. The report notes that the glulam truss that supports the roof over the building's entrance and open multi-purpose space had significant cracking and that the connections and members linked to this truss had subsequently become "severely damaged". The report states that the "truss failed due to a combination of poor construction and unconservative design" and states that the failed roof support system poses "an eminent risk to the occupants of the building". Following the site visit, the District used temporary shoring to "prevent the roof from collapsing". This report detailed the minimum work necessary to mitigate the health and safety threat of these structural deficiencies, which is the replacement of the truss paired with installation of adjacent new beams and additional foundation elements.

SCOPE OF PROJECT

The scope of the project includes replacement of the truss paired with installation of adjacent new beams and additional foundation elements.

STATUS OF SCHOOL SITE

The District anticipates completing construction of this project in November of 2022.

QUALIFYING CRITERIA

GOVERNMENT/STATE LEVEL CONCURRENCE

The Division of the State Architect has provided written concurrence that supports the industry specialist's findings and recommended work to mitigate the health and safety threat.

Staff Supports the District's Request: Yes

SITE VISIT COMPLETED BY STAFF

Staff accepted a detailed report from an industry specialist in lieu of a site visit.

<u>AUTHORITY</u>

See Attachment A

RECOMMENDATION

Approve the District's request for an Apportionment to replace of the truss and install adjacent new beams and additional foundation elements in the Multi-Purpose Building (Cornelison Event Center) at the Konocti Education Center site, pursuant to SFP Regulation Section 1859.82.1(c) as shown on Attachment B.

<u>AUTHORITY</u>

Facility Hardship Program – Rehabilitation Projects

(as of August 31, 2020)

Education Code (EC) Section 17075.10(a) states:

A school district may apply for hardship assistance in cases of extraordinary circumstances. Extraordinary circumstances may include, but are not limited to, the need to repair, reconstruct, or replace the most vulnerable school facilities that are identified as a Category 2 building, as defined in the report submitted pursuant to Section 17317, determined by the department to pose an unacceptable risk of injury to its occupants in the event of a seismic event.

SFP Regulation Section 1859.82 states, "A school district may apply for Facility Hardship, including Seismic Mitigation, Program assistance in cases of extraordinary circumstances that have caused an imminent health and safety threat."

SFP Regulation Section 1859.82.1 states that "a district is eligible for Facility Hardship funding to repair, replace, or construct School Buildings or related required components that are currently causing a health and safety threat to the students and/or staff. Projects solely to replace components that have reached the end of their useful life, perform routine maintenance or repair, issues resulting from the deferment of routine maintenance or repair, lack of current code compliance, or the addition of components that were not previously existing, do not meet the qualifying criteria of the program. However, this work may be incorporated into a qualifying Facility Hardship application if it is required to be completed to gain DSA approval."

SFP Regulation Section 1859.82.1(c) states,

Districts may qualify for funding to rehabilitate their School Buildings, components of School Buildings, or school site conditions. Factors to be considered by the Board may include (1) or (2) below:

- (1) School Buildings where the minimum cost to mitigate the health and safety threat and remain in the School Building is 50 percent or less of the Current Replacement Cost.
- (2) Components of the School Buildings or school sites conditions are causing a health and safety threat to students and/or staff.

Lake

SAB Meeting: November 28, 2022

Application No:

APPLICANT DATA

County:

Applicant:Konocti UnifiedPTN:64022 - 90

School Name: KONOCTI EDUCATION CENTER (AKA OAK HILL MS)

58/64022-00-001

HISTORY OF PROJECT FUNDING

<u>-</u>							State
	Fund	Proposition		Previously		Authorized	Apportionment
	Code			Authorized		This Action	This Action
State Share							
Facility Hardship Grant	001-2223	NA	\$		\$	339,632.00 \$	339,632.00
Applicant Share							
District Contribution						226,421.33	
Total			\$	0.00	\$	566,053.33 \$	339,632.00
Funding Source:	GF 2022/23		_		=		

APPLICATION DATE	ΓA	PROGRAM GR	RANT DATA	
Type of Project:	High School	Rehabilitation	\$	323,459.00
		Geographic Location	\$	16,173.00
		Total State Share (60%)		339,632.00
Recommended Acres:	26.9	Applicant Share (40%)		226,421.33
Existing Acres:	10.72	Total Project Cost	\$	566,053.33
Geographic Location:	5 %			

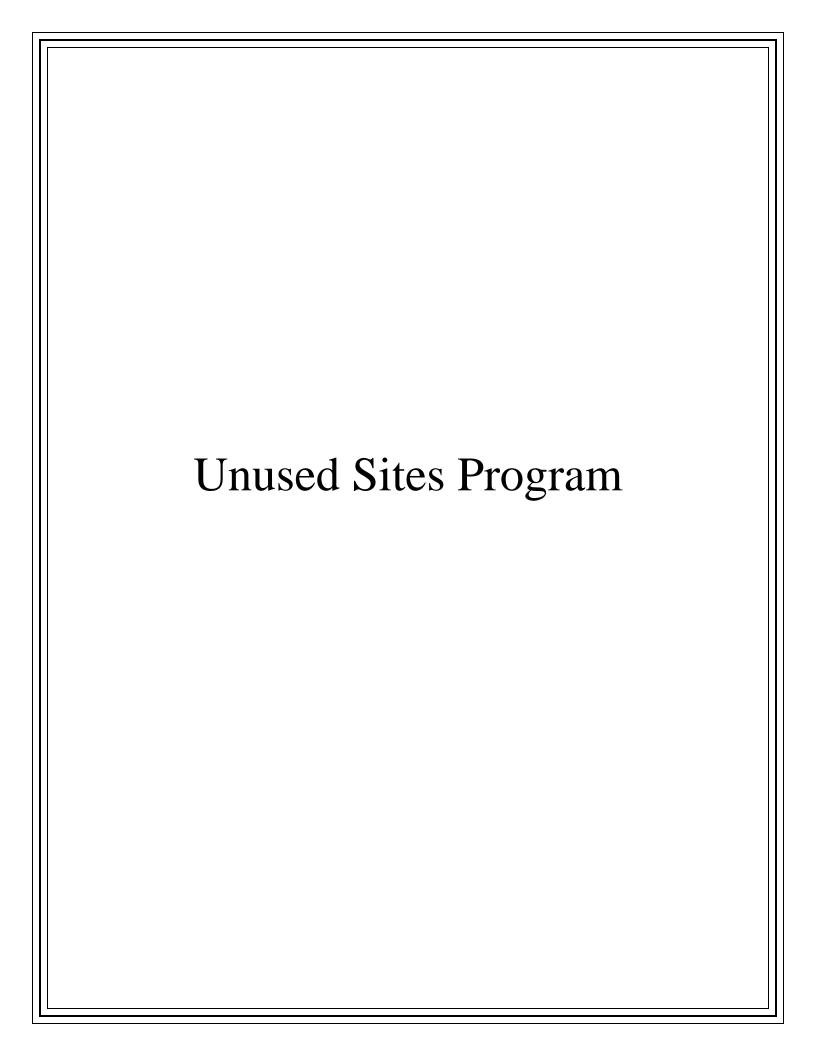
STIPULATED TERMS & NEXT STEPS

A valid Fund Release Authorization (Form SAB 50-05) must be signed by the designated District Representative and must be received by the Office of Public School Construction prior to 11:59 p.m. within 180 calendar days of SAB approval of the Apportionment for this project. The form may be submitted electronically via OPSC Online or via email to OPSCApplicationReviewTeam@dgs.ca.gov.

The Applicant shall ensure that it is in compliance with all applicable laws, regulations and certifications it made on the program forms.

The Applicant is required to submit a signed Grant Agreement for the project prior to or concurrent with a valid Fund Release Authorization (Form SAB 50-05). Failure to submit an executed Grant Agreement and valid Form SAB 50-05 prior to the deadline shall result in the Apportionment being rescinded without further board action.

The Applicant is responsible for ensuring that the project is compliant with Prevailing Wage Monitoring and/or Labor Compliance Program requirements at the time construction contracts are executed and/or construction commenced.



REPORT OF THE EXECUTIVE OFFICER State Allocation Board Meeting, November 28, 2022

UNUSED SITES

EXHIBIT/APPL. NO. 92/68478-00-000

San Francisco Unified – San Francisco County

PURPOSE OF REPORT

To present the District's request for the State Allocation Board (Board) to grant a refund of the 2019/20 and the 2020/21 Fiscal Years unused site assessment fees.

DESCRIPTION

The District was assessed an unused site fee totaling \$224,526 for the 2019/20 and 2020/21 Fiscal Years at the December 9, 2020 and the December 7, 2021 Board meetings, and were deducted from the District's State School Fund Apportionment during the months of February through May in 2021 and 2022. The District recently submitted documentation indicating that this District is leasing or sold these sites. Therefore, the District is eligible for a refund for the unused site assessment fees withheld for the 2019/20 and 2020/21 Fiscal Years.

<u>Site</u>	<u>Year</u>	Annual Payment	Recommendation
1101 Connecticut St.	2019/20	\$23,755	Refund
1440 Harrison St.	2019/20	\$24,508	Refund
5 th and Market	2019/20	\$60,889	Refund
1101 Connecticut St.	2020/21	\$25,109	Refund
1440 Harrison St.	2020/21	\$25,905	Refund
5 th and Market	2020/21	\$64,360	Refund

AUTHORITY

- Pursuant to Education Code (EC) Section 17223(a), "Whenever a school district has either begun to use an unused site or has sold that site within two years of the date the Controller, pursuant to Section 17222, has deducted a certified nonuse payment from the district's State School Fund apportionment, the State Allocation Board shall certify that fact to the Controller. The Controller shall then cease to withhold any additional payments and shall return to the district from the State School Site Utilization Fund the payments, without interest, which had been withheld for the particular site during the prior fiscal year"
- Pursuant to Education Code Section 17219(f), nonuse payments shall not be required for any year with respect to a schoolsite that was leased at least one-half of the days in that year in a manner that subjected the site to property taxes equal to the taxes that would have been paid if the site had been sold.

BACKGROUND

As required by law, all school districts are required to report any unused school sites to the Board annually. The school districts self-certify requests for waivers and reduction of fees based on certain criteria outlined in EC Section 17219. EC Section 17223(a) allows for districts to receive a refund for sites that a district has begun to use or has sold during the previous fiscal year.

STAFF ANALYSIS/STATEMENTS

The District has provided documentation to support its request.

RECOMMENDATION

Approve the District's request for a refund of the 2019/20 and 2020/21 Fiscal Years unused site assessment fees in the amount of \$224,526 and notify the State Controller's Office to refund the Annual Payment.

REPORT OF THE EXECUTIVE OFFICER State Allocation Board Meeting, November 28, 2022

UNUSED SITES PROGRAM ASSESSMENTS, ADDITIONS, WAIVERS, REDUCTION OF FEES AND DELETIONS

PURPOSE OF REPORT

To request the State Allocation Board (Board) approve the following reports:

- Unused School Site Payments (Attachment B)
- Waivers of Assessment of Fees for Unused School Sites (Attachment C)
- Reduction of Fees for Unused School Sites (Attachment D)
- Added Unused School Sites (Attachment E)
- Deleted Unused School Sites (Attachment F)

DESCRIPTION

Current statute requires all school districts to report their unused sites to the Board on an annual basis. Using the information provided, the school districts are assessed a fee for each unused site equal to one percent of the value of the site. A school district may request a waiver or a reduction of the fee for any site, provided that the school district meets certain criteria for the use of the site. School districts are also required to report any newly acquired site or sites that are no longer being used for school purposes. A site may be deleted from the Unused Sites Program when a school district sells a site, begins construction on a site or reopens a site for school purposes.

This item is requesting the Board approve the nonuse payments, waivers, reduction of fees, additions and deletions for unused school sites as shown on the attachments.

AUTHORITY

Please see Attachment A.

BACKGROUND

As required by law, all school districts are required to report any unused school sites to the Board annually. The school districts self-certify requests for waivers and reduction of fees based on certain criteria outlined in Education Code Section 17219. In addition, school districts are required to report any newly acquired or closed school sites. An unused school site may be deleted if a school district has sold, constructed a new school or reopened a previously closed school site.

Funds collected by the State Controller's Office are transferred to the State School Site Utilization Fund.

STAFF ANALYSIS/STATEMENTS

<u>Unused School Site Payments</u>

The school districts on Attachment B are being assessed unused school site fees based on the self-certified reports submitted to the Office of Public School Construction. This information will authorize the State Controller's Office to withhold an amount equal to the school districts' total assessed fee, in four equal installments, during the months of February through May as prescribed in law. A total of \$7,455,686 will be withheld for the Fiscal Year 2021/2022.

Waivers of Assessment of Fees for Unused School Sites

Attachment C lists school districts that have submitted self-certified documents requesting a waiver of the unused school site assessment due to the State. The school districts must meet any one of the following conditions to be eligible for a waiver:

- a) The school district has resolved to use the site for the purpose for which it was intended within a specified period of time (will be used within 1, 2 or 3 years);
- b) The site has a value less than the exemption amount of \$52,497 for the current Fiscal Year (below minimum);
- The school district has advertised the school site for sale and received no bids that, in the judgment of the Board, reflect the fair market value of the property (Attempted to sell);
- d) The site was used for at least one-half of the year for purposes as specified in law (community use, child care program);
- e) The site was leased for at least one-half of the year to a tenant that is paying possessory taxes on the site (leased to tenant); or,
- f) Nonuse payments would cause the school district to receive less than \$120 per pupil in average daily attendance in the school district during the preceding school year (Basic Aid).

Reduction of Fees for Unused School Sites

The school district listed on Attachment D is requesting a reduction of unused school site fees for either of the following reasons as self-certified by the school district:

- a) The payment of bond debt service costs that are directly related to the actual construction of school facilities; or,
- b) A modification of the adjusted value of the site.

If the debt service amount is less than the unused school site fee assessment, the specific percentage of reduction will be reflected on Attachment D.

Added Unused School Sites

The school districts on Attachment E have reported newly acquired school sites or closed school sites, as required by law. Newly acquired school sites will not be subject to an unused school site fee for a period of five years from the date of acquisition for elementary school districts with any grade combination of Kindergarten (K) through eight and for all unified school districts with sites designated for K through six. Any high school districts or unified school districts with sites designated for grades seven through twelve will not be assessed an unused school site fee for a period of seven years. Any unused school site that has previously been utilized as a school but is no longer in use for school purposes, will not be subject to an unused school site fee for a period of five years.

Deleted Unused School Sites

Attachment F lists the unused school sites that have been sold, have begun or completed construction, opened or reopened for school purposes, based on self-certification by the school districts. These school sites will no longer be assessed an unused school site fee.

RECOMMENDATIONS

- 1. Authorize the State Controller's Office to withhold each school district's nonuse payments as listed on Attachment B.
- 2. Approve the waivers as shown on Attachment C.
- 3. Approve the nonuse payment reductions as shown on Attachment D.
- 4. Approve the added unused school sites as shown on Attachment E.
- Approve the deletion of unused school sites as shown on Attachment F.

Education Code (EC) Section 17219. (a) Whenever a school district acquires or has acquired a site for school purposes, as determined by the State Allocation Board, and does not use the site within (1) five years of the date of acquisition for the kindergarten, if any, and any of grades 1 to 8, inclusive, maintained by an elementary school district or a unified school district, or, (2) seven years of the date of acquisition for any of grades 7 to 12, inclusive, maintained by a high school district or a unified school district, or if a school district has a site at any grade level that has previously been used but has not been used for school purposes within the preceding five years, the school district shall be subject to nonuse payments, unless the State Allocation Board, from time to time, makes a determination that the school district will utilize the property for the purpose for which it was intended within a reasonable period of time, in a specific amount for each additional year in which the site is retained and not used by the district beyond the foregoing specified periods, except the first additional year shall be deemed to end not earlier than April 30, 1973.

- (b) Payment shall not be required under this section as to any site having a value of twenty thousand dollars (\$20,000) or less. Commencing on January 1, 1988, and annually thereafter, the State Allocation Board shall increase this exemption figure by the amount of the current fiscal year inflation adjustment specified in Section 42238.1, if any.
- (c) The payments required shall be computed by the Executive Officer of the State Allocation Board and certified to the Controller, and payments shall be equal to one one-hundredth (1/100) of the original purchase price of the site modified by either a factor reflecting the change in assessed value of all lands in the state from the date of purchase of the site to the current date or any other factor that in the determination of the State Allocation Board is applicable to the site under consideration.
- (d) Whenever the State Allocation Board has determined that a school district in good faith has, within the preceding year, advertised the schoolsite for sale to the highest bidder pursuant to the provisions of Article 4 (commencing with Section 17455) of Chapter 4 of Part 10.5 and has received no bids that in the judgment of the State Allocation Board reflect the fair market value of the property, the Executive Officer of the State Allocation Board shall not compute any nonuse payments for the site for a period of one year beyond the date of the determination.
- (e) Nonuse payments shall not be required for any year with respect to a schoolsite that for one-half or more of the number of days of that year has been utilized for any of the following purposes:
- (1) By the school district, or by any other governmental entity pursuant to agreement with the school district, for school purposes, for use as a civic center, or for community playground, playing field, or other outdoor recreational purposes. "Civic center," for this purpose, means a site used for one or more of the purposes described in Section 40041.
- (2) By the State Allocation Board, pursuant to agreement with the school district, for the storage of emergency portable classrooms.
- (3) By the school district, or by any other public or private entity pursuant to agreement with the school district, for the operation of a child care program.
- (f) Nonuse payments shall not be required for any year with respect to a schoolsite that was leased at least one-half of the days in that year in a manner that subjected the

site to property taxes equal to the taxes that would have been paid if the site had been sold.

EC Section 17221. The amount of any nonuse payments required of any school district under Section 17219 shall be reduced, without regard to fiscal year, by the amount of the proceeds, resulting from the lease of district property that is subject to that section, that are expended by the district the payment of bond debt service costs that are directly related to the actual construction of school facilities.

EC Section 17222. The Controller shall, during the next fiscal year following that in which the Executive Officer of the State Allocation Board certifies to him or her the amount of payment, deduct the total amount of the payment of each district in equal amounts from each of the February, March, April and May installments of the apportionments made to the district from the State School Fund under Sections 46304, 46305, and 41050, Sections 41330 to 41343, inclusive, and Sections 41600 to 41972, inclusive, whichever are in effect. However, in no event shall the deductions exceed an amount which would result in a district's receiving, in any school year, from the State School Fund, less than one hundred twenty dollars (\$120) per pupil in average daily attendance in the district during the preceding school year. On order of the Controller, the amount so deducted shall be transferred to the State School Site Utilization Fund which is hereby created.

EC Section 17223. (a) Whenever a school district has either begun to use an unused site or has sold that site within two years of the date the Controller, pursuant to Section 17222, has deducted a certified nonuse payment from the district's State School Fund apportionment, the State Allocation Board shall certify that fact to the Controller. The Controller shall then cease to withhold any additional payments and shall return to the district from the State School Site Utilization Fund the payments, without interest, which had been withheld for the particular site during the prior fiscal year and the current fiscal year.

(b) If the school district begins to use or has sold the site more than two years after the aforesaid date, the State Allocation Board shall so certify to the Controller and no further payments shall be withheld as specified in Section 17222.

EC Section 17224. Any funds in the State School Site Utilization Fund, including interest, that are not subject to return to a school district pursuant to Section 17223 shall revert to the Deferred Maintenance Fund.

DISTRICT			
SITE		ASSESSED VALUE	ANNUAL PAYMENT
ALAMEDA			
61176 FREMONT UNIFIED			
DECOTO SITE (543-275	-4-4)	\$71,041,414	\$710,414
	FREMONT UNIFIED TOTAL:		 \$710,414
	FREMONT UNIFIED TOTAL.		\$710,414
75101 PLEASANTON UNIFI	ED		
	IENTARY (946-1350-013)	\$6,931,142	\$69,311
	PLEASANTON UNIFIED TOTAL:		\$69,311
64200 CAN LODENZO LINIE	IED.		
61309 SAN LORENZO UNIF MARTIN (Unknown)	IEU	\$7,156,094	\$71,561
WARTIN (OTKHOWII)		\$7,150,094	φτ1,301
	SAN LORENZO UNIFIED TOTAL	:	\$71,561
			¥: ·,••·
	ALAMEDA COUNTY TOTAL:		\$851,286
BUTTE			
BUITE			
75507 GRIDLEY UNIFIED			
RANDOLPH PROPERTY	/ (Unknown)	\$870,758	\$8,708
RANDOLPH PROPERTY		\$479,653	\$4,797
	GRIDLEY UNIFIED TOTAL:		\$13,505
61531 PARADISE UNIFIED			
	ELEMENTARY (Unknown)	\$207,841	\$2,078
ROSEWOOD (065-270-0	003-000)	\$1,780,384	\$17,804
	PARADISE UNIFIED TOTAL:		\$19,882
	THURST CHAILED TO TALE.		Ψ10,00 <u>2</u>
	BUTTE COUNTY TOTAL:		\$33,387
CALAVERAS			
61556 BRET HARTE UNION	HIGH		
COPPEROPOLIS HIGH		\$180,315	\$1,803
22	(00.000)	* 100,010	φ1,500
	BRET HARTE UNION HIGH TOT	AL:	\$1,803
61572 MARK TWAIN UNION		6000 000	
COPPER COVE DR. (06	1-025-013)	\$220,935	\$2,209
	MARK TWAIN UNION ELEMENT	ARY TOTAL:	 \$2,209
	IVAIN UNION ELEWENT	ANTIOTAL.	φ2,209
	CALAVERAS COUNTY TOTAL:		\$4,012
CONTRA COSTA			

DISTRICT SITE		ASSESSED VALUE	ANNUAL PAYMENT
61648 ANTIOCH UNIFIED			
CAMARA SCHL. SITE ()57-041-001 057)	\$3,499,187	\$34,
HILLCREST (052-460-0		\$1,086,237	\$10.
HILLCREST (032-400-0	12-9)	\$1,000,237	\$10
	ANTIOCH UNIFIED TOTAL:		\$45
61655 BRENTWOOD UNIO	N		
Fourth Middle School (0		¢6 072 251	\$60
Fourth Middle School (0	16-100-040/041)	\$6,073,351	φου
	BRENTWOOD UNION TOTAL:		\$60
 61721 LIBERTY UNION HIG	 6H		
NEW 5TH HIGH SCHOO		\$1,715,633	\$17
NEW HIGH #4 (018-310		\$4,036,827	\$40
14247 111811 114 (818 818		Ψ4,000,027	Ψ10
	LIBERTY UNION HIGH TOTAL:		\$57
61754 MT. DIABLO UNIFIED			
ALVES RANCH (11.26 A	CRES) (094-780-017-6)	\$2,040,184	\$20
	MT. DIABLO UNIFIED TOTAL:		\$20
61788 PITTSBURG UNIFIE			
HARBOR STREET (088	-300-018)	\$4,147,525	\$41
	PITTSBURG UNIFIED TOTAL:		\$41
61796 WEST CONTRA COS	L STA LINIFIED		
ADAMS MIDDLE (520-0		\$3,152,224	\$31
		\$2,994,295	
HARMON (RALPH) (SM			\$29
SEAVIEW ELEMENTAR	Y (403-482-043, 403)	\$8,691,033	\$86
	WEST CONTRA COSTA UNIFIE	ED TOTAL:	 \$148
	CONTRA COSTA COUNTY TO	「AL:	\$374
DORADO			
 	Y OFFICE OF EDUCATION		
TAHOE HOUSE (032-20		\$220,824	\$2
1AHOL HOUGE (032-20		ΨΖΖΟ,ΟΖ4	φ2
	EL DORADO COUNTY OFFICE	OF EDUCATION TOTAL:	\$2
	EL DORADO COUNTY TOTAL:		
	LL DURADO COUNTY TOTAL:		\$2
SNO			
73965 CENTRAL UNIFIED			
SIERRA/CONSTANCE (30619038,37,12)	\$2,686,783	\$26
	,		
	CENTRAL UNIFIED TOTAL:		\$26
	•	*	Page 2 of 2d 5

UNTY ISTRICT		
SITE	ASSESSED VALUE	ANNUAL PAYMENT
62117 CLOVIS UNIFIED		
MILLERTON NEW TOWN ELEMENTARY (300-541-04, 0	7 \$515,207	\$5, ²
WHELEITTOITTIE TOWN ELEIMENTANT (000-041-04, 0	Ψ010,201	
CLOVIS UNIFIED TOTAL:		\$5,
62166 FRESNO UNIFIED	#4 000 004	0.4.0
KONKEL PROJECT (331-13-20T)	\$1,399,294	\$13,
FRESNO UNIFIED TOTAL:		 \$13,
		4.0 ;
62265 KINGS CANYON JOINT UNIFIED		
10906 S FRANKWOOD AVE., REEDLEY (370-020-52)	\$302,933	\$3
DISTRICT OPERATIONS-ALTA (373-350-14)	\$1,089,183	\$10
IVINIOS CANIVONI IOINIT LINIETE	TO TALL	
KINGS CANYON JOINT UNIFIE	ED TOTAL:	\$13
75275 SIERRA UNIFIED		
MILLERTON (Unknown)	\$609,794	\$6
SIERRA ELEMENTARY (138-140-39)	\$102,440	\$1
SIERRA UNIFIED TOTAL:		\$7
7C770 WACHINGTON HAUFIED		
76778 WASHINGTON UNIFIED NEW MIDDLE SITE 1 (238-150-26 & 140)	\$699,648	\$6
	φ099,040	φυ
WASHINGTON UNIFIED TOTA	L:	\$6.
FRESNO COUNTY TOTAL:		<u></u> \$74,
ENN		
62646 PRINCETON JOINT UNIFIED		
CODORA SCHOOL (Unknown)	\$56,622	
(comment)	7-3,3	
PRINCETON JOINT UNIFIED T	OTAL:	(
GLENN COUNTY TOTAL:		
ERIAL		
63073 BRAWLEY ELEMENTARY		
PARKSIDE ESTATES (046-349-03-01)	\$1,235,043	\$12
BRAWLEY ELEMENTARY TOT	AL:	\$12
63107 CALIPATRIA UNIFIED		
CALIPATRIA HIGH - FARM (023-060-10)	\$167,918	\$1
	, , , , , , , , , , , , , , , , , , ,	
CALIPATRIA UNIFIED TOTAL:		\$1,
63214 SAN PASQUAL VALLEY UNIFIED		

COUNTY

DISTRICT

SITE **ASSESSED VALUE** ANNUAL PAYMENT OGILBY (Unknown) \$63,259 \$633 SAN PASQUAL VALLEY UNIFIED TOTAL: \$633 IMPERIAL COUNTY TOTAL: \$14.662 **KERN** 63412 DELANO JOINT UNION HIGH M.D.B. & M SITE (520-010-01-00-7) \$625,260 \$6,253 **DELANO JOINT UNION HIGH TOTAL:** \$6,253 63404 DELANO UNION ELEMENTARY CNG & MOT FACILITY (521-090-17/27) \$752,274 \$7,523 DELANO UNION ELEMENTARY TOTAL: \$7,523 63503 GREENFIELD UNION FUTURE SCHOOL SITE (518-040-12) \$2,378,028 \$23,780 New McKee Elementary (517-030-04) \$3,200,487 \$32,005 **GREENFIELD UNION TOTAL:** \$55,785 10157 KERN COUNTY OFFICE OF EDUCATION COTTONWOOD ROAD (170-270-18) \$1,402,533 \$14,025 KERN COUNTY OFFICE OF EDUCATION TOTAL: \$14.025 63552 LAKESIDE UNION LAKESIDE #4 (542-010-05-3) \$315,992 \$3,160 LAKESIDE #5 (27 ACRES) (542-010-07-9) \$876,312 \$8,763 LAKESIDE UNION TOTAL: \$11,923 63628 MARICOPA UNIFIED 42-280-05 (Unknown) \$460,952 \$4,610 MARICOPA UNIFIED TOTAL: \$4,610 63677 MOJAVE UNIFIED LOT 332 (Unknown) \$465,752 \$4,658 RED ROCK ELEMENTARY (181050048) \$1,220,768 \$12,208 MOJAVE UNIFIED TOTAL: \$16,866 63578 RICHLAND UNION ELEMENTARY SITE 5-KIRSCHENMANN (026-160-10) \$77,732 \$777 RICHLAND UNION ELEMENTARY TOTAL: \$777 73742 SIERRA SANDS UNIFIED WARD & DOWNS (Unknown) \$313,459 \$3,135

Unused Sites Assessments Fiscal Year 2021/2022

Attachment B

SITE	SSESSED VALUE	ANNUAL PAYMENT
SIERRA SANDS UNIFIED TOTAL:		\$3,
63776 SOUTHERN KERN UNIFIED		
SCRUGGS (Unknown)	\$379,163	\$3,
WILLOW SPRINGS ROAD (Unknown)	\$221,421	\$2
SOUTHERN KERN UNIFIED TOTAL:		 \$6
63792 STANDARD ELEMENTARY		
NEW SITE (Unknown)	\$1,236,503	\$12
STANDARD ELEMENTARY TOTAL:		 \$12
20000 TELIA OLIA DI LINUELED		
63826 TEHACHAPI UNIFIED	0.400.047	0.4
ALPINE FOREST SITE (325-031-01-00-7)	\$193,647	\$1
CHERRY LANE SITE (416-110-14)	\$317,649	\$3
MOUNTAIN MEADOWS SITE (223-272-01-00-1)	\$278,578	\$2
STALLION SPRINGS SITE 2 (318-200-01-00)	\$356,716	\$3
TEHACHAPI UNIFIED TOTAL:		 \$11
KERN COUNTY TOTAL:		\$150
		V.
IGS		
63875 ARMONA UNION ELEMENTARY		
NEVES DONATION (018-490-031)	\$1,210,553	\$12
ARMONA UNION ELEMENTARY TOT	AL:	 \$12
73932 REEF-SUNSET UNIFIED N/W TOWNSHIP (SEE FOLDER) (Unknown)	\$83,503	
17, W TOWNOTH (OLE FOLDER) (OHKHOWI)	ΨΟΟ,ΟΟΟ	
REEF-SUNSET UNIFIED TOTAL:		:
KINGS COUNTY TOTAL:		 \$12
S ANGELES		
64246 ANTELOPE VALLEY UNION HIGH		
70TH STR WEST & AVENUE 1 (77.33 ACRES) (3268-022-	\$3,744,480	\$37
HIGH SCHOOL #11 (3219-001-004, 00)	\$566,161	\$5 <i>1</i>
HIGH SCHOOL #11 (3219-001-004, 00)		
LEONA VALLEY (MESSER RANCH) (3206-006-900,901)	\$3,614,546 \$5,086,489	\$36 \$50
ANTELOPE VALLEY UNION HIGH TO	OTAL:	\$130
64345 CASTAIC UNION		
APN 3270-015-900 (Unknown)	\$75,910	Ç
	4	
APN 3270-017-904 (Unknown)	\$118,050	\$1

SITE	SSESSED VALUE	ANNUAL PAYMENT	
CASTAIC UNION TOTAL:		\$2	
64444 CULVER CITY UNIFIED			
BETSY ROSS ELEMENTARY (Unknown)	\$6,914,490	\$69	
WASHINGTON ELEMENTARY (Unknown)	\$5,453,038	\$54	
CULVER CITY UNIFIED TOTAL:		\$123	
64527 EL RANCHO UNIFIED			
MAIZELAND (6368-006-900)	\$1,070,211	\$10	
OBREGON EUGENE A (8123-001-909)	\$6,826,369	\$68	
PIO PICO ELEMENTARY (5272-018-900)	\$8,660,052	\$86	
EL BANQUO UNIFIED TOTAL			
EL RANCHO UNIFIED TOTAL:		\$165	
64568 GLENDALE UNIFIED			
GLENDALE ADMIN BLDG 15000 SQ FT 5642-017-902 (564	\$3,197,787	\$31	
UNNAMED ELEMENTARY (5640-006-015)	\$4,838,164	\$48	
0.111.1112 ===1.111.1111.1111.1111.1111.1	\$ 1,000,101		
GLENDALE UNIFIED TOTAL:		\$80	
64642 KEPPEL UNION ELEMENTARY			
CALIFORNIA CITY (Unknown)	\$59,233		
KEPPEL UNION ELEMENTARY TOTA	AL:		
64667 LANCASTER ELEMENTARY			
ELEMENTARY SITE #22 (3153-002-15,16,1)	\$4,782,403	\$47	
MIDDLE #21 (3153-010-900)	\$3,347,322	\$33	
	\$4,197,884		
SITE #24 (3105-017-900) SITE 19 (3176-20-900)	\$356,633	\$41 \$3	
3112 19 (3170-20-900)	φ330,033	Ψ	
LANCASTER ELEMENTARY TOTAL:		\$126	
64733 LOS ANGELES UNIFIED			
COLLINS (2146-004-904)	\$9,950,633	\$99	
ELA STAR #1 (5234-012-900)	\$61,763	Ψ0.0	
HARRISON STREET ELEMENTARY (5229-017-904)	\$65,194		
HIGHLANDER EL (2028-027-900)	\$8,218,008	\$82	
OSO EL (2151-014-900)	\$8,046,450	\$80	
PLATT RANCH EL (2047-007-900)	\$10,615,525	\$106	
2	ψ : σ,σ : σ,σ <u>=</u> σ		
LOS ANGELES UNIFIED TOTAL:		\$369	
75333 MANHATTAN BEACH UNIFIED			
POLLIWAG POND (4165-007-902)	\$20,561,395	\$205	
MANHATTAN BEACH UNIFIED TOTA	1:	 \$205	
	L.	φ203	
54840 NORWALK-LA MIRADA UNIFIED	ф40 050 000	-	
HOXIE SITE (8021-029-903)	\$10,959,900	\$109	
KLING ELEMENTARY (8038-028-90123)	\$15,378,135	\$153	
RANCHO (8061-035-900)	\$5,774,513	\$57	
NORWALK-LA MIRADA UNIFIED TO	TAI ·	 \$32°	
NOTAWALK-LA IVIII VADA OIVII ILD TO		ψ32	

DISTRICT	ASSESSED VALUE	ANNUAL PAYMENT
SITE	ASSESSED VALUE	ANNUAL PAYMENT
64857 PALMDALE ELEMENTARY	#0.000.007	Ф00.00
BLACKBIRD ELEMENTARY (3051-014-900, 90)	\$2,602,687	\$26,02
FREDERICK W. STRASBURG SCHOOL (3019-011-901	-92 \$4,205,873	\$42,05
PALMDALE ELEMENTARY TO	OTAL:	\$68,08
75341 REDONDO BEACH UNIFIED		
FULTON (Unknown)	\$4,454,844	\$44,54
PATTERSON SOUTH (Unknown)	\$5,990,991	\$59,91
REDONDO BEACH UNIFIED	TOTAL:	 \$104,45
TREBUINDO BENCIT CINITED	1017(2.	ψ10-1, 10
65102 WESTSIDE UNION ELEMENTARY		
4830 QUARTZ HILL ROAD (3101-017-011)	\$234,409	\$2,34
BELLVIEW (3001-005-901)	\$200,598	\$2,00
L-12 & 82ND STREET WEST (3248-022-002)	\$1,089,428	\$10,89
NEENACH ELEMENTARY (3275-013-903 & 3)	\$292,206	\$2,92
QUARTZ HILLL ROAD PROPERTY (3101-017-012)	\$216,383	\$2,16
TUMBLEWEED HEIGHTS (3262-015-900)	\$95,918	\$95
WESTSIDE LINION ELEMENT	TARY TOTAL:	
WESTSIDE UNION ELEMENT	ARY TOTAL:	\$21,28
65136 WILLIAM S. HART UNION HIGH		
SIERRA ESTATES II (2813-018-900)	\$3,261,693	\$32,61
VASQUEZ CANYON (CATTERALL) (3231-001-901)	\$926,698	\$9,26
WILLIAM S. HART UNION HIG	GH TOTAL:	 \$41,88
LOS ANGELES COUNTY TO	TAL:	\$1,761,88 ₀
ARIN		
LARKSPUR CORTE MADERA SCH (Unknown)	\$4,417,758	\$44,17
LARKSPUR-CORTE MADERA	A TOTAL:	\$44,17
MARIN COUNTY TOTAL:		\$44,17
ARIPOSA		
65532 MARIPOSA COUNTY UNIFIED		
COULTERVILLE HIGH (Unknown)	\$198,263	\$1,98
HORNITOS (011-190-005)	\$335,918	\$3,35
YAQUI GULCH (17-540-10)	\$457,754	\$4,57
YOSEMITE WEST (06-070-32)	\$182,954	\$1,83
MARIPOSA COUNTY UNIFIE	D TOTAL:	 #44 7E
MARIPUSA COUNTY UNIFIEL	D TOTAL:	\$11,75

UNTY			
DISTRICT		ASSESSED VALUE	ANNUAL PAYMENT
SITE		ASSESSED VALUE	ANNOAL FATMENT
RCED			
RCED			
65631 ATWATER ELEMENT	ARY		
ATWATER-JORDAN (05		\$433,156	\$4,
AVE ONE (005-110-14)		\$526,581	\$5
JUNIPER AVENUE (004-	-010-026)	\$106,747	\$1
001111 2111111 21102 (001		Ψ.00,1	
	ATWATER ELEMENTARY TOTA	L:	\$10
65748 LIVINGSTON UNION			
NEW SCHOOL SITE (04	17-170-011)	\$603,021	\$6
	LIVINGSTON UNION TOTAL:		\$6
OF 774 MEDOED OF CUTY ELEMA	ENTADY		
65771 MERCED CITY ELEM		¢074.652	ФО
PAULSON ROAD SITE A	APN 060-730-042 (Unknown)	\$974,652	\$9
	MERCED CITY ELEMENTARY TO	OTAL:	
	MERCED CITY ELEMENTARY TO	OTAL:	\$9
65789 MERCED UNION HIG	Ш		
TYLER RD. GERARD AV		\$3,389,546	\$33
TILLINID. GENARD AV	(239-130-010)	\$3,369,340	φου
	MERCED UNION HIGH TOTAL:		 \$33
	MERCED ONIONTHOR TOTAL.		ΨΟΟ
	MERCED COUNTY TOTAL:		\$60
ONTEREY			
66092 MONTEREY PENINSU	ULA UNIFIED		
	HO SAUCI (APN 259-091-011)	\$2,968,014	\$29
MONTEREY CO. HIDDE		\$4,639,088	\$46
	MONTEREY PENINSULA UNIFIE	D TOTAL:	\$76
66159 SALINAS UNION HIG		*	• • •
MIDDLE SCHOOL #5 (15	53-091-012)	\$4,320,455	\$43
	SALINAS UNION HIGH TOTAL:		
	SALINAS UNION HIGH TOTAL.		\$43
	MONTEREY COUNTY TOTAL:		\$119
VADA			
CCCZO DI EACANT DIDOE LU	AUGNI EL EMENTADY		
66373 PLEASANT RIDGE UI		¢00.704	
SHARON OAKS (Unknov	VII)	\$89,784	
	PLEASANT RIDGE UNION ELEM	IENITADY TOTAL:	
	FLEMOMNI KIDGE UNION ELEN	ILIVIANI IUIAL.	
	NEVADA COUNTY TOTAL:		

DUNTY DISTRICT			
SITE		ASSESSED VALUE	ANNUAL PAYMENT
RANGE			
66621 ORANGE UNIFIED			
WALNUT (Unknown)		\$415,998	\$4,16
	ODANIOE UNIFIED TOTAL		
	ORANGE UNIFIED TOTAL:		\$4,16
66670 SANTA ANA UNIFIED)		
MCKINLEY (Unknown)		\$542,455	\$5,42
	SANTA ANA UNIFIED TOTAL:		 ФЕ 40
	SANTA ANA UNIFIED TOTAL:		\$5,42
	ORANGE COUNTY TOTAL:		\$9,58
LACER			
66787 AUBURN UNION ELE			
ATWOOD (28.3 ACRES) (051-100-070)	\$1,185,848	\$11,85
	AUBURN UNION ELEMENTARY	TOTAL:	 \$11,85
	, reporter order elements at	1017.12.	Ψ11,00
66837 FORESTHILL UNION			
FORESTHILL SCHOOL	SITE #3 (007-045-084)	\$350,232	\$3,50
	FORESTHILL UNION ELEMENTA	ARY TOTAL:	 \$3,50
	TOTAL STRILL STRICK ELEMENT	TO TALL	φο,ου
66928 ROSEVILLE JOINT U			
TRANSPORTATION FA	CILITY - INDUSTRIAL BLVD (017-	1 \$1,469,135	\$14,69
	ROSEVILLE JOINT UNION HIGH	I TOTAL:	 \$14,69
	TOOLVILLE CONT. CITICAT HOLD	1017.6.	φ1-4,00
66944 TAHOE-TRUCKEE U			
KINGSWOOD ESTATE	(Unknown)	\$985,986	\$9,86
	TAHOE-TRUCKEE UNIFIED TOT	TAI ·	 \$9,86
	WHOLE THOUSE STATES TO		Ψ0,00
	PLACER COUNTY TOTAL:		
	PLACER COUNTY TOTAL:		\$39,91
LUMAS			
00000 BL 1111 C 1111 T-1			
66969 PLUMAS UNIFIED FEATHER RIVER MIDD	 E (126.050.045)	\$1,240,920	\$12,40
FEATHER RIVER WIDD	LL (120-030-043)	φ1,240,920	\$12,40
	PLUMAS UNIFIED TOTAL:		\$12,40
	PLUMAS COUNTY TOTAL:		 \$12,40
			¥ 1=1 1 0
VERSIDE			
			157

COUNTY

DISTRICT

STRICT SITE	ASSESSED VALUE	ANNUAL PAYMENT
66985 BANNING UNIFIED		
538-280-002-8 (538-280-002-8)	\$559,412	\$5,
778 W. WESTWARD AVENUÉ (543-030-001)	\$385,112	\$3,
BANNING UNIFIED TOTAL:		\$9,
BANKING OTHER POTALE.		Ψ0,
66993 BEAUMONT UNIFIED	4070.057	40
FOURTEENTH STREET (414-070-001)	\$279,857	\$2,
LOMA LINDA ELEMENTARY (421-120-009)	\$279,857	\$2,
PENNSYLVANIA PROPERTY (419-360-030, 418)	\$333,165	\$3
BEAUMONT UNIFIED TOTAL:		\$8
37033 CORONA-NORCO UNIFIED		
RANCHO SERRANO HIGH (283-150-016,017)	\$1,708,923	\$17
CORONA-NORCO UNIFIED TOT	AL:	\$17
37058 DESERT SANDS UNIFIED		
AVE 39 ELEMENTARY (#6) (679-110-001)	\$6,004,340	\$60
SOUTHWEST INDIO (MADISON STREET) (649-270-1 & 64	\$2,707,148	\$27
DECEDT CANDO LINIEIED TOTA		
DESERT SANDS UNIFIED TOTA	L:	\$87
87082 HEMET UNIFIED		
GIBBEL ELEMENTARY (454-400-001)	\$509,595	\$5
HEMET UNIFIED TOTAL:		 \$5
TIEWET ONLIED TOTAL.		ΨΟ
75176 LAKE ELSINORE UNIFIED		
HAYMAN (JEAN) ELEMENTARY (366-070-005)	\$1,058,024	\$10
WASSON CANYON (349-41-005)	\$180,264	\$1
LAKE ELSINORE UNIFIED TOTA	L:	 \$12
37173 PALM SPRINGS UNIFIED	0.400, 475	0.4
KAREN STREET SCHOOL (667-100-006-8)	\$403,175	\$4
PALM DESSERT SCHOOL SITE (653-260-024,025,)	\$4,244,114	\$42
RAMON ROAD 80 ACRES (670-230-006-4)	\$10,469,183	\$104
PALM SPRINGS UNIFIED TOTAL	<u>:</u>	\$151
7207 PERRIS UNION HIGH		
PROPOSED MIDDLE SCHOOL #2 (Unknown)	\$2,613,143	\$26
PERRIS UNION HIGH TOTAL:		 \$26
		
0330 RIVERSIDE COUNTY OFFICE OF EDUCATION	00.110.100	
Jurupa RLC (170-140-041, 042)	\$2,410,469	\$24
RIVERSIDE COUNTY OFFICE O	F EDUCATION TOTAL:	\$24
67215 RIVERSIDE UNIFIED		
GLESS RANCH PROPERTY (Unknown)	\$6,561,189	\$65
VICTORIA/CENTRAL PROPERTY (Unknown)	\$6,846,458	\$68

DISTRICT		
SITE	SSESSED VALUE	ANNUAL PAYMENT
RIVERSIDE UNIFIED TOTAL:		\$134,07
67249 SAN JACINTO UNIFIED		
MEGAN COPE ELEMENTARY (433-110-028)	\$404,735	\$4,04
WARREN COVE K-8 (431-250-053)	\$1,593,642	\$15,93
SAN JACINTO UNIFIED TOTAL:		\$19,98
RIVERSIDE COUNTY TOTAL:		\$495,51
ACRAMENTO		
67314 ELK GROVE UNIFIED		
	£469.202	ΦA 60
APN 121-0110-002 (121-0110-002)	\$468,203	\$4,68
VINEYARD POINT (066-0080-026)	\$4,161,577	\$41,6
FLIX ORONG INVESTED TOTAL		
ELK GROVE UNIFIED TOTAL:		\$46,29
CZOAO CALT IOINT LINICALELENENTARY		
67348 GALT JOINT UNION ELEMENTARY	00.407.040	40.4.0-
JEFF JENNINGS (148-0140-044)	\$2,197,216	\$21,97
GALT JOINT UNION ELEMENTARY T	OTAL:	\$21,97
75000 NATOMAC LINIEIED		
75283 NATOMAS UNIFIED	40.475.400	404 75
NORTHPOINTE MIDDLE (225-1060-024,025)	\$6,475,406	\$64,75
NATOMAS UNIFIED TOTAL:		\$64,75
07404 DODLA ELEMENTADY		
67421 ROBLA ELEMENTARY	***	# 00.44
NORWOOD SITE (237-0380-01900&0)	\$2,841,092	\$28,41
DODLA ELEMENTADY TOTAL		***************************************
ROBLA ELEMENTARY TOTAL:		\$28,41
ZOSOS TWIN DIVEDO LINIEIO		
76505 TWIN RIVERS UNIFIED	#40 F00 F57	A405.00
EAST NATOMAS EDUCATIONAL COMPLEX 34 ACRES (2	\$10,592,557	\$105,92
EAST NATOMAS EDUCATIONAL COMPLEX 35ACRES (2	\$10,791,301	\$107,91
EAST NATOMAS EDUCATIONAL COMPLEX 7.5 ACRES (\$5,226,043	\$52,26
EAST NATOMAS EDUCATIONAL COMPLEX 7.7 ACRE (20	\$10,219,695	\$102,19
MEISTER (225-0170-029)	\$2,592,837	\$25,92
TERRACE PARK ELEMENTARY (201-0300-102, 10)	\$6,882,853	\$68,82
TA/0.1 B1/ (TD0.1 11 11 TD TC T)		*
TWIN RIVERS UNIFIED TOTAL:		\$463,05
SACRAMENTO COUNTY TOTAL:		\$624,48
AN BERNARDINO		
67587 ADELANTO ELEMENTARY		
	\$1 156 E6E	Φ4 <i>4 Ε</i> 6
New Elementary Site #24 (3128-391-01)	\$1,156,565	\$11,56
PALMER & EL MIRAGE (457-251-16)	\$247,050	\$2,47
ADELANTO EL EMENTADY TOTAL		
ADELANTO ELEMENTARY TOTAL:		\$14,03

STRICT SITE		ASSESSED VALUE	ANNUAL PAYMENT
5077 APPLE VALLEY UNI			
APN: 441-041-35 (441-0		\$126,745	\$1
RANCHERIAS SITE (44	1-041-02)	\$1,573,665	\$15
	APPLE VALLEY UNIFIED TOTA	L:	\$17
3858 BAKER VALLEY UNI		\$00.0E0	
MOUNTAIN PASS ELEI	VIENTAKY (UNKNOWN)	\$83,958	
	BAKER VALLEY UNIFIED TOTA	Ĺ:	:
7611 BARSTOW UNIFIED		\$404 = 11	
SCHOOL FARM (Unkno	own)	\$481,514	\$ ²
	BARSTOW UNIFIED TOTAL:		\$4
7652 CHAFFEY JOINT UN	IION HIGH N SEVAINE FONTANA) (228-021-2	\$ \$10,310,968	\$103
THIGH SCHOOL #9 (SAI			
	CHAFFEY JOINT UNION HIGH	TOTAL:	\$103
5044 HESPERIA UNIFIED		#044.055	**
	CRES (3046-101-23,24,1)	\$641,855	\$6
EL CENTRO 13.49 ACF		\$506,351	\$5
JUNIPER STREET (041		\$306,213	\$3
PATHWAYS (0413-161-	·18)	\$617,276	\$6
	HESPERIA UNIFIED TOTAL:		\$20
7777 MORONGO UNIFIED			
2 MILE ROAD/ENCELIA		\$97,359	
	MORONGO UNIFIED TOTAL:		
7801 NEEDLES UNIFIED			
AMBOY ELEMENTARY	(055-613-10)	\$87,213	
ESSEX ELEMENTARY		\$139,933	\$^
	NEEDLES UNIFIED TOTAL:		 \$2
 - 17868 RIM OF THE WORLI	UNIFIED		
CRESTLINE ELEMENT		\$347,743	\$3
	RIM OF THE WORLD UNIFIED	TOTAL:	 \$(
7876 SAN BERNARDINO	CITY UNIFIED		
HIGHLAND-CYPRESS		\$161,775	\$1
	SAN BERNARDINO CITY UNIFI	ED TOTAL:	 \$
0363 SAN BERNARDINO	 COUNTY OFFICE OF EDUCATION	N	
Adelanto Early Educatio		\$155,643	\$´
APPLE VALLEY COUN		\$1,504,544	\$15
	JNITY DAY (2328-103-02)	\$579,338	\$5
	nter (1013-421-09 to12)	\$3,112,849	\$31

DISTRICT	A 0.050.05D \ /ALLIE	ANNUAL DAYAFAIT
	ASSESSED VALUE	ANNUAL PAYMENT
HESPREIA EARLY ED CENTER (3072-241-17)	\$864,679	\$8,6
HIGHLAND COMMUNITY (1191-201-12)	\$864,679	\$8,6
VICTORVILLE CENTRAL COMMUNITY (0477-132-47)	\$373,540	\$3,7
yucca valley cds (0601-551-27)	\$1,531,719	\$15,3
SAN BERNARDINO COUNTY OFFI	CE OF EDUCATION T	 \$89,8
73957 SNOWLINE JOINT UNIFIED		
PROPERTY ON CAUGHLIN ROAD (3102-431-03, 04)	\$218,398	\$2,1
PROPERTY ON DUNCAN ROAD (3098-311-11-0000)	\$386,236	\$3,8
PROPERTY ON GOSS ROAD (3069-141-12-0000)	\$164,689	\$1,6
PROPERTY ON LA MESA (APN 02, 03, 04, 05, 06) (3097-3	\$178,762	\$1,7
PROPERTY ON LA MESA (APN 02, 03, 04, 03, 00) (3097-391-07-0	\$79,882	\$7,4 \$7
PROPERTY ON LUNA & BELLFLOWER (3133-131-08)	\$232,959	\$2,°
PROPERTY ON CLIVINE & ASTER (3133-181-07)	\$61,476	φ2,· \$6
PROPERTY ON WHITE ROAD (3065-561-07)	\$839,577	\$8,
YUCCA TERRACE PROPERTY (3065-441-01)	\$302,386	\$3,
SNOWLINE JOINT UNIFIED TOTAL		 \$24,
SNOWLINE JOINT UNIFIED TOTAL	··	φ 2 4,ι
67918 VICTOR ELEMENTARY		
ADDITIONAL LAND - GTE (0480-021-50,51)	\$123,525	\$1,:
ADDITIONAL LAND - IR/AC (477-393-01)	\$96,844	\$
LOCUST PROPERTY (3093-231-03-0000)	\$7,325,322	\$73,
MOJAVE VISTA ELEMENTARY (0478-021-17-0000)	\$1,325,841	\$13,
SANDSTONE (3104-231-07-0000)	\$211,643	\$2,
VICTOR ELEMENTARY TOTAL:		\$90,
SAN BERNARDINO COUNTY TOTA	AL:	 \$374, <i>i</i>
N DIEGO		
68338 SAN DIEGO UNIFIED		
CAMP ELLIOTT 2-JR.HIGH (368-010-03)	\$9,379,735	\$93,
SERRA ELEM. (672-450-34)	\$99,091	 \$
SERVA ELLIW. (072-450-54)	ψ59,031	Ψ
SAN DIEGO UNIFIED TOTAL:		\$94,
68361 SANTEE ELEMENTARY		
ELLIOTT #2 (Unknown)	\$207,892	\$2,
SUMMIT SITE (37821013,07,35)	\$4,212,123	\$42,
SANTEE ELEMENTARY TOTAL:		 \$44,
COAAA CWEETWATER LINION LIICU		
68411 SWEETWATER UNION HIGH HUNTE (643-612-15)	\$46,981,973	\$469,
	Ψτυ,συ 1,στο	, \$409,
SWEETWATER UNION HIGH TOTA	AL:	\$469,
75614 VALLEY CENTER-PAUMA		
NON-ROAD APN 188-141-21 (188-141-21)	\$1,831,803	\$18,
VALLEY OF NITED DALIMA TOTAL		
VALLEY CENTER-PAUMA TOTAL:		\$18,3

DISTRICT			
SITE		ASSESSED VALUE	ANNUAL PAYMENT
	SAN DIEGO COUNTY TOTAL:		\$627,
AN FRANCISCO			
20170 0111 57110100	0.11115		
68478 SAN FRANCISC		44.005.500	440
1235 MISSION STF		\$4,335,599	\$43,
	WTON SITE (1030 Lot 1937)	\$591,506	\$5,
SIR FRANCIS DRA	KE ANNEX (4700 Lot 8)	\$2,513,527	\$25,
	SAN FRANCISCO UNIFIED TOT	AL:	\$74,
	SAN FRANCISCO COUNTY TO	TAL:	 \$74,
AN JOAQUIN			¥··,
68585 LODI UNIFIED	EEK WEST STOCKTON (084-060-07)	#2 0E7 470	\$39,
	NTARY (027-400-02)	\$3,957,179 \$5,929,237	
DANOUSSI MIDDI	E SCHOOL SITE (084-050-13)	\$8,430,631	\$59, \$84,
PANOUSSI MIDDL	E SCHOOL SITE (084-050-13)	\$8,430,631	Φ04 ,
	LODI UNIFIED TOTAL:		\$183,
68676 STOCKTON UN	IFIED		
CARPENTER ROA	D/HERNANDEZ ELEMENTARY (179-0	9 \$474,647	\$4,
	STOCKTON UNIFIED TOTAL:		\$4,
	SAN JOAQUIN COUNTY TOTAL	<u>:</u>	\$187,
AN LUIS OBISPO			
68759 LUCIA MAR UNI			
ROSEMARY CRAIC	G MIDDLE (091-181-031-4-2)	\$4,197,884	\$41,
	LUCIA MAR UNIFIED TOTAL:		 \$41,
75457 PASO ROBLES	JOINT UNIFIED		
MARGARET GATE	S SCHOOL (25-392-014,15,16)	\$3,393,147	\$33,
	PASO ROBLES JOINT UNIFIED	TOTAL:	\$33,
	SAN LUIS OBISPO COUNTY TO	DTAL:	 \$75,
AN MATEO	2.2.2.2.0 22.0.0 200		Ψ1 0 ,
69013 SAN BRUNO PA			
	L (019-270-260&270)	\$927,904	\$9,

DISTRICT SITE	ASSESSED VALUE	ANNUAL PAYMENT
SAN BRUNO PARK ELEMENTAF	RY TOTAL:	 \$9,27
69039 SAN MATEO-FOSTER CITY		
KNOLLS SCHOOL (Unknown)	\$4,297,648	\$42,97
SAN MATEO-FOSTER CITY TOT	AL:	\$42,97
69070 SOUTH SAN FRANCISCO UNIFIED		
SERRA VISTA ELEMENTARY (091-231-070)	\$427,847	\$4,27
SOUTH SAN FRANCISCO UNIFI	ED TOTAL:	\$4,27
SAN MATEO COUNTY TOTAL:		\$56,53
NTA BARBARA		
69146 CARPINTERIA UNIFIED BAILARD AVENUE PARCEL #1-080-45 AND 46 (1-080-45)	\$7,903,036	\$79,03
CARPINTERIA UNIFIED TOTAL:	φτ,900,000	 \$79,03
75010 CUYAMA JOINT UNIFIED		, .,
4753 CEBRIAN (149-072-07-001-2)	\$79,529	\$79
4814 MORALES (149-061-12-001-6)	\$79,892	\$79
4825 CEBRIAN (149-063-05-001-0)	\$71,623	\$71
4825 MORALES (149-062-05-001-5) 4826 SISQUOC (149-035-20-001-0)	\$76,534 \$56,618	\$76 \$56
4831 MORALES (149-062-04-001-8)	\$78,816	\$78
CUYAMA JOINT UNIFIED TOTAL	<u>:</u>	\$4,42
69229 LOMPOC UNIFIED		
ARTESIA (Unknown)	\$1,189,140	\$11,89
LOMPOC UNIFIED TOTAL:		\$11,89
69344 VISTA DEL MAR UNION ELEMENTARY ADJOINING VISTA DEL MAR (Unknown)	\$1,846,238	\$18,46
VISTA DEL MAR UNION ELEMEI	NIARY IOTAL:	\$18,46
SANTA BARBARA COUNTY TO	TAL:	\$113,81
NTA CLARA		
69385 CAMBRIAN		
METZLER ELEMENTARY (Unknown)	\$7,022,744	\$70,22
CAMBRIAN TOTAL:		\$70,22
69468 FREMONT UNION HIGH		

COUNTY

DISTRICT

SITE		ASSESSED VALUE	ANNUAL PAYMENT
SUNNYVALE HIGH (Unk	(nown)	\$15,746,445	\$157,46
	FREMONT UNION HIGH TOTAL		 \$157,46
			Ψ101,10
69641 PALO ALTO UNIFIED			
525 SAN ANTONIO ROA		\$15,326,774	\$153,26
FREEMONT HILLS (Unk GARLAND ELEMENTAR		\$5,883,267 \$1,012,151	\$58,83 \$10,12
GARLAND ELEWENTAN	(02493)	\$1,012,131	φ10,12
	PALO ALTO UNIFIED TOTAL:		\$222,22
69666 SAN JOSE UNIFIED			
CAGLIA UNDEVELOPEI) SITE (701-34-001)	\$7,074,874	\$70,74
HACIENDA ELEMENTAR		\$1,231,678	\$12,3°
HENDERSON ELEMENT		\$2,656,062	\$26,56
	CAN JOSE LINIEIED TOTAL.		
	SAN JOSE UNIFIED TOTAL:		\$109,62
	SANTA CLARA COUNTY TOTAL	<u> </u> L:	\$559,54
SOLANO			
70565 TRAVIS UNIFIED			
GOLDRIDGE (0166-200-	.500)	\$2,990,000	\$29,90
SOUTH TOWN - PAPIN		\$5,790,270	\$57,90
		75,105,210	
	TRAVIS UNIFIED TOTAL:		\$87,80
	SOLANO COUNTY TOTAL:		\$87,80
ONOMA			
73882 COTATI-ROHNERT P	PARK UNIFIED		
	ATH PROPERTY) (143-040-082-00	\$986,324	\$9,86
SEQUOIA & HAYES LOT	Г (04525306160513)	\$8,208,614	\$82,08
	COTATI-ROHNERT PARK UNIFI	ED TOTAL:	\$91,94
70912 SANTA ROSA ELEME			
FIR RIDGE ELEMENTAR	RY (D40-070-21)	\$888,248	\$8,88
	SANTA ROSA ELEMENTARY TO	DTAL:	\$8,88
	SONOMA COUNTY TOTAL:		\$100,83
STANISLAUS			
75564 OAKDALE JOINT UN	FIFD		
ACKLEY CIRCLE (64-62		\$1,324,586	\$13,24
BRIDLE RIDGE (063-060) 006)	\$988,204	\$9,88

DUNTY			
DISTRICT SITE		ASSESSED VALUE	ANNUAL PAYMENT
	OAKDALE JOINT UNIFIED TOTA	AL:	\$23,12
71217 PATTERSON JOIN	T LINIEIED		
NEW ELEMENTARY		\$495,084	\$4,99
	PATTERSON JOINT UNIFIED TO	OTAL:	\$4,99
71233 ROBERTS FERRY	TINION ELEMENTARY		
LA GRANGE SCHOO		\$789,846	\$7,8
	ROBERTS FERRY UNION ELEM	MENTARY TOTAL:	\$7,89
71290 SYLVAN UNION E	I EMENITADY		
	DOL SITE #12 (083-004-089)	\$3,918,082	\$39,18
		\$ 75,515,552	
	SYLVAN UNION ELEMENTARY	TOTAL:	\$39,18
+ +	STANISLAUS COUNTY TOTAL:		\$75,15
JTTER			
71464 YUBA CITY UNIFIE	=D		
GROVE/BOGUE ROA		\$3,506,210	\$35,06
	0 & PEORIA DR (55-010-040)	\$259,405	\$2,59
	YUBA CITY UNIFIED TOTAL:		\$37,65
	SUTTER COUNTY TOTAL:		 \$37,65
EHAMA			,,,,
	OFFICE OF EDUCATION		
JACKSON STREET (I	Unknown)	\$644,131	\$6,4 ²
	TEHAMA COUNTY OFFICE OF	EDUCATION TOTAL:	\$6,44
	TEHAMA COUNTY TOTAL:		\$6,44
JLARE			
71795 ALLENSWORTH E	LEMENTARY		
	OOL K-6 333-350-019 (333-350-019)	\$68,246	\$68
	ALLENSWORTH ELEMENTARY	TOTAL:	 \$68
74000 AL DAVIGUES			
71803 ALPAUGH UNIFIE		\$432,694	\$4,32
FUTURE FAA SITE (3	011-000-002)	φ432,094	
+ +	ALPAUGH UNIFIED TOTAL:		\$4,32

COUNTY

STRICT SITE	ASSESSED VALUE	ANNUAL PAYMENT
TERRET FARMERON (ILLE LINUEIER		
75325 FARMERSVILLE UNIFIED		
FUTURE MIDDLE 053 (129-010-11)	\$227,824	\$2
FUTURE MIDDLE 054 (129-010-054)	\$96,844	!
FUTURE MIDDLE 055 (129-010-055)	\$222,891	\$2
FUTURE MIDDLE 056 (129-010-056)	\$222,891	\$2
FUTURE MIDDLE 057 (129-010-057)	\$213,503	\$2
FUTURE MIDDLE 058 (129-010-058)	\$151,823	 \$1
FUTURE MIDDLE 059 (129-010-059)	\$96,844	· ·
FUTURE MIDDLE 060 (50000)	\$96,844	
FUTURE MIDDLE 061 (129-010-061)	\$96,844	
1 0 1 0 NE WILDDEE 001 (129-010-001)	\$90,044	
FARMERSVILLE UNIFIED TOTAL	:	\$14
71944 HOPE ELEMENTARY		
ORANGE GROVE SITE (303-060-011-000)	\$290,532	\$2
OTATOL ONOVE SITE (303-000-011-000)	Ψ290,332	Ψ2
HOPE ELEMENTARY TOTAL:		 \$2
THE ELEMENTARY TO THE		Ψ
75523 PORTERVILLE UNIFIED		
K-8 GRAMMAR SCHOOL (254-010-014,049)	\$1,729,363	\$17
PORTERVILLE UNIFIED TOTAL:		 \$17
TOTALE ON TESTOTAL		4.
2090 ROCKFORD ELEMENTARY		
ROCKFORD SCHOOL (240-150-19)	\$834,431	\$8
ROCKFORD SCHOOL 8 ACRES (236-150-010-000)	\$226,486	\$2
ROCKFORD ELEMENTARY TOTAL	AL:	\$10
72132 SPRINGVILLE UNION ELEMENTARY		
SPRINGVILLE ELEMENTARY (18/28454019)	\$724,284	\$7
OF THITOTIEE ELEMENTATION (10/20-10-10)	Ψ12-1,20-1	
SPRINGVILLE UNION ELEMENTA	ARY TOTAL:	\$7
72231 TULARE CITY ELEMENTARY		
	¢2 925 021	ቀንያ
COTTONWOOD PROPERTY (184100009000)	\$2,825,921	\$28
SEMINOLE/MORRISON PROPERTY (172-010-037)	\$1,352,364	\$13
TULARE CITY ELEMENTARY TO	ΤΔΙ ·	 \$4`
TOLARE OTT ELLIVERTARY TO	IAL.	ΨΤ
2256 VISALIA UNIFIED		
GIDDINGS/FERGUSON (090-300-032-000)	\$534,166	\$
HOUSTON/ROAD 152 (103-040-040-000)	\$599,448	\$5
LOVERS LANE (127-010-044-000)	\$504,341	\$\$
LOVERS LANE/MILL CREEK (098-070-035-000)	\$1,449,288	\$14
VISALIA UNIFIED TOTAL:		\$30
TULARE COUNTY TOTAL:		\$129
LUMNE		
72348 COLUMBIA UNION ELEMENTARY		

COUNTY

DISTRICT SITE **ASSESSED VALUE** ANNUAL PAYMENT MIDDLE SCHOOL SITE (UNNAMED) (33-090-01) \$1,051,858 \$10,519 SPRINGFIELD COMMUNITY DAY SCHOOL (033-090-04-0 \$423,740 \$4,237 COLUMBIA UNION ELEMENTARY TOTAL: \$14,756 72389 SONORA UNION HIGH EAST SONORA (Unknown) \$5,442,109 \$54.421 SONORA UNION HIGH TOTAL: \$54,421 **TUOLUMNE COUNTY TOTAL:** \$69,177 **VENTURA** 72652 VENTURA UNIFIED FRASER RANCH (063-0-1310045) \$1.604.432 \$16.044 JEWETT SITE (131-0-060-015) \$989.856 \$9.899 SUDDEN ESTATE (Unknown) \$905,853 \$9,059 **VENTURA UNIFIED TOTAL:** \$35,002 **VENTURA COUNTY TOTAL:** \$35,002 YOLO 72694 WASHINGTON UNIFIED LINDEN ACRES (Unknown) \$2,814,222 \$28,142 WASHINGTON UNIFIED TOTAL: \$28,142 72702 WINTERS JOINT UNIFIED WOLFSKILL HIGH (0103-220-030) \$90,302 \$903 WINTERS JOINT UNIFIED TOTAL: \$903 YOLO COUNTY TOTAL: \$29,045 YUBA 72736 MARYSVILLE JOINT UNIFIED HAMMONTON SMARTSVILLE (021-150-063) \$1,139,550 \$11,396 MEADOWS (014-300-070-000) \$7,411,544 \$74,115 OLD DOBBINS SCHOOL (Unknown) \$288,906 \$2,889 OREGON HOUSE SCHOOL SITE (Unknown) \$313,581 \$3,136 W. T. ELLIS CONTINUATION HIGH (Unknown) \$103,233 \$1,032 WHEELER RANCH (014-860-007) \$696,445 \$6,964 MARYSVILLE JOINT UNIFIED TOTAL: \$99,532 72769 WHEATLAND UNION HIGH

COUNTY

DISTRICT

ANNUAL PAYMENT	ASSESSED VALUE		TE	SI	
\$17,169	\$1,716,937	CHOOL (016-350-023)	PLUMAS LAKE HIGH SC		
\$17,169	AL:	WHEATLAND UNION HIGH TOT			

	YUBA COUNTY TOTAL:	\$116,701
	GRAND TOTAL	\$7,455,686

COUNTY	CDS#	District	Site	Parcel Number(s)	Fee Waived - Reason
AMADOR	73981	Amador County Unified	Drytown	No parcel # reported	Community Use
AMADOR	73981	Amador County Unified	Shenandoah	No parcel # reported	Community Use
AMADOR	73981	Amador County Unified	Willow Springs	No parcel # reported	Community Use
BUTTE	61424	Chico Unified	Canyon View High	002-190-021-000	Community Use
BUTTE	61424	Chico Unified	Henshaw	042-020-019	Community Use
CALAVERAS	61572	Mark Twain Union Elementary	Fourth Crossing School	052-004-025	Below Minimun (\$8,918)
CALAVERAS	61580	Vallecito Union Elementary	Sanders Lane	30-015-022	Community Use
CONTRA COSTA	61762	Oakley Union Elementary	East Cypress Elementary	032-020-006-6	Community Use
CONTRA COSTA	61762	Oakley Union Elementary	Zocchi/Marsh Middle School	034-190-002/003	Community Use
DEL NORTE	61820	Del Norte County Unified	Pacific Shores	No parcel # reported	Below Minimum (\$6,730)
EL DORADO	61978	Rescue Union	Sienna Ridge Property	115-040-06	Will be used within 3 years
FRESNO	62117	Clovis Unified	Future Site of Bradley Ed. Center	310-320-05S	Leased to Tenant
FRESNO	75408	Riverdale Unified	32 Acres	053-130-16T	Debt Service
HUMBOLDT	62679	Arcata Elementary	Westwood Site	505-151-07	Leased to Tenant
HUMBOLDT	75515	Eureka City Unified	Jacobs Education Center	9-101-018, 9-111	Community Use
IMPERIAL	63115	Central Union High	McCabe Rd & Pitzer Rd	054-140-001	Community Use
IMPERIAL	10132	Imperial County Office of Education	74 Acre Parcel	054-510-001	Leased to Tenant
KERN	63693	Norris	Unnamed Elementary #6 (Partial)	492-090-57	Leased to Tenant
KERN	63859	Wasco Union High	Wasco Union High School	071-060-01	Community Use
LASSEN	64089	Big Valley Joint Unified	Big Valley Primary	018-270-23	Community Use
LASSEN	64204	Westwood Unified	Westwood Community Park	123-090-6711	Community Use
LASSEN	64204	Westwood Unified	Westwood Senior Center	125-173-0411	Community Use
LOS ANGELES	64378	Charter Oak Unified	Palm View School	8428-16-907	Community Use
LOS ANGELES	64378	Charter Oak Unified	Ruddock School	8940-65-12	Community Use
LOS ANGELES	73437	Compton Unified	Marshall King	No parcel # reported	Community Use
LOS ANGELES	64477	Eastside Union	Grange Property	3307-005-901-900	Below Minimum (\$34,567)
LOS ANGELES	73445	Hacienda La Puente Unified	Hillgrove Elementary	8217-032-901	Below Minimum (\$46,745)

COUNTY	CDS#	District	Site	Parcel Number(s)	Fee Waived - Reason
LOS ANGELES	64659	La Canada Unified	Foothill Intermediate School	No parcel # reported	Leased to Tenant
LOS ANGELES	64659	La Canada Unified	Oak Grove	No parcel # reported	Leased to Tenant
LOS ANGELES	64717	Little Lake City Elementary	Gettysburg (District Office)	No parcel # reported	Leased to Tenant
LOS ANGELES	64766	Lowell Joint Elementary	Starbuck	No parcel # reported	Community Use
LOS ANGELES	64865	Palos Verdes Peninsula Unified	Campo Verde	No parcel # reported	Community Use
LOS ANGELES	64865	Palos Verdes Peninsula Unified	Portugese Bend	No parcel # reported	Community Use
LOS ANGELES	64881	Pasadena Unified	Linda Vista	No parcel # reported	Below Minimum (\$4,289)
LOS ANGELES	64980	Santa Monica-Malibu Unified	9th and Colorado	No parcel # reported	Leased to Tenant
LOS ANGELES	64980	Santa Monica-Malibu Unified	Guest Quarters - A	No parcel # reported	Leased to Tenant
LOS ANGELES	64980	Santa Monica-Malibu Unified	Guest Quarters - B	No parcel # reported	Leased to Tenant
LOS ANGELES	64980	Santa Monica-Malibu Unified	Malibu Canyon Road	No parcel # reported	Community Use
LOS ANGELES	65029	South Pasadena Unified	Oneonta	No parcel # reported	Leased to Tenant
MARIN	65391	Mill Valley Elementary	Alto	No parcel # reported	Leased to Tenant
MARIN	65391	Mill Valley Elementary	Homestead	No parcel # reported	Leased to Tenant
MARIN	65318	Miller Creek Elementary	Don Timoteo	175-060-01	Leased to Tenant
MARIN	65318	Miller Creek Elementary	Lucas Valley	164-022-10	Leased to Tenant
MARIN	65318	Miller Creek Elementary	Santa Margarita	165-021-07	Leased to Tenant
MARIN	75002	Ross Valley	Deer Park	No parcel # reported	Community Use
MARIN	65482	Tamalpais Union High	Bolinas Site	No parcel # reported	Community Use
MARIN	65482	Tamalpais Union High	San Geronimo Site	No parcel # reported	Community Use
MARIPOSA	65532	Mariposa County Unified	Spring Hill High and Cont.	012-180-013	Below Minimum (\$23,782)
MENDOCINO	65557	Arena Union Elementary	Bower	145-091-X 10	Basic Aid
MENDOCINO	65557	Arena Union Elementary	Halliday	No parcel # reported	Basic Aid
MENDOCINO	65557	Arena Union Elementary	Oakridge	No parcel # reported	Basic Aid
MENDOCINO	65581	Mendocino Unified	Old Grammer School Rec Center	119-140-19	Basic Aid
MONO	73692	Mammoth Unified	Hilton Creek	No parcel # reported	Community Use
MONTEREY	65961	Alisal Union	New Elementary #12	153-097-006	Leased to Tenant

COUNTY	CDS#	District	Site	Parcel Number(s)	Fee Waived - Reason	
MONTEREY	65961	Alisal Union	New Elementary #14	153-101-015	Leased to Tenant	
MONTEREY	65987	Carmel Unified	Bay	243-061-008	Basic Aid	
MONTEREY	65987	Carmel Unified	Holt Site	416-028-03	Basic Aid	
MONTEREY	65987	Carmel Unified	Robinson Canyon Road	No parcel # reported	Basic Aid	
MONTEREY	73825	North Monterey County Unified	Monterey County Unified Oak Hills Subdivision No parcel # reported		Leased to Tenant	
MONTEREY	66183	San Lucas Union Elementary	Lot 2	231-037-02	Below Minimum (\$24,769)	
MONTEREY	66183	San Lucas Union Elementary	Lots 3 & 4	231-037-02	Below Minimum (\$49,555)	
MONTEREY	66183	San Lucas Union Elementary	Lots 13 & 15	231-038-11	Below Minimum (\$24,769)	
NEVADA	66340	Nevada City	Nevada City Charter	05-370-12	Community Use	
NEVADA	66340	Nevada City	Nevada City Elementary	05-370-01	Community Use	
ORANGE	66480	Cypress Elementary	Cawthon (Robert C.)	242-332-01	Leased to Tenant	
ORANGE	66480	Cypress Elementary	Damron School	241-056-01	Leased to Tenant	
ORANGE	66613	Ocean View Elementary	Crest View	112-060-1-55	Leased to Tenant	
ORANGE	66613	Ocean View Elementary	Glen View	145-422-19	Child Care Program	
ORANGE	66613	Ocean View Elementary	Haven View	106-180-8	Community Use	
ORANGE	66613	Ocean View Elementary	Meadow View	146-181-01	Child Care Program	
ORANGE	66613	Ocean View Elementary	Park View	142-441-28	Community Use	
ORANGE	66613	Ocean View Elementary	Rancho View	107-100-52	Leased to Tenant	
ORANGE	66613	Ocean View Elementary	Robinwood	145-042-24	Community Use	
ORANGE	66621	Orange Unified	Peralta	No parcel # reported	Community Use	
PLACER	66761	Ackerman Elementary	Bowman	052-170-069	Community Use	
PLACER	66761	Ackerman Elementary	Bowman Elementary	053-090-024	Community Use	
PLACER	66795	Colfax Elemenary	Iowa Hill School	064-210-046-000	Below Minimum (\$50,960)	
RIVERSIDE	73676	Coachella Valley Unified	Future North Shore	721-110-001	Will be used within 3 years	
RIVERSIDE	67231	Romoland Elementary	Monument Ranch	330-160-051	Will be used within 3 years	
RIVERSIDE	75242	Val Verde Unified	Boulder Springs Elementary	321-130-015	Will be used within 3 years	
SAN BERNARDINO	73957	Snowline Joint Unified	Property on Bellflower & Luna	3096-341-06	Below Minimum (\$48,534)	

COUNTY	CDS#	District	Site	Parcel Number(s)	Fee Waived - Reason	
SAN BERNARDINO	67918	Victor Elementary	8th Street Lot	478-213-11	Below Minimum (\$39,534)	
SAN BERNARDINO	67918	Victor Elementary	Additional Land - M&O	0477-173-04	Below Minimum (\$14,000)	
SAN DIEGO	67983	Borrego Springs Unified	Ocotillo Wells	No parcel # reported	Below Minimum (\$15,120)	
SAN DIEGO	67991	Cajon Valley Union Elementary	Chase/Jamacha	No parcel # reported	Leased to Tenant	
SAN DIEGO	68031	Coronado Unified	Glorietta Bay Property	760-215-22	Leased to Tenant	
SAN DIEGO	68049	Dehesa	ehesa Land Locked Razooky Property 520-020-008-00		Below Minimum (\$4,992)	
SAN DIEGO	68312	Rancho Santa Fe Elementary	17017 Mimosa RSF	No parcel # reported	Basic Aid	
SAN DIEGO	68338	San Diego Unified	Bay Terraces #6 589-020-31		Child Care	
SAN DIEGO	68338	San Diego Unified	San Diego Unified Decatur 352-460-08		Leased to Tenant	
SAN DIEGO	68338	San Diego Unified	Grantville	461-030-33	Leased to Tenant	
SAN DIEGO	68338	San Diego Unified	Marcy	670-100-01	Leased to Tenant	
SAN DIEGO	68338	San Diego Unified	Scripps	346-531-01	Leased to Tenant	
SAN DIEGO	75614	Valley Center-Pauma	Cole Grade Road	No parcel # reported	Child Care	
SAN JOAQUIN	68593	Manteca Unified	Ethel Allen	191-340-02	Community Use	
SAN JOAQUIN	68593	Manteca Unified	Lathrop Annex	196-240-18	Community Use	
SAN JOAQUIN	68593	Manteca Unified	Rustic	226-020-30	Community Use	
SAN JOAQUIN	68593	Manteca Unified	South Manteca High	226-100-05	Community Use	
SAN JOAQUIN	68593	Manteca Unified	Tara School Site	No parcel # reported	Community Use	
SAN LUIS OBISPO	68759	Lucia Mar Unified	Hidden Oaks	047-132-016	Community Use	
SAN LUIS OBISPO	68809	San Luis Costal Unified	Avila School	76-221-03-990	Basic Aid	
SAN LUIS OBISPO	68809	San Luis Costal Unified	East Santa Fe School	76-061-02-000	Basic Aid	
SAN LUIS OBISPO	68809	San Luis Costal Unified	Morro - 1130 Napa Avenue	068-280-068	Basic Aid	
SAN LUIS OBISPO	68809	San Luis Costal Unified	Sunnyside - 880 Manzanita Drive	074-330-001	Basic Aid	
SAN MATEO	68924	Jefferson Union High	Serramonte High	091211160-300	Community Use	
SAN MATEO	68957	Las Lomitas Elementary	Ladera	No parcel # reported	Basic Aid	
SAN MATEO	68957	Las Lomitas Elementary	La Loma	No parcel # reported	Basic Aid	
SAN MATEO	68973	Millbrae	Glen Oaks	No parcel # reported	Child Care Program	

COUNTY	CDS#	District	Site	Parcel Number(s)	Fee Waived - Reason	
SANTA BARBARA	69195	Goleta Union Elementary	El Rancho	79-120-04	Child Care Program	
SANTA BARBARA	76786	Santa Barbara Unified	Happy Canyon	145-070-16	Community Use	
SANTA BARBARA	76786	Santa Barbara Unified	Hidden Valley	No parcel # reported	Community Use	
SANTA BARBARA	76786	Santa Barbara Unified	Tatum Property	065-040-026	Community Use	
SANTA CLARA	69377	Berryessa Union Elementary	Birchwood	No parcel # reported	Leased to Tenant	
SANTA CLARA	69377	Berryessa Union Elementary	Mabury	No parcel # reported	Community Use	
SANTA CLARA	69393	Campbell Union Elementary	Dover	28812075	Leased to Tenant	
SANTA CLARA	69393	Campbell Union Elementary	Hamilton	30505034	Leased to Tenant	
SANTA CLARA	69393	Campbell Union Elementary	Hazelwood	405-30-005	Leased to Tenant	
SANTA CLARA	69419	Cupertino Union	D. W. Luther	29629023	Leased to Tenant	
SANTA CLARA	69419	Cupertino Union	Montebello	351-24-011	Community Use	
SANTA CLARA	69419	Cupertino Union	Junipero Serra	32326001	Leased to Tenant	
SANTA CLARA	69518	Los Altos Elementary	Eastbrook	No parcel # reported	Leased to Tenant	
SANTA CLARA	69534	Los Gatos-Saratoga Joint Union High	809 University Avenue	No parcel # reported	Leased to Tenant	
SANTA CLARA	73387	Milpitas Unified	Murphy	No parcel # reported	Leased to Tenant	
SANTA CLARA	73387	Milpitas Unified	Topham	No parcel # reported	Leased to Tenant	
SANTA CLARA	69575	Moreland Elementary	Amber Drive	299-05-016	Leased to Tenant	
SANTA CLARA	69575	Moreland Elementary	Coventry	307-510-10	Leased to Tenant	
SANTA CLARA	69575	Moreland Elementary	Eastrebrook	381-15-003	Leased to Tenant	
SANTA CLARA	69575	Moreland Elementary	Phelan	37004-37005	Leased to Tenant	
SANTA CLARA	69575	Moreland Elementary	Strawberry Park	299-37-004	Leased to Tenant	
SANTA CLARA	69591	Mountain View-Whisman Elementary	O. J. Cooper	197-32-001-00	Community Use	
SANTA CLARA	69591	Mountain View-Whisman Elementary	Whisman	160-23-005	Community Use	
SANTA CLARA	69625	Oak Grove Elementary	Blossom Valley	689-28-005	Leased to Tenant	
SANTA CLARA	69625	Oak Grove Elementary	Dickinson	No parcel # reported	Leased to Tenant	
SANTA CLARA	69625	Oak Grove Elementary	San Anselmo	704-30-055	Leased to Tenant	
SANTA CLARA	69674	Santa Clara Unified	LC Curtis Intermediate	290-23-088	Community Use	

COUNTY	CDS#	District	Site	Parcel Number(s)	Fee Waived - Reason
SANTA CLARA	69674	Santa Clara Unified	Monticello Elementary	216-25-004	Community Use
SANTA CLARA	69674	Santa Clara Unified	Patrick Henry Intermediate	No parcel # reported	Community Use
SANTA CLARA	69690	Sunnyvale	Adair Elementary	No parcel # reported	Leased to Tenant
SANTA CLARA	69690	Sunnyvale	Bayside	No parcel # reported	Leased to Tenant
SANTA CLARA	69690	Sunnyvale	De Anza	No parcel # reported	Leased to Tenant
SANTA CLARA	69690	Sunnyvale	Hollenbeck	No parcel # reported	Leased to Tenant
SANTA CLARA	69708	Union Elementary	Athenour School	569-27-016	Leased to Tenant
SANTA CLARA	69708	Union Elementary	Cinnabar School	No parcel # reported	Leased to Tenant
SANTA CLARA	69708	Union Elementary	DeVoss School	No parcel # reported	Leased to Tenant
SANTA CLARA	69708	Union Elementary	Howes School	No parcel # reported	Leased to Tenant
SANTA CLARA	69708	Union Elementary	Lone Hill School	419-39-026	Leased to Tenant
SANTA CLARA	69708	Union Elementary	Mirassou School	No parcel # reported	Leased to Tenant
SANTA CLARA	69708	Union Elementary	Ross School	No parcel # reported	Leased to Tenant
SHASTA	75267	Gateway Unified	Lake Shasta Dam blvd	006-890-005-000	Below Minimum (\$8,435)
SISKIYOU	70292	Forks of Salmon Elementary	Old Sch. On Forest Serv.	No parcel # reported	Below Minimum (\$31,060)
SOLANO	70524	Benicia Unified	Mills	0088-152-030	Community Use
SOLANO	70581	Vallejo City Unified	Hiddenbrooke	No parcel # reported	Community Use
SOLANO	70581	Vallejo City Unified	Grant School Annex	No parcel # reported	Community Use
STANISLAUS	71100	Hickman Elementary	Expansion Site	10-48-10	Community Use
STANISLAUS	71266	Salida Union Elementary	River Ranch Educational Park	136-08-16-813	Community Use
TEHAMA	71472	Antelope Elementary	Berrendos Middle School	039-160-26	Community Use
TEHAMA	71522	Evergreen Union Elementary	Bowman Road & Hooker Creek Road	004-180-54	Community Use
TUOLUMNE	72355	Curtis Creek Elementary	Sullivan Creek	43-162-02	Below Min (\$42,466)
VENTURA	73759	Conejo Valley Unified	Canada Site	592-0021-015	Community Use
VENTURA	73759	Conejo Valley Unified	Capitan Site	682-0160-015	Community Use
VENTURA	73759	Conejo Valley Unified	Triunfo	696-0340-015	Leased to Tenant
VENTURA	72603	Simi Valley Unified	Arcane	640-21-44	Leased to Tenant

COUNTY	CDS#	District	Site	Parcel Number(s)	Fee Waived - Reason
VENTURA	72603	Simi Valley Unified	Walnut Grove	638-03-19	Leased to Tenant
YOLO	72686	Esparto Unified	Parker Athletic Field	49-160-08	Community Use

REDUCTION OF FEES FOR UNUSED SCHOOL SITES 2021/2022 FISCAL YEAR

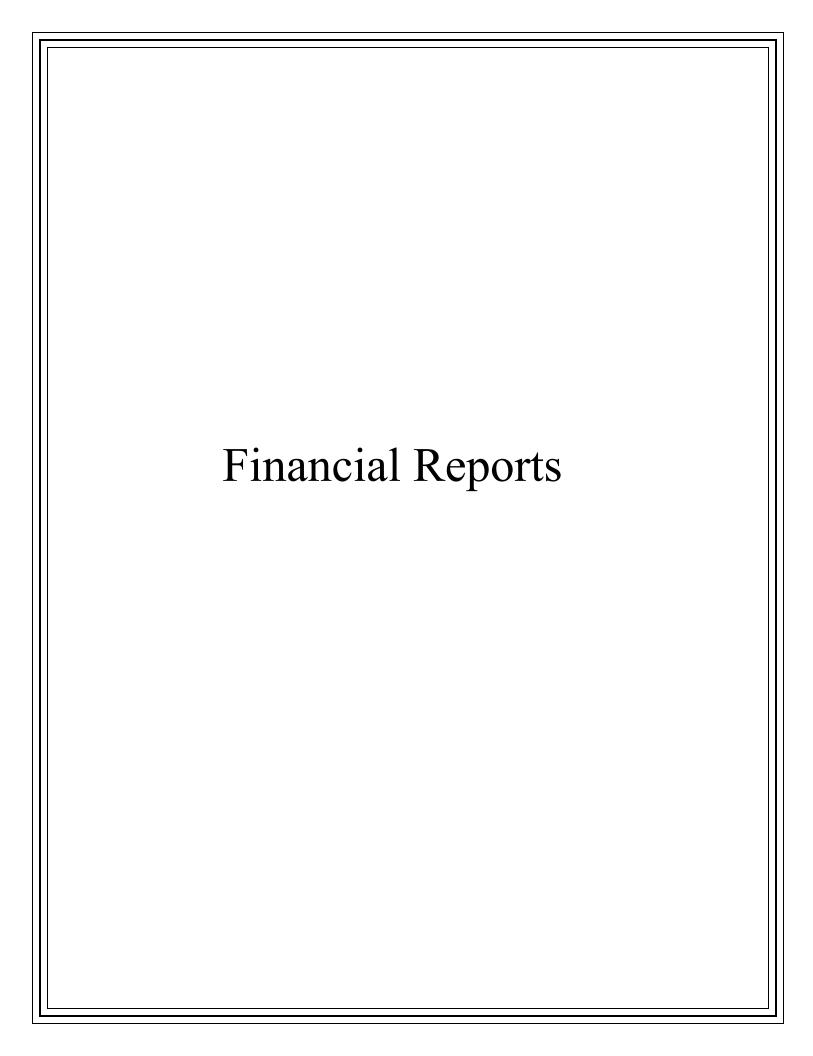
COUNTY	CDS#	District	Site	Parcel Number	Reduce Fee - Reason
FRESNO	75408	Riverdale Joint Unified	32 Acres	053-130-16T	Debt Service

ADDED UNUSED SCHOOL SITES 2021/2022 FISCAL YEAR

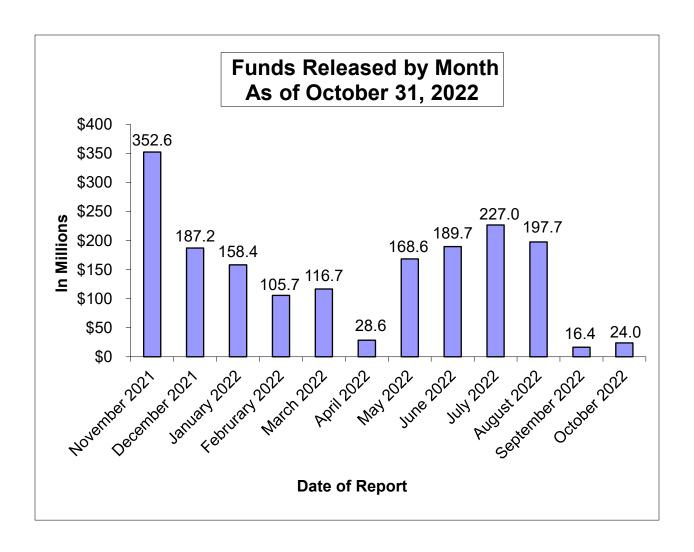
COUNTY	CDS#	District	Site	Parcel Number(s)	Add Site - Reason
OS ANGELES	64261	Arcadia Unified	Santa Anita Elementary	5789-014-900	No longer qualifies as used
OS ANGELES	64840	Norwalk-La Mirada Unified	Cesar Chavez Elementary	8056-025-900	No longer qualifies as used
OS ANGELES	64840	Norwalk-La Mirada Unified	El Camino High	8032-014-900	No longer qualifies as used
RIVERSIDE	67124	Moreno Valley Unified	Reche Canyon	471-240-002-6	Not previously reported
AN BERNARDINO	67652	Chaffey Joint Union High	High School #10	218241-33	Not previously reported
AN FRANCISCO	68478	San Francisco Unified	2055 Lombard St.	Unknown	Not previously reported
AN FRANCISCO	68478	San Francisco Unified	1155 Page Street	Unknown	Not previously reported
AN FRANCISCO	68478	San Francisco Unified	741 30th Avenue	Unknown	Not previously reported
AN FRANCISCO	68478	San Francisco Unified	701 Fredrick Street	Unknown	Not previously reported
AN FRANCISCO	68478	San Francisco Unified	251 18th Avenue - Sutro Annex	Unknown	Not previously reported
AN JOAQUIN	68585	Lodi Unified	Westlake - Site 1	066-050-60	Newly Acquired
ANTA CLARA	69419	Cupertino Union	R.I. Meyerholz	372-05-001	Not previously reported
ANTA CLARA	69419	Cupertino Union	Regnart	362-08-001	Not previously reported
ANTA CLARA	69435	Evergreen Elementary	Laurelwood Elementary	676-370-18	No longer qualifies as used
ANTA CLARA	69435	Evergreen Elementary	Dove Hill Elementary	676-560-25	No longer qualifies as used
ULARE	71811	Alta Vista Elementary	Roby Site	263-090-012	Newly Acquired

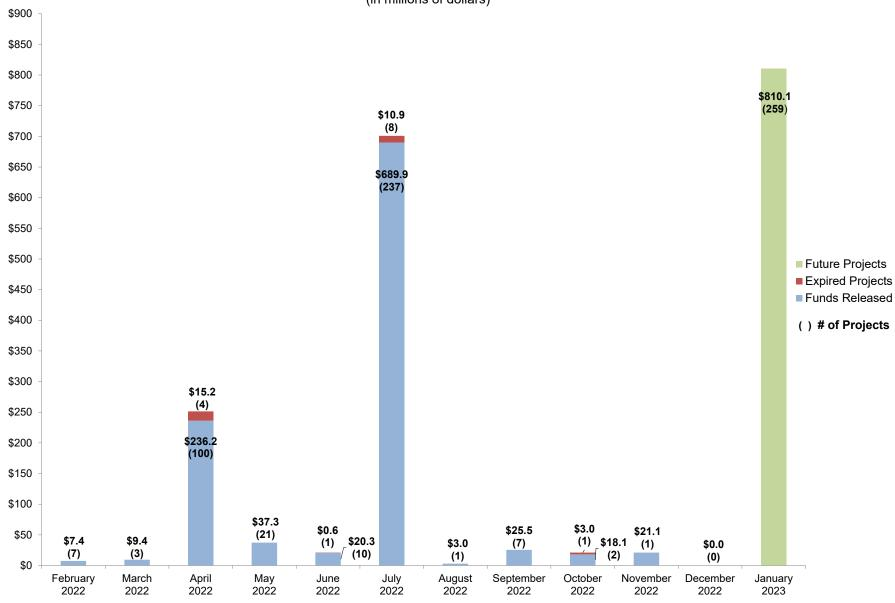
DELETED UNUSED SCHOOL SITES 2021/2022 FISCAL YEAR

COUNTY	CDS#	District	Site	Parcel Number(s)	Delete Site - Reason
ALAMEDA	10017	Alameda County Office of Ed.	40950 Chapel Way	Unknown	Site was sold
ALAMEDA	61242	New Haven Unified	Barnard White Campus	486-51-4-2	Site used for school purposes
OS ANGELES	65052	Tample City Unified	9229 Pentland Ave.	Unknown	Site used for school purposes
RIVERSIDE	66993	Beaumont Unified	Summerwind Trails	413-290-064	Site used for school purposes
RIVERSIDE	67124	Moreno Valley Unified	Cactus and Wilmot	476-100-012	Site was sold
SACRAMENTO	76505	Twin Rivers Unified	Harmon Johnson Elementary	263-0110-005	Site was sold
SAN BERNARDINO	67710	Fontana Unified	Eric Birch Continuation	0243-191-04	Site used for school purposes
SAN DIEGO	67983	Borrego Springs Unified	198-270-13	198-270-13	Site was sold
SAN DIEGO	68056	Del Mar Union	Del Mar Heights Elementary	Unknown	Constuction of school facilities
SAN DIEGO	73569	Oceanside City Unified	Pacifica Elementary	122-190-19	Site was sold
SAN DIEGO	73569	Oceanside City Unified	Garrison Elementary	162-020-24	Site was sold
SAN DIEGO	68338	San Diego Unified	Camp Elliot No. 3	373-030-03	Site was sold
SAN DIEGO	68338	San Diego Unified	Balboa Avenue	369-161-06	Site used for school purposes
SAN FRANCISCO	68478	San Francisco Unified	1101 Connecticut St.	Unknown	Site was sold
SANTA BARBARA	69146	Carpinteria Unified	Whitney Property	Unknown	Site was sold
SANTA BARBARA	69203	Guadalupe Union Elementary	New Junior High	Unknown	Constuction of school facilities
SANTA BARBARA	69203	Guadalupe Union Elementary	Vacant Lot #8	4206-5931-671	Constuction of school facilities
SANTA BARBARA	76786	Santa Barbara Unified	Armory	031-041-001	Site used for school purposes
SOLANO	70581	Vallejo City Unified	Rollingwood Vacant Property	0072-170-05	Site was sold
SONOMA	71035	Wright Elementary	950 S. Wright Road	035-093-043	Site was sold
/ENTURA	73759	Conejo Valley Unified	Conejo Center Drive	667-0-080-015	Site was sold



STATUS OF FUND RELEASES





SCHOOL FACILITY PROGRAM

Available Funds (in Millions) As of November 28, 2022

	AB 181 - Leroy F. Greene School Facilities Act of 1998										
Program	Original Bond Allocation	Remaining Authority as of October 26, 2022	Estimated Approvals for November 28, 2022	Special Items/PIF	Remaining Authority as of November 28, 2022 (excludes Unfunded Approvals)	Accumulated Unfunded Approvals as of October 26, 2022	Estimated Unfunded Approvals for November 28, 2022	Special Items/PIF	Remaining Authority as of November 28, 2022 (includes Unfunded Approvals)		
General Fund FY 22/23	\$1,550.0	^F \$1,174.7	-\$226.6	-\$109.9	\$838.2				\$838.2		
General Fund FY 23/24	2,060.5	2,060.5			2,060.50				2,060.50		
General Fund FY 24/25	875.0	875.0			875.00				875.00		
SUBTOTAL	\$4,485.5	\$4,110.2	-\$226.6	-\$109.9	\$3,773.7	^A \$0.0	\$0.0	\$0.0	\$3,773.7		

	Prop. 51 - \$7 Billion - November 2016										
Program	Original Bond Allocation	Remaining Bond Authority as of October 26, 2022	Estimated Approvals for November 28, 2022		Remaining Bond Authority as of November 28, 2022 (excludes Unfunded Approvals)	Accumulated Unfunded Approvals as of October 26, 2022	Estimated Unfunded Approvals for November 28, 2022	Special Items/PIF	Remaining Bond Authority as of November 28, 2022 (includes Unfunded Approvals)		
New Construction	\$3,000.0	\$63.8			\$63.8	-\$19.3		\$7.5	\$52.0		
Modernization	3,000.0	631.4			631.4	-130.0		102.6	604.0		
Career Technical Education	500.0	15.2			15.2	-7.9			7.3		
Charter School	500.0	328.8			328.8	-306.7	\$12.5		34.6		
General Fund FY 21/22	250.0	0.0		•	0.0			•	0.0		
SUBTOTAL	\$7,250.0	\$1,039.2	\$0.0	\$0.0	\$1,039.2	^A -\$463.9	\$12.5	\$110.1	\$697.9		

				Prop. 1D - \$7.3	Billion - November 2006				
Program	Original Bond Allocation	Remaining Bond Authority as of October 26, 2022	Estimated Approvals for November 28, 2022		Remaining Bond Authority as of November 28, 2022 (excludes Unfunded Approvals)	Accumulated Unfunded Approvals as of October 26, 2022	Estimated Unfunded Approvals for November 28, 2022	Special Items/PIF	Remaining Bond Authority as of November 28, 2022 (includes Unfunded Approvals)
New Construction	\$1,900.0	\$0.6			\$0.6				\$0.6 G
Seismic Repair		1.2			1.2				1.2
Modernization	3,300.0	0.9			0.9				0.9
Career Technical Education	500.0	0.2			0.2	-\$0.2			0.0
High Performance Schools	100.0	0.0			0.0				0.0
Overcrowding Relief	1,000.0	6.6		•	6.6			•	6.6
Charter School	500.0	172.3	_	•	172.3	-172.0		•	0.3 ^G
Joint Use	57.5 ^t	0.0		•	0.0			•	0.0
SUBTOTAL	\$7,357.5	\$181.8	\$0.0	\$0.0	\$181.8	^A -\$172.2	\$0.0	\$0.0	\$9.6

		Prop. 55 - \$10 Billion - March 2004											
Program	Original Bond Allocation	Remaining Bond Authority as of October 26, 2022	Estimated Approvals for November 28, 2022		Remaining Bond Authority as of November 28, 2022 (excludes Unfunded Approvals)	Accumulated Unfunded Approvals as of October 26, 2022	Estimated Unfunded Approvals for November 28, 2022	Special Items/PIF	Remaining Bond Authority as of November 28, 2022 (includes Unfunded Approvals)				
New Construction	\$4,965.8 ^C	\$0.5	D		\$0.5				\$0.5 G				
Modernization	2,250.0	0.0			0.0				0.0				
Critically Overcrowded Schools	2,440.0	0.0			0.0				0.0				
Charter School	300.0	37.0			37.0	-\$36.4			0.6 G				
Joint Use	66.7 ^E	0.0			0.0		•	•	0.0				
SUBTOTAL	\$10,022.5	\$37.5	\$0.0	\$0.0	\$37.5	-\$36.4	\$0.0	\$0.0	\$1.1				
TOTAL PAGE 1	\$29,115.5	\$5,368.7	-\$226.6	-\$109.9	\$5,032.2	-\$672.5	\$12.5	\$110.1	\$4,482.3				

- A. Balance of bonding authority excludes unfunded approvals.
- B. The original bond allocation of \$29 million augmented by \$21 million from Prior Bond Funds to Joint Use at the 06/27/07 SAB meeting and \$7.5 million at the 7/23/08 SAB meeting pursuant to Assembly Bill 127, Chapter 35, Statutes of 2006 (Perata/Nunez).
- C. The original bond allocation of \$4,960,000,000 augmented by \$5,831,911 from Prior Bonds at the 10/6/2010 SAB meeting.
- D. It includes the transfer of Critically Overcrowded School Facilities Program Funds to New Construction (transfers in Prop. 55 includes: \$268.8 million approved at the 1/25/2006 SAB meeting, \$318.3 million approved at the 9/23/2009 SAB meeting, \$225 million approved at the 8/4/2010 SAB meeting, \$211.7 million approved at the 12/15/2010 SAB meeting, \$211.7 million approved at the 12/15/2010 SAB meeting, \$30.4 million after the 3/20/2013 SAB meeting, \$318.3 million approved at the 12/15/2010 SAB meeting, \$145 million approved at the 12/15/2010 SAB meeting, \$30.4 million after the 3/20/2013 SAB meeting, \$30.4 million approved at the 12/15/2010 SAB meeting, \$30.4 million approved at the 12
- E. Original bond allocation of \$50,000,000 augmented by \$15,547,233 from the State School Building Aid Fund at the 2/28/2007 SAB meeting and by \$1,232,224 from Prior Bonds at the 10/6/2010 SAB meeting.
- F. Includes \$250 million for Lynwood Unified School District.
- G. Total authority is not available at this time due to outstanding accounts receivable. Proposition 1D \$532,591.00 for New Construction and \$48,551.93 for Charter School. Proposition 55 \$175,267.00 for New Construction and \$549,965.25 for Charter School.

SCHOOL FACILITY PROGRAM

Available Funds (in Millions) As of November 28, 2022

	Prop. 47 - \$11.4 Billion - November 2002								
Program	Original Bond Allocation	Remaining Bond Authority as of October 26, 2022	Estimated Approvals for November 28, 2022	Special Items/PIF	Remaining Bond Authority as of November 28, 2022 (excludes Unfunded Approvals)	Accumulated Unfunded Approvals as of October 26, 2022			Remaining Bond Authority as of November 28, 2022 (includes Unfunded Approvals)
New Construction	\$6,250.0	\$0.3			\$0.3				\$0.3
Modernization	3,300.0	0.0			0.0				0.0
Critically Overcrowded Schools	1,700.0	0.0			0.0				0.0
Charter School	100.0	14.6			14.6	-\$14.6			0.0
Joint Use	50.0	0.0			0.0				0.0
SUBTOTAL	\$11,400.0	\$14.9	\$0.0	\$0.0	\$14.9	A -\$14.6	\$0.0	\$0.0	\$0.3

	Prop. 1A - \$6.7 Billion - November 1998									
Program	Original Bond Allocation	Remaining Bond Authority as of October 26, 2022	Estimated Approvals for November 28, 2022	Special Items/PIF	Remaining Bond Authority as of November 28, 2022 (excludes Unfunded Approvals)	Accumulated Unfunded Approvals as of October 26, 2022	Estimated Unfunded Approvals for November 28, 2022	Special Items/PIF	Remaining Bond Authority as of November 28, 2022 (includes Unfunded Approvals)	
New Construction	\$2,900.0	\$0.2			\$0.2				\$0.2	
Modernization	2,100.0	0.0			0.0				0.0	
Hardship	1,000.0	0.0			0.0				0.0	
Class Size Reduction	700.0	0.0			0.0				0.0	
SUBTOTAL	\$6,700.0	\$0.2	\$0.0	\$0.0	\$0.2	A \$0.0	\$0.0	\$0.0	\$0.2	
TOTAL PAGE 2	\$18,100.0	\$15.1	\$0.0	\$0.0	\$15.1	-\$14.6	\$0.0	\$0.0	\$0.5	
TOTAL FROM PAGE 1	\$29,115.5	\$5,368.7	-\$226.6	-\$109.9	\$5,032.2	-\$672.5	\$12.5	\$110.1	\$4,482.3	
GRAND TOTAL	\$47,215.5	\$5,383.8	-\$226.6	-\$109.9	\$5,047.3	-\$687.1	\$12.5	\$110.1	\$4,482.8	

California Preschool, Transitional and Full-Day Kindergarten Facilities Grant Program

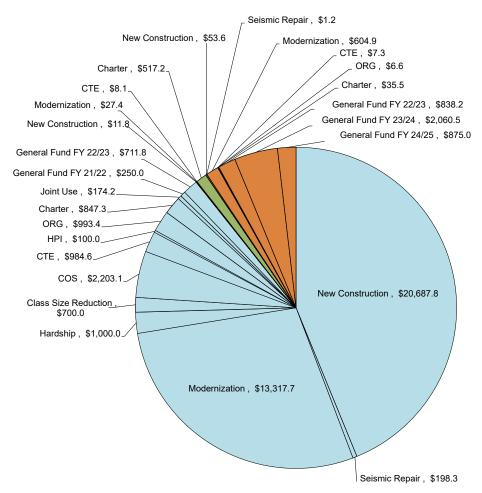
Program	Appropriation	Remaining Authority as of October 26, 2022	Estimated Approvals for November 28, 2022	Miscellaneous Adjustments for November 28, 2022	Remaining Authority as of November 28, 2022
Chapter 32, Statutes of 2018 (AB 1808) - Full-Day Kindergarten (FY 18/19)	\$100.0	\$0.4		-\$0.4	\$0.0 E
AB 130 California Preschool, Transitional and Full-Day Kindergarten FY 21-22	\$490.0	\$384.6			\$384.6 ⁰
AB 181 California Preschool, Transitional and Full-Day Kindergarten FY 22-23	\$100.0	\$100.0			\$100.0
AB 181 California Preschool, Transitional and Full-Day Kindergarten FY 23-24	\$550.0	\$550.0			\$550.0
TOTAL	\$1,240.0	\$1,035.0	\$0.0	-\$0.4	\$1,034.6

A. Balance of Bonding Authority Excludes Unfunded Approvals.

B. Balance of Remaining Authority exceeded encumbrance deadline of June 30, 2022 and has been reverted to the state's General Fund.

C. Pursuant to AB 130 and Education code 17375(k), DGS may charge up to \$12.25 million for administration expenses to administer the program.

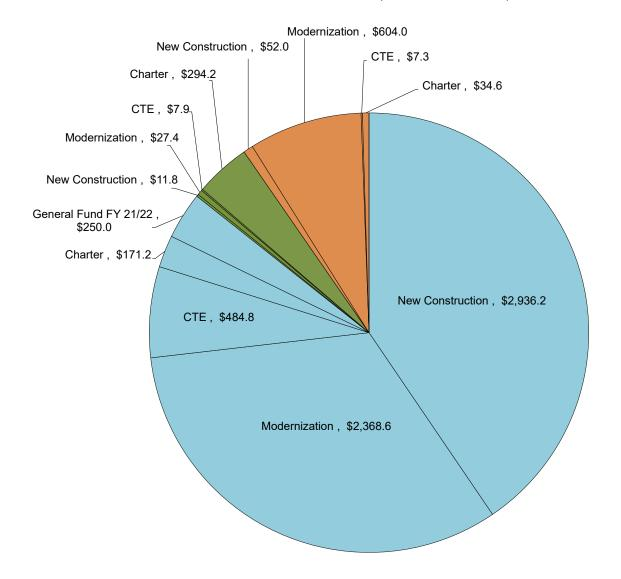
AB 181, Proposition 51,1D, 55, 47, and 1A Bond Authority - \$47.216 billion (in millions of dollars)



		_		
AB 181, Propositi	on 51, 1D, 55			Is
New Construction*		\$	20,687.8	
Seismic Repair		\$	198.3	
Modernization		\$	13,317.7	
Hardship		\$	1,000.0	
Class Size Reduction		\$	700.0	
COS		\$	2.203.1	
CTE		\$	984.6	
HPI		ŝ	100.0	
ORG		ŝ	993.4	
Charter		Š	847.3	
Joint Use		\$ \$ \$ \$ \$ \$	174.2	
General Fund FY 21/22		ę.	250.0	
General Fund FY 22/23		ė.	711.8	
General Fund FY 23/24		\$	/11.0	
			-	
General Fund FY 24/25		\$		
	pportioned	\$	42,168.2	89.3%
New Construction		\$	11.8	
Seismic Repair		\$		
Modernization		\$	27.4	
Hardship		\$	-	
Class Size Reduction		\$	-	
cos		\$	-	
CTE		\$	8.1	
HPI		\$	-	
ORG		\$	_	
Charter		Ś	517.2	
Joint Use		\$	_	
General Fund FY 21/22		\$	_	
General Fund FY 22/23		\$	_	
General Fund FY 23/24		Š	_	
General Fund FY 24/25		Š		
	Approvals	\$	564.5	1.2%
New Construction	Арргочиз	\$	53.6	1.2/0
Seismic Repair		\$	1.2	
Modernization		\$	604.9	
			004.9	
Hardship		\$	-	
Class Size Reduction		\$	-	
000				
cos		\$	1.1	
CTE		\$	7.3	
CTE HPI		\$	- 1	
CTE HPI ORG		\$ \$	6.6	
CTE HPI ORG Charter		\$ \$ \$	- 1	
CTE HPI ORG		\$ \$ \$ \$ \$	6.6	
CTE HPI ORG Charter		\$ \$ \$	6.6 35.5	
CTE HPI ORG Charter Joint Use		\$ \$ \$ \$ \$	6.6 35.5	
CTE HPI ORG Charter Joint Use General Fund FY 21/22		\$ \$ \$ \$ \$ \$ \$	6.6 35.5 -	
CTE HPI ORG Charter Joint Use General Fund FY 21/22 General Fund FY 22/23		\$ \$ \$ \$ \$ \$ \$	- 6.6 35.5 - - 838.2	
CTE HPI ORG Charter Joint Use General Fund FY 21/22 General Fund FY 22/23 General Fund FY 23/24	d Authority	\$ \$ \$ \$ \$ \$ \$ \$	- 6.6 35.5 838.2 2,060.5	9.5%

^{*}Includes Energy Efficiency, Small High Schools, Seismic Repair, and the transfer of Critically Overcrowded School Facilities Program Funds to New Construction (\$700 million and \$68.1 million from Prop. 47; \$268.8 million, \$318.3 million, \$225 million, \$211.7 million, \$145 million, and \$30.4 million from Prop. 55). Also, Prop 55 includes \$5.8 million from the Lease Purchase Program on October 6, 2010.

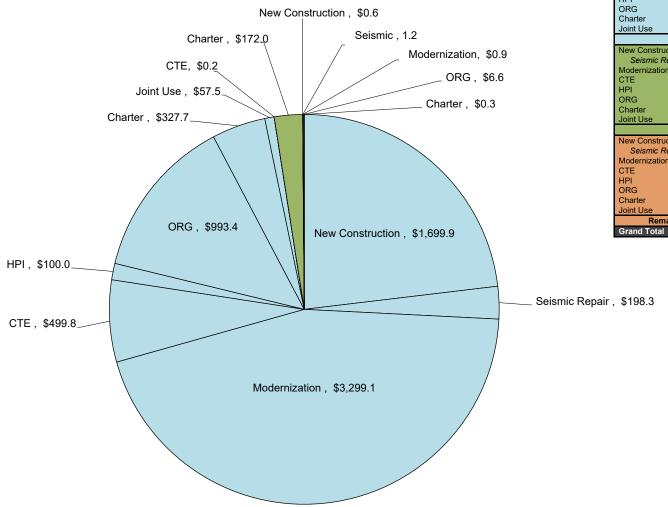
Proposition 51 Bond Authority - \$7.250 billion (in millions of dollars)



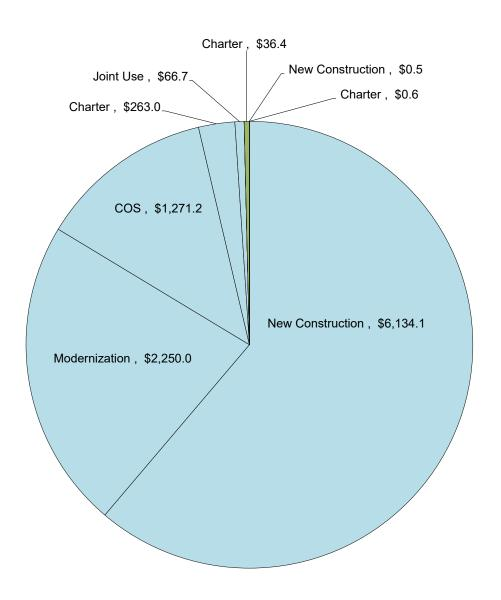
Proposition 51 To	otal	S					
New Construction	\$	2,936.2					
Modernization	\$	2,368.6					
CTE	\$	484.8					
Charter	\$	171.2					
General Fund FY 21/22	\$	250.0					
Apportioned	\$	6,210.8	85.7%				
New Construction	\$	11.8					
Modernization	\$	27.4					
CTE	\$	7.9					
Charter	\$	294.2					
General Fund FY 21/22	\$	-					
Unfunded Approvals	\$	341.3	4.7%				
New Construction	\$	52.0					
Modernization	\$	604.0					
CTE	\$	7.3					
Charter	\$	34.6					
General Fund FY 21/22	\$	-					
Remaining Bond Authority	\$	697.9	9.6%				
Grand Total	\$	7,250	100.0%				

Proposition 1D Bond Authority - \$7.358 billion

(in millions of dollars)

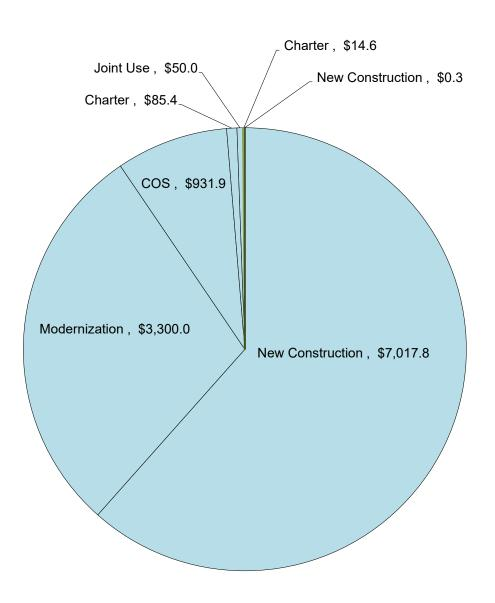


Proposition 55 Bond Authority - \$10.023 billion (in millions of dollars)



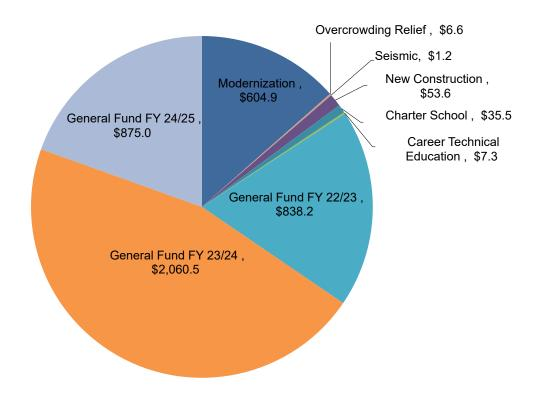
Proposition 55 Totals							
New Construction	\$	6,134.1					
Modernization	\$	2,250.0					
cos	\$	1,271.2					
Charter	\$	263.0					
Joint Use	\$	66.7					
Apportioned	\$	9,985.0	99.6%				
New Construction	\$	-					
Modernization	\$	-					
cos	\$	-					
Charter	\$	36.4					
Joint Use	\$	-					
Unfunded Approvals	\$	36.4	0.4%				
New Construction	\$	0.5					
Modernization	\$	-					
COS	\$	-					
Charter	\$	0.6					
Joint Use	\$	-					
Remaining Bond Authority	\$	1.1	0.0%				
Grand Total	\$	10,023	100.0%				

Proposition 47 Bond Authority - \$11.400 billion (in millions of dollars)



Proposition 47	Proposition 47 Totals							
New Construction	\$	7,017.8						
Modernization	\$	3,300.0						
cos	\$	931.9						
Charter	\$	85.4						
Joint Use	\$	50.0						
Apportioned	\$	11,385.1	99.9%					
New Construction	\$							
Modernization	\$	-						
cos	\$	-						
Charter	\$	14.6						
Joint Use	\$	-						
Unfunded Approvals	\$	14.6	0.1%					
New Construction	\$	0.3						
Modernization	\$	-						
cos	\$	-						
Charter	\$	-						
Joint Use	\$	-						
Remaining Bond Authority	\$	0.3	0.0%					
Grand Total	\$	11,400	100.0%					

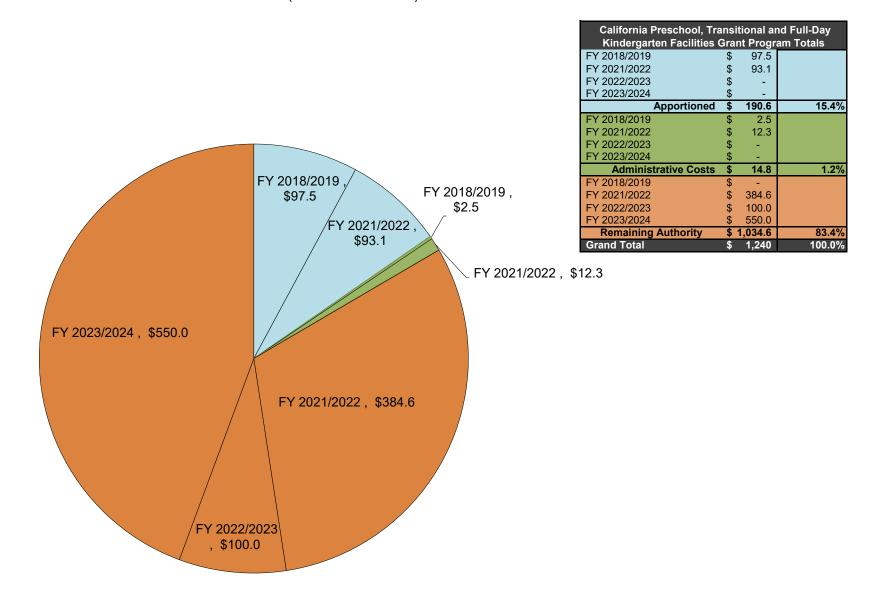
Remaining Bond Authority - \$4,482.8 million (by program, in millions) As of November 28, 2022 SAB



Remaining Bond Authority (in millions)						
Modernization	\$	604.9				
Overcrowding Relief	\$	6.6				
Seismic Repair	\$	1.2				
New Construction	\$	53.6				
Charter School	\$	35.5				
High Performance Schools	\$	-				
Critically Overcrowded Schools	\$	-				
Hardship	\$	-				
Career Technical Education	\$	7.3				
General Fund FY 21/22	\$	-				
General Fund FY 22/23	\$	838.2				
General Fund FY 23/24	\$	2,060.5				
General Fund FY 24/25	\$	875.0				
Grand Total	\$	4,482.8				

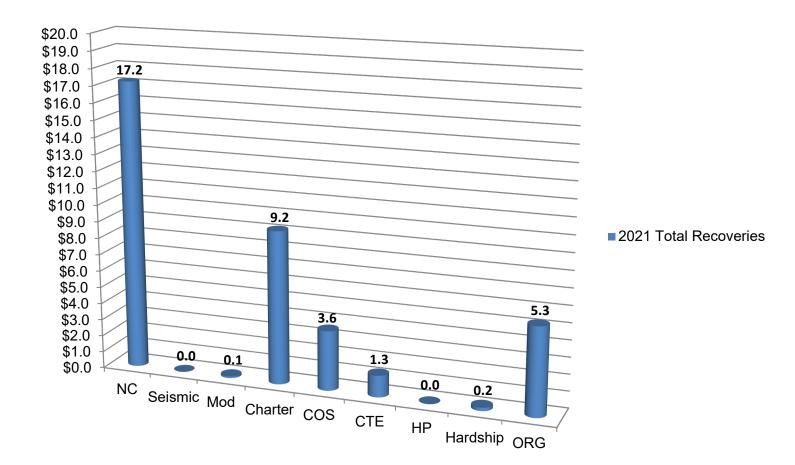
California Preschool, Transitional and Full-Day Kindergarten Facilities Grant Program - \$1,240 million

(in millions of dollars)



Fund Recoveries* – 2021

(Totals represented in millions of dollars)



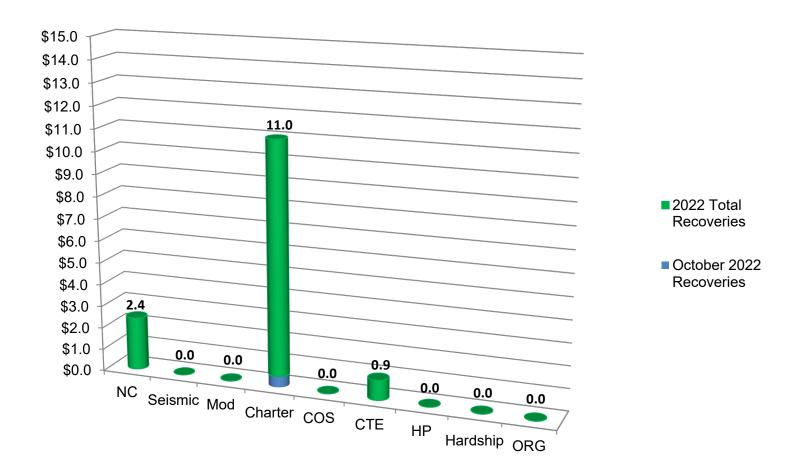
	2021 Totals**
NC	\$17,201,243
Seismic	\$0
Modernization	\$92,738
Charter	\$9,237,580
COS	\$3,606,124
CTE	\$1,275,592
HP	\$0
Hardship	\$226,067
ORG	\$5,307,860
Total	\$36,947,204

^{*}Includes bond proceeds returned (authority may not be available) to the program through reductions to cost incurred, close-outs, loan repayments, rescissions, and special education local plan area transfers.

^{** 2021} Totals does not reflect any reallocation of authority. For current availability of bond authority, see Status of Funds.

Fund Recoveries* – as of October 26, 2022 SAB

(Totals represented in millions of dollars)



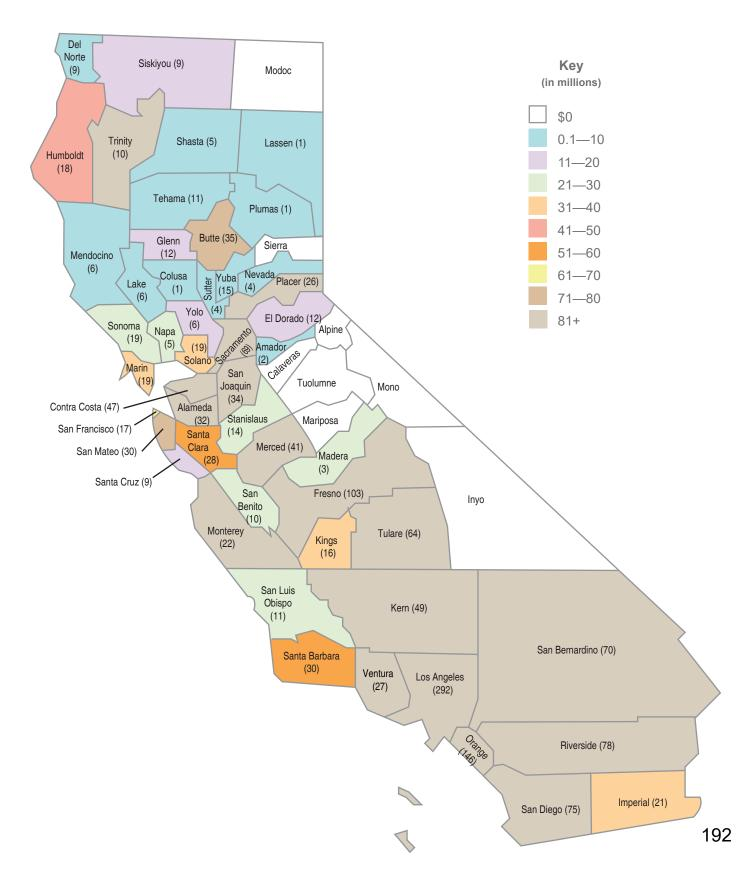
October 2022	1A	47	55	1D	51	October Totals	2022 Totals**
NC	\$0	\$0	\$0	\$0	\$0	\$0	\$2,354,856
Seismic	\$0	\$0	\$0	\$0	\$0	\$0	\$0
Modernization	\$0	\$0	\$0	\$0	\$0	\$0	\$0
Charter	\$0	\$110,149	\$173,258	\$240,174	\$8,888	\$532,469	\$11,015,944
COS	\$0	\$0	\$0	\$0	\$0	\$0	\$0
CTE	\$0	\$0	\$0	\$0	\$0	\$0	\$867,647
HP	\$0	\$0	\$0	\$0	\$0	\$0	\$0
Hardship	\$0	\$0	\$0	\$0	\$0	\$0	\$0
ORG	\$0	\$0	\$0	\$0	\$0	\$0	\$0
Total						\$532,469	\$14,238,447

^{*}Includes bond proceeds returned (authority may not be available) to the program through reductions to cost incurred, close-outs, loan repayments, rescissions, and special education local plan area transfers.

^{** 2022} Totals does not reflect any reallocation of authority. For current availability of bond authority, see Status of Funds.

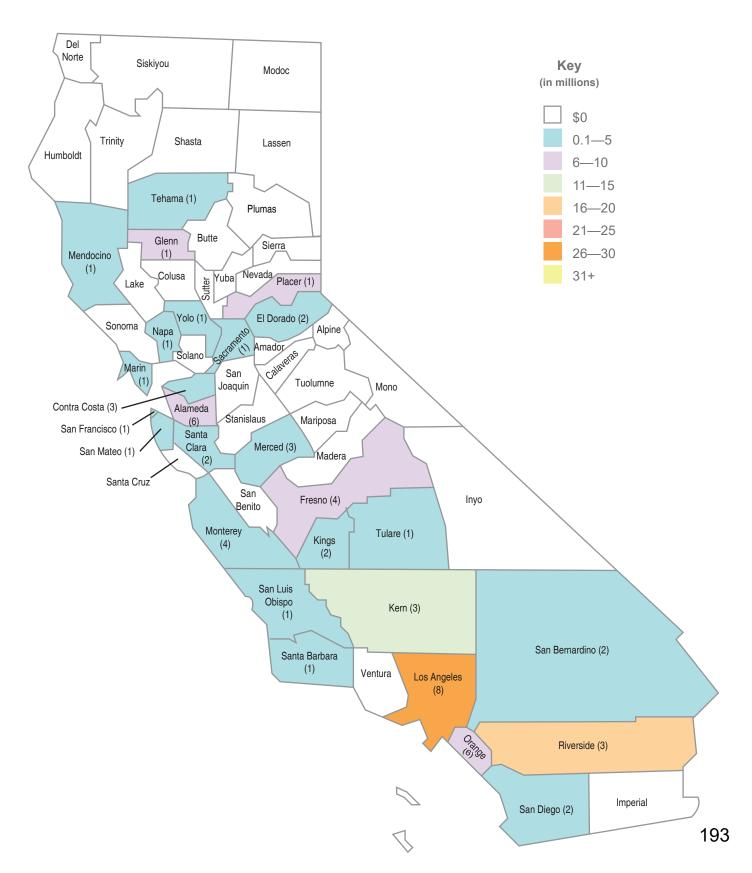
School Facility Program Proposition 51 Apportionments by County

The graphic below displays the amount Apportioned (\$5,267.8 million) for 1,595 School Facility Program projects from 392 school districts as of October 31, 2022. The data includes only bond authority provided by Proposition 51 approved by voters in November 2016.



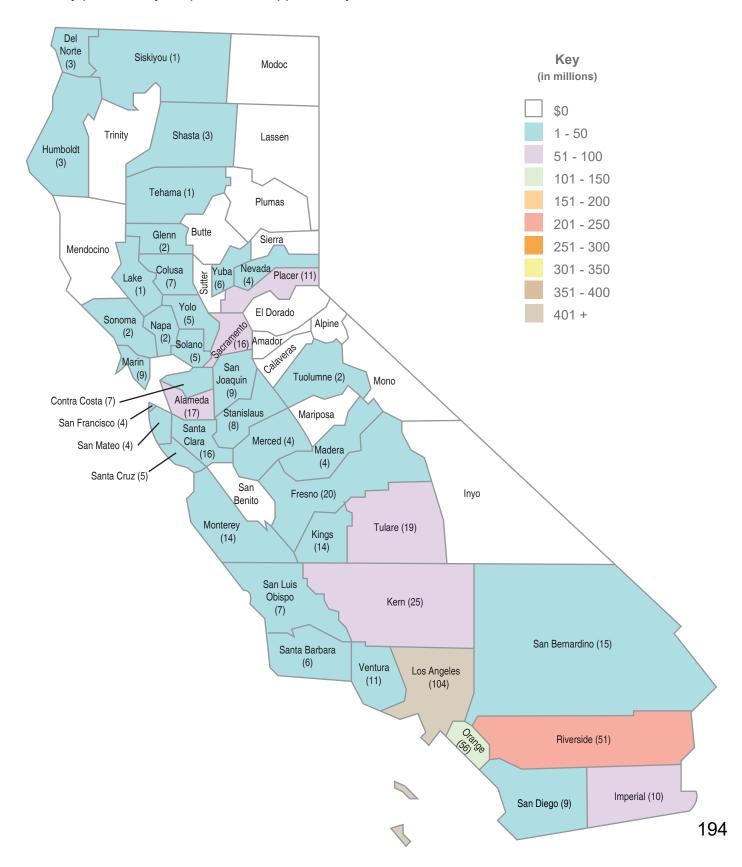
School Facility Program Proposition 51 Unfunded Approvals by County

The graphic below displays the amount of Unfunded Approvals (\$142.1 million) for 63 School Facility Program projects from 48 school districts as of October 31, 2022. The data includes only bond authority provided by Proposition 51 approved by voters in November 2016.



School Facility Program Proposition 51 Current Workload by County

The graphic below displays the Office of Public School Construction's Workload List for New Construction and Modernization (\$1,566.9 million) for 520 School Facility Program projects from 190 school districts as of October 31, 2022. The projects are anticipated to be allocated from bond authority provided by Proposition 51 approved by voters in November 2016.



Proposition 51 Distribution As of 10/31/2022

	Apportioned		Unfunded			Workload List			
County	Project Count	Dollar Amount	Project Count	I	Dollar Amount	Project Count		Dollar Amount	
Alameda	32	\$ 215,249,222.99	6	\$	10,758,835.00	17	\$	54,575,562.00	
Alpine	0	\$ -	0	\$	-	0	\$	-	
Amador	2	\$ 5,892,241.00	0	\$	-	0	\$	-	
Butte	35	\$ 71,788,790.20	0	\$	-	0	\$	-	
Calaveras	0	\$ -	0	\$	-	0	\$	-	
Colusa	1	\$ 1,640,446.00	0	\$	-	7	\$	15,949,140.00	
Contra Costa	47	\$ 104,127,319.45	3	\$	4,196,497.00	7	\$	16,431,145.80	
Del Norte	9	\$ 2,897,732.60	0	\$	-	3	\$	7,435,447.00	
El Dorado	12	\$ 20,081,658.00	2	\$	4,924,064.00	0	\$	-	
Fresno	103	\$ 295,443,856.64	4	\$	7,575,507.00	20	\$	25,688,190.95	
Glenn	12	\$ 19,012,311.00	1	\$	6,685,657.00	2	\$	2,292,582.80	
Humboldt	18	\$ 45,108,829.60	0	\$	-	3	\$	3,164,601.80	
Imperial	21	\$ 67,773,360.14	0	\$	-	10	\$	51,989,103.85	
Inyo	0	\$ -	0	\$	-	0	\$	-	
Kern	49	\$ 211,735,853.97	3	\$	12,602,294.00	23	\$	55,519,178.95	
Kings	16	\$ 34,696,492.00	2	\$	2,729,721.00	14	\$	32,397,887.35	
Lake	6	\$ 7,808,346.00	0	\$	-	1	\$	3,367,997.00	
Lassen	1	\$ 38,056.00	0	\$	-	0	\$	-	
Los Angeles	292	\$ 799,965,920.76	8	\$	23,997,125.00	104	\$	436,202,236.80	
Madera	4	\$ 63,546,985.50	0	\$	-	4	\$	7,670,169.20	
Marin	19	\$ 31,127,183.00	1	\$	1,653,973.00	9	\$	10,756,434.80	
Mariposa	0	\$ -	0	\$	-	0	\$	-	
Mendocino	6	\$ 6,003,533.33	1	\$	59,777.00	0	\$	-	
Merced	41	\$ 93,085,401.94	3	\$	5,025,608.00	4	\$	4,557,631.00	
Modoc	0	\$ -	0	\$	-	0	\$	-	
Mono	0	\$ -	0	\$	-	0	\$	-	
Monterey	22	\$ 81,316,718.72	4	\$	2,558,315.00	14	\$	11,602,970.16	
Napa	5	\$ 21,961,826.78	1	\$	728,443.00	2	\$	4,364,267.00	
Nevada	4	\$ 7,775,511.00 \$ 675.548.480.63	0	\$		4	\$	6,168,908.60	
Orange Placer	146 26	\$ 675,548,480.63 \$ 142,687,523.31	6 1	\$	6,228,094.00	56 11	\$	141,611,093.70	
Plumas	26	\$ 2,651,823.00	0	\$	10,374,329.00	0	\$	73,506,461.80	
Riverside	78	\$ 386,854,667.65	3	\$	17,943,239.67	51	\$	202,192,207.20	
Sacramento	69	\$ 224,340,623.96	1	\$	1,437,919.00	16	\$	58,212,353.00	
San Benito	10	\$ 38,799,612.57	0	\$	-	0	\$	-	
San Bernardino	70	\$ 232,789,248.92	2	\$	4,054,510.00	15	\$	27,228,991.00	
San Diego	75	\$ 358,675,685.52	2	\$	3,033,503.00	9	\$	17,306,999.00	
San Francisco	17	\$ 69,368,232.11	1	\$	1,894,178.00	4	\$	21,119,956.60	
San Joaquin	34	\$ 134,013,950.58	0	\$	-	9	\$	28,488,146.00	
San Luis Obispo	11	\$ 24,619,164.32	1	\$	730,513.00	7	\$	19,771,202.60	
San Mateo	30	\$ 71,578,051.00	1	\$	877,303.00	4	\$	4,799,775.00	
Santa Barbara	30	\$ 59,469,807.78	1	\$	4,191,853.00	6	\$	21,578,957.80	
Santa Clara	28	\$ 60,341,508.41	2	\$	1,740,679.00	16	\$	38,455,545.40	
Santa Cruz	9	\$ 14,683,507.00	0	\$	-	5	\$	9,927,158.20	
Shasta	5	\$ 6,374,401.00	0	\$	-	3	\$	1,369,478.95	
Sierra	0	\$ -	0	\$	-	0	\$	-	
Siskiyou	9	\$ 13,841,567.10	0	\$	-	1	\$	2,036,393.00	
Solano	19	\$ 39,990,938.00	0	\$	-	5	\$	12,281,439.00	
Sonoma	19	\$ 25,982,333.15	0	\$	-	2	\$	685,606.20	
Stanislaus	14	\$ 26,477,087.00	0	\$	-	8	\$	9,466,378.85	
Sutter	4	\$ 6,755,422.00	0	\$	-	0	\$	-	
Tehama	11	\$ 10,935,253.29	1	\$	2,053,345.00	1	\$	8,377,107.00	
Trinity	10	\$ 84,481,382.79	0	\$	-	0	\$	-	
Tulare	64	\$ 236,835,464.12	1	\$	3,348,479.00	19	\$	58,677,145.75	
Tuolumne	0	\$ -	0	\$	-	2	\$	3,792,621.00	
Ventura	27	\$ 93,865,389.00	0	\$	-	11	\$	41,030,935.45	
Yolo	6	\$ 13,355,896.00	1	\$	670,380.00	5	\$	7,090,104.60	
Yuba	15	\$ 4,419,779.67	0	\$	-	6	\$	7,782,428.00	

School Facility Program Bond Authority from Proposition 51 (in millions of dollars, as of October 31, 2022)

New Construction

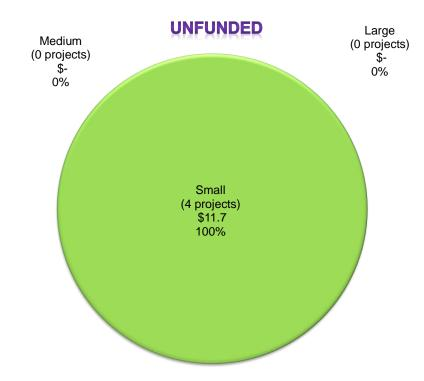
Legend

Small School Districts - ADA < 2,500 pupils

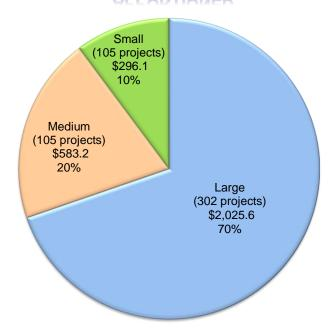
Medium School Districts – ADA > 2,500 pupils < 10,000 pupils

Large School Districts - ADA > 10,000 pupils

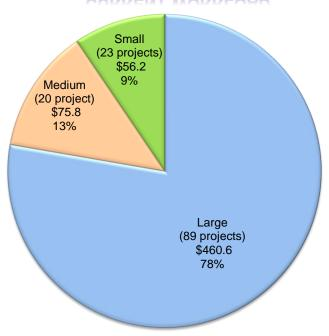
District Size (based on 2021/22 Enrollment) (# of projects) (in millions)



APPORTIONED



CURRENT WORKLOAD



School Facility Program Bond Authority from Proposition 51 (in millions of dollars, as of October 31, 2022)

Modernization

Legend

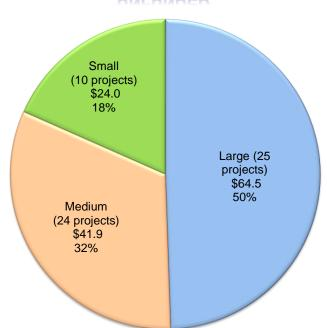
Small School Districts - ADA < 2,500 pupils

Medium School Districts – ADA > 2,500 pupils < 10,000 pupils

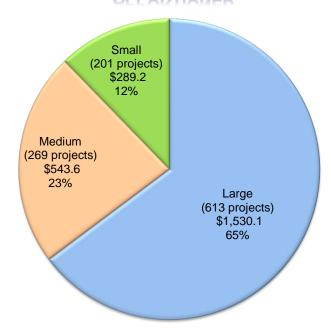
Large School Districts - ADA > 10,000 pupils

District Size (based on 2021/22 Enrollment) (# of projects) (in millions)

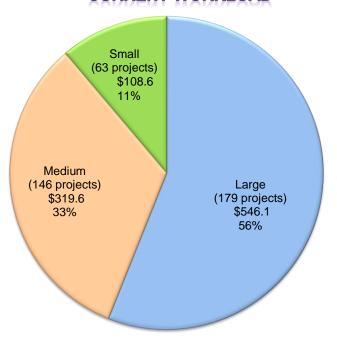




APPORTIONED



CURRENT WORKLOAD



Unique School Districts (USD) Receiving Proposition 51 Funds

(As of October 31, 2022)

New Construction

Modernization

2021/22 Enrollment	School Districts Statewide				
	#	%	Enrollment		
Small – ADA < 2,500 pupils	586	57%	416,570		
Medium – ADA > 2,500 pupils < 10,000 pupils	270	26%	1,405,808		
Large - ADA > 10,000 pupils	165 16% 4,06				
	1,021	100%	5,892,240		

	Schoo	ol Districts Sta	atewide	20
	#	%	Enrollment	
	586	57%	416,570	S
pupils	270	26%	1,405,808	M
	165	16%	4,069,862	Li
	1,021	100%	5,892,240	

School Districts Statewide			
#	%	Enrollment	
586	57%	416,570	
270	26%	1,405,808	
165	16%	4,069,862	
1,021	100%	5,892,240	
	# 586 270 165	# % 586 57% 270 26% 165 16%	

		Apportione	d		
# of USD	Enrollment	\$ Amount	By Size*	Size vs. All**	Students**
61	57,191	\$ 296,102,898	29.0%	6.0%	1.0%
64	337,832	\$ 583,170,047	30.5%	6.3%	5.7%
85	2,465,479	\$ 2,025,624,582	40.5%	8.3%	41.8%
210	2,860,502	\$ 2,904,897,527	100.0%	20.6%	48.5%

	Apportioned									
# of USD	Enrollment	\$ Amount	By Size*	Size vs. All**	Students**					
123	113,880	\$ 289,241,583	38.3%	12.0%	1.9%					
103	534,980	\$ 543,597,985	32.1%	10.1%	9.1%					
95	2,884,842	\$ 1,530,077,301	29.6%	9.3%	49.0%					
321	3,533,702	\$ 2,362,916,869	100.0%	31.4%	60.0%					

	Unfunded								
# of USD	Enrollment		\$ Amount	By Size*	Size vs. All**	Students**			
2	1,943	\$	11,711,265	100.0%	0.2%	0.0%			
0	0	\$		0.0%	0.0%	0.0%			
0	0	\$	•	0.0%	0.0%	0.0%			
2	1,943	\$	11,711,265	100.0%	0.2%	0.0%			

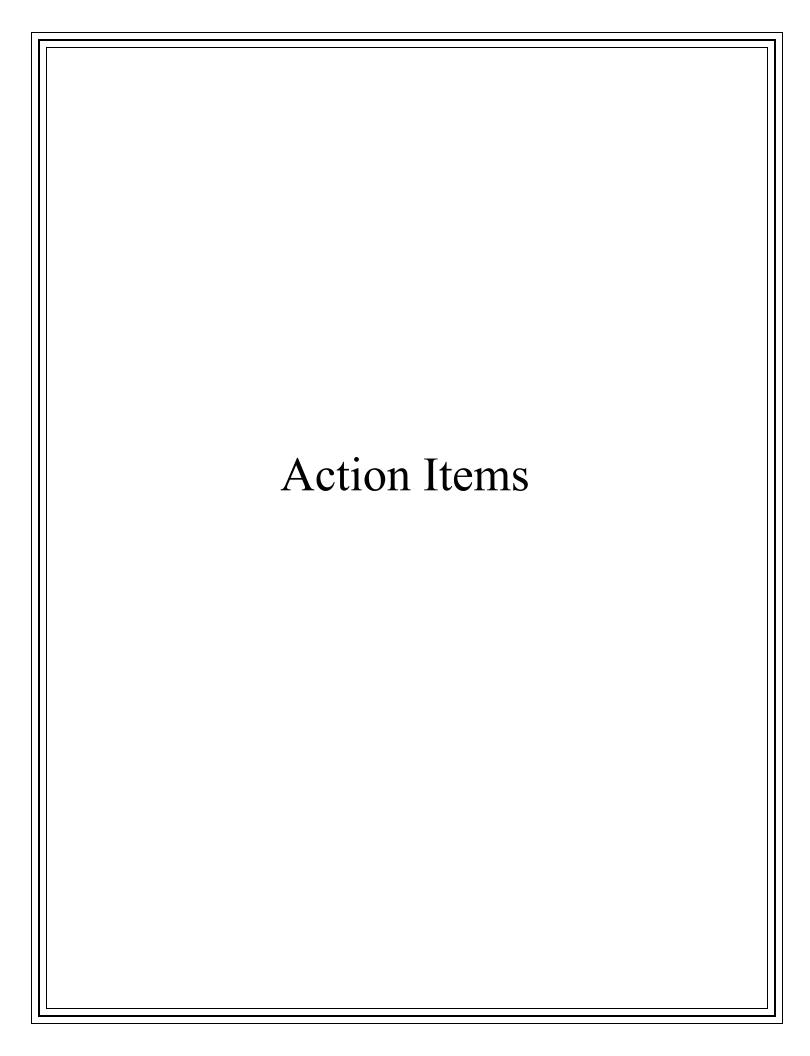
Unfunded									
# of USD	Enrollment		\$ Amount	By Size*	Size vs. All**	Students**			
8	9,497	\$	23,965,979	17.4%	0.8%	0.2%			
18	108,159	\$	41,921,979	39.1%	1.8%	1.8%			
20	1,147,175	\$	64,474,918	43.5%	2.0%	19.5%			
46	1,264,831	\$	130,362,876	100.0%	4.5%	21.5%			

	Workload									
# of USD	Enrollment		\$ Amount	By Size*	Size vs. All**	Students**				
20	19,526	\$	56,199,853	24.7%	2.0%	0.3%				
17	96,146	\$	75,825,219	21.0%	1.7%	1.6%				
44	1,673,290	\$	460,554,964	54.3%	4.3%	28.4%				
81	1,788,962	\$	592,580,036	100.0%	7.9%	30.4%				

	Workload								
# of USD	Enrollment		\$ Amount	By Size*	Size vs. All**	Students**			
46	50,671	\$	108,575,845	30.1%	4.5%	0.9%			
56	328,572	\$	319,645,944	36.6%	5.5%	5.6%			
51	2,084,727	\$	546,120,115	33.3%	5.0%	35.4%			
153	2,463,970	\$	974,341,904	100.0%	15.0%	41.8%			

^{*}Percentage of funding to small, medium or large school districts

^{**} Percentage of funding to small, medium, and large school district vs. all school districts statewide ***Percentage of students statewide



REPORT OF THE EXECUTIVE OFFICER State Allocation Board Meeting, November 28, 2022

CALIFORNIA PRESCHOOL, TRANSITIONAL KINDERGARTEN AND FULL-DAY KINDERGARTEN FACILITIES GRANT PROGRAM APPORTIONMENTS

PURPOSE OF REPORT

To present California Preschool, Transitional Kindergarten and Full-Day Kindergarten Facilities Grant Program (Program) Apportionments for the third funding cycle.

DESCRIPTION

The applications that are included on Attachment B underwent a thorough review process by the Office of Public School Construction (OPSC) and have been determined to meet all Program requirements.

This item requests the State Allocation Board (Board) to approve 43 projects totaling \$131,866,135.49 for Apportionment for the Program grants as shown on Attachment B.

<u>AUTHORITY</u>

See Attachment A.

BACKGROUND

Assembly Bill (AB) 1808, added Article 1 (commencing with Education Code Section 17375) to Chapter 3 of Part 10.5 of Division 1 of Title 1 of the Education Code (EC) to create the Full-Day Kindergarten Facilities Grant Program (FDKFGP). AB 1808 provided \$100 million for FDKFGP from the General Fund. FDKFGP allows school districts that lack the facilities to provide full-day kindergarten to apply for one-time grants to construct new school facilities or retrofit existing school facilities for the purpose of providing full-day kindergarten classrooms.

AB 130, Education Finance: Education Omnibus Trailer Bill, was approved by the Governor and Chaptered on July 9, 2021. This bill appropriated an additional \$490,000,000 from the General Fund for the 2021-2022 fiscal year to the Board to provide one-time grants to school districts to construct new school facilities or retrofit existing school facilities for the purpose of providing California preschool, transitional kindergarten and full-day kindergarten programs.

AB 181, Education Finance: Education Omnibus Trailer Bill, was approved by the Governor and Chaptered on June 30, 2022. For the 2022-23 fiscal year, this bill appropriated an additional \$100,000,000 from the General Fund of the 2021-22 fiscal year to the Board to provide one-time grants to school districts to construct new school facilities or retrofit existing school facilities for the purpose of providing California preschool, transitional kindergarten and full-day kindergarten programs. The bill also states the intent to appropriate an additional \$550,000,000 from the General Fund to the Program in the 2023-24 fiscal year.

The third funding round for the Program opened on April 1, 2022 and closed on April 30, 2022. OPSC received 418 applications, requesting \$1,525,130,797 in funding.

STAFF ANALYSIS/STATEMENTS

The Board allocated \$224,960,572.67 million of Program funding for the third filing round. Funds were allocated as follows:

F	Round 3 Funding							
	Apportionment Amount	# Of Applications						
Funding allocated at September 2022 Board Meeting	\$33,651,043.89	11						
Funding allocated at October 2022 Board Meeting	\$59,443,393.29	18						
Funding allocated at November 2022 Board Meeting	\$131,866,135.49	43						
Total	\$224,960,572.67	72						

The remaining balance of \$39,427.33 will be included in the balance available for Round 4.

Funding Order

In accordance with Program Regulation Section 1860.15, the applications were ranked by preference points. Approved Applications receive preference points based on the total of (a) and (b) up to a maximum of 80 points, as follows:

- (a) 40 points if a school district demonstrates it meets the requirements for financial hardship.
- (b) Up to 40 points based on the percentage of pupils in the school district who are eligible for Free and Reduced-Price School Meals, as identified in the most recent data on file at the California Department of Education (CDE).

Once the preference points were determined, all approved applications were prioritized based on the following order per Program regulations:

- 1. School districts will have their first priority projects funded in order based on total preference points until all school districts have had their first priority project funded.
- 2. School districts with the same total preference points will be funded in order of the higher Low Income percentage reported to one decimal place. The school district with the higher Low Income percentage will be funded first, as identified in the most recent Free and Reduced Price School Meals data on file at the CDE. If school districts have the same total preference points, and the same Low Income percentage reported to one decimal place, projects will then be placed into a lottery system to determine the school district funding order.
- 3. The school district with the highest total preference points shall have their remaining projects funded in priority order until all of the school district's projects are funded, or until all funds are exhausted for that funding round, whichever comes first. Funding shall then be provided to the school district with the next highest total preference points.

- 4. A tie breaker will be used for school districts with the same total preference points by using the exact Low Income percentage to one decimal place. The school district with the higher Low Income percentage will be funded first.
- 5. If school districts with the same total preference points are still tied after the review of the Low Income percentages, projects will be placed into a lottery system to determine school district funding order. The highest remaining priority project for each school district participating in the lottery will be funded until all projects from each school district participating in the same lottery round have been funded, or until all funds are exhausted for that funding round, whichever comes first.

Due to the number of applications and respective grant amounts, funding order was based on total preference points for each school district and their first priority project.

Receiving an Apportionment

School districts who receive Program Apportionment without an advance release of funds must submit a valid *Fund Release Authorization* (Form SAB 70-02) within 180 days of Apportionment. School districts who receive a Program Apportionment with an advance release of funds must submit a valid Form SAB 70-02 with all required approvals within 12 months of Apportionment. Failure to submit the Form SAB 70-02 and required approvals within the prescribed period will result in the rescission of the project without further Board action.

A school district that has received funds in accordance with the program must submit a valid *Expenditure Report* (Form SAB 70-03) at the completion of the project. A final savings report stating any use of savings shall be due 12 months after the first expenditure report. Any savings remaining at the end of the 12 months must be returned to the State.

All school districts that receive a Board approval for an Apportionment must execute and submit a Grant Agreement prior to any release of funds. Cash proceeds are immediately available upon project Apportionment.

Summary

Staff recommends approval of the remaining 43 Program projects on Attachment B for Apportionment. In accordance with Program Regulations, applications not funded will not be retained after December 31, 2022 and applicants must re-apply.

Pursuant to the Board's action at the September meeting, the next filing round will open February 1, 2023 and close on March 2, 2023.

RECOMMENDATIONS

- 1. Approve the Program projects in the amount of \$131,866,135.49 as shown on Attachment B for Apportionment.
- 2. For an Apportionment with request for an advance fund release for design, pursuant to Regulation Section 1860.16(f), the school district must submit a valid *Fund Release Authorization* (Form SAB 70-02) within 12 months of the Apportionment.

3. For an Apportionment without a request for an advance fund release for design, pursuant to Regulation Section 1860.16(f), the school district must submit a valid *Fund Release Authorization* (Form SAB 70-02) within 180 days of the Apportionment.

17375.

- (a) (1) The California Preschool, Transitional Kindergarten and Full-Day Kindergarten Facilities Grant Program is hereby established, under the administration of the State Allocation Board pursuant to the requirements of this section, to provide one-time grants to school districts to construct new school facilities or retrofit existing school facilities for the purpose of providing transitional kindergarten classrooms and full-day kindergarten classrooms pursuant to Section 8973, and for the construction of new preschool classrooms, the modernization of existing preschool classrooms, or the modernization of existing kindergarten and grade 1 to 12, inclusive, classrooms that would be converted to provide California state preschool programs operated by school districts on a public schoolsite, pursuant to this section.
- (2) Moneys appropriated pursuant to this section shall be deposited in the California Preschool, Transitional Kindergarten, and Full-Day Kindergarten Facilities Account, hereby created in the State Treasury, administered by the State Allocation Board.
- (3) For the 2018–19 fiscal year, the sum of one hundred million dollars (\$100,000,000) is hereby appropriated from the General Fund to the State Allocation Board to provide one-time grants as specified in this section, as it read on December 31, 2020.
- (4) (A) For the 2021–22 fiscal year, the sum of four hundred ninety million dollars (\$490,000,000) is hereby appropriated from the General Fund to the State Allocation Board to provide one-time grants as specified in this section.
- (B) For the 2022–23 fiscal year, the sum of one hundred million dollars (\$100,000,000) is hereby appropriated from the General Fund in the 2021–22 fiscal year to the State Allocation Board to provide one-time grants as specified in this section.
- (C) It is the intent of the Legislature to appropriate an additional five hundred fifty million dollars (\$550,000,000) in the 2023–24 fiscal year from the General Fund to the State Allocation Board to provide one-time grants as specified in this section.
- (D) (i) Of the moneys allocated to a school district from the appropriation made pursuant to this paragraph, savings and interest achieved upon full completion of an approved project, and as a result of a school district's efficient and prudent expenditure of the moneys allocated, may be used for professional development or instructional materials to build capacity for the implementation of a California state preschool program, a transitional kindergarten program, a full-day kindergarten program, or high priority capital outlay purposes identified by the school district and in accordance with subdivision (f), associated regulations, and any accompanying grant agreement.
- (ii) Notwithstanding any other law, for purposes of the funds appropriated in support of this paragraph only, a school district may retain and use savings and interest pursuant to clause (i) even if it receives financial hardship assistance pursuant to Section 17075.10.

- (iii) Savings and interest retained by a school district shall be expended within one year of project completion or returned to the state as required by associated regulations and any accompanying grant agreement.
- (5) New school facilities built pursuant to this section shall not be included in the eligibility determination used for purposes of the Leroy F. Greene School Facilities Act of 1998 (Chapter 12.5 (commencing with Section 17070.10) of Part 10).
- (b) (1) The State Allocation Board shall award grants to school districts that lack the facilities to provide transitional kindergarten or full-day kindergarten as required for eligibility pursuant to Sections 17071.25 and 17072.10, that lack facilities that satisfy the design requirements required for new kindergarten classrooms as specified in paragraph (2) of subdivision (h) of Section 14030 of Title 5 of the California Code of Regulations, or that lack the facility capacity to increase California state preschool program services.
- (2) Priority for grants shall be given to school districts that meet either of the following criteria:
- (A) The school district is financially unable to contribute a portion of, or all of, the local matching share required pursuant to paragraph (3) for a project, and meets the requirements for financial hardship pursuant to Sections 17075.10 and 17075.15. For purposes of this section, paragraph (5) of subdivision (d) of Section 17075.15 shall not apply.
- (B) (i) For school districts seeking a transitional kindergarten or full-day kindergarten facilities grant, the school district is located in an underserved community with a high population of pupils who are eligible for free or reduced-price meals pursuant to subdivision (a) of Section 42238.01.
- (ii) For school districts seeking a preschool facilities grant, the school district is located in an underserved area, as defined in Section 8205, that is prioritized to receive funds for the California state preschool program according to the prioritization process described in Section 8210.
- (3) Except for school districts that meet the requirements for financial hardship pursuant to Section 17075.10 and as specified in paragraph (4), a school district that applies for a grant pursuant to this section for new construction shall provide 50 percent of the cost of the project, and a school district that applies for a grant pursuant to this section for a retrofit project shall provide 40 percent of the cost of the project.
- (4) Except for school districts that meet the requirements for financial hardship pursuant to Section 17075.10, a school district shall provide 25 percent of the cost of the project, whether the project is for new construction or retrofit, if the school district does either of the following:

- (A) Converts a part-day kindergarten program to a full-day kindergarten program. A school district that was awarded a grant from funds appropriated pursuant to paragraph (3) of subdivision (a) and met the requirements of this paragraph shall have its grant amount adjusted from funds appropriated pursuant to paragraph (4) of subdivision (a) to reflect the requirements of this paragraph.
- (B) Commencing with the 2021–22 fiscal year, offers, or expands enrollment in, a California state preschool program or transitional kindergarten program.
- (5) (A) A school district seeking a transitional kindergarten or full-day kindergarten facilities grant from moneys in the California Preschool, Transitional Kindergarten, and Full-Day Kindergarten Facilities Account shall provide the Office of Public School Construction with schoolsite enrollment data for the year in which its application is processed and the three immediately preceding years. The Office of Public School Construction shall use this data to verify the schoolsite's overall need for funding pursuant to this section based on the schoolsite's enrollment patterns. As part of this verification, the Office of Public School Construction, in consultation with the State Department of Education, shall determine if the schoolsite's need for funding shall be limited to retrofit projects.
- (B) For a school district seeking a new construction grant for preschool classrooms from moneys in the California Preschool, Transitional Kindergarten, and Full-Day Kindergarten Facilities Account, the school district shall demonstrate that its existing classrooms, including outdoor play areas and equipment, are insufficient to meet the needs of providing preschool, and that the school district's projected enrollment in the preschool program exceeds the current preschool program classroom capacity at the applicable schoolsite. A school district shall use both of the following to demonstrate enrollment for purposes of determining eligibility:
- (i) The most recent childcare needs assessment conducted by its regional local planning council for preschool age children.
- (ii) A current or future contract with the State Department of Education to operate a preschool program.
- (6) A school district, county office of education, or community college district seeking a preschool facilities grant shall hold title to the real property where the facilities will be located.
- (c) The State Allocation Board shall disburse grant funds to school districts with approved applications for new construction or retrofit projects, to the extent funds are available for the state's applicable matching share, if the school district has provided its applicable local matching share, unless the school district meets the requirements for financial hardship pursuant to Section 17075.10, and upon certification by the school district that the school district has entered into a binding contract for completion of the approved project.

- (d) The State Allocation Board shall allocate funds to school districts using the same maximum grant eligibility amounts that are used for purposes of the Leroy F. Greene School Facilities Act of 1998 (Chapter 12.5 (commencing with Section 17070.10) of Part 10), as set forth in Sections 17072.10 and 17072.11 for new construction, and as set forth in Section 17074.10 for retrofit projects.
- (e) As a condition of receiving grant funds pursuant to this section, and before the release of those funds, the school district shall do all of the following:
- (1) Execute and submit a grant agreement consistent with the applicable sections of the grant agreement specified in Section 1859.90.4 of Title 2 of the California Code of Regulations.
- (2) For a school district applying for grant funds for a transitional kindergarten facilities project, pass a resolution at a public meeting of the governing board of the school district stating the school district's intent to offer, or expand enrollment in, a transitional kindergarten program.
- (3) For a school district applying for grant funds for a California state preschool program facilities project, pass a resolution at a public meeting of the governing board of the school district stating the school district's intent to expand enrollment in a preschool program and apply for expanded program service funding, and certify that the school district has or will apply for a contract to operate a preschool program before occupying the to-be-constructed or retrofitted facility.
- (f) (1) A school district may use grant funds awarded for new construction on costs necessary to adequately house preschool, transitional kindergarten, and kindergarten pupils in an approved project, which shall include only the following:
- (A) The costs of design, engineering, testing, inspections, plan checking, construction management, site acquisition and development, evaluation and response action costs relating to hazardous substances at a new or existing schoolsite, demolition, construction, landscaping, necessary utility costs, utility connections and other related fees, equipment including telecommunication equipment to increase school security, furnishings, the upgrading of electrical systems, and the wiring or cabling of classrooms in order to accommodate educational technology.
- (B) The costs of acquiring an existing government-owned or privately owned building, or a privately financed school building, and the necessary costs of converting the government-owned or privately owned building for public school use.
- (2) (A) A school district may use grant funds awarded for a retrofit project to retrofit an existing school facility to adequately house preschool, transitional kindergarten, and kindergarten pupils, which shall only include the costs of design, engineering, testing, inspection, plan checking, construction management, demolition, construction, necessary utility costs, utility connection and other related fees, the purchase and installation of air-conditioning equipment and insulation materials and related costs,

furniture and equipment, including telecommunication equipment to increase school security, fire safety improvements, playground safety improvements, the identification, assessment, or abatement of hazardous asbestos, seismic safety improvements, the upgrading of electrical systems, and the wiring or cabling of classrooms in order to accommodate educational technology.

- (B) Grant funds awarded for a retrofit project shall not be used for costs associated with acquisition and development of real property or for routine maintenance and repair.
- (3) A school district shall not use funds to purchase or install portable classrooms. For purposes of this article, "portable classroom" means a classroom building of one or more stories that is designed and constructed to be relocatable and transportable over public streets, and for a single-story portable classroom, is designed and constructed for relocation without the separation of the roof or floor from the building and when measured at the most exterior walls, has a floor area that does not exceed 2,000 square feet.
- (g) For a modernization grant pursuant to this article to retrofit an existing preschool classroom, including outdoor play areas and installed equipment, the applicable classroom shall comply with all of the following:
- (1) The Field Act, as set forth in Article 3 (commencing with Section 17280) and Article 6 (commencing with Section 17365).
- (2) The California Building Standards Code, as set forth in Title 24 of the California Code of Regulations.
- (3) The regulations for early learning and care programs as set forth in Chapter 19 (commencing with Section 18000) of Division 1 of Title 5 of, and Chapter 1 (commencing with Section 101151) of Division 12 of Title 22 of, the California Code of Regulations, as applicable.
- (4) Written approval from the State Department of Education that the building plans comply with the standards set forth in Subchapter 1 (commencing with Section 14001) of Chapter 13 of Division 1 of Title 5 of the California Code of Regulations.
- (h) The State Allocation Board may adopt regulations to implement this section. Any regulations adopted pursuant to this section may be adopted as emergency regulations in accordance with the Administrative Procedure Act (Chapter 3.5 (commencing with Section 11340) of Part 1 of Division 3 of the Title 2 of the Government Code). The adoption of these regulations shall be deemed to be an emergency and necessary for the immediate preservation of the public peace, health and safety, or general welfare.
- (i) Notwithstanding any other law, a school district shall be subject, with regard to this section, to an audit conducted pursuant to Section 41024.
- (j) The Office of Public School Construction shall report to the Director of Finance, and shall post on its internet website, information regarding the use of grant funds that have

been made available to school districts during each fiscal year grant funds are disbursed pursuant to this section. A final report shall also be issued after projects have been audited pursuant to Section 41024 and any savings have been spent or returned to the state.

- (k) The Department of General Services may charge its administrative costs against the California Preschool, Transitional Kindergarten, and Full-Day Kindergarten Facilities Account, which shall be subject to the approval of the Department of Finance and which shall not exceed 2.5 percent of the account.
- (I) Funds made available to school districts pursuant to this article shall supplement, not supplant, existing funds available for school facilities construction.
- (m) For purposes of this section, the following definitions apply:
- (1) "Kindergarten" includes transitional kindergarten, as defined in Section 48000.
- (2) "Preschool classroom" means a preschool classroom used or proposed to be used for instructional purposes in a California state preschool program.
- (3) "Preschool program" means a full-day California state preschool program pursuant to Article 2 (commencing with Section 8207) of Chapter 2 of Part 6.
- (4) "Schoolsite" or "site" means the project site for which the school district is applying for grants under this article.
- (5) "School district" means as follows:
- (A) For transitional kindergarten and full-day kindergarten facilities grants, "school district" means a school district.
- (B) For preschool facilities grants, "school district" means a school district, county office of education, or a community college district that operates a preschool program on behalf of, or in lieu of, a school district or county office of education.

(Amended by Stats. 2022, Ch. 52, Sec. 12. (AB 181) Effective June 30, 2022.)

EC Section 8973.

Notwithstanding any other provision of law, the kindergarten schoolday in an early primary program conducted pursuant to Section 8972 may exceed four hours, exclusive of recesses, provided that both of the following conditions are met:

(a) The governing board of a school district declares that the extended-day kindergarten program does not exceed the length of the primary schoolday.

(b) The extended-day kindergarten program takes into account ample opportunity for both active and quiet activities within an integrated, experiential, and developmentally appropriate educational program.

EC Section 8974.

School districts with early primary programs shall provide educational continuity from preschool through kindergarten and grades 1 to 3, inclusive, by accomplishing the following:

- (a) Establish connections with public preschool programs, including state preschool, state child development, and federal Head Start programs, to establish a more effective transition of children from preschool to kindergarten.
- (b) Promote connections among early primary programs that provide before- and afterschool services.
- (c) Promote joint activities for teachers and administrators of public preschool programs, including state preschool, state child development, and federal Head Start, and kindergarten and grades 1 to 3, inclusive, in areas such as program planning and staff development training related to developmentally appropriate curriculum and assessment practices for young children.

EC Section 8207.

- (a) The Superintendent shall administer all California state preschool programs. Those programs shall include, but not be limited to, part-day and full-day age and developmentally appropriate programs, offered through childcare centers and family childcare home education networks, that are designed to facilitate the transition to kindergarten for three- and four-year-old children in educational development, health services, social services, nutritional services, parent education and parent participation, evaluation, and staff development. Preschool programs for which federal reimbursement is not available shall be funded as prescribed by the Legislature in the Budget Act, and unless otherwise specified by the Legislature, shall not use federal funds made available through Title XX of the federal Social Security Act (42 U.S.C. Sec. 1397).
- (b) A part-day California state preschool program shall operate for a minimum of (1) three hours per day, excluding time for home-to-school transportation, and (2) a minimum of 175 days per year, unless the contract specifies a lower number of days of operation.
- (c) A full-day California state preschool program shall operate for a minimum of 246 days per year, unless the contract specifies a lower number of days of operation.
- (d) Any agency described in subdivision (a) of Section 8205 as an "applicant or contracting agency" is eligible to contract to operate a California state preschool program.

- (e) Public funds shall not be paid directly or indirectly to an agency that does not pay at least the minimum wage to each of its employees.
- (f) Federal Head Start funds used to provide services to families receiving California state preschool services shall be deemed nonrestricted funds.
- (g) School districts and charter schools that administer a California state preschool program may place four-year-old children in a transitional kindergarten program classroom in accordance with subdivisions (h) to (j), inclusive, of Section 48000.
- (h) California state preschool programs shall include all of the following:
- (1) Age- and developmentally appropriate activities for children.
- (2) Supervision.
- (3) Parenting education and parent engagement.
- (4) Social services that include, but are not limited to, identification of child and family needs and referral to appropriate agencies.
- (5) Health services.
- (6) Nutrition.
- (7) Training and career ladder opportunities, documentation of which shall be provided to the department.
- (i) The Superintendent shall adopt rules and regulations related to the administration of this chapter, including rules and regulations related to eligibility, enrollment, and priority of services. Regulations shall also include the recommendations of the State Department of Health Care Services relative to health care screening and the provision of health care services. The Superintendent shall seek the advice and assistance of these health authorities in situations where service under this chapter includes or requires care of children who are ill or have exceptional needs.

EC Section 1596.7925.

- (a) On or before July 1, 2019, the State Department of Education shall adopt new health and safety regulations under Title 5 of the California Code of Regulations that apply to California state preschool programs that meet the conditions specified in subdivision (o) of Section 1596.792. The regulations shall require those programs to have all of the following:
- (1) Outdoor shade that is safe and in good repair.
- (2) Drinking water that is accessible and readily available throughout the day.
- (3) Safe and sanitary restroom facilities with one toilet and handwashing fixture for every 15 children.
- (4) Restroom facilities that are only available for preschoolers and kindergartners.
- (5) Visual supervision of children at all times.

- (6) Indoor and outdoor space that is properly contained or fenced and provides sufficient space for the number of children using the space at any given time. Playground equipment must be safe, in good repair, and age appropriate.
- (b) The State Department of Education may adopt emergency regulations pursuant to Section 11346.1 of the Government Code to satisfy the requirements of this section. The adoption of emergency regulations shall be deemed an emergency and necessary for the immediate preservation of the public peace, health, safety, or general welfare.
- (c) A violation of regulations adopted pursuant to subdivision (a) or (b) shall not be subject to Section 1596.890.

5 CCR § 18140

§ 18140. General Provisions.

- (a) The regulations in article 4 apply only to Local Educational Agencies (LEAs) operating part-day or full-day California State Preschool Programs (CSPPs) that choose to be exempt from title 22 of California Code of Regulations (22 CCR) pursuant to Health and Safety Code section 1596.792(o).
- (b) LEAs operating part-day or full-day CSPP classrooms may choose for any or all classrooms to be exempt from 22 CCR licensing requirements as long as they continue to meet all legal and contractual requirements of the CSPP, which includes adequate standards of Program Quality, pursuant to subchapter 12 of chapter 19, of this division, as well as meet the following conditions:
- (1) The LEA has a contract to perform CSPP services and performs those services directly, and not through a subcontractor;
- (2) The LEA is performing such services in a school building, as defined by Education Code section 17283, and the school building in which the services are performed has been determined to be compliant with the provisions of the Field Act, pursuant to title 1, division 1, part 10.5, chapter 3, articles 3 and 6 of the Education Code, according to the Division of the State Architect:
- (3) The school building in which services are performed is maintained in good repair as defined by Education Code section 17002 and is subject to a yearly facility inspection pursuant to Education Code section 1240 and the information is included on the LEA's School Accountability Report Card.
- (4) The LEA facility meets the requirements for kindergarten classrooms in accordance with chapter 13 (commencing with section 14000) of division 1 of title 5 of the California Code of Regulations (5 CCR).
- (c) Any LEA operating a CSPP classroom pursuant to this article may only serve fouryear-old children as defined in Education Code section 8208 in the exempted

classrooms. CSPP classrooms with any child younger than four years of age shall meet 22 CCR licensing requirements.

- (d) The California Department of Education (CDE) shall make a determination whether an LEA meets the requirements of this article at the time of initial funding and thereafter yearly as part of the continued funding process. At any time, the CDE may make a finding that an LEA does not meet the requirements for license exemption and shall notify the LEA of such finding. The LEA may appeal this finding pursuant to 5 CCR section 18308.
- (e) The CDE shall immediately notify the California Department of Social Services, Community Care Licensing Division, regarding any change in the licensing status of an LEA and/or if a determination is made that an LEA does not meet the requirements of Health and Safety Code section 1596.792(o) and this article and should be subject to licensing.

Note: Authority cited: Section 8261, Education Code; and Section 1596.7925, Health and Safety Code. Reference: Section 8208, Education Code; and Sections 1596.792 and 1596.7925, Health and Safety Code.

ATTACHMENT B CPTKFDKFGP APPORTIONMENTS

State Allocation Board Meeting, November 28, 2022

Riverside Palm Springs Unified Sunny Sands Elementary 70/67173-00-001 4/29/2022 37 97.3% \$ 1,481,855.00				mooning, more made ze	, ====				
Series Series Unified Temmerate Temmeratry T079382-00-003 4/26/0022 74 94.9% \$ 0.00.13730	County	District	School Site	Application Number	Received Date	Preference Points	FRPM Percentage		Grant Amount
Face States Unified Tamarack Elementary 707/7832-00-003 42/5/0022 74 54 59 5 8 50.7173/005	Imperial	Seeley Union Elementary	Seelev Elementary	70/63222-00-001	4/27/2022	75	95.6%	\$	1,907,325.00
Tuber			-		4/26/2022	74	94.9%	\$	9.001.373.00
Seatramento Robal Elementary Self Avenue Elementary 700F424-00-007 422/20022 69 89.3 % \$ 5.054,4590.00			•						
Butte									
McFarland Unified McFa			,						
Siskyou Weed Union Elementary Weed Elementary 7079828-00.001 42770022 65 85.6% \$ 2.001,549.00			,						, ,
Fresirio Lation Joint Unified Lution Elementary 700281-00-001 4/27/2022 62 82.8% \$ 2.207.588.00 (Sings) Armona Union Elementary 7003875-0002 4/29/2022 61 81.5% \$ 2.888.580 (Sings) Armona Elementary 7003875-0002 4/29/2022 61 81.5% \$ 2.888.580 (Sings) Armona Elementary 7003875-0002 4/29/2022 60 80.6% \$ 401.222.00 (Proposed Elementary 7003875-0001 4/28/2022 55 72.7% \$ 4.877.000 (Stanislaus 8) Shilot Elementary 900000 Elementary 7003873-0001 4/28/2022 55 72.7% \$ 4.877.000 (Stanislaus 8) Shilot Elementary 900000 Elementary 70071274-00001 4/28/2022 55 72.7% \$ 2.015.643.00 (Value Elementary 900000 Elementary 9000000 Elementary 900000 Elementary 9000000 Elementary 900000 Elementary 900000 Elementary 900000 Elementary 900000 Elementary 900000 Elementary 900000 Elementary 9000000 Elementary 900000 Elementary 9000000 Elementary 9000000 Elementary 9000000 Elementary 9000000000000000000000000000000000000									
Single									
San Luis Obspoo									
Imperial Heber Elementary Dogwood Elementary Tyr03131-00-001 4/28/2022 55 72.7% \$ 4,877.070.00 Stansialsum Shinb Elementary Ducor Union Elementary Tyr07128-0-0001 4/28/2022 55 72.7% \$ 1,015.084.00 Tutare Ducor Union Elementary Ducor Union Elementary Tyr071894-0-0002 4/28/2022 48 70.2% \$ 2,939.772.00 Tutare Bunar Valta Elementary Bunar Valta Elementary Tyr071898-0-0002 4/28/2022 48 70.2% \$ 2,939.772.00 Tutare Bunar Valta Elementary Bunar Valta Elementary Tyr07189-0-0001 4/28/2022 48 69.2% \$ 2,939.772.00 Stanslatur Robert Ferry Union Elementary Tyr07189-0-0001 4/28/2022 48 69.2% \$ 20.08.351.00 Stanslatur Robert Ferry Union Elementary Tyr07189-0-0001 4/28/2022 48 68.1% \$ 1.864.477.00 Stanslatur Robert Elementary Tyr07189-0-0001 4/28/2022 44 66.14% \$ 2.006.351.00 Stanslatur Robert Ferry Union Elementary Tyr07189-0-0001 4/28/2022 44 66.14% \$ 2.006.351.00 Stanslatur Robert Elementary Tyr07189-0-0001 4/28/2022 44 66.14% \$ 2.006.351.00 Stanslatur Robert Elementary Tyr07189-0-0001 4/28/2022 44 66.14% \$ 2.006.351.00 Stanslatur Robert Elementary Tyr07189-0-0001 4/28/2022 40 57.0% \$ 3.803.155.00 Stanslatur Robert Elementary Tyr07189-0-0001 4/28/2022 40 57.0% \$ 3.803.155.00 Stanslatur Robert Elementary Tyr07189-0-0001 4/28/2022 40 53.0% \$ 2.608.786.00 Stanslatur Robert Elementary Tyr07189-0-0001 4/28/2022 40 53.0% \$ 2.608.786.00 Stanslatur Robert Elementary Tyr07189-0-0001 4/28/2022 40 53.0% \$ 2.608.786.00 Stanslatur Robert Elementary Tyr07189-0-0001 4/28/2022 40 53.0% \$ 2.608.786.00 Stanslatur Robert Elementary Tyr07189-0-0001 4/28/2022 40 53.0% \$ 2.608.786.00 Stanslatur Robert Elementary Tyr07189-0-0001 4/28/2022 40 53.0% \$ 2.608.786.00 Stanslatur Robert Elementary Tyr07189-0-0001 4/28/2022 40 53.0%									
Stanislaus Shiloh Elementary Shiloh Elementary 17071874-00-001 4728/2022 55 72.5% \$ 2,015.643.00 Tulare									
Tutare									
Tulare Alpaugh Unified Alpaugh Elementary (1071803-00-000 4/28/2022 48 70.2% \$ 2.339.772.00 Telhama Flournoy Union Elementary Flournoy Elementary (1071820-00-001 4/28/2022 48 68.1% \$ 2.858.980.00 Telhama Flournoy Union Elementary Flournoy Elementary (1071830-00-001 4/28/2022 48 68.1% \$ 1.889.477.00 Stanislaus Roberts Forty Union Elementary (1071830-00-001 4/28/2022 44 61.4% \$ 2.000.351.00 Tulare Alta Vista Elementary Alta Vista Elementary (1071830-00-001 4/28/2022 44 61.4% \$ 2.000.351.00 Tulare Alta Vista Elementary Alta Vista Elementary (1071830-00-001 4/28/2022 40 59.0% \$ 960.334.49 Ventura Biggs Elementary (1071830-00-001 4/28/2022 40 59.0% \$ 960.334.49 Ventura Biggs Elementary (1071830-00-001 4/28/2022 40 59.0% \$ 960.334.49 Ventura Elementary (1071830-00-001 4/28/2022 40 59.0% \$ 960.334.49 Ventura Biggs Elementary (1071830-00-001 4/28/2022 40 59.0% \$ 960.334.49 Ventura Biggs Elementary (1071830-00-001 4/28/2022 40 59.0% \$ 960.334.49 Ventura Biggs Elementary (107180-00-00) 4/28/2022 40 59.0% \$ 960.80 Ventura Biggs Elementary (107180-00-00) 4/28/2022 40 59.0% \$ 960.80 Ventura Biggs Elementary (107180-00-00) 4/28/2022 40 59.0% \$ 960.80 Ventura Biggs Elementary (107180-00-00) 4/28/2022 40 59.0% \$ 960.80 Ventura Biggs Elementary (107180-00-00) 4/28/2022 40 59.0% \$ 960.80 Ventura Biggs Elementary (107180-00-00) 4/28/2022 40 59.0% \$ 960.80 Ventura Biggs Elementary (107180-00-00) 4/28/2022 40 59.0% \$ 960.80 Ventura Biggs Elementary (107180-00-00) 4/28/2022 40 59.0% \$ 960.80 Ventura Biggs Elementary (107180-00-00) 4/28/2022 40 59.0% \$ 960.80 Ventura Biggs Elementary (107180-00-00) 4/28/2022 40 59.0% \$ 960.80 Ventura Biggs Elementary (107180-00-00) 4/28/2022 40 59.0% \$ 960.80 Ventura Biggs Elementary (107180-00-00) 4/28/2022 40 59.0% \$ 960.80 Ventura Biggs Elementary (107180-00-00) 4/28/2022 40 59.0% \$ 960.80 Ventura Biggs Elementary (107180-00-00) 4/28/2022 40 59.0% \$ 960.80 Ventura Biggs Elementary (107180-00-00) 4/28/2022 40 59.0% \$ 960.80 Ventura Biggs Elementary (107180-00-00) 4/28/2022 40 59.0% \$ 960.80 Ventura									
Tulare Buera Vista Elementary Buena Vista Elementary 70717829-00-001 4728/0022 48 69.2% \$.225,599.00									
February Flourney Union Elementary Flourney Elementary T0717530-00-001 4282022 48 68.1% \$ 1,893.477.00 Tulare Alta Vista Elementary Roberts Ferry Union Elementary T0717831-00-003 4282022 40 59.0% \$ 960.334.49 Ventura Strings Elementary Alta Vista Elementary T071781-10-003 4282022 40 59.0% \$ 960.334.39 Ventura Maple Elementary Maple Elementary T0707881-00-001 4712022 40 55.2% \$ 968.688.00 Ventura Lassen View Union Elementary Maple Elementary T0705810-00-001 4712022 40 55.2% \$ 968.688.00 Ventura Strings Janesville Union Elementary T070580-00-001 4712022 40 55.2% \$ 968.688.00 Lassen Janesville Union Elementary Janesville Elementary T070580-00-001 47270022 40 46.4% \$ 1,959.366.00 Ventura Strings Janesville Union Elementary Janesville Elementary T0764105-00-001 472870022 40 46.4% \$ 1,959.366.00 Ventura McCabe Union Elementary Island Elementary T0764105-00-001 472870022 40 46.4% \$ 1,959.366.00 Ventura Terrakin Elementary McCabe Elementary T0763180-00-002 472170022 40 33.6% \$ 3,399.937.00 Ventura Terrakin Elementary McCabe Elementary T0763180-00-002 472170022 40 33.6% \$ 3,399.937.00 Ventura Park Vista									
Stanislaus Roberts Ferry Union Elementary Roberts Ferry Union Elementary 7071733-00-011 42/92/022 44									
Tulare									
Ventura Briggs Elementary Olivelands 70772447-00-001 4/25/2022 40 57.9% \$ 3,803,188.00									
Maple Elementary									
Tehama									
Lassen Janesville Union Elementary Janesville Elementary 7064105-00-001 4/26/2022 40 46.4% \$ 1,959,366.00									
Island Union Elementary Island Elementary T063393.00-003 4/27/2022 40 44.2% \$1,938,682.00									
Imperial McCabe Linon Elementary McCabe Elementary 70(63180-00-002 4/21/2022 40 33.6% \$ 3.399,397.00	Lassen								
Franklin Elementary	Kings	Island Union Elementary	Island Elementary	70/63933-00-003	4/27/2022	40		\$	1,993,692.00
Riverside Palm Springs Unified Sunny Sands Elementary 70/63770-00-001 4/29/2022 37 97.3% \$ 1.481.855.00 Kern Buttonvillow Union Elementary 70/63770-00-001 4/14/2022 36 96.3% \$ 1.481.855.00 Kern Avriu Union Elementary Rear Mountain Elementary 70/63370-00-001 4/129/2022 35 95.2% \$ 5.250.801.00 Kern Pond Union Elementary Pond Elementary 70/633719-00-001 4/129/2022 35 95.1% \$ 754.341.00 Fond Union Elementary Pond Elementary 70/633719-00-001 4/129/2022 34 94.8% \$ 6.500.991.00 Fond Union Palla Elementary 70/63503-00-013 4/27/2022 34 94.8% \$ 6.500.991.00 Fond Union Palla Elementary 70/63503-00-013 4/27/2022 31 91.8% \$ 4.500.886.00 Fresno Firebaugh-Las Deltas Unified Bailey (Hazel M.) Primary 71/73809-00-001 4/29/2022 30 90.3% \$ 2.555.863.00 Fresno Firebaugh-Las Deltas Unified Lincon Elementary 70/6343-00-001 4/29/2022 30 90.3% \$ 2.555.863.00 Fresno Firebaugh-Las Deltas Unified Lincon Elementary 70/6343-00-001 4/29/2022 9 98.8% \$ 2.977.122.00 Fresno Washington Unified Union Elementary 70/63438-00-002 4/8/2022 29 98.8% \$ 2.977.122.00 Fresno Washington Unified West Fresno Elementary 70/63438-00-002 4/8/2022 29 88.3% \$ 2.263.758.00 San Bernardino San Bernardino Washington Unified Gardia Child Care Center 70/6376-00-002 4/25/2022 28 88.3% \$ 2.263.758.00 San Bernardino San Bernardino San Bernardino Vanwig (J.E.) Elementary 70/6376-00-002 4/25/2022 27 87.9% \$ 1.79.666.00 4/29/2022 27 87.9% \$ 1.79.666.00 4/29/2022 27 87.4% \$ 4.500.686.00 4/29/2022 27 87.4% \$ 4.500.686.00 4/29/2022 27 87.4% \$ 4.500.686.00 4/29/2022 27 87.4% \$ 4.500.686.00 4/29/2022 27 87.4% \$ 4.500.686.00 4/29/2022 27 87.4% \$ 4.500.686.00 4/29/2022 27 87.4% \$ 4.500.686.00 4/29/2022 27 87.4% \$ 4.500.686.00 4/29/2022 4/29/2022 4/29/2022 4/29/2022 4/29/2022 4/29/20	Imperial		McCabe Elementary	70/63180-00-002	4/21/2022			\$	3,399,937.00
Suttorwillow Union Elementary Buttonwillow Elementary 70(63373-00-001 4/14/2022 36 96.3% \$ 1,495.269.00	Sutter	Franklin Elementary		70/71381-00-001	4/21/2022	40	30.3%	\$	3,942,621.00
Suttorwillow Union Elementary Buttonwillow Elementary 70(63373-00-001 4/14/2022 36 96.3% \$ 1,495.269.00	Riverside	Palm Springs Unified	Sunny Sands Elementary	70/67173-00-001	4/29/2022	37		\$	1,481,855.00
New Construction: Pond Union Elementary Pond Elementary Pond Elementary T0/63719-00-001 4/14/2022 35 95.1% \$ 754.341.00	Kern	Buttonwillow Union Elementary		70/63370-00-001	4/14/2022	36	96.3%	\$	1,495,269.00
Montrery Alisal Union Palla Elementary 70(63503-00-013 4/27/2022 34 94.8% \$ 6,500,991.00	Kern	Arvin Union Elementary	Bear Mountain Elementary	70/63313-00-001	4/28/2022	35	95.2%	\$	5,250,801.00
Montrery Alisal Union Chavez (Cesar) Elementary 70/65961-00-017 4/29/2022 31 91.8% \$ 4,500,686.00	Kern	Pond Union Elementary	Pond Elementary	70/63719-00-001	4/14/2022	35	95.1%	\$	754,341.00
Shasta Mountain Union Elementary Cedar Creek Elementary 71/73700-00-001 4/29/2022 30 90.6% \$ 623,231.00	Kern	Greenfield Union	Palla Elementary	70/63503-00-013	4/27/2022	34	94.8%	\$	6,500,991.00
Fresno	Monterey	Alisal Union	Chavez (Cesar) Elementary	70/65961-00-017	4/29/2022	31	91.8%	\$	4,500,686.00
Madera Madera Unified Lincoln Elementary 70/65243-00-001 4/28/2022 29 89.8% \$ 4,000,610.00 Kern Edison Elementary Orangewood Elementary 70/63438-00-002 4/8/2022 29 89.8% \$ 2,977,122.00 Fresno Washington Unified West Fresno Elementary 70/767876-00-001 4/28/2022 29 89.3% \$ 5,000,762.00 Tehama Gerber Union Elementary Gerber Elementary 70/71548-00-002 4/26/2022 28 88.3% \$ 2,263,758.00 San Bernardino San Bernardino City Unified Cardinal Child Care Center 70/67876-00-002 4/26/2022 28 88.1% \$ 5,250,801.00 Los Angeles Bassett Unified Varingi Q.L.; Elementary 71/64295-00-001 4/30/2022 27 87.6% \$ 179,656.00 Kern Standard Elementary Wingland Elementary 70/63792-00-007 4/29/2022 27 87.4% \$ 2,963,707.00 Fresno Unified Castori (Michael J.) Elementary 70/62166-00-009 4/29/2022 27 87.4% \$ 3,000,457.00 <tr< td=""><td>Shasta</td><td>Mountain Union Elementary</td><td>Cedar Creek Elementary</td><td>71/73700-00-001</td><td>4/29/2022</td><td>30</td><td>90.6%</td><td>\$</td><td>623,231.00</td></tr<>	Shasta	Mountain Union Elementary	Cedar Creek Elementary	71/73700-00-001	4/29/2022	30	90.6%	\$	623,231.00
Edison Elementary	Fresno	Firebaugh-Las Deltas Unified	Bailey (Hazel M.) Primary	71/73809-00-001	4/29/2022	30	90.3%	\$	2,565,863.00
Fresno Washington Unified West Fresno Elementary 70/76778-00-001 4/28/2022 29 89.3% \$ 5,000,762.00	Madera	Madera Unified	Lincoln Elementary	70/65243-00-001	4/28/2022	29	89.8%	\$	4,000,610.00
Fresno Washington Unified West Fresno Elementary 70/76778-00-001 4/28/2022 29 89.3% \$ 5,000,762.00	Kern	Edison Elementary	Orangewood Elementary	70/63438-00-002	4/8/2022	29	89.8%	\$	2,977,122.00
Tehama Gerber Union Elementary Gerber Elementary 70/71548-00-002 4/25/2022 28 88.3% \$ 2,263,758.00									5,000,762.00
San Bernardino San Bernardino City Unified Cardinal Child Care Center 70/67876-00-002 4/26/2022 28 88.1% \$ 5,250,801.00				70/71548-00-002		28	88.3%	\$	2,263,758.00
Los Angeles Bassett Unified Vanwig (J.E.) Elementary 71/64295-00-001 4/30/2022 27 87.9% \$ 179,656.00	San Bernardino		Cardinal Child Care Center	70/67876-00-002	4/26/2022	28	88.1%	\$	
Standard Elementary Wingland Elementary 70/63792-00-007 4/27/2022 27 87.6% \$ 2,963,707.00	Los Angeles	Bassett Unified	Vanwig (J.E.) Elementary	71/64295-00-001	4/30/2022	27	87.9%	\$	
Fresno Fresno Unified Del Mar Elementary 70/62166-00-009 4/29/2022 27 87.4% \$ 4,500,686.00 Sacramento Twin Rivers Unified Castori (Michael J.) Elementary 70/76505-00-002 4/29/2022 27 87.4% \$ 3,000,457.00 Tehama Corning Union Elementary West Street Elementary 70/71498-00-001 4/27/2022 27 87.3% \$ 1,989,220.00 New Construction: \$ 128,006,163.49 Retrofit \$ 3,859,972.00	_								2,963,707.00
Sacramento Twin Rivers Unified Castori (Michael J.) Elementary 70/76505-00-002 4/29/2022 27 87.4% \$ 3,000,457.00 Tehama Corning Union Elementary West Street Elementary 70/71498-00-001 4/27/2022 27 87.3% \$ 1,989,220.00 New Construction: \$ 128,006,163.49 Retrofit \$ 3,859,972.00	Fresno				4/29/2022				
Tehama Corning Union Elementary West Street Elementary 70/71498-00-001 4/27/2022 27 87.3% \$ 1,989,220.00									3,000,457.00
New Construction: \$ 128,006,163.49 Retrofit \$ 3,859,972.00	Tehama	Corning Union Elementary	West Street Elementary	70/71498-00-001	4/27/2022	27	87.3%	\$	1,989,220.00
Retrofit \$ 3,859,972.00		,	,						
Retrofit \$ 3,859,972.00									-
Retrofit \$ 3,859,972.00									-
Retrofit \$ 3,859,972.00									-
Retrofit \$ 3,859,972.00									
Retrofit \$ 3,859,972.00									-
Retrofit \$ 3,859,972.00									-
Retrofit \$ 3,859,972.00									
Retrofit \$ 3,859,972.00					New Construction	•	•	\$	128 006 163 49
				·				·	
Total: \$ 131,866,135.49									
					Total:			\$	131,866,135.49

SCHOOL DISTRICT DATA

Application No: 70/63222-00-001 County: Imperial

School District: Seeley Union Elementary School Name: Seeley Elementary

PROJECT DATA

Type of Project: New Construction		Application Filing Basis:	Site Specific	
Total Pupils Assigned:	50	Total Classrooms:	2	
Preschool:	0	Preschool:	0	
Transitional K:	50	Transitional K:	2	
Kindergarten:	0	Kindergarten:	0	
Financial Hardship Requested:	Yes	Recommended Acres:		
Preference Points:	75	Existing Acres:		

ADJUSTED GRANT DATA

PROJECT FINANCING

TK New Construction	\$731,150.00	State Share	
Automatic Fire /Alarm	850.00	This Project	\$1,513,643.00
Automatic Sprinkler	12,250.00		
Project Assistance	8,943.00	<u>District Share</u>	
Site Development	255,902.00	Cash Contribution	110,866.00
Conversion Grant	504,548.00	Financial Hardship	393,682.00
State Grant Total	1,513,643.00	Total Project Cost	\$2,018,191.00
District Share	504,548.00		
Total Project Cost	\$2,018,191.00		

HISTORY OF PROJECT COST AND APPORTIONMENT

	Fund Code	Previously Authorized	Authorized This Action	Apportionment This Action
State Share				
New Construction/Additional Grant	1027-2122		\$ 1,513,643.00	\$ 1,513,643.00
District Share				
Cash Contribution			110,866.00	
Financial Hardship	1027-2122		393,682.00	393,682.00
Total			\$ 2,018,191.00	\$ 1,907,325.00

Funding Source: General Fund California Preschool, Transitional Kindergarten and Full-Day Kindergarten Facilities Grant Program

The District shall ensure that it is in compliance with all applicable laws, regulations and certifications it made on the program forms.

This project is subject to the Grant Agreement submittal pursuant to Regulation Section 1860.17.

The District is responsible for ensuring that the project is compliant with Prevailing Wage Monitoring and/or Labor Compliance Program requirements at the time construction contracts are executed and/or construction commenced.

The District qualifies for financial hardship pursuant to Regulation Section 1860.14(a)(1). The District has demonstrated it is financially unable to provide all or a part of the matching funds and is levying the developer fees or equal alternative revenue source justified by law. The District's outstanding bonded indebtedness at the date of request (as of October 28, 2022) is at least 60 percent of its total bonding capacity.

214

The District has requested an advance release of funds for *Design*. Pursuant to Regulation Section *1860.10(a)* \$292,460.00, equal to 40 percent of the grant determined by Regulation Section 1860.9(a), will be released by OPSC upon the receipt of a valid, signed Grant Agreement as specified in Regulation Section 1860.17.

SCHOOL DISTRICT DATA

Application No: 70/73932-00-003 County: Kings

School District: Reef-Sunset Unified School Name: Tamarack ES

PROJECT DATA

Type of Project:	New Construction	Application Filing Basis:	Site Specific	
Total Pupils Assigned:	225	Total Classrooms:	9	
Preschool:	75	Preschool:	3	
Transitional K:	75	Transitional K:	3	
Kindergarten:	75	Kindergarten:	3	
Florence let Hendelde Democrated	V	Decembered of Assess		

Financial Hardship Requested: Yes Recommended Acres:

Preference Points: 74 Existing Acres:

ADJUSTED GRANT DATA

PROJECT FINANCING

7.5000125 018 ((1) 5	,	<u> </u>	# 11101110
Preschool New Construction	\$ 1,096,725.00	State Share	
TK New Construction	1,096,725.00	This Project	\$ 6,000,916.00
FDK New Construction	1,096,725.00		
Fire Detection/Alarm	3,825.00	<u>District Share</u>	
Automatic Sprinkler	55,125.00	Cash Contribution	
Site Development	1,151,562.00	Financial Hardship	3,000,457.00
Conversion Grant	1,500,229.00	Total Project Cost	\$ 9,001,373.00
State Grant Total	6,000,916.00		
District Share	3,000,457.00		
Total Project Cost	\$ 9,001,373.00		

HISTORY OF PROJECT COST AND APPORTIONMENT

	Fund Code	Previously Authorized	Authorized This Action	Apportionment This Action
State Share				
New Construction/Additional Grant	1027-2122	;	\$ \$ 6,000,916.00	\$ 6,000,916.00
District Share				
Cash Contribution				
Financial Hardship	1027-2122		3,000,457.00	3,000,457.00
Total		,	\$ \$ 9,001,373.00	\$ 9,001,373.00

Funding Source: General Fund California Preschool, Transitional Kindergarten and Full-Day Kindergarten Facilities Grant Program

The District shall ensure that it is in compliance with all applicable laws, regulations and certifications it made on the program forms.

This project is subject to the Grant Agreement submittal pursuant to Regulation Section 1860.17.

The District is responsible for ensuring that the project is compliant with Prevailing Wage Monitoring and/or Labor Compliance Program requirements at the time construction contracts are executed and/or construction commenced.

The District qualifies for financial hardship pursuant to Regulation Section 1860.14(a)(1). The District has demonstrated it is financially unable to provide all or a part of the matching funds and is levying the developer fees or equal alternative revenue source justified by law. The District's outstanding bonded indebtedness at the date of request (November 1, 2022) is at least 60 percent of its total bonding capacity.

The District has requested an advance release of funds for Design. Pursuant to Regulation Section 1860.10(a) \$1,316,070, equal to 40 percent of the grant determined by Regulation Section 1860.9(a), will be released by OPSC upon the receipt of a valid, signed Grant Agreement as specified in Regulation Section 1860.17.

With the exception of School Districts receiving Financial Hardship funding, a portion of the School District's required matching share will be equal to a 25 percent District share and a 50 percent District share for New Construction OR a 25 percent District share and a 40 percent District share for Retrofit, pursuant to Regulation Sections 1860.11 and 1860.13.

SCHOOL DISTRICT DATA

Application No: 70/75325-00-002 **County:** Tulare

School District: Farmersville Unified School Name: Hester (J.E.) Elementary

PROJECT DATA

Type of Project:	New Construction	Application Filing Basis:	Site Specific

Total Pupils Assigned:225Total Classrooms:9Preschool:0Preschool:0Transitional K:100Transitional K:4Kindergarten:125Kindergarten:5

Financial Hardship Requested: Yes Recommended Acres:

Preference Points: 73 Existing Acres:

ADJUSTED GRANT DATA

PROJECT FINANCING

TK New Construction	\$1,462,300.00	State Share	
FDK New Construction	1,827,875.00	This Project	\$5,514,253.00
Automatic Fire/Alarm	3,825.00		
Automatic Sprinkler	55,125.00	District Share	
Project Assistance	8,943.00	Cash Contribution	766,751.00
Site Development	1,151,561.00	Financial Hardship	2,738,254.00
Conversion Grant	1,004,624.00	Total Project Cost	\$9,019,258.00
State Grant Total	5,514,253.00		
District Share	3,505,005.00		
Total Project Cost	\$9,019,258.00		

HISTORY OF PROJECT COST AND APPORTIONMENT

	Fund Code	Previously Authorized	Authorized This Action	Apportionment This Action
State Share				
New Construction/Additional Grant	1027-2122		\$ 5,514,253.00	\$ 5,514,253.00
District Share				
Cash Contribution			766,751.00	
Financial Hardship	1027-2122		2,738,254.00	2,738,254.00
Total	_		\$ 9,019,258.00	\$ 8,252,507.00

Funding Source: General Fund California Preschool, Transitional Kindergarten and Full-Day Kindergarten Facilities Grant Program

The District shall ensure that it is in compliance with all applicable laws, regulations and certifications it made on the program forms.

This project is subject to the Grant Agreement submittal pursuant to Regulation Section 1860.17.

The District is responsible for ensuring that the project is compliant with Prevailing Wage Monitoring and/or Labor Compliance Program requirements at the time construction contracts are executed and/or construction commenced.

The District qualifies for financial hardship pursuant to Regulation Section 1860.14(a)(1). The District has demonstrated it is financially unable to provide all or a part of the matching funds and is levying the developer fees or equal alternative revenue source justified by law. The District's outstanding bonded indebtedness at the date of request (*October 12, 2022*) is at least 60 percent of its total bonding capacity.

The District has requested an advance release of funds for *Design*. Pursuant to Regulation Section 1860.10(a) \$1,316,070.00, equal to 40 percent of the grant determined by Regulation Section 1860.9(a), will be released by OPSC upon the receipt of a valid, signed Grant Agreement as specified in Regulation Section 1860.17.

With the exception of School Districts receiving Financial Hardship funding, a portion of the School District's required matching share will be equal to a 75 percent State share and a 50 percent State share for New Construction OR a 75 percent State share and a 60 percent State share for Retrofit, pursuant to Regulation Sections 1860.11 and 1860.13.

SCHOOL DISTRICT DATA

Application No: 70/67421-00-007 **County:** Sacramento

School District: Robla Elementary **School Name:** Bell Avenue Elementary

PROJECT DATA

Type of Project:	New Construction	Application Filing Basis:	Site Specific
Total Pupils Assigned:	150	Total Classrooms:	6
Preschool:	50	Preschool:	2
Transitional K:	50	Transitional K:	2
Kindergarten:	50	Kindergarten:	2
Financial Hardship Requested:	Yes	Recommended Acres:	
Preference Points:	69	Existing Acres:	

ADJUSTED GRANT DATA

PROJECT FINANCING

Preschool New Construction	\$ 731,150.00	State Share	
TK New Construction	731,150.00	This Project	\$ 4,514,101.00
FDK New Construction	731,150.00		
Fire Detection/Alarm	2,550.00	<u>District Share</u>	
	•	Cash Contribution	963,902.00
Automatic Sprinkler	36,750.00		,
Project Assistance	8,943.00	Financial Hardship	540,798.00
Site Development	767,708.00	Total Project Cost	\$ 6,018,801.00
-	•	<u> </u>	
Conversion Grant	1,504,700.00		
State Grant Total	4,514,101.00		
District Share	1,504,700.00		
Total Project Cost	\$ 6,018,801.00		

HISTORY OF PROJECT COST AND APPORTIONMENT

	Fund Code	Previously Authorized	Authorized This Action	Apportionment This Action
State Share				
New Construction/Additional Grant	1027-2122		\$ \$4,514,101.00	\$4,514,101.00
District Share				
Cash Contribution			963,902.00	
Financial Hardship	1027-2122		540,798.00	540,798.00
Total	• 		\$ \$6,018,801.00	\$ 5,054,899.00

Funding Source: General Fund California Preschool, Transitional Kindergarten and Full-Day **Kindergarten Facilities Grant Program**

The District shall ensure that it is in compliance with all applicable laws, regulations and certifications it made on the program forms.

This project is subject to the Grant Agreement submittal pursuant to Regulation Section 1860.17.

The District is responsible for ensuring that the project is compliant with Prevailing Wage Monitoring and/or Labor Compliance Program requirements at the time construction contracts are executed and/or construction commenced.

The District qualifies for financial hardship pursuant to Regulation Section 1860.14(a)(1). The District has demonstrated it is financially unable to provide all or a part of the matching funds and is levying the developer fees or equal alternative revenue source justified by law. The District's outstanding bonded indebtedness at the date of request (November 16, 2022) is at least 60 220 percent of its total bonding capacity.

The District has requested an advance release of funds for Design. Pursuant to Regulation Section 1860.10(a) \$877,380.00, equal to 40 percent of the grant determined by Regulation Section 1860.9(a), will be released by OPSC upon the receipt of a valid, signed Grant Agreement as specified in Regulation Section 1860.17.

SCHOOL DISTRICT DATA

Application No: 70/61549-00-001 **County:** Butte

School District: Thermalito Union Elementary School Name: Poplar Avenue Elementary

PROJECT DATA

Type of Project: New Construction		ction Application Filing Basis: Site		
Total Pupils Assigned:	125	Total Classrooms:	5	
Preschool:	0	Preschool:	0	
Transitional K:	100	Transitional K:	4	
Kindergarten:	25	Kindergarten:	1	
Financial Hardship Requested:	Yes	Recommended Acres:		

Preference Points: 67 Existing Acres:

ADJUSTED GRANT DATA

PROJECT FINANCING

- 12 C C C 1 2 2 C 1 2 1			
TK New Construction	\$1,462,300.00	State Share	
FDK New Construction	365,575.00	This Project	3,513,948.00
Fire Detection/Alarm	2,125.00		
Automatic Sprinkler	30,625.00	<u>District Share</u>	
Project Assistance	8,943.00	Cash Contribution	31,246.00
Site Development	639,756.00	Financial Hardship	1,473,454.00
Conversion Grant	1,004,624.00	Total Project Cost	\$5,018,648.00
State Grant Total	3,513,948.00		
District Share	1,504,700.00		
Total Project Cost	\$5,018,648.00		

HISTORY OF PROJECT COST AND APPORTIONMENT

Fund Code	Previously Authorized	Authorized This Action	Apportionment This Action
1027-2122		\$3,513,948.00	\$ 3,513,948.00
		31,246.00	
1027-2122		1,473,454.00	1,473,454.00
_		\$ 5,018,648.00	\$ 4,987,402.00
	Code 1027-2122	Code Authorized 1027-2122	Code Authorized Action 1027-2122 \$3,513,948.00 31,246.00 1,473,454.00

Funding Source: General Fund California Preschool, Transitional Kindergarten and Full-Day Kindergarten Facilities Grant Program

The District shall ensure that it is in compliance with all applicable laws, regulations and certifications it made on the program forms.

This project is subject to the Grant Agreement submittal pursuant to Regulation Section 1860.17.

The District is responsible for ensuring that the project is compliant with Prevailing Wage Monitoring and/or Labor Compliance Program requirements at the time construction contracts are executed and/or construction commenced.

The District qualifies for financial hardship pursuant to Regulation Section 1860.14(a)(1). The District has demonstrated it is financially unable to provide all or a part of the matching funds and is levying the developer fees or equal alternative revenue source justified by law. The District's outstanding bonded indebtedness at the date of request (*November 4, 2022*) is at least 60 percent of its total bonding capacity.

The District has requested an advance release of funds for *Design*. Pursuant to Regulation Section 1860.10(a) \$731,150.00, equal to 40 percent of the grant determined by Regulation Section 1860.9(a), will be released by OPSC upon the receipt of a valid, signed Grant Agreement as specified in Regulation Section 1860.17.

With the exception of School Districts receiving Financial Hardship funding, a portion of the School District's required matching share will be equal to a 75 percent State share and a 50 percent State share for New Construction, pursuant to Regulation Sections 1860.11 and 1860.13.

SCHOOL DISTRICT DATA

Application No: 70/73908-00-001 County: Kern

School District: McFarland Unified School Name: Kern Avenue

PROJECT DATA

Type of Project:	New Construction	Application Filing Basis:	Site Specific
Total Pupils Assigned:	150	Total Classrooms:	6
Preschool:	0	Preschool:	0
Transitional K:	100	Transitional K:	4
Kindergarten:	50	Kindergarten:	2
Financial Hardship Requested:	Yes	Recommended Acres:	
Preference Points:	67	Existing Acres:	

ADJUSTED GRANT DATA

PROJECT FINANCING

7.2000122 010.111	<u> </u>	1110020111	
TK New Construction	\$ 1,462,300.00	State Share	
FDK New Construction	731,150.00	This Project	\$ 4,000,611.00
Fire Detection/Alarm	2,550.00		
Automatic Sprinkler	36,750.00	<u>District Share</u>	
Site Development	767,708.00	Cash Contribution	1,533,687.00
Conversion Grant	1,000,153.00	Financial Hardship	466,618.00
State Grant Total	4,000,611.00	Total Project Cost	\$ 6,000,916.00
District Share	2,000,305.00		
Total Project Cost	\$ 6,000,916.00		

HISTORY OF PROJECT COST AND APPORTIONMENT

	Fund Code	Previously Authorized	Authorized This Action	Apportionment This Action
State Share				
New Construction/Additional Grant	1027-2122		\$ \$4,000,611.00	\$4,000,611.00
District Share				
Cash Contribution			1,533,687.00	
Financial Hardship	1027-2122		466,618.00	466,618.00
Total			\$ \$6,000,916.00	\$ 4,467,229.00

Funding Source: General Fund California Preschool, Transitional Kindergarten and Full-Day Kindergarten Facilities Grant Program

The District shall ensure that it is in compliance with all applicable laws, regulations and certifications it made on the program forms.

This project is subject to the Grant Agreement submittal pursuant to Regulation Section 1860.17.

The District is responsible for ensuring that the project is compliant with Prevailing Wage Monitoring and/or Labor Compliance Program requirements at the time construction contracts are executed and/or construction commenced.

Financial Hardship

The District qualifies for financial hardship pursuant to Regulation Section 1860.14(a)(1). The District has demonstrated it is financially unable to provide all or a part of the matching funds and is levying the developer fees or equal alternative revenue source justified by law. The District's outstanding bonded indebtedness at the date of request (November 16, 2022) is at least 60 percent of its total bonding capacity.

The District has requested an advance release of funds for Design. Pursuant to Regulation Section 1860.10(a) \$877,380.00, equal to 40 percent of the grant determined by Regulation Section 1860.9(a), will be released by OPSC upon the receipt of a valid, signed Grant Agreement as specified in Regulation Section 1860.17.

With the exception of School Districts receiving Financial Hardship funding, a portion of the School District's required matching share will be equal to a 25 percent District share and a 50 percent District share for New Construction, pursuant to Regulation Sections 1860.11.

SCHOOL DISTRICT DATA

Application No: 70/70482-00-001 **County:** Siskiyou

School District: Weed Union Elementary School Name: Weed Elementary

PROJECT DATA

Type of Project:	New Construction	Tuction Application Filing Basis:		
Total Pupils Assigned:	50	Total Classrooms:	2	
Preschool:	50	Preschool:	2	
Transitional K:	0	Transitional K:	0	
Kindergarten:	0	Kindergarten:	0	
Financial Hardship Requested:	Yes	Recommended Acres:	9.50	
Preference Points:	65	Existing Acres:	13.05	

ADJUSTED GRANT DATA

PROJECT FINANCING

- 120001122 010 1111 2			
Preschool New Construction	\$731,150.00	State Share	
Fire Detection/Alarm	850.00	This Project	\$1,513,644.00
Automatic Sprinkler	12,250.00		
Project Assistance	8,943.00	<u>District Share</u>	
Site Development	255,903.00	Cash Contribution	16,642.00
Conversion Grant	504,548.00	Financial Hardship	487,905.00
State Grant Total	1,513,644.00	Total Project Cost	\$2,018,191.00
District Share	504,547.00		
Total Project Cost	\$ 2,018,191.00		

HISTORY OF PROJECT COST AND APPORTIONMENT

	Fund Code	Previously Authorized	Authorized This Action	Apportionment This Action
State Share				
New Construction/Additional Grant	1027-2122		\$ \$ 1,513,644.00	\$ 1,513,644.00
District Share				
Cash Contribution			16,642.00	
Financial Hardship	1027-2122		487,905.00	487,905.00
Total			\$ \$ 2,018,191.00	\$ 2,001,549.00

Funding Source: General Fund California Preschool, Transitional Kindergarten and Full-Day Kindergarten Facilities Grant Program

The District shall ensure that it is in compliance with all applicable laws, regulations and certifications it made on the program forms.

This project is subject to the Grant Agreement submittal pursuant to Regulation Section 1860.17.

The District is responsible for ensuring that the project is compliant with Prevailing Wage Monitoring and/or Labor Compliance Program requirements at the time construction contracts are executed and/or construction commenced.

The District qualifies for financial hardship pursuant to Regulation Section 1860.14(a)(1). The District has demonstrated it is financially unable to provide all or a part of the matching funds and is levying the developer fees or equal alternative revenue source justified by law. The District's outstanding bonded indebtedness at the date of request (*November 10, 2022*) is at least 60 percent of its total bonding capacity.

226

The District has requested an advance release of funds for Design. Pursuant to Regulation Section 1860.10(a) \$292,460.00, equal to 40 percent of the grant determined by Regulation Section 1860.9(a), will be released by OPSC upon the receipt of a valid, signed Grant Agreement as specified in Regulation Section 1860.17.

SCHOOL DISTRICT DATA

Application No: 70/62281-00-001 County: Fresno

School District: Laton Joint Unified School Name: Laton Elementary

PROJECT DATA

Type of Project:	New Construction	Application Filing Basis:	Site Specific
Total Pupils Assigned:	75	Total Classrooms:	3
Preschool:	0	Preschool:	0
Transitional K:	50	Transitional K:	2
Kindergarten:	25	Kindergarten:	1
Financial Hardship Requested:	Yes	Recommended Acres:	
Preference Points:	62	Existing Acres:	

ADJUSTED GRANT DATA

PROJECT FINANCING

TK New Construction FDK New Construction Automatic Fire Detection/Alarm	,	State Share This Project	\$1,989,220.00
Project Assistance Site Development	8,943.00 383,854.00	<u>District Share</u> Cash Contribution	684,005.00
Conversion Grant	498,423.00	Financial Hardship	308,369.00
State Grant Total	1,989,220.00	Total Project Cost	\$2,981,954.00
District Share	992,374.00		
Total Project Cost	\$2,981,594.00		

HISTORY OF PROJECT COST AND APPORTIONMENT

	Fund Code	Previously Authorized	Authorized This Action	Apportionment This Action
State Share				
New Construction/Additional Grant	1027-2122		\$ 1,989,220.00	\$ 1,989,220.00
District Share				
Cash Contribution			684,005.00	
Financial Hardship	1027-2122		308,369.00	308,369.00
Total	•		\$ 2,981,954.00	\$ 2,297,589.00

Funding Source: General Fund California Preschool, Transitional Kindergarten and Full-Day Kindergarten Facilities Grant Program

The District shall ensure that it is in compliance with all applicable laws, regulations and certifications it made on the program forms.

This project is subject to the Grant Agreement submittal pursuant to Regulation Section 1860.17.

The District is responsible for ensuring that the project is compliant with Prevailing Wage Monitoring and/or Labor Compliance Program requirements at the time construction contracts are executed and/or construction commenced.

The District qualifies for financial hardship pursuant to Regulation Section 1860.14(a)(1). The District has demonstrated it is financially unable to provide all or a part of the matching funds and is levying the developer fees or equal alternative revenue source justified by law. The District's outstanding bonded indebtedness at the date of request (October 25, 2022) is at least 60 percent of its total bonding capacity.

The District has requested an advance release of funds for Design. Pursuant to Regulation Section 1860.10(a) \$438,690.00, equal to 40 percent of the grant determined by Regulation Section 1860.9(a), will be released by OPSC upon the receipt of a valid, signed Grant Agreement as specified in Regulation Section 1860.17.

With the exception of School Districts receiving Financial Hardship funding, a portion of the School District's required matching share will be equal to a 25 percent District share and a 50 percent District share for New Construction OR a 25 percent District share and a 40 percent District share for Retrofit, pursuant to Regulation Sections 1860.11 and 1860.13.

SCHOOL DISTRICT DATA

Application No: 70/63875-00-002 **County:** Kings

School District: Armona Union Elementary School Name: Armona Elementary

PROJECT DATA

Type of Project:	New Construction	Application Filing Basis:	Site Specific
Total Pupils Assigned:	75	Total Classrooms:	3
Preschool:	0	Preschool:	0
Transitional K:	75	Transitional K:	3
Kindergarten:	0	Kindergarten:	0
Financial Hardship Requested:	Yes	Recommended Acres:	
Preference Points:	61	Existing Acres:	

ADJUSTED GRANT DATA

PROJECT FINANCING

TK New Construction	\$1,096,725.00	State Share	
Fire Detection/Alarm	1,275.00	This Project	\$2,263,758.00
Automatic Sprinkler	18,375.00		
Project Assistance	8,943.00	<u>District Share</u>	
Site Development	383,854.00	Cash Contribution	129,508.00
Conversion Grant	754,586.00	Financial Hardship	625,078.00
State Grant Total	2,263,758.00	Total Project Cost	\$3,018,344.00
District Share	754,586.00		
Total Project Cost	\$3,018,344.00		

HISTORY OF PROJECT COST AND APPORTIONMENT

	Fund Code	Previously Authorized	Authorized This Action	Apportionment This Action
State Share				
New Construction/Additional Grant	1027-2122		\$ 2,263,758.00	\$ 2,263,758.00
District Share				
Cash Contribution			129,508.00	
Financial Hardship	1027-2122		625,078.00	625,078.00
Total			\$3,018,344.00	\$2,888,836.00

Funding Source: General Fund California Preschool, Transitional Kindergarten and Full-Day Kindergarten Facilities Grant Program

The District shall ensure that it is in compliance with all applicable laws, regulations and certifications it made on the program forms.

This project is subject to the Grant Agreement submittal pursuant to Regulation Section 1860.17.

The District is responsible for ensuring that the project is compliant with Prevailing Wage Monitoring and/or Labor Compliance Program requirements at the time construction contracts are executed and/or construction commenced.

The District qualifies for financial hardship pursuant to Regulation Section 1860.14(a)(1). The District has demonstrated it is financially unable to provide all or a part of the matching funds and is levying the developer fees or equal alternative revenue source justified by law. The District's outstanding bonded indebtedness at the date of request (*November 4, 2022*) is at least 60 percent of its total bonding capacity.

The District has requested an advance release of funds for Design. Pursuant to Regulation Section 1860.10(a) \$438,690.00, equal to 40 percent of the grant determined by Regulation Section 1860.9(a), will be released by OPSC upon the receipt of a valid, signed Grant Agreement as specified in Regulation Section 1860.17.

SCHOOL DISTRICT DATA

Application No: 71/10405-00-001 **County:** San Luis Obispo

School District: San Luis Obispo County of Education School Name: Office Of County Schoolpo

PROJECT DATA

Type of Project: Retrofit Application Filing Basis: Site Specific

2 **Total Pupils Assigned:** 50 **Total Classrooms:** 2 Preschool: 50 Preschool: 0 Transitional K: 0 Transitional K: Kindergarten: 0 Kindergarten: 0

Financial Hardship Requested: Yes Recommended Acres:

Preference Points: 60 Existing Acres:

ADJUSTED GRANT DATA

PROJECT FINANCING

Preschool Retrofit Automatic Fire Detection/Alarm	\$278,400.00 9,050.00	State Share This Project	\$487,075.00
Project Assistance	4,770.00	D: 4 1 4 01	
Site Development	97,440.00	<u>District Share</u>	
Conversion Grant	97,415.00	Cash Contribution	158,211.00
State Grant Total	487,075.00	Financial Hardship	4,147.00
District Share	162,358.00	Total Project Cost	\$649,433.00
Total Project Cost	\$649,433.00		

HISTORY OF PROJECT COST AND APPORTIONMENT

	Fund Code	Previously Authorized	Authorized This Action	Apportionment This Action
State Share				
Retrofit/Additional Grant	1027-2122		\$ 487,075.00	\$ 487,075.00
District Share				
Cash Contribution			158,211.00	
Financial Hardship	1027-2122		4,147.00	4,147.00
Total	_		\$ 649,433.000	\$ 491,222.00

Funding Source: General Fund California Preschool, Transitional Kindergarten and Full-Day Kindergarten Facilities Grant Program

The District shall ensure that it is in compliance with all applicable laws, regulations and certifications it made on the program forms.

This project is subject to the Grant Agreement submittal pursuant to Regulation Section 1860.17.

The District is responsible for ensuring that the project is compliant with Prevailing Wage Monitoring and/or Labor Compliance Program requirements at the time construction contracts are executed and/or construction commenced.

The District qualifies for financial hardship pursuant to Regulation Section 1859.81(c)(3), it is a County Superintendent of Schools.

The District has requested an advance release of funds for Design. Pursuant to Regulation Section 1860.16(a) \$69,600.00, equal to 25 percent of the grant determined by Regulation Section 1860.9(a), will be released by OPSC upon the receipt of a valid, signed Grant Agreement as specified in Regulation Section 1860.17.

SCHOOL DISTRICT DATA

Application No: 70/63131-00-001 County: Imperial

School District: Heber Elementary School Name: Dogwood Elementary

PROJECT DATA

Type of Project:	New Construction	Application Filing Basis:	Site Specific
Total Pupils Assigned:	125	Total Classrooms:	5
Preschool	0	Preschool	0
Transitional K:	100	Transitional K:	4
Kindergarten:	25	Kindergarten:	1
Financial Hardship Requested:	Yes	Recommended Acres:	
Preference Points:	55	Existing Acres:	

ADJUSTED GRANT DATA

PROJECT FINANCING

ADOUGILD CITAITI D	AIA	INOULUITII	ANOMO
TK New Construction	\$ 1,462,300.00	State Share	
FDK New Construction	365,575.00	This Project	\$ 3,513,948.00
Fire Detection/Alarm	2,125.00		
Automatic Sprinkler	30,625.00	District Share	
Project Assistance	8,943.00	Cash Contribution	141,578.00
-	•	Financial Hardship	1,363,122.00
Site Development	639,756.00		<u> </u>
Conversion Grant	1,004,624.00	Total Project Cost	\$ 5,018,648.00
State Grant Total	3,513,948.00		
District Share	1,504,700.00		
Total Project Cost	\$ 5,018,648.00		

HISTORY OF PROJECT COST AND APPORTIONMENT

	Fund Code	Previously Authorized	Authorized This Action	Apportionment This Action
State Share				
New Construction/Additional Grant	1027-2122		\$ \$ 3,513,948.00	\$ 3,513,948.00
District Share				
Cash Contribution			141,578.00	
Financial Hardship	1027-2122		1,363,122.00	1,363,122.00
Total	•		\$ \$ 5,018,648.00	\$ 4,877,070.00

Funding Source: General Fund California Preschool, Transitional Kindergarten and Full-Day Kindergarten Facilities Grant Program

The District shall ensure that it is in compliance with all applicable laws, regulations and certifications it made on the program forms.

This project is subject to the Grant Agreement submittal pursuant to Regulation Section 1860.17.

The District is responsible for ensuring that the project is compliant with Prevailing Wage Monitoring and/or Labor Compliance Program requirements at the time construction contracts are executed and/or construction commenced.

The District qualifies for financial hardship pursuant to Regulation Section 1860.14(a)(1). The District has demonstrated it is financially unable to provide all or a part of the matching funds and is levying the developer fees or equal alternative revenue source justified by law. The District's outstanding bonded indebtedness at the date of request (November 8, 2022) is at least 60 percent of its total bonding capacity.

The District has requested an advance release of funds for Design. Pursuant to Regulation Section 1860.10(a) \$731,150.00, equal to 40 percent of the grant determined by Regulation Section 1860.9(a) will be released by OPSC upon the receipt of a valid, signed Grant Agreement as specified in Regulation Section 1860.17.

With the exception of School Districts receiving Financial Hardship funding, the School District's required matching share will be equal to a 25 percent District share for the eligible portion of the project scope, and a 50 percent District share for the eligible portion of the project scope, for New Construction pursuant to Regulation Section 1860.11.

SCHOOL DISTRICT DATA

Application No: 70/71274-00-001 **County:** Stanislaus

School District: Shiloh Elementary School Name: Shiloh Elementary

PROJECT DATA

Type of Project:	New Construction	Application Filing Basis:	Site Specific
. , , , , ,		, .pp	p

Total Pupils Assigned: 50 **Total Classrooms:** 2 Preschool: 0 Preschool: 0 Transitional K: 1 Transitional K: 25 Kindergarten: 1 Kindergarten: 25

Financial Hardship Requested: Yes Recommended Acres:

Preference Points: 55 Existing Acres:

ADJUSTED GRANT DATA

PROJECT FINANCING

		State Share	
TK New Construction	\$365,575.00	This Project	\$1,263,606.00
FDK New Construction	365,575.00		
Automatic Fire Detection/Alarm	850.00	<u>District Share</u>	
Automatic Sprinkler	12,250.00	Cash Contribution	2,549.00
Project Assistance	8,943.00	Financial Hardship	752,037.00
Site Development	255,903.00	Total Project Cost	\$2,018,192.00
Conversion Grant	254,510.00		
State Grant Total	1,263,606.00		
District Share	754,586.00		
Total Project Cost	\$2,018,192.00		

HISTORY OF PROJECT COST AND APPORTIONMENT

	Fund Code	Previously Authorized	Authorized This Action	Apportionment This Action
State Share				
New Construction/Additional Grant	1027-2122		\$ 1,263,606.00	\$ 1,263,606.00
District Share				
Cash Contribution			2,549.00	
Financial Hardship	1027-2122		752,037.00	752,037.00
Total	_		\$ 2,018,192.00	\$ 2,015,643.00

Funding Source: General Fund California Preschool, Transitional Kindergarten and Full-Day Kindergarten Facilities Grant Program

The District shall ensure that it is in compliance with all applicable laws, regulations and certifications it made on the program forms.

This project is subject to the Grant Agreement submittal pursuant to Regulation Section 1860.17.

The District is responsible for ensuring that the project is compliant with Prevailing Wage Monitoring and/or Labor Compliance Program requirements at the time construction contracts are executed and/or construction commenced.

The District qualifies for financial hardship pursuant to Regulation Section 1860.14(a)(3). The District has demonstrated it is financially unable to provide all or a part of the matching funds and is levying the developer fees or equal alternative revenue source justified by law. The District's total bonding capacity (as of *October 26, 2022*) is \$5 million or less.

The District has requested an advance release of funds for *Design*. Pursuant to Regulation Section 1860.10(a) \$292,460.00, equal to 40 percent of the grant determined by Regulation Section 1860.9(a), will be released by OPSC upon the receipt of a valid, signed Grant Agreement as specified in Regulation Section 1860.17.

With the exception of School Districts receiving Financial Hardship funding, a portion of the School District's required matching share will be equal to a 75 percent State share and a 50 percent State share for New Construction OR a 75 percent State share and a 60 percent State share for Retrofit, pursuant to Regulation Sections 1860.11 and 1860.13.

SCHOOL DISTRICT DATA

Application No: 70/71894-00-002 **County:** Tulare

School District: Ducor Union Elementary School Name: Ducor Union Elementary

PROJECT DATA

Type of Project:	New Construction	Application Filing Basis:	Site Specific
Total Pupils Assigned:	25	Total Classrooms:	1
Preschool:	0	Preschool:	0
Transitional K:	25	Transitional K:	1
Kindergarten:	0	Kindergarten:	0
Financial Hardship Requested:	Yes	Recommended Acres:	
Preference Points:	55	Existing Acres:	

ADJUSTED GRANT DATA

PROJECT FINANCING

ADOUGH ED GIVAIIT	BAIA	1100201111	1/AITOIITO
TK New Construction	\$ 365,575.00	State Share	
Fire Detection/Alarm	425.00	This Project	\$763,528.50
Automatic Sprinkler	6,125.00		
Project Assistance	8,943.00	<u>District Share</u>	
-	•	Cash Contribution	2,114.00
Site Development	127,951.00		,
Conversion Grant	254,509.50	Financial Hardship	252,395.50
State Grant Total	763,528.50	Total Project Cost	\$ 1,018,038.00
State Grant Total	103,320.30		
District Share	254,509.50		
Total Project Cost	\$ 1,018,038.00		

HISTORY OF PROJECT COST AND APPORTIONMENT

Fund Code	Previously Authorized		Authorized This Action	Apportionment This Action
1027-2122	;	\$	\$ 763,528.50	\$ 763,528.50
			2,114.00	
1027-2122			252,395.50	252,395.50
_	;	\$	\$ 1,018,038.00	\$ 1,015,924.00
	Code 1027-2122	Code Authorized 1027-2122	Code Authorized 1027-2122 \$	Code Authorized Action 1027-2122 \$ 763,528.50 2,114.00 252,395.50

Funding Source: General Fund California Preschool, Transitional Kindergarten and Full-Day Kindergarten Facilities Grant Program

The District shall ensure that it is in compliance with all applicable laws, regulations and certifications it made on the program forms.

This project is subject to the Grant Agreement submittal pursuant to Regulation Section 1860.17.

The District is responsible for ensuring that the project is compliant with Prevailing Wage Monitoring and/or Labor Compliance Program requirements at the time construction contracts are executed and/or construction commenced.

The District qualifies for financial hardship pursuant to Regulation Section 1860.14(a)(3). The District has demonstrated it is financially unable to provide all or a part of the matching funds and is levying the developer fees or equal alternative revenue source justified by law. The District's total bonding capacity (as of October 4, 2022) is \$5 million or less.

The District has requested an advance release of funds for *Design*. Pursuant to Regulation Section 1860.10(a) \$146,230.00, equal to 40 percent of the grant determined by Regulation Section 1860.9(a) will be released by OPSC upon the receipt of a valid, signed Grant Agreement as specified in Regulation Section 1860.17.

SCHOOL DISTRICT DATA

Application No: 70/71803-00-002 **County:** Tulare

School District: Alpaugh Unified School Name: Alpaugh Elementary

PROJECT DATA

Type of Project:	pe of Project: New Construction		Site Specific
Total Pupils Assigned:	75	Total Classrooms:	3
Preschool:	50	Preschool:	2
Transitional K:	25	Transitional K:	1
Kindergarten:	0	Kindergarten:	0
Financial Hardship Requested:	Yes	Recommended Acres:	
Preference Points:	48	Existing Acres:	

ADJUSTED GRANT DATA

PROJECT FINANCING

\$731,150.00	State Share	
365,575.00	This Project	\$2,236,196.00
1,275.00		
8.943.00	<u>District Share</u>	
383,854.00	Cash Contribution	41,822.00
745.399.00	Financial Hardship	703,576.00
2,236,196.00	Total Project Cost	\$2,981,594.00
745,398.00		
\$2,981,594.00		
	365,575.00 1,275.00 8,943.00 383,854.00 745,399.00 2,236,196.00 745,398.00	365,575.00

HISTORY OF PROJECT COST AND APPORTIONMENT

	Fund Code	Previously Authorized	Authorized This Action	Apportionment This Action
State Share				
New Construction/Additional Grant	1027-2122		\$ 2,236,196.00	\$ 2,236,196.00
District Share				
Cash Contribution			41,822.00	
Financial Hardship	1027-2122		703,576.00	703,576.00
Total	_		\$ 2,981,594.00	\$ 2,939,772.00

Funding Source: General Fund California Preschool, Transitional Kindergarten and Full-Day Kindergarten Facilities Grant Program

The District shall ensure that it is in compliance with all applicable laws, regulations and certifications it made on the program forms.

This project is subject to the Grant Agreement submittal pursuant to Regulation Section 1860.17.

The District is responsible for ensuring that the project is compliant with Prevailing Wage Monitoring and/or Labor Compliance Program requirements at the time construction contracts are executed and/or construction commenced.

The District qualifies for financial hardship pursuant to Regulation Section 1860.14(a)(3). The District has demonstrated it is financially unable to provide all or a part of the matching funds and is levying the developer fees or equal alternative revenue source justified by law. The District's total bonding capacity (as of *November 2*, 2022) is \$5 million or less.

The District has requested an advance release of funds for *Design*. Pursuant to Regulation Section 1860.10(a) \$438,690.00, equal to 40 percent of the grant determined by Regulation Section 1860.9(a), will be released by OPSC upon the receipt of a valid, signed Grant Agreement as specified in Regulation Section 1860.17.

SCHOOL DISTRICT DATA

Application No: 70/71829-00-001 **County:** Tulare

School District: Buena Vista Elementary School Name: Buena Vista Elementary

PROJECT DATA

Type of Project:	New Construction	Application Filing Basis:	Site Specific
Total Pupils Assigned:	25	Total Classrooms:	1
Preschool:	0	Preschool:	0
Transitional K:	25	Transitional K:	1
Kindergarten:	0	Kindergarten:	0
Financial Hardship Requested:	Yes	Recommended Acres:	
Preference Points:	48	Existing Acres:	

ADJUSTED GRANT DATA

PROJECT FINANCING

TK New Construction	\$365,575.00	State Share	
Automatic Fire Detection/Alarm	425.00	This Project	\$754,341.00
Project Assistance	8,943.00		
Site Development	127,951.00	District Share	
Conversion Grant	251,447.00	Cash Contribution	177,199.00
State Grant Total	754,341.00	Financial Hardship	74,248.00
District Share	251,447.00	Total Project Cost	\$1,005,788.00
Total Project Cost	\$1,005,788.00		

HISTORY OF PROJECT COST AND APPORTIONMENT

	Fund Code	Previously Authorized	Authorized This Action	Apportionment This Action
State Share				
New Construction/Additional Grant	1027-2122		\$ 754,341.00	\$ 754,341.00
District Share				
Cash Contribution			177,199.00	
Financial Hardship	1027-2122		74,248.00	74,248.00
Total			\$ 1,005,788.00	\$ 828,589.00

Funding Source: General Fund California Preschool, Transitional Kindergarten and Full-Day Kindergarten Facilities Grant Program

The District shall ensure that it is in compliance with all applicable laws, regulations and certifications it made on the program forms.

This project is subject to the Grant Agreement submittal pursuant to Regulation Section 1860.17.

The District is responsible for ensuring that the project is compliant with Prevailing Wage Monitoring and/or Labor Compliance Program requirements at the time construction contracts are executed and/or construction commenced.

The District qualifies for financial hardship pursuant to Regulation Section 1860.14(a)(3). The District has demonstrated it is financially unable to provide all or a part of the matching funds and is levying the developer fees or equal alternative revenue source justified by law. The District's total bonding capacity (as of *November 1, 2022*) is \$5 million or less.

The District has requested an advance release of funds for *Design*. Pursuant to Regulation Section 1860.10(a) \$146,230.00, equal to 40 percent of the grant determined by Regulation Section 1860.9(a), will be released by OPSC upon the receipt of a valid, signed Grant Agreement as specified in Regulation Section 1860.17.

SCHOOL DISTRICT DATA

Application No: 70/71530-00-001 **County:** Tehama

School District: Flournoy Union Elementary

School Name: Flournoy Elementary

PROJECT DATA

Type of Project:	New Construction	Application Filing Basis:	Site Specific
Total Pupils Assigned:	50	Total Classrooms:	2
Preschool:	0	Preschool:	0
Transitional K:	25	Transitional K:	1
Kindergarten:	25	Kindergarten:	1
Financial Hardship Requested:	Yes	Recommended Acres:	
Preference Points:	48	Existing Acres:	

ADJUSTED GRANT DATA

PROJECT FINANCING

<u> </u>		<u> </u>	
TK New Construction	\$ 365,575.00	State Share	
FDK New Construction	365,575.00	This Project	\$ 1,513,644.00
Fire Detection/Alarm	850.00		
Automatic Sprinkler	12,250.00	<u>District Share</u>	
Project Assistance	8,943.00	Cash Contribution	124,715.00
Site Development	255,903.00	Financial Hardship	379,833.00
Conversion Grant	504,548.00	Total Project Cost	\$ 2,018,192.00
State Grant Total	1,513,644.00		
District Share	504,548.00		
Total Project Cost	\$ 2,018,192.00		

HISTORY OF PROJECT COST AND APPORTIONMENT

	Fund Code	Previously Authorized	Authorized This Action	Apportionment This Action
State Share				
New Construction/Additional Grant	1027-2122		\$ \$ 1,513,644.00	\$ 1,513,644.00
District Share				
Cash Contribution			124,715.00	
Financial Hardship	1027-2122		379,833.00	379,833.00
Total			\$ \$ 2,018,192.00	\$ 1,893,477.00

Funding Source: General Fund California Preschool, Transitional Kindergarten and Full-Day Kindergarten Facilities Grant Program

The District shall ensure that it is in compliance with all applicable laws, regulations and certifications it made on the program forms.

This project is subject to the Grant Agreement submittal pursuant to Regulation Section 1860.17.

The District is responsible for ensuring that the project is compliant with Prevailing Wage Monitoring and/or Labor Compliance Program requirements at the time construction contracts are executed and/or construction commenced.

The District qualifies for financial hardship pursuant to Regulation Section 1860.14(a)(3). The District has demonstrated it is financially unable to provide all or a part of the matching funds and is levying the developer fees or equal alternative revenue source justified by law. The District's total bonding capacity (as of October 18, 2022) is \$5 million or less.

The District has requested an advance release of funds for Design. Pursuant to Regulation Section 1860.10(a) \$292,460.00, equal to 40 percent of the grant determined by Regulation Section 1860.9(a), will be released by OPSC upon the receipt of a valid, signed Grant Agreement as specified in Regulation Section 1860.17.

SCHOOL DISTRICT DATA

Application No: 70/71233-00-001 **County:** Stanislaus

School District: Roberts Ferry Union Elementary

School Name: Roberts Ferry Union Elementary

PROJECT DATA

Type of Project: New Construction		Application Filing Basis:	Site Specific
Total Pupils Assigned:	50	Total Classrooms:	2
Preschool:	0	Preschool:	0
Transitional K:	25	Transitional K:	1
Kindergarten:	25	Kindergarten:	1
Financial Hardship Requested:	Yes	Recommended Acres:	
Preference Points:	44	Existing Acres:	

ADJUSTED GRANT DATA

PROJECT FINANCING

<u> </u>		<u> </u>	<u></u>
TK New Construction	\$ 365,575.00	State Share	
FDK New Construction	365,575.00	This Project	\$ 1,263,605.00
Fire Detection/Alarm	850.00		
Automatic Sprinkler	12,250.00	<u>District Share</u>	
Project Assistance	8,943.00	Cash Contribution	8,839.00
Site Development	255,903.00	Financial Hardship	745,746.00
Conversion Grant	254,509.00	Total Project Cost	\$ 2,018,190.00
State Grant Total	1,263,605.00		
District Share	754,585.00		
Total Project Cost	\$ 2,018,190.00		

HISTORY OF PROJECT COST AND APPORTIONMENT

	Fund Code	Previously Authorized	Authorized This Action	Apportionment This Action
State Share				
New Construction/Additional Grant	1027-2122		\$ \$ 1,263,605.00	\$ 1,263,605.00
District Share				
Cash Contribution			8,839.00	
Financial Hardship	1027-2122		745,746.00	745,746.00
Total	<u>-</u>		\$ \$ 2,018,190.00	\$ 2,009,351.00

Funding Source: General Fund California Preschool, Transitional Kindergarten and Full-Day Kindergarten Facilities Grant Program

The District shall ensure that it is in compliance with all applicable laws, regulations and certifications it made on the program forms.

This project is subject to the Grant Agreement submittal pursuant to Regulation Section 1860.17.

The District is responsible for ensuring that the project is compliant with Prevailing Wage Monitoring and/or Labor Compliance Program requirements at the time construction contracts are executed and/or construction commenced.

The District qualifies for financial hardship pursuant to Regulation Section 1860.14(a)(3). The District has demonstrated it is financially unable to provide all or a part of the matching funds and is levying the developer fees or equal alternative revenue source justified by law. The District's total bonding capacity (as of October 27, 2022) is \$5 million or less.

The District has requested an advance release of funds for Design. Pursuant to Regulation Section 1860.10(a) \$292,460.00, equal to 40 percent of the grant determined by Regulation Section 1860.9(a), will be released by OPSC upon the receipt of a valid, signed Grant Agreement as specified in Regulation Section 1860.17.

With the exception of School Districts receiving Financial Hardship funding, a portion of the School District's required matching share will be equal to a 25 percent District share and a 50 percent District share for New Construction OR a 25 percent District share and a 40 percent District share for Retrofit, pursuant to Regulation Sections 1860.11 and 1860.13.

SCHOOL DISTRICT DATA

Application No: 70/71811-00-003 **County:** Tulare County

School District: Alta Vista Elementary School Name: Alta Vista Elementary

PROJECT DATA

Type of Project:	New Construction	Application Filing Basis:	Site Specific
Total Pupils Assigned:	25	Total Classrooms:	1
Preschool:	0	Preschool:	0
Transitional K:	25	Transitional K:	1
Kindergarten:	0	Kindergarten:	0
Financial Hardship Requested:	Yes	Recommended Acres:	
Preference Points:	40	Existing Acres:	

ADJUSTED GRANT DATA

PROJECT FINANCING

TK New Construction	\$365,575.00	State Share	
Automatic Fire Detection/Alarm	425.00	This Project	\$754,341.00
Project Assistance	8,943.00		
Site Development	127,951.00	<u>District Share</u>	
Conversion Grant	251,447.00	Cash Contribution	45,453.51
State Grant Total	754,341.00	Financial Hardship	205,993.49
District Share	251,447.00	Total Project Cost	\$1,005,788.00
Total Project Cost	\$1,005,788.00		

HISTORY OF PROJECT COST AND APPORTIONMENT

	Fund Code	Previously Authorized	Authorized This Action	Apportionment This Action
State Share				
New Construction/Additional Grant	1027-2122		\$ 754,341.00	\$ 754,341.00
District Share				
Cash Contribution			45,453.51	
Financial Hardship	1027-2122		205,993.49	205,993.49
Total			\$ 1,005,788.00	\$ 960,334.49

Funding Source: General Fund California Preschool, Transitional Kindergarten and Full-Day Kindergarten Facilities Grant Program

The District shall ensure that it is in compliance with all applicable laws, regulations and certifications it made on the program forms.

This project is subject to the Grant Agreement submittal pursuant to Regulation Section 1860.17.

The District is responsible for ensuring that the project is compliant with Prevailing Wage Monitoring and/or Labor Compliance Program requirements at the time construction contracts are executed and/or construction commenced.

The District qualifies for financial hardship pursuant to Regulation Section 1860.14(a)(3). The District has demonstrated it is financially unable to provide all or a part of the matching funds and is levying the developer fees or equal alternative revenue source justified by law. The District's total bonding capacity (as of *November 1, 2022*) is \$5 million or less.

The District has requested an advance release of funds for *Design*. Pursuant to Regulation Section *1860.10(a)* \$146,230.00, equal to 40 percent of the grant determined by Regulation Section 1860.9(a), will be released by OPSC upon the receipt of a valid, signed Grant Agreement as specified in Regulation Section 1860.17.

SCHOOL DISTRICT DATA

Application No: 70/72447-00-001 County: Ventura

School District: Briggs Elementary School Name: Olivelands

PROJECT DATA

Type of Project:	New Construction	Application Filing Basis:	Site Specific
Total Pupils Assigned:	100	Total Classrooms:	4
Preschool:	50	Preschool:	2
Transitional K:	50	Transitional K:	2
Kindergarten:	0	Kindergarten:	0
Financial Hardship Requested:	Yes	Recommended Acres:	
Preference Points:	40	Existing Acres:	

ADJUSTED GRANT DATA

PROJECT FINANCING

Preschool New Construction	\$ 731,150.00	State Share	
TK New Construction	731,150.00	This Project	\$ 3,013,872.00
Fire Detection/Alarm	1,700.00		
Automatic Sprinkler	24,500.00	<u>District Share</u>	
Project Assistance	8,943.00	Cash Contribution	215,338.00
Site Development	511,805.00	Financial Hardship	789,286.00
Conversion Grant	1,004,624.00	Total Project Cost	\$ 4,018,496.00
State Grant Total	3,013,872.00		
District Share	1,004,624.00		
Total Project Cost	\$ 4,018,496.00		

HISTORY OF PROJECT COST AND APPORTIONMENT

	Fund Code	Previously Authorized	Authorized This Action	Apportionment This Action
State Share				
New Construction/Additional Grant	1027-2122		\$ \$3,013,872.00	\$3,013,872.00
District Share				
Cash Contribution			215,338.00	
Financial Hardship	1027-2122		789,286.00	789,286.00
Total	· -		\$ \$ 4,018,496.00	\$ 3,803,158.00

Funding Source: General Fund California Preschool, Transitional Kindergarten and Full-Day **Kindergarten Facilities Grant Program**

The District shall ensure that it is in compliance with all applicable laws, regulations and certifications it made on the program forms.

This project is subject to the Grant Agreement submittal pursuant to Regulation Section 1860.17.

The District is responsible for ensuring that the project is compliant with Prevailing Wage Monitoring and/or Labor Compliance Program requirements at the time construction contracts are executed and/or construction commenced.

The District qualifies for financial hardship pursuant to Regulation Section 1860.14(a)(1). The District has demonstrated it is financially unable to provide all or a part of the matching funds and is levying the developer fees or equal alternative revenue source justified by law. The District's outstanding bonded indebtedness at the date of request (November 8, 2022) is at least 60 percent of its total bonding capacity.

The District has requested an advance release of funds for Design. Pursuant to Regulation Section 1860.10(a) \$584,920.00, equal to 40 percent of the grant determined by Regulation Section 1860.9(a), will be released by OPSC upon the receipt of a valid, signed Grant Agreement as specified in Regulation Section 1860.17.

SCHOOL DISTRICT DATA

Application No: 70/63610-00-001 County: Kern

School District: Maple Elementary School Name: Maple Elementary

PROJECT DATA

Type of Project:	New Construction	Application Filing Basis:	Site Specific
Total Pupils Assigned:	25	Total Classrooms:	1
Preschool:	0	Preschool:	0
Transitional K:	25	Transitional K:	1
Kindergarten:	0	Kindergarten:	0
Financial Hardship Requested:	Yes	Recommended Acres:	
Preference Points:	40	Existing Acres:	

ADJUSTED GRANT DATA

PROJECT FINANCING

		State Share	
TK New Construction	\$365,575.00	This Project	\$754,341.00
Automatic Fire Detection/Alarm	425.00		
Project Assistance	8,943.00	<u>District Share</u>	
Site Development	127,951.00	Cash Contribution	37,120.00
Conversion Grant	251,447.00	Financial Hardship	214,327.00
State Grant Total	754,341.00	Total Project Cost	\$1,005,788.00
District Share	251,447.00		
Total Project Cost	\$1,005,788.00		

HISTORY OF PROJECT COST AND APPORTIONMENT

	Fund Code	Previously Authorized	Authorized This Action	Apportionment This Action
State Share				
New Construction/Additional Grant	1027-2122		\$ 754,341.00	\$ 754,341.00
District Share				
Cash Contribution			37,120.00	
Financial Hardship	1027-2122		214,327.00	214,327.00
Total	- -		\$1,005,788.00	\$ 968,668.00

Funding Source: General Fund California Preschool, Transitional Kindergarten and Full-Day Kindergarten Facilities Grant Program

The District shall ensure that it is in compliance with all applicable laws, regulations and certifications it made on the program forms.

This project is subject to the Grant Agreement submittal pursuant to Regulation Section 1860.17.

The District is responsible for ensuring that the project is compliant with Prevailing Wage Monitoring and/or Labor Compliance Program requirements at the time construction contracts are executed and/or construction commenced.

The District qualifies for financial hardship pursuant to Regulation Section 1860.14(a)(3). The District has demonstrated it is financially unable to provide all or a part of the matching funds and is levying the developer fees or equal alternative revenue source justified by law. The District's total bonding capacity (as of *November 2*, 2022) is \$5 million or less.

The District has requested an advance release of funds for *Design*. Pursuant to Regulation Section *1860.10(a)* \$146,230.00, equal to 40 percent of the grant determined by Regulation Section 1860.9(a), will be released by OPSC upon the receipt of a valid, signed Grant Agreement as specified in Regulation Section 1860.17.

SCHOOL DISTRICT DATA

Application No: 70/71563-00-001 **County:** Tehama

School District: Lassen View Union Elementary School Name: Lassen View Elementary

PROJECT DATA

Type of Project:	New Construction	Application Filing Basis:	Site Specific
Total Pupils Assigned:	75	Total Classrooms:	3
Preschool:	0	Preschool:	0
Transitional K:	50	Transitional K:	2
Kindergarten:	25	Kindergarten:	1
Financial Hardship Requested:	Yes	Recommended Acres:	
Preference Points:	40	Existing Acres:	

ADJUSTED GRANT DATA

PROJECT FINANCING

TK New Construction	\$ 731,150.00	State Share	
FDK New Construction	365,575.00	This Project	\$ 1,989,220.00
Fire Detection/Alarm	1,275.00		
Project Assistance	8,943.00	<u>District Share</u>	
Site Development	383,854.00	Cash Contribution	372,809.00
Conversion Grant	498,423.00	Financial Hardship	619,566.00
State Grant Total	1,989,220.00	Total Project Cost	\$ 2,981,595.00
District Share	992,375.00		
Total Project Cost	\$ 2,981,595.00		

HISTORY OF PROJECT COST AND APPORTIONMENT

	Fund Code	Previously Authorized	,	Authorized This Action	Apportionment This Action
State Share					
New Construction/Additional Grant	1027-2122	\$	\$	\$ 1,989,220.00	\$ 1,989,220.00
District Share					
Cash Contribution				372,809.00	
Financial Hardship	1027-2122			619,566.00	619,566.00
Total	_	\$	\$	\$ 2,981,595.00	\$ 2,608,786.00

Funding Source: General Fund California Preschool, Transitional Kindergarten and Full-Day Kindergarten Facilities Grant Program

The District shall ensure that it is in compliance with all applicable laws, regulations and certifications it made on the program forms.

This project is subject to the Grant Agreement submittal pursuant to Regulation Section 1860.17.

The District is responsible for ensuring that the project is compliant with Prevailing Wage Monitoring and/or Labor Compliance Program requirements at the time construction contracts are executed and/or construction commenced.

The District qualifies for financial hardship pursuant to Regulation Section 1860.14(a)(3). The District has demonstrated it is financially unable to provide all or a part of the matching funds and is levying the developer fees or equal alternative revenue source justified by law. The District's total bonding capacity as of October 31, 2022 is \$5 million or less.

The District has requested an advance release of funds for Design. Pursuant to Regulation Section 1860.10(a) \$438,690.00, equal to 40 percent of the grant determined by Regulation Section 1860.9(a), will be released by OPSC upon the receipt of a valid, signed Grant Agreement as specified in Regulation Section 1860.17.

With the exception of School Districts receiving Financial Hardship funding, a portion of the School District's required matching share will be equal to a 25 percent District share and a 50 percent District share for New Construction OR a 25 percent District share and a 40 percent District share for Retrofit, pursuant to Regulation Sections 1860.11 and 1860.13.

SCHOOL DISTRICT DATA

Application No: 70/64105-00-001 **County:** Lassen

School District: Janesville Union Elementary

School Name: Janesville Elementary

PROJECT DATA

Type of Project:	New Construction	Application Filing Basis:	Site Specific
Total Pupils Assigned:	50	Total Classrooms:	2
Preschool:	0	Preschool:	0
Transitional K:	50	Transitional K:	2
Kindergarten:	0	Kindergarten:	0
Financial Hardship Requested:	Yes	Recommended Acres:	
Preference Points:	40	Existing Acres:	

ADJUSTED GRANT DATA

PROJECT FINANCING

7 (D 0 0 0 1 2 D 0 1 0 1 1 1 1	- 	<u> </u>	17 11 1 0 11 1 0
TK New Construction	\$ 731,150.00	State Share	
Fire Detection/Alarm	850.00	This Project	\$ 1,513,643.00
Automatic Sprinkler	12,250.00		
Project Assistance	8,943.00	<u>District Share</u>	
Site Development	255,902.00	Cash Contribution	58,825.00
Conversion Grant	504,548.00	Financial Hardship	445,723.00
State Grant Total	1,513,643.00	Total Project Cost	\$ 2,018,191.00
District Share	504,548.00		
Total Project Cost	\$ 2,018,191.00		

HISTORY OF PROJECT COST AND APPORTIONMENT

	Fund Code	Previously Authorized	Authorized This Action	Apportionment This Action
State Share				
New Construction/Additional Grant	1027-2122	\$	\$ 1,513,643.00	\$ 1,513,643.00
District Share				
Cash Contribution			58,825.00	
Financial Hardship	1027-2122		445,723.00	445,723.00
Total	_	\$	\$ 2,018,191.00	\$ 1,959,366.00

Funding Source: General Fund California Preschool, Transitional Kindergarten and Full-Day Kindergarten Facilities Grant Program

The District shall ensure that it is in compliance with all applicable laws, regulations and certifications it made on the program forms.

This project is subject to the Grant Agreement submittal pursuant to Regulation Section 1860.17.

The District is responsible for ensuring that the project is compliant with Prevailing Wage Monitoring and/or Labor Compliance Program requirements at the time construction contracts are executed and/or construction commenced.

The District qualifies for financial hardship pursuant to Regulation Section 1860.14(a)(3). The District has demonstrated it is financially unable to provide all or a part of the matching funds and is levying the developer fees or equal alternative revenue source justified by law. The District's total bonding capacity (as of October 26, 2022) is \$5 million or less.

The District has requested an advance release of funds for Design. Pursuant to Regulation Section 1860.10(a) \$292,460.00, equal to 40 percent of the grant determined by Regulation Section 1860.9(a), will be released by OPSC upon the receipt of a valid, signed Grant Agreement as specified in Regulation Section 1860.17.

SCHOOL DISTRICT DATA

Application No: 70/63933-00-003 **County:** Kings County

School District: Island Union Elementary School Name: Island Elementary

PROJECT DATA

Type of Project:	New Construction	Application Filing Basis:	Site Specific
Total Pupils Assigned:	50	Total Classrooms:	2
Preschool:	0	Preschool:	0
Transitional K:	50	Transitional K:	2
Kindergarten:	0	Kindergarten:	0
Financial Hardship Requested:	Yes	Recommended Acres:	
Preference Points:	40	Existing Acres:	

ADJUSTED GRANT DATA

PROJECT FINANCING

		State Share	
TK New Construction	\$731,150.00	This Project	\$1,495,269.00
Automatic Fire Detection/Alarm	\$850.00		
Project Assistant	\$8,943.00	<u>District Share</u>	
Site Development	\$255,903.00	Cash Contribution	
Conversion Grant	\$498,423.00	Financial Hardship	498,423.00
State Grant Total	\$1,495,269.00	Total Project Cost	\$1,993,692.00
District Share	\$498,423.00		
Total Project Cost	\$1,993,692.00		

HISTORY OF PROJECT COST AND APPORTIONMENT

	Fund Code	Previously Authorized	Authorized This Action	Apportionment This Action
State Share				
New Construction/Additional Grant	1027-2122		\$ 1,495,269.00	\$ 1,495,269.00
District Share				
Cash Contribution				
Financial Hardship	1027-2122		498,423.00	498,423.00
Total	•		\$ 1,993,692.00	\$1,993,692.00

Funding Source: General Fund California Preschool, Transitional Kindergarten and Full-Day Kindergarten Facilities Grant Program

The District shall ensure that it is in compliance with all applicable laws, regulations and certifications it made on the program forms.

This project is subject to the Grant Agreement submittal pursuant to Regulation Section 1860.17.

The District is responsible for ensuring that the project is compliant with Prevailing Wage Monitoring and/or Labor Compliance Program requirements at the time construction contracts are executed and/or construction commenced.

The District qualifies for financial hardship pursuant to Regulation Section 1860.14(a)(3). The District has demonstrated it is financially unable to provide all or a part of the matching funds and is levying the developer fees or equal alternative revenue source justified by law. The District's total bonding capacity (as of *October 26*, 2022) is \$5 million or less.

The District has requested an advance release of funds for *Design*. Pursuant to Regulation Section *1860.10(a)* \$292,460.00, equal to 40 percent of the grant determined by Regulation Section 1860.9(a), will be released by OPSC upon the receipt of a valid, signed Grant Agreement as specified in Regulation Section 1860.17.

SCHOOL DISTRICT DATA

Application No: 70/63180-00-002 **County:** Imperial

School District: McCabe Union Elementary School Name: McCabe Elementary

PROJECT DATA

Type of Project:	New Construction	Application Filing Basis:	Site Specific
Total Pupils Assigned:	100	Total Classrooms:	4
Preschool:	0	Preschool:	0
Transitional K:	100	Transitional K:	4
Kindergarten:	0	Kindergarten:	0

Financial Hardship Requested: Yes Recommended Acres:

Preference Points: 40 Existing Acres:

ADJUSTED GRANT DATA

PROJECT FINANCING

TK New Construction Automatic Fire/Alarm	\$1,462,300.00 1,700.00	State Share This Project	\$3,013,872.00
Automatic Sprinkler	24,500.00	•	, , ,
Project Assistance	8,943.00	District Share	040 550 00
Site Development	511,805.00	Cash Contribution	618,559.00
Conversion Grant	1,004,624.00	Financial Hardship	386,065.00
State Grant Total	3,013,872.00	Total Project Cost	\$4,018,496.00
District Share	1,004,624.00		
Total Project Cost	\$4,018,496.00		

HISTORY OF PROJECT COST AND APPORTIONMENT

	Fund Code	Previously Authorized	Authorized This Action	Apportionment This Action
State Share				
New Construction/Additional Grant	1027-2122		\$ 3,013,872.00	\$ 3,013,872.00
District Share				
Cash Contribution			618,559.00	
Financial Hardship	1027-2122		386,065.00	386,065.00
Total	-		\$ 4,018,496.00	\$ 3,399,937.00

Funding Source: General Fund California Preschool, Transitional Kindergarten and Full-Day Kindergarten Facilities Grant Program

The District shall ensure that it is in compliance with all applicable laws, regulations and certifications it made on the program forms.

This project is subject to the Grant Agreement submittal pursuant to Regulation Section 1860.17.

The District is responsible for ensuring that the project is compliant with Prevailing Wage Monitoring and/or Labor Compliance Program requirements at the time construction contracts are executed and/or construction commenced.

The District qualifies for financial hardship pursuant to Regulation Section 1860.14(a)(1). The District has demonstrated it is financially unable to provide all or a part of the matching funds and is levying the developer fees or equal alternative revenue source justified by law. The District's outstanding bonded indebtedness at the date of request (*November 7, 2022*) is at least 60 percent of its total bonding capacity.

The District has requested an advance release of funds for *Design*. Pursuant to Regulation Section *1860.10(a)* \$584,920.00, equal to 40 percent of the grant determined by Regulation Section 1860.9(a), will be released by OPSC upon the receipt of a valid, signed Grant Agreement as specified in Regulation Section 1860.17.

SCHOOL DISTRICT DATA

Application No: 70/71381-00-001 **County:** Sutter

School District: Franklin Elementary School Name: Franklin Elementary

PROJECT DATA

Type of Project:	New Construction	Application Filing Basis:	Site Specific
Total Pupils Assigned:	100	Total Classrooms:	4
Preschool:	0	Preschool:	0
Transitional K:	50	Transitional K:	2
Kindergarten:	50	Kindergarten:	2
Financial Hardship Requested:	Yes	Recommended Acres:	
Preference Points:	40	Existing Acres:	

ADJUSTED GRANT DATA

PROJECT FINANCING

ADDUCTED CITALLE DATA		I NOULOT I MANOINO		
TK New Construction	\$731,150.00	State Share		
FDK New Construction	731,150.00	This Project	\$2,513,796.00	
Automatic Fire/Alarm	1,700.00			
Automatic Sprinkler	24,500.00	District Share		
Project Assistance	8,943.00	Cash Contribution	75,876.00	
Site Development	511,805.00	Financial Hardship	1,428,825.00	
Conversion Grant	504,548.00	Total Project Cost	\$4,018,497.00	
State Grant Total	2,513,796.00			
District Share	1,504,701.00			
Total Project Cost	\$4,018,497.00			

HISTORY OF PROJECT COST AND APPORTIONMENT

	Fund Code	Previously Authorized	Authorized This Action	Apportionment This Action
State Share				
New Construction/Additional Grant	1027-2122		\$ 2,513,796.00	\$ 2,513,796.00
District Share				
Cash Contribution			75,876.00	
Financial Hardship	1027-2122		1,428,825.00	1,428,825.00
Total	_		\$ 4,018,497.00	\$ 3,942,621.00

Funding Source: General Fund California Preschool, Transitional Kindergarten and Full-Day Kindergarten Facilities Grant Program

The District shall ensure that it is in compliance with all applicable laws, regulations and certifications it made on the program forms.

This project is subject to the Grant Agreement submittal pursuant to Regulation Section 1860.17.

The District is responsible for ensuring that the project is compliant with Prevailing Wage Monitoring and/or Labor Compliance Program requirements at the time construction contracts are executed and/or construction commenced.

The District qualifies for financial hardship pursuant to Regulation Section 1860.14(a)(3). The District has demonstrated it is financially unable to provide all or a part of the matching funds and is levying the developer fees or equal alternative revenue source justified by law. The District's total bonding capacity (as of October 26, 2022) is \$5 million or less.

The District has requested an advance release of funds for *Design*. Pursuant to Regulation Section 1860.10(a) \$584,920.00, equal to 40 percent of the grant determined by Regulation Section 1860.9(a), will be released by OPSC upon the receipt of a valid, signed Grant Agreement as specified in Regulation Section 1860.17.

With the exception of School Districts receiving Financial Hardship funding, a portion of the School District's required matching share will be equal to a 25 percent District share and a 50 percent District share for New Construction OR a 25 percent District share and a 40 percent District share for Retrofit, pursuant to Regulation Sections 1860.11 and 1860.13.

SCHOOL DISTRICT DATA

Application No: 70/67173-00-001 County: Riverside

School District: Palm Springs Unified School Name: Sunny Sands Elementary

PROJECT DATA

Type of Project:	New Construction	Application Filing Basis:	Site Specific	
Total Pupils Assigned:	50	Total Classrooms:	2	
Preschool:	0	Preschool:	0	
Transitional K:	50	Transitional K:	2	
Kindergarten:	0	Kindergarten:	0	
Financial Hardship Requested:	No	Recommended Acres:		
Preference Points:	37	Existing Acres:		

ADJUSTED GRANT DATA

PROJECT FINANCING

TK New Construction	\$731,150.00	State Share	
Fire Detection/Alarm	850.00	This Project	\$1,481,855.00
Site Development	255,903.00		
Conversion Grant	493,952.00	District Share	
State Grant Total	1,481,855.00	Cash Contribution	493,951.00
District Share	493,951.00	Financial Hardship	
Total Project Cost	\$1,975,806.00	Total Project Cost	\$1,975,806.00
-			

HISTORY OF PROJECT COST AND APPORTIONMENT

	Fund Code	Previously Authorized	Authorized This Action	Apportionment This Action
State Share				
New Construction/Additional Grant	1027-2122		\$ 1,481,855.00	\$ 1,481,855.00
District Share				
Cash Contribution			493,951.00	
Total	•		\$ 1,975,806.00	\$ 1,481,855.00

Funding Source: General Fund California Preschool, Transitional Kindergarten and Full-Day Kindergarten Facilities Grant Program

The District shall ensure that it is in compliance with all applicable laws, regulations and certifications it made on the program forms.

This project is subject to the Grant Agreement submittal pursuant to Regulation Section 1860.17.

The District is responsible for ensuring that the project is compliant with Prevailing Wage Monitoring and/or Labor Compliance Program requirements at the time construction contracts are executed and/or construction commenced.

The District has requested an advance release of funds for *Design*. Pursuant to Regulation Section 1860.10(a) \$292,460.00, equal to 40 percent of the grant determined by Regulation Section 1860.9(a), will be released by OPSC upon the receipt of a valid, signed Grant Agreement as specified in Regulation Section 1860.17.

SCHOOL DISTRICT DATA

Application No: 70/63370-00-001 County: Kern

School District: Buttonwillow Union Elementary

School Name: Buttonwillow Elementary

PROJECT DATA

Type of Project:	New Construction	Application Filing Basis:	Site Specific	
Total Pupils Assigned:	50	Total Classrooms:	2	
Preschool:	0	Preschool:	0	
Transitional K:	50	Transitional K:	2	
Kindergarten:	0	Kindergarten:	0	
Financial Hardship Requested:	No	Recommended Acres:		
Preference Points:	36	Existing Acres:		

ADJUSTED GRANT DATA

PROJECT FINANCING

TK New Construction Automatic Fire/Alarm	\$731,150.00 850.00	State Share This Project	\$1,495,269.00
Project Assistance	8,943.00		
Site Development	255,903.00	<u>District Share</u>	
Conversion Grant	498,423.00	Cash Contribution	498,423.00
State Grant Total	1,495,269.00	Financial Hardship	
District Share	498,423.00	Total Project Cost	\$1,993,692.00
Total Project Cost	\$1,993,692.00		

HISTORY OF PROJECT COST AND APPORTIONMENT

	Fund Code	Previously Authorized	Authorized This Action	Apportionment This Action
State Share				
New Construction/Additional Grant	1027-2122		\$ 1,495,269.00	\$ 1,495,269.00
District Share				
Cash Contribution			498,423.00	
Total			\$ 1,993,692.00	\$ 1,495,269.00

Funding Source: General Fund California Preschool, Transitional Kindergarten and Full-Day Kindergarten Facilities Grant Program

The District shall ensure that it is in compliance with all applicable laws, regulations and certifications it made on the program forms.

This project is subject to the Grant Agreement submittal pursuant to Regulation Section 1860.17.

The District is responsible for ensuring that the project is compliant with Prevailing Wage Monitoring and/or Labor Compliance Program requirements at the time construction contracts are executed and/or construction commenced.

The District has requested an advance release of funds for *Design*. Pursuant to Regulation Section *1860.10(a)* \$292,460.00, equal to 40 percent of the grant determined by Regulation Section 1860.9(a), will be released by OPSC upon the receipt of a valid, signed Grant Agreement as specified in Regulation Section 1860.17.

SCHOOL DISTRICT DATA

Application No: 70/63313-00-001 County: Kern

School District: Arvin Union Elementary

School Name: Bear Mountain Elementary

PROJECT DATA

Type of Project:	New Construction	Application Filing Basis:	Site Specific
Total Pupils Assigned:	175	Total Classrooms:	7
Preschool:	100	Preschool:	4
Transitional K:	75	Transitional K:	3
Kindergarten:	0	Kindergarten:	0
Financial Hardship Requested:	No	Recommended Acres:	
Preference Points:	35	Existing Acres:	

ADJUSTED GRANT DATA

PROJECT FINANCING

Preschool New Construction	\$ 1,462,300.00	State Share	
TK New Construction	1,096,725.00	This Project	\$ 5,250,801.00
Fire Detection/Alarm	2,975.00		
Automatic Sprinkler	42,875.00		
Site Development	895,659.00	<u>District Share</u>	
Conversion Grant	1,750,267.00	Cash Contribution	1,750,267.00
State Grant Total	5,250,801.00	Total Project Cost	\$ 7,001,068.00
District Share	1,750,267.00		
Total Project Cost	\$ 7,001,068.00		

HISTORY OF PROJECT COST AND APPORTIONMENT

	Fund Code	Previously Authorized	Authorized This Action	Apportionment This Action
State Share				
New Construction/Additional Grant	1027-2122		\$ \$5,250,801.00	\$5,250,801.00
District Share				
Cash Contribution			1,750,267.00	
Financial Hardship				
Total	_		\$ \$7,001,068.00	\$ 5,250,801.00

Funding Source: General Fund California Preschool, Transitional Kindergarten and Full-Day Kindergarten Facilities Grant Program

The District shall ensure that it is in compliance with all applicable laws, regulations and certifications it made on the program forms.

This project is subject to the Grant Agreement submittal pursuant to Regulation Section 1860.17.

The District is responsible for ensuring that the project is compliant with Prevailing Wage Monitoring and/or Labor Compliance Program requirements at the time construction contracts are executed and/or construction commenced.

The District has requested an advance release of funds for Design. Pursuant to Regulation Section 1860.10(a) \$1,023,610.00, equal to 40 percent of the grant determined by Regulation Section 1860.9(a), will be released by OPSC upon the receipt of a valid, signed Grant Agreement as specified in Regulation Section 1860.17.

SCHOOL DISTRICT DATA

Application No: 70/63719-00-001 County: Kern

School District: Pond Union Elementary School Name: Pond Elementary

PROJECT DATA

Type of Project:	New Construction	Application Filing Basis:	Site Specific	
Total Pupils Assigned:	25	Total Classrooms:	1	
Preschool:	0	Preschool:	0	
Transitional K:	25	Transitional K:	1	
Kindergarten:	0	Kindergarten:	0	
Financial Hardship Requested: Preference Points:	No 35	Recommended Acres: Existing Acres:		

ADJUSTED GRANT DATA

PROJECT FINANCING

7 (DOOOT LD OIG (IT)	<u> </u>	<u> </u>	!/ !! ! C !! ! C
TK New Construction	\$ 365,575.00	State Share	
Fire Detection/Alarm	425.00	This Project	\$ 754,341.00
Project Assistance	8,943.00		
Site Development	127,951.00	<u>District Share</u>	
Conversion Grant	251,447.00	Cash Contribution	251,447.00
State Grant Total	754,341.00	Financial Hardship	
District Share	251,447.00	Total Project Cost	\$ 1,005,788.00
Total Project Cost	\$ 1,005,788.00		

HISTORY OF PROJECT COST AND APPORTIONMENT

	Fund Code	Previously Authorized	Authorized This Action	Apportionment This Action
State Share				
New Construction/Additional Grant	1027-2122		\$ \$ 754,341.00	\$ 754,341.00
District Share				
Cash Contribution			251,447.00	
Total	•		\$ \$ 1,005,788.00	\$ 754,341.00

Funding Source: General Fund California Preschool, Transitional Kindergarten and Full-Day Kindergarten Facilities Grant Program

The District shall ensure that it is in compliance with all applicable laws, regulations and certifications it made on the program forms.

This project is subject to the Grant Agreement submittal pursuant to Regulation Section 1860.17.

The District is responsible for ensuring that the project is compliant with Prevailing Wage Monitoring and/or Labor Compliance Program requirements at the time construction contracts are executed and/or construction commenced.

The District has requested an advance release of funds for Design. Pursuant to Regulation Section 1860.10(a) \$146,230.00, equal to 40 percent of the grant determined by Regulation Section 1860.9(a), will be released by OPSC upon the receipt of a valid, signed Grant Agreement as specified in Regulation Section 1860.17.

SCHOOL DISTRICT DATA

Application No: 70/63503-00-013 County: Kern

School District: Greenfield Union School Name: Palla Elementary

PROJECT DATA

Type of Project: New Construction	Application Filing Basis:	Site Specific
-----------------------------------	---------------------------	---------------

Total Classrooms: 9 **Total Pupils Assigned:** 225 Preschool: 4 Preschool: 100 Transitional K: 4 Transitional K: 100 Kindergarten: 25 Kindergarten: 1

Financial Hardship Requested: No Recommended Acres:

Preference Points: 34 Existing Acres:

ADJUSTED GRANT DATA

PROJECT FINANCING

Preschool New Construction	\$1,462,300.00	State Share	
TK New Construction	1,462,300.00	This Project	\$6,500,991.00
FDK New Construction	365,575.00		
Automatic Fire/Alarm	3,825.00	<u>District Share</u>	
Automatic Sprinkler	55,125.00	Cash Contribution	2,500,381.00
Site Development	1,151,561.00	Financial Hardship	
Conversion Grant	2,000,305.00	Total Project Cost	\$9,001,372.00
State Grant Total	6,500,991.00		
District Share	2,500,381.00		
Total Project Cost	\$9,001,372.00		

HISTORY OF PROJECT COST AND APPORTIONMENT

	Fund Code	Previously Authorized	Authorized This Action	Apportionment This Action
State Share				
New Construction/Additional Grant	1027-2122		\$ 6,500,991.00	\$ 6,500,991.00
District Share				
Cash Contribution			2,500,381.00	
Total	-		\$ 9,001,372.00	\$ 6,500,991.00

Funding Source: General Fund California Preschool, Transitional Kindergarten and Full-Day Kindergarten Facilities Grant Program

The District shall ensure that it is in compliance with all applicable laws, regulations and certifications it made on the program forms.

This project is subject to the Grant Agreement submittal pursuant to Regulation Section 1860.17.

The District is responsible for ensuring that the project is compliant with Prevailing Wage Monitoring and/or Labor Compliance Program requirements at the time construction contracts are executed and/or construction commenced.

The District has requested an advance release of funds for *Design*. Pursuant to Regulation Section 1860.10(a) \$1,316,070.00, equal to 40 percent of the grant determined by Regulation Section 1860.9(a) (\$[Enter Amount]] less available district contribution), will be released by OPSC upon the receipt of a valid, signed Grant Agreement as specified in Regulation Section 1860.17.

With the exception of School Districts receiving Financial Hardship funding, a portion of the School District's required matching share will be equal to a 25 percent District share and a 50 percent District share for New Construction, pursuant to Regulation Sections 1860.11 and 1860.13.

SCHOOL DISTRICT DATA

Application No: 70/65961-00-017 **County:** Monterey

School District: Alisal Union School Name: Cesar Chavez Elementary

PROJECT DATA

Type of Project:	New Construction	Application Filing Basis:	Site Specific
Total Pupils Assigned:	150	Total Classrooms:	6
Preschool:	0	Preschool:	0
Transitional K:	100	Transitional K:	4
Kindergarten:	50	Kindergarten:	2
Financial Hardship Requested:	No	Recommended Acres:	
Preference Points:	31	Existing Acres:	

ADJUSTED GRANT DATA

PROJECT FINANCING

/\D0001125 0\data	<u> </u>	<u> </u>	
TK New Construction	\$ 1,462,300.00	State Share	
FDK New Construction	731,150.00	This Project	\$ 4,500,686.00
Fire Detection/Alarm	2,550.00		
Automatic Sprinkler	36,750.00	District Share	
Site Development	767,707.00	Cash Contribution	1,500,229.00
Conversion Grant	1,500,229.00	Financial Hardship	
State Grant Total	4,500,686.00	Total Project Cost	\$ 6,000,915.00
District Share	1,500,229.00		
Total Project Cost	\$ 6,000,915.00		

HISTORY OF PROJECT COST AND APPORTIONMENT

	Fund Code	Previously Authorized	Authorized This Action	Apportionment This Action
State Share				
New Construction/Additional Grant	1027-2122		\$ \$4,500,686.00	\$4,500,686.00
District Share				
Cash Contribution			1,500,229.00	
Total	•		\$ \$6,000,915.00	\$4,500,686.00

Funding Source: General Fund California Preschool, Transitional Kindergarten and Full-Day Kindergarten Facilities Grant Program

The District shall ensure that it is in compliance with all applicable laws, regulations and certifications it made on the program forms.

This project is subject to the Grant Agreement submittal pursuant to Regulation Section 1860.17.

The District is responsible for ensuring that the project is compliant with Prevailing Wage Monitoring and/or Labor Compliance Program requirements at the time construction contracts are executed and/or construction commenced.

The District has requested an advance release of funds for Design. Pursuant to Regulation Section 1860.10(a) \$877,380.00, equal to 40 percent of the grant determined by Regulation Section 1860.9(a), will be released by OPSC upon the receipt of a valid, signed Grant Agreement as specified in Regulation Section 1860.17.

SCHOOL DISTRICT DATA

Application No: 71/73700-00-001 County: Shasta

School District: Mountain Union Elementary School Name: Cedar Creek Elementary

PROJECT DATA

Type of Project:	Retrofit	Application Filing Basis:	Site Specific
i y po oi i i ojoot.	i toti ont	Application i ming basis.	Cito Opcomo

Total Pupils Assigned:	75	Total Classrooms:	3
Preschool:	25	Preschool:	1
Transitional K:	25	Transitional K:	1
Kindergarten:	25	Kindergarten:	1

Financial Hardship Requested: No Recommended Acres:

Preference Points: 30 Existing Acres:

ADJUSTED GRANT DATA

PROJECT FINANCING

Preschool Retrofit	\$139,200.00	State Share	
TK Retrofit	139,200.00	This Project	\$623,231.00
FDK Retrofit	139,200.00		
Automatic Fire Detection/Alarm	13,575.00	District Share	
Project Assistance	4,770.00	Cash Contribution	207,744.00
50 year(s) or older utilities	62,640.00	Financial Hardship	
Conversion Grant	124,646.00	Total Project Cost	\$830,975.00
State Grant Total	623,231.00		
District Share	207,744.00		
Total Project Cost	\$830,975.00		

HISTORY OF PROJECT COST AND APPORTIONMENT

	Fund Code	Previously Authorized	Authorized This Action	Apportionment This Action
State Share				
Retrofit/Additional Grant	1027-2122		\$ 623,231.00	\$ 623,231.00
District Share				
Cash Contribution			207,744.00	
Total	_		\$ 830,975.00	\$ 623,231.00

Funding Source: General Fund California Preschool, Transitional Kindergarten and Full-Day Kindergarten Facilities Grant Program

The District shall ensure that it is in compliance with all applicable laws, regulations and certifications it made on the program forms.

This project is subject to the Grant Agreement submittal pursuant to Regulation Section 1860.17.

The District is responsible for ensuring that the project is compliant with Prevailing Wage Monitoring and/or Labor Compliance Program requirements at the time construction contracts are executed and/or construction commenced.

The District has requested an advance release of funds for *Design*. Pursuant to Regulation Section *1860.16(a)* \$104,400.00, equal to 25 percent of the grant determined by Regulation Section 1860.9(a), will be released by OPSC upon the receipt of a valid, signed Grant Agreement as specified in Regulation Section 1860.17.

SCHOOL DISTRICT DATA

Application No: 71/73809-00-001 **County:** Fresno

School District: Firebaugh-Las Deltas Unified School Name: Hazel M. Bailey Primary

PROJECT DATA

Type of Project:	Retrofit	Application Filing Basis:	Site Specific
------------------	----------	---------------------------	---------------

Total Pupils Assigned:	250	Total Classrooms:	10
Preschool:	100	Preschool:	4
Transitional K:	100	Transitional K:	4
Kindergarten:	50	Kindergarten:	2

Financial Hardship Requested: No Recommended Acres:

Preference Points: 30 Existing Acres:

ADJUSTED GRANT DATA

PROJECT FINANCING

Preschool Retrofit TK Retrofit	\$ 556,800.00 556,800.00	State Share This Project	\$ 2,565,863.00
FDK Retrofit Fire Detection/Alarm	278,400.00 45,250.00	<u>District Share</u> Cash Contribution	997,503.00
Project Assistance Site Development	4,770.00 487,200.00	Financial Hardship Total Project Cost	\$ 3,563,366.00
50-Year-Old Utilities Conversion Grant	208,800.00		Ψ 0,000,000.00
State Grant Total District Share Total Project Cost	2,565,863.00 997,503.00 \$ 3,563,366.00		

HISTORY OF PROJECT COST AND APPORTIONMENT

	Fund Code	Previously Authorized	Authorized This Action	Apportionment This Action
State Share				
Retrofit/Additional Grant	1027-2122		\$ \$ 2,565,863.00	\$ 2,565,863.00
District Share				
Cash Contribution			997,503.00	
Total	-		\$ \$3,563,366.00	\$2,565,863.00

Funding Source: General Fund California Preschool, Transitional Kindergarten and Full-Day Kindergarten Facilities Grant Program

The District shall ensure that it is in compliance with all applicable laws, regulations and certifications it made on the program forms.

This project is subject to the Grant Agreement submittal pursuant to Regulation Section 1860.17.

The District is responsible for ensuring that the project is compliant with Prevailing Wage Monitoring and/or Labor Compliance Program requirements at the time construction contracts are executed and/or construction commenced.

The District has requested an advance release of funds for Design. Pursuant to Regulation Section 1860.16(a) \$348,000.00, equal to 25 percent of the grant determined by Regulation Section 1860.9(a), will be released by OPSC upon the receipt of a valid, signed Grant Agreement as specified in Regulation Section 1860.17.

With the exception of School Districts receiving Financial Hardship funding, a portion of the School District's required matching share will be equal to a 25 percent District share and a 40 percent District share for Retrofit, pursuant to Regulation Section 1860.13.

SCHOOL DISTRICT DATA

Application No: 70/65243-00-001 County: Madera

School District: Madera Unified School Name: Lincoln Elementary

PROJECT DATA

Type of Project:	New Construction	Application Filing Basis:	Site Specific
Total Pupils Assigned:	150	Total Classrooms:	6
Preschool:	0	Preschool:	0
Transitional K:	100	Transitional K:	4
Kindergarten:	50	Kindergarten:	2
Financial Hardship Requested:	No	Recommended Acres:	

Preference Points: 29 Existing Acres:

ADJUSTED GRANT DATA

PROJECT FINANCING

TK New Construction FDK New Construction Automatic Fire/Alarm	\$1,462,300.00 731,150.00 2,550.00	State Share This Project	\$4,000,610.00
Automatic Sprinkler Site Development Conversion Grant	36,750.00 767,708.00 1,000,152.00	<u>District Share</u> Cash Contribution Financial Hardship	2,000,305.00
State Grant Total District Share	4,000,610.00 2,000,305.00	Total Project Cost	\$6,000,915.00
Total Project Cost	\$6,000,915.00		

HISTORY OF PROJECT COST AND APPORTIONMENT

	Fund Code	Previously Authorized	Authorized This Action	Apportionment This Action
State Share				
New Construction/Additional Grant	1027-2122		\$ 4,000,610.00	\$ 4,000,610.00
District Share				
Cash Contribution			2,000,305.00	
Total	•		\$ 6,000,915.00	\$ 4,000,610.00

Funding Source: General Fund California Preschool, Transitional Kindergarten and Full-Day Kindergarten Facilities Grant Program

The District shall ensure that it is in compliance with all applicable laws, regulations and certifications it made on the program forms.

This project is subject to the Grant Agreement submittal pursuant to Regulation Section 1860.17.

The District is responsible for ensuring that the project is compliant with Prevailing Wage Monitoring and/or Labor Compliance Program requirements at the time construction contracts are executed and/or construction commenced.

The District has requested an advance release of funds for *Design*. Pursuant to Regulation Section *1860.10(a)* \$877,380.00, equal to 40 percent of the grant determined by Regulation Section 1860.9(a), will be released by OPSC upon the receipt of a valid, signed Grant Agreement as specified in Regulation Section 1860.17.

With the exception of School Districts receiving Financial Hardship funding, a portion of the School District's required matching share will be equal to a 25 percent District share and a 50 percent District share for New Construction, pursuant to Regulation Sections 1860.11 and 1860.13.

SCHOOL DISTRICT DATA

Application No: 70/63438-00-002 County: Kern

School District: Edison Elementary School Name: Orangewood Elementary

PROJECT DATA

Type of Project:	New Construction	Application Filing Basis:	Site Specific
Total Pupils Assigned:	100	Total Classrooms:	4
Preschool:	0	Preschool:	0
Transitional K:	100	Transitional K:	4
Kindergarten:	0	Kindergarten:	0
Financial Hardship Requested:	No	Recommended Acres:	
Preference Points:	29	Existing Acres:	

ADJUSTED GRANT DATA

PROJECT FINANCING

TK New Construction	\$1,462,300.00	State Share	
Automatic Fire/Alarm	1,700.00	This Project	\$2,977,122.00
Project Assistance	8,943.00		
Site Development	511,805.00	<u>District Share</u>	
Conversion Grant	992,374.00	Cash Contribution	992,374.00
State Grant Total	2,977,122.00	Financial Hardship	
District Share	992,374.00	Total Project Cost	\$3,969,496.00
Total Project Cost	\$3,969,496.00		

HISTORY OF PROJECT COST AND APPORTIONMENT

	Fund Code	Previously Authorized	Authorized This Action	Apportionment This Action
State Share				
New Construction/Additional Grant	1027-2122		\$ 2,977,122.00	\$ 2,977,122.00
District Share				
Cash Contribution			992,374.00	
Total			\$ 3,969,496.00	\$ 2,977,122.00

Funding Source: General Fund California Preschool, Transitional Kindergarten and Full-Day Kindergarten Facilities Grant Program

The District shall ensure that it is in compliance with all applicable laws, regulations and certifications it made on the program forms.

This project is subject to the Grant Agreement submittal pursuant to Regulation Section 1860.17.

The District is responsible for ensuring that the project is compliant with Prevailing Wage Monitoring and/or Labor Compliance Program requirements at the time construction contracts are executed and/or construction commenced.

The District has requested an advance release of funds for *Design*. Pursuant to Regulation Section *1860.10(a)* \$584,920.00, equal to 40 percent of the grant determined by Regulation Section 1860.9(a), will be released by OPSC upon the receipt of a valid, signed Grant Agreement as specified in Regulation Section 1860.17.

SCHOOL DISTRICT DATA

Application No: 70/76778-00-001 **County:** Fresno

School District: Washington Unified School Name: West Fresno Elementary

PROJECT DATA

Type of Project:	New Construction	Application Filing Basis:	Site Specific

Total Classrooms: 8 **Total Pupils Assigned:** 200 Preschool: 0 Preschool: 0 Transitional K: 4 Transitional K: 100 Kindergarten: 100 Kindergarten: 4

Financial Hardship Requested: No Recommended Acres:

Preference Points: 29 Existing Acres:

ADJUSTED GRANT DATA

PROJECT FINANCING

TK New Construction FDK New Construction Automatic Fire/Alarm	\$1,462,300.00 1,462,300.00 3,400.00	<u>State Share</u> This Project	\$5,000,762.00
Automatic Sprinkler Site Development Conversion Grant	49,000.00 1,023,610.00 1,000,152.00	<u>District Share</u> Cash Contribution Financial Hardship	3,000,457.00
State Grant Total District Share	5,000,762.00 3,000,457.00	Total Project Cost	\$8,001,219.00
Total Project Cost	\$8,001,219.00		

HISTORY OF PROJECT COST AND APPORTIONMENT

	Fund Code	Previously Authorized	Authorized This Action	Apportionment This Action
State Share				
New Construction/Additional Grant	1027-2122		\$ 5,000,762.00	\$ 5,000,762.00
District Share				
Cash Contribution			3,000,457.00	
Total	•		\$ 8,001,219.00	\$ 5,000,762.00

Funding Source: General Fund California Preschool, Transitional Kindergarten and Full-Day Kindergarten Facilities Grant Program

The District shall ensure that it is in compliance with all applicable laws, regulations and certifications it made on the program forms.

This project is subject to the Grant Agreement submittal pursuant to Regulation Section 1860.17.

The District is responsible for ensuring that the project is compliant with Prevailing Wage Monitoring and/or Labor Compliance Program requirements at the time construction contracts are executed and/or construction commenced.

The District has requested an advance release of funds for *Design*. Pursuant to Regulation Section 1860.10(a) \$1,169,840.00, equal to 40 percent of the grant determined by Regulation Section 1860.9(a), will be released by OPSC upon the receipt of a valid, signed Grant Agreement as specified in Regulation Section 1860.17.

With the exception of School Districts receiving Financial Hardship funding, a portion of the School District's required matching share will be equal to a 25 percent District share and a 50 percent District share for New Construction, pursuant to Regulation Sections 1860.11 and 1860.13.

SCHOOL DISTRICT DATA

Application No: 70/71548-00-002 **County:** Tehama

School District: Gerber Union Elementary

School Name: Gerber Elementary

PROJECT DATA

Type of Project:	New Construction	Application Filing Basis:	Site Specific
Total Pupils Assigned:	75	Total Classrooms:	3
Preschool:	0	Preschool:	0
Transitional K:	50	Transitional K:	2
Kindergarten:	25	Kindergarten:	1
Financial Hardship Requested:	No	Recommended Acres:	
Preference Points:	28	Existing Acres:	

ADJUSTED GRANT DATA

PROJECT FINANCING

TK New Construction	\$ 731,150.00	State Share	
FDK New Construction	365,575.00	This Project	\$ 2,263,758.00
Fire Detection/Alarm	1,275.00		
Automatic Sprinkler	18,375.00	<u>District Share</u>	
Project Assistance	8,943.00	Cash Contribution	754,586.00
Site Development	383,854.00	Financial Hardship	
Conversion Grant	754,586.00	Total Project Cost	\$ 3,018,344.00
State Grant Total	2,263,758.00		
District Share	754,586.00		
Total Project Cost	\$ 3,018,344.00		

HISTORY OF PROJECT COST AND APPORTIONMENT

	Fund Code	Previously Authorized	Authorized This Action	Apportionment This Action
State Share				
New Construction/Additional Grant	1027-2122		\$ \$ 2,263,758.00	\$ 2,263,758.00
District Share				
Cash Contribution			754,586.00	
Total	•		\$ \$ 3,018,344.00	\$ 2,263,758.00

Funding Source: General Fund California Preschool, Transitional Kindergarten and Full-Day Kindergarten Facilities Grant Program

The District shall ensure that it is in compliance with all applicable laws, regulations and certifications it made on the program forms.

This project is subject to the Grant Agreement submittal pursuant to Regulation Section 1860.17.

The District is responsible for ensuring that the project is compliant with Prevailing Wage Monitoring and/or Labor Compliance Program requirements at the time construction contracts are executed and/or construction commenced.

The District has requested an advance release of funds for Design. Pursuant to Regulation Section 1860.10(a) \$438,690.00, equal to 40 percent of the grant determined by Regulation Section 1860.9(a), will be released by OPSC upon the receipt of a valid, signed Grant Agreement as specified in Regulation Section 1860.17.

SCHOOL DISTRICT DATA

Application No: 70/67876-00-002 **County:** San Bernardino

School District: San Bernardino City Unified School Name: Cardinal Child Care Center

PROJECT DATA

Type of Project:	New Construction	Application Filing Basis:	Site Specific
Total Pupils Assigned:	175	Total Classrooms:	7
Preschool:	100	Preschool:	4
Transitional K:	75	Transitional K:	3
Kindergarten:	0	Kindergarten:	0
Financial Hardship Requested:	No	Recommended Acres:	
Preference Points:	28	Existing Acres:	

ADJUSTED GRANT DATA

PROJECT FINANCING

Preschool New Construction	\$ 1,462,300.00	State Share	
TK New Construction	1,096,725.00	This Project	\$ 5,250,801.00
Fire Detection/Alarm	2,975.00		
Automatic Sprinkler	42,875.00	<u>District Share</u>	
Site Development	895,659.00	Cash Contribution	1,750,267.00
Conversion Grant	1,750,267.00	Financial Hardship	
State Grant Total	5,250,801.00	Total Project Cost	\$ 7,001,068.00
District Share	1,750,267.00		
Total Project Cost	\$ 7,001,068.00		

HISTORY OF PROJECT COST AND APPORTIONMENT

	Fund Code	Previously Authorized	Authorized This Action	Apportionment This Action
State Share				
New Construction/Additional Grant	1027-2122		\$ \$5,250,801.00	\$5,250,801.00
District Share				
Cash Contribution			1,750,267.00	
Total	•		\$ \$7,001,068.00	\$ 5,250,801.00

Funding Source: General Fund California Preschool, Transitional Kindergarten and Full-Day Kindergarten Facilities Grant Program

The District shall ensure that it is in compliance with all applicable laws, regulations and certifications it made on the program forms.

This project is subject to the Grant Agreement submittal pursuant to Regulation Section 1860.17.

The District is responsible for ensuring that the project is compliant with Prevailing Wage Monitoring and/or Labor Compliance Program requirements at the time construction contracts are executed and/or construction commenced.

The District has requested an advance release of funds for Design. Pursuant to Regulation Section 1860.10(a) \$1,023,610.00, equal to 40 percent of the grant determined by Regulation Section 1860.9(a), will be released by OPSC upon the receipt of a valid, signed Grant Agreement as specified in Regulation Section 1860.17.

SCHOOL DISTRICT DATA

Application No: 71/64295-00-001 **County:** Los Angeles

School District: Bassett Unified School Name: J.E. Vanwig Elementary

PROJECT DATA

Type of Project: Retrofit Application Filing Basis: Site Specific

Total Pupils Assigned: 25 Total Classrooms: 1

Preschool: 0 Preschool: 0
Transitional K: 25 Transitional K: 1
Kindergarten: 0 Kindergarten: 0

Financial Hardship Requested: No Recommended Acres:

Preference Points: 27 Existing Acres:

ADJUSTED GRANT DATA

PROJECT FINANCING

TK Retrofit	\$139,200.00	State Share	
Automatic Fire/Alarm	4,525.00	This Project	\$179,656.00
Conversion Grant	35,931.00		
State Grant Total	179,656.00	District Share	50.000.00
District Share	59,886.00	Cash Contribution	59,886.00
Total Project Cost	\$239,542.00	Financial Hardship	
•		Total Project Cost	\$239,542.00

HISTORY OF PROJECT COST AND APPORTIONMENT

	Fund Code	Previously Authorized	Authorized This Action	Apportionment This Action
State Share				
Retrofit/Additional Grant	1027-2122		\$ 179,656.00	\$ 179,656.00
District Share				
Cash Contribution			59,886.00	
Total	-		\$ 239,542.00	\$ 179,656.00

Funding Source: General Fund California Preschool, Transitional Kindergarten and Full-Day Kindergarten Facilities Grant Program

The District shall ensure that it is in compliance with all applicable laws, regulations and certifications it made on the program forms.

This project is subject to the Grant Agreement submittal pursuant to Regulation Section 1860.17.

The District is responsible for ensuring that the project is compliant with Prevailing Wage Monitoring and/or Labor Compliance Program requirements at the time construction contracts are executed and/or construction commenced.

The District has requested an advance release of funds for *Design*. Pursuant to Regulation Section *1860.16(a)* \$34,800.00, equal to 25 percent of the grant determined by Regulation Section 1860.9(a), will be released by OPSC upon the receipt of a valid, signed Grant Agreement as specified in Regulation Section 1860.17.

SCHOOL DISTRICT DATA

Application No: 70/63792-00-007 County: Kern

School District: Standard Elementary School Name: Wingland Elementary

PROJECT DATA

Type of Project:	New Construction	Application Filing Basis:	Site Specific
Total Pupils Assigned:	100	Total Classrooms:	4
Preschool:	0	Preschool:	0
Transitional K:	75	Transitional K:	3
Kindergarten:	25	Kindergarten:	1
Financial Hardship Requested:	No	Recommended Acres:	
Preference Points:	27	Existing Acres:	

ADJUSTED GRANT DATA		PROJECT FINANCING		
TK New Construction	\$1,096,725.00	State Share		
FDK New Construction	365,575.00	This Project	\$2,963,707.00	
Automatic Fire/Alarm	1,700.00	Tilis i Toject	+ -,,-	
Site Development	511,805.00	District Share		
Conversion Grant	987,902.00	Cash Contribution	987,902.00	
State Grant Total	2,963,707.00	Financial Hardship		
District Share	987,902.00	Total Project Cost	\$3,951,609.00	
Total Project Cost	\$3,951,609.00			

HISTORY OF PROJECT COST AND APPORTIONMENT

	Fund Code	Previously Authorized	Authorized This Action	Apportionment This Action
State Share				
New Construction/Additional Grant	1027-2122		\$ 2,963,707.00	\$2,963,707.00
District Share				
Cash Contribution			987,902.00	
Total	•		\$ 3,951,609.00	\$ 2,963,707.00

Funding Source: General Fund California Preschool, Transitional Kindergarten and Full-Day Kindergarten Facilities Grant Program

The District shall ensure that it is in compliance with all applicable laws, regulations and certifications it made on the program forms.

This project is subject to the Grant Agreement submittal pursuant to Regulation Section 1860.17.

The District is responsible for ensuring that the project is compliant with Prevailing Wage Monitoring and/or Labor Compliance Program requirements at the time construction contracts are executed and/or construction commenced.

With the exception of School Districts receiving Financial Hardship funding, a portion of the School District's required matching share will be equal to a 25 percent District share and a 50 percent District share for New Construction, pursuant to Regulation Sections 1860.11.

SCHOOL DISTRICT DATA

Application No: 70/62166-00-009 County: Fresno

School District: Fresno Unified School Name: Del Mar Elementary

PROJECT DATA

Type of Project:	New Construction	Application Filing Basis:	Site Specific
Total Pupils Assigned:	150	Total Classrooms:	6
Preschool:	75	Preschool:	3
Transitional K:	75	Transitional K:	3
Kindergarten:	0	Kindergarten:	0
Financial Hardship Requested:	No	Recommended Acres:	
Preference Points:	27	Existing Acres:	

ADJUSTED GRANT DATA

PROJECT FINANCING

Preschool New Construction	\$ 1,096,725.00	State Share	
TK New Construction	1,096,725.00	This Project	\$ 4,500,686.00
Fire Detection/Alarm	2,550.00		
Automatic Sprinkler	36,750.00	<u>District Share</u>	
Site Development	767,707.00	Cash Contribution	1,500,229.00
Conversion Grant	1,500,229.00	Financial Hardship	
State Grant Total	4,500,686.00	Total Project Cost	\$ 6,000,915.00
District Share	1,500,229.00		
Total Project Cost	\$ 6,000,915.00		

HISTORY OF PROJECT COST AND APPORTIONMENT

	Fund Code	Previously Authorized	Authorized This Action	Apportionment This Action
State Share				
New Construction/Additional Grant	1027-2122		\$ \$4,500,686.00	\$4,500,686.00
District Share				
Cash Contribution			1,500,229.00	
Total	•		\$ \$6,000,915.00	\$4,500,686.00

Funding Source: General Fund California Preschool, Transitional Kindergarten and Full-Day **Kindergarten Facilities Grant Program**

The District shall ensure that it is in compliance with all applicable laws, regulations and certifications it made on the program forms.

This project is subject to the Grant Agreement submittal pursuant to Regulation Section 1860.17.

The District is responsible for ensuring that the project is compliant with Prevailing Wage Monitoring and/or Labor Compliance Program requirements at the time construction contracts are executed and/or construction commenced.

The District has requested an advance release of funds for Design. Pursuant to Regulation Section 1860.10(a) \$877,380.00, equal to 40 percent of the grant determined by Regulation Section 1860.9(a), will be released by OPSC upon the receipt of a valid, signed Grant Agreement as specified in Regulation Section 1860.17.

SCHOOL DISTRICT DATA

Application No: 70/76505-00-002 **County:** Sacramento

School District: Twin Rivers Unified School Name: Michael J. Castori Elementary

PROJECT DATA

Type of Project:	New Construction	Application Filing Basis:	Site Specific
Total Pupils Assigned:	100	Total Classrooms:	4
Preschool:	0	Preschool:	0
Transitional K:	100	Transitional K:	4
Kindergarten:	0	Kindergarten:	0

Recommended Acres: Financial Hardship Requested: No

Preference Points: 27 **Existing Acres:**

ADJUSTED GRANT DATA

PROJECT FINANCING

TK New Construction Automatic Fire/Alarm	\$1,462,300.00 1,700.00	State Share This Project	\$3,000,457.00
Automatic Sprinkler	24,500.00		
Site Development	511,805.00	<u>District Share</u>	
Conversion Grant	1,000,152.00	Cash Contribution	1,000,152.00
State Grant Total	3,000,457.00	Financial Hardship	
District Share	1,000,152.00	Total Project Cost	\$4,000,609.00
Total Project Cost	\$4,000,609.00		

HISTORY OF PROJECT COST AND APPORTIONMENT

	Fund Code	Previously Authorized	Authorized This Action	Apportionment This Action
State Share				
New Construction/Additional Grant	1027-2122		\$ 3,000,457.00	\$ 3,000,457.00
District Share				
Cash Contribution			1,000,152.00	
Total	•		\$ 4,000,609.00	\$ 3,000,457.00

Funding Source: General Fund California Preschool, Transitional Kindergarten and Full-Day **Kindergarten Facilities Grant Program**

The District shall ensure that it is in compliance with all applicable laws, regulations and certifications it made on the program forms.

This project is subject to the Grant Agreement submittal pursuant to Regulation Section 1860.17.

The District is responsible for ensuring that the project is compliant with Prevailing Wage Monitoring and/or Labor Compliance Program requirements at the time construction contracts are executed and/or construction commenced.

The District has requested an advance release of funds for Design. Pursuant to Regulation Section 1860.10(a) \$584,920.00, equal to 40 percent of the grant determined by Regulation Section 1860.9(a), will be released by OPSC upon the receipt of a valid, signed Grant Agreement as specified in Regulation Section 1860.17.

SCHOOL DISTRICT DATA

Application No: 70/71498-00-001 **County:** Tehama

School District: Corning Union Elementary School Name: West Street Elementary

PROJECT DATA

Type of Project:	New Construction	Application Filing Basis:	Site Specific
Total Pupils Assigned:	75	Total Classrooms:	3
Preschool:	0	Preschool:	0
Transitional K:	50	Transitional K:	2
Kindergarten:	25	Kindergarten:	1
Financial Hardship Requested:	No	Recommended Acres:	
Preference Points:	27	Existing Acres:	

ADJUSTED GRANT DATA

PROJECT FINANCING

TK New Construction	\$ 731,150.00	State Share	
FDK New Construction	365,575.00	This Project	\$ 1,989,220.00
Fire Detection/Alarm	1,275.00		
Project Assistance	8,943.00	<u>District Share</u>	
Site Development	383,854.00	Cash Contribution	992,374.00
Conversion Grant	498,423.00	Financial Hardship	
State Grant Total	1,989,220.00	Total Project Cost	\$ 2,981,594.00
District Share	992,374.00		
Total Project Cost	\$ 2,981,594.00		

HISTORY OF PROJECT COST AND APPORTIONMENT

	Fund Code	Previously Authorized	Authorized This Action	Apportionment This Action
State Share				
New Construction/Additional Grant	1027-2122		\$ \$1,989,220.00	\$1,989,220.00
District Share				
Cash Contribution			992,374.00	
Total	•		\$ \$ 2,981,594.00	\$ 1,989,220.00

Funding Source: General Fund California Preschool, Transitional Kindergarten and Full-Day Kindergarten Facilities Grant Program

The District shall ensure that it is in compliance with all applicable laws, regulations and certifications it made on the program forms.

This project is subject to the Grant Agreement submittal pursuant to Regulation Section 1860.17.

The District is responsible for ensuring that the project is compliant with Prevailing Wage Monitoring and/or Labor Compliance Program requirements at the time construction contracts are executed and/or construction commenced.

The District has requested an advance release of funds for Design. Pursuant to Regulation Section 1860.10(a) \$438,690.00, equal to 40 percent of the grant determined by Regulation Section 1860.9(a), will be released by OPSC upon the receipt of a valid, signed Grant Agreement as specified in Regulation Section 1860.17.

With the exception of School Districts receiving Financial Hardship funding, a portion of the School District's required matching share will be equal to a 25 percent District share and a 50 percent District share for New Construction, pursuant to Regulation Section 1860.11.

REPORT OF THE EXECUTIVE OFFICER State Allocation Board Meeting, November 28, 2022

PRIORITY FUNDING SCHOOL CONSTRUCTION <u>APPORTIONMENTS</u>

PURPOSE OF REPORT

To provide priority School Facility Program (SFP) funding Apportionments in the amount of \$109,921,868.67 for eligible new construction and modernization projects that submitted a valid certification.

DESCRIPTION

This item seeks Board approval to allocate a portion of the \$1.3 billion in one-time General Funds provided by the Budget Act for 2022/2023 to new construction and modernization projects that were approved for placement on the Unfunded List (Lack of AB 55 Loans) on September 21, 2022 and October 26, 2022, pursuant to the Board's action on September 21, 2022 and SFP Regulation Section 1859.90.2(e). The applicants on the Unfunded List (Lack of AB 55 Loans) who did not submit a request for apportionment during the Priority Funding filing period that was open from May 11 to June 9, 2022 were also given the opportunity to request an apportionment.

By approving this item, the Board will provide approximately \$109.9 million in Apportionments for 50 projects that represents 37 school districts.

AUTHORITY

See Attachment A.

BACKGROUND

Requests/Acknowledgements

Pursuant to SFP Regulations, applicants choosing to participate in the priority funding process must submit a request to convert an Unfunded Approval to an Apportionment. As part of the request, applicants are required to make the following acknowledgements:

- The applicant understands that the time limit on fund release shall be no more than 90 days from the date of Apportionment.
- The applicant acknowledges that failure to submit a valid Fund Release
 Authorization (Form SAB 50-05) within the 90-day period will result in the
 project being rescinded without further Board action. A rescinded
 application will revert to an Unfunded Approval at the bottom of the
 Unfunded List (Lack of AB 55 Loans) and cannot be guaranteed bond
 authority. The application will receive a new Unfunded Approval date of
 February 26, 2023.

BACKGROUND (cont.)

- In the case that multiple rescissions are made by the SAB, each separate application will be placed at the bottom of the Unfunded List (Lack of AB 55 Loans) in the order of the original unfunded approval date. The district will not be required to resubmit the application and no further application review will be required.
- The applicant acknowledges that by participating in the priority funding process, the applicant is waiving its right to the 18-month timeline for fund release submittal.
- The applicant acknowledges that a Grant Agreement must be submitted pursuant to SFP Regulation 1859.90.4 and received by OPSC prior to or concurrently with the Form SAB 50-05.

By approving this item, the Board will provide approximately \$109.9 million in Apportionments for 50 projects on the Unfunded List (Lack of AB 55 Loans) that requested an Apportionment pursuant to SFP Regulation Section 1859.90.2(e). The applicants on the Unfunded List (Lack of AB 55 Loans) who did not submit a request for apportionment during the Priority Funding filing period that was open from May 11 to June 9, 2022 were also given the opportunity to request an apportionment. Any requests by applicants to participate in the priority funding process that are not converted to Apportionments shall retain their date order position on the Unfunded List (Lack of AB 55 Loans) unless the applicant receives a second non-participation occurrence. These projects will be eligible for future apportionments if bond sale proceeds become available. Any project receiving a second non-participation occurrence will be rescinded without further Board action.

OPSC offered apportionments to all eligible applicants using the flexibility provided in SFP Regulation Section 1859.90.2. This included projects that received an Unfunded Approval at the June 22, 2022, August 15, 2022, September 21, 2022, and October 26, 2022, Board meetings. Applicants were required to submit a signed Response Form to indicate their interest in receiving an expedited apportionment.

In addition to the Apportionments made at the October 26, 2022 Board meeting, this outreach generated an additional \$109.9 million in Apportionment requests from 2 applicants for 2 unique projects that received an Unfunded Approval at the June 22, 2022, August 15, 2022, and September 21, 2022 Board meetings; and 35 applicants for 48 unique projects that received an Unfunded Approval at the October 26, 2022 Board meeting which are presented for Apportionment as part of this item.

BACKGROUND (cont.)

		Novemb	er 2022	Octobe	er 2022		
	# of Projects Eligible for Apportionment	# of PF Requests Funded	Funded	# of Requests Previously Funded	Previously Funded	*Future Projects	Total \$ of Future Projects
Expedited Requests from June, August, September 2022	153	2	\$8.5M	139	\$344.6M	12	\$29.4M
Expedited Requests from October 2022	50	48	\$101.4M	N/A	N/A	2	\$6.2M
	Total:	50	\$109.9M	139	\$344.6M	14	\$35.6M

^{*}The 14 remaining projects have elected to take an Apportionment at a future date; i.e. participate in a future Priority Funding Filing period.

In total, the Board can provide \$109.9 million in Apportionments. The attachments provide detailed lists of the Apportionment requests received during this filing period that remain on the Unfunded List (Lack of AB 55 Loans). The applications receiving an Apportionment are highlighted in Attachments B and C.

STAFF ANALYSIS/STATEMENTS

Current/Future Request Periods

Requests submitted during the period that ended on June 9, 2022 will expire on December 31, 2022. A new 30-day priority funding request filing period began on November 9, 2022 and will end on December 8, 2022. Requests submitted during that period will be valid from January 1, 2023 through June 30, 2023.

Fund Release Requirements

Applicants receiving Apportionments are required to submit a valid Form SAB 50-05 containing an original or electronic signature for each approved application. The Form SAB 50-05 must be signed by the designated District Representative and must be received by the Office of Public School Construction prior to 11:59 p.m. on February 26, 2023. The form may be submitted electronically via OPSC Online or via email to OPSC Will continue to accept hard copy versions that are mailed or hand delivered to the Office of Public School Construction at 707 Third Street, 4th Floor, West Sacramento, CA 95605. If a district fails to submit a valid Form SAB 50-05 within the allotted time frame, the project will be rescinded without further Board action and will receive a new unfunded approval date of February 26, 2023 on the Unfunded List (Lack of AB 55 Loans).

STAFF ANALYSIS/STATEMENTS (cont.)

Grant Agreement

Pursuant to action taken by the Board at the June 5, 2017 meeting a Grant Agreement for the project with an original or electronic signature by an authorized District Representative must be submitted prior to, or concurrently with, the Form SAB 50-05 in order for the Form SAB 50-05 to be considered valid for all projects that are approved for placement on the Unfunded List (Lack of AB 55 Loans) on or after June 5, 2017.

Non-Participation in Priority Funding Process

On March 25, 2013, regulation amendments regarding non-participation in the priority funding process became effective. The regulation changes limit the number of times a district can choose not to participate in the priority funding process for a project on the Unfunded List (Lack of AB 55 Loans). Projects receiving an Apportionment in this item but do not submit a valid Form SAB 50-05 prior to 11:59 p.m. on February 26, 2023 will receive one non-participation occurrence. If this is the project's second non-participation occurrence, the project will be fully rescinded without further Board action and will not return to the Unfunded List (Lack of AB 55 Loans). The bond authority associated with rescinded projects will return to the SFP.

Listing of Attachments

Attachment A Authority

Attachment B Unfunded Approvals Receiving Priority Funding Apportionments

Attachment C All Unfunded Approvals as of October 26, 2022

RECOMMENDATIONS

- 1. Approve Apportionments for the projects as shown on Attachment B in the amount of \$109,921,868.67.
- Declare that all applications receiving Apportionments are subject to the new construction grant adjustment pursuant to EC Section 17072.11(b) and are not considered full and final until the Board has made the adjustment.

ATTACHMENT A

AUTHORITY

Section 129 of Assembly Bill 181 states the following:

- (a) For the 2022–23 fiscal year, one billion three hundred million dollars (\$1,300,000,000) is hereby appropriated from the General Fund in the 2021–22 fiscal year to the State Allocation Board for new construction and modernization projects under the Leroy F. Greene School Facilities Act of 1998, pursuant to Chapter 12.5 (commencing with Section 17070.10) of Part 10 of Division 1 of Title 1 of the Education Code.
- (b) The funds appropriated in subdivision (a) and the funds intended to be appropriated in subdivision (c) shall be available for encumbrance or expenditure by the State Allocation Board until December 31, 2025.

Education Code Section 17070.35(a) states, "In addition to all other powers and duties as are granted to the board by this chapter, other statutes, or the California Constitution, the board shall do all of the following:

- (1) Adopt rules and regulations, pursuant to the rulemaking provisions of the Administrative Procedure Act, Chapter 3.5 (commencing with Section 11340) of Part 1 of Division 3 of Title 2 of the Government Code, for the administration of this chapter...
- (2) Establish and publish any procedures and policies in connection with the administration of this chapter as it deems necessary...."

Government Code Section 15503 states:

Whenever the board is required to make allocations or apportionments under this part, it shall prescribe rules and regulations for the administration of, and not inconsistent with, the act making the appropriation of funds to be allocated or apportioned. The board shall require the procedure, forms, and the submission of any information it may deem necessary or appropriate. Unless otherwise provided in the appropriation act, the board may require that applications for allocations or apportionments be submitted to it for approval.

Budget Letter 10-09 requires that if there are insufficient bond proceeds, departments and agencies are responsible for prioritizing the projects that will be funded consistent with the prioritization criteria outlined (including job creation). It also indicates that if bond proceeds are not managed efficiently, additional bonds may not be sold for the program.

School Facility Program (SFP) Regulation Section 1859.2 states:

'For the purpose of these regulations, the terms set forth below shall have the following meanings, subject to the provisions of the Act:

. . .

"Unfunded List" means an information list of unfunded projects, with the exception of the unfunded list defined below as "Unfunded List (Lack of AB 55 Loans)". "Unfunded List (Lack of AB 55 Loans)" means an information list of unfunded projects that was created due to the State's inability to provide interim financing from

the Pooled Money Investment Account (AB 55 loans) to fund school construction projects as declared in the Department of Finance Budget Letter #33 issued on December 18, 2008."

SFP Regulation Section 1859.90.2, "Priority Funding Process" states: The priority funding process allows the Board to distribute available funds to districts or charter schools that request, pursuant to (a) or (b) below, as applicable, an Apportionment or an advance release of funds from a Preliminary Apportionment or Preliminary Charter School Apportionment, during specific 30-calendar day filing periods beginning with July 27, 2011 and continuing with the 2nd Wednesday of January and the 2nd Wednesday of July of 2012. Requests submitted during the filing periods described above are valid until the next filing period begins. The specific 30calendar day filing periods subsequent to 2012 begin with January 9, 2013 and continue with the 2nd Wednesday of May and the 2nd Wednesday of November, each calendar year. Requests submitted during the filing period beginning with January 9, 2013 are valid until June 30, 2013. Requests submitted during a filing period beginning with the 2nd Wednesday of May are valid from July 1 until December 31 of that year. Requests submitted during a filing period beginning with the 2nd Wednesday in November are valid from January 1 until June 30 of the following year. Requests must be physically received by the OPSC by the 30th calendar day of each filing period to be considered valid.

- (a) In order to be considered for an Apportionment, approved advance release of design funds from a Preliminary Charter School Apportionment, or approved advance release of environmental hardship site acquisition funds from a Preliminary Apportionment, the district or charter school must provide a priority funding request in the form of a written statement signed by an authorized representative that includes each of the project Application numbers, and the type of Apportionment request (e.g., Apportionment, separate Apportionment for design or site acquisition), within the 30-calendar day filing period, and shall contain the following: (1) Statement that the request is to convert the unfunded approval to an Apportionment or to receive an approved advance release of funds; and
- (2) Acknowledgement that a valid, original signature Form SAB 50-05 must be submitted and physically received by the OPSC within 90 calendar days of Apportionment or approved advance release of funds request, except for a Career Technical Education Facilities Project in (a)(5), and that failure to do so will result in the rescission of the Apportionment or approved advance release of funds request without further Board action: and
- (3) Acknowledgement that a Grant Agreement must be submitted pursuant to Section 1859.90.4 and physically received by the OPSC prior to, or concurrently with, the Form SAB 50-05 referenced in (a)(2); and
- (4) Acknowledgement that, if the district submits the Form SAB 50-05 on or after July 1, 2013 and is required to submit an LCP third party report, pursuant to Section 1859.97(b), the report will be submitted to the OPSC and the DIR at least 60 days prior to submitting the Form SAB 50-05; and
- (5) For those receiving an Apportionment, acknowledgement that by participating in the priority funding process, the district or charter school is waiving its right to the 18 month timeline for fund release submittal described in Section 1859.90.
- (6) For a Career Technical Education Facilities Project that was granted an unfunded approval without the required CDE plan approval and/or required DSA-approved plans

and specifications, the applicant's request must include: (A) Acknowledgement that the applicant must submit the required approval(s) to the OPSC within 12 months from the date of the Apportionment. If the required submittal(s) is not received within 12 months, the Apportionment shall be rescinded without further Board action pursuant to Section 1859.197(c)(1); and

(B) Acknowledgement that a valid, original signature Form SAB 50-05 must be submitted and physically

received by the OPSC within 90 calendar days of the submittal described in (6)(A) and that failure to do so will result in the rescission of the Apportionment without further Board action; and (C) Acknowledgement that a Grant Agreement must be submitted pursuant to Section 1859.90.4 and physically received by the OPSC prior to, or concurrently with, the Form SAB 50-05 referenced in (a)(6)(B).

- (b) In order to be considered for an approved advance release of site acquisition funds from a Preliminary Charter School Apportionment, the district or charter school must provide a priority funding request in the form of a written statement signed by an authorized representative within the 30-calendar day filing period, and shall contain all of the following: (1) Statement that the request is to convert the advance release of funds to an approved advance release of funds request; and,
- (2) Acknowledgement that a valid, original signature Form SAB 50-05 must be submitted and physically received by the OPSC within 180 calendar days of the approved advance release of funds request and that failure to do so will result in the rescission of the approved advance release of funds request without further Board action; and
- (3) Acknowledgement that a Grant Agreement must be submitted pursuant to Section 1859.90.4 and physically received by the OPSC prior to, or concurrently with, the Form SAB 50-05 referenced in (b)(2); and
- (4) Acknowledgement that it must provide evidence that it has entered into the Charter School Agreements within 90 calendar days of approval of the advance release of funds request and that failure to do so will result in the rescission of the approval without further Board action.
- (c) If a district or charter school receives an Apportionment or approved advance release of funds request through the priority funding process, the OPSC must receive a valid, original signature copy of the Form SAB 50-05 within the specified time period, pursuant to (a)(2), (a)(6) or (b)(2), as applicable, and a Grant Agreement, pursuant to (a)(3), (a)(6)(C), or (b)(3), as applicable. Upon submittal of the original signature copy of the Form SAB 50-05, if OPSC determines that the Form SAB 50-05 is not valid, the district will have ten business days to amend the Form SAB 50-05 in order to make the Form SAB 50-05 valid. If the OPSC does not receive a valid, original signature copy of the Form SAB 50-05 within the time period: (1) The priority funding Apportionment or approved advance release of funds request shall be rescinded without further Board action, and
- (2) If the Application is not subject to rescission pursuant to Section 1859.90.3(c) as defined in Section 1859.90.3(d), the Application shall return to the Unfunded List (Lack of AB 55 Loans) with a new unfunded approval date that is 90 calendar days from the date of Apportionment or approval of the advance release of funds request.
- (d) In the event that the amount of requests received during a specific 30-calendar day filing period exceeds the funds available, the Board shall apportion based on the

unfunded approval date and the Application received date up to the available cash from each bond source. Projects that have requested to participate in the priority funding process for which an Apportionment cannot be provided shall retain their date order position on the Unfunded List (Lack of AB 55 Loans). Requests not converted to Apportionments will not be returned to the district or kept by the OPSC.

- (e) In the event that unexpected cash proceeds from sources other than bond funds become available for use for priority funding Apportionments, at a public meeting the Board may waive the 30-calendar day filing provision specified in this section for impacted school districts to provide funds more rapidly.
- (1) OPSC shall identify and invite impacted school districts to submit a priority funding request that meets all other criteria in (a) above.
- (2) Requests submitted under this provision shall be valid from the date the priority funding request is submitted until the end of the regularly scheduled filing round specified above.
- (3) Requests submitted under this provision must comply with all other requirements of the priority funding process in this Section and Section 1859.90.3.
- (4) District's may decline to submit a request outside the normal 30-day filing period without consequence. If the option to submit a request is declined, the requirements to participate in the standard 30-day filing periods specified in (a) above remain in effect.
- (5) Unexpected proceeds from sources other than bond funds include, but are not limited to, the \$250 million in General Fund monies provided to the 2016 School Facilities Account as a result of the 2021-2022 Budget Act.
- (f) For purposes of this section "rescinded" or "rescission" shall mean that the Apportionment or approved advance release of funds request returns to unfunded approval status with a new unfunded approval date, except for (a)(5)(A). The new unfunded approval date will be 90 calendar days from the Apportionment date. The district or charter school will not be required to re-submit the Application and no further Application review will be required.

SFP Regulation Section 1859.90.3, "Participation in the Priority Funding Process" states:

This section applies to Applications for funding for new construction, modernization, Overcrowding Relief Grant, Career Technical Education Facilities Program, Facility Hardship pursuant to Section 1859.82 and rehabilitation pursuant to Section 1859.83(e), and Charter School Facilities Program, excluding advance release of design and/or site acquisition funds from a Preliminary Charter School Apportionment.

- (a) For each Application on the Unfunded List (Lack of AB 55 Loans) for new construction, modernization, Facility Hardship pursuant to Section 1859.82 or rehabilitation pursuant to Section 1859.83(e), the occurrences of (1) or (2) below shall be limited after the effective date of this regulation section [March 25, 2013]. For each Application on the Unfunded List (Lack of AB 55 Loans) for Overcrowding Relief Grant, Career Technical Education Facilities Program, and Charter School Facilities Program, excluding advance release of design and/or site acquisition funds from a Preliminary Charter School Apportionment, the occurrences of (1) or (2) below shall be limited after the effective date of this regulation section [October 1, 2014]:
- (1) The district abstains from participating in a priority funding 30-calendar day filing period described in Section 1859.90.2 for the Application on the Unfunded List (Lack of AB 55 Loans).

- (2) The Application receives a priority funding Apportionment pursuant to Section 1859.90.2(a), and the district fails to meet the fund release requirements pursuant to Section 1859.90.2(c).
- (b) The first occurrence of (a)(1) or (a)(2) shall result in the following, as applicable:
- (1) If (a)(1) occurs, the Application shall retain its place on the Unfunded List (Lack of AB 55 Loans).
- (2) If (a)(2) occurs, the priority funding Apportionment shall be rescinded and the Application shall be returned to the Unfunded List (Lack of AB 55 Loans) pursuant to Section 1859.90.2(c)(2).
- (c) If subsection (b) has occurred, a subsequent occurrence of either (a)(1) or (a)(2) shall result in the rescission of the Application's Apportionment and/or unfunded approval, as applicable, and the removal of the Application from the Unfunded List (Lack of AB 55 Loans) without further Board action. The Application shall be returned to the applicant.
- (d) For purposes of subsection (c), "rescinded" or "rescission" of an unfunded approval shall mean that the bond authority associated with the Apportionment or unfunded approval, as applicable, returns to the appropriate School Facility Program bond authority source for reallocation. If applicable, the pupils housed in the project will be added back to the district's baseline eligibility pursuant to Sections 1859.51(d) for new construction or 1859.61(d) for modernization.

SFP Regulation Section 1859.129(b)(2) states:

Has 18 months from the date the DSA and CDE approved plans were submitted to the OPSC to submit a completed Form SAB 50-05 or the apportionment will be rescinded without further Board action. If the district is requesting an Apportionment pursuant to Section 1859.90.1 or 1859.90.2, the Board will require that this time limit be reduced to no more than 90 days from the date of the apportionment.

SFP Regulation Section 1859.197 (b)(2) states:

Has 18 months from the date the CDE plan approval and DSA-approved plans and specifications, as needed, are submitted to the OPSC to submit a completed Form SAB 50-05 or the Apportionment shall be rescinded without further Board action. If the district is requesting an Apportionment pursuant to Section 1859.90.1 or 1859.90.2, the Board will require that this time limit be reduced to no more than 90 days from the date of the Apportionment.

Attachment B Unfunded Approvals Receiving Priority Funding Apportionments

SCHOOL FACILITY PROGRAM State Allocation Board Meeting, November 28, 2022

County	School District	Application Number	Program	Approval	Received Date	SAB Unfunded Approval	Financial Hardship Apportionment	Loan	State Share	Total Apportionment	Cumulative Amount	Prop. 1A	Prop. 47	Prop. 55	Prop. 1D	Prop. 51	General Fund	Submitted Expedited Certification Letter For November 2022	Grant Agreement Received as of 10/26/2022
LOS ANGELES	LOS ANGELES UNIFIED	51/64733-20-001	Facility Hardship - Seismic	G	10/29/2021	10/26/2022	0.00	0.00	6,568,334.00	6,568,334.00	6,568,334.00	0.00	0.00	0.00	0.00	0.00	6,568,334.00	Yes	No
SANTA CLARA	SUNNYVALE ELEMENTARY	58/69690-00-001	Rehabilitation - Seismic	G	5/5/2022	10/26/2022	0.00	0.00	416,807.00	416,807.00	6,985,141.00	0.00	0.00	0.00	0.00	0.00	416,807.00	Yes	No
SANTA CLARA	SUNNYVALE ELEMENTARY	58/69690-00-002	Rehabilitation - Seismic	G	5/5/2022	10/26/2022	0.00	0.00	483,599.00	483,599.00	7,468,740.00	0.00	0.00	0.00	0.00	0.00	483,599.00	Yes	No
SACRAMENTO	TWIN RIVERS UNIFIED	58/76505-00-003	Rehabilitation	G	5/19/2022	10/26/2022	0.00	0.00	1,437,919.00	1,437,919.00	8,906,659.00	0.00	0.00	0.00	0.00	0.00	1,437,919.00	Yes	No
MENDOCINO	ANDERSON VALLEY UNIFIED	58/65540-00-001	Rehabilitation	G	6/20/2022	10/26/2022	0.00	0.00	59,777.00	59,777.00	8,966,436.00	0.00	0.00	0.00	0.00	0.00	59,777.00	Yes	No
KINGS	CENTRAL UNION ELEMENTARY	57/63883-00-002	Modernization	D	8/22/2018	9/21/2022	106,781.00	0.00	426,996.00	533,777.00	9,500,213.00	0.00	0.00	0.00	0.00	0.00	533,777.00	Yes	No
RIVERSIDE	BANNING UNIFIED	57/66985-00-006	Modernization	G	12/24/2018	9/21/2022	2,298,541.67	0.00	5,685,610.00	7,984,151.67	17,484,364.67	0.00	0.00	0.00	0.00	0.00	7,984,151.67	Yes	No
LOS ANGELES	SOUTH PASADENA UNIFIED	57/65029-00-006	Modernization	G	1/18/2019	10/26/2022	0.00	0.00	3,551,834.00	3,551,834.00	21,036,198.67	0.00	0.00	0.00	0.00	0.00	3,551,834.00	Yes	No
ALAMEDA	LIVERMORE VALLEY JOINT UNIFIED	57/61200-00-025	Modernization	G	2/4/2019	10/26/2022	0.00	0.00	1,126,588.00	1,126,588.00	22,162,786.67	0.00	0.00	0.00	0.00	0.00	1,126,588.00	Yes	No
ALAMEDA	BERKELEY UNIFIED	57/61143-00-023	Modernization	G	2/11/2019	10/26/2022	0.00	0.00	1,574,653.00	1,574,653.00	23,737,439.67	0.00	0.00	0.00	0.00	0.00	1,574,653.00	Yes	No
KERN	BAKERSFIELD CITY ELEMENTARY	57/63321-00-017	Modernization	G	2/11/2019	10/26/2022	0.00	0.00	5,441,093.00	5,441,093.00	29,178,532.67	0.00	0.00	0.00	0.00	0.00	5,441,093.00	Yes	No
LOS ANGELES	LOS ANGELES UNIFIED	57/64733-00-714	Modernization	G	2/11/2019	10/26/2022	0.00	0.00	3,960,422.00	3,960,422.00	33,138,954.67	0.00	0.00	0.00	0.00	0.00	3,960,422.00	Yes	No
TEHAMA	CORNING UNION HIGH	57/71506-00-002	Modernization	G	2/11/2019	10/26/2022	0.00	0.00	2,053,345.00	2,053,345.00	35,192,299.67	0.00	0.00	0.00	0.00	0.00	2,053,345.00	Yes	No
YOLO	DAVIS JOINT UNIFIED	57/72678-00-016	Modernization	G	2/11/2019	10/26/2022	0.00	0.00	670,380.00	670,380.00	35,862,679.67	0.00	0.00	0.00	0.00	0.00	670,380.00	Yes	No
MONTEREY	MONTEREY PENINSULA UNIFIED	57/66092-00-029	Modernization	G	2/12/2019	10/26/2022	0.00	0.00	1,351,333.00	1,351,333.00	37,214,012.67	0.00	0.00	0.00	0.00	0.00	1,351,333.00	Yes	No
ALAMEDA	FREMONT UNIFIED	57/61176-00-052	Modernization	G	2/13/2019	10/26/2022	0.00	0.00	600,638.00	600,638.00	37,814,650.67	0.00	0.00	0.00	0.00	0.00	600,638.00	Yes	No
FRESNO	FRESNO UNIFIED	57/62166-00-142	Modernization	G	2/14/2019	10/26/2022	0.00	0.00	1,087,107.00	1,087,107.00	38,901,757.67	0.00	0.00	0.00	0.00	0.00	1,087,107.00	Yes	No
FRESNO	FRESNO UNIFIED	57/62166-00-143	Modernization	G	2/14/2019	10/26/2022	0.00	0.00	829,136.00	829,136.00	39,730,893.67	0.00	0.00	0.00	0.00	0.00	829,136.00	Yes	No
MONTEREY	MONTEREY PENINSULA UNIFIED	57/66092-00-030	Modernization	G	2/14/2019	10/26/2022	0.00	0.00	124,964.00	124,964.00	39,855,857.67	0.00	0.00	0.00	0.00	0.00	124,964.00	Yes	No
MONTEREY	MONTEREY PENINSULA UNIFIED	57/66092-00-031	Modernization	G	2/14/2019	10/26/2022	0.00	0.00	1,014,894.00	1,014,894.00	40,870,751.67	0.00	0.00	0.00	0.00	0.00	1,014,894.00	Yes	No
SAN MATEO	REDWOOD CITY ELEMENTARY	57/69005-00-006	Modernization	G	2/14/2019	10/26/2022	0.00	0.00	877,303.00	877,303.00	41,748,054.67	0.00	0.00	0.00	0.00	0.00	877,303.00	Yes	No
SANTA CLARA	EAST SIDE UNION HIGH	57/69427-00-038	Modernization	G	2/14/2019	10/26/2022	0.00	0.00	1,257,080.00	1,257,080.00	43,005,134.67	0.00	0.00	0.00	0.00	0.00	1,257,080.00	Yes	No
NAPA	NAPA VALLEY UNIFIED	57/66266-00-032	Modernization	G	2/15/2019	10/26/2022	0.00	0.00	728,443.00	728,443.00	43,733,577.67	0.00	0.00	0.00	0.00	0.00	728,443.00	Yes	No
LOS ANGELES	CENTINELA VALLEY UNION HIGH	57/64352-00-008	Modernization	G	2/19/2019	10/26/2022	0.00	0.00	1,079,084.00	1,079,084.00		0.00	0.00		0.00	0.00	1,079,084.00	Yes	No
LOS ANGELES	LOS ANGELES UNIFIED	57/64733-15-012	Modernization	G	2/19/2019	10/26/2022	0.00	0.00	1,102,987.00	1,102,987.00		0.00	0.00	0.00	0.00	0.00	1,102,987.00	Yes	No
LOS ANGELES	LOS ANGELES UNIFIED	57/64733-18-004	Modernization	G	2/19/2019	10/26/2022	0.00	0.00	7,208,017.00	7,208,017.00	53,123,665.67	0.00	0.00	0.00	0.00	0.00	7,208,017.00	Yes	No
RIVERSIDE	MORENO VALLEY UNIFIED	57/67124-00-011	Modernization	G	2/19/2019	10/26/2022	0.00	0.00	7,740,573.00	7,740,573.00	60,864,238.67	0.00	0.00	0.00	0.00	0.00	7,740,573.00	Yes	No
SAN LUIS OBISPO	ATASCADERO UNIFIED	57/68700-00-009	Modernization	G	2/19/2019	10/26/2022	0.00	0.00	730,513.00	730,513.00	61,594,751.67	0.00	0.00	0.00	0.00	0.00	730,513.00	Yes	No
ALAMEDA	DUBLIN UNIFIED	57/75093-00-016	Modernization	G	2/19/2019	10/26/2022	0.00	0.00	819,289.00	819,289.00		0.00	0.00		0.00	0.00	819,289.00	Yes	No
FRESNO	WEST PARK ELEMENTARY	57/62539-00-001	Modernization	G	2/20/2019	10/26/2022	1,752,996.00	0.00	2,636,986.00	4,389,982.00	66,804,022.67	0.00	0.00	0.00	0.00	0.00	4,389,982.00	Yes	No
ORANGE	FOUNTAIN VALLEY ELEMENTARY	57/66498-00-014	Modernization	G	2/20/2019	10/26/2022	0.00	0.00	410,420.00	410,420.00		0.00	0.00	0.00	0.00	0.00	410,420.00	Yes	No
ORANGE	FOUNTAIN VALLEY ELEMENTARY	57/66498-00-015	Modernization	G	2/20/2019	10/26/2022	0.00	0.00	324,101.00	324,101.00		0.00	0.00	0.00	0.00	0.00	324,101.00	Yes	No
ORANGE	OCEAN VIEW ELEMENTARY	57/66613-00-024	Modernization	G	2/20/2019	10/26/2022	0.00	0.00	202,694.00	202,694.00		0.00	0.00	0.00	0.00	0.00	202,694.00	Yes	No
SANTA BARBARA	MONTECITO UNION ELEMENTARY	57/69252-00-001	Modernization	G	2/20/2019	10/26/2022	0.00	0.00	4,191,853.00	4,191,853.00	71,933,090.67	0.00	0.00	0.00	0.00	0.00	4,191,853.00	Yes	No
LOS ANGELES	ROSEMEAD ELEMENTARY	57/64931-00-013	Modernization	G	2/21/2019	10/26/2022	0.00	0.00	2,311,898.00	2,311,898.00	74,244,988.67	0.00	0.00	0.00	0.00	0.00	2,311,898.00	Yes	No
LOS ANGELES	ROSEMEAD ELEMENTARY	57/64931-00-014	Modernization	G	2/21/2019	10/26/2022	0.00	0.00	1,432,290.00	1,432,290.00		0.00	0.00	0.00	0.00	0.00	1,432,290.00	Yes	No
ALAMEDA	CASTRO VALLEY UNIFIED	57/61150-00-027	Modernization	G	2/22/2019	10/26/2022	0.00	0.00	6,397,149.00	6,397,149.00		0.00	0.00		0.00	0.00	6,397,149.00	Yes	No
ORANGE	GARDEN GROVE UNIFIED	57/66522-00-093	Modernization	G	2/25/2019	10/26/2022	0.00	0.00	1,027,128.00	1,027,128.00		0.00	0.00	0.00	0.00	0.00	1,027,128.00	Yes	No
PLACER	ROSEVILLE JOINT UNION HIGH	57/66928-00-005	Modernization	G	2/25/2019	10/26/2022	0.00	0.00	10,374,329.00	10,374,329.00		0.00	0.00	0.00	0.00	0.00	10,374,329.00	Yes	No
SAN DIEGO	CHULA VISTA ELEMENTARY	57/68023-00-018	Modernization	G	2/26/2019	10/26/2022	0.00	0.00	1,959,220.00	1,959,220.00		0.00	0.00	0.00	0.00	0.00	1,959,220.00	Yes	No
SAN DIEGO	CHULA VISTA ELEMENTARY	57/68023-00-019	Modernization	G	2/26/2019	10/26/2022	0.00	0.00	1,074,283.00	1,074,283.00		0.00	0.00	0.00	0.00	0.00	1,074,283.00	Yes	No
CONTRA COSTA	SAN RAMON VALLEY UNIFIED	57/61804-00-042	Modernization	G	2/27/2019	10/26/2022	0.00	0.00	1,755,117.00	1,755,117.00	98,264,504.67	0.00	0.00	0.00	0.00	0.00	1,755,117.00	Yes	No
ORANGE	NEWPORT-MESA UNIFIED	57/66597-00-046	Modernization	G	2/27/2019	10/26/2022	0.00	0.00	607,638.00	607,638.00	98,872,142.67	0.00	0.00	0.00	0.00	0.00	607,638.00	Yes	No
RIVERSIDE	RIVERSIDE UNIFIED	57/67215-00-036	Modernization	G	2/27/2019	10/26/2022	0.00	0.00	2,218,515.00	2,218,515.00		0.00	0.00	0.00	0.00	0.00	2,218,515.00	Yes	No
KINGS	REEF-SUNSET UNIFIED	57/73932-00-010	Modernization	G	2/27/2019	10/26/2022	0.00	0.00	2,018,061.00	2,018,061.00		0.00	0.00	0.00	0.00	0.00	2,018,061.00	Yes	No
ALAMEDA	CASTRO VALLEY UNIFIED	57/61150-00-028	Modernization	G	2/28/2019	10/26/2022	0.00	0.00	240,518.00	240,518.00		0.00	0.00	0.00	0.00	0.00	240,518.00	Yes	No
CONTRA COSTA	SAN RAMON VALLEY UNIFIED	57/61804-00-041	Modernization	G	2/28/2019	10/26/2022	0.00	0.00	1,885,633.00	1,885,633.00		0.00	0.00	0.00	0.00	0.00	1,885,633.00	Yes	No
FRESNO	SANGER UNIFIED	57/62414-00-018	Modernization	G	2/28/2019	10/26/2022	0.00	0.00	1,269,282.00	1,269,282.00	106,504,151.67	0.00	0.00	0.00	0.00	0.00	1,269,282.00	Yes	No
LOS ANGELES	MANHATTAN BEACH UNIFIED	57/75333-00-007	Modernization	G	2/28/2019	10/26/2022	0.00	0.00	3,350,593.00	3,350,593.00		0.00	0.00	0.00	0.00	0.00	3,350,593.00	Yes	No
MONTEREY	MONTEREY PENINSULA UNIFIED	57/66092-00-042	Modernization	G	9/7/2022	10/26/2022	0.00	0.00	67,124.00	67,124.00	109,921,868.67	0.00	0.00	0.00	0.00	0.00	67,124.00	Yes	No
						Total	\$4,158,318.67	\$0.00	\$105,763,550.00	\$109,921,868.67		\$0.00	\$0.00	\$0.00	\$0.00	\$0.00	\$109,921,868.67	=	

D = Design grant only S = Site grant only J = Site and Design grant only G = Full funding grant L = Closeout

Proposition 1A Proposition 47 Proposition 55 Proposition 1D Proposition 51 General Fund

SCHOOL FACILITY PROGRAM State Allocation Board Meeting, November 28, 2022

County	School District	Application Number	Program	Approval	Received Date	SAB Unfunded Approval	Financial Hardship Apportionment	Loan	State Share	Total Apportionment	Cumulative Amount	Prop. 1A	Prop. 47	Prop. 55	Prop. 1D	Prop. 51	General Fund	Submitted Expedited Certification Letter For November 2022	Grant Agreement Received as of 10/26/2022
LOS ANGELES	LOS ANGELES UNIFIED	51/64733-20-001	Facility Hardship - Seismic	G	10/29/2021	10/26/2022	0.00	0.00	6,568,334.00	6,568,334.00	6,568,334.00	0.00	0.00	0.00	0.00	0.00	6,568,334.00	Yes	No
SANTA CLARA	SUNNYVALE ELEMENTARY	58/69690-00-001	Rehabilitation - Seismic	G	5/5/2022	10/26/2022	0.00	0.00		416,807.00	6,985,141.00	0.00	0.00	0.00	0.00	0.00	416,807.00 483,599.00	Yes	No
SANTA CLARA SACRAMENTO	SUNNYVALE ELEMENTARY TWIN RIVERS UNIFIED	58/69690-00-002 58/76505-00-003	Rehabilitation - Seismic Rehabilitation	G	5/5/2022 5/19/2022	10/26/2022 10/26/2022	0.00			483,599.00 1.437.919.00	7,468,740.00 8.906.659.00	0.00		0.00	0.00		1.437.919.00	Yes Yes	No No
MENDOCINO	ANDERSON VALLEY UNIFIED	58/65540-00-001	Rehabilitation	G	6/20/2022	10/26/2022	0.00	0.00	59,777.00	59,777.00	8,966,436.00	0.00	0.00	0.00	0.00	0.00	59,777.00	Yes	No
ALAMEDA SACRAMENTO	SAN LORENZO UNIFIED SACRAMENTO CITY UNIFIED	54/61309-00-003 54/67439-00-008	Charter Charter	D	6/5/2017 6/5/2017	12/11/2018 5/2/2019	0.00			1,690,910.80 424,456.00	10,657,346.80 11,081,802.80	0.00	0.00	0.00	1,690,910.80		0.00	N/A N/A	No Yes
LOS ANGELES	LOS ANGELES UNIFIED	54/64733-00-102	Charter	S	6/1/2017	3/23/2020		7.441.670.00		14.883.340.00	25.965.142.80	0.00		0.00		0.00	0.00	N/A	No
SAN DIEGO	POWAY UNIFIED	55/68296-00-008	Career Tech New Construction	G	2/27/2020	7/27/2021	0.00	0.00		310,282.00	26,275,424.80	0.00	0.00	0.00	0.00		0.00	N/A	No
LOS ANGELES SONOMA	LYNWOOD UNIFIED SANTA ROSA HIGH	55/64774-00-001 55/70920-00-004	Career Tech New Construction Career Tech New Construction	G	4/3/2020 4/3/2020	7/27/2021 7/27/2021	0.00		600,000.00 1,243,957.00	600,000.00 1,243,957,00	26,875,424.80 28,119,381.80	0.00		0.00	0.00	600,000.00 1,243,957.00	0.00	N/A N/A	No No
EL DORADO	RESCUE UNION ELEMENTARY	57/61978-00-006	Modernization	G	10/22/2018	3/23/2022	0.00		3,401,723.00	3,401,723.00	31,521,104.80	0.00		0.00		3,401,723.00	0.00	No	No
TULARE	CUTLER-OROSI JOINT UNIFIED	57/71860-00-013	Modernization	G	11/19/2018	6/6/2022	0.00	0.00	3,348,479.00	3,348,479.00	34,869,583.80	0.00	0.00	0.00	0.00	3,348,479.00	0.00	No	No
SOLANO SAN FRANCISCO	BENICIA UNIFIED SAN FRANCISCO UNIFIED	55/70524-00-003 57/68478-63-005	Career Tech New Construction Modernization	G	12/11/2019	6/6/2022 6/22/2022	0.00	0.00	2,783,347.00	2,783,347.00 1 894 178 00	37,652,930.80 39,547,108,80	0.00	0.00	0.00	0.00	2,783,347.00 1.894.178.00	0.00	N/A No	No No
ORANGE	TUSTIN UNIFIED	55/73643-00-004	Career Tech New Construction	Ğ	3/9/2020	6/22/2022	0.00		2,676,042.00	2,676,042.00	42,223,150.80	0.00	0.00	0.00	0.00	2,676,042.00	0.00	N/A	No
ORANGE SANTA CLARA	TUSTIN UNIFIED MORGAN HILL UNIFIED	55/73643-00-004	Career Tech New Construction Charter	G	3/9/2020 3/29/2022	9/21/2022 6/22/2022	0.00	7 254 665 80		323,958.00 14 509 331 60	42,547,108.80 57,056,440,40	0.00	0.00	0.00	145,359.32	178,598.68 14.509.331.60	0.00	N/A N/A	No No
SANTA CLARA	EAST SIDE UNION HIGH	54/69427-00-005	Charter	D	6/5/2017	7/27/2022		1.552.568.80		3.105.137.60	60.161.578.00	0.00		0.00		3.105.137.60	0.00	N/A	Yes
SANTA CLARA	EAST SIDE UNION HIGH	54/69427-00-006	Charter	D	6/5/2017	7/27/2022	0.00	27,429.70		54,859.40	60,216,437.40	0.00	0.00	0.00	0.00	54,859.40	0.00	N/A	Yes
MERCED MERCED	GUSTINE UNIFIED GUSTINE UNIFIED	50/73619-00-007 50/73619-00-008	New Construction New Construction	G	7/26/2018 8/17/2018	7/27/2022 7/27/2022	0.00		1,476,799.00	1,476,799.00 1,776,485.00	61,693,236.40 63.469.721.40	0.00	0.00	0.00	0.00	1,476,799.00	0.00	No No	Yes Yes
MERCED	GUSTINE UNIFIED	50/73619-00-009	New Construction	G	8/17/2018	7/27/2022	0.00	0.00	1,772,324.00	1,772,324.00	65,242,045.40	0.00	0.00	0.00	0.00	1,772,324.00	0.00	No	Yes
GLENN	PLAZA ELEMENTARY	50/62638-00-002	New Construction	G	9/18/2018	8/15/2022	3,323,820.00		3,361,837.00	6,685,657.00	71,927,702.40	0.00		0.00		6,685,657.00	0.00	No	No
ORANGE	LAFAYETTE ELEMENTARY SANTA ANA UNIFIED	57/61713-00-008 57/66670-00-053	Modernization Modernization	G	12/6/2018	8/15/2022 8/15/2022	0.00		555,747.00 3.656.113.00	555,747.00 3.656.113.00	72,483,449.40 76.139.562.40	0.00	0.00	0.00		555,747.00 3,656,113.00	0.00	No No	No Yes
MARIN	KENTFIELD ELEMENTARY	57/65334-00-004	Modernization	Ğ	1/25/2019	8/15/2022	0.00	0.00	1,653,973.00	1,653,973.00	77,793,535.40	0.00	0.00	0.00	0.00	1,653,973.00	0.00	No	Yes
EL DORADO	RESCUE UNION ELEMENTARY	57/61978-00-007	Modernization	G	1/30/2019	8/15/2022	0.00		1,522,341.00	1,522,341.00	79,315,876.40	0.00		0.00		1,522,341.00	0.00	No	No No
KINGS RIVERSIDE	CENTRAL UNION ELEMENTARY BANNING UNIFIED	57/63883-00-002 57/66985-00-006	Modernization Modernization	D G	8/22/2018 12/24/2018	9/21/2022 9/21/2022	106,781.00 2,298,541.67	0.00	426,996.00 5,685,610.00	533,777.00 7,984,151.67	79,849,653.40 87,833,805.07	0.00	0.00	0.00	0.00		533,777.00 7,984,151.67	Yes Yes	No No
KERN	WASCO UNION HIGH	57/63859-00-001	Modernization	G	1/31/2019	9/21/2022	0.00		1,611,039.00	1,611,039.00	89,444,844.07	0.00	0.00	0.00	0.00	1,611,039.00	0.00	No	No
SAN BERNARDINO RIVERSIDE	SAN BERNARDINO CITY UNIFIED PERRIS ELEMENTARY	57/67876-00-109 54/67199-00-001	Modernization Charter	G	2/4/2019 3/7/2022	9/21/2022 9/21/2022	0.00		3,414,190.00 7,473,697.70	3,414,190.00 7,473,697.70	92,859,034.07 100,332,731.77	0.00		0.00	0.00	3,414,190.00	0.00	No N/A	No No
SACRAMENTO	NATOMAS UNIFIED	54/75283-00-001	Charter	G	4/13/2022	9/21/2022	0.00		1,309,299.10	1,309,299.10	101,642,030.87	0.00	1,309,299.10	0.00	0.00		0.00	N/A	Yes
LOS ANGELES	SOUTH PASADENA UNIFIED	57/65029-00-006	Modernization	G	1/18/2019	10/26/2022	0.00	0.00	3,551,834.00	3,551,834.00	105,193,864.87	0.00	0.00	0.00	0.00	0.00	3,551,834.00	Yes	No
ALAMEDA ALAMEDA	LIVERMORE VALLEY JOINT UNIFIED BERKELEY UNIFIED	57/61200-00-025 57/61143-00-023	Modernization Modernization	G G	2/4/2019 2/11/2019	10/26/2022 10/26/2022	0.00	0.00	1,126,588.00	1,126,588.00 1.574.653.00	106,320,452.87 107,895,105.87	0.00	0.00	0.00	0.00		1,126,588.00 1,574,653.00	Yes Yes	No No
KERN	BAKERSFIELD CITY ELEMENTARY	57/63321-00-017	Modernization	G	2/11/2019	10/26/2022	0.00		5,441,093.00	5,441,093.00	113,336,198.87	0.00	0.00	0.00	0.00		5,441,093.00	Yes	No
LOS ANGELES	LOS ANGELES UNIFIED	57/64733-00-714 57/71506-00-002	Modernization	G	2/11/2019	10/26/2022	0.00		3,960,422.00	3,960,422.00	117,296,620.87	0.00	0.00	0.00	0.00		3,960,422.00 2.053.345.00	Yes	No
TEHAMA YOLO	CORNING UNION HIGH DAVIS JOINT UNIFIED	57/72678-00-016	Modernization Modernization	G	2/11/2019	10/26/2022 10/26/2022	0.00		2,053,345.00 670,380.00	2,053,345.00 670.380.00	119,349,965.87 120,020,345.87	0.00			0.00		670 380 00	Yes Yes	No No
MONTEREY	MONTEREY PENINSULA UNIFIED	57/66092-00-029	Modernization	Ğ	2/12/2019	10/26/2022	0.00		1,351,333.00	1,351,333.00	121,371,678.87	0.00	0.00		0.00	0.00	1,351,333.00	Yes	No
ALAMEDA FRESNO	FREMONT UNIFIED FRESNO UNIFIED	57/61176-00-052 57/62166-00-142	Modernization Modernization	G	2/13/2019	10/26/2022	0.00	0.00	1 087 107 00	600,638.00 1 087 107 00	121,972,316.87	0.00	0.00	0.00	0.00	0.00	1 087 107 00	Yes Yes	No No
FRESNO	FRESNO UNIFIED	57/62166-00-142	Modernization	G	2/14/2019	10/26/2022	0.00		829,136.00	829,136.00	123,888,559.87	0.00	0.00	0.00	0.00		829,136.00	Yes	No
MONTEREY	MONTEREY PENINSULA UNIFIED	57/66092-00-030	Modernization	G	2/14/2019	10/26/2022	0.00			124,964.00	124,013,523.87	0.00		0.00	0.00		124,964.00	Yes	No
MONTEREY SAN MATEO	MONTEREY PENINSULA UNIFIED REDWOOD CITY ELEMENTARY	57/66092-00-031 57/69005-00-006	Modernization Modernization	G	2/14/2019 2/14/2019	10/26/2022 10/26/2022	0.00	0.00	1,014,894.00 877.303.00	1,014,894.00 877,303.00	125,028,417.87 125,905,720.87	0.00	0.00	0.00	0.00		1,014,894.00 877,303.00	Yes Yes	No No
SANTA CLARA	EAST SIDE UNION HIGH	57/69427-00-038	Modernization	G	2/14/2019	10/26/2022	0.00	0.00	1,257,080.00	1,257,080.00	127,162,800.87	0.00	0.00	0.00	0.00	0.00	1,257,080.00	Yes	No
NAPA	NAPA VALLEY UNIFIED	57/66266-00-032	Modernization	G	2/15/2019	10/26/2022	0.00	0.00		728,443.00	127,891,243.87	0.00		0.00	0.00	0.00	728,443.00	Yes	No
LOS ANGELES LOS ANGELES	CENTINELA VALLEY UNION HIGH LOS ANGELES UNIFIED	57/64352-00-008 57/64733-15-012	Modernization Modernization	G	2/19/2019 2/19/2019	10/26/2022 10/26/2022	0.00	0.00	1,079,084.00	1,079,084.00 1,102,987.00	128,970,327.87 130.073.314.87	0.00		0.00	0.00		1,079,084.00 1,102,987.00	Yes Yes	No No
LOS ANGELES	LOS ANGELES UNIFIED	57/64733-18-004	Modernization	G	2/19/2019	10/26/2022	0.00		7,208,017.00	7,208,017.00	137,281,331.87	0.00	0.00	0.00	0.00	0.00	7,208,017.00	Yes	No
SAN LUIS OBISPO	MORENO VALLEY UNIFIED ATASCADERO UNIFIED	57/67124-00-011 57/68700-00-009	Modernization Modernization	G	2/19/2019 2/19/2019	10/26/2022 10/26/2022	0.00	0.00		7,740,573.00 730,513.00	145,021,904.87 145,752,417.87	0.00	0.00	0.00	0.00		7,740,573.00 730,513.00	Yes Yes	No No
ALAMEDA	DUBLIN UNIFIED	57/75093-00-016	Modernization	G	2/19/2019	10/26/2022	0.00			819,289.00	146,571,706.87	0.00	0.00	0.00	0.00		819,289.00	Yes	No
FRESNO	WEST PARK ELEMENTARY	57/62539-00-001	Modernization	G	2/20/2019	10/26/2022	1,752,996.00		2,636,986.00	4,389,982.00	150,961,688.87	0.00	0.00	0.00	0.00		4,389,982.00	Yes	No
KERN ORANGE	WASCO UNION HIGH FOLINTAIN VALLEY FLEMENTARY	57/63859-00-002 57/66498-00-014	Modernization Modernization	G	2/20/2019 2/20/2019	10/26/2022	0.00	0.00	5,550,162.00 410.420.00	5,550,162.00 410.420.00	156,511,850.87 156,922,270.87	0.00	0.00	0.00	0.00	5,550,162.00	410.420.00	No Yes	No No
ORANGE	FOUNTAIN VALLEY ELEMENTARY	57/66498-00-015	Modernization	G	2/20/2019	10/26/2022	0.00	0.00		324,101.00	157,246,371.87	0.00	0.00	0.00	0.00	0.00	324,101.00	Yes	No
ORANGE SANTA BARBARA	OCEAN VIEW ELEMENTARY MONTECITO UNION ELEMENTARY	57/66613-00-024 57/69252-00-001	Modernization Modernization	G	2/20/2019 2/20/2019	10/26/2022 10/26/2022	0.00		202,694.00 4.191.853.00	202,694.00 4.191.853.00	157,449,065.87 161,640,918.87	0.00	0.00	0.00	0.00		202,694.00 4,191,853.00	Yes Yes	No No
LOS ANGELES	ROSEMEAD ELEMENTARY	57/64931-00-013	Modernization	G	2/21/2019	10/26/2022	0.00		2,311,898.00	2,311,898.00	163,952,816.87	0.00	0.00	0.00	0.00	0.00	2,311,898.00	Yes	No
LOS ANGELES	ROSEMEAD ELEMENTARY	57/64931-00-014	Modernization	G	2/21/2019	10/26/2022	0.00		1,432,290.00	1,432,290.00	165,385,106.87	0.00	0.00	0.00	0.00		1,432,290.00	Yes	No
ALAMEDA ORANGE	CASTRO VALLEY UNIFIED GARDEN GROVE UNIFIED	57/61150-00-027 57/66522-00-093	Modernization Modernization	G G	2/22/2019 2/25/2019	10/26/2022 10/26/2022	0.00		6,397,149.00 1.027,128.00	6,397,149.00 1,027,128.00	171,782,255.87 172,809,383.87	0.00	0.00	0.00	0.00		6,397,149.00 1.027.128.00	Yes Yes	No No
PLACER	ROSEVILLE JOINT UNION HIGH	57/66928-00-005	Modernization	G	2/25/2019	10/26/2022	0.00	0.00	10,374,329.00	10,374,329.00	183,183,712.87	0.00	0.00	0.00	0.00	0.00	10,374,329.00	Yes	No
SAN BERNARDINO SAN DIEGO	BARSTOW UNIFIED CHULA VISTA ELEMENTARY	57/67611-00-005 57/68023-00-018	Modernization	G	2/25/2019	10/26/2022	0.00		640,320.00 1.959,220.00	640,320.00 1.959,220.00	183,824,032.87	0.00	0.00	0.00	0.00		0.00	No	No
SAN DIEGO SAN DIEGO	CHULA VISTA ELEMENTARY CHULA VISTA ELEMENTARY	57/68023-00-018	Modernization Modernization	G	2/26/2019 2/26/2019	10/26/2022 10/26/2022	0.00	0.00	1,959,220.00	1,959,220.00 1,074,283.00	185,783,252.87 186.857.535.87	0.00	0.00	0.00	0.00	0.00	1,959,220.00	Yes Yes	No No
CONTRA COSTA	SAN RAMON VALLEY UNIFIED	57/61804-00-042	Modernization	G	2/27/2019	10/26/2022	0.00		1,755,117.00	1,755,117.00	188,612,652.87	0.00	0.00	0.00	0.00	0.00	1,755,117.00	Yes	No
ORANGE RIVERSIDE	NEWPORT-MESA UNIFIED RIVERSIDE UNIFIED	57/66597-00-046 57/67215-00-036	Modernization Modernization	G	2/27/2019 2/27/2019	10/26/2022 10/26/2022	0.00	0.00	607,638.00 2.218.515.00	607,638.00 2.218.515.00	189,220,290.87 191.438.805.87	0.00		0.00	0.00		607,638.00 2.218.515.00	Yes Yes	No No
KINGS	REEF-SUNSET UNIFIED	57/73932-00-030	Modernization	G	2/27/2019	10/26/2022	0.00		2,018,061.00	2,018,061.00	193,456,866.87	0.00		0.00	0.00		2,018,061.00	Yes	No
ALAMEDA	CASTRO VALLEY UNIFIED	57/61150-00-028	Modernization	G	2/28/2019	10/26/2022	0.00	0.00		240,518.00	193,697,384.87	0.00	0.00	0.00	0.00	0.00	240,518.00	Yes	No
CONTRA COSTA FRESNO	SAN RAMON VALLEY UNIFIED SANGER UNIFIED	57/61804-00-041 57/62414-00-018	Modernization Modernization	G	2/28/2019 2/28/2019	10/26/2022 10/26/2022	0.00		1,885,633.00 1,269,282.00	1,885,633.00 1,269,282.00	195,583,017.87 196,852,299.87	0.00		0.00	0.00		1,885,633.00 1,269,282.00	Yes Yes	No No
LOS ANGELES	MANHATTAN BEACH UNIFIED	57/75333-00-007	Modernization	G	2/28/2019	10/26/2022	0.00	0.00	3,350,593.00	3,350,593.00	200,202,892.87	0.00	0.00	0.00	0.00	0.00	3,350,593.00	Yes	No
LOS ANGELES	LOS ANGELES UNIFIED LOS ANGELES UNIFIED	54/64733-00-104	Charter Charter	D S	5/2/2022	10/26/2022	0.00	1,976,366.60	1,976,366.60	3,952,733.20 9.880.000.00	204,155,626.07 214.035.626.07	0.00	0.00	0.00	1,976,366.60	1,976,366.60 4.940.000.00	0.00	N/A N/A	No No
LOS ANGELES SHASTA	CASCADE UNION ELEMENTARY	54/64733-00-104 54/69914-00-001	Charter	D	5/2/2022 5/11/2022	10/26/2022 10/26/2022		4,940,000.00		9,880,000.00 813,969.60	214,035,626.07	0.00		0.00	4,940,000.00		0.00	N/A N/A	No No
SHASTA	CASCADE UNION ELEMENTARY	54/69914-00-002	Charter	D	5/11/2022	10/26/2022	0.00	126,625.00	126,625.00	253,250.00	215,102,845.67	0.00	0.00	0.00	0.00	253,250.00	0.00	N/A	No
SACRAMENTO SACRAMENTO	SAN JUAN UNIFIED NATOMAS UNIFIED	54/67447-00-008 54/75283-00-009	Charter Charter	D D	6/1/2022 6/1/2022	10/26/2022 10/26/2022	0.00	159,714.00	159,714.00 1.086,770.50	319,428.00 2.173.541.00	215,422,273.67 217.595.814.67	0.00	0.00 1,086,770.50	0.00	0.00	319,428.00 1.086.770.50	0.00	N/A N/A	No No
SACRAMENTO	NATOMAS UNIFIED NATOMAS UNIFIED	54/75283-00-010	Charter	D	6/1/2022	10/26/2022	0.00	448,150.20	448,150.20	896,300.40	218,492,115.07	0.00	0.00	448,150.20	0.00	448,150.20	0.00	N/A	No
SANTA CLARA	GILROY UNIFIED	54/69484-00-003	Charter	D	6/2/2022	10/26/2022	0.00		186,440.70	372,881.40	218,864,996.47	0.00	0.00	0.00	0.00		0.00	N/A	No
SANTA CLARA ALAMEDA	GILROY UNIFIED OAKLAND UNIFIED	54/69484-00-004 54/61259-00-012	Charter Charter	D D	6/2/2022	10/26/2022 10/26/2022	0.00	88,864.10 1.434.748.20		177,728.20 2.869.496.40	219,042,724.67 221,912,221.07	0.00		1.434.748.20	0.00		0.00	N/A N/A	No No
MENDOCINO	POINT ARENA JOINT UNION HIGH	54/65599-00-001	Charter	D	6/3/2022	10/26/2022	0.00	35,765.50	35,765.50	71,531.00	221,983,752.07	0.00	0.00	0.00	0.00	71,531.00	0.00	N/A	No
SACRAMENTO	SACRAMENTO CITY UNIFIED	54/67439-00-009	Charter	D	6/3/2022	10/26/2022	0.00			1,076,014.20	223,059,766.27	0.00	0.00	0.00	0.00 836 553 50	1,076,014.20	0.00	N/A	No
SAN DIEGO SAN DIEGO	SAN DIEGO UNIFIED SAN DIEGO UNIFIED	54/68338-02-003 54/68338-02-004	Charter Charter	D D	6/3/2022 6/3/2022	10/26/2022 10/26/2022	0.00			836,553.50 715,159.50	223,896,319.77 224,611,479.27	0.00		0.00	715,159.50	0.00	0.00	N/A N/A	No No
MONTEREY	MONTEREY PENINSULA UNIFIED	57/66092-00-042	Modernization	G	9/7/2022	10/26/2022	0.00			67,124.00	224,678,603.27	0.00	0.00	0.00	0.00	0.00	67,124.00	Yes	No
						Total	\$7,482,138.67	\$28,762,454.40	\$188,434,010.20	\$224,678,603.27		\$0.00	\$9,869,767.30	\$1,882,898.40	\$25,187,689.72	\$77,816,379.18	******		

D = Design grant only
S = Site grant only
J = Site and Design grant only
G = Full funding grant
L = Closeout

Λ	DI	<u> </u>	V VI.	ד ח	ΛТ	. ν	
-	_	- 1	 14 I V	<i>,</i>	_	-	

Los Angeles Unified PTN: 64733 - 5571 Applicant:

Application No: 51/64733-20-001 County: Los Angeles **School Name:** SAN PEDRO SENIOR HIGH Filing Basis: San Pedro

HISTORY OF PROJECT FUNDING

	Fund Code	Proposition		Previously Authorized		Authorized This Action	State Apportionment This Action
State Share							
Seismic Mitigation Grant	001-2223	NA			\$	6,568,334.00 \$	6,568,334.00
Seismic Mitigation Grant Applicant Share	951-505	51	\$	6,568,334.00		(6,568,334.00)	
District Contribution				6,568,334.00			
Total			\$_	13,136,668.00	\$_	0.00 \$	6,568,334.00
Funding Sources: Propos	ition 51 Bond	ds/2016-Nov :	GF 2	2022/23			

Proposition 51 Bonds/2016-Nov.; GF 2022/23

APPLICATION DAT	ΓΑ	PROGRAM GRANT DATA						
Type of Project:	High School	Facility Hardship Replacement Other	\$	1,820,400.00				
		Facility Hardship Replacement Toilets	\$	300,570.00				
Number of Classrooms:	3	Off Site	\$	61,602.00				
Addition to Existing Site:	No	Service Site Development	\$	2,943,801.00				
Recommended Acres:	60.8	Small Size Project	\$	84,839.00				
Existing Acres:	22.9	Urban / Security / Impacted Site	\$	905,335.00				
Fac. Hardship Replacement	699.00	Utilities	\$	451,787.00				
Toilet (sq. ft.):		Total State Share (50%)		6,568,334.00				
Fac. Hardship Replacement 7,585.00		Applicant Share (50%)		6,568,334.00				
Other (sq.ft.):		Total Project Cost	\$	13,136,668.00				

STIPULATED TERMS & NEXT STEPS

Pursuant to the Board's action on November 28, 2022, the Applicant is required to submit a complete Fund Release Authorization (Form SAB 50-05) on or before February 26, 2023; otherwise, the apportionment will be rescinded without further Board action and will receive a new Unfunded Approval date of February 26, 2023.

The Form SAB 50-05 must be signed by the designated District Representative and must be received by the Office of Public School Construction prior to 11:59 p.m. on February 26, 2023. The form may be submitted electronically via OPSC Online or via email to OPSCApplicationReviewTeam@dgs.ca.gov. OPSC will continue to accept hard copy versions that are mailed or hand delivered to the Office of Public School Construction at 707 Third Street, 4th Floor, West Sacramento, CA 95605.

The Applicant shall ensure that it is in compliance with all applicable laws, regulations and certifications it made on the program forms.

The Applicant is required to submit a signed Grant Agreement pursuant to School Facility Program Regulation Section 1859.90.4 for the project prior to or concurrent with a request for the release of funds.

The Applicant is responsible for ensuring that the project is compliant with Prevailing Wage Monitoring and/or Labor Compliance Program requirements at the time construction contracts are executed and/or construction commenced.

APPLICANT DATA

Applicant:Sunnyvale ElementaryPTN:69690 - 77Application No:58/69690-00-001County:Santa Clara

School Name: ELLIS ELEMENTARY

		HISTORY OF	PRO	JECT FUNDING				
	Fund Code	Proposition		Previously Authorized		Authorized This Action		State Apportionment This Action
State Share								
Seismic Mitigation Grant	001-2223	NA			\$	416,807.00	\$	416,807.00
Seismic Mitigation Grant	951-505	51	\$	416,807.00		(416,807.00)		
Applicant Share								
District Contribution				416,807.00				
Total			\$	833,614.00	\$	0.00	\$	416,807.00
Funding Sources: Pro	oposition 51	Bonds/2016-No	v.; 🗖	F 2022/23	_		=	
APPLICA	TION DATA] [Р	RO	GRAM GRANT DA	AT	1
Type of Project:	E	lementary Schoo) F	Rehabilitation			\$	416,807.00
			1	Total State Share	(50°	%)		416,807.00
			A	Applicant Share (50%)		416,807.00
Recommended Acres:		12.0	Т	Total Project Cos	t		\$ -	833,614.00
Existing Acres:		10.0					_	
		STIPULATED T	ERM	S & NEXT STEPS	;			

Pursuant to the Board's action on November 28, 2022, the Applicant is required to submit a complete Fund Release Authorization (Form SAB 50-05) on or before February 26, 2023; otherwise, the apportionment will be rescinded without further Board action and will receive a new Unfunded Approval date of February 26, 2023.

The Form SAB 50-05 must be signed by the designated District Representative and must be received by the Office of Public School Construction prior to 11:59 p.m. on February 26, 2023. The form may be submitted electronically via OPSC Online or via email to OPSCApplicationReviewTeam@dgs.ca.gov. OPSC will continue to accept hard copy versions that are mailed or hand delivered to the Office of Public School Construction at 707 Third Street, 4th Floor, West Sacramento, CA 95605.

The Applicant shall ensure that it is in compliance with all applicable laws, regulations and certifications it made on the program forms.

The Applicant is required to submit a signed Grant Agreement pursuant to School Facility Program Regulation Section 1859.90.4 for the project prior to or concurrent with a request for the release of funds.

The Applicant is responsible for ensuring that the project is compliant with Prevailing Wage Monitoring and/or Labor Compliance Program requirements at the time construction contracts are executed and/or construction commenced.

APPLICANT DATA

Applicant:Sunnyvale ElementaryPTN:69690 - 077Application No:58/69690-00-002County:Santa Clara

School Name: ELLIS ELEMENTARY

		HISTORY OF I	PRO	JECT FUNDING				
	Fund Code	Proposition		Previously Authorized		Authorized This Action		State Apportionment This Action
State Share					_		_	
Seismic Mitigation Grant	001-2223	NA			\$	483,599.00	\$	483,599.00
Seismic Mitigation Grant	951-505	51	\$	483,599.00		(483,599.00)		
Applicant Share								
District Contribution				483,599.00				
Total			\$	967,198.00	\$	0.00	\$ _	483,599.00
Funding Sources: Pr	oposition 51	Bonds/2016-Nov	ر.; G ا	F 2022/23				
APPLICA	TION DATA			Р	RO	GRAM GRANT DA	\TA	1
Type of Project:	E	lementary Schoo	F	Rehabilitation			\$	483,599.00
			T	otal State Share	(50°	%)		483,599.00
			A	Applicant Share (50%)		483,599.00
Recommended Acres:		12.0	T	otal Project Cos	t		\$ -	967,198.00
Existing Acres:		10.0					_	
		STIPULATED TI	ERM	S & NEXT STEPS	;			

Pursuant to the Board's action on November 28, 2022, the Applicant is required to submit a complete Fund Release Authorization (Form SAB 50-05) on or before February 26, 2023; otherwise, the apportionment will be rescinded without further Board action and will receive a new Unfunded Approval date of February 26, 2023.

The Form SAB 50-05 must be signed by the designated District Representative and must be received by the Office of Public School Construction prior to 11:59 p.m. on February 26, 2023. The form may be submitted electronically via OPSC Online or via email to OPSCApplicationReviewTeam@dgs.ca.gov. OPSC will continue to accept hard copy versions that are mailed or hand delivered to the Office of Public School Construction at 707 Third Street, 4th Floor, West Sacramento, CA 95605.

The Applicant shall ensure that it is in compliance with all applicable laws, regulations and certifications it made on the program forms.

The Applicant is required to submit a signed Grant Agreement pursuant to School Facility Program Regulation Section 1859.90.4 for the project prior to or concurrent with a request for the release of funds.

The Applicant is responsible for ensuring that the project is compliant with Prevailing Wage Monitoring and/or Labor Compliance Program requirements at the time construction contracts are executed and/or construction commenced.

SAB Meeting: November 28, 2022

APPLICANT DATA

Applicant:Twin Rivers UnifiedPTN:76505 - 174Application No:58/76505-00-003County:Sacramento

School Name: GRANT UNION HIGH

		HISTORY OF	PRO	JECT FUNDING				
	Fund Code	Proposition		Previously Authorized		Authorized This Action		State Apportionment This Action
State Share								
Facility Hardship Grant	001-2223	NA			\$	1,437,919.00	\$	1,437,919.00
Facility Hardship Grant	951-570	51	\$	1,437,919.00		(1,437,919.00)		
Applicant Share								
District Contribution				958,612.67				
Total			\$	2,396,531.67	\$	0.00	\$ _	1,437,919.00
Funding Sources: P	roposition 51	Bonds/2016-No	v.; 🗖	F 2022/23	=			
APPLICA	ATION DATA		1 [Р	RO	GRAM GRANT DA	TΑ	
Type of Project:		High Schoo	ol F	Rehabilitation		\$	5	1,437,919.00
			Т	Total State Share	(60°	%)		1,437,919.00
			A	Applicant Share (4	40%)		958,612.67
Recommended Acres:		52.6	Т	Total Project Cos	t	\$	•	2,396,531.67
Existing Acres:		56.29					_	

Pursuant to the Board's action on November 28, 2022, the Applicant is required to submit a complete Fund Release Authorization (Form SAB 50-05) on or before February 26, 2023; otherwise, the apportionment will be rescinded without further Board action and will receive a new Unfunded Approval date of February 26, 2023.

The Form SAB 50-05 must be signed by the designated District Representative and must be received by the Office of Public School Construction prior to 11:59 p.m. on February 26, 2023. The form may be submitted electronically via OPSC Online or via email to OPSCApplicationReviewTeam@dgs.ca.gov. OPSC will continue to accept hard copy versions that are mailed or hand delivered to the Office of Public School Construction at 707 Third Street, 4th Floor, West Sacramento, CA 95605.

The Applicant shall ensure that it is in compliance with all applicable laws, regulations and certifications it made on the program forms.

The Applicant is required to submit a signed Grant Agreement pursuant to School Facility Program Regulation Section 1859.90.4 for the project prior to or concurrent with a request for the release of funds.

SAB Meeting: November 28, 2022

APPLICANT DATA

Applicant:Anderson Valley UnifiedPTN:65540 - 11Application No:58/65540-00-001County:Mendocino

School Name: ANDERSON VALLEY JUNIOR-SENIOR

		HISTORY OF	PROJI	ECT FUNDING				
								State
	Fund	Proposition		Previously		Authorized	A	pportionment
	Code			Authorized		This Action		This Action
State Share								
Facility Hardship Grant	001-2223	NA			\$	59,777.00	6	59,777.00
Facility Hardship Grant	951-570	51	\$	59,777.00		(59,777.00)		
Applicant Share								
District Contribution				39,851.33				
Total			\$	99,628.33	\$	0.00	;	59,777.00
Funding Sources: P	roposition 51	Bonds/2016-Nov	ı.; GF	2022/23				
APPLICA	ATION DATA			Р	RO	GRAM GRANT DA	ГΑ	
Type of Project:		High Schoo	Re	habilitation		\$;	50,006.00
			Ge	ographic Locat	ion	\$		5,001.00
			Pr	oject Assistanc	е	\$		4,770.00
Recommended Acres:		10.8	To	tal State Share	(60%	%)		59,777.00
Existing Acres:		40.47	Αp	plicant Share (4	10%)		39,851.33
Geographic Location:		10 %	To	tal Project Cost	t	\$		99,628.33

Pursuant to the Board's action on November 28, 2022, the Applicant is required to submit a complete Fund Release Authorization (Form SAB 50-05) on or before February 26, 2023; otherwise, the apportionment will be rescinded without further Board action and will receive a new Unfunded Approval date of February 26, 2023.

The Form SAB 50-05 must be signed by the designated District Representative and must be received by the Office of Public School Construction prior to 11:59 p.m. on February 26, 2023. The form may be submitted electronically via OPSC Online or via email to OPSCApplicationReviewTeam@dgs.ca.gov. OPSC will continue to accept hard copy versions that are mailed or hand delivered to the Office of Public School Construction at 707 Third Street, 4th Floor, West Sacramento, CA 95605.

The Applicant shall ensure that it is in compliance with all applicable laws, regulations and certifications it made on the program forms.

The Applicant is required to submit a signed Grant Agreement pursuant to School Facility Program Regulation Section 1859.90.4 for the project prior to or concurrent with a request for the release of funds.

Applicant:Central Union ElementaryPTN:63883 - 15Application No:57/63883-00-002County:Kings

School Name: Neutra Elementary

HISTORY OF PROJECT FUNDING	HISTORY	OF PROJECT	FUNDING
----------------------------	---------	------------	---------

	Fund Code	Proposition	Previously Authorized	Authorized This Action	State Apportionment This Action
State Share					
Mod Design Grant	001-2223	NA	\$	426,996.00	\$ 426,996.00
Mod Design Grant	951-570	51	\$ 426,996.00	(426,996.00)	
Applicant Share					
District Contribution				177,883.00	
Financial Hardship	951-570	51	284,664.00	(284,664.00)	
Financial Hardship	001-2223	NA	·	106,781.00	106,781.00
Total			\$ 711,660.00 \$	0.00	\$ 533,777.00

Funding Sources: Proposition 51 Bonds/2016-Nov.; GF 2022/23

APPLICATION DATA			PROGRAM GRANT DATA				
Type of Project:	Eleme	ntary School	Separate Design Grant				
Pupils Assigned Under 50 Yrs:	K-6:	475	Total Design (25% of Mod Grant)	\$	711,660.00		
Non	-Severe:	17	Total State Share (60%)	_	426,996.00		
			Applicant Share (40%)		284,664.00		

STIPULATED TERMS & NEXT STEPS

Pursuant to the Board's action on November 28, 2022, the Applicant is required to submit a signed Grant Agreement pursuant to School Facility Program Regulation Section 1859.90.4 for the project prior to 11:59 p.m. on February 26, 2023 in order to trigger the auto-release of funds.

The Grant Agreement must be signed by the designated District Representative and must be received by the Office of Public School Construction prior to 11:59 p.m. on February 26, 2023. The Grant Agreement may be submitted electronically via email to OPSCApplicationReviewTeam@dgs.ca.gov. OPSC will continue to accept hard copy versions that are mailed or hand delivered to the Office of Public School Construction at 707 Third Street, 4th Floor, West Sacramento, CA 95605.

The Applicant shall ensure that it is in compliance with all applicable laws, regulations and certifications it made on the program forms.

The Applicant is responsible for ensuring that the project is compliant with Prevailing Wage Monitoring and/or Labor Compliance Program requirements at the time construction contracts are executed and/or construction commenced.

The financial hardship grant amounts may be adjusted prior to Apportionment pending Phase II findings of the complete financial hardship review.

 Applicant:
 Banning Unified
 PTN:
 66985 - 31

 Application No:
 57/66985-00-006
 County:
 Riverside

School Name: Banning High

HISTORY OF PROJECT FUNDING	HISTORY	OF PROJECT	FUNDING
----------------------------	---------	------------	---------

					State
	Fund	Proposition	Previously	Authorized	Apportionment
	Code		Authorized	This Action	This Action
State Share					
Mod/Add. Grant	001-2223	NA	\$	5,685,610.00	\$ 5,685,610.00
Mod/Add. Grant	951-570	51	\$ 5,685,610.00	(5,685,610.00)	
Applicant Share					
District Contribution			1,491,865.00		
Financial Hardship	001-2223	NA	\$	2,298,541.67	\$ 2,298,541.67
Total			\$ 9,476,016.67 \$	0.00	\$ 7,984,151.67

Funding Sources: Proposition 51 Bonds/2016-Nov.; GF 2022/23

APPLICATION DATA		PROGRAM GRANT DATA			
Type of Project:	High School	Accessibility Fire Grant	\$	161,910.00	
Pupils Assigned Under 50 Yrs:		Base Grant - Under 50Yr	\$	5,397,000.00	
9-12	700	Fire Detection	\$	126,700.00	
		Total State Share (60%)		5,685,610.00	
		Applicant Share (40%)		3,790,406.67	
		Total Project Cost	\$	9,476,016.67	

Recommended Acres: 36.0 Existing Acres: 55.0

STIPULATED TERMS & NEXT STEPS

Pursuant to the Board's action on November 28, 2022, the Applicant is required to submit a complete Fund Release Authorization (Form SAB 50-05) on or before February 26, 2023; otherwise, the apportionment will be rescinded without further Board action and will receive a new Unfunded Approval date of February 26, 2023.

The Form SAB 50-05 must be signed by the designated District Representative and must be received by the Office of Public School Construction prior to 11:59 p.m. on February 26, 2023. The form may be submitted electronically via OPSC Online or via email to OPSCApplicationReviewTeam@dgs.ca.gov. OPSC will continue to accept hard copy versions that are mailed or hand delivered to the Office of Public School Construction at 707 Third Street, 4th Floor, West Sacramento, CA 95605.

The Applicant shall ensure that it is in compliance with all applicable laws, regulations and certifications it made on the program forms.

The Applicant is required to submit a signed Grant Agreement pursuant to School Facility Program Regulation Section 1859.90.4 for the project prior to or concurrent with a request for the release of funds.

Applicant:South Pasadena UnifiedPTN:65029 - 15Application No:57/65029-00-006County:Los Angeles

School Name: South Pasadena Senior High

HISTORY (OF PROJ	ECT F	UNDING
-----------	---------	-------	--------

							State
	Fund	Proposition		Previously	Authorized		Apportionment
	Code			Authorized	This Action		This Action
State Share							
Mod/Add. Grant	001-2223	NA		\$	3,551,834.00	\$	3,551,834.00
Mod/Add. Grant	951-570	51	\$	3,551,834.00	(3,551,834.00)		
Applicant Share							
District Contribution				2,367,889.33			
Total			\$	5,919,723.33 \$	0.00	\$	3,551,834.00
			_=			_	

Funding Sources: Proposition 51 Bonds/2016-Nov.; GF 2022/23

APPLICATION DATA		PROGRAM GRANT DATA			
Type of Project:	High School	2 Stop Elevator	\$	148,757.00	
Pupils Assigned Under 50 Yrs:		Accessibility Fire Grant	\$	82,701.00	
9-12	0	Base Grant - Over 50Yr	\$	2,756,691.00	
Severe:	0	Fire Detection	\$	47,243.00	
		Urban / Security / Impacted Site	\$	516,442.00	
Pupils Assigned Over 50 Yrs:		Total State Share (60%)		3,551,834.00	
9-12	239	Applicant Share (40%)		2,367,889.33	
Severe:	8	Total Project Cost	\$	5,919,723.33	

Recommended Acres: 41.2 Existing Acres: 20.1

STIPULATED TERMS & NEXT STEPS

Pursuant to the Board's action on November 28, 2022, the Applicant is required to submit a complete Fund Release Authorization (Form SAB 50-05) on or before February 26, 2023; otherwise, the apportionment will be rescinded without further Board action and will receive a new Unfunded Approval date of February 26, 2023.

The Form SAB 50-05 must be signed by the designated District Representative and must be received by the Office of Public School Construction prior to 11:59 p.m. on February 26, 2023. The form may be submitted electronically via OPSC Online or via email to OPSCApplicationReviewTeam@dgs.ca.gov. OPSC will continue to accept hard copy versions that are mailed or hand delivered to the Office of Public School Construction at 707 Third Street, 4th Floor, West Sacramento, CA 95605.

The Applicant shall ensure that it is in compliance with all applicable laws, regulations and certifications it made on the program forms.

The Applicant is required to submit a signed Grant Agreement pursuant to School Facility Program Regulation Section 1859.90.4 for the project prior to or concurrent with a request for the release of funds.

Applicant:Livermore Valley Joint UnifiedPTN:61200 - 103Application No:57/61200-00-025County:Alameda

School Name: Junction K-8 (Formerly Junction Ave Middle)

HISTORY OF PROJECT FUNDING

	Fund Code	Proposition		Previously Authorized	Authorized This Action		State Apportionment This Action
State Share							
Mod/Add. Grant	001-2223	NA		\$	1,126,588.00	\$	1,126,588.00
Mod/Add. Grant	951-570	51	\$	1,126,588.00	(1,126,588.00)		
Applicant Share							
District Contribution				751,058.67			
Total			\$	1,877,646.67 \$	0.00	\$	1,126,588.00
Mod/Add. Grant <u>Applicant Share</u> District Contribution			\$ - \$ <u>-</u>	1,126,588.00 751,058.67	(1,126,588.00)	_	

Funding Sources: Proposition 51 Bonds/2016-Nov.; GF 2022/23

APPLICATION D	DATA		PROGRAM GRANT DATA			
Type of Project:	Eleme	ntary School	Accessibility Fire Grant	\$	31,587.00	
Pupils Assigned Under 50 Yrs:	K-6:	0	Base Grant - Over 50Yr	\$	1,052,886.00	
Nor	n-Severe:	5	Small Size Project	\$	42,115.00	
			Total State Share (60%)		1,126,588.00	
Pupils Assigned Over 50 Yrs:	K-6:	105	Applicant Share (40%)		751,058.67	
Nor	n-Severe:	11	Total Project Cost	\$	1,877,646.67	

Recommended Acres: 18.8 Existing Acres: 27.53

STIPULATED TERMS & NEXT STEPS

Pursuant to the Board's action on November 28, 2022, the Applicant is required to submit a complete Fund Release Authorization (Form SAB 50-05) on or before February 26, 2023; otherwise, the apportionment will be rescinded without further Board action and will receive a new Unfunded Approval date of February 26, 2023.

The Form SAB 50-05 must be signed by the designated District Representative and must be received by the Office of Public School Construction prior to 11:59 p.m. on February 26, 2023. The form may be submitted electronically via OPSC Online or via email to OPSCApplicationReviewTeam@dgs.ca.gov. OPSC will continue to accept hard copy versions that are mailed or hand delivered to the Office of Public School Construction at 707 Third Street, 4th Floor, West Sacramento, CA 95605.

The Applicant shall ensure that it is in compliance with all applicable laws, regulations and certifications it made on the program forms.

The Applicant is required to submit a signed Grant Agreement pursuant to School Facility Program Regulation Section 1859.90.4 for the project prior to or concurrent with a request for the release of funds.

Applicant:Berkeley UnifiedPTN:61143 - 56Application No:57/61143-00-023County:Alameda

School Name: Washington Primary

HISTORY OF PROJECT FUNDING

						State
	Fund	Proposition	Previously	Authorized		Apportionment
	Code		Authorized	This Action		This Action
State Share						
Modn/Add. Grant	001-2223	NA	\$	1,574,653.00	\$	1,574,653.00
Mod/Add. Grant	951-570	51	\$ 1,574,653.00	(1,574,653.00)		
Applicant Share						
District Contribution			1,049,768.67			
Total			\$ 2,624,421.67 \$	0.00	\$	1,574,653.00
					_	

Funding Sources: Proposition 51 Bonds/2016-Nov.; GF 2022/23

APPLICATION D)ATA		PROGRAM GRANT DATA			
Type of Project:	pe of Project: Elementary School		Accessibility Fire Grant	\$	33,948.00	
Pupils Assigned Under 50 Yrs:	K-6:	1	Base Grant - Over 50Yr	\$	1,131,601.00	
Non	n-Severe:	30	Fire Detection	\$	27,418.00	
	Severe:	1	Prevailing Wage Monitoring	\$	2,358.00	
			Small Size Project	\$	45,264.00	
Pupils Assigned Over 50 Yrs:	K-6:	61	Urban / Security / Impacted Site	\$	334,064.00	
Non	-Severe:	17	Total State Share (60%)		1,574,653.00	
			Applicant Share (40%)		1,049,768.67	
			Total Project Cost	\$	2,624,421.67	

Recommended Acres: 10.1 Existing Acres: 2.0

STIPULATED TERMS & NEXT STEPS

Pursuant to the Board's action on November 28, 2022, the Applicant is required to submit a complete Fund Release Authorization (Form SAB 50-05) on or before February 26, 2023; otherwise, the apportionment will be rescinded without further Board action and will receive a new Unfunded Approval date of February 26, 2023.

The Form SAB 50-05 must be signed by the designated District Representative and must be received by the Office of Public School Construction prior to 11:59 p.m. on February 26, 2023. The form may be submitted electronically via OPSC Online or via email to OPSCApplicationReviewTeam@dgs.ca.gov. OPSC will continue to accept hard copy versions that are mailed or hand delivered to the Office of Public School Construction at 707 Third Street, 4th Floor, West Sacramento, CA 95605.

The Applicant shall ensure that it is in compliance with all applicable laws, regulations and certifications it made on the program forms.

The Applicant is required to submit a signed Grant Agreement pursuant to School Facility Program Regulation Section 1859.90.4 for the project prior to or concurrent with a request for the release of funds.

Kern

County:

Application No:

APPLICANT DATA

Applicant: Bakersfield City Elementary PTN: 63321 - 186

School Name: Voorhies Elementary

HISTORY	OF	PRO.	JECT	FUNDING	ì

					State
	Fund	Proposition	Previously	Authorized	Apportionment
	Code		Authorized	This Action	This Action
State Share					
Mod/Add. Grant	001-2223	NA	\$	5,441,093.00	\$ 5,441,093.00
Mod/Add. Grant	951-570	51	\$ 5,441,093.00	(5,441,093.00)	
Applicant Share					
District Contribution			3,627,395.33		
Total			\$ 9,068,488.33 \$	0.00	\$ 5,441,093.00

Proposition 51 Bonds/2016-Nov.; GF 2022/23 **Funding Sources:**

57/63321-00-017

APPLICATION D	ATA		PROGRAM GRANT DATA			
Type of Project:	Elementary School		Accessibility Fire Grant	\$	154,593.00	
Pupils Assigned Under 50 Yrs:	K-6:	266	Base Grant - Over 50Yr	\$	5,153,086.00	
Non	-Severe:	1	Fire Detection	\$	133,414.00	
	Severe:	5	Total State Share (60%)		5,441,093.00	
			Applicant Share (40%)		3,627,395.33	
Pupils Assigned Over 50 Yrs:	K-6:	416	Total Project Cost	\$	9,068,488.33	

Non-Severe: 5

> Severe: 11

14.3 **Recommended Acres:** 10.73 **Existing Acres:**

STIPULATED TERMS & NEXT STEPS

Pursuant to the Board's action on November 28, 2022, the Applicant is required to submit a complete Fund Release Authorization (Form SAB 50-05) on or before February 26, 2023; otherwise, the apportionment will be rescinded without further Board action and will receive a new Unfunded Approval date of February 26, 2023.

The Form SAB 50-05 must be signed by the designated District Representative and must be received by the Office of Public School Construction prior to 11:59 p.m. on February 26, 2023. The form may be submitted electronically via OPSC Online or via email to OPSCApplicationReviewTeam@dgs.ca.gov. OPSC will continue to accept hard copy versions that are mailed or hand delivered to the Office of Public School Construction at 707 Third Street, 4th Floor, West Sacramento, CA 95605.

The Applicant shall ensure that it is in compliance with all applicable laws, regulations and certifications it made on the program forms.

The Applicant is required to submit a signed Grant Agreement pursuant to School Facility Program Regulation Section 1859.90.4 for the project prior to or concurrent with a request for the release of funds.

APPLICANT DATA

Applicant: Los Angeles Unified PTN: 64733 - 5320 57/64733-00-714 Los Angeles **Application No:** County:

School Name: Northridge Junior High

HISTORY OF PROJECT FUNDING	HISTORY	OF I	PROJECT	FUNDING
----------------------------	---------	------	---------	---------

							State
	Fund	Proposition		Previously	Authorized		Apportionment
	Code			Authorized	This Action		This Action
State Share							
Mod/Add. Grant	001-2223	NA		\$	3,960,422.00	\$	3,960,422.00
Mod/Add. Grant	951-570	51	\$	3,960,422.00	(3,960,422.00)		
Applicant Share							
District Contribution				2,640,281.33			
Total			\$	6,600,703.33 \$	0.00	\$	3,960,422.00
Frankling Correspon	Dramasitian E4 D	anda/204C Nav	~=	2000/02		=	-

Funding Sources: Proposition 51 Bonds/2016-Nov.; GF 2022/23

APPLICATION DAT	ΓΑ		PROGRAM (GRANT DATA	
Type of Project:	N	/liddle School	Accessibility Fire Grant	\$	115,352.00
Pupils Assigned Under 50 Yrs:			Base Grant - Over 50Yr	\$	3,845,070.00
	7-8:	0	Total State Share (60%)		3,960,422.00
			Applicant Share (40%)		2,640,281.33
Pupils Assigned Over 50 Yrs:			Total Project Cost	\$	6,600,703.33

470 7-8:

Recommended Acres: 16.6 27.12 **Existing Acres:**

STIPULATED TERMS & NEXT STEPS

Pursuant to the Board's action on November 28, 2022, the Applicant is required to submit a complete Fund Release Authorization (Form SAB 50-05) on or before February 26, 2023; otherwise, the apportionment will be rescinded without further Board action and will receive a new Unfunded Approval date of February 26, 2023.

The Form SAB 50-05 must be signed by the designated District Representative and must be received by the Office of Public School Construction prior to 11:59 p.m. on February 26, 2023. The form may be submitted electronically via OPSC Online or via email to OPSCApplicationReviewTeam@dgs.ca.gov. OPSC will continue to accept hard copy versions that are mailed or hand delivered to the Office of Public School Construction at 707 Third Street, 4th Floor, West Sacramento, CA 95605.

The Applicant shall ensure that it is in compliance with all applicable laws, regulations and certifications it made on the program forms.

The Applicant is required to submit a signed Grant Agreement pursuant to School Facility Program Regulation Section 1859.90.4 for the project prior to or concurrent with a request for the release of funds.

 Applicant:
 Corning Union High
 PTN:
 71506 - 16

 Application No:
 57/71506-00-002
 County:
 Tehama

School Name: Corning High

HISTORY OF PROJECT FUNDING	j
----------------------------	---

						State
	Fund	Proposition		Previously	Authorized	Apportionment
	Code			Authorized	This Action	This Action
State Share						
Mod/Add. Grant	001-2223	NA		\$	2,053,345.00	\$ 2,053,345.00
Mod/Add. Grant	951-570	51	\$	2,053,345.00	(2,053,345.00)	
Applicant Share						
District Contribution				1,368,896.67		
Total			\$	3,422,241.67 \$	0.00	\$ 2,053,345.00
			_=			

Funding Sources: Proposition 51 Bonds/2016-Nov.; GF 2022/23

APPLICATION D	ATA		PROGRAM (GRANT DATA	
Type of Project:		High School	Accessibility Fire Grant	\$	56,544.00
Pupils Assigned Under 50 Yrs:			Base Grant - Over 50Yr	\$	1,884,784.00
	9-12	0	Fire Detection	\$	31,856.00
			Project Assistance	\$	4,770.00
Pupils Assigned Over 50 Yrs:			Small Size Project	\$	75,391.00
	9-12	176	Total State Share (60%)		2,053,345.00
			Applicant Share (40%)		1,368,896.67
			Total Project Cost	\$	3,422,241.67
Recommended Acres		32.7			

Recommended Acres: 32.7
Existing Acres: 36.7

STIPULATED TERMS & NEXT STEPS

Pursuant to the Board's action on November 28, 2022, the Applicant is required to submit a complete Fund Release Authorization (Form SAB 50-05) on or before February 26, 2023; otherwise, the apportionment will be rescinded without further Board action and will receive a new Unfunded Approval date of February 26, 2023.

The Form SAB 50-05 must be signed by the designated District Representative and must be received by the Office of Public School Construction prior to 11:59 p.m. on February 26, 2023. The form may be submitted electronically via OPSC Online or via email to OPSCApplicationReviewTeam@dgs.ca.gov. OPSC will continue to accept hard copy versions that are mailed or hand delivered to the Office of Public School Construction at 707 Third Street, 4th Floor, West Sacramento, CA 95605.

The Applicant shall ensure that it is in compliance with all applicable laws, regulations and certifications it made on the program forms.

The Applicant is required to submit a signed Grant Agreement pursuant to School Facility Program Regulation Section 1859.90.4 for the project prior to or concurrent with a request for the release of funds.

SAB Meeting:

November 28, 2022

APPLICANT DATA

 Applicant:
 Davis Joint Unified
 PTN:
 72678 - 61

 Application No:
 57/72678-00-016
 County:
 Yolo

School Name: North Davis Elementary

HISTORY OF PROJECT FUNDING

-					State
	Fund	Proposition	Previously	Authorized	Apportionment
	Code		Authorized	This Action	This Action
State Share					
Mod/Add. Grant	001-2223	NA	\$	670,380.00	\$ 670,380.00
Mod/Add. Grant	951-570	51	\$ 670,380.00	(670,380.00)	
Applicant Share					
District Contribution			446,920.00		
Total			\$ 1,117,300.00 \$	0.00	\$ 670,380.00

Funding Sources: Proposition 51 Bonds/2016-Nov.; GF 2022/23

APPLICATION D	DATA		PROGRAM (GRANT DATA	
Type of Project:	Elemer	ntary School	Accessibility Fire Grant	\$	18,257.00
Pupils Assigned Under 50 Yrs:	K-6:	97	Base Grant - Over 50Yr	\$	608,560.00
Nor	-Severe:	0	Fire Detection	\$	19,221.00
	Severe:	2	Small Size Project	\$	24,342.00
			Total State Share (60%)		670,380.00
Pupils Assigned Over 50 Yrs:			Applicant Share (40%)		446,920.00
Nor	-Severe:	2	Total Project Cost	\$	1,117,300.00

Recommended Acres: 9.8 Existing Acres: 8.1

STIPULATED TERMS & NEXT STEPS

Pursuant to the Board's action on November 28, 2022, the Applicant is required to submit a complete Fund Release Authorization (Form SAB 50-05) on or before February 26, 2023; otherwise, the apportionment will be rescinded without further Board action and will receive a new Unfunded Approval date of February 26, 2023.

The Form SAB 50-05 must be signed by the designated District Representative and must be received by the Office of Public School Construction prior to 11:59 p.m. on February 26, 2023. The form may be submitted electronically via OPSC Online or via email to OPSCApplicationReviewTeam@dgs.ca.gov. OPSC will continue to accept hard copy versions that are mailed or hand delivered to the Office of Public School Construction at 707 Third Street, 4th Floor, West Sacramento, CA 95605.

The Applicant shall ensure that it is in compliance with all applicable laws, regulations and certifications it made on the program forms.

The Applicant is required to submit a signed Grant Agreement pursuant to School Facility Program Regulation Section 1859.90.4 for the project prior to or concurrent with a request for the release of funds.

Applicant:Monterey Peninsula UnifiedPTN:66092 - 92Application No:57/66092-00-029County:Monterey

School Name: Los Arboles Middle

HISTORY OF PROJECT FUNDING

Fund Code	Proposition		Previously Authorized	Authorized This Action	State Apportionment This Action
001-2223	NA		\$	1,351,333.00	\$ 1,351,333.00
951-570	51	\$	1,351,333.00	(1,351,333.00)	
			900,888.67		
		\$	2,252,221.67 \$	0.00	\$ 1,351,333.00
	Code 001-2223	Code 001-2223 NA	Code 001-2223 NA 951-570 51 \$	Code Authorized 001-2223 NA \$ 951-570 51 \$ 1,351,333.00 900,888.67 \$	Code Authorized This Action 001-2223 NA \$ 1,351,333.00 951-570 51 \$ 1,351,333.00 (1,351,333.00) 900,888.67

Funding Sources: Proposition 51 Bonds/2016-Nov.; GF 2022/23

APPLICATION DATA		PROGRAM (KANI DAIA	
Type of Project:	Middle School	Accessibility Fire Grant	\$	37,138.00
Pupils Assigned Under 50 Yrs:		Base Grant - Over 50Yr	\$	1,237,935.00
7-	8: 0	Fire Detection	\$	26,743.00
Non-Severe: 0		Small Size Project	\$	49,517.00
		Total State Share (60%)		1,351,333.00
Pupils Assigned Over 50 Yrs:		Applicant Share (40%)		900,888.67
7-	8: 109	Total Project Cost	\$	2,252,221.67

Non-Severe: 21

Recommended Acres: 11.9 **Existing Acres:** 19.67

STIPULATED TERMS & NEXT STEPS

Pursuant to the Board's action on November 28, 2022, the Applicant is required to submit a complete Fund Release Authorization (Form SAB 50-05) on or before February 26, 2023; otherwise, the apportionment will be rescinded without further Board action and will receive a new Unfunded Approval date of February 26, 2023.

The Form SAB 50-05 must be signed by the designated District Representative and must be received by the Office of Public School Construction prior to 11:59 p.m. on February 26, 2023. The form may be submitted electronically via OPSC Online or via email to OPSCApplicationReviewTeam@dgs.ca.gov. OPSC will continue to accept hard copy versions that are mailed or hand delivered to the Office of Public School Construction at 707 Third Street, 4th Floor, West Sacramento, CA 95605.

The Applicant shall ensure that it is in compliance with all applicable laws, regulations and certifications it made on the program forms.

The Applicant is required to submit a signed Grant Agreement pursuant to School Facility Program Regulation Section 1859.90.4 for the project prior to or concurrent with a request for the release of funds.

 Applicant:
 Fremont Unified
 PTN:
 61176 - 202

 Application No:
 57/61176-00-052
 County:
 Alameda

School Name: Niles Elementary

HISTORY OF PROJECT FUNDING

					State
	Fund	Proposition	Previously	Authorized	Apportionment
	Code		Authorized	This Action	This Action
State Share					
Mod/Add. Grant	001-2223	NA	\$	600,638.00	\$ 600,638.00
Mod/Add. Grant	951-570	51	\$ 600,638.00	(600,638.00)	
Applicant Share					
District Contribution			400,425.33		
Total			\$ 1,001,063.33 \$	0.00	\$ 600,638.00

Funding Sources: Proposition 51 Bonds/2016-Nov.; GF 2022/23

APPLICATION DATA			PROGRAM GRANT DATA			
Type of Project:	Eleme	ntary School	Base Grant - Over 50Yr	\$	577,537.00	
Pupils Assigned Under 50 Yrs:	K-6:	94	Small Size Project	\$	23,101.00	
			Total State Share (60%)	<u></u>	600,638.00	
Pupils Assigned Over 50 Yrs:	K-6:	7	Applicant Share (40%)		400,425.33	
			Total Project Cost	\$	1,001,063.33	

Recommended Acres: 10.2 Existing Acres: 6.4

STIPULATED TERMS & NEXT STEPS

Pursuant to the Board's action on November 28, 2022, the Applicant is required to submit a complete Fund Release Authorization (Form SAB 50-05) on or before February 26, 2023; otherwise, the apportionment will be rescinded without further Board action and will receive a new Unfunded Approval date of February 26, 2023.

The Form SAB 50-05 must be signed by the designated District Representative and must be received by the Office of Public School Construction prior to 11:59 p.m. on February 26, 2023. The form may be submitted electronically via OPSC Online or via email to OPSCApplicationReviewTeam@dgs.ca.gov. OPSC will continue to accept hard copy versions that are mailed or hand delivered to the Office of Public School Construction at 707 Third Street, 4th Floor, West Sacramento, CA 95605.

The Applicant shall ensure that it is in compliance with all applicable laws, regulations and certifications it made on the program forms.

The Applicant is required to submit a signed Grant Agreement pursuant to School Facility Program Regulation Section 1859.90.4 for the project prior to or concurrent with a request for the release of funds.

 Applicant:
 Fresno Unified
 PTN:
 62166 - 255

 Application No:
 57/62166-00-142
 County:
 Fresno

School Name: Addicott

HISTORY OF PROJECT FUNDING

						State
	Fund	Proposition		Previously	Authorized	Apportionment
	Code			Authorized	This Action	This Action
State Share						
Mod/Add. Grant	001-2223	NA		\$	1,087,107.00	\$ 1,087,107.00
Mod/Add. Grant	951-570	51	\$	1,087,107.00	(1,087,107.00)	
Applicant Share						
District Contribution				724,738.00		
Total			\$	1,811,845.00 \$	0.00	\$ 1,087,107.00
F	D	1 (0040 1)	~=	0000/00		

Funding Sources: Proposition 51 Bonds/2016-Nov.; GF 2022/23

APPLICATION DATA			PROGRAM GRANT DATA				
Type of Project:	Elementary School		Accessibility Fire Grant	\$	27,684.00		
Pupils Assigned Under 50 Yrs:			Base Grant - Under 50Yr	\$	922,792.00		
	Severe:	52	Fire Detection	\$	25,896.00		
			Small Size Project	\$	110,735.00		
			Total State Share (60%)		1,087,107.00		
			Applicant Share (40%)		724,738.00		
Recommended Acres:		3.1	Total Project Cost	\$	1,811,845.00		
Existing Acres:		6.34					

STIPULATED TERMS & NEXT STEPS

Pursuant to the Board's action on November 28, 2022, the Applicant is required to submit a complete Fund Release Authorization (Form SAB 50-05) on or before February 26, 2023; otherwise, the apportionment will be rescinded without further Board action and will receive a new Unfunded Approval date of February 26, 2023.

The Form SAB 50-05 must be signed by the designated District Representative and must be received by the Office of Public School Construction prior to 11:59 p.m. on February 26, 2023. The form may be submitted electronically via OPSC Online or via email to OPSCApplicationReviewTeam@dgs.ca.gov. OPSC will continue to accept hard copy versions that are mailed or hand delivered to the Office of Public School Construction at 707 Third Street, 4th Floor, West Sacramento, CA 95605.

The Applicant shall ensure that it is in compliance with all applicable laws, regulations and certifications it made on the program forms.

The Applicant is required to submit a signed Grant Agreement pursuant to School Facility Program Regulation Section 1859.90.4 for the project prior to or concurrent with a request for the release of funds.

 Applicant:
 Fresno Unified
 PTN:
 62166 - 251

 Application No:
 57/62166-00-143
 County:
 Fresno

School Name: Fresno High

HISTORY OF PROJECT FUNDING

	Fund Code	Proposition	Previously Authorized	Authorized This Action	State Apportionment This Action
State Share					
Mod/Add. Grant	001-2223	NA	\$	829,136.00	\$ 829,136.00
Mod/Add. Grant	951-570	51	\$ 829,136.00	(829,136.00)	
Applicant Share					
District Contribution			552,757.33		
Total			\$ 1,381,893.33 \$	0.00	\$ 829,136.00

Funding Sources: Proposition 51 Bonds/2016-Nov.; GF 2022/23

APPLICATION D	DATA		PROGRAM (GRANT DATA	
Type of Project:		High School	Accessibility Fire Grant	\$	21,149.00
Pupils Assigned Under 50 Yrs:			Base Grant - Over 50Yr	\$	704,965.00
	Severe:	30	Fire Detection	\$	18,426.00
			Small Size Project	\$	84,596.00
Pupils Assigned Over 50 Yrs:			Total State Share (60%)		829,136.00
Se	Severe:	7	Applicant Share (40%)		552,757.33
			Total Project Cost	<u> </u>	1.381.893.33

Recommended Acres: 52.6 Existing Acres: 34.5

STIPULATED TERMS & NEXT STEPS

Pursuant to the Board's action on November 28, 2022, the Applicant is required to submit a complete Fund Release Authorization (Form SAB 50-05) on or before February 26, 2023; otherwise, the apportionment will be rescinded without further Board action and will receive a new Unfunded Approval date of February 26, 2023.

The Form SAB 50-05 must be signed by the designated District Representative and must be received by the Office of Public School Construction prior to 11:59 p.m. on February 26, 2023. The form may be submitted electronically via OPSC Online or via email to OPSCApplicationReviewTeam@dgs.ca.gov. OPSC will continue to accept hard copy versions that are mailed or hand delivered to the Office of Public School Construction at 707 Third Street, 4th Floor, West Sacramento, CA 95605.

The Applicant shall ensure that it is in compliance with all applicable laws, regulations and certifications it made on the program forms.

The Applicant is required to submit a signed Grant Agreement pursuant to School Facility Program Regulation Section 1859.90.4 for the project prior to or concurrent with a request for the release of funds.

SAB Meeting:

November 28, 2022

APPLICANT DATA

Applicant:Monterey Peninsula UnifiedPTN:66092 - 103Application No:57/66092-00-030County:Monterey

School Name: Central Coast Community Day High

HISTOF	RY OF	PROJEC	T FUNDING

							State
	Fund	Proposition		Previously	Authorized		Apportionment
	Code			Authorized	This Action		This Action
State Share							
Mod/Add. Grant	001-2223	NA		\$	124,964.00	\$	124,964.00
Mod/Add. Grant	951-570	51	\$	124,964.00	(124,964.00)		
Applicant Share							
District Contribution				83,309.33			
Total			\$	208,273.33 \$	0.00	\$	124,964.00
Franklina Osamssa.	Duamanitian E4 D	d=/0046 N=	⋰⋌⋶	0000/00		_	

Funding Sources: Proposition 51 Bonds/2016-Nov.; GF 2022/23

APPLICATION DA	APPLICATION DATA			PROGRAM GRANT DATA			
Type of Project:		High School	Accessibility Fire Grant	\$	3,213.00		
Pupils Assigned Under 50 Yrs:			Base Grant - Over 50Yr	\$	107,090.00		
	9-12	0	Fire Detection	\$	1,810.00		
			Small Size Project	\$	12,851.00		
Pupils Assigned Over 50 Yrs:			Total State Share (60%)		124,964.00		
	9-12	10	Applicant Share (40%)		83,309.33		
			Total Project Cost	\$	208,273.33		

Recommended Acres: 0.7
Existing Acres: 0.7

STIPULATED TERMS & NEXT STEPS

Pursuant to the Board's action on November 28, 2022, the Applicant is required to submit a complete Fund Release Authorization (Form SAB 50-05) on or before February 26, 2023; otherwise, the apportionment will be rescinded without further Board action and will receive a new Unfunded Approval date of February 26, 2023.

The Form SAB 50-05 must be signed by the designated District Representative and must be received by the Office of Public School Construction prior to 11:59 p.m. on February 26, 2023. The form may be submitted electronically via OPSC Online or via email to OPSCApplicationReviewTeam@dgs.ca.gov. OPSC will continue to accept hard copy versions that are mailed or hand delivered to the Office of Public School Construction at 707 Third Street, 4th Floor, West Sacramento, CA 95605.

The Applicant shall ensure that it is in compliance with all applicable laws, regulations and certifications it made on the program forms.

The Applicant is required to submit a signed Grant Agreement pursuant to School Facility Program Regulation Section 1859.90.4 for the project prior to or concurrent with a request for the release of funds.

Applicant:Monterey Peninsula UnifiedPTN:66092 - 102Application No:57/66092-00-031County:Monterey

School Name: Stilwell (Joseph W.) Elementary

HISTORY OF PROJECT FUNDING

<u> </u>							State
	Fund	Proposition		Previously	Authorized		Apportionment
	Code			Authorized	This Action		This Action
State Share							
Mod/Add. Grant	001-2223	NA		\$	1,014,894.00	\$	1,014,894.00
Mod/Add. Grant	951-570	51	\$	1,014,894.00	(1,014,894.00)		
Applicant Share							
District Contribution				676,596.00			
Total			\$	1,691,490.00 \$	0.00	\$	1,014,894.00
			_=			_	

Funding Sources: Proposition 51 Bonds/2016-Nov.; GF 2022/23

APPLICATION D	ATA		PROGRAM GRANT DATA			
Type of Project:	Eleme	ntary School	Accessibility Fire Grant	\$	27,846.00	
Pupils Assigned Under 50 Yrs:	K-6:	0	Base Grant - Over 50Yr	\$	928,200.00	
			Fire Detection	\$	21,720.00	
Pupils Assigned Over 50 Yrs:	K-6:	120	Small Size Project	\$	37,128.00	
			Total State Share (60%)		1,014,894.00	
			Applicant Share (40%)		676,596.00	
Recommended Acres:		12.7	Total Project Cost	\$	1,691,490.00	
Existing Acres:		15.22				

STIPULATED TERMS & NEXT STEPS

Pursuant to the Board's action on November 28, 2022, the Applicant is required to submit a complete Fund Release Authorization (Form SAB 50-05) on or before February 26, 2023; otherwise, the apportionment will be rescinded without further Board action and will receive a new Unfunded Approval date of February 26, 2023.

The Form SAB 50-05 must be signed by the designated District Representative and must be received by the Office of Public School Construction prior to 11:59 p.m. on February 26, 2023. The form may be submitted electronically via OPSC Online or via email to OPSCApplicationReviewTeam@dgs.ca.gov. OPSC will continue to accept hard copy versions that are mailed or hand delivered to the Office of Public School Construction at 707 Third Street, 4th Floor, West Sacramento, CA 95605.

The Applicant shall ensure that it is in compliance with all applicable laws, regulations and certifications it made on the program forms.

The Applicant is required to submit a signed Grant Agreement pursuant to School Facility Program Regulation Section 1859.90.4 for the project prior to or concurrent with a request for the release of funds.

 Applicant:
 Redwood City Elementary
 PTN:
 69005 - 24

 Application No:
 57/69005-00-006
 County:
 San Mateo

School Name: Mckinley Intermediate - North Star Academy

HISTORY OF PROJECT FUNDING

							State
	Fund	Proposition		Previously	Authorized		Apportionment
	Code			Authorized	This Action		This Action
State Share							
Mod/Add. Grant	001-2223	NA		\$	877,303.00	\$	877,303.00
Mod/Add. Grant	951-570	51	\$	877,303.00	(877,303.00)		
Applicant Share							
District Contribution				584,868.67			
Total			\$	1,462,171.67 \$	0.00	\$	877,303.00
			_=			_	

Funding Sources: Proposition 51 Bonds/2016-Nov.; GF 2022/23

APPLICATION DATA			PROGRAM GRANT DATA			
Type of Project:	Eleme	ntary School	Accessibility Fire Grant	\$	24,597.00	
Pupils Assigned Under 50 Yrs:	K-6:	0	Base Grant - Over 50Yr	\$	819,910.00	
			Small Size Project	\$	32,796.00	
Pupils Assigned Over 50 Yrs:	K-6:	106	Total State Share (60%)		877,303.00	
			Applicant Share (40%)		584,868.67	
			Total Project Cost	\$	1,462,171.67	
		4.4.0				

Recommended Acres: 14.2 Existing Acres: 9.4

STIPULATED TERMS & NEXT STEPS

Pursuant to the Board's action on November 28, 2022, the Applicant is required to submit a complete Fund Release Authorization (Form SAB 50-05) on or before February 26, 2023; otherwise, the apportionment will be rescinded without further Board action and will receive a new Unfunded Approval date of February 26, 2023.

The Form SAB 50-05 must be signed by the designated District Representative and must be received by the Office of Public School Construction prior to 11:59 p.m. on February 26, 2023. The form may be submitted electronically via OPSC Online or via email to OPSCApplicationReviewTeam@dgs.ca.gov. OPSC will continue to accept hard copy versions that are mailed or hand delivered to the Office of Public School Construction at 707 Third Street, 4th Floor, West Sacramento, CA 95605.

The Applicant shall ensure that it is in compliance with all applicable laws, regulations and certifications it made on the program forms.

The Applicant is required to submit a signed Grant Agreement pursuant to School Facility Program Regulation Section 1859.90.4 for the project prior to or concurrent with a request for the release of funds.

 Applicant:
 East Side Union High
 PTN:
 69427 - 195

 Application No:
 57/69427-00-038
 County:
 Santa Clara

School Name: Foothill High

HISTORY (OF PROJ	ECT F	UNDING
-----------	---------	-------	--------

	Fund Code	Proposition	Previously Authorized	Authorized This Action	State Apportionment This Action
State Share					
Mod/Add. Grant	001-2223	NA	\$	1,257,080.00	\$ 1,257,080.00
Mod/Add. Grant	951-570	51	\$ 1,257,080.00	(1,257,080.00)	
Applicant Share					
District Contribution			838,053.33		
Total			\$ 2,095,133.33 \$	0.00	\$ 1,257,080.00

Funding Sources: Proposition 51 Bonds/2016-Nov.; GF 2022/23

APPLICATION D	APPLICATION DATA			PROGRAM GRANT DATA			
Type of Project:		High School	Accessibility Fire Grant	\$	34,697.00		
Pupils Assigned Under 50 Yrs:			Base Grant - Over 50Yr	\$	1,156,572.00		
	9-12	0	Fire Detection	\$	19,548.00		
			Small Size Project	\$	46,263.00		
Pupils Assigned Over 50 Yrs:			Total State Share (60%)		1,257,080.00		
	9-12	108	Applicant Share (40%)		838,053.33		
			Total Project Cost	\$	2,095,133.33		

Recommended Acres: 7.7
Existing Acres: 7.23

STIPULATED TERMS & NEXT STEPS

Pursuant to the Board's action on November 28, 2022, the Applicant is required to submit a complete Fund Release Authorization (Form SAB 50-05) on or before February 26, 2023; otherwise, the apportionment will be rescinded without further Board action and will receive a new Unfunded Approval date of February 26, 2023.

The Form SAB 50-05 must be signed by the designated District Representative and must be received by the Office of Public School Construction prior to 11:59 p.m. on February 26, 2023. The form may be submitted electronically via OPSC Online or via email to OPSCApplicationReviewTeam@dgs.ca.gov. OPSC will continue to accept hard copy versions that are mailed or hand delivered to the Office of Public School Construction at 707 Third Street, 4th Floor, West Sacramento, CA 95605.

The Applicant shall ensure that it is in compliance with all applicable laws, regulations and certifications it made on the program forms.

The Applicant is required to submit a signed Grant Agreement pursuant to School Facility Program Regulation Section 1859.90.4 for the project prior to or concurrent with a request for the release of funds.

 Applicant:
 Napa Valley Unified
 PTN:
 66266 - 312

 Application No:
 57/66266-00-032
 County:
 Napa

School Name: Willow Elementary (Aka El Centro Elementary)

HISTORY OF PROJECT FUNDING

							State
	Fund	Proposition		Previously	Authorized		Apportionment
	Code			Authorized	This Action		This Action
State Share							
Mod/Add. Grant	001-2223	NA		\$	728,443.00	\$	728,443.00
Mod/Add. Grant	951-570	51	\$	728,443.00	(728,443.00)		
Applicant Share							
District Contribution				485,628.67			
Total			\$	1,214,071.67 \$	0.00	\$	728,443.00
Frankling Correspon	Drangaition E4 D	anda/2046 Nav	··△Ē	2022/22		=	

Funding Sources: Proposition 51 Bonds/2016-Nov.; GF 2022/23

APPLICATION DATA			PROGRAM GRANT DATA			
Type of Project:	Elemei	ntary School	Accessibility Fire Grant	\$	18,636.00	
Pupils Assigned Under 50 Yrs:	K-6:	0	Base Grant - Over 50Yr	\$	621,193.00	
Non	Non-Severe: 12		Fire Detection	\$	14,071.00	
			Small Size Project	\$	74,543.00	
Pupils Assigned Over 50 Yrs:	K-6:	15	Total State Share (60%)		728,443.00	
Non-Severe:		22	Applicant Share (40%)		485,628.67	
			Total Project Cost	\$	1,214,071.67	

Recommended Acres: 5.2 Existing Acres: 9.8

STIPULATED TERMS & NEXT STEPS

Pursuant to the Board's action on November 28, 2022, the Applicant is required to submit a complete Fund Release Authorization (Form SAB 50-05) on or before February 26, 2023; otherwise, the apportionment will be rescinded without further Board action and will receive a new Unfunded Approval date of February 26, 2023.

The Form SAB 50-05 must be signed by the designated District Representative and must be received by the Office of Public School Construction prior to 11:59 p.m. on February 26, 2023. The form may be submitted electronically via OPSC Online or via email to OPSCApplicationReviewTeam@dgs.ca.gov. OPSC will continue to accept hard copy versions that are mailed or hand delivered to the Office of Public School Construction at 707 Third Street, 4th Floor, West Sacramento, CA 95605.

The Applicant shall ensure that it is in compliance with all applicable laws, regulations and certifications it made on the program forms.

The Applicant is required to submit a signed Grant Agreement pursuant to School Facility Program Regulation Section 1859.90.4 for the project prior to or concurrent with a request for the release of funds.

Applicant:Centinela Valley Union HighPTN:64352 - 88Application No:57/64352-00-008County:Los Angeles

School Name: Hawthorne High

HISTORY OF PROJECT FUNDING

	Fund Code	Proposition	Previously Authorized	Authorized This Action	State Apportionment This Action
State Share					
Mod/Add. Grant	001-2223	NA	\$	1,079,084.00	\$ 1,079,084.00
Mod/Add. Grant	951-570	51	\$ 1,079,084.00	(1,079,084.00)	
Applicant Share					
District Contribution			719,389.33		
Total			\$ 1,798,473.33 \$	0.00	\$ 1,079,084.00

Funding Sources: Proposition 51 Bonds/2016-Nov.; GF 2022/23

APPLICATION DATA		PROGRAM (GRANT DATA	
Type of Project:	High School	2 Stop Elevator	\$	297,514.00
Pupils Assigned Under 50 Yrs:		Accessibility Fire Grant	\$	20,092.00
9-12	0	Base Grant - Over 50Yr	\$	669,735.00
Non-Severe:	0	Fire Detection	\$	11,375.00
		Small Size Project	\$	80,368.00
Pupils Assigned Over 50 Yrs:		Total State Share (60%)		1,079,084.00
9-12	61	Applicant Share (40%)		719,389.33
Non-Severe:	1	Total Project Cost	\$	1,798,473.33

Recommended Acres: 49.1 Existing Acres: 34.5

STIPULATED TERMS & NEXT STEPS

Pursuant to the Board's action on November 28, 2022, the Applicant is required to submit a complete Fund Release Authorization (Form SAB 50-05) on or before February 26, 2023; otherwise, the apportionment will be rescinded without further Board action and will receive a new Unfunded Approval date of February 26, 2023.

The Form SAB 50-05 must be signed by the designated District Representative and must be received by the Office of Public School Construction prior to 11:59 p.m. on February 26, 2023. The form may be submitted electronically via OPSC Online or via email to OPSCApplicationReviewTeam@dgs.ca.gov. OPSC will continue to accept hard copy versions that are mailed or hand delivered to the Office of Public School Construction at 707 Third Street, 4th Floor, West Sacramento, CA 95605.

The Applicant shall ensure that it is in compliance with all applicable laws, regulations and certifications it made on the program forms.

The Applicant is required to submit a signed Grant Agreement pursuant to School Facility Program Regulation Section 1859.90.4 for the project prior to or concurrent with a request for the release of funds.

 Applicant:
 Los Angeles Unified
 PTN:
 64733 - 4509

 Application No:
 57/64733-15-012
 County:
 Los Angeles

School Name: Manchester Avenue Elementary

HISTORY OF PROJECT FUNDING

	Fund	Proposition		Previously	Authorized	State Apportionment
	Code	•		Authorized	This Action	This Action
State Share						
Mod/Add. Grant	001-2223	NA		\$	1,102,987.00	\$ 1,102,987.00
Mod/Add. Grant	951-570	51	\$	1,102,987.00	(1,102,987.00)	
Applicant Share						
District Contribution				735,324.67		
Total			\$	1,838,311.67 \$	0.00	\$ 1,102,987.00
F	D		=	0000/00		

Funding Sources: Proposition 51 Bonds/2016-Nov.; GF 2022/23

APPLICATION DATA			PROGRAM GRANT DATA			
Type of Project:	Eleme	ntary School	Accessibility Fire Grant	\$	25,184.00	
Pupils Assigned Under 50 Yrs:	K-6:	9	Base Grant - Over 50Yr	\$	839,475.00	
Non	-Severe:	0	Fire Detection	\$	19,686.00	
			Prevailing Wage Monitoring	\$	1,652.00	
Pupils Assigned Over 50 Yrs:	K-6:	85	Small Size Project	\$	33,579.00	
Non	-Severe:	8	Urban / Security / Impacted Site	\$	183,411.00	
			Total State Share (60%)		1,102,987.00	
			Applicant Share (40%)		735,324.67	
Recommended Acres:		14.3	Total Project Cost	\$	1,838,311.67	
Existing Acres:		6.0				

STIPULATED TERMS & NEXT STEPS

Pursuant to the Board's action on November 28, 2022, the Applicant is required to submit a complete Fund Release Authorization (Form SAB 50-05) on or before February 26, 2023; otherwise, the apportionment will be rescinded without further Board action and will receive a new Unfunded Approval date of February 26, 2023.

The Form SAB 50-05 must be signed by the designated District Representative and must be received by the Office of Public School Construction prior to 11:59 p.m. on February 26, 2023. The form may be submitted electronically via OPSC Online or via email to OPSCApplicationReviewTeam@dgs.ca.gov. OPSC will continue to accept hard copy versions that are mailed or hand delivered to the Office of Public School Construction at 707 Third Street, 4th Floor, West Sacramento, CA 95605.

The Applicant shall ensure that it is in compliance with all applicable laws, regulations and certifications it made on the program forms.

The Applicant is required to submit a signed Grant Agreement pursuant to School Facility Program Regulation Section 1859.90.4 for the project prior to or concurrent with a request for the release of funds.

 Applicant:
 Los Angeles Unified
 PTN:
 64733 - 5294

 Application No:
 57/64733-18-004
 County:
 Los Angeles

School Name: Corona Avenue Elementary

|--|

	Fund Code	Proposition		Previously Authorized	Authorized This Action		State Apportionment This Action
State Share							
Mod/Add. Grant	001-2223	NA		\$	7,208,017.00	\$	7,208,017.00
Mod/Add. Grant	951-570	51	\$	7,208,017.00	(7,208,017.00)		
Applicant Share							
District Contribution				4,805,344.67			
Total			\$	12,013,361.67 \$	0.00	\$	7,208,017.00
E	D		=	. 0000/00		=	

Funding Sources: Proposition 51 Bonds/2016-Nov.; GF 2022/23

APPLICATION	DATA		PROGRAM GRANT DATA			
Type of Project:	Eleme	ntary School	Accessibility Fire Grant	\$	168,241.00	
Pupils Assigned Under 50 Yrs:	K-6:	3	Base Grant - Over 50Yr	\$	5,608,034.00	
No	n-Severe:	1	Fire Detection	\$	130,500.00	
	Severe:	0	Urban / Security / Impacted Site	\$	1,301,242.00	
			Total State Share (60%)		7,208,017.00	
Pupils Assigned Over 50 Yrs:	K-6:	683	Applicant Share (40%)		4,805,344.67	
No	n-Severe:	12	Total Project Cost	\$	12,013,361.67	

Severe: 4

Recommended Acres: 16.4 Existing Acres: 5.8

STIPULATED TERMS & NEXT STEPS

Pursuant to the Board's action on November 28, 2022, the Applicant is required to submit a complete Fund Release Authorization (Form SAB 50-05) on or before February 26, 2023; otherwise, the apportionment will be rescinded without further Board action and will receive a new Unfunded Approval date of February 26, 2023.

The Form SAB 50-05 must be signed by the designated District Representative and must be received by the Office of Public School Construction prior to 11:59 p.m. on February 26, 2023. The form may be submitted electronically via OPSC Online or via email to OPSCApplicationReviewTeam@dgs.ca.gov. OPSC will continue to accept hard copy versions that are mailed or hand delivered to the Office of Public School Construction at 707 Third Street, 4th Floor, West Sacramento, CA 95605.

The Applicant shall ensure that it is in compliance with all applicable laws, regulations and certifications it made on the program forms.

The Applicant is required to submit a signed Grant Agreement pursuant to School Facility Program Regulation Section 1859.90.4 for the project prior to or concurrent with a request for the release of funds.

APPLICANT DATA

Applicant: Moreno Valley Unified PTN: 67124 - 214 57/67124-00-011 Riverside **Application No:** County:

School Name: Landmark Middle

HISTORY OF PROJECT FUNDING

	Fund Code	Proposition		Previously Authorized	Authorized This Action	State Apportionment This Action
State Share						
Mod/Add. Grant	001-2223	NA		\$	7,740,573.00	7,740,573.00
Mod/Add. Grant	951-570	51	\$	7,740,573.00	(7,740,573.00)	
Applicant Share						
District Contribution				5,160,382.00		
Total			\$	12,900,955.00 \$	0.00	7,740,573.00
			_			

Funding Sources: Proposition 51 Bonds/2016-Nov.; GF 2022/23

APPLICATION DATA	PROGRAM GRANT DATA			
Type of Project:	Middle School	Accessibility Fire Grant	\$	218,955.00
Pupils Assigned Under 50 Yrs:		Base Grant - Under 50Yr	\$	7,298,492.00
7-8:	1160	Fire Detection	\$	223,126.00
Non-Severe	: 26	Total State Share (60%)		7,740,573.00
Severe	9	Applicant Share (40%)		5,160,382.00
		Total Project Cost	\$	12,900,955.00

Recommended Acres: 24.9 **Existing Acres:** 25.0

STIPULATED TERMS & NEXT STEPS

Pursuant to the Board's action on November 28, 2022, the Applicant is required to submit a complete Fund Release Authorization (Form SAB 50-05) on or before February 26, 2023; otherwise, the apportionment will be rescinded without further Board action and will receive a new Unfunded Approval date of February 26, 2023.

The Form SAB 50-05 must be signed by the designated District Representative and must be received by the Office of Public School Construction prior to 11:59 p.m. on February 26, 2023. The form may be submitted electronically via OPSC Online or via email to OPSCApplicationReviewTeam@dgs.ca.gov. OPSC will continue to accept hard copy versions that are mailed or hand delivered to the Office of Public School Construction at 707 Third Street. 4th Floor, West Sacramento, CA 95605.

The Applicant shall ensure that it is in compliance with all applicable laws, regulations and certifications it made on the program forms.

The Applicant is required to submit a signed Grant Agreement pursuant to School Facility Program Regulation Section 1859.90.4 for the project prior to or concurrent with a request for the release of funds.

Applicant:Atascadero UnifiedPTN:68700 - 46

Application No: 57/68700-00-009 County: San Luis Obispo

School Name: Creston Elementary

HISTORY OF PROJECT FUNDING

•					State
	Fund	Proposition	Previously	Authorized	Apportionment
	Code		Authorized	This Action	This Action
State Share					
Mod/Add. Grant	001-2223	NA	\$	730,513.00	\$ 730,513.00
Mod/Add. Grant	951-570	51	\$ 730,513.00	(730,513.00)	
Applicant Share					
District Contribution			487,008.67		
Total			\$ 1,217,521.67 \$	0.00	\$ 730,513.00

Funding Sources: Proposition 51 Bonds/2016-Nov.; GF 2022/23

APPLICATION DATA			PROGRAM GRANT DATA			
Type of Project:	Eleme	ntary School	Accessibility Fire Grant	\$	19,878.00	
Pupils Assigned Under 50 Yrs:	K-6:	119	Base Grant - Under 50Yr	\$	662,592.00	
			Fire Detection	\$	21,539.00	
			Small Size Project	\$	26,504.00	
			Total State Share (60%)		730,513.00	
Recommended Acres:		3.2	Applicant Share (40%)		487,008.67	
Existing Acres:		4.6	Total Project Cost	\$	1,217,521.67	

STIPULATED TERMS & NEXT STEPS

Pursuant to the Board's action on November 28, 2022, the Applicant is required to submit a complete Fund Release Authorization (Form SAB 50-05) on or before February 26, 2023; otherwise, the apportionment will be rescinded without further Board action and will receive a new Unfunded Approval date of February 26, 2023.

The Form SAB 50-05 must be signed by the designated District Representative and must be received by the Office of Public School Construction prior to 11:59 p.m. on February 26, 2023. The form may be submitted electronically via OPSC Online or via email to OPSCApplicationReviewTeam@dgs.ca.gov. OPSC will continue to accept hard copy versions that are mailed or hand delivered to the Office of Public School Construction at 707 Third Street, 4th Floor, West Sacramento, CA 95605.

The Applicant shall ensure that it is in compliance with all applicable laws, regulations and certifications it made on the program forms.

The Applicant is required to submit a signed Grant Agreement pursuant to School Facility Program Regulation Section 1859.90.4 for the project prior to or concurrent with a request for the release of funds.

 Applicant:
 Dublin Unified
 PTN:
 75093 - 33

 Application No:
 57/75093-00-016
 County:
 Alameda

School Name: Frederiksen Elementary

HISTORY OF PROJECT FUNDING

Fund Code	Proposition		Previously Authorized	Authorized This Action		State Apportionment This Action
001-2223	NA		\$	819,289.00	\$	819,289.00
951-570	51	\$	819,289.00	(819,289.00)		
			546,192.67			
		\$	1,365,481.67 \$	0.00	\$	819,289.00
	Code 001-2223	Code 001-2223 NA	Code 001-2223 NA 951-570 51 \$	Code Authorized 001-2223 NA \$ 951-570 51 \$ 819,289.00 546,192.67 \$	Code Authorized This Action 001-2223 NA \$ 819,289.00 951-570 51 \$ 819,289.00 (819,289.00) 546,192.67 \$ 246,192.67 \$ 346,192.67 \$ 346,192.67	Code Authorized This Action 001-2223 NA \$ 819,289.00 \$ 951-570 51 \$ 819,289.00 (819,289.00) 546,192.67 \$ 546,192.67

Funding Sources: Proposition 51 Bonds/2016-Nov.; GF 2022/23

APPLICATION DATA			PROGRAM GRANT DATA			
Type of Project:	Elemei	ntary School	Accessibility Fire Grant	\$	22,443.00	
Pupils Assigned Under 50 Yrs:	K-6:	26	Base Grant - Over 50Yr	\$	748,098.00	
			Fire Detection	\$	18,824.00	
Pupils Assigned Over 50 Yrs:	K-6:	78	Small Size Project	\$	29,924.00	
			Total State Share (60%)		819,289.00	
			Applicant Share (40%)		546,192.67	
Recommended Acres:		11.4	Total Project Cost	\$	1,365,481.67	
Existing Acres:		12.1				

STIPULATED TERMS & NEXT STEPS

Pursuant to the Board's action on November 28, 2022, the Applicant is required to submit a complete Fund Release Authorization (Form SAB 50-05) on or before February 26, 2023; otherwise, the apportionment will be rescinded without further Board action and will receive a new Unfunded Approval date of February 26, 2023.

The Form SAB 50-05 must be signed by the designated District Representative and must be received by the Office of Public School Construction prior to 11:59 p.m. on February 26, 2023. The form may be submitted electronically via OPSC Online or via email to OPSCApplicationReviewTeam@dgs.ca.gov. OPSC will continue to accept hard copy versions that are mailed or hand delivered to the Office of Public School Construction at 707 Third Street, 4th Floor, West Sacramento, CA 95605.

The Applicant shall ensure that it is in compliance with all applicable laws, regulations and certifications it made on the program forms.

The Applicant is required to submit a signed Grant Agreement pursuant to School Facility Program Regulation Section 1859.90.4 for the project prior to or concurrent with a request for the release of funds.

Modernization - Adjusted Grant Approval

SAB Meeting: November 28, 2022

APPLICANT DATA

Applicant:West Park ElementaryPTN:62539 - 6Application No:57/62539-00-001County:Fresno

School Name: West Park Elementary

HISTORY OF PROJECT FUNDING

					State
	Fund	Proposition	Previously	Authorized	Apportionment
	Code		Authorized	This Action	This Action
State Share					
Mod/Add. Grant	051-570	51	\$ 331,421.00		
Mod/Add. Grant	951-570	51	2,636,986.00 \$	(2,636,986.00)	
Mod/Add. Grant	001-2223	NA		2,636,986.00 \$	2,636,986.00
Applicant Share					
District Contribution			30,698.00		
Financial Hardship	051-570	51	195,244.00		
Financial Hardship	951-570	51	1,752,996.00	(1,752,996.00)	
Financial Hardship	001-2223	NA		1,752,996.00	1,752,996.00
Total			\$ 4,947,345.00 \$	0.00 \$	4,389,982.00

Funding Source: Proposition 51 Bonds/2016-Nov.; GF 2022/23

APPLICATION DATA			PROGRAM GRANT DATA			
Type of Project:	Eleme	ntary School	Accessibility Fire Grant	\$	83,792.00	
Pupils Assigned Under 50 Yrs:	K-6:	0	Base Grant - Over 50Yr	\$	2,793,061.00	
	7-8:	0	Fire Detection	\$	64,617.00	
			Project Assistance	\$	4,770.00	
Pupils Assigned Over 50 Yrs:	K-6:	286	Utilities	\$	22,167.00	
	7-8:	71	Total State Share (60%)		2,968,407.00	
			Applicant Share (40%)		1,978,938.00	
			Total Project Cost	\$	4,947,345.00	

Recommended Acres: 9.8
Existing Acres: 13.2

STIPULATED TERMS & NEXT STEPS

Pursuant to the Board's action on November 28, 2022, the Applicant is required to submit a complete Fund Release Authorization (Form SAB 50-05) on or before February 26, 2023; otherwise, the apportionment will be rescinded without further Board action and will receive a new Unfunded Approval date of February 26, 2023.

The Form SAB 50-05 must be signed by the designated District Representative and must be received by the Office of Public School Construction prior to 11:59 p.m. on February 26, 2023. The form may be submitted electronically via OPSC Online or via email to OPSCApplicationReviewTeam@dgs.ca.gov. OPSC will continue to accept hard copy versions that are mailed or hand delivered to the Office of Public School Construction at 707 Third Street, 4th Floor, West Sacramento, CA 95605.

The Applicant shall ensure that it is in compliance with all applicable laws, regulations and certifications it made on the program forms.

The Applicant is required to submit a signed Grant Agreement pursuant to School Facility Program Regulation Section 1859.90.4 for the project prior to or concurrent with a request for the release of funds.

The Applicant is responsible for ensuring that the project is compliant with Prevailing Wage Monitoring and/or Labor Compliance Program requirements at the time construction contracts are executed and/or construction commenced.

The Applicant qualifies for financial hardship pursuant to School Facility Program Regulation Section 1859.81(c)(4). The Applicant has demonstrated it is financially unable to provide all or a part of the matching funds and is levying the developer fees or equal alternative revenue source justified by law. The Applicant's total bonding capacity as of October 12, 2022 is \$5 million or less.

On February 28, 2018, the Board approved a design Apportionment for the District for 286 and 71 pupil grants at the K-6 and 7-8 grade level(s) respectively. With this item, the District is maintaining its prior request upon approval by the Board.

Applicant:Fountain Valley ElementaryPTN:66498 - 13Application No:57/66498-00-014County:Orange

School Name: Cox (James H.) Elementary

HISTORY OF PROJECT FUNDING

	Fund Code	Proposition	Previously Authorized	Authorized This Action	State Apportionment This Action
State Share	Code		Authorizeu	THIS ACTION	Tills Action
State Share					
Mod/Add. Grant	001-2223	NA	\$	410,420.00	\$ 410,420.00
Mod/Add. Grant	951-570	51	\$ 410,420.00	(410,420.00)	
Applicant Share					
District Contribution			273,613.33		
Total			\$ 684,033.33 \$	0.00	\$ 410,420.00

Funding Sources: Proposition 51 Bonds/2016-Nov.; GF 2022/23

APPLICATION DATA			PROGRAM GRANT DATA			
Type of Project:	Eleme	ntary School	Accessibility Fire Grant	\$	10,691.00	
Pupils Assigned Under 50 Yrs:	K-6:	64	Base Grant - Under 50Yr	\$	356,352.00	
			Prevailing Wage Monitoring	\$	615.00	
			Small Size Project	\$	42,762.00	
			Total State Share (60%)		410,420.00	
Recommended Acres:		12.1	Applicant Share (40%)		273,613.33	
Existing Acres:		13.53	Total Project Cost	\$	684,033.33	

STIPULATED TERMS & NEXT STEPS

Pursuant to the Board's action on November 28, 2022, the Applicant is required to submit a complete Fund Release Authorization (Form SAB 50-05) on or before February 26, 2023; otherwise, the apportionment will be rescinded without further Board action and will receive a new Unfunded Approval date of February 26, 2023.

The Form SAB 50-05 must be signed by the designated District Representative and must be received by the Office of Public School Construction prior to 11:59 p.m. on February 26, 2023. The form may be submitted electronically via OPSC Online or via email to OPSCApplicationReviewTeam@dgs.ca.gov. OPSC will continue to accept hard copy versions that are mailed or hand delivered to the Office of Public School Construction at 707 Third Street, 4th Floor, West Sacramento, CA 95605.

The Applicant shall ensure that it is in compliance with all applicable laws, regulations and certifications it made on the program forms.

The Applicant is required to submit a signed Grant Agreement pursuant to School Facility Program Regulation Section 1859.90.4 for the project prior to or concurrent with a request for the release of funds.

PROGRAM GRANT DATA

APPLICANT DATA

Applicant:Fountain Valley ElementaryPTN:66498 - 17Application No:57/66498-00-015County:Orange

School Name: Oka (Isojiro) Elementary

HISTORY	OF PROJE	ECT FUNDING

						State
	Fund	Proposition		Previously	Authorized	Apportionment
	Code			Authorized	This Action	This Action
State Share						
Mod/Add. Grant	001-2223	NA		\$	324,101.00	\$ 324,101.00
Mod/Add. Grant	951-570	51	\$	324,101.00	(324,101.00)	
Applicant Share						
District Contribution				216,067.33		
Total			\$	540,168.33 \$	0.00	\$ 324,101.00
			_			

Funding Sources: Proposition 51 Bonds/2016-Nov.; GF 2022/23

APPLICATION DATA

74 1 2107(1101(B)(1))(i itoota an or	U (11 D) (1) (
Type of Project:	Elemer	ntary School	Accessibility Fire Grant	\$	9,426.00
Pupils Assigned Under 5	0 Yrs:		Base Grant - Under 50Yr	\$	314,190.00
	Non-Severe:	16	Prevailing Wage Monitoring	\$	485.00
	Severe:	7	Total State Share (60%)		324,101.00
			Applicant Share (40%)		216,067.33
			Total Project Cost	\$	540,168.33

Recommended Acres: 10.2 Existing Acres: 8.0

STIPULATED TERMS & NEXT STEPS

Pursuant to the Board's action on November 28, 2022, the Applicant is required to submit a complete Fund Release Authorization (Form SAB 50-05) on or before February 26, 2023; otherwise, the apportionment will be rescinded without further Board action and will receive a new Unfunded Approval date of February 26, 2023.

The Form SAB 50-05 must be signed by the designated District Representative and must be received by the Office of Public School Construction prior to 11:59 p.m. on February 26, 2023. The form may be submitted electronically via OPSC Online or via email to OPSCApplicationReviewTeam@dgs.ca.gov. OPSC will continue to accept hard copy versions that are mailed or hand delivered to the Office of Public School Construction at 707 Third Street. 4th Floor, West Sacramento, CA 95605.

The Applicant shall ensure that it is in compliance with all applicable laws, regulations and certifications it made on the program forms.

The Applicant is required to submit a signed Grant Agreement pursuant to School Facility Program Regulation Section 1859.90.4 for the project prior to or concurrent with a request for the release of funds.

 Applicant:
 Ocean View Elementary
 PTN:
 66613 - 52

 Application No:
 57/66613-00-024
 County:
 Orange

School Name: College View Elementary

HISTORY OF PROJECT FUNDING

	Fund Code	Proposition	Previously Authorized	Authorized This Action	State Apportionment This Action
State Share					
Mod/Add. Grant	001-2223	NA	\$	202,694.00	\$ 202,694.00
Mod/Add. Grant	951-570	51	\$ 202,694.00	(202,694.00)	
Applicant Share					
District Contribution			135,129.33		
Total			\$ 337,823.33 \$	0.00	\$ 202,694.00

Funding Sources: Proposition 51 Bonds/2016-Nov.; GF 2022/23

APPLICATION DATA			PROGRAM GRANT DATA		
Type of Project:	Elementary School		Accessibility Fire Grant	\$	4,438.00
Pupils Assigned Under 50 Yrs:			Base Grant - Over 50Yr	\$	147,930.00
	Severe:	0	Fire Detection	\$	2,988.00
			Small Size Project	\$	17,752.00
Pupils Assigned Over 50 Yrs:			Utilities	\$	29,586.00
	Severe:	6	Total State Share (60%)		202,694.00
			Applicant Share (40%)		135,129.33
			Total Project Cost	\$	337,823.33

Recommended Acres: 7.5
Existing Acres: 13.72

STIPULATED TERMS & NEXT STEPS

Pursuant to the Board's action on November 28, 2022, the Applicant is required to submit a complete Fund Release Authorization (Form SAB 50-05) on or before February 26, 2023; otherwise, the apportionment will be rescinded without further Board action and will receive a new Unfunded Approval date of February 26, 2023.

The Form SAB 50-05 must be signed by the designated District Representative and must be received by the Office of Public School Construction prior to 11:59 p.m. on February 26, 2023. The form may be submitted electronically via OPSC Online or via email to OPSCApplicationReviewTeam@dgs.ca.gov. OPSC will continue to accept hard copy versions that are mailed or hand delivered to the Office of Public School Construction at 707 Third Street, 4th Floor, West Sacramento, CA 95605.

The Applicant shall ensure that it is in compliance with all applicable laws, regulations and certifications it made on the program forms.

The Applicant is required to submit a signed Grant Agreement pursuant to School Facility Program Regulation Section 1859.90.4 for the project prior to or concurrent with a request for the release of funds.

County:

Santa Barbara

Application No:

APPLICANT DATA

Applicant: Montecito Union Elementary PTN: 69252 - 6

57/69252-00-001

School Name: Montecito Union Elementary

HISTORY OF PROJECT FUNDING

	F	B	Daniel and La	A college of the college of	State
	Fund	Proposition	Previously	Authorized	Apportionment
	Code		Authorized	This Action	This Action
State Share					
Mod/Add. Grant	001-2223	NA	\$	4,191,853.00	\$ 4,191,853.00
Mod/Add. Grant	951-570	51	\$ 4,191,853.00	(4,191,853.00)	
Applicant Share					
District Contribution			2,794,568.67		
Total			\$ 6,986,421.67 \$	0.00	\$ 4,191,853.00

Funding Sources: Proposition 51 Bonds/2016-Nov.; GF 2022/23

APPLICATION DATA			PROGRAM GRANT DATA		
Type of Project:	Eleme	ntary School	2 Stop Elevator	\$	297,514.00
Pupils Assigned Under 50 Yrs:	K-6:	0	Accessibility Fire Grant	\$	946,256.00
			Additional Stop Elevator	\$	26,778.00
Pupils Assigned Over 50 Yrs:	K-6:	350	Base Grant - Over 50Yr	\$	2,707,250.00
			Fire Detection	\$	63,350.00
			Project Assistance	\$	4,770.00
Recommended Acres:		9.5	Utilities	\$	145,935.00
Existing Acres:		10.0	Total State Share (60%)		4,191,853.00
			Applicant Share (40%)		2,794,568.67
			Total Project Cost	\$	6,986,421.67

STIPULATED TERMS & NEXT STEPS

Pursuant to the Board's action on November 28, 2022, the Applicant is required to submit a complete Fund Release Authorization (Form SAB 50-05) on or before February 26, 2023; otherwise, the apportionment will be rescinded without further Board action and will receive a new Unfunded Approval date of February 26, 2023.

The Form SAB 50-05 must be signed by the designated District Representative and must be received by the Office of Public School Construction prior to 11:59 p.m. on February 26, 2023. The form may be submitted electronically via OPSC Online or via email to OPSCApplicationReviewTeam@dgs.ca.gov. OPSC will continue to accept hard copy versions that are mailed or hand delivered to the Office of Public School Construction at 707 Third Street, 4th Floor, West Sacramento, CA 95605.

The Applicant shall ensure that it is in compliance with all applicable laws, regulations and certifications it made on the program forms.

The Applicant is required to submit a signed Grant Agreement pursuant to School Facility Program Regulation Section 1859.90.4 for the project prior to or concurrent with a request for the release of funds.

Applicant:Rosemead ElementaryPTN:64931 - 14Application No:57/64931-00-013County:Los Angeles

School Name: Shuey (Emma W.) Elementary

HISTORY	OF PROJ	ECT FUNDING
---------	---------	-------------

	Fund Code	Proposition	Previously Authorized	Authorized This Action	State Apportionment This Action
State Share					
Mod/Add. Grant	001-2223	NA	\$	2,311,898.00	\$ 2,311,898.00
Mod/Add. Grant	951-570	51	\$ 2,311,898.00	(2,311,898.00)	
Applicant Share					
District Contribution			1,541,265.33		
Total			\$ 3,853,163.33 \$	0.00	\$ 2,311,898.00

Funding Sources: Proposition 51 Bonds/2016-Nov.; GF 2022/23

APPLICATION DATA			PROGRAM GRANT DATA			
Type of Project:	Eleme	ntary School	Accessibility Fire Grant	\$	65,446.00	
Pupils Assigned Under 50 Yrs:	K-6:	180	Base Grant - Over 50Yr	\$	2,181,549.00	
Nor	n-Severe:	2	Fire Detection	\$	60,133.00	
			Project Assistance	\$	4,770.00	
Pupils Assigned Over 50 Yrs:	K-6:	143	Total State Share (60%)		2,311,898.00	
Nor	n-Severe:	3	Applicant Share (40%)		1,541,265.33	
			Total Project Cost	s <u> </u>	3,853,163.33	

Recommended Acres: 9.9
Existing Acres: 8.72

STIPULATED TERMS & NEXT STEPS

Pursuant to the Board's action on November 28, 2022, the Applicant is required to submit a complete Fund Release Authorization (Form SAB 50-05) on or before February 26, 2023; otherwise, the apportionment will be rescinded without further Board action and will receive a new Unfunded Approval date of February 26, 2023.

The Form SAB 50-05 must be signed by the designated District Representative and must be received by the Office of Public School Construction prior to 11:59 p.m. on February 26, 2023. The form may be submitted electronically via OPSC Online or via email to OPSCApplicationReviewTeam@dgs.ca.gov. OPSC will continue to accept hard copy versions that are mailed or hand delivered to the Office of Public School Construction at 707 Third Street, 4th Floor, West Sacramento, CA 95605.

The Applicant shall ensure that it is in compliance with all applicable laws, regulations and certifications it made on the program forms.

The Applicant is required to submit a signed Grant Agreement pursuant to School Facility Program Regulation Section 1859.90.4 for the project prior to or concurrent with a request for the release of funds.

Applicant:Rosemead ElementaryPTN:64931 - 14Application No:57/64931-00-014County:Los Angeles

School Name: Encinita Elementary

HISTORY	OF PROJE	CT FUNDING
---------	----------	------------

					State
	Fund	Proposition	Previously	Authorized	Apportionment
	Code		Authorized	This Action	This Action
State Share					
Mod/Add. Grant	001-2223	NA	\$	1,432,290.00	\$ 1,432,290.00
Mod/Add. Grant	951-570	51	\$ 1,432,290.00	(1,432,290.00)	
Applicant Share					
District Contribution			954,860.00		
Total			\$ 2,387,150.00 \$	0.00	\$ 1,432,290.00

Funding Sources: Proposition 51 Bonds/2016-Nov.; GF 2022/23

APPLICATION D	ATA		PROGRAM (RANT DATA	
Type of Project:	Eleme	ntary School	Accessibility Fire Grant	\$	41,578.00
Pupils Assigned Under 50 Yrs:	K-6:	202	Base Grant - Under 50Yr	\$	1,385,942.00
Non	n-Severe: 2	22	Project Assistance	\$	4,770.00
			Total State Share (60%)		1,432,290.00
			Applicant Share (40%)		954,860.00
			Total Project Cost	\$	2,387,150.00

Recommended Acres: 9.9
Existing Acres: 7.87

STIPULATED TERMS & NEXT STEPS

Pursuant to the Board's action on November 28, 2022, the Applicant is required to submit a complete Fund Release Authorization (Form SAB 50-05) on or before February 26, 2023; otherwise, the apportionment will be rescinded without further Board action and will receive a new Unfunded Approval date of February 26, 2023.

The Form SAB 50-05 must be signed by the designated District Representative and must be received by the Office of Public School Construction prior to 11:59 p.m. on February 26, 2023. The form may be submitted electronically via OPSC Online or via email to OPSCApplicationReviewTeam@dgs.ca.gov. OPSC will continue to accept hard copy versions that are mailed or hand delivered to the Office of Public School Construction at 707 Third Street, 4th Floor, West Sacramento, CA 95605.

The Applicant shall ensure that it is in compliance with all applicable laws, regulations and certifications it made on the program forms.

The Applicant is required to submit a signed Grant Agreement pursuant to School Facility Program Regulation Section 1859.90.4 for the project prior to or concurrent with a request for the release of funds.

Applicant:Castro Valley UnifiedPTN:61150 - 93Application No:57/61150-00-027County:Alameda

School Name: Castro Valley High

HISTORY OF PROJECT FUNDING

	Fund Code	Proposition		Previously Authorized	Authorized This Action	State Apportionment This Action
State Share						
Mod/Add. Grant	001-2223	NA		\$	6,397,149.00	\$ 6,397,149.00
Mod/Add. Grant	951-570	51	\$	6,397,149.00	(6,397,149.00)	
Applicant Share						
District Contribution				4,264,766.00		
Total			\$	10,661,915.00 \$	0.00	\$ 6,397,149.00
			_=			

Funding Sources: Proposition 51 Bonds/2016-Nov.; GF 2022/23

APPLICATION DATA		PROGRAM GRA	NI DAIA	
Type of Project:	High School	Accessibility Fire Grant	\$	158,559.00
Pupils Assigned Under 50 Yrs:		Base Grant - Over 50Yr	\$	5,285,314.00
9-12	0	Fire Detection	\$	89,386.00
Non-Severe:	0	Urban / Security / Impacted Site	\$	863,890.00
		Total State Share (60%)		6,397,149.00
Pupils Assigned Over 50 Yrs:		Applicant Share (40%)		4,264,766.00
9-12	492	Total Project Cost	\$	10,661,915.00

66.1

Non-Severe:

1

Recommended Acres: 66.1 **Existing Acres:** 36.99

STIPULATED TERMS & NEXT STEPS

Pursuant to the Board's action on November 28, 2022, the Applicant is required to submit a complete Fund Release Authorization (Form SAB 50-05) on or before February 26, 2023; otherwise, the apportionment will be rescinded without further Board action and will receive a new Unfunded Approval date of February 26, 2023.

The Form SAB 50-05 must be signed by the designated District Representative and must be received by the Office of Public School Construction prior to 11:59 p.m. on February 26, 2023. The form may be submitted electronically via OPSC Online or via email to OPSCApplicationReviewTeam@dgs.ca.gov. OPSC will continue to accept hard copy versions that are mailed or hand delivered to the Office of Public School Construction at 707 Third Street, 4th Floor, West Sacramento, CA 95605.

The Applicant shall ensure that it is in compliance with all applicable laws, regulations and certifications it made on the program forms.

The Applicant is required to submit a signed Grant Agreement pursuant to School Facility Program Regulation Section 1859.90.4 for the project prior to or concurrent with a request for the release of funds.

 Applicant:
 Garden Grove Unified
 PTN:
 66522 - 278

 Application No:
 57/66522-00-093
 County:
 Orange

School Name: Brookhurst Elementary

|--|

	Fund Code	Proposition	Previously Authorized	Authorized This Action	State Apportionment This Action
State Share					
Mod/Add. Grant	001-2223	NA	\$	1,027,128.00	\$ 1,027,128.00
Mod/Add. Grant	951-570	51	\$ 1,027,128.00	(1,027,128.00)	
Applicant Share					
District Contribution			684,752.00		
Total			\$ 1,711,880.00 \$	0.00	\$ 1,027,128.00

Funding Sources: Proposition 51 Bonds/2016-Nov.; GF 2022/23

APPLICATION DATA			PROGRAM GRANT DATA			
Type of Project:	Elemer	ntary School	Accessibility Fire Grant	\$	26,249.00	
Pupils Assigned Under 50 Yrs:	K-6:	19	Base Grant - Over 50Yr	\$	874,974.00	
Nor	n-Severe:	9	Fire Detection	\$	20,908.00	
			Small Size Project	\$	104,997.00	
Pupils Assigned Over 50 Yrs:	K-6:	43	Total State Share (60%)		1,027,128.00	
Noi	n-Severe:	20	Applicant Share (40%)		684,752.00	
			Total Project Cost	<u> </u>	1,711,880.00	

Recommended Acres: 8.6
Existing Acres: 9.0

STIPULATED TERMS & NEXT STEPS

Pursuant to the Board's action on November 28, 2022, the Applicant is required to submit a complete Fund Release Authorization (Form SAB 50-05) on or before February 26, 2023; otherwise, the apportionment will be rescinded without further Board action and will receive a new Unfunded Approval date of February 26, 2023.

The Form SAB 50-05 must be signed by the designated District Representative and must be received by the Office of Public School Construction prior to 11:59 p.m. on February 26, 2023. The form may be submitted electronically via OPSC Online or via email to OPSCApplicationReviewTeam@dgs.ca.gov. OPSC will continue to accept hard copy versions that are mailed or hand delivered to the Office of Public School Construction at 707 Third Street, 4th Floor, West Sacramento, CA 95605.

The Applicant shall ensure that it is in compliance with all applicable laws, regulations and certifications it made on the program forms.

The Applicant is required to submit a signed Grant Agreement pursuant to School Facility Program Regulation Section 1859.90.4 for the project prior to or concurrent with a request for the release of funds.

 Applicant:
 Roseville Joint Union High
 PTN:
 66928 - 152

 Application No:
 57/66928-00-005
 County:
 Placer

School Name: Roseville High

HISTORY OF PROJECT FUNDING

	Fund Code	Proposition	Previously Authorized	Authorized This Action		State Apportionment This Action
State Share						
Mod/Add. Grant	001-2223	NA	\$	10,374,329.00	\$	10,374,329.00
Mod/Add. Grant	951-570	51	\$ 10,374,329.00	(10,374,329.00)		
Applicant Share						
District Contribution			6,916,219.33			
Total			\$ 17,290,548.33 \$	0.00	\$	10,374,329.00
E	D 54 D		 - 0000/00		_	

Funding Sources: Proposition 51 Bonds/2016-Nov.; GF 2022/23

APPLICATION DATA		PROGRAM (GRANT DATA	
Type of Project:	High School	Accessibility Fire Grant	\$	297,182.00
Pupils Assigned Under 50 Yrs:		Base Grant - Over 50Yr	\$	9,906,069.00
9-12	0	Fire Detection	\$	171,078.00
Non-Severe:	12	Total State Share (60%)		10,374,329.00
Severe:	3	Applicant Share (40%)		6,916,219.33
		Total Project Cost	\$	17,290,548.33

Pupils Assigned Over 50 Yrs:

9-12 866

Non-Severe: 16

Severe: 7

Recommended Acres: 49.6 Existing Acres: 44.5

STIPULATED TERMS & NEXT STEPS

Pursuant to the Board's action on November 28, 2022, the Applicant is required to submit a complete Fund Release Authorization (Form SAB 50-05) on or before February 26, 2023; otherwise, the apportionment will be rescinded without further Board action and will receive a new Unfunded Approval date of February 26, 2023.

The Form SAB 50-05 must be signed by the designated District Representative and must be received by the Office of Public School Construction prior to 11:59 p.m. on February 26, 2023. The form may be submitted electronically via OPSC Online or via email to OPSCApplicationReviewTeam@dgs.ca.gov. OPSC will continue to accept hard copy versions that are mailed or hand delivered to the Office of Public School Construction at 707 Third Street, 4th Floor, West Sacramento, CA 95605.

The Applicant shall ensure that it is in compliance with all applicable laws, regulations and certifications it made on the program forms.

The Applicant is required to submit a signed Grant Agreement pursuant to School Facility Program Regulation Section 1859.90.4 for the project prior to or concurrent with a request for the release of funds.

APPLICANT DATA

68023 - 107 **Applicant:** Chula Vista Elementary PTN: 57/68023-00-018 San Diego **Application No:** County:

School Name: Harborside Elementary

HISTORY	OF PROJE	CT FUNDING
---------	----------	------------

	Fund Code	Proposition		Previously Authorized	Authorized This Action		State Apportionment This Action
State Share							
Mod/Add. Grant	001-2223	NA		\$	1,959,220.00	\$	1,959,220.00
Mod/Add. Grant	951-570	51	\$	1,959,220.00	(1,959,220.00)		
Applicant Share							
District Contribution				1,306,146.67			
Total			\$	3,265,366.67 \$	0.00	\$	1,959,220.00
E	D 54 D	I - 10040 N	=	0000/00		=	

Funding Sources: Proposition 51 Bonds/2016-Nov.; GF 2022/23

APPLICATION DATA			PROGRAM GRANT DATA			
Type of Project:	Eleme	ntary School	Accessibility Fire Grant	\$	55,358.00	
Pupils Assigned Under 50 Yrs:	K-6:	275	Base Grant - Under 50Yr	\$	1,845,263.00	
Non	-Severe:	13	Fire Detection	\$	58,599.00	
	Severe:	9	Total State Share (60%)		1,959,220.00	
			Applicant Share (40%)		1,306,146.67	
			Total Project Cost	\$	3.265.366.67	

12.4 **Recommended Acres: Existing Acres:** 8.01

STIPULATED TERMS & NEXT STEPS

Pursuant to the Board's action on November 28, 2022, the Applicant is required to submit a complete Fund Release Authorization (Form SAB 50-05) on or before February 26, 2023; otherwise, the apportionment will be rescinded without further Board action and will receive a new Unfunded Approval date of February 26, 2023.

The Form SAB 50-05 must be signed by the designated District Representative and must be received by the Office of Public School Construction prior to 11:59 p.m. on February 26, 2023. The form may be submitted electronically via OPSC Online or via email to OPSCApplicationReviewTeam@dgs.ca.gov. OPSC will continue to accept hard copy versions that are mailed or hand delivered to the Office of Public School Construction at 707 Third Street, 4th Floor, West Sacramento, CA 95605.

The Applicant shall ensure that it is in compliance with all applicable laws, regulations and certifications it made on the program forms.

The Applicant is required to submit a signed Grant Agreement pursuant to School Facility Program Regulation Section 1859.90.4 for the project prior to or concurrent with a request for the release of funds.

0.00 \$

1,074,283.00

School Name:

Total

APPLICANT DATA

Applicant: Chula Vista Elementary PTN: 68023 - 124 57/68023-00-019 San Diego **Application No:** County:

Sunnyside Elementary

					State
	Fund	Proposition	Previously	Authorized	Apportionment
	Code		Authorized	This Action	This Action
State Share					
Mod/Add. Grant	001-2223	NA	\$	1,074,283.00	\$ 1,074,283.00
Mod/Add. Grant	951-570	51	\$ 1,074,283.00	(1,074,283.00)	
Applicant Share					
District Contribution			716,188.67		

1.790.471.67 \$

HISTORY OF PROJECT FUNDING

Proposition 51 Bonds/2016-Nov.; GF 2022/23 **Funding Sources:**

APPLICATION DATA			PROGRAM GRANT DATA			
Type of Project:	Eleme	ntary School	Accessibility Fire Grant	\$	29,232.00	
Pupils Assigned Under 50 Yrs:	K-6:	175	Base Grant - Under 50Yr	\$	974,400.00	
			Fire Detection	\$	31,675.00	
			Small Size Project	\$	38,976.00	
			Total State Share (60%)		1,074,283.00	
Recommended Acres:		9.8	Applicant Share (40%)		716,188.67	
Existing Acres:		8.77	Total Project Cost	\$	1,790,471.67	

STIPULATED TERMS & NEXT STEPS

Pursuant to the Board's action on November 28, 2022, the Applicant is required to submit a complete Fund Release Authorization (Form SAB 50-05) on or before February 26, 2023; otherwise, the apportionment will be rescinded without further Board action and will receive a new Unfunded Approval date of February 26, 2023.

The Form SAB 50-05 must be signed by the designated District Representative and must be received by the Office of Public School Construction prior to 11:59 p.m. on February 26, 2023. The form may be submitted electronically via OPSC Online or via email to OPSCApplicationReviewTeam@dgs.ca.gov. OPSC will continue to accept hard copy versions that are mailed or hand delivered to the Office of Public School Construction at 707 Third Street, 4th Floor, West Sacramento, CA 95605.

The Applicant shall ensure that it is in compliance with all applicable laws, regulations and certifications it made on the program forms.

The Applicant is required to submit a signed Grant Agreement pursuant to School Facility Program Regulation Section 1859.90.4 for the project prior to or concurrent with a request for the release of funds.

PROGRAM GRANT DATA

APPLICANT DATA

Applicant:San Ramon Valley UnifiedPTN:61804 - 146Application No:57/61804-00-042County:Contra Costa

School Name: San Ramon Valley High

HISTORY OF PROJECT FUNDING	HISTORY	OF PROJECT	FUNDING
----------------------------	---------	------------	---------

	Fund Code	Proposition	Previously Authorized	Authorized This Action	State Apportionment This Action
State Share					
Mod/Add. Grant	001-2223	NA	\$	1,755,117.00	\$ 1,755,117.00
Mod/Add. Grant	951-570	51	\$ 1,755,117.00	(1,755,117.00)	
Applicant Share					
District Contribution			1,170,078.00		
Total			\$ 2,925,195.00 \$	0.00	\$ 1,755,117.00

Funding Sources: Proposition 51 Bonds/2016-Nov.; GF 2022/23

APPLICATION DATA

AIT LIGATION DATA		I NOONAM V	SINAIN DAIA	
Type of Project:	High School	Accessibility Fire Grant	\$	49,209.00
Pupils Assigned Under 50 Yrs:		Base Grant - Over 50Yr	\$	1,640,296.00
9-12	148	Small Size Project	\$	65,612.00
Severe:	2	Total State Share (60%)		1,755,117.00
		Applicant Share (40%)		1,170,078.00
Pupils Assigned Over 50 Yrs:		Total Project Cost	\$	2,925,195.00

9-12 41 **Severe**: 1

Recommended Acres: 52.6 Existing Acres: 32.1

STIPULATED TERMS & NEXT STEPS

Pursuant to the Board's action on November 28, 2022, the Applicant is required to submit a complete Fund Release Authorization (Form SAB 50-05) on or before February 26, 2023; otherwise, the apportionment will be rescinded without further Board action and will receive a new Unfunded Approval date of February 26, 2023.

The Form SAB 50-05 must be signed by the designated District Representative and must be received by the Office of Public School Construction prior to 11:59 p.m. on February 26, 2023. The form may be submitted electronically via OPSC Online or via email to OPSCApplicationReviewTeam@dgs.ca.gov. OPSC will continue to accept hard copy versions that are mailed or hand delivered to the Office of Public School Construction at 707 Third Street, 4th Floor, West Sacramento, CA 95605.

The Applicant shall ensure that it is in compliance with all applicable laws, regulations and certifications it made on the program forms.

The Applicant is required to submit a signed Grant Agreement pursuant to School Facility Program Regulation Section 1859.90.4 for the project prior to or concurrent with a request for the release of funds.

 Applicant:
 Newport-Mesa Unified
 PTN:
 66597 - 233

 Application No:
 57/66597-00-046
 County:
 Orange

School Name: Newport Heights Elementary

HISTORY OF PROJECT FUNDING

	Fund Code	Proposition		Previously Authorized	Authorized This Action		State Apportionment This Action
State Share							
Mod/Add. Grant	001-2223	NA		\$	607,638.00	\$	607,638.00
Mod/Add. Grant	951-570	51	\$	607,638.00	(607,638.00)		
Applicant Share							
District Contribution				405,092.00			
Total			\$	1,012,730.00 \$	0.00	\$	607,638.00
			_=			=	

Funding Sources: Proposition 51 Bonds/2016-Nov.; GF 2022/23

APPLICATION DATA			PROGRAM GRANT DATA			
Type of Project:	Elemer	ntary School	Accessibility Fire Grant	\$	15,577.00	
Pupils Assigned Under 5	0 Yrs:		Base Grant - Over 50Yr	\$	519,235.00	
	Non-Severe:	0	Fire Detection	\$	10,518.00	
	Severe:	0	Small Size Project	\$	62,308.00	
			Total State Share (60%)		607,638.00	
Pupils Assigned Over 50 Yrs:			Applicant Share (40%)		405,092.00	
	Non-Severe:	30	Total Project Cost	\$	1,012,730.00	

Severe: 1

Recommended Acres: 9.5
Existing Acres: 8.24

STIPULATED TERMS & NEXT STEPS

Pursuant to the Board's action on November 28, 2022, the Applicant is required to submit a complete Fund Release Authorization (Form SAB 50-05) on or before February 26, 2023; otherwise, the apportionment will be rescinded without further Board action and will receive a new Unfunded Approval date of February 26, 2023.

The Form SAB 50-05 must be signed by the designated District Representative and must be received by the Office of Public School Construction prior to 11:59 p.m. on February 26, 2023. The form may be submitted electronically via OPSC Online or via email to OPSCApplicationReviewTeam@dgs.ca.gov. OPSC will continue to accept hard copy versions that are mailed or hand delivered to the Office of Public School Construction at 707 Third Street, 4th Floor, West Sacramento, CA 95605.

The Applicant shall ensure that it is in compliance with all applicable laws, regulations and certifications it made on the program forms.

The Applicant is required to submit a signed Grant Agreement pursuant to School Facility Program Regulation Section 1859.90.4 for the project prior to or concurrent with a request for the release of funds.

 Applicant:
 Riverside Unified
 PTN:
 67215 - 260

 Application No:
 57/67215-00-036
 County:
 Riverside

School Name: Highgrove Elementary

HISTORY OF PROJECT FUNDING

						State
Fund	Proposition		Previously	Authorized		Apportionment
Code			Authorized	This Action		This Action
001-2223	NA		\$	2,218,515.00	\$	2,218,515.00
951-570	51	\$	2,218,515.00	(2,218,515.00)		
			1,479,010.00			
		\$	3,697,525.00 \$	0.00	\$	2,218,515.00
	Code 001-2223	Code 001-2223 NA	Code 001-2223 NA 951-570 51 \$	Code Authorized 001-2223 NA \$ 951-570 51 \$ 2,218,515.00 1,479,010.00	Code Authorized This Action 001-2223 NA \$ 2,218,515.00 951-570 51 \$ 2,218,515.00 (2,218,515.00) 1,479,010.00	Code Authorized This Action 001-2223 NA \$ 2,218,515.00 \$ 951-570 51 \$ 2,218,515.00 (2,218,515.00) 1,479,010.00 \$ 2,218,515.00

Funding Sources: Proposition 51 Bonds/2016-Nov.; GF 2022/23

APPLICATION DATA			PROGRAM GRANT DATA			
Type of Project:	Eleme	ntary School	Accessibility Fire Grant	\$	62,640.00	
Pupils Assigned Under 50 Yrs:	K-6:	375	Base Grant - Under 50Yr	\$	2,088,000.00	
			Fire Detection	\$	67,875.00	
			Total State Share (60%)		2,218,515.00	
			Applicant Share (40%)		1,479,010.00	
Recommended Acres:		12.7	Total Project Cost	\$	3,697,525.00	
Existing Acres:		10.3				

STIPULATED TERMS & NEXT STEPS

Pursuant to the Board's action on November 28, 2022, the Applicant is required to submit a complete Fund Release Authorization (Form SAB 50-05) on or before February 26, 2023; otherwise, the apportionment will be rescinded without further Board action and will receive a new Unfunded Approval date of February 26, 2023.

The Form SAB 50-05 must be signed by the designated District Representative and must be received by the Office of Public School Construction prior to 11:59 p.m. on February 26, 2023. The form may be submitted electronically via OPSC Online or via email to OPSCApplicationReviewTeam@dgs.ca.gov. OPSC will continue to accept hard copy versions that are mailed or hand delivered to the Office of Public School Construction at 707 Third Street, 4th Floor, West Sacramento, CA 95605.

The Applicant shall ensure that it is in compliance with all applicable laws, regulations and certifications it made on the program forms.

The Applicant is required to submit a signed Grant Agreement pursuant to School Facility Program Regulation Section 1859.90.4 for the project prior to or concurrent with a request for the release of funds.

APPLICANT DATA

Applicant: Reef-Sunset Unified PTN: 73932 - 33 57/73932-00-010 **Application No:** County: Kings

School Name: Reef Sunset Middle

HISTORY OF PROJECT FUNDING

	Fund Code	Proposition	Previously Authorized	Authorized This Action	State Apportionment This Action
State Share					
Mod/Add. Grant	001-2223	NA	\$	2,018,061.00	\$ 2,018,061.00
Mod/Add. Grant	951-570	51	\$ 2,018,061.00	(2,018,061.00)	
Applicant Share					
District Contribution			1,345,374.00		
Total			\$ 3,363,435.00 \$	0.00	\$ 2,018,061.00

Proposition 51 Bonds/2016-Nov.; GF 2022/23 **Funding Sources:**

APPLICATION DATA		PROGRAM O	RANT DATA	
Type of Project:	Middle School	Accessibility Fire Grant	\$	57,084.00
Pupils Assigned Under 50 Yrs:		Base Grant - Under 50Yr	\$	1,902,794.00
7-8	303	Fire Detection	\$	58,183.00
Non-Severe	: 10	Total State Share (60%)		2,018,061.00
		Applicant Share (40%)		1,345,374.00
		Total Project Cost	\$	3,363,435.00

10.7 **Recommended Acres: Existing Acres:** 15.7

STIPULATED TERMS & NEXT STEPS

Pursuant to the Board's action on November 28, 2022, the Applicant is required to submit a complete Fund Release Authorization (Form SAB 50-05) on or before February 26, 2023; otherwise, the apportionment will be rescinded without further Board action and will receive a new Unfunded Approval date of February 26, 2023.

The Form SAB 50-05 must be signed by the designated District Representative and must be received by the Office of Public School Construction prior to 11:59 p.m. on February 26, 2023. The form may be submitted electronically via OPSC Online or via email to OPSCApplicationReviewTeam@dgs.ca.gov. OPSC will continue to accept hard copy versions that are mailed or hand delivered to the Office of Public School Construction at 707 Third Street, 4th Floor, West Sacramento, CA 95605.

The Applicant shall ensure that it is in compliance with all applicable laws, regulations and certifications it made on the program forms.

The Applicant is required to submit a signed Grant Agreement pursuant to School Facility Program Regulation Section 1859.90.4 for the project prior to or concurrent with a request for the release of funds.

School Name:

APPLICANT DATA

Applicant:Castro Valley UnifiedPTN:61150 - 89Application No:57/61150-00-028County:Alameda

HISTORY OF PROJECT FUNDING

	Fund Code	Proposition		Previously Authorized	Authorized This Action		State Apportionment This Action
State Share							
Mod/Add. Grant	001-2223	NA		\$	240,518.00	\$	240,518.00
Mod/Add. Grant	951-570	51	\$	240,518.00	(240,518.00)		
Applicant Share							
District Contribution				160,345.33			
Total			\$	400,863.33 \$	0.00	\$	240,518.00
			_=			_	

Funding Sources: Proposition 51 Bonds/2016-Nov.; GF 2022/23

Palomares Elementary

APPLICATION DATA			PROGRAM GRANT DATA			
Type of Project:	Eleme	ntary School	Accessibility Fire Grant	\$	6,274.00	
Pupils Assigned Under 50 Yrs:	K-6:	7	Base Grant - Over 50Yr	\$	209,146.00	
			Small Size Project	\$	25,098.00	
Pupils Assigned Over 50 Yrs:	K-6:	22	Total State Share (60%)		240,518.00	
			Applicant Share (40%)		160,345.33	
			Total Project Cost	\$	400,863.33	
Pacammandad Acros		3 /				

Recommended Acres: 3.4
Existing Acres: 4.0

STIPULATED TERMS & NEXT STEPS

Pursuant to the Board's action on November 28, 2022, the Applicant is required to submit a complete Fund Release Authorization (Form SAB 50-05) on or before February 26, 2023; otherwise, the apportionment will be rescinded without further Board action and will receive a new Unfunded Approval date of February 26, 2023.

The Form SAB 50-05 must be signed by the designated District Representative and must be received by the Office of Public School Construction prior to 11:59 p.m. on February 26, 2023. The form may be submitted electronically via OPSC Online or via email to OPSCApplicationReviewTeam@dgs.ca.gov. OPSC will continue to accept hard copy versions that are mailed or hand delivered to the Office of Public School Construction at 707 Third Street, 4th Floor, West Sacramento, CA 95605.

The Applicant shall ensure that it is in compliance with all applicable laws, regulations and certifications it made on the program forms.

The Applicant is required to submit a signed Grant Agreement pursuant to School Facility Program Regulation Section 1859.90.4 for the project prior to or concurrent with a request for the release of funds.

SAB Meeting:

November 28, 2022

APPLICANT DATA

Applicant:San Ramon Valley UnifiedPTN:61804 - 114Application No:57/61804-00-041County:Contra Costa

School Name: California High

HISTORY OF PROJECT FUNDING	HISTORY	OF PROJECT	FUNDING
----------------------------	---------	------------	---------

	Fund Code	Proposition	Previously Authorized	Authorized This Action	State Apportionment This Action
State Share					
Mod/Add. Grant	001-2223	NA	\$	1,885,633.00	\$ 1,885,633.00
Mod/Add. Grant	951-570	51	\$ 1,885,633.00	(1,885,633.00)	
Applicant Share					
District Contribution			1,257,088.67		
Total			\$ 3,142,721.67 \$	0.00	\$ 1,885,633.00

Funding Sources: Proposition 51 Bonds/2016-Nov.; GF 2022/23

APPLICATION DATA		PROGRAM (SRANT DATA	
Type of Project:	High School	Accessibility Fire Grant	\$	54,921.00
Pupils Assigned Under 50 Yrs:		Base Grant - Under 50Yr	\$	1,830,712.00
9-12	219	Total State Share (60%)		1,885,633.00
Non-Severe:	6	Applicant Share (40%)		1,257,088.67
Severe:	4	Total Project Cost	\$	3,142,721.67

Recommended Acres: 63.3 Existing Acres: 40.0

STIPULATED TERMS & NEXT STEPS

Pursuant to the Board's action on November 28, 2022, the Applicant is required to submit a complete Fund Release Authorization (Form SAB 50-05) on or before February 26, 2023; otherwise, the apportionment will be rescinded without further Board action and will receive a new Unfunded Approval date of February 26, 2023.

The Form SAB 50-05 must be signed by the designated District Representative and must be received by the Office of Public School Construction prior to 11:59 p.m. on February 26, 2023. The form may be submitted electronically via OPSC Online or via email to OPSCApplicationReviewTeam@dgs.ca.gov. OPSC will continue to accept hard copy versions that are mailed or hand delivered to the Office of Public School Construction at 707 Third Street, 4th Floor, West Sacramento, CA 95605.

The Applicant shall ensure that it is in compliance with all applicable laws, regulations and certifications it made on the program forms.

The Applicant is required to submit a signed Grant Agreement pursuant to School Facility Program Regulation Section 1859.90.4 for the project prior to or concurrent with a request for the release of funds.

 Applicant:
 Sanger Unified
 PTN:
 62414 - 140

 Application No:
 57/62414-00-018
 County:
 Fresno

School Name: Washington Academic Middle

HISTORY	OF PROJ	ECT FUNDING
---------	---------	-------------

	Fund Code	Proposition		Previously Authorized	Authorized This Action	State Apportionment This Action
State Share						
Mod/Add. Grant	001-2223	NA		\$	1,269,282.00	\$ 1,269,282.00
Mod/Add. Grant	951-570	51	\$	1,269,282.00	(1,269,282.00)	
Applicant Share						
District Contribution				846,188.00		
Total			\$	2,115,470.00 \$	0.00	\$ 1,269,282.00
F	D		=	. 0000/00		

Funding Sources: Proposition 51 Bonds/2016-Nov.; GF 2022/23

APPLICATION D	AIA		PROGRAM (RANI DATA	
Type of Project:	N	/liddle School	Accessibility Fire Grant	\$	35,587.00
Pupils Assigned Under 50 Yrs:			Base Grant - Over 50Yr	\$	1,186,245.00
	7-8:	0	Small Size Project	\$	47,450.00
			Total State Share (60%)	<u></u>	1,269,282.00
Pupils Assigned Over 50 Yrs:			Applicant Share (40%)		846,188.00
	7-8:	145	Total Project Cost	\$	2,115,470.00

Recommended Acres: 32.8 Existing Acres: 42.6

STIPULATED TERMS & NEXT STEPS

Pursuant to the Board's action on November 28, 2022, the Applicant is required to submit a complete Fund Release Authorization (Form SAB 50-05) on or before February 26, 2023; otherwise, the apportionment will be rescinded without further Board action and will receive a new Unfunded Approval date of February 26, 2023.

The Form SAB 50-05 must be signed by the designated District Representative and must be received by the Office of Public School Construction prior to 11:59 p.m. on February 26, 2023. The form may be submitted electronically via OPSC Online or via email to OPSCApplicationReviewTeam@dgs.ca.gov. OPSC will continue to accept hard copy versions that are mailed or hand delivered to the Office of Public School Construction at 707 Third Street, 4th Floor, West Sacramento, CA 95605.

The Applicant shall ensure that it is in compliance with all applicable laws, regulations and certifications it made on the program forms.

The Applicant is required to submit a signed Grant Agreement pursuant to School Facility Program Regulation Section 1859.90.4 for the project prior to or concurrent with a request for the release of funds.

Applicant:Manhattan Beach UnifiedPTN:75333 - 19Application No:57/75333-00-007County:Los Angeles

School Name: Mira Costa High

HISTORY OF PROJECT FUNDING

					State
	Fund	Proposition	Previously	Authorized	Apportionment
	Code		Authorized	This Action	This Action
State Share					
Mod/Add. Grant	001-2223	NA	\$	3,350,593.00	\$ 3,350,593.00
Mod/Add. Grant	951-570	51	\$ 3,350,593.00	(3,350,593.00)	
Applicant Share					
District Contribution			2,233,728.67		
Total			\$ 5,584,321.67 \$	0.00	\$ 3,350,593.00

Funding Sources: Proposition 51 Bonds/2016-Nov.; GF 2022/23

APPLICATION DATA		PROGRAM (GRANT DATA	
Type of Project:	High School	Accessibility Fire Grant	\$	91,099.00
Pupils Assigned Under 50 Yrs:		Base Grant - Over 50Yr	\$	3,036,621.00
Non-Severe:	16	Fire Detection	\$	63,412.00
Severe:	3	Small Size Project	\$	121,465.00
		Utilities	\$	37,996.00
Pupils Assigned Over 50 Yrs:		Total State Share (60%)		3,350,593.00
Non-Severe:	150	Applicant Share (40%)		2,233,728.67
Severe:	13	Total Project Cost	\$	5,584,321.67

Recommended Acres: 60.8 Existing Acres: 37.0

STIPULATED TERMS & NEXT STEPS

Pursuant to the Board's action on November 28, 2022, the Applicant is required to submit a complete Fund Release Authorization (Form SAB 50-05) on or before February 26, 2023; otherwise, the apportionment will be rescinded without further Board action and will receive a new Unfunded Approval date of February 26, 2023.

The Form SAB 50-05 must be signed by the designated District Representative and must be received by the Office of Public School Construction prior to 11:59 p.m. on February 26, 2023. The form may be submitted electronically via OPSC Online or via email to OPSCApplicationReviewTeam@dgs.ca.gov. OPSC will continue to accept hard copy versions that are mailed or hand delivered to the Office of Public School Construction at 707 Third Street, 4th Floor, West Sacramento, CA 95605.

The Applicant shall ensure that it is in compliance with all applicable laws, regulations and certifications it made on the program forms.

The Applicant is required to submit a signed Grant Agreement pursuant to School Facility Program Regulation Section 1859.90.4 for the project prior to or concurrent with a request for the release of funds.

Applicant:Monterey Peninsula UnifiedPTN:66092 - 0103Application No:57/66092-00-042County:Monterey

School Name: Central Coast Community Day Middle

|--|

						State
	Fund	Proposition		Previously	Authorized	Apportionment
	Code			Authorized	This Action	This Action
State Share						
Mod/Add. Grant	001-2223	NA		\$	67,124.00	\$ 67,124.00
Mod/Add. Grant	951-570	51	\$	67,124.00	(67,124.00)	
Applicant Share						
District Contribution				44,749.33		
Total			\$	111,873.33 \$	0.00	\$ 67,124.00
Funding Sources:	Proposition 51 Be	onds/2016-Nov	· GE	2022/23		

Funding Sources: Proposition 51 Bonds/2016-Nov.; GF 2022/2

APPLICATION DA	ATA		PROGRAM	GRANT DATA	
Type of Project:	Mi	iddle School	Accessibility Fire Grant	\$	1,718.00
Pupils Assigned Under 50 Yrs:			Base Grant - Over 50Yr	\$	57,267.00
	7-8:	0	Fire Detection	\$	1,267.00
			Small Size Project	\$	6,872.00
Pupils Assigned Over 50 Yrs:			Total State Share (60%)		67,124.00
	7-8:	7	Applicant Share (40%)		44,749.33
			Total Project Cost	\$	111,873.33

Recommended Acres: 0.7
Existing Acres: 0.7

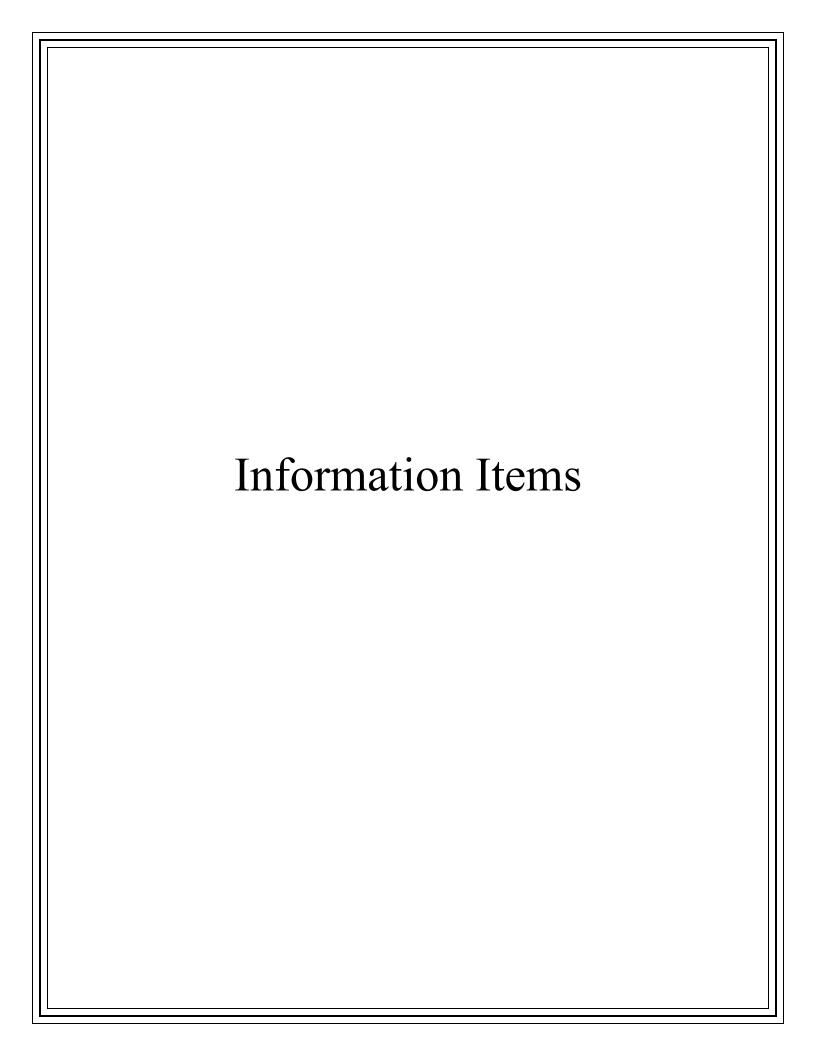
STIPULATED TERMS & NEXT STEPS

Pursuant to the Board's action on November 28, 2022, the Applicant is required to submit a complete Fund Release Authorization (Form SAB 50-05) on or before February 26, 2023; otherwise, the apportionment will be rescinded without further Board action and will receive a new Unfunded Approval date of February 26, 2023.

The Form SAB 50-05 must be signed by the designated District Representative and must be received by the Office of Public School Construction prior to 11:59 p.m. on February 26, 2023. The form may be submitted electronically via OPSC Online or via email to OPSCApplicationReviewTeam@dgs.ca.gov. OPSC will continue to accept hard copy versions that are mailed or hand delivered to the Office of Public School Construction at 707 Third Street, 4th Floor, West Sacramento, CA 95605.

The Applicant shall ensure that it is in compliance with all applicable laws, regulations and certifications it made on the program forms.

The Applicant is required to submit a signed Grant Agreement pursuant to School Facility Program Regulation Section 1859.90.4 for the project prior to or concurrent with a request for the release of funds.



TENTATIVE WORKLOAD

January 2023

ACTION ITEMS

Annual Adjustments to School Facility Program Grants

REPORTS, DISCUSSION and INFORMATION ITEMS

Standard Information Items

FINANCIAL REPORTS

Status of Fund Releases Status of Funds

TENTATIVE WORKLOAD

February 2023

ACTION ITEMS

REPORTS, DISCUSSION and INFORMATION ITEMS

Standard Information Items

FINANCIAL REPORTS

Status of Fund Releases Status of Funds

TENTATIVE WORKLOAD

March 2023

ACTION ITEMS

REPORTS, DISCUSSION and INFORMATION ITEMS

Standard Information Items

FINANCIAL REPORTS

Status of Fund Releases
Status of Funds

APPEALS

Received as of October 31, 2022

Appeal Received Date	<u>District/County</u>	Tentative SAB Date*	<u>Description</u>
10/17/2017	San Bernardino City USD/San Bernardino	TBD	District requests OPSC to accept \$870,618 in expenditures for three SFP modernization projects.
6/23/2022	Wasco Union ESD/Kern	TBD	District requests funding for a new construction project based on an enrollment period that is different from the enrollment period in which the application was processed.
7/25/2022	Shoreline USD/Marin	January 2023	District requests a change in scope approval for a Career Technical Education Facilities Program project. The change involves several adjustments to the square footage of several facilities in the project.
8/16/2022	Sequoia Union High SD/San Mateo	January 2023	District requests to fund a new construction application based on the 2021-2022 enrollment year.
9/21/2022	Los Angeles USD/Los Angeles	February 2023	District requests allowance for design contingency costs for Facility Hardship Program applications for rehabilitation funding.
9/29/2022	Santa Ana USD/Orange	February 2023	District requests a change in scope approval for a modernization project. The change involves modernizing three buildings instead of modernizing eight buildings.
10/7/2022	Los Angeles USD/Los Angeles	January 2023	District requests equipment substitutions for an SAB-approved Career Technical Education Facilities Program funding application.

^{*}Please note: Tentative SAB Date is not a guaranteed meeting date and may be subject to change.

STATE ALLOCATION BOARD MEETING DATES

The remaining State Allocation Board (SAB) meeting dates for the 2023 calendar year are as follows:

Board Date	Type of Meeting
January 25, 2023*	Monthly (Consent/Appeals/Action)
February 22, 2023*	Monthly (Consent/Appeals/Action)
March 22, 2023*	Monthly (Consent/Appeals/Action)
April 26, 2023*	Monthly (Consent/Appeals/Action)
May 24, 2023*	Monthly (Consent/Appeals/Action)
June 28, 2023*	Monthly (Consent/Appeals/Action)
July 26, 2023*	Monthly (Consent/Appeals/Action)
August 23, 2023*	Monthly (Consent/Appeals/Action)
September 27, 2023*	Monthly (Consent/Appeals/Action)
October 25, 2023*	Monthly (Consent/Appeals/Action)
December 2023*	Monthly (Consent/Appeals/Action)

^{*}The projected dates and time will be determined upon the discussion with the Vice-Chair and Chair based on workload.

The SAB meets at 4:00 p.m. when the State Legislature is in session and at 2:00 p.m. when the State Legislature is out on recess. A key Bagley-Keene amendment was enacted last week with the budget trailer bill, restoring the meeting process that was permitted under the Governor's COVID-19 executive order regarding public meetings. Section 20, SB 189, effective June 30, 2022, added Government Code Section 11133, which permits state boards and commissions to again hold meetings with all members participating via teleconference until July 1, 2023.

Due to scheduling changes within the Legislature, some of the SAB meetings may be canceled or changed with short notice.

INFORMATION ITEM

SCHOOL FACILITY PROGRAM NEW CONSTRUCTION AND MODERNIZATION UNFUNDED LIST

(as of October 26, 2022)

The New Construction and Modernization projects on this list have received an "unfunded" approval by the State Allocation Board (SAB). Note than an "unfunded" approval does not guarantee a future apportionment by the SAB.

Published monthly in the SAB Agenda.

This report is also located on the **OPSC Website**

County	School District	Application Number	Program	Approval	Received Date	SAB Unfunded Approval	Financial Hardship Apportionment	Loan	State Share	Total Apportionment	Cumulative Amount	Submitted Certification Letter November 2022	Submitted Expedited Certification Letter For November 2022	Grant Agreement Received as of 11/1/2022
LOS ANGELES	LOS ANGELES UNIFIED	51/64733-20-001	Facility Hardship - Seismic	G	10/29/2021	10/26/2022	0.00	0.00	6,568,334.00	6,568,334.00	6,568,334.00	No	Yes	No
SANTA CLARA	SUNNYVALE ELEMENTARY	58/69690-00-001	Rehabilitation - Seismic	G	5/5/2022	10/26/2022	0.00	0.00	416,807.00	416,807.00	6,985,141.00	No	Yes	No
SANTA CLARA	SUNNYVALE ELEMENTARY	58/69690-00-002	Rehabilitation - Seismic	G	5/5/2022	10/26/2022	0.00	0.00	483,599.00	483,599.00	7,468,740.00	No	Yes	No
SACRAMENTO	TWIN RIVERS UNIFIED	58/76505-00-003	Rehabilitation	G	5/19/2022	10/26/2022	0.00	0.00	1,437,919.00	1,437,919.00	8,906,659.00	No	Yes	No
MENDOCINO	ANDERSON VALLEY UNIFIED	58/65540-00-001	Rehabilitation	G	6/20/2022	10/26/2022	0.00	0.00	59,777.00	59,777.00	8,966,436.00	No	Yes	No
ALAMEDA SACRAMENTO	SAN LORENZO UNIFIED SACRAMENTO CITY UNIFIED	54/61309-00-003 54/67439-00-008	Charter Charter	D S	6/5/2017 6/5/2017	12/11/2018 5/2/2019	0.00	845,455.40 212,228.00	845,455.40 212,228.00	1,690,910.80 424,456.00	10,657,346.80 11,081,802.80	No No	N/A N/A	No Yes
LOS ANGELES	LOS ANGELES UNIFIED	54/64733-00-102	Charter	S	6/1/2017	3/23/2020	0.00	7,441,670.00	7,441,670.00	14,883,340.00	25,965,142.80	No	N/A	No
SAN DIEGO	POWAY UNIFIED	55/68296-00-008	Career Tech New Construction	G	2/27/2020	7/27/2021	0.00	0.00	310,282.00	310,282.00	26,275,424.80	No	N/A	No
LOS ANGELES	LYNWOOD UNIFIED	55/64774-00-001	Career Tech New Construction	G	4/3/2020	7/27/2021	0.00	0.00	600,000.00	600,000.00	26,875,424.80	No	N/A	No
SONOMA	SANTA ROSA HIGH	55/70920-00-004	Career Tech New Construction	G	4/3/2020	7/27/2021	0.00	0.00	1,243,957.00	1,243,957.00	28,119,381.80	No	N/A	No
EL DORADO	RESCUE UNION ELEMENTARY	57/61978-00-006	Modernization	G	10/22/2018	3/23/2022	0.00	0.00	3,401,723.00	3,401,723.00	31,521,104.80	No	No	No
TULARE	CUTLER-OROSI JOINT UNIFIED	57/71860-00-013	Modernization	G	11/19/2018	6/6/2022	0.00	0.00	3,348,479.00	3,348,479.00	34,869,583.80	No	No	No
SOLANO SAN FRANCISCO	BENICIA UNIFIED SAN FRANCISCO UNIFIED	55/70524-00-003 57/68478-63-005	Career Tech New Construction	G	12/11/2019	6/6/2022	0.00	0.00	2,783,347.00	2,783,347.00	37,652,930.80	No	N/A	No
ORANGE	TUSTIN UNIFIED	55/73643-00-004	Modernization Career Tech New Construction	G	12/13/2018 3/9/2020	6/22/2022	0.00	0.00	1,894,178.00 2.676.042.00	1,894,178.00 2,676,042.00	39,547,108.80 42,223,150.80	No No	No N/A	No No
ORANGE	TUSTIN UNIFIED	55/73643-00-004	Career Tech New Construction	G	3/9/2020	9/21/2022	0.00	0.00	323,958.00	323,958.00	42,547,108.80	No	N/A	No
SANTA CLARA	MORGAN HILL UNIFIED	54/69583-00-002	Charter	G	3/29/2022	6/22/2022	0.00	7,254,665.80	7,254,665.80	14,509,331.60	57,056,440.40	No	N/A	Yes
SANTA CLARA	EAST SIDE UNION HIGH	54/69427-00-005	Charter	D	6/5/2017	7/27/2022	0.00	1,552,568.80	1,552,568.80	3,105,137.60	60,161,578.00	No	N/A	Yes
SANTA CLARA	EAST SIDE UNION HIGH	54/69427-00-006	Charter	D	6/5/2017	7/27/2022	0.00	27,429.70	27,429.70	54,859.40	60,216,437.40	No	N/A	Yes
MERCED	GUSTINE UNIFIED	50/73619-00-007	New Construction	G	7/26/2018	7/27/2022	0.00	0.00	1,476,799.00	1,476,799.00	61,693,236.40	No	No	Yes
MERCED	GUSTINE UNIFIED	50/73619-00-008	New Construction	G	8/17/2018	7/27/2022	0.00	0.00	1,776,485.00	1,776,485.00	63,469,721.40	No	No	Yes
MERCED GLENN	GUSTINE UNIFIED PLAZA ELEMENTARY	50/73619-00-009	New Construction	G	8/17/2018	7/27/2022	0.00 3.323.820.00	0.00	1,772,324.00	1,772,324.00	65,242,045.40	No	No No	Yes
CONTRA COSTA	LAFAYETTE ELEMENTARY	50/62638-00-002 57/61713-00-008	New Construction Modernization	G	9/18/2018 12/6/2018	8/15/2022 8/15/2022	0.00	0.00	3,361,837.00 555,747.00	6,685,657.00 555,747.00	71,927,702.40 72,483,449.40	No No	No No	No No
ORANGE	SANTA ANA UNIFIED	57/66670-00-053	Modernization	G	1/12/2019	8/15/2022	0.00	0.00	3,656,113.00	3,656,113.00	76,139,562.40	No	No	Yes
MARIN	KENTFIELD ELEMENTARY	57/65334-00-004	Modernization	G	1/25/2019	8/15/2022	0.00	0.00	1,653,973.00	1,653,973.00	77,793,535.40	No	No	Yes
EL DORADO	RESCUE UNION ELEMENTARY	57/61978-00-007	Modernization	G	1/30/2019	8/15/2022	0.00	0.00	1,522,341.00	1,522,341.00	79,315,876.40	No	No	No
KINGS	CENTRAL UNION ELEMENTARY	57/63883-00-002	Modernization	D	8/22/2018	9/21/2022	284,664.00	0.00	426,996.00	711,660.00	80,027,536.40	No	Yes	No
RIVERSIDE	BANNING UNIFIED	57/66985-00-006	Modernization	G	12/24/2018	9/21/2022	2,298,541.67	0.00	5,685,610.00	7,984,151.67	88,011,688.07	No	Yes	Yes
KERN	WASCO UNION HIGH	57/63859-00-001	Modernization	G	1/31/2019	9/21/2022	0.00	0.00	1,611,039.00	1,611,039.00	89,622,727.07	No	No	No
SAN BERNARDINO RIVERSIDE	SAN BERNARDINO CITY UNIFIED PERRIS ELEMENTARY	57/67876-00-109	Modernization	G	2/4/2019	9/21/2022	0.00	0.00	3,414,190.00	3,414,190.00	93,036,917.07	No	No	No
SACRAMENTO	NATOMAS UNIFIED	54/67199-00-001 54/75283-00-008	Charter Charter	G G	3/7/2022 4/13/2022	9/21/2022	0.00	0.00	7,473,697.70 1,309,299.10	7,473,697.70 1,309,299.10	100,510,614.77	No No	N/A N/A	No Yes
LOS ANGELES	SOUTH PASADENA UNIFIED	57/65029-00-006	Modernization	G	1/18/2019	10/26/2022	0.00	0.00	3.551.834.00	3,551,834.00	105,371,747.87	No	Yes	No
ALAMEDA	LIVERMORE VALLEY JOINT UNIFIED	57/61200-00-025	Modernization	G	2/4/2019	10/26/2022	0.00	0.00	1,126,588.00	1,126,588.00	106,498,335.87	No	Yes	No
ALAMEDA	BERKELEY UNIFIED	57/61143-00-023	Modernization	G	2/11/2019	10/26/2022	0.00	0.00	1,574,653.00	1,574,653.00	108,072,988.87	No	Yes	No
KERN	BAKERSFIELD CITY ELEMENTARY	57/63321-00-017	Modernization	G	2/11/2019	10/26/2022	0.00	0.00	5,441,093.00	5,441,093.00	113,514,081.87	No	Yes	No
LOS ANGELES	LOS ANGELES UNIFIED	57/64733-00-714	Modernization	G	2/11/2019	10/26/2022	0.00	0.00	3,960,422.00	3,960,422.00	117,474,503.87	No	Yes	No
TEHAMA	CORNING UNION HIGH	57/71506-00-002	Modernization	G	2/11/2019	10/26/2022	0.00	0.00	2,053,345.00	2,053,345.00	119,527,848.87	No	Yes	No
YOLO MONTEREY	DAVIS JOINT UNIFIED MONTEREY PENINSULA UNIFIED	57/72678-00-016	Modernization	G	2/11/2019	10/26/2022	0.00	0.00	670,380.00	670,380.00	120,198,228.87	No	Yes	No
ALAMEDA	FREMONT UNIFIED	57/66092-00-029 57/61176-00-052	Modernization Modernization	G G	2/12/2019 2/13/2019	10/26/2022 10/26/2022	0.00	0.00	1,351,333.00 600,638.00	1,351,333.00 600,638.00	121,549,561.87 122,150,199.87	No No	Yes Yes	No No
FRESNO	FRESNO UNIFIED	57/62166-00-142	Modernization	G	2/14/2019	10/26/2022	0.00	0.00	1,087,107.00	1.087.107.00	123,237,306.87	No	Yes	No
FRESNO	FRESNO UNIFIED	57/62166-00-143	Modernization	G	2/14/2019	10/26/2022	0.00	0.00	829,136.00	829,136.00	124,066,442.87	No	Yes	No
MONTEREY	MONTEREY PENINSULA UNIFIED	57/66092-00-030	Modernization	G	2/14/2019	10/26/2022	0.00	0.00	124,964.00	124,964.00	124,191,406.87	No	Yes	No
MONTEREY	MONTEREY PENINSULA UNIFIED	57/66092-00-031	Modernization	G	2/14/2019	10/26/2022	0.00	0.00	1,014,894.00	1,014,894.00	125,206,300.87	No	Yes	No
SAN MATEO	REDWOOD CITY ELEMENTARY	57/69005-00-006	Modernization	G	2/14/2019	10/26/2022	0.00	0.00	877,303.00	877,303.00	126,083,603.87	No	Yes	No
SANTA CLARA	EAST SIDE UNION HIGH	57/69427-00-038	Modernization	G	2/14/2019	10/26/2022	0.00	0.00	1,257,080.00	1,257,080.00	127,340,683.87	No	Yes	No
NAPA	NAPA VALLEY UNIFIED	57/66266-00-032	Modernization	G	2/15/2019	10/26/2022	0.00	0.00	728,443.00	728,443.00	128,069,126.87	No	Yes	No
LOS ANGELES LOS ANGELES	CENTINELA VALLEY UNION HIGH LOS ANGELES UNIFIED	57/64352-00-008 57/64733-15-012	Modernization Modernization	G G	2/19/2019	10/26/2022 10/26/2022	0.00	0.00	1,079,084.00 1,102,987.00	1,079,084.00 1,102,987.00	129,148,210.87 130,251,197.87	No No	Yes Yes	No No
LOS ANGELES	LOS ANGELES UNIFIED	57/64733-18-004	Modernization	G	2/19/2019	10/26/2022	0.00	0.00	7,208,017.00	7,208,017.00	137,459,214.87	No	Yes	No
RIVERSIDE	MORENO VALLEY UNIFIED	57/67124-00-011	Modernization	G	2/19/2019	10/26/2022	0.00	0.00	7,740,573.00	7,740,573.00	145,199,787.87	No	Yes	No
SAN LUIS OBISPO	ATASCADERO UNIFIED	57/68700-00-009	Modernization	G	2/19/2019	10/26/2022	0.00	0.00	730,513.00	730,513.00	145,930,300.87	No	Yes	No
ALAMEDA	DUBLIN UNIFIED	57/75093-00-016	Modernization	G	2/19/2019	10/26/2022	0.00	0.00	819,289.00	819,289.00	146,749,589.87	No	Yes	No
FRESNO	WEST PARK ELEMENTARY	57/62539-00-001	Modernization	G	2/20/2019	10/26/2022	1,752,996.00	0.00	2,636,986.00	4,389,982.00	151,139,571.87	No	Yes	No
KERN	WASCO UNION HIGH	57/63859-00-002	Modernization	G	2/20/2019	10/26/2022	0.00	0.00	5,550,162.00	5,550,162.00	156,689,733.87	No	No	No
ORANGE	FOUNTAIN VALLEY ELEMENTARY	57/66498-00-014	Modernization	G	2/20/2019	10/26/2022	0.00	0.00	410,420.00	410,420.00	157,100,153.87	No	Yes	No
ORANGE ORANGE	FOUNTAIN VALLEY ELEMENTARY OCEAN VIEW ELEMENTARY	57/66498-00-015 57/66613-00-024	Modernization	G	2/20/2019	10/26/2022	0.00	0.00	324,101.00	324,101.00	157,424,254.87	No	Yes	No No
SANTA BARBARA	MONTECITO UNION ELEMENTARY	57/69252-00-024	Modernization Modernization	G G	2/20/2019	10/26/2022	0.00	0.00	202,694.00 4,191,853.00	202,694.00 4,191,853.00	157,626,948.87 161,818,801.87	No No	Yes Yes	No
LOS ANGELES	ROSEMEAD ELEMENTARY	57/64931-00-013	Modernization	G	2/20/2019	10/26/2022	0.00	0.00	2,311,898.00	2,311,898.00	164,130,699.87	No	Yes	No
LOS ANGELES	ROSEMEAD ELEMENTARY	57/64931-00-014	Modernization	G	2/21/2019	10/26/2022	0.00	0.00	1,432,290.00	1,432,290.00	165,562,989.87	No	Yes	No
ALAMEDA	CASTRO VALLEY UNIFIED	57/61150-00-027	Modernization	G	2/22/2019	10/26/2022	0.00	0.00	6,397,149.00	6,397,149.00	171,960,138.87	No	Yes	No
ORANGE	GARDEN GROVE UNIFIED	57/66522-00-093	Modernization	G	2/25/2019	10/26/2022	0.00	0.00	1,027,128.00	1,027,128.00	172,987,266.87	No	Yes	No
PLACER	ROSEVILLE JOINT UNION HIGH	57/66928-00-005	Modernization	G	2/25/2019	10/26/2022	0.00	0.00	10,374,329.00	10,374,329.00	183,361,595.87	No	Yes	No
SAN BERNARDINO		57/67611-00-005	Modernization	G	2/25/2019	10/26/2022	0.00	0.00	640,320.00	640,320.00	184,001,915.87	No	No	No
SAN DIEGO	CHULA VISTA ELEMENTARY	57/68023-00-018	Modernization	G	2/26/2019	10/26/2022	0.00	0.00	1,959,220.00	1,959,220.00	185,961,135.87	No	Yes	No
SAN DIEGO CONTRA COSTA	CHULA VISTA ELEMENTARY SAN RAMON VALLEY UNIFIED	57/68023-00-019 57/61804-00-042	Modernization Modernization	G G	2/26/2019	10/26/2022	0.00	0.00	1,074,283.00	1,074,283.00 1,755,117.00	187,035,418.87	No No	Yes	No No
ORANGE	NEWPORT-MESA UNIFIED	57/66597-00-046	Modernization Modernization	G	2/27/2019 2/27/2019	10/26/2022 10/26/2022	0.00	0.00	1,755,117.00 607,638.00	1,755,117.00	188,790,535.87 189,398,173.87	No No	Yes Yes	No Yes
RIVERSIDE	RIVERSIDE UNIFIED	57/67215-00-036	Modernization	G	2/27/2019	10/26/2022	0.00	0.00	2,218,515.00	2,218,515.00	191,616,688.87	No	Yes	No
KINGS	REEF-SUNSET UNIFIED	57/73932-00-010	Modernization	G	2/27/2019	10/26/2022	0.00	0.00	2,018,061.00	2,018,061.00	193,634,749.87	No	Yes	No
ALAMEDA	CASTRO VALLEY UNIFIED	57/61150-00-028	Modernization	G	2/28/2019	10/26/2022	0.00	0.00	240,518.00	240,518.00	193,875,267.87	No	Yes	No

County	School District	Application Number	Program	Approval	Received Date	SAB Unfunded Approval	Financial Hardship Apportionment	Loan	State Share	Total Apportionment	Cumulative Amount	Submitted Certification Letter November 2022	Submitted Expedited Certification Letter For November 2022	Grant Agreement Received as of 11/1/2022
CONTRA COSTA	SAN RAMON VALLEY UNIFIED	57/61804-00-041	Modernization	G	2/28/2019	10/26/2022	0.00	0.00	1,885,633.00	1,885,633.00	195,760,900.87	No	Yes	No
FRESNO	SANGER UNIFIED	57/62414-00-018	Modernization	G	2/28/2019	10/26/2022	0.00	0.00	1,269,282.00	1,269,282.00	197,030,182.87	No	Yes	No
LOS ANGELES	MANHATTAN BEACH UNIFIED	57/75333-00-007	Modernization	G	2/28/2019	10/26/2022	0.00	0.00	3,350,593.00	3,350,593.00	200,380,775.87	No	Yes	No
LOS ANGELES	LOS ANGELES UNIFIED	54/64733-00-104	Charter	D	5/2/2022	10/26/2022	0.00	1,976,366.60	1,976,366.60	3,952,733.20	204,333,509.07	No	N/A	No
LOS ANGELES	LOS ANGELES UNIFIED	54/64733-00-104	Charter	S	5/2/2022	10/26/2022	0.00	4,940,000.00	4,940,000.00	9,880,000.00	214,213,509.07	No	N/A	No
SHASTA	CASCADE UNION ELEMENTARY	54/69914-00-001	Charter	D	5/11/2022	10/26/2022	0.00	406,984.80	406,984.80	813,969.60	215,027,478.67	No	N/A	No
SHASTA	CASCADE UNION ELEMENTARY	54/69914-00-002	Charter	D	5/11/2022	10/26/2022	0.00	126,625.00	126,625.00	253,250.00	215,280,728.67	No	N/A	No
SACRAMENTO	SAN JUAN UNIFIED	54/67447-00-008	Charter	D	6/1/2022	10/26/2022	0.00	159,714.00	159,714.00	319,428.00	215,600,156.67	No	N/A	No
SACRAMENTO	NATOMAS UNIFIED	54/75283-00-009	Charter	D	6/1/2022	10/26/2022	0.00	1,086,770.50	1,086,770.50	2,173,541.00	217,773,697.67	No	N/A	No
SACRAMENTO	NATOMAS UNIFIED	54/75283-00-010	Charter	D	6/1/2022	10/26/2022	0.00	448,150.20	448,150.20	896,300.40	218,669,998.07	No	N/A	No
SANTA CLARA	GILROY UNIFIED	54/69484-00-003	Charter	D	6/2/2022	10/26/2022	0.00	186,440.70	186,440.70	372,881.40	219,042,879.47	No	N/A	No
SANTA CLARA	GILROY UNIFIED	54/69484-00-004	Charter	D	6/2/2022	10/26/2022	0.00	88,864.10	88,864.10	177,728.20	219,220,607.67	No	N/A	No
ALAMEDA	OAKLAND UNIFIED	54/61259-00-012	Charter	D	6/3/2022	10/26/2022	0.00	1,434,748.20	1,434,748.20	2,869,496.40	222,090,104.07	No	N/A	No
MENDOCINO	POINT ARENA JOINT UNION HIGH	54/65599-00-001	Charter	D	6/3/2022	10/26/2022	0.00	35,765.50	35,765.50	71,531.00	222,161,635.07	No	N/A	No
SACRAMENTO	SACRAMENTO CITY UNIFIED	54/67439-00-009	Charter	D	6/3/2022	10/26/2022	0.00	538,007.10	538,007.10	1,076,014.20	223,237,649.27	No	N/A	No
SAN DIEGO	SAN DIEGO UNIFIED	54/68338-02-003	Charter	D	6/3/2022	10/26/2022	0.00	0.00	836,553.50	836,553.50	224,074,202.77	No	N/A	No
SAN DIEGO	SAN DIEGO UNIFIED	54/68338-02-004	Charter	D	6/3/2022	10/26/2022	0.00	0.00	715,159.50	715,159.50	224,789,362.27	No	N/A	No
MONTEREY	MONTEREY PENINSULA UNIFIED	57/66092-00-042	Modernization	G	9/7/2022	10/26/2022	0.00	0.00	67,124.00	67,124.00	224,856,486.27	No	Yes	No
						Total	\$7.660.021.67	\$28,762,454,40	\$188.434.010.20	\$224.856.486.27				

^{*}This Unfunded List (Lack of AB 55 Loans) includes \$44.6 million for 18 projects for Charter School Facilities Program Preliminary Apportionments for Design and Site Funding.

County	School District	Application Number	Program	Approval	Received Date	SAB Date	Financial Hardship Apportionment	Loan	State Share	Total Apportionment	Prop. 47	Prop. 55	Prop. 1D	Prop. 51
ALAMEDA	OAKLAND UNIFIED	54/61259-13-002	Charter	Р	5/28/2014	5/27/2015	0.00	2,916,055.40	2,916,055.40	5,832,110.80	0.00	0.00	5,832,110.80	0.00
ALAMEDA	OAKLAND UNIFIED	54/61259-13-002	Charter	Р	5/28/2014	8/26/2015	0.00	8,558,059.50	8,558,059.50	17,116,119.00	0.00	0.00	17,116,119.00	0.00
SAN DIEGO	SAN DIEGO UNIFIED	54/68338-00-003	Charter	Р	5/18/2017	1/24/2018	0.00	0.00	5,223,938.40	5,223,938.40	0.00	0.00	0.00	5,223,938.40
SAN DIEGO	SAN DIEGO UNIFIED	54/68338-00-005	Charter	Р	5/18/2017	1/24/2018	0.00	0.00	1,852,054.20	1,852,054.20	0.00	0.00	0.00	1,852,054.20
ALAMEDA	OAKLAND UNIFIED	54/61259-09-008	Charter	Р	5/26/2017	1/24/2018	0.00	1,109,148.30	1,109,148.30	2,218,296.60	0.00	0.00	0.00	2,218,296.60
ALAMEDA	OAKLAND UNIFIED	54/61259-09-009	Charter	Р	5/26/2017	1/24/2018	0.00	11,544,660.00	11,544,660.00	23,089,320.00	0.00	0.00	0.00	23,089,320.00
SANTA BARBARA	LOMPOC UNIFIED	54/69229-00-001	Charter	Р	6/1/2017	1/24/2018	0.00	0.00	331,062.30	331,062.30	0.00	0.00	0.00	331,062.30
SANTA BARBARA	LOMPOC UNIFIED	54/69229-00-001	Charter	Р	6/1/2017	12/7/2021	0.00	0.00	5,616,522.90	5,616,522.90	0.00	0.00	0.00	5,616,522.90
SAN DIEGO	SAN DIEGO UNIFIED	54/68338-00-006	Charter	Р	6/2/2017	1/24/2018	0.00	0.00	23,036,581.80	23,036,581.80	0.00	0.00	0.00	23,036,581.80
SAN DIEGO	SAN DIEGO UNIFIED	54/68338-00-007	Charter	Р	6/2/2017	1/24/2018	0.00	0.00	11,742,390.90	11,742,390.90	0.00	0.00	0.00	11,742,390.90
ALAMEDA	OAKLAND UNIFIED	54/61259-00-006	Charter	Р	6/5/2017	1/24/2018	0.00	9,842,314.50	9,842,314.50	19,684,629.00	0.00	0.00	0.00	19,684,629.00
ALAMEDA	OAKLAND UNIFIED	54/61259-00-006	Charter	Р	6/5/2017	8/26/2020	0.00	216,091.80	216,091.80	432,183.60	0.00	0.00	0.00	432,183.60
MARIPOSA	MARIPOSA COUNTY UNIFIED	54/65532-00-001	Charter	P	6/5/2017	1/24/2018	0.00	0.00	1,092,709.80	1,092,709.80	0.00	0.00	0.00	1,092,709.80
TULARE	VISALIA UNIFIED	54/72256-00-001	Charter	Р	6/5/2017	1/24/2018	0.00	3,378,707.10	3,378,707.10	6,757,414.20	0.00	0.00	0.00	6,757,414.20
TULARE	VISALIA UNIFIED	54/72256-00-002	Charter	Р	6/5/2017	1/24/2018	0.00	5,195,620.80	5,195,620.80	10,391,241.60	0.00	0.00	0.00	10,391,241.60
SAN DIEGO	SAN DIEGO UNIFIED	54/68338-00-004	Charter	Р	5/18/2017	2/28/2018	0.00	0.00	5,649,357.60	5,649,357.60	0.00	0.00	0.00	5,649,357.60
SOLANO	VALLEJO CITY UNIFIED	54/70581-00-006	Charter	Р	5/22/2016	2/28/2018	0.00	13,277,356.90	13,277,356.90	26,554,713.80	590,900.00	2,315,550.00	12,651,864.00	10,996,399.80
SOLANO	VALLEJO CITY UNIFIED	54/70581-00-007	Charter	Р	5/22/2016	2/28/2018	0.00	452,842.20	452,842.20	905,684.40	0.00	0.00	905,684.40	0.00
ALAMEDA	OAKLAND UNIFIED	54/61259-00-011	Charter	Р	6/2/2017	2/28/2018	0.00	9,184,988.70	9,184,988.70	18,369,977.40	0.00	0.00	0.00	18,369,977.40
SAN DIEGO	SAN DIEGO UNIFIED	54/68338-00-008	Charter	Р	6/2/2017	2/28/2018	0.00	0.00	15,156,028.80	15,156,028.80	0.00	0.00	0.00	15,156,028.80
SANTA CLARA	EAST SIDE UNION HIGH	54/69427-00-005	Charter	Р	6/5/2017	2/28/2018	0.00	13,973,119.20	13,973,119.20	27,946,238.40	0.00	0.00	0.00	27,946,238.40
SANTA CLARA	EAST SIDE UNION HIGH	54/69427-00-006	Charter	Р	6/5/2017	2/28/2018	0.00	246,867.30	246,867.30	493,734.60	0.00	0.00	0.00	493,734.60
SACRAMENTO	SACRAMENTO CITY UNIFIED	54/67439-00-007	Charter	Р	6/5/2017	2/28/2018	0.00	5,049,542.70	5,049,542.70	10,099,085.40	0.00	0.00	0.00	10,099,085.40
SACRAMENTO	SACRAMENTO CITY UNIFIED	54/67439-00-008	Charter	Р	6/5/2017	2/28/2018	0.00	6,288,725.20	6,288,725.20	12,577,450.40	0.00	0.00	0.00	12,577,450.40
SOLANO	VALLEJO CITY UNIFIED	54/70581-00-004	Charter	Р	5/22/2017	05/23/2018	0.00	200,755.80	200,755.80	401,511.60	401,511.60	0.00	0.00	0.00
SOLANO	VALLEJO CITY UNIFIED	54/70581-00-005	Charter	Р	5/22/2017	05/23/2018	0.00	8,001,594.70	8,001,594.70	16,003,189.40	2,076,164.03	6,036,845.61	7,820,113.01	70,066.75
LOS ANGELES	LOS ANGELES UNIFIED	54/64733-00-102	Charter	Р	6/1/2017	05/23/2018	0.00	5,109,828.80	5,109,828.80	10,219,657.60	0.00	0.00	10,219,657.60	0.00
ALAMEDA	HAYWARD UNIFIED	54/61192-02-003	Charter	Р	6/5/2017	10/24/2018	0.00	7,006,307.40	7,006,307.40	14,012,614.80	0.00	0.00	14,012,614.80	0.00
ALAMEDA	HAYWARD UNIFIED	54/61192-02-004	Charter	Р	6/5/2017	10/24/2018	0.00	4,550,241.60	4,550,241.60	9,100,483.20	0.00	0.00	9,100,483.20	0.00
ALAMEDA	SAN LORENZO UNIFIED	54/61309-00-003	Charter	Р	6/5/2017	12/11/2018	0.00	7,608,998.60	7,608,998.60	15,217,997.20	0.00	0.00	15,217,997.20	0.00
SACRAMENTO	SAN JUAN UNIFIED	54/67447-00-007	Charter	Р	6/5/2017	12/11/2018	0.00	0.00	3,855,763.80	3,855,763.80	0.00	0.00	3,855,763.80	0.00
LOS ANGELES	LOS ANGELES UNIFIED	54/64733-00-103	Charter	Р	5/30/2017	5/22/2019	0.00	5,159,700.00	5,159,700.00	10,319,400.00	668,718.00	3,954,930.00	5,695,752.00	0.00
BUTTE	CHICO UNIFIED	54/61424-00-006	Charter	Р	5/30/2017	2/26/2020	0.00	1,877,635.40	3,175,079.40	5,052,714.80	0.00	0.00	5,052,714.80	0.00
BUTTE	CHICO UNIFIED	54/61424-00-007	Charter	Р	5/30/2017	2/26/2020	0.00	2,555,059.80	4,584,394.80	7,139,454.60	0.00	0.00	4,847,001.60	2,292,453.00
LOS ANGELES	LOS ANGELES UNIFIED	54/64733-00-104	Charter	Р	5/2/2022	10/26/2022	0.00	18,499,799.40	18,499,799.40	36,999,598.80	0.00	0.00	18,499,799.40	18,499,799.40
SHASTA	CASCADE UNION ELEMENTARY	54/69914-00-001	Charter	Р	5/11/2022	10/26/2022	0.00	3,462,863.20	3,662,863.20	7,125,726.40	0.00	0.00	0.00	7,125,726.40
SHASTA	CASCADE UNION ELEMENTARY	54/69914-00-002	Charter	Р	5/11/2022	10/26/2022	0.00	1,139,625.00	1,139,625.00	2,279,250.00	0.00	0.00	0.00	2,279,250.00
SACRAMENTO	SAN JUAN UNIFIED	54/67447-00-008	Charter	Р	6/1/2022	10/26/2022	0.00	540,286.00	1,437,426.00	1,977,712.00	0.00	0.00	0.00	1,977,712.00
SACRAMENTO	NATOMAS UNIFIED	54/75283-00-009	Charter	Р	6/1/2022	10/26/2022	0.00	1,780,934.50	9,780,934.50	11,561,869.00	984,158.50	8,796,776.00	0.00	1,780,934.50
SACRAMENTO	NATOMAS UNIFIED	54/75283-00-010	Charter	Р	6/1/2022	10/26/2022	0.00	2,033,351.80	4,033,351.80	6,066,703.60	0.00	4,033,351.80	0.00	2,033,351.80
SANTA CLARA	GILROY UNIFIED	54/69484-00-003	Charter	Р	6/2/2022	10/26/2022	0.00	1,677,966.30	1,677,966.30	3,355,932.60	0.00	0.00	0.00	3,355,932.60
SANTA CLARA	GILROY UNIFIED	54/69484-00-004	Charter	P	6/2/2022	10/26/2022	0.00	799,776.90	799,776.90	1,599,553.80	0.00	0.00	0.00	1,599,553.80
ALAMEDA	OAKLAND UNIFIED	54/61259-00-012	Charter	P	6/3/2022	10/26/2022	0.00	12,912,733.80	12,912,733.80	25,825,467.60	0.00	9,358,923.80	3,553,810.00	12,912,733.80
MENDOCINO	POINT ARENA JOINT UNION HIGH	54/65599-00-001	Charter	P	6/3/2022	10/26/2022	0.00	321,889.50	321,889.50	643,779.00	0.00	0.00	0.00	643,779.00
SACRAMENTO	SACRAMENTO CITY UNIFIED	54/67439-00-009	Charter	P	6/3/2022	10/26/2022	0.00	2.152.028.40	4.842.063.90	6.994.092.30	0.00	0.00	0.00	6,994,092.30
SAN DIEGO	SAN DIEGO UNIFIED	54/68338-02-003	Charter	P	6/3/2022	10/26/2022	0.00	0.00	7,528,981.50	7,528,981.50	0.00	0.00	7,528,981.50	0.00
SAN DIEGO	SAN DIEGO UNIFIED	54/68338-02-004	Charter	P	6/3/2022	10/26/2022	0.00	0.00	6,436,435.50	6,436,435.50	0.00	0.00	5.134.935.50	1.301.500.00
J V DIEGO	5.11. 5.200 OHITE	34/00330 02 004	Charter		0/3/2022	Total	0.00	178,625,476.50	283,261,258.50	461,886,735.00	4,721,452.13	34,496,377.21	147,045,402.61	275.623.503.05

^{*}This Charter Unfunded Preliminary list does not include \$44.6 million for 18 projects for Charter School Facilities Program Preliminary Apportionments for Design and Site Funding.

INFORMATION ITEM

SCHOOL FACILITY PROGRAM OFFICE OF PUBLIC SCHOOL CONSTRUCTION FUNDING WORKLOAD LISTING

(Applications Received Through October 31, 2022)

The New Construction and Modernization projects on this list represent completed applications awaiting the Office of Public School Construction (OPSC) processing and scheduling to the State Allocation Board.

This list includes future workload that is identified as:

- Pending reflects workload that has been processed by OPSC but awaiting further information/documentation from the district.
- Reviewing reflects currently being processed by OPSC.

Pursuant to SFP Regulation Section 1859.95.1, this list also includes applications that were received, but not reviewed by OPSC. This list is presented to the State Allocation Board for acknowledgement.

This list is also available on the OPSC Website and is updated on the first and third Fridays of each month.

New Construction and Charter School Facilities Program - Workload as of October 31, 2022 -

			Application	OPSC Date	Es	stimated State	Financial	Notification
District	County	Site Name	Number	Received		Grant (a)***	Hardship (b)	Occurred**
Raymond-Knowles Union Elementary	Madera	Raymond-Knowles Elementary	50/65276-00-001	09/19/17	\$. , ,	\$ 197,883	11/1/2019
Anaheim Union High	Orange	Oxford Academy	50/66431-05-003	08/17/18	\$	1,470,799		6/1/2021
Irvine Unified	Orange	Canyon View Elementary	50/73650-00-045	08/17/18	\$	932,595		6/1/2021
Los Angeles Unified	Los Angeles	Berendo Middle	50/64733-00-148	09/05/18	\$		\$ -	11/19/2021
Fairfield-Suisun Unified	Solano	E Ruth Sheldon Academy of Innovative Learning	50/70540-00-030	10/10/18	\$		\$ -	11/29/2021
Castro Valley Unified	Alameda	Castro Valley High	50/61150-00-001	10/29/18	\$		\$ -	8/19/2022
Castro Valley Unified	Alameda	Castro Valley High	50/61150-00-002	10/29/18	\$	1,625,897	\$ -	8/19/2022
Grossmont Union High	San Diego	Monte Vista High	50/68130-12-011	10/29/18	\$	1,536,016	\$ -	8/22/2022
West Park Elementary	Fresno	West Park Elementary	50/62539-00-001	10/30/18	\$	3,948,406	\$ 3,948,406	8/19/2022
Campbell Union High	Santa Clara	Leigh High	50/69401-03-001	10/30/18	\$	4,203,090	\$ -	8/22/2022
Central Union High	Imperial	Central Union High	50/63115-00-002	10/31/18	\$	11,738,874	\$ 11,738,874	8/19/2022
Pajaro Valley Unified	Santa Cruz	Pajaro Valley High	50/69799-00-011	10/31/18	\$		\$ -	8/22/2022
Fairfield-Suisun Unified	Solano	E Ruth Sheldon Academy of Innovative Learning	50/70540-00-031	10/31/18	\$	4,711,065	\$ -	8/22/2022
Fresno County Office of Education	Fresno	Selma High	50/10108-00-008	11/06/18	\$	295,279	\$ -	8/19/2022
Jurupa Unified	Riverside	West Riverside Elementary	50/67090-00-016	11/09/18	\$	4,338,436	\$ -	8/19/2022
Sunnyside Union Elementary	Tulare	Sunnyside Elementary	50/72181-00-002	11/14/18	\$	4,562,914	\$ 4,562,914	8/22/2022
Santa Maria-Bonita	Santa Barbara	Measure T Elementary	50/69120-00-022	11/16/18	\$	11,229,282	\$ -	8/22/2022
Williams Unified	Colusa	Williams Elementary	50/61622-00-002	11/19/18	\$	867,525	\$ 867,525	8/19/2022
Williams Unified	Colusa	Williams High	50/61622-00-003	11/19/18	\$		\$ 1,429,051	8/19/2022
Pierce Joint Unified	Colusa	Arbuckle Elementary	50/61614-00-005	11/20/18	\$	1,941,453		8/19/2022
Los Angeles Unified	Los Angeles	International Studies Learning Center	50/64733-00-150	11/26/18	\$	8,212,769	\$ -	8/19/2022
William S. Hart Union High	Los Angeles	William S Hart High	50/65136-00-015	11/29/18	\$		\$ -	8/19/2022
Porterville Unified	Tulare	Porterville Military Academy	50/75523-00-010	12/07/18	\$		\$ -	8/22/2022
Arvin Union	Kern	Bear Mountain Elementary	50/63313-00-004	12/14/18	\$	3,118,320	\$ -	8/19/2022
Meadows Union Elementary	Imperial	Meadows Elementary	50/63198-00-001	12/20/18	\$		\$ -	8/19/2022
Blochman Union Elementary	Santa Barbara	Benjamin Foxen Elementary	50/69112-00-001	12/21/18	\$	1,308,316	\$ -	8/22/2022
Sanger Unified	Fresno	Washington Academic Middle	50/62414-00-024	12/24/18	\$	560,664	\$ -	8/19/2022
Etiwanda Elementary	San Bernardino	John L Golden Elementary	50/67702-00-016	01/15/19	\$	1,331,474	\$ -	8/19/2022
Tulare Joint Union High	Tulare	Tulare Union High	50/72249-00-005	01/15/19	\$	4,426,098	\$ -	8/22/2022
Lemoore Union High	Kings	Lemoore High	50/63982-00-003	01/18/19	\$	5,710,055	\$ -	8/19/2022
South Pasadena Unified	Los Angeles	South Pasadena Senior High	50/65029-00-004	01/18/19	\$	1,814,372	\$ -	8/19/2022
South Pasadena Unified	Los Angeles	South Pasadena Senior High	50/65029-00-005	01/18/19	\$	478,063	\$ -	8/19/2022
Etiwanda Elementary	San Bernardino	David W Long Elementary	50/67702-00-017	01/18/19	\$		\$ -	8/19/2022
Hope Elementary	Tulare	Hope Elementary	50/71944-00-002	01/18/19	\$	885,316	\$ 885,316	8/22/2022
Kings Canyon Joint Unified	Fresno	Reedley Middle College High	50/62265-00-011	01/28/19	\$	3,851,979	\$ -	8/19/2022
Etiwanda Elementary	San Bernardino	Caryn Elementary	50/67702-00-018	02/12/19	\$		\$ -	8/19/2022
Hanford Elementary	Kings	Lincoln Elementary	50/63917-00-005	02/27/19	\$	1,641,316	\$ -	8/19/2022
Ceres Unified	Stanislaus	Caswell Elementary	50/71043-00-035	02/27/19	\$	1,519,834	\$ -	8/19/2022
Ceres Unified	Stanislaus	Caswell Elementary	50/71043-00-036	02/27/19	\$	714,666	\$ -	8/19/2022
Sanger Unified	Fresno	Sanger High	50/62414-00-025	03/12/19	\$	453,990	\$ -	8/19/2022
Huntington Beach City Elementary	Orange	Ethel Dwyer Middle	50/66530-00-001	03/13/19	\$	1,602,035	\$ -	8/19/2022
Elk Grove Unified	Sacramento	Pleasant Grove High	50/67314-00-048	03/14/19	\$	1,089,046	\$ -	8/22/2022
William S. Hart Union High	Los Angeles	Sierra Vista Junior High	50/65136-00-016	03/19/19	\$	3,277,471	\$ -	8/19/2022
Robla Elementary	Sacramento	Taylor Street Elementary	50/67421-00-003	03/19/19	\$		\$ -	8/22/2022
Sonora Elementary	Tuolumne	Sonora Elementary	50/72371-00-001	03/19/19	\$		\$ -	8/22/2022
Soquel Union Elementary	Santa Cruz	New Brighton Middle	50/69849-00-001	03/21/19	\$	1,199,142	\$ -	8/19/2022
Pittsburg Unified	Contra Costa	Parkside Elementary	50/61788-00-011	03/28/19	\$	3,724,122		8/19/2022
Panama-Buena Vista Union	Kern	Panama Elementary	50/63362-00-042	04/02/19	\$	8,150,119		8/19/2022

New Construction and Charter School Facilities Program - Workload as of October 31, 2022 -

			Application	OPSC Date	Estimated State	Financial	Notification
District	County	Site Name	Number	Received	Grant (a)***	Hardship (b)	Occurred**
Soquel Union Elementary	Santa Cruz	Santa Cruz Gardens Elementary	50/69849-00-002	04/02/19		\$ -	8/19/2022
Riverside Unified	Riverside	Harrison Elementary	50/67215-00-031	04/04/19	\$ 1,936,737	\$ -	8/19/2022
Riverside Unified	Riverside	Jefferson Elementary	50/67215-00-032	04/05/19		\$ -	8/19/2022
Capistrano Unified	Orange	Aliso Niguel High	50/66464-00-024	04/10/19		\$ -	8/19/2022
Capistrano Unified	Orange	Newhart Middle	50/66464-00-025	04/10/19	\$ 4,318,962		8/19/2022
Riverside Unified	Riverside	Highgrove Elementary	50/67215-00-033	04/12/19	\$ 4,568,978		8/19/2022
Long Beach Unified	Los Angeles	Eunice Sato Academy of Math & Science	50/64725-00-020	04/15/19	\$ 8,094,645		8/19/2022
Riverside Unified	Riverside	Madison Elementary	50/67215-00-034	04/18/19	\$ 2,934,170		8/19/2022
Grossmont Union High	San Diego	Santana High	50/68130-13-008	04/19/19	\$ 2,172,279		8/22/2022
Walnut Valley Unified	Los Angeles	Collegewood Elementary	50/73460-00-011	04/24/19		\$ -	8/22/2022
Freshwater Elementary	Humboldt	Freshwater Elementary	50/62828-00-002	04/30/19	\$ 159,972		8/19/2022
Escalon Unified	San Joaquin	Dent Elementary	50/68502-00-001	05/03/19	* , -	\$ -	8/22/2022
Fairfield-Suisun Unified	Solano	Suisun Valley Elementary	50/70540-00-032	05/08/19	\$ 1,308,175	\$ -	10/1/2022
San Joaquin County Office of Education	San Joaquin	John J McFall Elementary	50/10397-00-025	06/13/19		\$ 495,038	10/1/2022
Rocklin Unified	Placer	Rocklin High	50/75085-00-015	06/13/19		\$ -	10/1/2022
Walnut Valley Unified	Los Angeles	Diamond Bar High	50/73460-00-012	06/14/19		\$ -	10/1/2022
Piedmont City Unified	Alameda	Piedmont High	50/61275-00-003	06/18/19	\$ 7,223,659		10/1/2022
Porterville Unified	Tulare	Monache High	50/75523-00-011	06/25/19		\$ -	10/1/2022
Stockton Unified	San Joaquin	Rio Calaveras Elementary	50/68676-00-008	06/26/19	\$ 1,481,638		10/1/2022
Yuba County Office of Education	Yuba	Virginia School @ Yuba College	50/10587-00-003	07/16/19	\$ 656,120		10/1/2022
Yuba County Office of Education	Yuba	Virginia School @ Yuba College	50/10587-00-008	07/16/19	\$ 239,918		
Los Banos Unified	Merced	San Luis High	50/65755-00-013	07/18/19	\$ 634,177		
Long Beach Unified	Los Angeles	Millikan High	50/64725-00-021	07/13/19	\$ 7,648,691		
Sanger Unified	Fresno	Madison Elementary	50/62414-00-026	07/29/19	\$ 365,374		
Fremont Unified	Alameda	John M Horner Junior High	50/61176-09-004	08/02/19	\$ 11,743,315		
Palm Springs Unified	Riverside	Desert Hot Springs High	50/67173-00-015	08/02/19		\$ -	
Palm Springs Unified	Riverside	Desert Hot Springs High	50/67173-00-016	08/02/19	\$ 1,558,238	\$ -	
Los Banos Unified	Merced	Volta Elementary	50/65755-00-014	08/09/19	\$ 640,355		
Campbell Union High	Santa Clara	Branham High	50/69401-00-002	08/09/19		\$ -	
Hesperia Unified	San Bernardino	Topaz Preparatory Academy	50/75044-00-036	08/09/19	\$ 685,886		
Sanger Unified	Fresno	John S Wash Elementary	50/62414-00-027	08/12/19	\$ 368,316		
Kern High	Kern	Vista Continuation High	50/63529-00-012	08/12/19	\$ 276,267		
Traver Joint Elementary	Tulare	Traver Elementary	50/72223-00-012	08/14/19		\$ 419,767	
Kern County Office of Education	Kern	Aurora Program School	50/10157-00-001	08/16/19	\$ 5,391,482		
Clovis Unified	Fresno	Clovis East High	50/62117-00-025	08/16/19	\$ 493,373		
Clovis Unified	Fresno	Reagan Elementary	50/62117-00-025	08/16/19	\$ 191,459		
Clovis Unified	Fresno	James S Fugman Elementary	50/62117-00-027	08/16/19	\$ 230,687		
Clovis Unified	Fresno	Roger S Oraze Elementary	50/62117-00-027	08/16/19	\$ 387,058	\$ -	
Ventura Unified	Ventura	Mound Elementary	50/72652-00-004	08/20/19	\$ 514,427		
Las Virgenes Unified	Los Angeles	Lupin Hill Elementary	50/64683-00-007	08/21/19	\$ 798,316		
Western Placer Unified	Placer	Twelve Bridges High	50/66951-00-011	08/22/19	\$ 36,763,875		
Fremont Unified	Alameda	Washington High	50/61176-08-001	08/27/19		\$ -	
Elk Grove Unified	Sacramento	James Rutter Middle School	50/67314-00-049	08/28/19	\$ 3,141,303		
Riverside Unified	Riverside	Magnolia Elementary	50/67215-00-035	08/29/19	\$ 3,558,595		
Folsom Cordova Unified	Sacramento	Mangini Ranch Elementary	50/67330-21-012	09/04/19	\$ 11,069,618		
Western Placer Unified	Placer	Scott Leaman Elementary	50/66951-00-012	09/04/19	\$ 12,794,910	\$ -	
Fountain Valley	Orange	Masuda Middle	50/66498-00-001	09/10/19	\$ 1,085,890		
Riverside Unified	Riverside	Adams Elementary	50/67215-00-036	09/17/19	\$ 2,440,522		
L/IACIPING OHINGA	LUIVELPINE	Auamo Elementary	1 30/07213-00-036	09/19/19	φ ∠,440,522	φ -	

New Construction and Charter School Facilities Program - Workload as of October 31, 2022 -

			Application	OPSC Date	Estimated State	Financial	Notification
District	County	Site Name	Number	Received	Grant (a)***	Hardship (b)	Occurred**
Ballico-Cressey Elementary	Merced	Ballico Elementary	50/65649-00-001	09/24/19	\$ 2,778,665	\$ -	
Saugus Union Elementary	Los Angeles	Plum Canyon Elementary	50/64998-00-020	09/26/19	\$ 1,389,799	\$ -	
Oxnard Elementary	Ventura	Rose Avenue Elementary	50/72538-00-027	10/11/19	\$ 10,743,903	\$ 10,743,903	
Poway Unified	San Diego	Oak Valley Middle	50/68296-00-023	10/16/19	\$ 3,018,181	\$ -	
Rocklin Unified	Placer	Ruhkala Elementary	50/75085-00-016	10/17/19	\$ 3,108,505	\$ -	
Lake Elsinore Unified	Riverside	Alberhill Elementary	50/75176-00-021	10/18/19	\$ 12,267,331	\$ -	
North Cow Creek Elementary	Shasta	North Cow Creek Elementary	50/70078-00-001	10/25/19	\$ 121,970	\$ 121,970	
El Centro Elementary	Imperial	De Anza Magnet	50/63123-00-003	10/30/19	\$ 2,800,536		
Maple Elementary	Kern	Maple Elementary	50/63610-00-003	10/30/19	\$ 385,052	\$ 385,052	
Standard Elementary	Kern	Standard Elementary	50/63792-00-003	10/31/19	\$ 4,665,935	\$ -	
Madera Unified	Madera	Concurrent Enrollment Middle	50/65243-00-012	10/31/19	\$ 4,134,537		
Tustin Unified	Orange	Legacy Magnet Academy	50/73643-00-023	11/07/19	\$ 31,899,239		
Riverside Unified	Riverside	Jackson Elementary	50/67215-00-037	11/15/19	\$ 3,059,678	\$ -	
Chowchilla Elementary	Madera	Wilson Middle	50/65193-00-005	12/03/19	\$ 723,007	\$ -	
Riverside Unified	Riverside	University Heights Middle	50/67215-00-038	12/06/19	\$ 2,699,011	\$ -	
Dublin Unified	Alameda	Dublin High	50/75093-00-013	12/18/19	\$ 6,412,551	\$ -	
Riverside Unified	Riverside	King (Martin Luther Jr.) High	50/67215-00-039	01/06/20	\$ 514,585	\$ -	
Napa Valley Unified	Napa	River Charter	50/66266-03-001	01/10/20	\$ 4,042,028	\$ -	
Corona-Norco Unified	Riverside	Jefferson Elementary	50/67033-00-048	01/15/20	\$ 4,797,972		
Murrieta Valley Unified	Riverside	Murrieta Mesa High	50/75200-00-025	01/24/20	\$ 5,113,657	\$ -	
Los Angeles Unified	Los Angeles	North Hollywood High	51/64733-22-001*	03/15/22	\$ 5,929,019	\$ -	
Hayward Unified	Alameda	LPS Hayward	54/61192-02-003	03/29/22	\$ 8,979,232	\$ -	
Hayward Unified	Alameda	LPS Hayward	54/61192-02-004	03/29/22	\$ 5,391,602		
Los Angeles Unified	Los Angeles	North Hollywood High	51/64733-22-002*	04/04/22	\$ 714,355	\$ -	
Los Angeles Unified	Los Angeles	Huntington Park Senior High	51/64733-17-001*	05/26/22			
Los Angeles Unified	Los Angeles	Huntington Park Senior High	51/64733-17-002*	06/01/22	\$ 6,141,596		
Los Angeles Unified	Los Angeles	Huntington Park Senior High	51/64733-17-003*	06/01/22	\$ 16,574,443		
Manteca Unified	San Joaquin	Manteca High	51/68593-00-001*	06/09/22	\$ 3,883,052		
Santa Ana Unified	Orange	Valley High	51/66670-00-001*	06/22/22	\$ 5,923,676	\$ -	
Oakland Unified	Alameda	Aspire Berkeley	54/61259-00-011	07/19/22	\$ 4,944,000	\$ -	
Oakland Unified	Alameda	LPS R&D Oakland	54/61259-09-008	07/19/22	\$ 8,122,800		
Oakland Unified	Alameda	LPS R&D Oakland	54/61259-09-009	07/19/22	\$ 2,162,268		
Sacramento City Unified	Sacramento	St. Hope Public School 7 Elementary	54/67439-00-007	08/08/22	\$ 7,261,901		
Sacramento City Unified	Sacramento	St. Hope Public School 7 Elementary	54/67439-00-008	08/08/22	\$ 6,778,154		
San Bernardino City Unified	San Bernardino	Pacific High	51/67876-00-002*	09/01/22	\$ 5,713,214		
Los Angeles Unified	Los Angeles	Venice Senior High	51/64733-00-005*	10/03/22	\$ 10,093,938		
Los Angeles Unified	Los Angeles	Venice Senior High	51/64733-00-006*	10/03/22	\$ 4,586,109		
Los Angeles Unified	Los Angeles	Roosevelt (Theodore) Senior High	51/64733-05-001*	10/04/22	\$ 6,691,474		
Los Angeles Unified	Los Angeles	Roosevelt (Theodore) Senior High	51/64733-05-002*	10/04/22	\$ 11,406,450	\$ -	
Jurupa Unified	Riverside	Jurupa Middle	51/67090-00-001*	10/12/22	\$ 9,361,190		
Los Angeles Unified	Los Angeles	Roosevelt (Theodore) Senior High	51/64733-05-003*	10/14/22	\$ 26,007,436	\$ -	
. . -	,g	, , , , , , , , , , , , , , , , , , , ,	1			\$ 36,851,709	
						\$ 621,728,521	

NEW CONSTRUCTION FUNDING SUB-TOTALS	\$ 422,433,384	\$ 36,851,709
NEW CONSTRUCTION FACILITY HARDSHIP - NON SEISMIC	\$ -	\$ -
NEW CONSTRUCTION FUNDING TOTAL		\$ 459,285,092
NEW CONSTRUCTION FACILITY HARDSHIP - SEISMIC	\$ 118,803,472	\$ -

New Construction and Charter School Facilities Program

- Workload as of October 31, 2022 -

			Application	OPSC Date	Estimated State	Financial	Notification
District	County	Site Name	Number	Received	Grant (a)***	Hardship (b)	Occurred**
			CHARTE	R SCHOOLS	\$ 43,639,957	\$ -	

- (a) Represents estimated state share of project including excessive cost grants. Amounts shown have not been reviewed by OPSC for compliance with all School Facility Program requirements.
- (b) Represents estimated financial hardship. Amounts shown have not been reviewed by OPSC for compliance with all School Facility Program requirements.

^{*}Facility Hardship project requesting Seismic Mitigation Program funding.

^{**} School districts have been notified that the Office of Public School Construction will begin processing the district's application in the near future.

Modernization School Facilities Program - Workload as of October 31, 2022 -

		- Workload as of Octob	Application	OPSC Date	Estimated State	Financial	Notification
District	County	Site Name	Number	Received	Grant (a)***	Hardship (b)	Occurred**
Los Angeles Unified	Los Angeles	Woodrow Wilson Senior High	57/64733-00-658	03/07/18		\$ -	4/2/2020
Los Angeles Unified	Los Angeles	Humphreys Avenue Elementary	57/64733-00-687	05/15/18	\$ 6,897,346	\$ -	1/4/2021
Los Angeles Unified	Los Angeles	Apperson Street Elementary	57/64733-00-693	05/22/18	\$ 838,001		2/1/2021
Los Angeles Unified	Los Angeles	Johnnie Cochran, Jr, Middle	57/64733-00-697	05/29/18	\$ 2,116,017		2/1/2021
Willows Unified	Glenn	Willows Intermediate	57/62661-00-006	08/17/18	\$ 587,603		6/1/2021
Central Union Elementary	Kings	Akers Elementary	57/63883-00-001	08/22/18	\$ 3,604,760		7/15/2021
Central Union Elementary	Kings	Central Elementary	57/63883-00-003	08/22/18	\$ 210,870		7/15/2021
Central Union Elementary	Kings	Stratford Elementary	57/63883-00-004	08/22/18	\$ 204,582		7/15/2021
Ocean View	Ventura	Mar Vista Elementary	57/72512-00-006	01/10/19	\$ 373,353		1/4/2022
Fremont Unified	Alameda	Washington High	57/61176-00-039	01/11/19	\$ 351,297		1/4/2022
Hope Elementary	Tulare	Hope Elementary	57/71944-00-002	01/18/19	\$ 113,636		2/1/2021
Fremont Unified	Alameda	Steven Millard Elementary	57/61176-00-043	01/24/19	\$ 582,885		2/1/2021
Huntington Beach City Elementary	Orange	Ethel Dwyer Middle	57/66530-00-020	01/25/19	\$ 2,955,708		3/2/2022
Los Angeles Unified	Los Angeles	Serrania Avenue Elementary	57/64733-00-711	02/04/19	\$ 567,652		4/1/2022
Brawley Elementary	Imperial	Barbara Worth Junior High	57/63073-00-004	02/15/19	\$ 591,616		
Brawley Elementary	Imperial	Miguel Hidalgo Elementary	57/63073-00-005	02/15/19	\$ 259,394		
Brawley Elementary	Imperial	Phil D Swing Elementary	57/63073-00-006	02/15/19	\$ 107,415		
Brawley Elementary	Imperial	Myron D Witter Elementary	57/63073-00-007	02/15/19	\$ 323,175		
Brawley Elementary	Imperial	J W Oakley Elementary	57/63073-00-008	02/15/19	\$ 738,805		
San Bernardino City Unified	San Bernardino	North Park Elementary	57/67876-00-110	02/15/19	\$ 1,263,683		5/2/2022
Temecula Valley Unified	Riverside	James L Day Middle	57/75192-00-016	02/15/19	\$ 3,086,295		
Downey Unified	Los Angeles	Rio San Gabriel Elementary	57/64451-00-032	02/19/19	\$ 2,440,923		5/2/2022
Los Angeles Unified	Los Angeles	Phineas Banning Senior High	57/64733-32-026	02/22/19	\$ 5,499,604		6/6/2022
Los Angeles Unified	Los Angeles	Crenshaw Senior High	57/64733-00-721	02/28/19	\$ 13,126,327		6/6/2022
Mountain View Elementary	Los Angeles	La Primaria Elementary	57/64816-00-007	02/28/19	\$ 1,803,109		6/6/2022
Mountain View Elementary	Los Angeles	Jerry Voorhis Elementary	57/64816-00-008	02/28/19	\$ 3,198,061	\$ -	6/6/2022
Robla Elementary	Sacramento	Taylor Street Elementary	57/67421-00-003	03/19/19	\$ 2,097,086	\$ -	
Moreno Valley Unified	Riverside	Sunnymead Middle	57/67124-00-013	03/20/19	\$ 6,321,857	\$ -	
Williams Unified	Colusa	Williams Junior Senior High	57/61622-00-001	03/21/19		\$ 2,270,179	
Riverside Unified	Riverside	Jefferson Elementary	57/67215-00-038	04/05/19	\$ 1,110,222	\$ -	
Downey Unified	Los Angeles	Unsworth (Edith) Elementary	57/64451-00-035	04/11/19	\$ 1,821,033	\$ -	
Kelseyville Unified	Lake	Kelseyville Elementary	57/64014-00-003	04/17/19	\$ 2,020,798	\$ 1,347,199	8/22/2022
Azusa Unified	Los Angeles	Paramount Elementary	57/64279-00-024	04/17/19	\$ 2,097,086	\$ -	8/22/2022
Riverside Unified	Riverside	Madison Elementary	57/67215-00-040	04/18/19	\$ 2,213,564	\$ -	8/22/2022
Richgrove Elementary	Tulare	Richgrove Elementary	57/72082-00-003	04/18/19	\$ 1,293,545	\$ 862,363	8/22/2022
Santa Paula Unified	Ventura	Blanchard Elementary	57/76828-00-004	04/20/19	\$ 647,211	\$ -	
Moreno Valley Unified	Riverside	Seneca Elementary	57/67124-00-015	04/23/19	\$ 2,519,257	\$ -	8/22/2022
Moreno Valley Unified	Riverside	Butterfield Elementary	57/67124-00-016	04/23/19	\$ 4,465,560	\$ -	8/22/2022
Duarte Unified	Los Angeles	Maxwell Academy (PK-8)	57/64469-00-015	04/24/19	\$ 1,196,426		8/22/2022
Hermosa Beach City Elementary	Los Angeles	North Elementary	57/64600-00-009	04/24/19	\$ 2,762,013	\$ -	8/22/2022
Grossmont Union High	San Diego	West Hills High	57/68130-00-035	04/24/19	\$ 1,903,755	\$ -	8/22/2022
San Rafael City Elementary	Marin	Venetia Valley K-8	57/65458-00-016	04/25/19	\$ 880,542	\$ -	8/22/2022
Capistrano Unified	Orange	Harold Ambuehl Elementary	57/66464-00-023	04/25/19	\$ 3,674,147		8/22/2022
Simi Valley Unified	Ventura	Royal High	57/72603-00-034	04/25/19	\$ 1,090,764	\$ -	8/22/2022
Parlier Unified	Fresno	Mathew J Brletic Elementary	57/62364-00-007	04/30/19	\$ 318,346		8/22/2022
Parlier Unified	Fresno	Cesar E Chavez Elementary	57/62364-00-008	04/30/19	\$ 148,376		8/22/2022
Parlier Unified	Fresno	John C Martinez Elementary	57/62364-00-009	04/30/19	\$ 341,334		8/22/2022
Parlier Unified	Fresno	Parlier High	57/62364-00-010	04/30/19	\$ 366,567	\$ 244,378	8/22/2022

Modernization School Facilities Program - Workload as of October 31, 2022 -

			Application	OPSC Date	Estimated State	Financial	Notification
District	County	Site Name	Number	Received	Grant (a)***	Hardship (b)	Occurred**
Parlier Unified	Fresno	Parlier Junior High	57/62364-00-011	04/30/19	\$ 159,149	\$ 106,099	8/22/2022
Parlier Unified	Fresno	San Joaquin Valley High	57/62364-00-012	04/30/19	\$ 70,419		8/22/2022
Santa Ana Unified	Orange	Wallace R Davis Elementary	57/66670-00-060	05/01/19	\$ 1,431,326	\$ -	8/22/2022
Santa Ana Unified	Orange	Martin R Heninger Elementary	57/66670-00-061	05/01/19	\$ 1,709,223	\$ -	8/22/2022
Orange Unified	Orange	Villa Park High	57/66621-00-057	05/02/19	\$ 14,189,194	\$ -	8/22/2022
Cupertino Union	Santa Clara	William Faria Elementary	57/69419-00-031	05/02/19	\$ 2,277,380		8/22/2022
Cupertino Union	Santa Clara	Abraham Lincoln Elementary	57/69419-00-032	05/02/19	\$ 1,935,966		8/22/2022
Cupertino Union	Santa Clara	Dwight D Eisenhower Elementary	57/69419-00-033	05/02/19	\$ 982,152		8/22/2022
Cupertino Union	Santa Clara	Chester W Nimitz Elementary	57/69419-00-034	05/02/19	\$ 534,543		8/22/2022
Center Joint Unified	Sacramento	North Country Elementary	57/73973-00-005	05/02/19	\$ 3,124,267		8/22/2022
Ontario-Montclair	San Bernardino	Elderberry Elementary	57/67819-00-035	05/03/19	\$ 551,893		8/22/2022
Ontario-Montclair	San Bernardino	Corona Elementary	57/67819-00-036	05/03/19	\$ 568,368		8/22/2022
Escalon Unified	San Joaquin	Dent Elementary	57/68502-00-004	05/03/19	\$ 5,066,054		8/22/2022
Whittier City Elementary	Los Angeles	Wallen L Andrews Elementary	57/65110-00-015	05/06/19	\$ 2,226,525		8/22/2022
Ontario-Montclair	San Bernardino	Del Norte Elementary	57/67819-00-037	05/06/19	\$ 636,744		8/22/2022
Ontario-Montclair	San Bernardino	Vernon Middle	57/67819-00-038	05/06/19	\$ 307,389		8/22/2022
Templeton Unified	San Luis Obispo	Templeton High	57/68841-00-005	05/06/19	\$ 3,459,192	<u> </u>	8/22/2022
Mesa Union Elementary	Ventura	Mesa Elementary	57/72470-00-002	05/06/19	\$ 220,709		8/22/2022
Azusa Unified	Los Angeles	Henry Dalton Elementary	57/64279-00-025	05/07/19	\$ 629,912		10/1/2022
Mountain View Elementary	Los Angeles	Cogswell Elementary	57/64816-00-009	05/07/19	\$ 5,784,370		10/1/2022
Mountain View Elementary	Los Angeles	Monte Vista Elementary	57/64816-00-019	05/07/19	\$ 5,959,609		10/1/2022
Mountain View Elementary	Los Angeles	Charles T Kranz Intermediate	57/64816-00-010	05/07/19	\$ 7,017,104		10/1/2022
Mountain View Elementary Mountain View Elementary		Miramonte Elementary	57/64816-00-011	05/07/19			10/1/2022
	Los Angeles						
Mountain View Elementary	Los Angeles	Miramonte Elementary	57/64816-00-013	05/07/19	\$ 2,793,804		10/1/2022
Riverside Unified	Riverside	Sierra Middle	57/67215-00-041	05/08/19	\$ 98,997		10/1/2022
Redding Elementary	Shasta	Manzanita Elementary	57/70110-00-007	05/08/19	\$ 705,100		10/1/2022
Grossmont Union High	San Diego	El Capitan High	57/68130-00-036	05/09/19	\$ 155,309		10/1/2022
Templeton Unified	San Luis Obispo	Templeton High	57/68841-00-006	05/09/19	\$ 1,467,363		10/1/2022
Edison Elementary	Kern	Orangewood Elementary	57/63438-00-005	05/10/19	\$ 740,114		10/1/2022
Paramount Unified	Los Angeles	Lakewood Elementary	57/64873-00-012	05/15/19	\$ 2,643,486		10/1/2022
Folsom-Cordova Unified	Sacramento	Theodore Judah Elementary	57/67330-00-007	05/16/19	\$ 1,638,194		10/1/2022
Capistrano Unified	Orange	Palisades Elementary	57/66464-00-024	05/20/19	\$ 3,509,415		10/1/2022
Saddleback Valley Unified	Orange	Lake Forest Elementary	57/73635-00-041	05/20/19		\$ -	10/1/2022
Coachella Valley Unified	Riverside	Palm View Elementary	57/73676-00-006	05/20/19	\$ 2,729,876		10/1/2022
El Tejon Unified	Kern	Frazier Park Elementary	57/75168-00-001	05/20/19	\$ 234,941		10/1/2022
El Tejon Unified	Kern	Frazier Mountain High	57/75168-00-002	05/20/19	\$ 253,703		10/1/2022
El Tejon Unified	Kern	El Tejon Elementary	57/75168-00-003	05/20/19	\$ 194,246		10/1/2022
Island Union Elementary	Kings	Island Elementary	57/63933-00-002	05/23/19	\$ 252,264		10/1/2022
Downey Unified	Los Angeles	Lewis (Ed C) Elementary	57/64451-00-036	05/23/19	\$ 1,209,734		10/1/2022
Novato Unified	Marin	Loma Verde Elementary	57/65417-00-023	05/23/19	\$ 472,056	\$ -	10/1/2022
Novato Unified	Marin	Lynwood Elementary	57/65417-00-024	05/23/19	\$ 1,184,380		10/1/2022
Folsom-Cordova Unified	Sacramento	Folsom Hills Elementary	57/67330-00-008	05/23/19	\$ 3,060,565	\$ -	10/1/2022
Oxnard	Ventura	Christa McAuliffe Elementary	57/72538-00-031	05/29/19	\$ 119,762	\$ -	10/1/2022
Greenfield Union Elementary	Monterey	Vista Verde Middle	57/66035-00-004	05/31/19	\$ 174,974	\$ 116,649	10/1/2022
Greenfield Union Elementary	Monterey	Mary Chapa Academy	57/66035-00-005	05/31/19	\$ 342,363		10/1/2022
Greenfield Union Elementary	Monterey	Oak Avenue Elementary	57/66035-00-006	05/31/19	\$ 235,195		10/1/2022
Capistrano Unified	Orange	Aliso Niguel High	57/66464-00-025	05/31/19	\$ 2,455,487		10/1/2022
Santa Ynez Valley Union High	Santa Barbara	Santa Ynez Valley Union High	57/69328-00-003	05/31/19	\$ 1,583,921		10/1/2022

Modernization School Facilities Program

			Application	OPSC Date	Estimated State	Financial	Notification
District	County	Site Name	Number	Received	Grant (a)***	Hardship (b)	Occurred**
Tustin Unified	Orange	C C Lambert Elementary	57/73643-00-023	05/31/19		\$ -	10/1/2022
Tustin Unified	Orange	C E Utt Middle	57/73643-00-024	05/31/19	\$ 1,823,626	\$ -	10/1/2022
Tustin Unified	Orange	Robert Heideman Elementary	57/73643-00-025	05/31/19	\$ 921,615	\$ -	10/1/2022
Tustin Unified	Orange	Tustin High	57/73643-00-026	05/31/19	\$ 2,301,359		10/1/2022
Tustin Unified	Orange	Tustin High	57/73643-00-027	05/31/19		\$ -	10/1/2022
Manhattan Beach Unified	Los Angeles	Pacific Elementary	57/75333-00-008	05/31/19		\$ -	10/1/2022
Manhattan Beach Unified	Los Angeles	Mira Costa High	57/75333-00-009	05/31/19	\$ 1,769,028	\$ -	10/1/2022
Placer Union High	Placer	Colfax High	57/66894-00-013	06/04/19	\$ 1,471,979	\$ -	10/1/2022
Placer Union High	Placer	Placer High	57/66894-00-014	06/04/19	\$ 3,804,717	\$ -	10/1/2022
Freshwater Elementary	Humboldt	Freshwater Elementary	57/62828-00-002	06/05/19	\$ 415,960	\$ 277,307	10/1/2022
San Jose Unified	Santa Clara	Willow Glen Elementary	57/69666-00-049	06/05/19		\$ -	10/1/2022
Irvine Unified	Orange	Lakeside Middle	57/73650-00-034	06/06/19		\$ -	10/1/2022
Irvine Unified	Orange	Bonita Canyon Elementary	57/73650-00-035	06/06/19	\$ 152,715		10/1/2022
Irvine Unified	Orange	Greentree Elementary	57/73650-00-036	06/06/19		\$ -	10/1/2022
John Swett Unified	Contra Costa	John Swett High	57/61697-00-004	06/11/19	\$ 3,398,076	\$ -	10/1/2022
Newport-Mesa Unified	Orange	Harbor View Elementary	57/66597-00-047	06/12/19		\$ -	10/1/2022
Newport-Mesa Unified	Orange	Maude B Davis Elementary	57/66597-00-048	06/12/19		\$ -	10/1/2022
Santa Barbara Unified	Santa Barbara	Washington Elementary	57/76786-00-013	06/12/19		\$ -	10/1/2022
Santa Barbara Unified	Santa Barbara	Cleveland Elementary	57/76786-00-014	06/12/19		\$ -	10/1/2022
San Joaquin County Office of Education	San Joaquin	John J McFall Elementary	57/10397-00-005	06/13/19	\$ 496,086	\$ 330,724	10/1/2022
Yuba County Office of Education	Yuba	Virginia School	57/10587-00-006	06/13/19	\$ 282,975	\$ 188,650	10/1/2022
Whittier City Elementary	Los Angeles	Orange Grove Elementary	57/65110-00-016	06/13/19		\$ -	10/1/2022
Norris Elementary	Kern	Olive Drive Elementary	57/63693-00-002	06/14/19	\$ 2,343,802	\$ -	10/1/2022
San Francisco Unified	San Francisco	Washington (George) High	57/68478-63-006	06/14/19	\$ 16,508,360		10/1/2022
Piedmont City Unified	Alameda	Piedmont High	57/61275-00-006	06/18/19		\$ -	10/1/2022
San Jose Unified	Santa Clara	Peter Burnett Middle	57/69666-00-050	06/18/19		\$ -	10/1/2022
San Jose Unified	Santa Clara	Willow Glen Middle	57/69666-00-051	06/18/19		\$ -	10/1/2022
Santa Ana Unified	Orange	Walker Elementary	57/66670-00-062	06/19/19		\$ -	10/1/2022
Santa Ana Unified	Orange	Cesar E Chavez High	57/66670-00-063	06/19/19		\$ -	10/1/2022
Santa Ana Unified	Orange	Pio Pico Elementary	57/66670-00-064	06/19/19	\$ 2,116,589	\$ -	10/1/2022
Elk Grove Unified	Sacramento	Sheldon High	57/67314-00-035	06/19/19	, ,,,,,,,	\$ -	10/1/2022
Newport-Mesa Unified	Orange	Estancia High	57/66597-00-049	06/21/19	\$ 2,220,906	\$ -	10/1/2022
Newport-Mesa Unified	Orange	Heinz Kaiser Elementary	57/66597-00-050	06/21/19		\$ -	10/1/2022
Tustin Unified	Orange	Foothill High	57/73643-00-028	06/24/19		\$ -	10/1/2022
Yuba County Office of Education	Yuba	Anna Bell Karr	57/10587-00-002	06/25/19		\$ 130,526	10/1/2022
San Ramon Valley Unified	Contra Costa	Twin Creeks Elementary	57/61804-00-043	06/25/19		\$ -	10/1/2022
Kings Canyon Joint Unified	Fresno	Great Western Elementary	57/62265-00-027	06/25/19	\$ 2,240,181		10/1/2022
Whittier City Elementary	Los Angeles	Lou Henry Hoover Elementary	57/65110-00-017	06/26/19	\$ 2,910,388		10/1/2022
San Marcos Unified	San Diego	Alvin M Dunn Elementary	57/73791-00-010	06/26/19		\$ -	10/1/2022
Garden Grove Unified	Orange	Faylane Elementary	57/66522-00-097	06/27/19		\$ -	10/1/2022
Garden Grove Unified	Orange	Riverdale Elementary	57/66522-00-098	06/27/19	· / /	\$ -	10/1/2022
Garden Grove Unified	Orange	Parkview Elementary	57/66522-00-099	06/27/19	\$ 535,442		10/1/2022
Garden Grove Unified	Orange	R F Hazard Elementary	57/66522-00-100	06/27/19	, , ,	\$ -	10/1/2022
Garden Grove Unified	Orange	Donald S Jordan Intermediate	57/66522-00-101	06/27/19	*,-	\$ -	10/1/2022
Monterey Peninsula Unified	Monterey	Monterey High	57/66092-00-032	06/28/19		\$ -	10/1/2022
Eureka City Schools	Humboldt	Lincoln Elementary	57/75515-00-012	06/28/19	\$ 2,151,390		10/1/2022
San Francisco Unified	San Francisco	Lafayette Elementary	57/68478-63-007	07/01/19		\$ -	10/1/2022
		Sycamore Valley Elementary	57/61804-00-044	07/02/19	\$ 3,098,753		10/1/2022

Modernization School Facilities Program - Workload as of October 31, 2022 -

			Application	OPSC Date	Estimated State	Financial	Notification
District	County	Site Name	Number	Received	Grant (a)***	Hardship (b)	Occurred**
Davis Joint Unified	Yolo	Ralph Waldo Emerson Junior High	57/72678-00-019	07/03/19	\$ 1,957,608	\$ -	10/1/2022
Santa Barbara Unified	Santa Barbara	Santa Barbara Junior High	57/76786-00-015	07/03/19	\$ 5,836,750	\$ -	10/1/2022
Moreno Valley Unified	Riverside	Serrano Elementary	57/67124-00-017	07/11/19	\$ 3,284,803	\$ 2,189,869	
Moreno Valley Unified	Riverside	Hidden Springs Elementary	57/67124-00-018	07/11/19	\$ 1,277,989	\$ 851,993	
Moreno Valley Unified	Riverside	Hendrick Ranch Elementary	57/67124-00-019	07/11/19	\$ 1,818,818		
Moreno Valley Unified	Riverside	Cloverdale Elementary	57/67124-00-020	07/11/19	\$ 3,815,272		
Moreno Valley Unified	Riverside	Bear Valley Elementary	57/67124-00-021	07/11/19	\$ 4,476,071	\$ 2,984,047	
Moreno Valley Unified	Riverside	Mountain View Middle	57/67124-00-022	07/11/19	\$ 6,770,235		
Moreno Valley Unified	Riverside	Honey Hollow Elementary	57/67124-00-023	07/11/19	\$ 3,141,216		
Moreno Valley Unified	Riverside	Ridge Crest Elementary	57/67124-00-024	07/11/19	\$ 2,695,299		
Yuba County Office of Education	Yuba	Virginia School	57/10587-00-005	07/19/19	\$ 843,714		
Placer Union High	Placer	Del Oro High	57/66894-00-015	07/19/19	\$ 3,939,831		
Azusa Unified	Los Angeles	Charles H Lee Elementary	57/64279-00-026	07/22/19	\$ 2,799,664		
Azusa Unified	Los Angeles	Gladstone High	57/64279-00-027	07/22/19	\$ 867,640		
Galt Joint Union Elementary	Sacramento	Vernon E Greer Elementary	57/67348-00-004	07/22/19	\$ 2,249,078		
Washington Unified	Yolo	Elkhorn Village Elementary	57/72694-00-018	07/23/19	\$ 1,425,135		
San Jose Unified	Santa Clara	Leland High	57/69666-00-052	07/26/19	\$ 2,172,167		
Montague Elementary	Siskiyou	Montague Elementary	57/70417-00-002	07/26/19	\$ 1,221,836		
Tulare County Office of Education	Tulare	LB Hill Learning Cntr	57/10546-00-007	08/02/19	\$ 1,360,110		
Fremont Unified	Alameda	John M Horner Junior High	57/61176-00-055	08/02/19	\$ 3,154,754		
San Francisco Unified	San Francisco	Milk (Harvey) Civil Rights Elementary	57/68478-27-002	08/05/19	\$ 1,059,695		
Novato Unified	Marin	San Marin High	57/65417-00-025	08/07/19	\$ 756,041		
Redwood City Elementary	San Mateo	John F Kennedy Middle	57/69005-00-007	08/08/19	\$ 3,277,173		
Los Angeles Unified	Los Angeles	Audubon Middle	57/64733-00-724	08/09/19	\$ 2,245,921		
Los Angeles Unified	Los Angeles	Tenth Street Elementary	57/64733-00-725	08/09/19	\$ 2,319,140		
Roseville Joint Union High	Placer	Granite Bay High	57/66928-00-006	08/09/19	\$ 2,784,623		
Roseville Joint Union High	Placer	Oakmont High	57/66928-00-007	08/09/19	\$ 3,192,270		-
Monson-Sultana Joint Union Elementary	Tulare	Monson-Sultana Elementary	57/72009-00-003	08/09/19	\$ 905,713		
			· · · · · · · · · · · · · · · · · · ·				
Culver City Unified	Los Angeles	La Ballona Elementary	57/64444-00-017	08/12/19	\$ 448,287		
Novato Unified	Marin	Novato High	57/65417-00-026	08/12/19	\$ 1,432,028		
Corona-Norco Unified	Riverside	Norco Intermediate	57/67033-00-022	08/12/19	\$ 812,816		
Stockton Unified	San Joaquin	Cleveland Elementary	57/68676-00-042	08/12/19	\$ 3,874,216		
Moreno Valley Unified	Riverside	Canyon Springs High	57/67124-00-025	08/13/19	\$ 15,244,687		
Orange Unified	Orange	Canyon High	57/66621-00-058	08/14/19	\$ 7,032,986	\$ -	
Kern High	Kern	Bakersfield High	57/63529-00-012	08/16/19	\$ 13,705,939		
Tahoe-Truckee Unified	Placer	Sierra Expeditionary Learning	57/66944-00-020	08/16/19	\$ 1,146,384		
Los Angeles Unified	Los Angeles	Sixty-Eight Street Elementary	57/64733-00-726	08/19/19	\$ 1,690,286		
Whittier City Elementary	Los Angeles	Mill Elementary	57/65110-00-018	08/19/19	\$ 1,393,200		
Grass Valley Elementary	Nevada	Grass Valley Charter	57/66332-00-003	08/19/19	\$ 2,556,209		
Grass Valley Elementary	Nevada	Margaret G Scotten Elementary	57/66332-00-004	08/19/19	\$ 2,476,211		
Los Nietos	Los Angeles	Aeolian Elementary	57/64758-00-006	08/23/19	\$ 2,812,991		
Elk Grove Unified	Sacramento	Joseph Kerr Middle	57/67314-00-036	08/23/19	\$ 2,188,989		
Moraga Elementary	Contra Costa	Camino Pablo Elementary	57/61747-00-004	08/26/19	\$ 701,440		
Le Grand Union	Merced	Le Grand Elementary	57/65722-00-002	08/26/19	\$ 302,660		
Lucia Mar Unified	San Luis Obispo	Oceano Elementary	57/68759-00-017	08/26/19	\$ 1,690,526		
Lucia Mar Unified	San Luis Obispo	Mesa Middle	57/68759-00-018	08/26/19	\$ 2,934,810		
Colusa Unified	Colusa	Burchfield Primary	57/61598-00-001	08/28/19	\$ 1,147,073	\$ -	
Colusa Unified	Colusa	Colusa High	57/61598-00-002	08/28/19	\$ 1,178,921	\$ -	

Modernization School Facilities Program - Workload as of October 31, 2022 -

	Application OPSC Date Estimated State Financial							
District	County	Site Name	Number	Received	Grant (a)		Hardship (b)	Notification Occurred**
Colusa Unified	Colusa	Egling Middle	57/61598-00-003	08/28/19			\$ -	Occurred
Desert Sands Unified	Riverside	Indio Middle	57/67058-00-020	08/29/19			\$ -	
Riverside Unified	Riverside	Magnolia Elementary	57/67215-00-042	08/29/19			\$ -	
Riverside Unified	Riverside	Fremont Elementary	57/67215-00-042	08/29/19			\$ -	
Saddleback Valley Unified	Orange	Rancho Santa Margarita	57/73635-00-042	08/29/19			\$ -	
Azusa Unified	Los Angeles	Murray Elementary	57/64279-00-028	08/30/19			\$ -	
San Francisco Unified	San Francisco	Garfield Elementary	57/68478-79-005	08/30/19			\$ -	
Kern Union High	Kern	North High	57/63529-00-013	09/03/19			\$ -	
Chicago Park Elementary	Nevada	Chicago Park Elementary	57/66316-00-004	09/04/19			\$ 161,387	
Chicago Park Elementary	Nevada	Chicago Park Community Charter	57/66316-00-005	09/04/19			\$ 293,209	
Bennett Valley Union Elementary	Sonoma	Yulupa Elementary	57/70623-00-007	09/12/19		4,042		
Hanford Elementary	Kings	Lincoln Elementary	57/63917-00-007	09/13/19			\$ -	
Hanford Elementary	Kings	George Washington	57/63917-00-008	09/13/19		6,072		
Desert Sands Unified	Riverside	Kennedy Elementary	57/67058-00-021	09/16/19		2,918		
Newport-Mesa Unified	Orange	Wilson Elementary	57/66597-00-051	09/17/19		2,983		
San Jose Unified	Santa Clara	Willow Glen High	57/69666-00-053	09/17/19			\$ -	
San Jose Unified	Santa Clara	Lincoln High	57/69666-00-054	09/17/19			\$ -	
Moreno Valley Unified	Riverside	Vista Heights	57/67124-00-026	09/17/19			\$ 4,109,237	
Riverside Unified	Riverside	Adams Elementary	57/67215-00-044	09/19/19			\$ 4,109,237	
Panama-Buena Vista Union	Kern	Panama Elementary	57/63362-00-006	09/19/19			<u>.</u>	
		· · · · · · · · · · · · · · · · · · ·					\$ - \$ -	
Saugus Union Elementary Etiwanda Elementary	Los Angeles	Plum Canyon Elementary	57/64998-00-010	09/26/19 09/26/19	\$ 1,23		*	
	San Bernardino	Windrows Elementary	57/67702-00-003					
Walnut Valley Unified	Los Angeles	Diamond Bar High	57/73460-00-013	09/30/19	\$ 13,51		\$ -	
Center Joint Unified	Sacramento	Oak Hill Elementary	57/73973-00-006	09/30/19			\$ -	
Garden Grove Unified	Orange	Genevieve M Crosby Elementary	57/66522-00-095	10/05/19			\$ -	
Moreno Valley Unified	Riverside	Badger Springs Middle	57/67124-00-027	10/08/19			\$ 3,489,726	
Alta Vista Elementary	Tulare	Alta Vista Elementary	57/71811-00-003	10/08/19			\$ 1,104,555	
Rockford Elementary	Tulare	Rockford Elementary	57/72090-00-002	10/08/19			\$ -	
Wheatland Union High	Yuba	Wheatland Union High	57/72769-00-002	10/09/19			\$ -	
Monterey Peninsula Unified	Monterey	George C Marshall Elementary	57/66092-00-033	10/11/19			\$ -	
Monterey Peninsula Unified	Monterey	Highland Elementary	57/66092-00-034	10/11/19			\$ -	
Monterey Peninsula Unified	Monterey	Monte Vista Elementary	57/66092-00-035	10/11/19			\$ -	
Monterey Peninsula Unified	Monterey	Marina Vista Elementary	57/66092-00-036	10/14/19			\$ -	
Garden Grove Unified	Orange	Excelsior Elementary	57/66522-00-094	10/15/19		2,067		
Garden Grove Unified	Orange	Alamitos Intermediate	57/66522-00-096	10/15/19		9,123		
Sacramento City Unified	Sacramento	American Legion High (Continuation)	57/67439-00-077	10/17/19			\$ -	
Sacramento City Unified	Sacramento	West Campus	57/67439-00-078	10/17/19			\$ -	
Washington Unified	Yolo	Washington Middle College High	57/72694-00-019	10/17/19			\$ -	
Visalia Unified	Tulare	Golden West High	57/72256-00-031	10/18/19	\$ 11,71		\$ -	
Whittier City Elementary	Los Angeles	Daniel Phelan Elementary	57/65110-00-019	10/23/19			\$ -	
Whittier City Elementary	Los Angeles	Lydia Jackson Elementary	57/65110-00-020	10/23/19			\$ -	
Whittier City Elementary	Los Angeles	West Whittier Elementary	57/65110-00-021	10/23/19			\$ -	
Elk Grove Unified	Sacramento	Foulks Ranch Elementary	57/67314-00-037	10/24/19			\$ -	
Monterey Peninsula Unified	Monterey	La Mesa Elementary	57/66092-00-037	10/25/19			\$ -	
Monterey Peninsula Unified	Monterey	Foothill Elementary	57/66092-00-038	10/25/19		6,640		
Redwood City Elementary	San Mateo	Orion Alternative	57/69005-00-008	10/25/19		0,482		
North Cow Creek Elementary	Shasta	North Cow Creek Elementary	57/70078-00-001	10/25/19			\$ 168,176	
Palmdale Elementary	Los Angeles	Dos Caminos Elementary	57/64857-00-002	10/30/19	\$ 90	6,607	\$ -	

Modernization School Facilities Program - Workload as of October 31, 2022 -

			Application	OPSC Date	Estimated State	Financial	Notification
District	County	Site Name	Number	Received	Grant (a)***	Hardship (b)	Occurred**
Glendale Unified	Los Angeles	College View	57/64568-00-049	10/31/19	\$ 1,313,607	\$ -	
Mission Union Elementary	Monterey	Mission Elementary	57/66084-00-003	10/31/19	\$ 334,060	\$ 222,707	
Corcoran Joint Unified	Kings	John Muir Middle	57/63891-00-014	11/08/19	\$ 1,888,499	\$ -	
Corcoran Joint Unified	Kings	Mark Twain Elementary	57/63891-00-015	11/08/19	\$ 1,668,660	\$ -	
Riverside Unified	Riverside	University Heights Middle	57/67215-00-045	11/14/19		\$ -	
Sylvan Union Elementary	Stanislaus	Elizabeth Ustach Middle	57/71290-00-011	11/18/19	\$ 5,174,338	\$ -	
Plaza Elementary	Glenn	Plaza Elementary	57/62638-00-001	11/19/19		\$ 681,992	
Hanford Elementary	Kings	Lee Richmond Elementary	57/63917-00-009	11/19/19		\$ -	
Hesperia Unified	San Bernardino	Joshua Circle Elementary	57/75044-00-001	11/19/19	\$ 2,061,850	\$ -	
Hesperia Unified	San Bernardino	Sultana High	57/75044-00-002	11/19/19	\$ 2,040,420		
Whittier City Elementary	Los Angeles	Christian Sorensen Elementary	57/65110-00-022	11/20/19	\$ 3,126,055		
Centralia Elementary	Orange	San Marino Elementary	57/66472-00-015	11/21/19		\$ -	
Oak Park Unified	Ventura	Brookside Elementary	57/73874-00-004	11/21/19		\$ -	
Hanford Elementary	Kings	Roosevelt Elementary	57/63917-00-010	11/25/19	, , , , , ,	\$ -	
Burton Elementary	Tulare	Oak Grove Elementary	57/71837-00-005	11/25/19	\$ 2,939,952		
Burton Elementary	Tulare	Burton Elementary	57/71837-00-006	11/25/19		\$ -	
Burton Elementary	Tulare	Jim Maples Academy	57/71837-00-007	11/25/19	\$ 2,122,800		
Santa Paula Unified	Ventura	Barbara Webster Elementary	57/76828-00-005	11/25/19	\$ 1,791,587	\$ -	
Waterford Unified	Stanislaus	Richard M Moon Primary	57/75572-00-001	11/26/19	\$ 408,014	\$ 272,009	
Waterford Unified	Stanislaus	Lucille Whitehead Intermediate	57/75572-00-001	11/26/19	\$ 95,434	\$ 63,623	
Waterford Unified	Stanislaus	Waterford Junior High	57/75572-00-002	11/26/19		\$ 153,951	
Waterford Unified	Stanislaus	Sentinel High	57/75572-00-003	11/26/19	\$ 16,399	\$ 10,933	
Moraga Elementary	Contra Costa	Donald L Rheem Elementary	57/61747-00-005	12/02/19	\$ 2,671,694		
Morongo Unified	San Bernardino	Yucca Valley High	57/67777-00-009	12/02/19	\$ 1,384,070		
Mountain View-Los Altos Union High	Santa Clara	Mountain View High	57/69609-00-005	12/02/19	\$ 3,835,811		
Los Alamitos Unified	Orange	Rossmoor Elementary	57/73924-00-015	12/02/19	\$ 626,198	\$ -	
Los Nietos		Ada S Nelson Elementary	57/64758-00-007	12/04/19		\$ -	
	Los Angeles	Katherine Edwards Middle	57/65110-00-023	12/06/19			
Whittier City Elementary	Los Angeles					·	
Riverside Unified	Riverside	Alcott Elementary	57/67215-00-046	12/19/19		\$ -	
Los Angeles Unified	Los Angeles	Ninety-Third Street Elementary	57/64733-00-727	12/20/19		\$ -	
Los Angeles Unified	Los Angeles	Foshay Learning Center	57/64733-00-728	12/20/19	\$ 4,012,461	\$ -	
Los Angeles Unified	Los Angeles	Venice Senior High	57/64733-00-729	12/20/19	\$ 7,478,560		
San Rafael City High	Marin	San Rafael High	57/65466-00-007	12/20/19	\$ 986,446		
Monterey Peninsula Unified	Monterey	Seaside Middle	57/66092-00-039	12/20/19	\$ 2,011,747		
Riverside Unified	Riverside	Longfellow Elementary	57/67215-00-047	12/26/19	\$ 1,356,938		
Rosemead Elementary	Los Angeles	Muscatel Middle	57/64931-00-015	01/06/20	\$ 4,030,939		
Little Lake City Elementary	Los Angeles	Lakeside Middle	57/64717-00-010	01/13/20	\$ 4,543,695		
Corona-Norco Unified	Riverside	Jefferson Elementary	57/67033-00-023	01/15/20		\$ -	
Center Joint Unified	Sacramento	Center High	57/73973-00-007	01/16/20	\$ 8,971,020	\$ 5,980,680	
Woodlake Unified	Tulare	Woodlake Valley Middle	57/76794-00-003	01/16/20		\$ -	
Calexico Unified	Imperial	Calexico High	57/63099-00-005	01/21/20	\$ 18,119,529		
Redwood City Elementary	San Mateo	Hawes Elementary	57/69005-00-009	01/21/20		\$ -	
Los Nietos	Los Angeles	Los Nietos Middle	57/64758-00-008	01/24/20	\$ 569,446		
Rosemead Elementary	Los Angeles	Muscatel Middle	57/64931-00-016	01/24/20		\$ -	
Oak Park Unified	Ventura	Medea Creek Middle	57/73874-00-005	01/24/20		\$ -	
Monterey County Office of Education	Monterey	Bard Blades (TMR)	57/10272-00-002	01/27/20		\$ -	
San Lorenzo Unified	Alameda	Colonial Acres Elementary	57/61309-00-018	01/27/20	\$ 1,022,207		
Los Angeles Unified	Los Angeles	Susan Miller Dorsey Senior High	57/64733-00-730	01/28/20	\$ 872,225	\$ -	

Modernization School Facilities Program

- Workload as of October 31, 2022 -

			Application	OPSC Date	Estimated State	Financial	Notification
District	County	Site Name	Number	Received	Grant (a)***	Hardship (b)	Occurred**
Anaheim Union High	Orange	Western High	57/66431-00-025	01/28/20	\$ 2,579,977	\$ -	
East Side Union High	Santa Clara	William C Overfelt High	57/69427-00-039	01/28/20	\$ 246,855	\$ -	
Whittier City Elementary	Los Angeles	Longfellow Elementary	57/65110-00-024	01/29/20	\$ 3,420,166	\$ -	
Tulare City	Tulare	Roosevelt Elementary	57/72231-00-011	01/29/20	\$ 2,470,914	\$ -	
Central Union High	Imperial	Southwest High	57/63115-00-006	01/31/20	\$ 1,349,208	\$ -	
Las Virgenes Unified	Los Angeles	White Oak Elementary	57/64683-00-011	02/03/20	\$ 1,351,367	\$ -	
Garden Grove Unified	Orange	Morningside Elementary	57/66522-00-102	02/04/20	\$ 273,783	\$ -	
Walnut Valley Unified	Los Angeles	South Pointe Middle	57/73460-00-014	02/04/20	\$ 950,894	\$ -	
Los Alamitos Unified	Orange	Jack L Weaver Elementary	57/73924-00-016	02/04/20	\$ 355,161	\$ -	
Castro Valley Unified	Alameda	Creekside Middle	57/61150-00-029	02/05/20	\$ 1,165,308	\$ -	
Long Beach Unified	Los Angeles	Alvarado Elementary	57/64725-00-037	02/06/20	\$ 2,002,889	\$ -	
Long Beach Unified	Los Angeles	Bixby Elementary	57/64725-00-038	02/06/20	\$ 2,585,231	\$ -	
Greenfield Union	Kern	Planz Elementary	57/63503-00-004	02/07/20	\$ 228,942	\$ 152,628	
Greenfield Union	Kern	Plantation Elementary	57/63503-00-005	02/07/20	\$ 172,273	\$ 114,849	
Greenfield Union	Kern	Leon H Ollivier Middle	57/63503-00-006	02/07/20	\$ 899,293	\$ 599,529	
Greenfield Union	Kern	Raffaello Palla Elementary	57/63503-00-007	02/07/20	\$ 698,160	\$ 465,440	
Greenfield Union	Kern	McKee Middle	57/63503-00-008	02/07/20	\$ 655,251	\$ 436,834	
Greenfield Union	Kern	W A Kendrick Elementary	57/63503-00-009	02/07/20	\$ 615,801	\$ 410,534	
Greenfield Union	Kern	Greenfield Middle	57/63503-00-010	02/07/20	\$ 234,649	\$ 156,433	
Greenfield Union	Kern	Fairview Elementary	57/63503-00-011	02/07/20	\$ 423,162	\$ 282,108	
Long Beach Unified	Los Angeles	Muir Elementary	57/64725-00-039	02/07/20	\$ 7,924,918	\$ -	
Centralia Elementary	Orange	Los Coyotes Elementary	57/66472-00-016	02/07/20	\$ 125,931	\$ -	
Fountain Valley Elementary	Orange	Tamura (Hisamatsu) Elementary	57/66498-00-018	02/10/20	\$ 1,476,090	\$ -	
Fountain Valley Elementary	Orange	Newland (William T) Elementary	57/66498-00-019	02/10/20	\$ 2,318,769	\$ -	
Del Norte County Unified	Del Norte	Mary Peacock Elementary	57/61820-00-015	02/11/20	\$ 1,883,811	\$ 1,255,874	
Del Norte County Unified	Del Norte	Bess Maxwell Elementary	57/61820-00-016	02/11/20	\$ 1,423,794	\$ 949,196	
Del Norte County Unified	Del Norte	Pine Grove Elementary	57/61820-00-017	02/11/20	\$ 1,153,663	\$ 769,109	
Garden Grove Unified	Orange	Newhope Elementary	57/66522-00-103	02/11/20	\$ 432,606	\$ -	
Los Angeles Unified	Los Angeles	Venice Senior High	58/64733-00-005*	03/23/21	\$ 1,059,058	\$ -	
Los Angeles Unified	Los Angeles	Crenshaw Senior High	58/64733-00-006*	01/31/22	\$ 894,491	\$ -	
Moreno Valley Unified	Riverside	Moreno Valley High	58/67124-00-001	06/17/22	\$ 191,728		
Lagunita Elementary	Monterey	Lagunita Elementary	58/66076-00-001	10/26/22	\$ 60,976	\$ 40,650	
<u> </u>			•		\$ 690,720,149	\$ 59,482,044	
						\$ 750,202,193	1

MODERNIZATION FUNDING SUBTOTALS	\$ 688,513,897	\$ 59,441,393
MODERNIZATION FACILITY HARDSHIP - NON SEISMIC	\$ 252,704	\$ 40,650
TOTAL MODERNIZATION FUNDING		\$ 748,248,644
MODERNIZATION FACILITY HARDSHIP - SEISMIC	\$ 1,953,549	\$ -

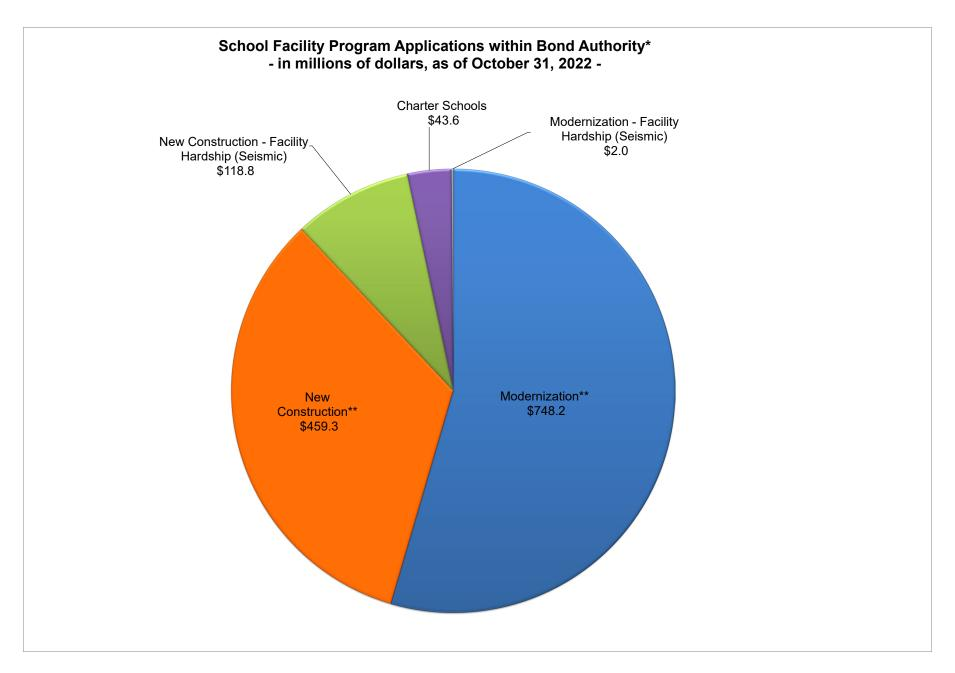
- (a) Represents estimated 60% state share of project including excessive cost grants. Sesimic Mitigation Program projects represents the estimated 50% state share of project. Amounts shown have not been reviewed by OPSC for compliance with all School Facility Program requirements.
- (b) Represents estimated financial hardship. Amounts shown have not been reviewed by OPSC for compliance with all School Facility Program requirements.

^{*}Facility Hardship project requesting Seismic Mitigation Program funding.

^{**}School districts have been notified that the Office of Public School Construction will begin processing the district's application in the near future.

CHARTER APPLICATIONS Submitted Applications for Preliminary Apportionment (Forms SAB 50-09) - as of October 31, 2022 -

Туре	County	District	Charter School	Application Number	Received Date	nated Reserved Preliminary oportionment
New Construction	Los Angeles	Los Angeles Unified	Magnolia Science Academy 1	54/64733-39-001	05/02/22	\$ 21,245,388.00
New Construction	Shasta	Shasta Union High	California Heritage YouthBuild Academy	54/70136-02-001	05/02/22	\$ 39,064,667.64
New Construction	Placer	Rocklin Unified	MMCA Expansion	54/75085-00-003	05/03/22	\$ 10,449,266.00
New Construction	Humboldt	Northern Humboldt Union High	Laurel Tree - 9-12	54/62687-00-001	05/29/22	\$ 2,533,982.00
New Construction	Humboldt	McKinleyville Union Elementary	Laurel Tree Charter - TK-8	54/62950-00-001	05/29/22	\$ 5,066,501.00
New Construction	Sacramento	Natomas Unified	Natomas Charter School	54/75283-00-011	06/01/22	\$ 5,608,960.00
Rehabilitation	San Diego	Grossmont Union High	LCHS Alpine	54/68130-00-002	06/02/22	\$ 9,321,157.00
New Construction	Shasta	Shasta Union High	Redding School of the Arts High School	54/70136-01-001	06/02/22	\$ 14,101,438.00
New Construction	San Benito	Hollister Elementary	Hollister Prep	54/67470-00-001	06/02/22	\$ 15,475,416.00
Rehabilitation	Alameda	Hayward Unified	Impact Academy	54/61192-02-005	06/02/22	\$ 18,081,400.00
Rehabilitation	Fresno	Sanger Unified	Sanger Academy Charter School	54/62414-00-001	06/03/22	\$ 21,007,350.00
New Construction	Shasta	Columbia Elementary	Redding School of the Arts TK	54/69948-00-001	06/03/22	\$ 3,162,962.00
Rehabilitation	Sacramento	Twin Rivers Unified	Community Outreach Academy (6-8) (Rehab)	54/76505-03-001	06/03/22	\$ 6,691,560.00
New Construction	Sacramento	Natomas Unified	Natomas Pacific Pathways Preparatory Elementary School	54/75283-00-012	06/03/22	\$ 10,197,069.00
Rehabilitation	Sacramento	Natomas Unified	Natomas Pacific Pathways Preparatory Elementary School	54/75283-00-013	06/03/22	\$ 2,761,022.00
New Construction	San Diego	San Diego Unified	Kavod Charter School	54/68338-00-014	06/03/22	\$ 24,932,694.00
Rehabilitation	San Diego	San Diego Unified	Kavod Charter School	54/68338-00-013	06/03/22	\$ 8,209,293.00
New Construction	San Diego	San Diego Unified	Health Sciences	54/68338-00-010	06/03/22	\$ 52,457,756.00
Rehabilitation	San Diego	Chula Vista Elementary	Feaster Charter Modernization	54/68023-03-003	06/03/22	\$ 20,052,170.00
Rehabilitation	San Diego	Chula Vista Elementary	Mueller Charter Rehab	54/68023-00-003	06/03/22	\$ 14,043,278.00
	-			-	Total	\$ 304,463,330



^{*}The projects on this report only represents completed applications that are awaiting Office of Public School Construction (OPSC) processing and scheduling to the State Allocation Board. It does not reflect the OPSC's complete workload or guarantee the project is within available bond authority.

This list includes future workload that is identified as:

^{**} Includes Facility Hardship Non-Seismic applications.

⁻ Pending reflects workload that has been processed by OPSC but awaiting further information/documentation from the district.

⁻ Reviewing reflects currently being processed by OPSC.

INFORMATION ITEM

SCHOOL FACILITY PROGRAM APPLICATIONS RECEIVED BEYOND BOND AUTHORITY LIST

(as of October 31, 2022)

The applications on this list represent School Facility Program (SFP) New Construction and Modernization projects in date order received that were received on or after February 13, 2020 through October 31, 2022. These applications have been received, but not reviewed, by the Office of Public School Construction (OPSC). This list is presented to the State Allocation Board for acknowledgement, but not approval pursuant to SFP Regulation Section 1859.95.1.

Published monthly in the SAB Agenda.

This report is also on the OPSC Website at: www.dgs.ca.gov/opsc

SFP APPLICATIONS

New Construction Acknowledged Applications Received Past Existing Authority as of October 31, 2022

Fountin Valley Elementary							Estimated
Fountin Valley Elementary					50-04 Date	Estimated State	Financial
Nationals Unified Sacramento Paso Verde 50/75283-00-024 02/18/20 \$ 20,495,845 S Invine Unified Orange Heritage Field K-8 50/75360-00-048 02/20/20 \$ 4,744,919 S Albany City Unified Alameda Albany High 50/61127-00-004 02/21/20 \$ 4,470,747 S Albany City Unified Contra Costa Onth Muir Elementary 50/6139-00-004 02/21/20 \$ 4,470,747 S S S Albany City Unified Contra Costa Onth Muir Elementary 50/66159-00-007 03/02/20 \$ 21,431,900 S S S S S S S S S	District	County		DSA Number	Received	Grant (a)	Hardship (b)
Invine Unified	Fountain Valley Elementary	Orange	Fulton (Harry C) Middle	50/66498-00-002	02/14/20	\$ 1,061,790	\$ -
Abarnet Abar	Natomas Unified	Sacramento	Paso Verde	50/75283-00-024	02/18/20		
Martinez Unified	Irvine Unified	Orange	Heritage Field K-8	50/73650-00-048	02/20/20	\$ 47,744,919	\$ -
Salinas Union High	Albany City Unified	Alameda	Albany High	50/61127-00-004	02/21/20	\$ 4,370,747	\$ -
Stockton Unified	Martinez Unified	Contra Costa	John Muir Elementary	50/61739-00-004	02/24/20		
Mendota Unified	Salinas Union High	Monterey	Dolores Huerta Middle	50/66159-00-007	03/02/20	\$ 21,431,900	\$ -
Mendota Unified	Stockton Unified	San Joaquin	Valentine Peyton Elementary	50/68676-01-004	03/26/20	\$ 1,508,086	\$ -
Mendota Unified	Mendota Unified	Fresno	Mendota Junior High	50/75127-00-005	04/13/20	\$ 1,338,852	\$ -
Mendota Unified	Mendota Unified	Fresno	Mendota High	50/75127-00-006	04/13/20	\$ 74,948	\$ -
Humboldt County Office of Education Humboldt Glen W Paul School for PH \$0/10124-00-002 04/21/20 \$ 251,906 \$ 251,90 Piedmont High \$061275-00-004 04/27/20 \$ 1,131,739 \$ \$ \$ \$ \$ \$ \$ \$ \$	Mendota Unified	Fresno	Mendota High	50/75127-00-007	04/13/20	\$ 74,948	\$ -
Piedmont City Unified	Mendota Unified	Fresno	Mendota High	50/75127-00-008	04/13/20	\$ 74,948	\$ -
Piedmont City Unified	Humboldt County Office of Education	Humboldt	Glen W Paul School for PH	50/10124-00-002	04/21/20	\$ 251,906	\$ 251,906
Ranaheim Elementary		Alameda	Piedmont High	50/61275-00-004	04/27/20	\$ 1,131,739	\$ -
Ranaheim Elementary	Chico Unified	Butte	Emma Wilson Elementary	50/61424-00-011	06/04/20	\$ 1,249,142	\$ -
Brentwood Union Elementary							\$ -
Western Placer Unified	•						
Calexico Unified			Glen Edwards Middle				
Roseville City Elementary							
Sacramento County Office of Education Sacramento Gerber Jr/Sr High S0/10348-00-003 07/13/20 \$ 4,088,732 \$ 4,088,732 \$ 4,088,732 \$ 4,088,732 \$ 4,088,732 \$ 1,065,892 \$	Roseville City Elementary		<u> </u>				
Tulare							
Menifee Union Elementary Riverside Harvest Hill STEAM Academy 50/67116-00-016 07/29/20 \$ 8,032,135 \$ Stockton Unified San Joaquin Flora Arca Mata Elementary 50/68676-04-003 07/31/20 \$ 14,545,299 \$ Stockton Unified Fresno Young Elementary 50/68117-00-029 08/05/20 \$ 1,366,990 \$ Stockton Unified Solication Solicatio		Tulare					
Stockton Unified San Joaquin Flora Arca Mata Elementary 50/68676-04-003 07/31/20 \$ 14,545,299 \$ Clovis Unified Fresno Young Elementary 50/62117-00-029 08/05/20 \$ 13,566,990 \$ Lucerne Elementary 50/64048-00-001 08/06/20 \$ 1,3566,990 \$ Kern High Kern Vista West Continuation High 50/63529-00-013 08/07/20 \$ 1,361,899 \$ Menifee Union Elementary Riverside Menifee Valley Middle 50/67116-00-017 08/07/20 \$ 1,361,899 \$ Menifee Union Elementary Riverside Menifee Valley Middle 50/67116-00-017 08/07/20 \$ 1,350,853 \$ Kings Canyon Joint Unified Fresno Reedley High 50/62265-00-012 08/12/20 \$ 1,337,920 \$ Sanger Unified Fresno Fairmont Elementary 50/62414-00-028 08/17/20 \$ 283,582 \$ Kern High Kern Stockdale High 50/63529-00-014 08/20/20 \$ 1,222,217 \$ Kern High Kern Highland High 50/63529-00-015 08/20/20 \$ 1,222,217 \$ Kern High Kern Highland High 50/63529-00-015 08/20/20 \$ 1,015,239 \$ Kern High Kern Highland High 50/63529-00-015 08/20/20 \$ 3,465,835 \$ Kern High Soloquin NextGeneration STEAM Academy 50/6486-00-004 08/27/20 \$ 3,456,835 \$ Kinghts Ferry Elementary 50/71142-00-001 08/28/20 \$ 33,73,152 \$ Kinghts Ferry Elementary 50/71142-00-001 08/28/20 \$ 30,577 \$ 830,577 Lemoore Union Elementary Kings Freedom Elementary 50/63974-00-006 09/11/20 \$ 9,100,949 \$ Natomas Unified Sacramento American Lakes Elementary 50/63974-00-006 09/12/20 \$ 4,100,810 \$ Kings Kings Kings River-Hardwick Union Elementary 50/63941-00-002 09/30/20 \$ 8,751,299 3,							
Clovis Unified		San Joaquin	<u> </u>				
Lucerne Elementary Lake Lucerne Elementary 50/64048-00-001 08/06/20 \$ 1,854,086 \$ 1,854,086 Kern High Kern Vista West Continuation High 50/63529-00-013 08/07/20 \$ 1,361,899 \$ Menifee Union Elementary Riverside Menifee Valley Middle 50/67116-00-017 08/07/20 \$ 1,361,899 \$ Kings Carnyon Joint Unified Fresno Reedley High 50/62141-00-012 08/17/20 \$ 1,387,920 \$ Sanger Unified Fresno Fairmont Elementary 50/62414-00-028 08/17/20 \$ 283,582 \$ Kern High Kern Stockdale High 50/63529-00-014 08/20/20 \$ 1,222,217 \$ Kern High Kern Highland High 50/63529-00-015 08/20/20 \$ 1,015,239 \$ Kern High Kern Highland High 50/63529-00-014 08/20/20 \$ 1,015,239 \$ Kern High Kern Highland High 50/63529-00-015 08/20/20 \$ 1,015,239 \$ Kern High Solosate Rern High							
Kern High Kern Vista West Continuation High 50/63529-00-013 08/07/20 \$ 1,361,899 \$ Menifee Union Elementary Riverside Menifee Valley Middle 50/67116-00-017 08/07/20 \$ 13,500,853 \$ Kings Canyon Joint Unified Fresno Reedley High 50/62265-00-012 08/12/20 \$ 1,387,920 \$ Sanger Unified Fresno Fairmont Elementary 50/62414-00-028 08/17/20 \$ 283,582 \$ Kern High 50/63529-00-014 08/20/20 \$ 1,222,217 \$ Kern High 50/63529-00-015 08/20/20 \$ 1,222,217 \$ Kern High 50/63529-00-015 08/20/20 \$ 1,015,239 \$ Kern High 50/63529-00-015 08/20/20 \$ 1,015,239 \$ Kern High 50/63529-00-015 08/20/20 \$ 1,015,239 \$ Kern High 50/63529-00-015 08/20/20 \$ 3,465,835 \$ Banta Elementary San Joaquin NextGeneration STEAM Academy 50/6846-00-004 08/27/20 \$ 3,873,152 \$ <			Lucerne Elementary				
Menifee Union Elementary Riverside Menifee Valley Middle 50/67116-00-017 08/07/20 \$ 13,500,853 \$ Kings Canyon Joint Unified Fresno Reedley High 50/62265-00-012 08/12/20 \$ 1,387,920 \$ Sanger Unified Fresno Fairmont Elementary 50/62414-00-028 08/17/20 \$ 283,582 \$ Kern High Kern Stockdale High 50/63529-00-014 08/20/20 \$ 1,222,217 \$ Kern High Kern Highland High 50/63529-00-015 08/20/20 \$ 1,015,239 \$ Alameda Unified Alameda Encinal Junior/Senior High 50/61119-02-002 08/26/20 \$ 3,465,835 \$ Banta Elementary San Joaquin NextGeneration STEAM Academy 50/68486-00-004 08/27/20 \$ 3,873,152 \$ Knights Ferry Elementary Stanislaus Knights Ferry Elementary 50/7142-00-001 08/28/20 \$ 830,572 \$ 830,572 \$ 830,572 \$ 830,572 \$ 830,572 \$ 830,572 \$ 830,572 \$ 830,572 \$ 830,572 \$ 830,572 \$ 830,572 \$ 83							
Kings Canyon Joint Unified Fresno Reedley High 50/62265-00-012 08/12/20 \$ 1,387,920 \$ Sanger Unified Fresno Fairmont Elementary 50/62414-00-028 08/17/20 \$ 283,582 \$ Kern High Kern Stockdale High 50/63529-00-014 08/20/20 \$ 1,222,217 \$ Kern High Kern Highland High 50/63529-00-015 08/20/20 \$ 1,015,239 \$ Alameda Unified Alameda Encinal Junior/Senior High 50/61119-02-002 08/26/20 \$ 3,465,835 \$ Banta Elementary San Joaquin NextGeneration STEAM Academy 50/68486-00-004 08/27/20 \$ 3,873,152 \$ Knights Ferry Elementary Stanislaus Knights Ferry Elementary 50/71142-00-001 08/28/20 \$ 380,572 \$ 830,572 \$ 830,572 \$ 830,572 \$ 830,572 \$ 830,572 \$ 830,572 \$ 830,572 \$ 830,572 \$ 830,572 \$ 830,572 \$ 830,572 \$ 830,572 \$ 830,572 \$ 830,572 \$ 830,572 \$ 830,572 \$ 830,572 \$ 830,572 \$ 830,572							
Sanger Unified							
Kern High Kern Stockdale High 50/63529-00-014 08/20/20 \$ 1,222,217 \$ Kern High Kern Highland High 50/63529-00-015 08/20/20 \$ 1,015,239 \$ Alameda Unified Alameda Encinal Junior/Senior High 50/61119-02-002 08/26/20 \$ 3,465,835 \$ Banta Elementary San Joaquin NextGeneration STEAM Academy 50/68486-00-004 08/27/20 \$ 3,873,152 \$ Knights Ferry Elementary Stanislaus Knights Ferry Elementary 50/71142-00-001 08/28/20 \$ 830,572 \$ 830,572 Lemoore Union Elementary Kings Freedom Elementary 50/63974-00-006 09/11/20 \$ 9,100,949 \$ Natomas Unified Sacramento American Lakes Elementary 50/63974-00-006 09/11/20 \$ 9,100,949 \$ Jurupa Unified Riverside Rubidoux High 50/75283-00-025 09/14/20 \$ 1,912,855 \$ Kings River-Hardwick Union Elementary Kings River-Hardwick Elementary 50/63941-00-002 09/30/20 \$ 8,751,298 \$ 8,751,298							· .
Kern High Kern Highland High 50/63529-00-015 08/20/20 \$ 1,015,239 \$ Alameda Unified Alameda Encinal Junior/Senior High 50/61119-02-002 08/26/20 \$ 3,465,835 \$ Banta Elementary San Joaquin NextGeneration STEAM Academy 50/68486-00-004 08/27/20 \$ 3,873,152 \$ Knights Ferry Elementary Stanislaus Knights Ferry Elementary 50/71142-00-001 08/28/20 \$ 830,572 \$ 830,57 Lemoore Union Elementary Kings Freedom Elementary 50/63974-00-006 09/11/20 \$ 9,100,949 \$ Natomas Unified Sacramento American Lakes Elementary 50/75283-00-025 09/14/20 \$ 4,100,810 \$ Jurupa Unified Riverside Rubidoux High 50/67090-00-017 09/24/20 \$ 1,912,855 \$ Kings River-Hardwick Union Elementary Kings River-Hardwick Elementary 50/63941-00-002 09/30/20 \$ 8,751,298 \$ 8,751,298 \$ 8,751,298 \$ 8,751,298 \$ 4,311,564 \$ 4,311,564 \$ 4,311,564 \$ 4,311,564 \$ 4,311,564 \$ 4,311,564 <td></td> <td></td> <td></td> <td></td> <td></td> <td></td> <td></td>							
Alameda Unified Alameda Encinal Junior/Senior High 50/61119-02-002 08/26/20 \$ 3,465,835 \$ Banta Elementary San Joaquin NextGeneration STEAM Academy 50/68486-00-004 08/27/20 \$ 3,873,152 \$ Knights Ferry Elementary Stanislaus Knights Ferry Elementary 50/71142-00-001 08/28/20 \$ 830,572 \$ 830,572 Lemoore Union Elementary Kings Freedom Elementary 50/63974-00-006 09/11/20 \$ 9,100,949 \$ Natomas Unified Sacramento American Lakes Elementary 50/75283-00-025 09/14/20 \$ 4,100,810 \$ Jurupa Unified Riverside Rubidoux High 50/67090-00-017 09/24/20 \$ 1,912,855 \$ Kings River-Hardwick Union Elementary Kings River-Hardwick Elementary 50/63941-00-002 09/30/20 \$ 8,751,298 \$ 8,751,298 \$ 8,751,298 \$ 4,311,564 \$ 4,311,564 \$ 4,311,564 \$ 4,311,564 \$ 4,311,564 \$ 4,311,564 \$ 4,311,564 \$ 4,311,564 \$ 4,311,564 \$ 4,311,564 \$ 4,311,564 \$ 4,311,564 \$ 4,311,564 \$ 4,311,564							
Banta Elementary San Joaquin NextGeneration STEAM Academy 50/68486-00-004 08/27/20 \$ 3,873,152 \$ Knights Ferry Elementary Stanislaus Knights Ferry Elementary 50/71142-00-001 08/28/20 \$ 830,572 \$ 830,572 Lemoore Union Elementary Kings Freedom Elementary 50/63974-00-006 09/11/20 \$ 9,100,949 \$ Natomas Unified Sacramento American Lakes Elementary 50/75283-00-025 09/14/20 \$ 4,100,810 \$ Jurupa Unified Riverside Rubidoux High 50/67090-00-017 09/24/20 \$ 1,912,855 \$ Kings River-Hardwick Union Elementary Kings River-Hardwick Elementary 50/63941-00-002 09/30/20 \$ 8,751,298 \$ 8,751,298 Jacoby Creek Elementary Jacoby Creek Elementary 50/62893-00-001 10/02/20 \$ 4,311,564 \$ 4,311,564 Escondido Union San Diego Orange Glen Elementary 50/68098-00-010 10/02/20 \$ 1,556,375 \$ Morgan Hill Unified Santa Clara Jackson Academy of Music and Math 50/66647-00-037 10/14/20 \$ 410,469 </td <td></td> <td></td> <td></td> <td></td> <td></td> <td></td> <td></td>							
Knights Ferry Elementary Stanislaus Knights Ferry Elementary 50/71142-00-001 08/28/20 \$ 830,572 \$ 830,572 Lemoore Union Elementary Kings Freedom Elementary 50/63974-00-006 09/11/20 \$ 9,100,949 \$ Natomas Unified Sacramento American Lakes Elementary 50/75283-00-025 09/14/20 \$ 4,100,810 \$ Jurupa Unified Riverside Rubidoux High 50/67090-00-017 09/24/20 \$ 1,912,855 \$ Kings River-Hardwick Union Elementary Kings River-Hardwick Elementary 50/63941-00-002 09/30/20 \$ 8,751,298 \$ 8,751,298 Jacoby Creek Elementary Jacoby Creek Elementary 50/62893-00-001 10/02/20 \$ 4,311,564 \$ 4,311,564 Escondido Union San Diego Orange Glen Elementary 50/68098-00-010 10/02/20 \$ 1,556,375 \$ Morgan Hill Unified Santa Clara Jackson Academy of Music and Math 50/69583-00-004 10/12/20 \$ 3,396,908 \$ Placentia-Yorba Linda Unified Orange Glenview Elementary 50/66647-00-037 10/14/20 \$ 410,469 <td></td> <td></td> <td></td> <td></td> <td></td> <td></td> <td></td>							
Lemoore Union Elementary Kings Freedom Elementary 50/63974-00-006 09/11/20 \$ 9,100,949 \$ Natomas Unified Sacramento American Lakes Elementary 50/75283-00-025 09/14/20 \$ 4,100,810 \$ Jurupa Unified Riverside Rubidoux High 50/67090-00-017 09/24/20 \$ 1,912,855 \$ Kings River-Hardwick Union Elementary Kings River-Hardwick Elementary 50/63941-00-002 09/30/20 \$ 8,751,298 \$ 8,751,299 Jacoby Creek Elementary Jacoby Creek Elementary 50/62893-00-001 10/02/20 \$ 4,311,564 \$ 4,311,564 Escondido Union San Diego Orange Glen Elementary 50/68098-00-010 10/02/20 \$ 1,556,375 \$ Morgan Hill Unified Santa Clara Jackson Academy of Music and Math 50/69583-00-004 10/12/20 \$ 3,396,908 \$ Placentia-Yorba Linda Unified Orange Glenview Elementary 50/66647-00-037 10/14/20 \$ 410,469 \$							
Natomas Unified Sacramento American Lakes Elementary 50/75283-00-025 09/14/20 \$ 4,100,810 \$ Jurupa Unified Riverside Rubidoux High 50/67090-00-017 09/24/20 \$ 1,912,855 \$ Kings River-Hardwick Union Elementary Kings Kings River-Hardwick Elementary 50/63941-00-002 09/30/20 \$ 8,751,298 \$ 8,751,298 Jacoby Creek Elementary Jacoby Creek Elementary 50/62893-00-001 10/02/20 \$ 4,311,564 \$ 4,311,564 Escondido Union San Diego Orange Glen Elementary 50/68098-00-010 10/02/20 \$ 1,556,375 \$ Morgan Hill Unified Santa Clara Jackson Academy of Music and Math 50/69583-00-004 10/12/20 \$ 3,396,908 \$ Placentia-Yorba Linda Unified Orange Glenview Elementary 50/66647-00-037 10/14/20 \$ 410,469 \$							
Jurupa Unified Riverside Rubidoux High 50/67090-00-017 09/24/20 \$ 1,912,855 \$ Kings River-Hardwick Union Elementary Kings River-Hardwick Elementary 50/63941-00-002 09/30/20 \$ 8,751,298							
Kings River-Hardwick Union Elementary Kings Kings River-Hardwick Elementary 50/63941-00-002 09/30/20 \$ 8,751,298 8,751,298 Jacoby Creek Elementary 50/62893-00-001 10/02/20 \$ 4,311,564 \$ 4,311,566 Escondido Union San Diego Orange Glen Elementary 50/68098-00-010 10/02/20 \$ 1,556,375 Morgan Hill Unified Santa Clara Jackson Academy of Music and Math 50/69583-00-004 10/12/20 \$ 3,396,908 Placentia-Yorba Linda Unified Orange Glenview Elementary 50/66647-00-037 10/14/20 \$ 410,469 \$		_	- i				
Jacoby Creek Elementary Humboldt Jacoby Creek Elementary 50/62893-00-001 10/02/20 \$ 4,311,564 \$ 4,311,566 Escondido Union San Diego Orange Glen Elementary 50/68098-00-010 10/02/20 \$ 1,556,375 \$ Morgan Hill Unified Santa Clara Jackson Academy of Music and Math 50/69583-00-004 10/12/20 \$ 3,396,908 \$ Placentia-Yorba Linda Unified Orange Glenview Elementary 50/66647-00-037 10/14/20 \$ 410,469 \$	·						
Escondido Union San Diego Orange Glen Elementary 50/68098-00-010 10/02/20 \$ 1,556,375 \$ Morgan Hill Unified Santa Clara Jackson Academy of Music and Math 50/69583-00-004 10/12/20 \$ 3,396,908 \$ Placentia-Yorba Linda Unified Orange Glenview Elementary 50/66647-00-037 10/14/20 \$ 410,469 \$							
Morgan Hill Unified Santa Clara Jackson Academy of Music and Math 50/69583-00-004 10/12/20 \$ 3,396,908 \$ Placentia-Yorba Linda Unified Orange Glenview Elementary 50/66647-00-037 10/14/20 \$ 410,469 \$	·						
Placentia-Yorba Linda Unified Orange Glenview Elementary 50/66647-00-037 10/14/20 \$ 410,469 \$							
Golden Valley Unified IMagera Stone Creek Elementary 50/75580-00-004 10/16/20 15 10 963 665 15	Golden Valley Unified	Madera	Stone Creek Elementary	50/75580-00-004	10/16/20	\$ 10,963,665	

SFP APPLICATIONS

New Construction Acknowledged Applications Received Past Existing Authority as of October 31, 2022

						Estimated
				50-04 Date	Estimated State	Financial
District	County	Site Name	DSA Number	Received	Grant (a)	Hardship (b)
South Fork Union	Kern	South Fork Elementary	50/63784-00-002	10/20/20	\$ 195,623	\$ 195,623
Garfield Elementary	Humboldt	Garfield Elementary	50/62836-00-004	10/23/20		\$ 187,236
Imperial Unified	Imperial	Imperial High	50/63164-00-007	10/26/20	\$ 1,701,452	
Sonoma County Office of Education	Sonoma	El Colegio	50/10496-00-057	10/29/20		\$ -
Temecula Valley Unified	Riverside	STEAM Academy K-8	50/75192-00-040	10/29/20		\$ -
Lodi Unified	San Joaquin	Tokay High	50/68585-00-029	11/16/20		\$ -
Liberty Elementary	Tulare	Liberty Elementary	50/71985-00-005	11/16/20	\$ 427,203	
Millville Elementary	Shasta	Millville Elementary	50/70052-00-003	11/18/20	\$ 728,813	\$ 728,813
Vacaville Unified	Solano	Edwin Markham Elementary	50/70573-00-002	11/19/20		\$ -
Lake Elsinore Unified	Riverside	Railroad Canyon Elementary	50/75176-00-022	11/23/20		\$ -
Murrieta Valley Unified	Riverside	Murrieta Canyon Academy	50/75200-00-026	11/24/20	\$ 8,054,742	
Liberty Elementary	Tulare	Liberty Elementary	50/71985-00-003	11/30/20		\$ -
Turlock Unified	Stanislaus	Turlock High	50/75739-00-006	12/01/20	\$ 4,622,896	\$ -
Alvina Elementary	Fresno	Alvina Elementary Charter	50/61994-00-001	12/09/20	\$ 359,209	\$ 359,209
Kings Canyon Joint Unified	Fresno	Reedley High	50/62265-00-013	01/07/21	\$ 1,609,610	
Hemet Unified	Riverside	Winchester Elementary	50/67082-00-017	01/11/21	\$ 3,650,360	
Chaffey Joint Union High	San Bernardino	Etiwanda High	50/67652-00-022	01/11/21	\$ 5,955,938	\$ -
Jurupa Unified	Riverside	Jurupa Middle	50/67090-00-018	01/29/21	\$ 3,500,478	
Murrieta Valley Unified	Riverside	Murrieta Elementary	50/75200-00-027	01/29/21	\$ 4,732,721	
Lassen View Union Elementary	Tehama	Lassen View Elementary	50/71563-00-002	02/03/21	\$ 1,046,170	
Escondido Union	San Diego	Del Dios Academy of Arts and Sciences	50/68098-00-011	02/04/21		
Menifee Union Elementary	Riverside	Chester W Morrison Elementary	50/67116-00-018	02/12/21		\$ -
Sulphur Springs Union	Los Angeles	Sulphur Springs Community Elementary	50/65045-00-011	02/25/21	\$ 4,833,303	
Tracy Joint Unified	San Joaquin	North Elementary	50/75499-00-021	02/25/21	\$ 3,051,846	\$ -
Novato Unified	Marin	San Marin High	50/65417-00-004	02/26/21	\$ 2,747,397	\$ -
Novato Unified	Marin	Novato High	50/65417-00-005	02/26/21		\$ -
Livermore Valley Joint Unified	Alameda	East Avenue Middle	50/61200-00-004	03/01/21		\$ -
Downey Unified	Los Angeles	Griffiths (Gordon) Middle	50/64451-00-016	03/02/21	\$ 6,244,126	
Fairfield-Suisun Unified	Solano	Mary Bird Early Childhood Education Center	50/70540-00-033	03/11/21	\$ 1,576,330	\$ -
Downey Unified	Los Angeles	Sussman (Edward A.) Middle	50/64451-00-017	03/19/21	\$ 6,978,954	\$ -
Roseville Joint Union High	Placer	West Park High	50/66928-00-009	03/23/21		\$ -
Downey Unified	Los Angeles	Griffiths (Gordon) Middle	50/64451-00-018	03/25/21	\$ 8,937,895	
Downey Unified	Los Angeles	Sussman (Edward A.) Middle	50/64451-00-019	03/25/21	\$ 6,814,000	\$ -
Downey Unified	Los Angeles	Sussman (Edward A.) Middle	50/64451-00-020	03/25/21	\$ 8,176,800	\$ -
Natomas Unified	Sacramento	Bannon Creek	50/75283-00-026	03/26/21	\$ 1,343,394	
Natomas Unified	Sacramento	Jefferson Elementary	50/75283-00-027	03/26/21	\$ 5,212,918	
Hesperia Unified	San Bernardino	Joshua Circle Elementary	50/75044-00-037	03/31/21	\$ 716,491	
Hesperia Unified	San Bernardino	Krystal School of Science, Math & Technology	50/75044-00-038	03/31/21	\$ 716,491	
Riverside Unified	Riverside	Monroe Elementary	50/67215-00-040	04/01/21	\$ 3,192,154	
Rio Elementary	Ventura	Rio del Sol	50/72561-00-007	04/02/21	\$ 3,856,500	
Fresno Unified	Fresno	Ericson Elementary	50/62166-06-008	04/05/21	\$ 1,008,917	
Irvine Unified	Orange	Turtle Rock Elementary	50/73650-00-049	04/07/21	\$ 1,392,870	
McFarland Unified	Kern	McFarland High	50/73908-00-011	04/16/21	\$ 4,745,947	
INIOI GITATIO OTTITICO	INGIII	INIOI GHAHA FIIGH	1 30// 3300-00-011	07/10/21	Ψ 7,140,341	Ψ -

						Estimated
				50-04 Date	Estimated State	Financial
District	County	Site Name	DSA Number	Received	Grant (a)	Hardship (b)
Buckeye Union Elementary	El Dorado	Charter Montessori Valley View Campus	50/61838-00-009	05/05/21	\$ 436,875	\$ -
Chico Unified	Butte	Pleasant Valley High	50/61424-00-012	05/06/21	\$ 2,419,725	
Martinez Unified	Contra Costa	Las Juntas Elementary	50/61739-00-005	05/10/21	\$ 2,522,309	\$ -
Patterson Joint Unified	Stanislaus	Walnut Grove Elementary	50/71217-00-010	05/19/21	\$ 3,541,045	\$ -
Novato Unified	Marin	San Marin High	50/65417-00-006	05/19/21	\$ 578,909	\$ -
Novato Unified	Marin	Novato High	50/65417-00-007	06/01/21	\$ 545,664	\$ -
Bakersfield City	Kern	Bessie E. Owens Primary	50/63321-00-041	06/11/21	\$ 8,750,957	\$ -
Bakersfield City	Kern	Bessie E. Owens Intermediate	50/63321-00-042	06/11/21	\$ 6,320,539	\$ -
Kern High	Kern	Del Oro High	50/63529-00-016	06/14/21	\$ 56,047,017	\$ -
Visalia Unified	Tulare	Sequoia High	50/72256-00-032	06/14/21	\$ 9,329,283	\$ -
Los Banos Unified	Merced	Pacheco High	50/65755-00-015	06/15/21	\$ 4,067,088	\$ -
Beaumont Unified	Riverside	Summerwind K-8	50/66993-00-021	06/25/21	\$ 16,932,287	\$ -
Placer Union High	Placer	Placer High	50/66894-00-007	07/01/21	\$ 1,148,393	\$ -
Liberty Union High	Contra Costa	Freedom High	50/61721-00-008	07/02/21	\$ 1,029,633	\$ -
Downey Unified	Los Angeles	Stauffer (Mary R.) Middle	50/64451-00-021	07/12/21	\$ 13,982,312	\$ -
Chico Unified	Butte	Pleasant Valley High	50/61424-00-013	07/12/21	\$ 459,756	\$ -
Placer Union High	Placer	Placer High	50/66894-00-008	07/14/21	\$ 1,029,633	\$ -
Walnut Valley Unified	Los Angeles	Suzanne Middle	50/73460-00-013	07/15/21	\$ 8,316,177	
Downey Unified	Los Angeles	Doty (Wendy Lopour) Middle	50/64451-00-022	07/20/21	\$ 24,633,200	
Downey Unified	Los Angeles	Doty (Wendy Lopour) Middle	50/64451-00-023	07/20/21	\$ 24,032,360	\$ -
Hilmar Unified	Merced	Hilmar High	50/65698-00-005	07/21/21	\$ 691,077	\$ -
Beaumont Unified	Riverside	Beaumont Senior High	50/66993-00-022	07/30/21	\$ 12,300,336	\$ -
San Ramon Valley Unified	Contra Costa	Charlotte Wood Middle	50/61804-03-002	08/03/21	\$ 1,170,914	\$ -
Alisal Union	Monterey	Fremont Elementary	50/65961-00-012	08/03/21	\$ 5,216,024	\$ -
Elk Grove Unified	Sacramento	Pleasant Grove Elementary	50/67314-00-050	08/06/21	\$ 7,592,706	\$ -
Hollister	San Benito	Rancho Santana	50/67470-00-005	08/06/21	\$ 16,259,235	\$ -
Mountain View-Los Altos Union High	Santa Clara	Mountain View High	50/69609-00-001	08/06/21	\$ 8,944,888	\$ -
Mountain View-Los Altos Union High	Santa Clara	Los Altos High	50/69609-00-002	08/06/21	\$ 8,911,775	
San Juan Unified	Sacramento	Del Campo High	50/67447-00-001	08/09/21	\$ 2,623,353	\$ -
Elk Grove Unified	Sacramento	Joseph Kerr Middle	50/67314-00-051	08/10/21	\$ 2,969,223	\$ -
Washington Unified	Yolo	Westmore Oaks Elementary	50/72694-00-012	08/10/21	\$ 5,676,785	
Marysville Joint Unified	Yuba	Linda Elementary	50/72736-00-032	08/10/21	\$ 733,693	
Marysville Joint Unified	Yuba	Anna McKenney Intermediate	50/72736-00-033	08/10/21	\$ 1,311,740	\$ -
Panama-Buena Vista Union	Kern	Highgate Elementary	50/63362-00-043	08/11/21	\$ 12,775,279	\$ -
San Juan Unified	Sacramento	Arden Middle	50/67447-00-002	08/11/21	\$ 5,343,302	
Santa Clara Unified	Santa Clara	Abram Agnew Elementary	50/69674-00-001	08/11/21	\$ 26,173,222	
Santa Clara Unified	Santa Clara	Dolores Huerta Middle	50/69674-00-002	08/11/21	\$ 30,982,294	
Coachella Valley Unified	Riverside	Palm View Elementary	50/73676-02-006	08/11/21	\$ 2,343,049	
Livermore Valley Joint Unified	Alameda	Joe Michell Elementary	50/61200-00-005	08/12/21	\$ 9,593,714	
Sanger Unified	Fresno	Centerville Elementary	50/62414-00-029	08/12/21	\$ 407,958	
Sanger Unified	Fresno	John S. Wash Elementary	50/62414-00-030	08/12/21	\$ 1,051,987	
Sanger Unified	Fresno	Lone Star Elementary	50/62414-00-031	08/12/21	\$ 819,640	
Dublin Unified	Alameda	Frederiksen Elementary	50/75093-00-014	08/13/21	\$ 4,342,825	

						Estimated
				50-04 Date	Estimated State	Financial
District	County	Site Name	DSA Number	Received	Grant (a)	Hardship (b)
Patterson Joint Unified	Stanislaus	Grayson Elementary	50/71217-00-011	08/18/21	\$ 479,227	\$ -
Redlands Unified	San Bernardino	Mission Elementary	50/67843-00-010	08/20/21	\$ 1,362,800	\$ -
Placentia-Yorba Linda Unified	Orange	Glenview Elementary	50/66647-00-038	08/26/21	\$ 849,502	
Pleasanton Unified	Alameda	Amador Valley High	50/75101-00-010	08/27/21	\$ 4,955,013	
Pleasanton Unified	Alameda	Foothill High	50/75101-00-011	08/27/21	\$ 2,733,729	\$ -
Manteca Unified	San Joaquin	Manteca High	50/68593-00-027	08/29/21	\$ 4,597,560	
Riverside Unified	Riverside	Arlington High	50/67215-00-041	09/02/21	\$ 3,583,035	\$ -
Irvine Unified	Orange	Northwood Elementary	50/73650-00-050	09/08/21	\$ 1,304,508	\$ -
Irvine Unified	Orange	South Lake Middle	50/73650-00-051	09/08/21	\$ 447,209	\$ -
Turlock Unified	Stanislaus	Marvin A. Dutcher Middle	50/75739-00-007	09/23/21	\$ 3,438,709	
Woodland Joint Unified	Yolo	Spring Lake Elementary	50/72710-00-007	09/27/21	\$ 2,020,293	
Maple Elementary	Kern	Maple Elementary	50/63610-00-004	10/08/21	\$ 63,871	\$ 63,871
Mountain View Elementary	San Bernardino	Park View Elementary	50/67785-00-003	10/13/21	\$ 12,571,121	\$ -
Liberty Union High	Contra Costa	Heritage High	50/61721-00-009	10/15/21	\$ 5,517,072	
Paso Robles Joint Unified	San Luis Obispo	George H. Flamson Middle	50/75457-00-006	12/14/21	\$ 3,611,520	
Cloverdale Unified	Sonoma	Jefferson Elementary	50/70656-00-001	01/03/22	\$ 6,084,991	\$ 6,084,991
Cloverdale Unified	Sonoma	Washington Middle	50/70656-00-002	01/04/22	\$ 1,813,572	\$ -
South Pasadena Unified	Los Angeles	Arroyo Vista Elementary	50/65029-00-006	01/06/22	\$ 464,094	
South Pasadena Unified	Los Angeles	Monterey Hills Elementary	50/65029-00-007	01/06/22	\$ 928,014	
South Pasadena Unified	Los Angeles	Marengo Elementary	50/65029-00-008	01/06/22	\$ 527,733	
Lodi Unified	San Joaquin	Lodi High	50/68585-00-030	01/07/22	\$ 20,571,536	\$ -
Chula Vista Elementary	San Diego	Otay Ranch Village 3	50/68023-00-013	01/11/22	\$ 13,795,399	\$ -
San Marcos Unified	San Diego	Richland Elementary	50/73791-00-021	01/20/22	\$ 15,715,309	\$ -
Riverside Unified	Riverside	Alcott Elementary	50/67215-00-042	02/02/22	\$ 3,792,255	\$ -
Pleasanton Unified	Alameda	Lydiksen Elementary	50/75101-00-012	02/15/22	\$ 1,368,404	\$ -
Butteville Union Elementary	Siskiyou	Butteville Elementary	50/70201-00-003	02/22/22	\$ 3,142,834	\$ -
Natomas Unified	Sacramento	Northpointe Elementary	50/75283-00-028	03/11/22	\$ 13,437,152	\$ -
Corona-Norco Unified	Riverside	George Washington Elementary	50/67033-00-049	03/15/22	\$ 1,916,904	\$ -
Riverside Unified	Riverside	Fremont Elementary	50/67215-00-043	03/25/22	\$ 3,768,997	\$ -
Clovis Unified	Fresno	Dry Creek Elementary	50/62117-00-030	04/04/22	\$ 2,573,050	\$ -
Irvine Unified	Orange	Oak Creek Elementary	50/73650-00-052	04/04/22	\$ 469,128	\$ -
Marysville Joint Unified	Yuba	Arboga Elementary	50/72736-00-034	04/07/22	\$ 5,348,981	\$ -
Natomas Unified	Sacramento	Natomas Pacific Pathways Prep Elementary	50/75283-00-029	04/13/22	\$ 8,148,166	\$ -
Standard Elementary	Kern	Highland Elementary	50/63792-00-004	04/27/22	\$ 3,036,485	\$ -
Standard Elementary	Kern	Wingland Elementary	50/63792-00-005	04/27/22	\$ 2,064,789	
Elk Grove Unified	Sacramento	Miwok Village	50/67314-00-052	05/04/22	\$ 18,870,984	\$ -
Etiwanda Elementary	San Bernardino	Grapeland Elementary	50/67702-00-019	05/06/22	\$ 2,977,000	•
McFarland Unified	Kern	McFarland High School Early College	50/73908-00-012	05/00/22	\$ 2,291,506	
Robla Elementary	Sacramento	Bell Avenue Elementary	50/67421-00-004	05/10/22	\$ 3,708,068	
Pittsburg Unified	Contra Costa	Los Medanos Elementary	50/61788-00-012	05/16/22	\$ 1,793,322	
Corcoran Joint Unified	Kings	Corcoran High	50/63891-00-003	05/16/22	\$ 3,569,653	
Fresno Unified	Fresno	Juan Felipe Herrera Elementary	50/62166-00-033	05/25/22	\$ 16,479,378	
Edison Elementary	Kern	Orangewood Elementary	50/63438-00-003	06/09/22	\$ 877,380	
Euison Elementary	rem	Orangewood Elementaly	00/03436-00-003	1 00/09/22	φ οιι,360	φ 011,360

						Estimated
				50-04 Date	Estimated State	Financial
District	County	Site Name	DSA Number	Received	Grant (a)	Hardship (b)
Manteca Unified	San Joaquin	French Camp Elementary	50/68593-00-028	06/13/22	\$ 819,738	\$ -
Paradise Unified	Butte	Paradise Senior High	50/61531-00-003	06/14/22	\$ 6,147,080	\$ -
San Bernardino City Unified	San Bernardino	Paakuma K-8	50/67876-00-087	06/14/22	\$ 2,871,307	
Center Joint Unified	Sacramento	Rex Fortune Elementary	50/73973-00-004	06/17/22	\$ 13,713,610	
Firebaugh-Las Deltas Unified	Fresno	Arthur E. Mills Intermediate	50/73809-00-006	06/22/22	\$ 1,256,925	
Hilmar Unified	Merced	Hilmar Elementary	50/65698-00-006	06/29/22		\$ -
Beaumont Unified	Riverside	Beaumont Senior High	50/66993-00-023	06/29/22	\$ 10,420,773	\$ -
Patterson Joint Unified	Stanislaus	Patterson High	50/71217-00-012	06/29/22	\$ 7,500,512	\$ -
Plumas Lake Elementary	Yuba	Rio Del Oro Elementary	50/72744-00-004	07/20/22	\$ 962,762	
Plumas Lake Elementary	Yuba	Cobblestone Elementary	50/72744-00-005	07/20/22		\$ -
Santa Clara Unified	Santa Clara	Kathleen MacDonald High	50/69674-00-003	07/21/22	\$ 73,905,753	\$ -
Patterson Joint Unified	Stanislaus	Apricot Valley Elementary	50/71217-00-013	07/22/22	\$ 1,826,140	\$ -
Patterson Joint Unified	Stanislaus	Las Palmas Elementary	50/71217-00-014	07/22/22	\$ 2,134,604	\$ -
Sundale Union Elementary	Tulare	Sundale Elementary	50/72173-00-007	07/22/22	\$ 9,044,768	\$ 9,044,768
Jurupa Unified	Riverside	Del Sol Academy	50/67090-00-019	07/26/22	\$ 2,615,669	
Greenfield Union	Kern	Crescent Elementary	50/63503-00-014	07/27/22		\$ 16,697,641
Banta Elementary	San Joaquin	EPIC Academy	50/68486-00-005	07/29/22	\$ 23,721,425	\$ -
Lodi Unified	San Joaquin	Clyde W. Needham Elementary	50/68585-00-031	07/31/22	\$ 5,871,784	
San Benito High	San Benito	San Benito High	50/67538-00-004	08/09/22	\$ 929,349	\$ -
Del Mar Union Elementary	San Diego	Pacific Sky Elementary	50/68056-00-005	08/09/22	\$ 29,146,296	\$ -
Milpitas Unified	Santa Clara	Mabel Mattos Elementary	50/73387-00-002	08/09/22		\$ -
Imperial County Office of Education	Imperial	Imperial Valley Center	50/10132-03-009	08/11/22	\$ 889,058	\$ -
Fresno Unified	Fresno	Ewing Elementary	50/62166-00-034	08/12/22	\$ 2,576,321	\$ -
Los Alamitos Unified	Orange	Los Alamitos High	50/73924-00-007	08/12/22	\$ 1,573,276	\$ -
Sanger Unified	Fresno	Lincoln Elementary	50/62414-00-032	08/15/22	\$ 1,107,227	\$ -
Sanger Unified	Fresno	Lone Star Elementary	50/62414-00-033	08/15/22	\$ 1,160,842	\$ -
Sanger Unified	Fresno	Centerville Elementary	50/62414-00-034	08/15/22	\$ 1,499,177	\$ -
Tulare City	Tulare	Mulcahy Middle	50/72231-00-007	08/15/22	\$ 2,176,943	\$ -
Fremont Unified	Alameda	Centerville Junior High	50/61176-07-001	08/16/22	\$ 11,130,087	\$ -
Fremont Unified	Alameda	William Hopkins Junior High	50/61176-07-002	08/16/22	\$ 7,048,216	
Fremont Unified	Alameda	Thornton Junior High	50/61176-09-005	08/16/22	\$ 10,956,169	
Vacaville Unified	Los Angeles	Buckingham Collegiate Charter Academy	50/70573-00-003	08/16/22		\$ -
Sanger Unified	Fresno	Sanger Educational Complex	50/62414-00-035	08/17/22	\$ 27,665,415	\$ -
Greenfield Union	Kern	Crescent Elementary	50/63503-00-018	08/17/22		\$ -
Hayward Unified	Alameda	Winton Middle	50/61192-00-001	08/26/22		\$ -
Porterville Unified	Tulare	West Putnam Elementary	50/75523-00-012	09/23/22		\$ -
Pleasanton Unified	Alameda	Thomas S. Hart Middle	50/75101-00-013	10/03/22		\$ -
		·				\$ 55,373,860
						\$1,364,213,353

						Estimated
				50-04 Date	Estimated State	Financial
District	County	Site Name	DSA Number	Received	Grant (a)	Hardship (b)
San Ramon Valley Unified	Contra Costa	Rancho Romero Elementary	57/61804-02-001	02/13/20	\$ 3,143,938	\$ -
San Ramon Valley Unified	Contra Costa	Vista Grande Elementary	57/61804-02-002	02/13/20	\$ 2,013,096	\$ -
Redwood City Elementary	San Mateo	Henry Ford Elementary	57/69005-00-010	02/18/20	\$ 1,857,848	\$ -
Martinez Unified	Contra Costa	John Muir Elementary	57/61739-00-009	02/24/20	\$ 863,677	\$ -
Kelseyville Unified	Lake	Riviera Elementary	57/64014-00-004	02/24/20	\$ 1,497,543	\$ 998,362
Kelseyville Unified	Lake	Mountain Vista Middle	57/64014-00-005	02/24/20		\$ -
Palo Alto Unified	Santa Clara	Palo Alto High	57/69641-01-001	02/24/20	\$ 2,528,747	
Kelseyville Unified	Lake	Kelseyville Elementary	57/64014-00-006	02/26/20	\$ 1,208,056	\$ 805,371
Chino Valley Unified	San Bernardino	Ruben S Ayala High	57/67678-00-030	02/27/20	\$ 7,953,343	\$ -
Moreno Valley Unified	Riverside	North Ridge Elementary	57/67124-00-028	02/28/20		\$ -
Cajon Valley Union	San Diego	Johnson Elementary	57/67991-00-011	02/28/20	\$ 126,661	
Downey Unified	Los Angeles	Stauffer (Mary R) Middle	57/64451-00-037	03/02/20		\$ -
Brentwood Union Elementary	Contra Costa	Edna Hill Middle	57/61655-00-004	03/03/20	\$ 3,020,040	\$ -
West Contra Costa Unified	Contra Costa	Wilson Elementary	57/61796-00-054	03/03/20		\$ -
Norwalk-La Mirada Unified	Los Angeles	La Mirada High	57/64840-00-035	03/03/20	\$ 976,743	
Long Beach Unified	Los Angeles	Madison Elementary	57/64725-00-040	03/04/20	\$ 3,795,170	
Carlsbad Unified	San Diego	Magnolia Elementary	57/73551-00-010	03/04/20	\$ 881,515	\$ -
Manhattan Beach Unified	Los Angeles	Opal Robinson Elementary	57/75333-00-010	03/04/20	\$ 5,158,125	
West Contra Costa Unified	Contra Costa	Richmond Unified Alter Ed	57/61796-00-055	03/05/20	\$ 1,245,850	
San Francisco Unified	San Francisco	Sheridan Elementary	57/68478-13-002	03/05/20	\$ 838,564	\$ -
Sunnyside Union Elementary	Tulare	Sunnyside Elementary	57/72181-00-002	03/05/20	\$ 234,947	\$ 156,631
Santee	San Diego	Pepper Drive Elementary	57/68361-00-013	03/09/20	\$ 5,936,708	\$ 130,031
Happy Valley Elementary	Santa Cruz	Happy Valley Elementary	57/69757-00-001	03/09/20	\$ 921,035	\$ 614,023
Little Lake City Elementary	Los Angeles	Lake Center Middle	57/64717-00-011	03/10/20		\$ 014,023
Little Lake City Elementary		Lakeland Elementary	57/64717-00-011	03/12/20	\$ 3,256,864	\$ -
Liberty Union High	Los Angeles Contra Costa		57/61721-00-004	03/13/20		\$ -
		Liberty High				
Los Angeles Unified	Los Angeles	Manhattan Place Elementary	57/64733-00-731	03/16/20	\$ 2,228,899	\$ -
Manhattan Beach Unified	Los Angeles	Meadows Avenue Elementary	57/75333-00-011	03/16/20	\$ 1,448,092	\$ -
Santee	San Diego	Sycamore Canyon Elementary	57/68361-00-014	03/17/20	\$ 280,308	\$ -
Santee	San Diego	PRIDE Academy at Prospect Avenue	57/68361-00-015	03/18/20	\$ 280,308	\$ -
Ontario-Montclair	San Bernardino	Central Language Academy	57/67819-00-039	03/19/20	\$ 493,206	\$ -
Ontario-Montclair	San Bernardino	Euclid Elementary	57/67819-00-040	03/19/20	\$ 493,206	\$ -
Santee	San Diego	Chet F Harritt Elementary	57/68361-00-016	03/19/20	\$ 1,391,641	\$ -
Mountain View Elementary	Los Angeles	Cogswell Elementary	57/64816-00-014	03/24/20	\$ 747,648	\$ -
Downey Unified	Los Angeles	Doty Middle	57/64451-00-038	03/26/20	\$ 6,509,783	
Anaheim Elementary	Orange	Sunkist Elementary	57/66423-00-034	03/31/20		\$ -
Santa Monica-Malibu Unified	Los Angeles	Malibu High	57/64980-00-020	04/01/20	\$ 238,260	
Mountain View Elementary	Los Angeles	Jerry Voorhis Elementary	57/64816-00-015	04/08/20	\$ 2,412,065	
Dinuba Unified	Tulare	Dinuba High	57/75531-00-013	04/08/20	\$ 4,090,672	
Los Nietos	Los Angeles	Rancho Santa Gertrudes Elementary	57/64758-00-009	04/10/20	\$ 1,783,452	
Little Lake City Elementary	Los Angeles	Cresson Elementary	57/64717-00-013	04/15/20	\$ 3,314,669	
Little Lake City Elementary	Los Angeles	William W Orr Elementary	57/64717-00-014	04/15/20	\$ 3,552,290	
Little Lake City Elementary	Los Angeles	Paddison Elementary	57/64717-00-015	04/15/20	\$ 2,602,126	\$ -

						Estimated
				50-04 Date	Estimated State	Financial
District	County	Site Name	DSA Number	Received	Grant (a)	Hardship (b)
Little Lake City Elementary	Los Angeles	Jersey Avenue Elementary	57/64717-00-016	04/15/20	\$ 4,404,263	\$ -
Little Lake City Elementary	Los Angeles	Lakeview Elementary	57/64717-00-017	04/15/20		\$ -
Little Lake City Elementary	Los Angeles	Studebaker Elementary	57/64717-00-018	04/15/20	\$ 6,104,596	\$ -
Miller Creek (aka Dixie) Elementary	Marin	Miller Creek Middle	57/65318-00-008	04/20/20	\$ 3,011,768	\$ -
Azusa Unified	Los Angeles	Azusa High	57/64279-00-029	04/23/20	\$ 2,656,453	\$ -
Piedmont City Unified	Alameda	Millennium High Alternative	57/61275-00-007	04/27/20	\$ 1,143,058	\$ -
Piedmont City Unified	Alameda	Piedmont Middle	57/61275-00-008	04/27/20	\$ 3,618,536	\$ -
Woodville Union Elementary	Tulare	Woodville Elementary	57/72298-00-002	04/27/20	\$ 1,384,262	\$ 922,841
Cupertino Union	Santa Clara	Louis E. Stocklmeir Elementary	57/69419-00-035	05/05/20	\$ 2,553,029	\$ -
Whittier City Elementary	Los Angeles	Lydia Jackson Elementary	57/65110-00-025	05/07/20	\$ 2,420,600	\$ -
Standard Elementary	Kern	Standard Elementary	57/63792-00-003	05/08/20	\$ 2,438,578	\$ -
Santa Cruz City Elementary	Santa Cruz	Gault Elementary	57/69815-00-007	05/08/20	\$ 766,614	\$ 511,076
Benicia Unified	Solano	Benicia Middle	57/70524-00-016	05/13/20	\$ 3,201,689	\$ -
Santa Cruz City Elementary	Santa Cruz	Westlake Elementary	57/69815-00-008	05/26/20	\$ 337,743	\$ -
Santa Cruz City High	Santa Cruz	Mission Hill Middle	57/69823-00-012	05/26/20	\$ 963,477	\$ -
Santa Cruz City High	Santa Cruz	Mission Hill Middle	57/69823-00-013	05/26/20	\$ 345,040	\$ -
Los Angeles Unified	Los Angeles	Haddon Avenue Elementary	57/64733-28-017	05/27/20	\$ 567,071	\$ -
Keyes Union	Stanislaus	Keyes Elementary	57/71134-00-002	05/28/20	\$ 977,602	
San Francisco Unified	San Francisco	Clarendon Alternative Elementary	57/68478-00-061	06/05/20	\$ 1,221,651	
San Jose Unified	Santa Clara	Pioneer High	57/69666-00-055	06/08/20	\$ 5,396,312	\$ -
Sutter Union High	Sutter	Butte View High	57/71449-00-002	06/08/20	\$ 53,050	\$ 35,367
Exeter Unified	Tulare	Lincoln Elementary	57/76836-00-002	06/08/20	\$ 3,223,827	\$ -
Mountain View Elementary	Los Angeles	Baker Elementary	57/64816-00-016	06/09/20	\$ 1,216,485	\$ -
Mountain View Elementary	Los Angeles	Maxson Elementary	57/64816-00-017	06/09/20		\$ -
Desert Sands Unified	Riverside	James Monroe Elementary	57/67058-00-022	06/12/20	\$ 3,505,912	\$ -
Happy Camp Union Elementary	Siskiyou	Happy Camp Elementary	57/70334-00-001	06/12/20	\$ 151,321	\$ 100,881
Santa Cruz City Elementary	Santa Cruz	Bay View Elementary	57/69815-00-009	06/18/20	\$ 2,335,181	\$ -
Santa Cruz City Elementary	Santa Cruz	De Laveaga Elementary	57/69815-00-010	06/18/20	\$ 684,116	\$ -
Sanger Unified	Fresno	Wilson Elementary	57/62414-00-019	06/19/20	\$ 2,240,838	\$ -
Culver City Unified	Los Angeles	Linwood E Howe Elementary	57/64444-00-018	06/19/20	\$ 1,144,606	\$ -
Moraga Elementary	Contra Costa	Joaquin Moraga Intermediate	57/61747-00-006	06/22/20		\$ -
Western Placer Unified	Placer	Glen Edwards Middle	57/66951-00-005	06/22/20	\$ 97,093	\$ -
Chino Valley Unified	San Bernardino	Robert O Townsend Junior High	57/67678-00-031	06/22/20	\$ 5,692,017	\$ -
Chino Valley Unified	San Bernardino	Canyon Hills Junior High	57/67678-00-032	06/22/20	\$ 5,297,919	\$ -
Castro Valley Unified	Alameda	Castro Valley High	57/61150-00-030	06/25/20	\$ 3,614,585	\$ -
Culver City Unified	Los Angeles	El Rincon Elementary	57/64444-00-019	06/29/20	\$ 822,716	\$ -
North Cow Creek Elementary	Shasta	North Cow Creek Elementary	57/70078-00-001	06/29/20	\$ 872,946	\$ 581,964
Whittier City Elementary	Los Angeles	Lydia Jackson Elementary	57/65110-00-026	06/30/20	\$ 1,302,684	
Redwood City Elementary	San Mateo	Selby Lane Elementary	57/69005-00-011	07/01/20	\$ 2,416,873	\$ -
Rosemead Elementary	Los Angeles	Mildred B Janson Elementary	57/64931-00-017	07/14/20	\$ 2,320,503	
Tulare City	Tulare	Wilson Elementary	57/72231-00-012	07/17/20	\$ 1,329,829	
Folsom-Cordova Unified	Sacramento	Sutter Middle	57/67330-21-007	07/20/20	\$ 6,814,963	
Los Alamitos Unified	Orange	Francis Hopkinson Elementary	57/73924-00-017	07/20/20	\$ 1,331,170	

						Estimated
				50-04 Date	Estimated State	Financial
District	County	Site Name	DSA Number	Received	Grant (a)	Hardship (b)
Rowland Unified	Los Angeles	Stanley G Oswalt Academy	57/73452-00-034	07/23/20	\$ 4,323,818	\$ -
Campbell Union High	Santa Clara	Prospect High	57/69401-00-024	07/28/20	\$ 900,358	\$ -
Campbell Union High	Santa Clara	Del Mar High	57/69401-00-025	07/28/20	\$ 101,568	\$ -
Campbell Union High	Santa Clara	Westmont High	57/69401-00-026	07/28/20	\$ 454,481	\$ -
Santa Ana Unified	Orange	Muir Elementary	57/66670-00-065	07/30/20		\$ -
Fountain Valley Elementary	Orange	Gisler (Robert) Elementary	57/66498-00-020	08/05/20	\$ 833,071	\$ -
Culver City Unified	Los Angeles	Culver City High	57/64444-00-020	08/06/20	\$ 231,309	\$ -
Oakland Unified	Alameda	Manzanita Elementary	57/61259-00-071	08/07/20	\$ 3,004,306	\$ -
Menifee Union Elementary	Riverside	Menifee Valley Middle	57/67116-00-001	08/07/20	\$ 5,664,890	\$ -
San Dieguito Union High	San Diego	Sunset High (Continuation)	57/68346-00-009	08/07/20	\$ 1,189,752	\$ -
Azusa Unified	Los Angeles	Slauson Intermediate	57/64279-00-030	08/10/20	\$ 736,951	\$ -
Santa Barbara Unified	Santa Barbara	Santa Barbara Senior High	57/76786-00-016	08/10/20	\$ 37,749	\$ -
Mountain View Elementary	Los Angeles	Willard F Payne Elementary	57/64816-00-018	08/17/20	\$ 920,247	\$ -
Santa Paula Unified	Ventura	Thelma Bedell Elementary	57/76828-00-006	08/21/20	\$ 1,353,374	\$ -
Morgan Hill Unified	Santa Clara	Nordstrom Elementary	57/69583-00-015	08/25/20	\$ 3,569,254	\$ -
Plumas Unified	Plumas	Quincy Elementary	57/66969-00-009	08/28/20	\$ 2,502,911	\$ -
Knights Ferry Elementary	Stanislaus	Knights Ferry Elementary	57/71142-00-001	08/28/20	\$ 965,899	\$ -
Martinez Unified	Contra Costa	Alhambra Senior High	57/61739-00-011	08/31/20	\$ 2,013,416	
Grossmont Union High	San Diego	Granite Hills High	57/68130-12-002	08/31/20		\$ -
Benicia Unified	Solano	Matthew Turner Elementary	57/70524-00-017	09/01/20		\$ -
Pierce Joint Unified	Colusa	Pierce High	57/61614-00-009	09/02/20	\$ 1,321,723	\$ -
Garden Grove Unified	Orange	Rosita Elementary	57/66522-00-104	09/02/20	\$ 49,069	\$ -
Garden Grove Unified	Orange	Stanford Elementary	57/66522-00-105	09/02/20	\$ 218,640	\$ -
Garden Grove Unified	Orange	Agnes Ware Stanley Elementary	57/66522-00-106	09/02/20		\$ -
Garden Grove Unified	Orange	Louis G Zeyen Elementary	57/66522-00-107	09/02/20	\$ 96,002	\$ -
Arvin Union	Kern	Sierra Vista Elementary	57/63313-00-002	09/04/20	\$ 4,938,288	\$ -
Alameda City Unified	Alameda	Encinal Junior/Senior High	57/61119-00-024	09/09/20		\$ -
Los Alamitos Unified	Orange	Richard Henry Lee Elementary	57/73924-00-018	09/09/20		\$ -
Fountain Valley Elementary	Orange	Talbert (Samuel E) Middle	57/66498-00-021	09/15/20	\$ 1,704,866	\$ -
San Francisco Unified	San Francisco	Giannini (AP) Middle	57/68478-28-003	09/16/20	\$ 7,072,634	\$ -
Fairfield-Suisun Unified	Solano	Tolenas Elementary	57/70540-00-024	09/16/20	\$ 2,669,660	
Los Alamitos Unified	Orange	Rossmoor Elementary	57/73924-00-019	09/18/20	\$ 579,407	
Kings River-Hardwick Union Elementary	Kings	Kings River-Hardwick Elementary	57/63941-00-002	09/30/20	\$ 4,033,525	\$ 2,689,017
Jacoby Creek Elementary	Humboldt	Jacoby Creek	57/62893-00-002	10/02/20	\$ 2,124,224	\$ 1,416,149
Merced City Elementary	Merced	John C Fremont Elementary	57/65771-00-016	10/06/20	\$ 2,295,823	
Merced City Elementary	Merced	Charles Wright Elementary	57/65771-00-017	10/06/20	\$ 2,630,615	
Santa Barbara Unified	Santa Barbara	McKinley Elementary	57/76786-00-017	10/12/20	\$ 629,634	
Lowell Joint	Los Angeles	Macy Elementary	57/64766-00-002	10/16/20	\$ 3,670,918	
North Cow Creek Elementary	Shasta	North Cow Creek Elementary	57/70078-00-002	10/19/20	\$ 144,669	
Montague Elementary	Siskiyou	Montague Elementary	57/70417-00-003	10/21/20	\$ 1,289,954	
Monterey Peninsula Unified	Monterey	Marina High	57/66092-00-040	10/22/20	\$ 3,778,564	
Whittier City Elementary	Los Angeles	Wallen L Andrews Elementary	57/65110-00-027	10/23/20	\$ 780,560	
Oak Run Elementary	Shasta	Oak Run Elementary	57/70086-00-001	10/23/20	\$ 55,449	
Out Run Elomontary	Criasia	Out Non Lioinontary	0777 0000 00-001	10/20/20	Ψ 55,449	Ψ 55,500

						Estimated
				50-04 Date	Estimated State	Financial
District	County	Site Name	DSA Number	Received	Grant (a)	Hardship (b)
Imperial Unified	Imperial	Imperial High	57/63164-00-004	10/26/20	\$ 2,178,524	\$ -
Rosemead Elementary	Los Angeles	Savannah Elementary	57/64931-00-018	10/27/20		\$ -
Laguna Beach Unified	Orange	Thurston Middle	57/66555-00-005	10/28/20	\$ 1,292,376	\$ -
Sonoma County Office of Education	Sonoma	El Colegio	57/10496-00-005	10/29/20	\$ 397,070	\$ -
Long Beach Unified	Los Angeles	Cubberley K-8	57/64725-00-042	10/29/20	\$ 9,447,775	\$ -
Long Beach Unified	Los Angeles	Prisk Elementary	57/64725-00-043	10/29/20	\$ 600,627	\$ -
Long Beach Unified	Los Angeles	Wilson High	57/64725-00-044	10/29/20	\$ 17,001,370	\$ -
Long Beach Unified	Los Angeles	Naples Elementary	57/64725-00-045	10/29/20	\$ 2,159,336	\$ -
Palo Alto Unified	Santa Clara	Henry M Gunn High	57/69641-00-031	10/30/20	\$ 1,046,318	\$ -
Downey Unified	Los Angeles	Griffiths (Gordon) Middle	57/64451-00-039	11/02/20		\$ -
Garden Grove Unified	Orange	Ethan B Allen Elementary	57/66522-00-108	11/06/20	\$ 2,327,552	
Garden Grove Unified	Orange	Enders Elementary	57/66522-00-109	11/06/20	\$ 3,741,226	\$ -
Garden Grove Unified	Orange	Earl Warren Elementary	57/66522-00-110	11/06/20	\$ 686,694	\$ -
Garden Grove Unified	Orange	Mamie L Northcutt Elementary	57/66522-00-111	11/06/20		\$ -
Redwood City Elementary	San Mateo	Fair Oaks Elementary	57/69005-00-012	11/09/20	\$ 1,511,169	
Culver City Unified	Los Angeles	Farragut Elementary	57/64444-00-021	11/11/20	\$ 698,840	\$ -
Ceres Unified	Stanislaus	Ceres High	57/71043-00-017	11/11/20	\$ 4,527,998	\$ -
Manhattan Beach Unified	Los Angeles	Aurelia Pennekamp Elementary	57/75333-00-012	11/12/20	\$ 2,072,536	
Lodi Unified	San Joaquin	Tokay High	57/68585-00-017	11/16/20		\$ -
Millville Elementary	Shasta	Millville Elementary	57/70052-00-004	11/18/20	\$ 8,875	
Tulare County Office of Education	Tulare	LB Hill Learning Center	57/10546-00-008	11/23/20	\$ 834,309	\$ 556,206
Murrieta Valley Unified	Riverside	Murrieta Canyon Academy	57/75200-00-011	11/24/20	\$ 2,023,092	\$ -
Palo Alto Unified	Santa Clara	El Carmelo Elementary	57/69641-00-032	12/01/20		\$ -
Turlock Unified	Stanislaus	Turlock High	57/75739-00-017	12/01/20	\$ 8,679,594	\$ -
Sequoia Union High	San Mateo	Menlo-Atherton High	57/69062-01-001	12/08/20	\$ 3,270,273	\$ -
Santa Barbara Unified	Santa Barbara	Peabody Charter	57/76786-00-018	12/09/20	\$ 1,200,035	\$ -
Canyon Elementary	Contra Costa	Canyon Elementary	57/61671-00-001	12/10/20	\$ 51,899	\$ 34,599
Lodi Unified	San Joaquin	Bear Creek High	57/68585-00-018	12/10/20	\$ 1,798,147	\$ -
Santa Monica-Malibu Unified	Los Angeles	John Muir Elementary	57/64980-00-021	12/14/20	\$ 3,288,633	\$ -
Santa Monica-Malibu Unified	Los Angeles	Grant Elementary	57/64980-00-022	12/14/20	\$ 491,283	\$ -
Pomona Unified	Los Angeles	Kellogg Polytechnic Elementary	57/64907-00-038	12/15/20		\$ -
Redwood City Elementary	San Mateo	Taft Elementary	57/69005-00-013	12/17/20		\$ -
Redwood City Elementary	San Mateo	Clifford Elementary	57/69005-00-014	12/17/20		\$ -
San Ramon Valley Unified	Contra Costa	Charlotte Wood Middle	57/61804-00-045	12/18/20	\$ 4,160,111	\$ -
Redwood City Elementary	San Mateo	Roosevelt Elementary	57/69005-00-015	12/18/20	\$ 2,983,678	
Redwood City Elementary	San Mateo	John Gill Elementary	57/69005-00-016	12/18/20	\$ 280,308	
Ceres Unified	Stanislaus	Carroll Fowler Elementary	57/71043-00-018	12/18/20	\$ 1,033,241	
Los Alamitos Unified	Orange	Los Alamitos High	57/73924-00-020	12/18/20	\$ 4,813,761	
Tulare City	Tulare	Live Oak Middle	57/72231-00-013	12/21/20	\$ 2,292,239	
Hemet Unified	Riverside	Winchester Elementary	57/67082-00-011	01/11/21	\$ 3,605,542	
Sequoia Union High	San Mateo	Menlo-Atherton High	57/69062-01-002	01/13/21	\$ 2,236,801	
Pomona Unified	Los Angeles	Roosevelt Elementary	57/64907-00-039	01/15/21	\$ 3,830,957	
Vacaville Unified	Solano	Sierra Vista K-8	57/70573-00-014	01/20/21	\$ 873,752	
Tabarino Orinioa	Colario	Ciona viola it o	07770070 00-014	01/20/21	Ψ 5/10,/102	Ψ

						Estimated
				50-04 Date	Estimated State	Financial
District	County	Site Name	DSA Number	Received	Grant (a)	Hardship (b)
Vacaville Unified	Solano	Kairos Public School Vacaville Academy	57/70573-00-015	01/27/21	\$ 1,620,399	\$ -
Murrieta Valley Unified	Riverside	Murrieta Elementary	57/75200-00-012	01/29/21	\$ 2,935,085	\$ -
Pomona Unified	Los Angeles	Decker Elementary	57/64907-00-040	02/02/21	\$ 557,351	\$ -
South Bay Union Elementary	Humboldt	Pine Hill Elementary	57/63032-00-003	02/03/21	\$ 585,617	\$ -
Lassen View Union Elementary	Tehama	Lassen View Elementary	57/71563-00-001	02/03/21	\$ 460,366	\$ 306,911
Vallecito Union	Calaveras	Avery Middle	57/61580-00-003	02/05/21	\$ 895,071	\$ -
Redding Elementary	Shasta	Sequoia Middle	57/70110-00-008	02/05/21	\$ 5,098,012	
Livermore Valley Joint Unified	Alameda	East Avenue Middle	57/61200-00-030	02/08/21	\$ 1,456,271	\$ -
Pomona Unified	Los Angeles	Vejar Elementary	57/64907-00-041	02/08/21		\$ -
Traver Joint Elementary	Tulare	Traver Elementary	57/72223-00-002	02/09/21		\$ 626,107
Inglewood Unified	Los Angeles	Woodworth-Monroe K-8 Academy	57/64634-00-004	02/10/21	\$ 5,961,316	
Inglewood Unified	Los Angeles	Morningside High	57/64634-00-005	02/12/21	\$ 9,664,934	\$ -
Inglewood Unified	Los Angeles	Woodworth-Monroe K-8 Academy	57/64634-00-006	02/12/21		\$ -
Inglewood Unified	Los Angeles	Oak Street Elementary	57/64634-00-007	02/12/21		\$ -
Menifee Union Elementary	Riverside	Chester W Morrison Elementary	57/67116-00-002	02/12/21	\$ 2,277,282	
Temecula Valley Unified	Riverside	Rancho Elementary	57/75192-00-019	02/22/21	\$ 3,953,778	\$ -
Vacaville Unified	Solano	Vacaville High	57/70573-00-016	02/23/21	\$ 6,462,712	\$ -
Lindsay Unified	Tulare	Reagan Elementary	57/71993-00-010	02/25/21	\$ 1,273,276	
Tracy Joint Unified	San Joaquin	North Elementary	57/75499-00-013	02/25/21	\$ 6,087,113	
Liberty Union High	Contra Costa	Liberty High	57/61721-00-005	02/26/21		
San Bernardino City Unified	San Bernardino	Serrano Middle	57/67876-00-111	03/05/21	\$ 849,688	\$ -
San Bernardino City Unified	San Bernardino	Martin Luther King Jr. Middle	57/67876-00-112	03/08/21	\$ 3,391,128	\$ -
Chino Valley Unified	San Bernardino	Ruben S. Ayala High	57/67678-00-033	03/10/21		\$ -
Chico Unified	Butte	Pleasant Valley High	57/61424-00-010	03/15/21	\$ 3,859,045	\$ -
Oak Park Unified	Ventura	Red Oak Elementary	57/73874-00-006	03/15/21	\$ 3,083,378	\$ -
Pomona Unified	Los Angeles	Armstrong Elementary	57/64907-00-042	03/16/21		\$ -
San Bernardino City Unified	San Bernardino	Pacific High	57/67876-00-113	03/23/21		\$ -
Natomas Unified	Sacramento	Bannon Creek	57/75283-00-006	03/26/21	\$ 2,937,820	
Natomas Unified	Sacramento	Jefferson Elementary	57/75283-00-007	03/26/21	\$ 618,428	\$ -
Paramount Unified	Los Angeles	Frank J. Zamboni Middle	57/64873-00-013	03/30/21	\$ 5,037,676	\$ -
Reef-Sunset Unified	Kings	Avenal High	57/73932-00-012	03/31/21	\$ 908,286	\$ -
Reef-Sunset Unified	Kings	Avenal Elementary	57/73932-00-013	03/31/21		\$ -
Reef-Sunset Unified	Kings	Avenal Elementary	57/73932-00-014	03/31/21	\$ 3,281,916	\$ -
Riverside County Office of Education	Riverside	Menifee Valley Middle	57/10330-00-001	04/01/21	\$ 401,302	\$ -
Riverside Unified	Riverside	Monroe Elementary	57/67215-00-048	04/02/21	\$ 914,304	
Las Lomitas Elementary	San Mateo	La Entrada Middle	57/68957-00-003	04/06/21		\$ -
Las Lomitas Elementary	San Mateo	Las Lomitas Elementary	57/68957-00-004	04/06/21	\$ 647,349	
Visalia Unified	Tulare	Hurley Elementary	57/72256-00-032	04/06/21	\$ 2,916,805	
Clovis Unified	Fresno	Maple Creek Elementary	57/62117-00-063	04/07/21	\$ 3,258,566	
Clovis Unified	Fresno	Nelson Elementary	57/62117-00-064	04/07/21	\$ 180,538	
San Bernardino City Unified	San Bernardino	Shandin Hills Middle	57/67876-00-114	04/07/21	\$ 1,984,598	
Redding Elementary	Shasta	Cypress Elementary	57/70110-00-009	04/07/21	\$ 1,860,757	
Konocti Unified	Lake	Lower Lake High	57/64022-00-015	04/06/21	\$ 966,365	
Nonocti Onineu	Lane	LOWER LAKE HIIGH	31/04022-00-015	04/13/21	ψ 900,305	ψ -

		1				Estimated
				50-04 Date	Estimated State	Financial
District	County	Site Name	DSA Number	Received	Grant (a)	Hardship (b)
Los Angeles Unified	Los Angeles	Blythe Street Elementary	57/64733-00-732	04/16/21	\$ 1,800,737	
Buellton Union Elementary	Santa Barbara	Oak Valley Elementary	57/69138-00-003	04/16/21	\$ 1,300,038	
Downey Unified	Los Angeles	Sussman (Edward A.) Middle	57/64451-00-040	04/26/21	\$ 3,654,641	
San Leandro Unified	Alameda	Garfield Elementary	57/61291-00-022	05/06/21	\$ 821,661	
San Leandro Unified	Alameda	Wilson Elementary	57/61291-00-023	05/06/21	\$ 1,000,593	
Desert Sands Unified	Riverside	Gerald R. Ford Elementary	57/67058-00-023	05/10/21	\$ 3,961,892	
Martinez Unified	Contra Costa	Las Juntas Elementary	57/61739-00-012	05/10/21	\$ 616,008	
Riverside Unified	Riverside	Arlington High	57/67215-00-049	05/14/21	\$ 1,175,470	
Shasta Union High	Shasta	Shasta High	57/70136-00-005	05/18/21	\$ 1,702,529	
Hermosa Beach City Elementary	Los Angeles	Hermosa View Elementary	57/64600-00-010	05/20/21	\$ 1,654,889	
Castro Valley Unified	Alameda	Vannoy Elementary	57/61150-00-031	05/22/21	\$ 321,554	\$ -
Pittsburg Unified	Contra Costa	Pittsburg Senior High	57/61788-00-011	05/28/21	\$ 7,941,908	\$ -
Val Verde Unified	Riverside	Mead Valley Elementary	57/75242-00-004	06/01/21	\$ 3,251,119	
Val Verde Unified	Riverside	Val Verde Elementary	57/75242-00-005	06/01/21	\$ 5,054,655	
Val Verde Unified	Riverside	Vista Verde Middle	57/75242-00-005	06/01/21	\$ 6,345,819	
Palm Springs Unified	Riverside	Agua Caliente Elementary	57/67173-00-012	06/02/21	\$ 2,370,815	
Lowell Joint		El Portal Elementary	57/64766-00-003	06/02/21	\$ 1,286,348	
East Side Union High	Los Angeles		57/69427-00-040			
Val Verde Unified	Santa Clara Riverside	Andrew P. Hill High Tomas Rivera Middle		06/08/21		
			57/75242-00-007	06/08/21		
Placer Union High San Juan Unified	Placer	Placer High	57/66894-00-016	06/08/21	\$ 1,865,578	\$ -
	Sacramento	Casa Roble Fundamental High	57/67447-00-070	06/11/21 06/11/21	\$ 2,413,857	\$ -
Bakersfield City	Kern	Bessie E. Owens Primary	57/63321-00-018		\$ 4,048,293	
Bakersfield City	Kern	Bessie E. Owens Intermediate	57/63321-00-019	06/11/21	\$ 5,114,606	
Visalia Unified	Tulare	Mt. Whitney High	57/72256-00-033	06/14/21	\$ 2,244,397	
Salida Union Elementary	Stanislaus	Salida Elementary	57/71266-00-002	06/17/21	\$ 943,006	
Salida Union Elementary	Stanislaus	Independence Charter	57/71266-00-003	06/17/21	\$ 460,501	
Salida Union Elementary	Stanislaus	Mildred Perkins Elementary	57/71266-00-004	06/17/21	\$ 1,820,378	
Santa Monica-Malibu Unified	Los Angeles	Lincoln Middle	57/64980-00-023	06/18/21	\$ 1,365,171	
Lucia Mar Unified	San Luis Obispo	Arroyo Grande High	57/68759-00-019	06/15/21	\$ 1,186,650	
Lodi Unified	San Joaquin	Wagner-Holt Elementary	57/68585-00-019	06/21/21	\$ 664,542	
Wheatland Union High	Yuba	Wheatland Union High	57/72769-00-003	06/25/21	\$ 1,080,953	
Desert Sands Unified	Riverside	Abraham Lincoln Elementary	57/67058-00-024	07/02/21	\$ 1,839,667	\$ -
Fontana Unified	San Bernardino	Locust Elementary	57/67710-00-027	07/07/21	\$ 593,663	
Anderson Union High	Shasta	West Valley High	57/69856-00-004	07/08/21	\$ 1,460,131	
Mendota Unified	Fresno	Mendota High	57/75127-00-007	07/08/21	\$ 2,400,209	
Chino Valley Unified	San Bernardino	Hidden Trails Elementary	57/67678-00-034	07/08/21	\$ 2,084,162	
Chino Valley Unified	San Bernardino	Butterfield Ranch Elementary	57/67678-00-035	07/08/21	\$ 2,084,162	
Manhattan Beach Unified	Los Angeles	Grand View Elementary	57/75333-00-013	07/13/21	\$ 3,557,507	
Vacaville Unified	Solano	Edwin Markham Elementary	57/70573-00-017	07/16/21	\$ 3,873,519	
Long Beach Unified	Los Angeles	Robinson Academy	57/64725-00-006	07/21/21	\$ 4,793,886	
Pleasanton Unified	Alameda	Amador Valley High	57/75101-00-018	07/21/21	\$ 1,552,152	
Atascadero Unified	San Luis Obispo	San Benito Elementary	57/68700-00-012	07/30/21	\$ 2,726,484	
Clovis Unified	Fresno	Cole Elementary	57/62117-00-065	08/03/21	\$ 3,901,527	\$ -

SFP APPLICATIONS

District							Estimated
San Ardo Union Elementary					50-04 Date	Estimated State	Financial
San Ardo Union Elementary San Ardo Elementary S7/66175-00-001 08/06/21 \$ 1,024,897 \$.	District	County	Site Name	DSA Number	Received	Grant (a)	Hardship (b)
Los Angeles Unified	San Ardo Union Elementary	Monterey	San Ardo Elementary	57/66175-00-001	08/06/21		\$ -
Livermore Valley Joint Unified	Los Angeles Unified		Granada Hills Continuation	57/64733-00-733	08/10/21	\$ 11,024,897	\$ -
Los Angeles Hughes Middle 57/64725-00-047 08/13/21 \$10,336,081 \$1.58 hasta Unified Shasta Enterprise High 57/70136-00-060 08/13/21 \$405,985 \$1.58 hasta Enterprise High 57/70136-00-006 08/13/21 \$405,985 \$1.58 hasta Enterprise High 57/70136-00-005 08/16/21 \$405,985 \$1.58 hasta Enterprise High 57/70136-00-005 08/16/21 \$1,3183.778 \$1.58 hasta Enterprise High 57/70136-00-005 08/16/21 \$1,3183.778 \$1.58 hasta Enterprise High 57/70136-00-006 08/16/21 \$1,3183.778 \$1.58 hasta Enterprise High 57/70136-00-006 08/16/21 \$1,3183.778 \$1.58 hasta Enterprise High 57/70136-00-006 08/16/21 \$1,143.544 \$1.58 hasta Enterprise High 57/70136-00-006 08/16/21 \$1,143.544 \$1.58 hasta Enterprise High 57/70136-00-005 08/22/21 \$1,193.286 \$1.58 hasta Enterprise High 57/70136-00-003 08/22/21 \$1,193.286 \$1.594 hasta Enterprise High 57/70136-00-003 08/22/21 \$1,193.286 \$1.594 hasta Enterprise High 57/70136-00-003 09/22/21 \$1,193.286 \$1.594 hasta Enterprise High 57/70136-00-003 09/22/21 \$1,193.286 \$1.594 hasta Enterprise High 57/70136-00-003 09/22/21 \$1.594 hasta Enterprise Hig	East Side Union High	Santa Clara	James Lick High	57/69427-00-041	08/11/21	\$ 9,249,390	\$ -
Shasta Enterprise High 57/70136-00-006 08/13/21 \$ 405,965 \$ - Frower Unified Fresno Marshall Elementary 57/762158-00-005 08/16/21 \$ 539,663 \$ - Frower Unified Fresno Marshall Elementary 57/762158-00-005 08/16/21 \$ 539,663 \$ - Frower Unified Riverside Rainbow Ridge Elementary 57/76242-00-008 08/16/21 \$ 2,086,507 \$ - Chico Unified Santa Clara Los Altos High 57/768690-00-006 08/17/21 \$ 2,086,507 \$ - Chico Unified Sutte Pleasant Valley High 57/768690-00-006 08/17/21 \$ 2,086,507 \$ - Chico Unified Ventura Simi Valley High 57/768030-00-035 08/23/21 \$ 0,301,246 \$ - Chico Unified Ventura Simi Valley Unified Sonoma Vashington Middle 57/768030-00-303 08/25/21 \$ 1,594,800 \$ - Chicoverdale Unified Sonoma Vashington Middle 57/766690-00-030 08/25/21 \$ 1,594,800 \$ - Chicoverdale Unified Sonoma Vashington Middle 57/766960-00-031 08/25/21 \$ 1,594,800 \$ - Chicoverdale Unified Socramento Sacramento Sacramento South Lake Middle 57/763960-00-031 09/02/21 \$ 5,557,08 \$ - Chicove Unified Socramento South Lake Middle 57/76390-00-037 09/08/21 \$ 5,557,08 \$ - Chicove Unified Sacramento Pleasan Grove Elementary 57/67314-00-039 09/14/21 \$ 2,732,908 \$ - Chicove Unified Sacramento Sacramento Secramento Secramento Secramento Secramento Secramento Secramento Sacramento Sacramento Secramento Secra	Livermore Valley Joint Unified	Alameda	Joe Michell Elementary	57/61200-00-031	08/12/21	\$ 2,952,077	\$ -
Fower Unified	Long Beach Unified	Los Angeles	Hughes Middle	57/64725-00-047	08/13/21	\$ 10,336,081	\$ -
Val Verde Unified	Shasta Union High	Shasta	Enterprise High	57/70136-00-006	08/13/21	\$ 405,965	\$ -
Mountain View-Los Altos Union High Santa Clara Los Altos High 57/69609-00-006 08/17/21 \$ 2,086,607 \$ Chico Unified Pleasant Valley High 57/69634-00-011 08/20/21 \$ 1,143,544 \$ \$ Chico Unified Ventura Simi Valley High 57/72603-00-035 08/23/21 \$ 3,001,246 \$ \$ Chico Unified Ventura Simi Valley High 57/72603-00-035 08/23/21 \$ 0,3001,246 \$ \$ Chico Valley Unified Ventura Royal High 57/72603-00-035 08/23/21 \$ 0,536,581 \$ \$ Chico Valley Unified Los Angeles Arroyo Seco Museum Science 57/64733-00-735 08/24/21 \$ 1,992,899 \$ \$ Chico Valley Unified Sonoma Washington Middle 57/70656-00-003 08/25/21 \$ 1,992,899 \$ \$ Chico Valley Unified Sonoma Washington Middle 57/70656-00-003 08/25/21 \$ 1,992,899 \$ \$ Chico Valley Unified San Mateo Garden Village Elementary 57/6869-00-0031 09/03/21 \$ 4,012,081 \$ \$ Chico Valley Unified Fresno Malaga Elementary 57/67447-00-0071 09/03/21 \$ 4,012,081 \$ \$ Chico Valley Unified Fresno Malaga Elementary 57/6748-00-006 09/07/21 \$ 9,965,505 \$ \$ Chico Valley Unified Sacramento Drange South Lake Middle 57/73659-00-0037 09/08/21 \$ 5,557,028 \$ \$ Chico Valley Unified Sacramento Doseph Kerr Middle 57/67314-00-0038 09/18/21 \$ 5,557,028 \$ \$ Chico Valley Valley Unified Sacramento Doseph Kerr Middle 57/6809-00-029 09/23/21 \$ 1,887,743 \$ \$ Chico Valley Valley Valley Valley Valley Valley Valley 57/6809-00-029 09/23/21 \$ 1,887,743 \$ \$ Chico Valley	Fowler Unified	Fresno	Marshall Elementary	57/62158-00-005	08/16/21	\$ 593,663	\$ -
Chico Unified	Val Verde Unified	Riverside	Rainbow Ridge Elementary	57/75242-00-008	08/16/21	\$ 3,183,778	\$ -
Simi Valley Unified	Mountain View-Los Altos Union High	Santa Clara	Los Altos High	57/69609-00-006	08/17/21	\$ 2,086,507	\$ -
Simi Valley Unified	Chico Unified	Butte	Pleasant Valley High	57/61424-00-011	08/20/21	\$ 1,143,544	\$ -
Simi Valley Unified	Simi Valley Unified	Ventura		57/72603-00-035	08/23/21	\$ 3,001,246	\$ -
Los Angeles Unified		Ventura		57/72603-00-036	08/23/21	\$ 6,538,581	\$ -
Cloverdale Unified		Los Angeles	Arroyo Seco Museum Science	57/64733-00-735	08/24/21	\$ 1,992,899	\$ -
Jefferson Elementary							\$ -
San Juan Unified	Jefferson Elementary						
Fresno Malaga Elementary 57/62158-00-006 09/07/21 \$ 996,505 \$ 1 Invine Unified Orange South Lake Middle 57/73650-00-037 09/08/21 \$ 5,557,028 \$ - \$ Invine Unified Sacramento Pleasant Grove Elementary 57/67314-00-038 09/14/21 \$ 2,732,908 \$ - \$ Elk Grove Unified Sacramento Joseph Kerr Middle 57/67314-00-039 09/15/21 \$ 1,887,743 \$ - \$ Elk Grove Unified Sacramento Joseph Kerr Middle 57/67314-00-039 09/15/21 \$ 1,887,743 \$ - \$ Elk Grove Unified San Luis Obispo Sishop's Peak Elementary 57/68809-00-029 09/23/21 \$ 4,987,333 \$ - \$ Val Verde Unified Riverside Victoriano Elementary 57/76542-00-009 09/23/21 \$ 4,987,333 \$ - \$ Newport-Mesa Unified Orange Back Bay High 57/66597-00-052 09/24/21 \$ 568,251 \$ - \$ Newport-Mesa Unified Orange Horace Ensign Intermediate 57/66597-00-052 09/24/21 \$ 3,521,366 \$ - \$ Hemet Unified Riverside Little Lake Elementary 57/67082-00-012 09/27/21 \$ 3,521,366 \$ - \$ Hemet Unified Riverside Little Lake Elementary 57/67934-00-005 09/27/21 \$ 3,521,366 \$ - \$ Hemet Unified San Bernardino Silverado High 57/67934-00-005 09/27/21 \$ 13,912,788 \$ - \$ Fowler Unified Fresno Fowler High 57/62158-00-007 09/27/21 \$ 1,3912,788 \$ - \$ Fowler Unified Fresno Fowler High 57/62158-00-007 10/07/21 \$ 1,620,174 \$ - \$ Newport-Mesa Unified Orange Costa Mesa High 57/62158-00-007 10/07/21 \$ 1,620,174 \$ - \$ Newport-Mesa Unified Alameda Washington Elementary 57/62191-00-025 10/11/21 \$ 635,413 \$ - \$ San Leandro Unified Alameda Washington Elementary 57/62191-00-025 10/11/21 \$ 635,413 \$ - \$ San Leandro Unified Riverside Mary McLeod Bethune Elementary 57/6389-00-010 10/13/21 \$ 3,927,022 \$ - \$ Val Verde Unified Riverside El Potrero Elementary 57/6389-00-010 10/13/21 \$ 3,927,022 \$ - \$ Val Verde Unified San Bernardino San Bernardino				57/67447-00-071			\$ -
Invine Orange South Lake Middle 57/73650-00-037 09/08/21 \$ 5,557,028 \$ - Elk Grove Unified Sacramento Pleasant Grove Elementary 57/67314-00-038 09/14/21 \$ 2,732,908 \$ - Elk Grove Unified Sacramento Joseph Kerr Middle 57/67314-00-039 09/15/21 \$ 1,887,743 \$ - San Luis Coastal Unified San Luis Obispo Bishop's Peak Elementary 57/68809-00-029 09/23/21 \$ 4,987,333 \$ - Val Verde Unified Riverside Victoriano Elementary 57/75242-00-000 09/23/21 \$ 4,987,333 \$ - Val Verde Unified Orange Back Bay High 57/66597-00-052 09/24/21 \$ 568,251 \$ - Newport-Mesa Unified Orange Horace Ensign Intermediate 57/66597-00-052 09/24/21 \$ 568,251 \$ - Val Verde Unified Orange Horace Ensign Intermediate 57/66597-00-053 09/27/21 \$ 2,358,946 \$ - Val Verde Unified Orange Horace Ensign Intermediate 57/67082-00-012 09/27/21 \$ 2,358,946 \$ - Val Verde Unified Orange Horace Ensign Intermediate 57/67934-00-005 09/27/21 \$ 2,358,946 \$ - Val Verde Unified Orange Horace Ensign Intermediate 57/67934-00-005 09/27/21 \$ 2,358,946 \$ - Val Verde Unified Orange San Bernardino Silverado High 57/67934-00-005 09/27/21 \$ 2,358,946 \$ - Val Verde Unified Orange			1				
Elk Grove Unified Sacramento Pleasant Grove Elementary 57/67314-00-038 99/14/21 \$ 2,732,908 \$ - Elk Grove Unified San Luis Obispo Bishop's Peak Elementary 57/67314-00-039 09/15/21 \$ 1,887,743 \$ - San Luis Coastal Unified Riverside Victoriano Elementary 57/768809-00-029 09/23/21 \$ 4,987,333 \$ - Val Verde Unified Riverside Victoriano Elementary 57/765242-00-000 09/23/21 \$ 1,028,097 \$ - Newport-Mesa Unified Orange Back Bay High 57/66597-00-053 09/27/21 \$ 568,251 \$ - Newport-Mesa Unified Orange Horace Ensign Intermediate 57/66597-00-053 09/27/21 \$ 5,821,366 \$ - Hemet Unified Riverside Little Lake Elementary 57/67082-00-012 09/27/21 \$ 2,358,946 \$ - Victor Valley Union High San Bernardino Silverado High 57/67082-00-012 09/27/21 \$ 2,358,946 \$ - Victor Valley Union High San Bernardino Silverado High 57/67082-00-012 09/27/21 \$ 2,35							
Elk Grove Unified Sacramento Joseph Kerr Middle 57/67314-00-039 09/15/21 \$ 1,887,743 \$ - San Luis Coastal Unified Riverside Victoriano Elementary 57/68809-00-029 09/23/21 \$ 1,028,097 \$ - Newport-Mesa Unified Orange Back Bay High 57/66597-00-052 09/24/21 \$ 568,251 \$ - Newport-Mesa Unified Orange Horace Ensign Intermediate 57/66597-00-052 09/24/21 \$ 568,251 \$ - Newport-Mesa Unified Orange Horace Ensign Intermediate 57/66597-00-053 09/27/21 \$ 3,521,366 \$ - Newport-Mesa Unified Riverside Little Lake Elementary 57/67082-00-012 09/27/21 \$ 3,521,366 \$ - Newport-Mesa Unified Riverside Little Lake Elementary 57/67082-00-012 09/27/21 \$ 3,521,366 \$ - Newport-Mesa Union Elementary 57/67082-00-012 09/27/21 \$ 3,521,366 \$ - Newport-Mesa Union Elementary 57/67082-00-012 09/27/21 \$ 3,521,366 \$ - Newport-Mesa Union Elementary 57/67082-00-012 09/27/21 \$ 3,521,366 \$ - Newport-Mesa Union Elementary 57/67082-00-012 09/27/21 \$ 3,521,366 \$ - Newport-Mesa Union Elementary 57/67082-00-012 09/27/21 \$ 3,521,366 \$ - Newport-Mesa Union Elementary 57/67082-00-005 09/27/21 \$ 3,521,366 \$ - Newport-Mesa Union Elementary 57/67082-00-005 09/27/21 \$ 3,521,366 \$ - Newport-Mesa Union Elementary 57/72116-00-002 09/27/21 \$ 3,921,768 \$ - Newport-Mesa Union Elementary 57/6218-00-007 09/27/21 \$ 3,921,768 \$ - Newport-Mesa Unified Orange Costa Mesa High 57/6218-00-007 10/07/21 \$ 1,620,774 \$ - Newport-Mesa Unified Alameda McKinley Elementary 57/61291-00-024 10/11/21 \$ 572,174 \$ - Newport-Mesa Unified Alameda McKinley Elementary 57/61291-00-024 10/11/21 \$ 635,413 \$ - Newport-Mesa Unified Newport			Pleasant Grove Elementary				· .
San Luis Coastal Unified San Luis Obispo Bishop's Peak Elementary 57/68809-00-029 09/23/21 \$ 4,987,333 \$ - Val Verde Unified Riverside Victoriane Elementary 577/5242-00-009 09/23/21 \$ 1,028,097 \$ - Newport-Mesa Unified Orange Back Bay High 57/66597-00-052 09/24/21 \$ 568,251 \$ - Newport-Mesa Unified Orange Horace Ensign Intermediate 57/66597-00-053 09/27/21 \$ 3,521,366 \$ - Newport-Mesa Unified Riverside Little Lake Elementary 57/67082-00-012 09/27/21 \$ 2,358,946 \$ - Newport-Mesa Unified Riverside Little Lake Elementary 57/67082-00-012 09/27/21 \$ 2,358,946 \$ - Newport-Mesa Unified Riverside Little Lake Elementary 57/67082-00-012 09/27/21 \$ 2,358,946 \$ - Newport-Mesa Unified Riverside Little Lake Elementary 57/67082-00-012 09/27/21 \$ 2,358,946 \$ - Newport-Mesa Unified Riverside Little Lake Elementary 57/67082-00-012 09/27/21 \$ 2,358,946 \$ - Newport-Mesa Unified Riverside Little Lake Elementary 57/72116-00-002 09/27/21 \$ 2,272,945 \$ - Newport-Mesa Unified Riverside Riversid						. , ,	· .
Val Verde Unified						. , ,	
Newport-Mesa Unified						. , ,	
Newport-Mesa Unified		Orange	·				
Hemet Unified							
Victor Valley Union High San Bernardino Silverado High 57/67934-00-005 09/27/21 \$ 13,912,788 \$ - Sequoia Union Elementary Tulare Sequoia Union Elementary 57/72116-00-002 09/29/21 \$ 2,272,945 \$ - Fowler Unified Fresno Fowler High 57/62158-00-007 10/07/21 \$ 1,620,174 \$ - Newport-Mesa Unified Orange Costa Mesa High 57/66597-00-054 10/08/21 \$ 2,661,188 \$ - San Leandro Unified Alameda McKinley Elementary 57/61291-00-024 10/11/21 \$ 572,174 \$ - San Leandro Unified Alameda Washington Elementary 57/61291-00-025 10/11/21 \$ 572,174 \$ - San Marcos Unified San Diego Richland Elementary 57/73791-00-011 10/12/21 \$ 2,410,423 \$ - Santa Cruz City High 57/69823-00-014 10/13/21 \$ 1,097,306 \$ - Val Verde Unified Riverside Mary McLeod Bethune Elementary 57/75242-00-010 10/13/21 \$ 3,927,022 \$ - Val Verde Unified <							
Sequoia Union Elementary Tulare Sequoia Union Elementary 57/72116-00-002 09/29/21 \$ 2,272,945 \$ - Fowler Unified Fresno Fowler High 57/62158-00-007 10/07/21 \$ 1,620,174 \$ - Newport-Mesa Unified Orange Costa Mesa High 57/66597-00-054 10/08/21 \$ 2,661,188 \$ - San Leandro Unified Alameda McKinley Elementary 57/61291-00-024 10/11/21 \$ 572,174 \$ - San Leandro Unified Alameda Washington Elementary 57/61291-00-025 10/11/21 \$ 635,413 \$ - San Marcos Unified San Diego Richland Elementary 57/73791-00-011 10/12/21 \$ 2,410,423 \$ - Santa Cruz City High Santa Cruz Santa Cruz High 57/69823-00-014 10/13/21 \$ 1,097,306 \$ - Val Verde Unified Riverside Mary McLeod Bethune Elementary 57/75242-00-010 10/13/21 \$ 3,927,022 \$ - Val Verde Unified Riverside El Potrero Elementary 57/75242-00-011 10/13/21 \$ 1,085,424 \$ - <td></td> <td></td> <td></td> <td></td> <td></td> <td></td> <td></td>							
Fowler Unified							\$ -
Newport-Mesa Unified Orange Costa Mesa High 57/66597-00-054 10/08/21 \$ 2,661,188 \$ - San Leandro Unified Alameda McKinley Elementary 57/61291-00-024 10/11/21 \$ 572,174 \$ - San Leandro Unified Alameda Washington Elementary 57/61291-00-025 10/11/21 \$ 635,413 \$ - San Marcos Unified San Diego Richland Elementary 57/73791-00-011 10/12/21 \$ 2,410,423 \$ - Santa Cruz City High Santa Cruz Santa Cruz High 57/69823-00-014 10/13/21 \$ 1,097,306 \$ - Val Verde Unified Riverside Mary McLeod Bethune Elementary 57/75242-00-010 10/13/21 \$ 3,927,022 \$ - Val Verde Unified Riverside El Potrero Elementary 57/75242-00-011 10/14/21 \$ 1,085,424 \$ - San Bernardino City Unified San Bernardino Del Rosa Elementary 57/67876-00-115 10/15/21 \$ 4,576,808 \$ - San Bernardino City Unified San Bernardino Warm Springs Elementary 57/67876-00-116 10/15/21 \$ 4,811		-					· .
San Leandro Unified Alameda McKinley Elementary 57/61291-00-024 10/11/21 \$ 572,174 \$ - San Leandro Unified Alameda Washington Elementary 57/61291-00-025 10/11/21 \$ 635,413 \$ - San Marcos Unified San Diego Richland Elementary 57/73791-00-011 10/12/21 \$ 2,410,423 \$ - Santa Cruz City High Santa Cruz High 57/69823-00-014 10/13/21 \$ 1,097,306 \$ - Val Verde Unified Riverside Mary McLeod Bethune Elementary 57/75242-00-010 10/13/21 \$ 3,927,022 \$ - Val Verde Unified Riverside El Potrero Elementary 57/75242-00-011 10/14/21 \$ 1,097,306 \$ - Val Verde Unified Riverside El Potrero Elementary 57/75242-00-010 10/13/21 \$ 3,927,022 \$ - Val Verde Unified Riverside El Potrero Elementary 57/767876-00-111 10/14/21 \$ 1,097,306 \$ - San Bernardino City Unified San Bernardino Warm Springs Elementary 57/68768-00-0115 10/14/21 \$ 4,576,808 \$ -						. , ,	
San Leandro Unified Alameda Washington Elementary 57/61291-00-025 10/11/21 \$ 635,413 \$ - San Marcos Unified San Diego Richland Elementary 57/73791-00-011 10/12/21 \$ 2,410,423 \$ - Santa Cruz City High Santa Cruz Santa Cruz High 57/69823-00-014 10/13/21 \$ 1,097,306 \$ - Val Verde Unified Riverside Mary McLeod Bethune Elementary 57/75242-00-010 10/13/21 \$ 3,927,022 \$ - Val Verde Unified Riverside El Potrero Elementary 57/75242-00-011 10/14/21 \$ 1,085,424 \$ - San Bernardino City Unified San Bernardino Del Rosa Elementary 57/67876-00-115 10/15/21 \$ 4,576,808 \$ - San Bernardino City Unified San Bernardino Warm Springs Elementary 57/67876-00-116 10/15/21 \$ 4,811,962 \$ - Windsor Unified Sonoma Mattie Washburn Elementary 57/75358-00-005 10/20/21 \$ 2,467,229 \$ - McCabe Union Elementary Imperial McCabe Elementary 57/64766-00-004 10/25/21							
San Marcos Unified San Diego Richland Elementary 57/73791-00-011 10/12/21 \$ 2,410,423 \$ - Santa Cruz City High Santa Cruz Santa Cruz High 57/69823-00-014 10/13/21 \$ 1,097,306 \$ - Val Verde Unified Riverside Mary McLeod Bethune Elementary 57/75242-00-010 10/13/21 \$ 3,927,022 \$ - Val Verde Unified Riverside El Potrero Elementary 57/75242-00-011 10/14/21 \$ 1,085,424 \$ - San Bernardino City Unified San Bernardino Del Rosa Elementary 57/67876-00-115 10/15/21 \$ 4,576,808 \$ - San Bernardino City Unified San Bernardino Warm Springs Elementary 57/67876-00-115 10/15/21 \$ 4,811,962 \$ - Windsor Unified Sonoma Mattie Washburn Elementary 57/75358-00-005 10/20/21 \$ 2,467,229 \$ - McCabe Union Elementary Imperial McCabe Elementary 57/63180-00-002 10/25/21 \$ 877,698 \$ 587,878 Lowell Joint Los Angeles Jordan Elementary 57/64766-00-004 10/26/21 <							· .
Santa Cruz City High Santa Cruz Santa Cruz High 57/69823-00-014 10/13/21 \$ 1,097,306 \$ - Val Verde Unified Riverside Mary McLeod Bethune Elementary 57/75242-00-010 10/13/21 \$ 3,927,022 \$ - Val Verde Unified Riverside El Potrero Elementary 57/75242-00-011 10/14/21 \$ 1,085,424 \$ - San Bernardino City Unified San Bernardino Del Rosa Elementary 57/67876-00-115 10/15/21 \$ 4,576,808 \$ - San Bernardino City Unified San Bernardino Warm Springs Elementary 57/67876-00-116 10/15/21 \$ 4,811,962 \$ - Windsor Unified Sonoma Mattie Washburn Elementary 57/75358-00-005 10/20/21 \$ 2,467,229 \$ - McCabe Union Elementary McCabe Elementary 57/63180-00-002 10/25/21 \$ 877,698 \$ 587,878 Lowell Joint Los Angeles Jordan Elementary 57/64766-00-004 10/26/21 \$ 2,685,245 \$ - Sutter Union High Sutter High 57/71449-00-003 10/27/21 \$ 1,958,886 \$ 1,305,924	San Marcos Unified						
Val Verde Unified Riverside Mary McLeod Bethune Elementary 57/75242-00-010 10/13/21 \$ 3,927,022 \$ - Val Verde Unified Riverside El Potrero Elementary 57/75242-00-011 10/14/21 \$ 1,085,424 \$ - San Bernardino City Unified San Bernardino Del Rosa Elementary 57/67876-00-115 10/15/21 \$ 4,576,808 \$ - San Bernardino City Unified San Bernardino Warm Springs Elementary 57/67876-00-116 10/15/21 \$ 4,811,962 \$ - Windsor Unified Sonoma Mattie Washburn Elementary 57/75358-00-005 10/20/21 \$ 2,467,229 \$ - McCabe Union Elementary Imperial McCabe Elementary 57/63180-00-002 10/25/21 \$ 877,698 \$ 587,878 Lowell Joint Los Angeles Jordan Elementary 57/64766-00-004 10/26/21 \$ 2,685,245 \$ - Sutter Union High Sutter High 57/71449-00-003 10/27/21 \$ 1,958,886 \$ 1,305,924 Los Angeles Sherman Oaks Center for Enriched Studies 57/64733-00-736 10/29/21 \$ 15,234,395 \$ - <td>Santa Cruz City High</td> <td></td> <td></td> <td></td> <td></td> <td>. , ,</td> <td></td>	Santa Cruz City High					. , ,	
Val Verde Unified Riverside El Potrero Elementary 57/75242-00-011 10/14/21 \$ 1,085,424 \$ - San Bernardino City Unified San Bernardino Del Rosa Elementary 57/67876-00-115 10/15/21 \$ 4,576,808 \$ - San Bernardino City Unified San Bernardino Warm Springs Elementary 57/67876-00-116 10/15/21 \$ 4,811,962 \$ - Windsor Unified Sonoma Mattie Washburn Elementary 57/75358-00-005 10/20/21 \$ 2,467,229 \$ - McCabe Union Elementary Imperial McCabe Elementary 57/63180-00-002 10/25/21 \$ 877,698 \$ 587,878 Lowell Joint Los Angeles Jordan Elementary 57/64766-00-004 10/26/21 \$ 2,685,245 \$ - Sutter Union High Sutter High 57/71449-00-003 10/27/21 \$ 1,958,886 \$ 1,305,924 Los Angeles Sherman Oaks Center for Enriched Studies 57/64733-00-736 10/29/21 \$ 15,234,395 \$ -							
San Bernardino City Unified San Bernardino Del Rosa Elementary 57/67876-00-115 10/15/21 \$ 4,576,808 \$ - San Bernardino City Unified San Bernardino Warm Springs Elementary 57/67876-00-116 10/15/21 \$ 4,811,962 \$ - Windsor Unified Sonoma Mattie Washburn Elementary 57/75358-00-005 10/20/21 \$ 2,467,229 \$ - McCabe Union Elementary Imperial McCabe Elementary 57/63180-00-002 10/25/21 \$ 877,698 \$ 587,878 Lowell Joint Los Angeles Jordan Elementary 57/64766-00-004 10/26/21 \$ 2,685,245 \$ - Sutter Union High Sutter High 57/71449-00-003 10/27/21 \$ 1,958,886 \$ 1,305,924 Los Angeles Unified Los Angeles Sherman Oaks Center for Enriched Studies 57/64733-00-736 10/29/21 \$ 15,234,395 \$ -							•
San Bernardino City Unified San Bernardino Warm Springs Elementary 57/67876-00-116 10/15/21 \$ 4,811,962 \$ - Windsor Unified Sonoma Mattie Washburn Elementary 57/75358-00-005 10/20/21 \$ 2,467,229 \$ - McCabe Union Elementary Imperial McCabe Elementary 57/63180-00-002 10/25/21 \$ 877,698 \$ 587,878 Lowell Joint Los Angeles Jordan Elementary 57/64766-00-004 10/26/21 \$ 2,685,245 \$ - Sutter Union High Sutter High 57/71449-00-003 10/27/21 \$ 1,958,886 \$ 1,305,924 Los Angeles Unified Los Angeles Sherman Oaks Center for Enriched Studies 57/64733-00-736 10/29/21 \$ 15,234,395 \$ -	San Bernardino City Unified	San Bernardino					
Windsor Unified Sonoma Mattie Washburn Elementary 57/75358-00-005 10/20/21 \$ 2,467,229 \$ - McCabe Union Elementary Imperial McCabe Elementary 57/63180-00-002 10/25/21 \$ 877,698 \$ 587,878 Lowell Joint Los Angeles Jordan Elementary 57/64766-00-004 10/26/21 \$ 2,685,245 \$ - Sutter Union High Sutter High 57/71449-00-003 10/27/21 \$ 1,958,886 \$ 1,305,924 Los Angeles Unified Los Angeles Sherman Oaks Center for Enriched Studies 57/64733-00-736 10/29/21 \$ 15,234,395 \$ -		San Bernardino	·				
McCabe Union Elementary Imperial McCabe Elementary 57/63180-00-002 10/25/21 \$ 877,698 \$ 587,878 Lowell Joint Los Angeles Jordan Elementary 57/64766-00-004 10/26/21 \$ 2,685,245 \$ - Sutter Union High Sutter High 57/71449-00-003 10/27/21 \$ 1,958,886 \$ 1,305,924 Los Angeles Unified Los Angeles Sherman Oaks Center for Enriched Studies 57/64733-00-736 10/29/21 \$ 15,234,395 \$ -	·						
Lowell Joint Los Angeles Jordan Elementary 57/64766-00-004 10/26/21 \$ 2,685,245 \$ - Sutter Union High Sutter Sutter High 57/71449-00-003 10/27/21 \$ 1,958,886 \$ 1,305,924 Los Angeles Unified Los Angeles Sherman Oaks Center for Enriched Studies 57/64733-00-736 10/29/21 \$ 15,234,395 \$ -							
Sutter Union High Sutter Sutter High 57/71449-00-003 10/27/21 \$ 1,958,886 \$ 1,305,924 Los Angeles Unified Los Angeles Sherman Oaks Center for Enriched Studies 57/64733-00-736 10/29/21 \$ 15,234,395 \$ -			·				
Los Angeles Unified Los Angeles Sherman Oaks Center for Enriched Studies 57/64733-00-736 10/29/21 \$ 15,234,395 \$ -							
. Tanois six similar	Vallejo City Unified	Solano	Highland Elementary	57/70581-00-021	11/02/21		

SFP APPLICATIONS

District County Site Name SSA Number Receive Grant Hardship (b)							Estimated
Vallejo City Unified					50-04 Date	Estimated State	Financial
Vallejo City Unified	District	County	Site Name	DSA Number	Received	Grant (a)	Hardship (b)
Thermatito Union Elementary S761549-00-007 11/15/21 \$ 2,145,740 \$ \$ \$ \$ \$ \$ \$ \$ \$ \$ \$ \$ \$ \$ \$ \$ \$ \$	Vallejo City Unified		Vallejo High	57/70581-00-022	11/02/21		
Thermailto Union Elementary S761549-00-007 11/15/21 \$ 2,145,740 \$ - Los Angeles Los Angeles Theodore Rossewtl Senior High S767876-00-107 11/15/21 \$ 2,65.10,715 \$ - Los Angeles Los Angeles San Bernardino San Diago Linda Vista Elementary S768938-00-000 11/24/21 S 92,981 S 61,987 San Diago Unida Vista Elementary S768938-00-269 12/08/21 S 2,003,741 S - San Diago Unida Vista Elementary S768938-00-269 12/08/21 S 2,003,741 S - San Diago Unida Vista Elementary S768938-00-269 12/08/21 S 2,003,741 S - San Diago Unida Vista Elementary S768938-00-269 12/08/21 S 2,003,741 S - San Diago Unida Vista Elementary S768938-00-269 12/09/21 S 1,586,882 S - San Diago S76408-10 San Diago Clairemont Canyons Academy S768938-00-271 12/09/21 S 1,586,882 S - San Diago S76408-10 San Diago Clairemont Canyons Academy S768938-00-271 12/09/21 S 1,586,882 S - San Juan Unified Sacramento S9/van Middle S764747-00-073 12/17/21 S 2,696,744 S - S8	Compton Unified	Los Angeles	Compton High	57/73437-01-044	11/09/21	\$ 11,859,646	\$ -
San Bernardino City Unified San Bernardino San Diego Linda Vista Elementary 57/6838-00-290 12/09/21 S. 2,033,416 San Diego Linda Vista Elementary 57/6838-00-290 12/09/21 S. 2,033,416 San Diego Linda Vista Elementary 57/6838-00-290 12/09/21 S. 2,033,416 San Diego Linda Vista Elementary 57/6838-00-290 12/09/21 S. 2,033,416 San Diego Linda Vista Elementary 57/6838-00-290 12/09/21 S. 2,033,416 San Diego Linda Vista Elementary 57/6838-00-290 12/09/21 S. 2,033,416 San Diego Linda Vista Elementary 57/6838-00-290 12/09/21 S. 2,033,416 San Diego Linda Vista Elementary 57/6838-00-290 12/09/21 S. 2,033,416 San Diego Linda Vista Elementary 57/6838-00-290 12/09/21 S. 2,033,416 San Diego Linda Vista Elementary 57/6838-00-290 12/09/21 S. 2,033,416 San Diego Linda Vista Elementary 57/64589-00-290 12/09/21 S. 2,033,416 San Diego Linda Vista Elementary 57/64589-00-290 12/09/21 S. 2,033,416 San Juan Unified Sacramento Sacramento Sacramento Saramento Sacramento Saramento Saramento Saramento Saramento San Diego Linda Vista Elementary 57/64725-00-00 12/20/21 S. 3,411,416 Sacramento San Diego Linda Vista Elementary 57/64725-00-00 12/20/21 S. 3,411,416 Sacramento San	Thermalito Union Elementary		Poplar Avenue Elementary	57/61549-00-007	11/15/21	\$ 2,145,740	\$ -
San Bernardino City Unified San Bernardino San Enematry 57/67876-00-118 11/15/21 \$ 1,1969,764 \$ - \$ San Bernardino Cole Elementary 57/67876-00-119 11/15/21 \$ 3,126.81 \$ - \$ San Bernardino Cole Elementary 57/67876-00-119 11/15/21 \$ 3,126.81 \$ - \$ San Bernardino Cole Elementary 57/67876-00-002 11/24/21 \$ 9,291 \$ 61,987 \$ Surprise Valley Joint Unified Modoc Surprise Valley High 57/68896-00-002 11/24/21 \$ 9,291 \$ 61,987 \$ San Diego Unified San Diego Clairemont Canyons Academy 57/68338-00-227 12/09/21 \$ 1,588,882 \$ - \$ San Diego Unified San Diego Spreckels Elementary 57/68338-00-271 12/09/21 \$ 1,588,882 \$ - \$ San Diego Unified San Diego Spreckels Elementary 57/68338-00-271 12/09/21 \$ 1,588,882 \$ - \$ San Diego Unified San Diego Spreckels Elementary 57/68338-00-271 12/09/21 \$ 1,588,882 \$ - \$ San Juan Unified Sacramento Sacramento Sacramento Sacramento Sylvan Middle 57/67447-00-074 12/17/21 \$ 2,122,725 \$ San Juan Unified Sacramento Sylvan Middle 57/674670-00-011 12/02/21 \$ 1,407,337 \$ - \$ San Juan Unified Los Angeles Firemont Elementary 57/68676-00-00 12/02/21 \$ 1,407,337 \$ - \$ San Juan Unified Los Angeles Firemont Elementary 57/68675-00-004 12/02/21 \$ 1,407,337 \$ - \$ San Juan Unified San Bernardino San Juan Unified San Bernardino San Juan Unified San Bernardino Sarcamento Sylvan Middle 57/674670-00-01 12/02/21 \$ 1,407,337 \$ - \$ San Juan Unified San Bernardino Sarcamento Sylvan Middle 57/68676-00-004 12/02/21 \$ 1,407,337 \$ - \$ San Juan Unified San Bernardino Sarcamento Sylvan Middle 57/68676-00-004 12/02/21 \$ 1,407,337 \$ - \$ San Juan Unified San Bernardino Sarcamento Sarcamento Sarcamento Sarcamento Sarcamento Sarcamento Sarca	Los Angeles Unified	Los Angeles	Theodore Roosevelt Senior High	57/64733-05-019	11/15/21	\$ 26,510,715	\$ -
San Bernardino City Unified San Bernardino San Bernardino San Jaun Unified Sacramento Arden Middle 57/67474-00-072 11/17/21 \$ 5,618,831 \$ 9.	San Bernardino City Unified	San Bernardino	Rio Vista Elementary	57/67876-00-117	11/15/21	\$ 1,706,152	\$ -
San Juan Unified	San Bernardino City Unified	San Bernardino	Barton Elementary	57/67876-00-118	11/15/21	\$ 1,969,764	\$ -
Surprise Valley Joint Unified Modoc Surprise Valley High \$7766896-00-002 11/24/21 \$ 9.9.981 \$ 61,987 Phitsburg Unified Contra Costa Willibw Cove Elementary \$766838-00-012 12/07/21 \$ 3.407,170 \$ 2.003,418 \$ - \$ 2.003,	San Bernardino City Unified	San Bernardino	Cole Elementary	57/67876-00-119	11/15/21	\$ 312,681	\$ -
Pittsburg Uniffied	San Juan Unified	Sacramento	Arden Middle	57/67447-00-072	11/17/21	\$ 5,618,883	\$ -
San Diego Unified	Surprise Valley Joint Unified	Modoc	Surprise Valley High	57/65896-00-002	11/24/21	\$ 92,981	\$ 61,987
San Diego Unified San Diego Linda Vista Elementary 57/68338-00-269 12/08/21 \$ 2,003,418 \$ 5.		Contra Costa		57/61788-00-012	12/07/21	\$ 3,407,170	\$ -
San Diego Unified San Diego La Jolia Elementary 57/68338-00-270 12/09/21 \$ 2,506,714 \$ 5.		San Diego	Linda Vista Elementary	57/68338-00-269	12/08/21	\$ 2,023,418	\$ -
San Diego Unified San Diego Clairemont Caryons Academy 57/68338-00-271 12/09/21 \$ 1,588.882 \$ 5			La Jolla Elementary	57/68338-00-270	12/09/21	\$ 2,506,714	\$ -
San Diego Unified			Clairemont Canyons Academy	57/68338-00-271	12/09/21	\$ 1,588,882	\$ -
Glendale Unified				57/68338-00-272	12/10/21		\$ -
San Juan Unified Sacramento Greer Elementary \$7/67447-00-073 12/17/21 \$2,122.725 \$5.							
San Juan Unified Sacramento Sylvan Middle 57/67447-00-074 12/17/21 \$ 3,421,146 \$ 1.00			· · · · · · · · · · · · · · · · · · ·				
Hermosa Beach City Elementary							
Los Angeles							·
Stockton Unified							·
Sonwine Joint Unified						. , ,	·
Los Angeles Unified						. , ,	
Los Angeles Unified							
Hanford Joint Union High Kings Hanford West High 57/63925-00-006 01/03/22 \$ 6,324,560 \$ -			Los Angeles Polytechnic High				•
Hanford Joint Union High							
Cloverdale Unified							
San Juan Unified Sacramento Dyer-Kelly Elementary 57/67447-00-075 01/04/22 \$ 2,639,171 \$ - South Pasadena Unified Los Angeles Arroyo Vista Elementary 57/65029-00-007 01/06/22 \$ 2,037,319 \$ - South Pasadena Unified Los Angeles Monterey Hills Elementary 57/65029-00-008 01/06/22 \$ 2,764,964 \$ - South Pasadena Unified Los Angeles Marengo Elementary 57/65029-00-009 01/06/22 \$ 2,764,964 \$ - Santa Monica-Malibu Unified Los Angeles Santa Monica-Malibu Unified Unified 57/64980-00-024 01/07/22 \$ 2,263,976 \$ - Santa Monica-Malibu Unified Los Angeles Malibu Elementary 57/64980-00-020 01/07/22 \$ 217,701,506 \$ - Santa Monica-Malibu Unified Los Angeles Malibu Elementary 57/64980-00-025 01/10/22 \$ 211,730 \$ - Santa Monica-Malibu Unified Los Angeles Rosevelt Elementary 57/64980-00-025 01/10/22 \$ 253,045 \$ - San Juan Unified Solano Willis Jepson Middle 57/7	Cloverdale Unified	<u> </u>		57/70656-00-004	01/03/22	\$ 226,175	\$ 150,783
South Pasadena Unified Los Angeles Arroyo Vista Elementary 57/65029-00-007 01/06/22 \$ 2,037,319 \$ - South Pasadena Unified Los Angeles Monterey Hills Elementary 57/65029-00-008 01/06/22 \$ 2,764,964 \$ - South Pasadena Unified Los Angeles Marengo Elementary 57/65029-00-009 01/06/22 \$ 1,300,812 \$ - Santa Monica-Malibu Unified Los Angeles Santa Monica High 57/64980-00-024 01/07/22 \$ 2,263,976 \$ - Lodi Unified San Joaquin Lodi High 57/64980-00-024 01/07/22 \$ 12,701,506 \$ - Santa Monica-Malibu Unified Los Angeles Malibu Elementary 57/64980-00-025 01/10/22 \$ 211,730 \$ - Santa Monica-Malibu Unified Los Angeles Roosevelt Elementary 57/64980-00-026 01/10/22 \$ 253,045 \$ - San Juan Unified Sacramento Del Campo High 57/67447-00-076 01/11/22 \$ 1,718,782 \$ - Vacaville Unified Solano Willis Jepson Middle 57/70573-00-018 01/12/22 2,510,040	San Juan Unified	Sacramento	Dyer-Kelly Elementary		01/04/22	\$ 2,639,171	\$ -
South Pasadena Unified Los Angeles Monterey Hills Elementary 57/65029-00-008 01/06/22 \$ 2,764,964 \$ - South Pasadena Unified Los Angeles Marengo Elementary 57/65029-00-009 01/06/22 \$ 1,300,812 \$ - Santa Monica-Malibu Unified Los Angeles Santa Monica High 57/64980-00-024 01/07/22 \$ 2,263,976 \$ - Lodi Unified San Joaquin Lodi High 57/64980-00-020 01/07/22 \$ 12,701,506 \$ - Santa Monica-Malibu Unified Los Angeles Malibu Elementary 57/64980-00-025 01/10/22 \$ 22,51,01,506 \$ - Santa Monica-Malibu Unified Los Angeles Roosevelt Elementary 57/64980-00-025 01/10/22 \$ 23,045 \$ - San Juan Unified Sacramento Del Campo High 57/64980-00-026 01/10/22 \$ 2,510,045 \$ - Vacaville Unified Solano Willis Jepson Middle 57/70573-00-018 01/12/22 2,510,040 \$ - Visalia Unified San Francisco Marina Middle 57/68478-79-00-020 01/13/22 1,545,027	South Pasadena Unified	Los Angeles		57/65029-00-007	01/06/22	\$ 2,037,319	\$ -
South Pasadena Unified Los Angeles Marengo Elementary 57/65029-00-009 01/06/22 \$ 1,300,812 \$ - Santa Monica-Malibu Unified Los Angeles Santa Monica High 57/64980-00-024 01/07/22 \$ 2,263,976 \$ - Lodi Unified San Joaquin Lodi High 57/68585-00-020 01/07/22 \$ 12,701,506 \$ - Santa Monica-Malibu Unified Los Angeles Malibu Elementary 57/64980-00-025 01/10/22 \$ 211,730 \$ - Santa Monica-Malibu Unified Los Angeles Roosevelt Elementary 57/64980-00-025 01/10/22 \$ 253,045 \$ - San Juan Unified Sacramento Del Campo High 57/64980-00-026 01/11/22 \$ 253,045 \$ - Vacaville Unified Sacramento Del Campo High 57/67447-00-076 01/11/22 \$ 1,718,782 \$ - Vacaville Unified Solano Willis Jepson Middle 57/70573-00-018 01/12/22 \$ 2,510,040 \$ - Lucia Mar Unified San Luis Obispo Dana Elementary 57/68759-00-020 01/13/22 \$ 1,845,027 \$ -	South Pasadena Unified	-					\$ -
Santa Monica-Malibu Unified Los Angeles Santa Monica High 57/64980-00-024 01/07/22 \$ 2,263,976 \$ - Lodi Unified San Joaquin Lodi High 57/68585-00-020 01/07/22 \$ 12,701,506 \$ - Santa Monica-Malibu Unified Los Angeles Malibu Elementary 57/64980-00-025 01/10/22 \$ 211,730 \$ - Santa Monica-Malibu Unified Los Angeles Roosevelt Elementary 57/64980-00-026 01/10/22 \$ 253,045 \$ - San Juan Unified Sacramento Del Campo High 57/67447-00-076 01/11/22 \$ 1,718,782 \$ - Vacaville Unified Solano Willis Jepson Middle 57/70573-00-018 01/12/22 \$ 2,510,040 \$ - Lucia Mar Unified San Luis Obispo Dana Elementary 57/68759-00-018 01/12/22 \$ 2,510,040 \$ - San Francisco Unified San Francisco Marina Middle 57/68478-79-006 01/13/22 \$ 5,087,190 \$ - Visalia Unified Tulare Green Acres Middle 57/72256-00-034 01/14/22 \$ 5,041,833 \$ -	South Pasadena Unified						
Lodi Unified San Joaquin Lodi High 57/68585-00-020 01/07/22 \$ 12,701,506 \$ - Santa Monica-Malibu Unified Los Angeles Malibu Elementary 57/64980-00-025 01/10/22 \$ 211,730 \$ - Santa Monica-Malibu Unified Los Angeles Roosevelt Elementary 57/64980-00-026 01/10/22 \$ 253,045 \$ - San Juan Unified Sacramento Del Campo High 57/67447-00-076 01/11/22 \$ 1,718,782 \$ - Vacaville Unified Solano Willis Jepson Middle 57/70573-00-018 01/12/22 \$ 2,510,040 \$ - Lucia Mar Unified San Luis Obispo Dana Elementary 57/68759-00-020 01/13/22 \$ 1,545,027 \$ - San Francisco Unified San Francisco Marina Middle 57/68478-79-006 01/14/22 \$ 5,087,190 \$ - Visalia Unified Tulare Green Acres Middle 57/72256-00-034 01/18/22 \$ 5,041,833 \$ - Mendocino Unified Mendocino High 57/65581-00-007 01/19/22 \$ 1,822,028 - Oakland Unified<	Santa Monica-Malibu Unified	-					\$ -
Santa Monica-Malibu Unified Los Angeles Malibu Elementary 57/64980-00-025 01/10/22 \$ 211,730 \$ - Santa Monica-Malibu Unified Los Angeles Roosevelt Elementary 57/64980-00-026 01/10/22 \$ 253,045 \$ - San Juan Unified Sacramento Del Campo High 57/67447-00-076 01/11/22 \$ 1,718,782 \$ - Vacaville Unified Solano Willis Jepson Middle 57/70573-00-018 01/12/22 \$ 2,510,040 \$ - Lucia Mar Unified San Luis Obispo Dana Elementary 57/68759-00-020 01/13/22 \$ 1,545,027 \$ - San Francisco Unified San Francisco Marina Middle 57/68478-79-006 01/14/22 \$ 5,087,190 \$ - Visalia Unified Tulare Green Acres Middle 57/72256-00-034 01/18/22 \$ 5,041,833 \$ - Mendocino Unified Mendocino High 57/65581-00-007 01/19/22 \$ 1,822,028 \$ - Oakland Unified Alameda Fremont High 57/61259-00-072 01/20/22 \$ 13,081,284 \$ - Fremont Unio	Lodi Unified		Lodi High	57/68585-00-020	01/07/22		\$ -
Santa Monica-Malibu Unified Los Angeles Roosevelt Elementary 57/64980-00-026 01/10/22 \$ 253,045 \$ - San Juan Unified Sacramento Del Campo High 57/67447-00-076 01/11/22 \$ 1,718,782 \$ - Vacaville Unified Solano Willis Jepson Middle 57/70573-00-018 01/12/22 \$ 2,510,040 \$ - Lucia Mar Unified San Luis Obispo Dana Elementary 57/68759-00-020 01/13/22 \$ 1,545,027 \$ - San Francisco Unified San Francisco Marina Middle 57/68478-79-006 01/14/22 \$ 5,087,190 \$ - Visalia Unified Tulare Green Acres Middle 57/72256-00-034 01/18/22 \$ 5,041,833 \$ - Mendocino Unified Mendocino High 57/65581-00-007 01/19/22 \$ 1,822,028 \$ - Oakland Unified Alameda Fremont High 57/69468-00-017 01/25/22 \$ 2,883,779 \$ - Fremont Union High 57/69468-00-017 01/25/22 \$ 2,883,779 \$ -	Santa Monica-Malibu Unified		Malibu Elementary	57/64980-00-025	01/10/22		\$ -
San Juan Unified Sacramento Del Campo High 57/67447-00-076 01/11/22 \$ 1,718,782 \$ - Vacaville Unified Solano Willis Jepson Middle 57/70573-00-018 01/12/22 \$ 2,510,040 \$ - Lucia Mar Unified San Luis Obispo Dana Elementary 57/68759-00-020 01/13/22 \$ 1,545,027 \$ - San Francisco Unified San Francisco Marina Middle 57/68478-79-006 01/14/22 \$ 5,087,190 \$ - Visalia Unified Tulare Green Acres Middle 57/72256-00-034 01/18/22 \$ 5,041,833 \$ - Mendocino Unified Mendocino High 57/65581-00-007 01/19/22 \$ 1,822,028 \$ - Oakland Unified Alameda Fremont High 57/61259-00-072 01/20/22 \$ 13,081,284 \$ - Fremont Union High Santa Clara Cupertino High 57/69468-00-017 01/25/22 \$ 2,883,779 \$ -	Santa Monica-Malibu Unified			57/64980-00-026	01/10/22		
Lucia Mar Unified San Luis Obispo Dana Elementary 57/68759-00-020 01/13/22 \$ 1,545,027 \$ - San Francisco Unified San Francisco Marina Middle 57/68478-79-006 01/14/22 \$ 5,087,190 \$ - Visalia Unified Tulare Green Acres Middle 57/72256-00-034 01/18/22 \$ 5,041,833 \$ - Mendocino Unified Mendocino High 57/65581-00-007 01/19/22 \$ 1,822,028 \$ - Oakland Unified Alameda Fremont High 57/61259-00-072 01/20/22 \$ 13,081,284 \$ - Fremont Union High Santa Clara Cupertino High 57/69468-00-017 01/25/22 \$ 2,883,779 \$ -	San Juan Unified		Del Campo High	57/67447-00-076	01/11/22		\$ -
Lucia Mar Unified San Luis Obispo Dana Elementary 57/68759-00-020 01/13/22 \$ 1,545,027 \$ - San Francisco Unified San Francisco Marina Middle 57/68478-79-006 01/14/22 \$ 5,087,190 \$ - Visalia Unified Tulare Green Acres Middle 57/72256-00-034 01/18/22 \$ 5,041,833 \$ - Mendocino Unified Mendocino High 57/65581-00-007 01/19/22 \$ 1,822,028 \$ - Oakland Unified Alameda Fremont High 57/61259-00-072 01/20/22 \$ 13,081,284 \$ - Fremont Union High Santa Clara Cupertino High 57/69468-00-017 01/25/22 \$ 2,883,779 \$ -	Vacaville Unified	Solano	Willis Jepson Middle	57/70573-00-018	01/12/22	\$ 2,510,040	\$ -
San Francisco Unified San Francisco Marina Middle 57/68478-79-006 01/14/22 \$ 5,087,190 \$ - Visalia Unified Tulare Green Acres Middle 57/72256-00-034 01/18/22 \$ 5,041,833 \$ - Mendocino Unified Mendocino High 57/65581-00-007 01/19/22 \$ 1,822,028 \$ - Oakland Unified Alameda Fremont High 57/61259-00-072 01/20/22 \$ 13,081,284 \$ - Fremont Union High Santa Clara Cupertino High 57/69468-00-017 01/25/22 \$ 2,883,779 \$ -	Lucia Mar Unified	San Luis Obispo		57/68759-00-020	01/13/22		\$ -
Visalia Unified Tulare Green Acres Middle 57/72256-00-034 01/18/22 \$ 5,041,833 \$ - Mendocino Unified Mendocino High 57/65581-00-007 01/19/22 \$ 1,822,028 \$ - Oakland Unified Alameda Fremont High 57/61259-00-072 01/20/22 \$ 13,081,284 \$ - Fremont Union High Santa Clara Cupertino High 57/69468-00-017 01/25/22 \$ 2,883,779 \$ -	San Francisco Unified	+	Marina Middle				
Mendocino Unified Mendocino Mendocino High 57/65581-00-007 01/19/22 \$ 1,822,028 \$ - Oakland Unified Alameda Fremont High 57/61259-00-072 01/20/22 \$ 13,081,284 \$ - Fremont Union High Santa Clara Cupertino High 57/69468-00-017 01/25/22 \$ 2,883,779 \$ -					01/18/22		
Oakland Unified Alameda Fremont High 57/61259-00-072 01/20/22 \$ 13,081,284 \$ - Fremont Union High Santa Clara Cupertino High 57/69468-00-017 01/25/22 \$ 2,883,779 \$ -							
Fremont Union High Santa Clara Cupertino High 57/69468-00-017 01/25/22 \$ 2,883,779 \$ -			· · · · · · · · · · · · · · · · · · ·				
Fremont Union High Santa Clara Fremont High 57/69468-00-018 01/25/22 \$ 1,831,159 \$ -							

		1				Estimated
				50-04 Date	Estimated State	Financial
District	County	Site Name	DSA Number	Received	Grant (a)	Hardship (b)
Fremont Union High	Santa Clara	Monta Vista High	57/69468-00-019	01/25/22	\$ 824,211	
Lucia Mar Unified	San Luis Obispo	Branch Elementary	57/68759-00-021	01/26/22	\$ 1,198,935	
Lucia Mar Unified	San Luis Obispo	Shell Beach Elementary	57/68759-00-022	01/26/22	\$ 1,267,161	
Shiloh Elementary	Stanislaus	Shiloh Elementary	57/71274-00-002	01/26/22	\$ 692,087	
San Ramon Valley Unified	Contra Costa	San Ramon Valley High	57/61804-03-001	01/31/22	\$ 13,278,135	
Santa Monica-Malibu Unified	Los Angeles	Will Rogers Elementary	57/64980-00-027	02/02/22	\$ 274,399	
Santa Monica-Malibu Unified	Los Angeles	John Adams Middle	57/64980-00-028	02/02/22	\$ 685,570	
Redlands Unified	San Bernardino	Lugonia Elementary	57/67843-00-017	02/02/22	\$ 402,314	
Redlands Unified	San Bernardino	Cope Middle	57/67843-00-018	02/02/22	\$ 1,076,784	
Redlands Unified	San Bernardino	Crafton Elementary	57/67843-00-019	02/02/22	\$ 508,135	
Redlands Unified	San Bernardino	Mentone Elementary	57/67843-00-020	02/02/22	\$ 1,361,431	
Pomona Unified	Los Angeles	Arroyo Elementary	57/64907-00-043	02/03/22	\$ 1,999,555	
Pacifica	San Mateo	Ocean Shore Elementary	57/68932-00-010	02/03/22	\$ 936,186	
Long Beach Unified	Los Angeles	Helen Keller Middle	57/64725-00-049	02/04/22	\$ 2,222,143	
Pomona Unified	Los Angeles	Ganesha High	57/64907-00-044	02/08/22	\$ 1,011,959	
Pomona Unified	Los Angeles	Garey High	57/64907-00-045	02/08/22	\$ 4,246,063	\$ -
Pomona Unified	Los Angeles	Alcott Elementary	57/64907-00-046	02/00/22	\$ 976,486	
Los Angeles Unified	Los Angeles	San Pedro Senior High	57/64733-20-023	02/10/22	\$ 21,899,618	
Paradise Unified	Butte	Pine Ridge Elementary	57/61531-00-008	02/11/22	\$ 1,269,481	
Paradise Unified	Butte	Paradise Intermediate	57/61531-00-009	02/14/22	\$ 1,382,107	\$ -
Desert Sands Unified	Riverside	James Madison Elementary	57/67058-00-025	02/14/22	\$ 2,709,586	
Pleasanton Unified	Alameda	Lydiksen Elementary	57/75101-00-019	02/15/22	\$ 973,948	
Pomona Unified	Los Angeles	Emerson Middle	57/64907-00-047	02/15/22	\$ 680,119	
Hesperia Unified	San Bernardino	Kingston Elementary	57/75044-00-003	02/15/22	\$ 810,533	
Hesperia Unified	San Bernardino	Hesperia High	57/75044-00-003	02/15/22	\$ 2,355,588	
Hesperia Unified	San Bernardino	Mesa Grande Elementary	57/75044-00-004	02/15/22	\$ 635,093	
		· · · · · · · · · · · · · · · · · · ·	57/75044-00-004			
Hesperia Unified	San Bernardino San Bernardino	Juniper Elementary		02/15/22 02/15/22		
Hesperia Unified		Hesperia Junior High	57/75044-00-007	02/15/22		
Monterey Peninsula Unified Anaheim Union High	Monterey	Central Coast High Ball Junior High	57/66092-00-041 57/66431-04-001	02/17/22	\$ 1,149,664 \$ 1,448,209	\$ -
Los Angeles Unified	Orange	McKinley Avenue Elementary	57/64733-00-738	02/17/22	\$ 1,448,209 \$ 4,349,403	
	Los Angeles Marin			02/15/22		
San Rafael City Elementary Val Verde Unified	Riverside	Bahia Vista Elementary	57/65458-00-017			
		Rancho Verde High	57/75242-00-012 57/72215-00-002	02/23/22		
Tipton Elementary San Luis Coastal Unified	Tulare San Luis Obispo	Tipton Elementary C L Smith Elementary		02/24/22	\$ 5,614,678	
	<u> </u>		57/68809-00-030	03/01/22	\$ 678,485 \$ 885,342	
San Luis Coastal Unified	San Luis Obispo	Morro Bay High	57/68809-00-031	03/01/22		•
Redwood City Elementary	San Mateo	Roy Cloud Elementary	57/69005-00-017	03/03/22	\$ 3,943,536	
Morgan Hill Unified	Santa Clara	Jackson Academy of Music and Math (JAMM)	57/69583-00-016	03/03/22	\$ 3,815,943	
Santa Ana Unified	Orange	Raymond A. Villa Fundamental Intermediate	57/66670-00-066	03/04/22	\$ 9,953,855	
Los Angeles Unified	Los Angeles	Sixth Avenue Elementary	57/64733-00-739	03/02/22	\$ 3,138,562	
Los Angeles Unified	Los Angeles	Grover Cleveland Charter High	57/64733-41-008	03/02/22	\$ 24,548,061	
Chaffey Joint Union High	San Bernardino	Rancho Cucamonga High	57/67652-00-008	03/10/22	\$ 10,643,989	
Desert Sands Unified	Riverside	Harry S. Truman Elementary	57/67058-00-026	03/10/22	\$ 4,124,664	5 -

						Estimated	
				50-04 Date	Estimated State	Financial	
District	County	Site Name	DSA Number	Received	Grant (a)	Hardship (b)	
Los Nietos	Los Angeles	Rancho Santa Gertrudes Elementary	57/64758-00-010	03/11/22	\$ 1,901,647	\$ -	
Corona-Norco Unified	Riverside	George Washington Elementary	57/67033-00-024	03/15/22	\$ 3,081,248	\$ -	
Natomas Unified	Sacramento	Natomas High	57/75283-00-008	03/15/22	\$ 2,785,949	\$ -	
Pacifica	San Mateo	Ortega Elementary	57/68932-00-011	03/15/22	\$ 711,463	\$ -	
Newport-Mesa Unified	Orange	Estancia High	57/66597-00-055	03/17/22	\$ 971,307	\$ -	
Fresno Unified	Fresno	Jackson Elementary	57/62166-00-146	03/18/22	\$ 2,662,218	\$ -	
Walnut Valley Unified	Los Angeles	Diamond Bar High	57/73460-00-015	03/25/22	\$ 12,510,472	\$ -	
Anaheim Union High	Orange	Sycamore Junior High	57/66431-01-001	03/28/22	\$ 7,672,618	\$ -	
Anaheim Union High	Orange	Magnolia High	57/66431-05-001	04/01/22	\$ 4,943,593	\$ -	
Downey Unified	Los Angeles	Old River Elementary	57/64451-00-034	04/01/22	\$ 467,316	\$ -	
Lowell Joint	Los Angeles	Meadow Green Elementary	57/64766-00-005	04/04/22	\$ 4,454,043	\$ -	
Irvine Unified	Orange	Canyon View Elementary	57/73650-00-038	04/04/22	\$ 919,860	\$ -	
Redding Elementary	Shasta	Bonny View Elementary	57/70110-00-010	04/06/22		\$ -	
Marysville Joint Unified	Yuba	Arboga Elementary	57/72736-00-018	04/07/22		\$ -	
Napa Valley Unified	Napa	McPherson Elementary	57/66266-00-033	04/08/22	\$ 991,174		
Napa Valley Unified	Napa	Browns Valley Elementary	57/66266-00-034	04/08/22		\$ -	
Napa Valley Unified	Napa	Alta Heights Elementary	57/66266-00-035	04/08/22	\$ 1,211,201	\$ -	
Konocti Unified	Lake	Lower Lake High	57/64022-00-016	04/11/22	\$ 651,016		
Konocti Unified	Lake	Lower Lake High	57/64022-00-017	04/11/22	\$ 1,478,323		
Lucia Mar Unified	San Luis Obispo	Grover Heights Elementary	57/68759-00-023	04/11/22			
Fremont Unified	Alameda	G. M. Walters Middle	57/61176-00-056	04/12/22	\$ 2,067,993	\$ -	
San Lorenzo Unified	Alameda	Lorenzo Manor Elementary	57/61309-00-019	04/12/22	\$ 725,024	\$ -	
Natomas Unified	Sacramento	Natomas Pacific Pathways Prep Elementary	57/75283-00-009	04/13/22		\$ -	
Anaheim Union High	Orange	Anaheim High	57/66431-01-002	04/14/22	\$ 976,302	\$ -	
Anaheim Union High	Orange	Ball Junior High	57/66431-04-002	04/14/22	\$ 1,180,348	\$ -	
South Pasadena Unified	Los Angeles	South Pasadena Middle	57/65029-00-010	04/19/22	\$ 1,380,396	\$ -	
Chino Valley Unified	San Bernardino	Eagle Canyon Elementary	57/67678-00-036	04/25/22		\$ -	
Del Norte County Unified	Del Norte	Del Norte High	57/61820-00-018	04/26/22		\$ -	
Redwood City Elementary	San Mateo	Garfield Elementary	57/69005-00-018	04/26/22	\$ 2,259,978	\$ -	
Redwood City Elementary	San Mateo	Hoover Elementary	57/69005-00-019	04/26/22	\$ 5,111,654	\$ -	
Paradise Unified	Butte	Cedarwood Elementary	57/61531-00-010	04/27/22		\$ -	
Los Angeles Unified	Los Angeles	North Hollywood Senior High	57/64733-22-015	04/27/22		\$ -	
Pacifica	San Mateo	Vallemar Elementary	57/68932-00-012	04/29/22	\$ 623,940	\$ -	
Pacifica	San Mateo	Sunset Ridge Elementary	57/68932-00-013	04/29/22	\$ 250,808	\$ -	
Pacifica	San Mateo	Ingrid B. Lacy Middle	57/68932-00-014	04/29/22	\$ 342,573		
Castaic Union	Los Angeles	Live Oak Elementary	57/64345-00-001	05/02/22	\$ 3,406,493		
Pacifica	San Mateo	Cabrillo Elementary	57/68932-00-015	05/06/22	\$ 834,020		
Vallejo City Unified	Solano	Loma Vista Elementary	57/70581-00-023	05/06/22	\$ 366,250		
San Leandro Unified	Alameda	Roosevelt Elementary	57/61291-00-026	05/09/22	\$ 689,795		
Capistrano Unified	Orange	Tesoro High	57/66464-00-022	01/22/19	\$ 1,938,922		
Robla Elementary	Sacramento	Robla Elementary	57/67421-00-004	05/13/22	\$ 1,035,307		
Robia Elementary	Sacramento	Glenwood Elementary	57/67421-00-004	05/13/22	\$ 2,218,515		
Robia Elementary	Sacramento	Bell Avenue Elementary	57/67421-00-006	05/13/22	\$ 1,183,208		
וייטטומ בופווופוונמוץ	Jaciaillelilu	Deli Avellue Elellielital A	37/07421-00-006	03/13/22	ψ 1,103,∠06	ψ -	

						Estimated	
				50-04 Date	Estimated State	Financial	
District	County	Site Name	DSA Number	Received	Grant (a)	Hardship (b)	
Pittsburg Unified	Contra Costa	Los Medanos Elementary	57/61788-00-013	05/16/22	\$ 2,143,377	\$ -	
San Bernardino City Unified	San Bernardino	Oehl Elementary	57/67876-00-120	05/16/22	\$ 628,688	\$ -	
San Bernardino City Unified	San Bernardino	San Bernardino High	57/67876-00-121	05/16/22		\$ -	
Napa Valley Unified	Napa	Shearer Elementary	57/66266-00-036	05/17/22	\$ 810,849	\$ -	
San Juan Unified	Sacramento	Mira Loma High	57/67447-00-077	05/17/22	\$ 7,352,094	\$ -	
Butteville Union Elementary	Siskiyou	Butteville Elementary	57/70201-00-003	05/17/22	\$ 2,404,047	\$ -	
Santa Barbara Unified	Santa Barbara	Adams Elementary	57/76786-00-019	05/17/22		\$ -	
Galt Joint Union Elementary	Sacramento	River Oaks Elementary	57/67348-00-005	05/26/22	\$ 1,503,956	\$ -	
Oak Valley Union Elementary	Tulare	Oak Valley Elementary	57/72017-00-003	05/26/22	\$ 4,062,347	\$ -	
Fallbrook Union High	San Diego	Fallbrook High	57/68122-00-002	06/07/22	\$ 8,496,541	\$ -	
Desert Sands Unified	Riverside	James Earl Carter Elementary	57/67058-00-027	06/09/22	\$ 3,563,958		
Manteca Unified	San Joaquin	French Camp Elementary	57/68593-00-016	06/12/22	\$ 4,638,120		
Napa Valley Unified	Napa	Vintage High	57/66266-00-037	06/13/22	\$ 915,716	\$ -	
Napa Valley Unified	Napa	Napa High	57/66266-00-038	06/13/22		\$ -	
Oxnard	Ventura	Emilie Ritchen Elementary	57/72538-00-032	06/13/22	\$ 4,841,293	\$ -	
Oxnard	Ventura	Christa McAuliffe Elementary	57/72538-00-033	06/13/22	\$ 5,265,275	\$ -	
Napa Valley Unified	Napa	Bel Aire Park Elementary	57/66266-00-039	06/16/22	\$ 1,753,543	\$ -	
Napa Valley Unified	Napa	Northwood Elementary	57/66266-00-040	06/16/22	\$ 1,336,277		
Napa Valley Unified	Napa	Napa Valley Language Academy	57/66266-00-041	06/16/22	\$ 807,786		
Napa Valley Unified	Napa	Donaldson Way Elementary	57/66266-00-042	06/16/22	\$ 1,439,884	\$ -	
Washington Unified	Yolo	Westmore Oaks Elementary	57/72694-00-020	06/17/22	\$ 1,414,493	\$ -	
Long Beach Unified	Los Angeles	Twain Elementary	57/64725-00-050	06/21/22	\$ 7,379,385	\$ -	
Firebaugh-Las Deltas Unified	Fresno	Hazel M. Bailey Primary	57/73809-00-007	06/22/22	\$ 2,665,139	\$ -	
Santa Ana Unified	Orange	John F. Kennedy Elementary	57/66670-00-067	06/23/22	\$ 1,411,068	\$ -	
Long Beach Unified	Los Angeles	Holmes Elementary	57/64725-00-051	06/30/22	\$ 5,242,796	\$ -	
Napa Valley Unified	Napa	Shearer Elementary	57/66266-00-043	07/06/22	\$ 825,985	\$ -	
Fresno Unified	Fresno	McLane High	57/62166-00-147	07/07/22	\$ 1,973,319	·	
Fresno Unified	Fresno	Roosevelt High	57/62166-00-148	07/07/22	\$ 4,761,015		
Folsom-Cordova Unified	Sacramento	Natoma Station Elementary	57/67330-21-008	07/08/22	\$ 2,887,576		
Anaheim Union High	Orange	Magnolia High	57/66431-05-002	07/15/22	\$ 1,175,602	\$ -	
La Canada Unified	Los Angeles	Palm Crest Elementary	57/64659-00-009	07/18/22	\$ 1,690,836	\$ -	
Temecula Valley Unified	Riverside	Vintage Hills Elementary	57/75192-00-020	07/18/22		\$ -	
Pomona Unified	Los Angeles	Allison Elementary	57/64907-00-048	07/19/22	\$ 699,903	\$ -	
Capistrano Unified	Orange	Tesoro High	57/66464-00-026	07/19/22	\$ 1,827,518	\$ -	
Pomona Unified	Los Angeles	Harrison Elementary	57/64907-00-049	07/20/22	\$ 1,021,809	<u> </u>	
Napa County Office of Education	Napa	Napa County Community	57/10280-00-001	07/26/22	\$ 1,522,528		
Los Angeles Unified	Los Angeles	Ninety-Second Street Elementary	57/64733-00-741	07/27/22	\$ 6,510,147		
San Juan Unified	Sacramento	San Juan High	57/67447-00-078	07/27/22	\$ 4,489,464		
Yuba County Office of Education	Yuba	Spring Valley School	57/10587-00-004	07/28/22	\$ 702,116		
Waterford Unified	Stanislaus	Waterford Junior High	57/75572-00-005	07/28/22	\$ 1,964,525		
Waterford Unified	Stanislaus	Richard M. Moon Primary	57/75572-00-006	07/28/22	\$ 3,469,242		
Greenfield Union	Kern	Fairview Elementary	57/63503-00-011	07/29/22			
Mountain View Whisman	Santa Clara	Amy Imai Elementary	57/69591-00-006	08/01/22			
INIOUTILATE VIEW WITHSITIAN	Santa Ciara	Anny imai Elementary	01/09091-00-006	00/01/22	\$ 1,933,212	Φ -	

						Estimated
				50-04 Date	Estimated State	Financial
District	County	Site Name	DSA Number	Received	Grant (a)	Hardship (b)
Mountain View Whisman	Santa Clara	Edith Landels Elementary	57/69591-00-007	08/01/22	\$ 2,042,065	
Mountain View Whisman	Santa Clara	Isaac Newton Graham Middle	57/69591-00-007	08/01/22	\$ 3,546,225	
Mountain View Whisman	Santa Clara	Benjamin Bubb Elementary	57/69591-00-009	08/01/22	\$ 2,494,672	
Mountain View-Los Altos Union High	Santa Clara	Mountain View High	57/69609-00-007	08/03/22	\$ 1,952,607	
Hanford Elementary	Kings	Lee Richmond Elementary	57/63917-00-011	08/05/22	\$ 620,015	
Hanford Elementary	Kings	Roosevelt Elementary	57/63917-00-011	08/05/22	\$ 1,227,752	
San Benito High	San Benito	San Benito High	57/67538-00-007	08/09/22	\$ 1,489,873	
San Benito High	San Benito	San Benito High	57/67538-00-007	08/09/22	\$ 6,029,189	
San Benito High	San Benito	San Benito High	57/67538-00-009	08/10/22	\$ 1,148,465	
Waukena Joint Union Elementary	Tulare	Waukena Joint Union Elementary	57/72264-00-001	08/10/22	\$ 2,496,045	
Lammersville Joint Unified	San Joaquin	Lammersville Elementary	57/76760-00-001	08/10/22	\$ 2,363,198	
Imperial County Office of Education	Imperial	Imperial Valley Center	57/10132-00-002	08/11/22	\$ 4,543,368	
Pomona Unified	Los Angeles	Golden Springs Elementary	57/64907-00-050	08/11/22	\$ 973,417	
Santa Barbara Unified	Santa Barbara	Harding University Partnership	57/76786-00-020	08/11/22	\$ 1,721,568	
Anaheim Union High		Anaheim High	57/66431-01-003	08/11/22	\$ 937,125	
Yuba County Office of Education	Orange Yuba	Agnes Weber Meade (Sdl)		08/16/22		\$ -
Vacaville Unified			57/10587-00-001			
	Los Angeles	Buckingham Collegiate Charter Academy	57/70573-00-019	08/16/22		
Albambra Unified	Los Angeles	Marguerita Elementary	57/75713-00-030	08/16/22		
Albambra Unified	Los Angeles	Monterey Highlands Elementary	57/75713-00-031	08/16/22	\$ 3,341,620	
Alhambra Unified	Los Angeles	Brightwood Elementary	57/75713-00-032	08/16/22	\$ 4,689,655	\$ -
Alhambra Unified	Los Angeles	Emery Park Elementary	57/75713-00-033	08/16/22	\$ 1,280,632	\$ -
Riverdale Joint Unified	Fresno	Fipps Primary	57/75408-00-007	08/17/22	\$ 974,694	
Riverdale Joint Unified	Fresno	Riverdale Elementary	57/75408-00-008	08/17/22	\$ 1,269,522	
Riverdale Joint Unified	Fresno	Riverdale High	57/75408-00-009	08/17/22	\$ 230,325	
San Luis Coastal Unified	San Luis Obispo	San Luis Obispo High	57/68809-00-032	08/18/22	\$ 2,952,034	\$ -
Windsor Unified	Sonoma	Cali Calmecac Language Academy	57/75358-00-006	08/24/22	\$ 2,514,317	
Visalia Unified	Tulare	La Joya Middle	57/72256-00-035	08/25/22	\$ 4,459,387	
Hayward Unified	Alameda	Winton Middle	57/61192-00-006	08/29/22	\$ 3,817,884	\$ -
Del Norte County Unified	Del Norte	Redwood Elementary	57/61820-00-019	08/31/22	\$ 954,538	
Del Norte County Unified	Del Norte	Smith River Elementary	57/61820-00-020	08/31/22	\$ 707,717	
San Mateo Union High	San Mateo	San Mateo High	57/69047-00-007	08/31/22	\$ 1,722,665	
San Mateo Union High	San Mateo	Capuchino High	57/69047-00-008	08/31/22	\$ 1,825,976	
San Mateo Union High	San Mateo	Mills High	57/69047-00-009	09/01/22	\$ 865,538	\$ -
San Mateo Union High	San Mateo	Burlingame High	57/69047-00-010	09/01/22	\$ 4,655,344	\$ -
San Mateo Union High	San Mateo	Hillsdale High	57/69047-00-011	09/01/22	\$ 5,337,097	
San Mateo Union High	San Mateo	Aragon High	57/69047-00-012	09/01/22	\$ 3,113,529	
Redding Elementary	Shasta	Juniper Elementary	57/70110-00-011	09/01/22	\$ 1,275,879	
Visalia Unified	Tulare	Redwood High	57/72256-00-036	09/07/22	\$ 8,601,516	
Vista Unified	San Diego	Rancho Buena Vista High	57/68452-00-013	09/09/22	\$ 1,462,014	
Vista Unified	San Diego	Vista Academy of Visual and Performing Arts	57/68452-00-014	09/09/22	\$ 693,680	•
Vista Unified	San Diego	Vista Magnet Middle School of Technology, Science	e57a6841924100-015	09/09/22	\$ 1,253,731	
Redding Elementary	Shasta	Turtle Bay	57/70110-00-012	09/09/22	\$ 1,467,178	
Visalia Unified	Tulare	Valley Oak Middle	57/72256-00-037	09/13/22	\$ 2,894,248	\$ -

SFP APPLICATIONS

Modernization Acknowledged Applications Received Past Existing Authority as of October 31, 2022

						Estimated
				50-04 Date	Estimated State	Financial
District	County	Site Name	DSA Number	Received	Grant (a)	Hardship (b)
Long Beach Unified	Los Angeles	Burcham Elementary	57/64725-00-052	09/20/22	\$ 6,470,500	\$ -
Long Beach Unified	Los Angeles	Burcham Elementary	57/64725-00-053	09/20/22	\$ 7,193,025	\$ -
Long Beach Unified	Los Angeles	Bryant Elementary	57/64725-00-054	09/20/22	\$ 4,721,657	\$ -
Lucia Mar Unified	San Luis Obispo	Arroyo Grande High	57/68759-00-024	09/20/22	\$ 5,001,927	\$ -
San Juan Unified	Sacramento	Del Paso Manor Elementary	57/67447-00-079	09/21/22	\$ 662,218	\$ -
Colton Joint Unified	San Bernardino	Terrace Hills Middle	57/67686-00-027	09/22/22	\$ 952,923	\$ -
Snowline Joint Unified	San Bernardino	Baldy Mesa Elementary	57/73957-00-003	09/23/22	\$ 5,059,475	\$ -
Snowline Joint Unified	San Bernardino	Chaparral High	57/73957-00-004	09/23/22	\$ 2,121,725	\$ -
Lucia Mar Unified	San Luis Obispo	Fairgrove Elementary	57/68759-00-025	09/29/22	\$ 1,496,985	
Vallejo City Unified	Solano	Jesse M. Bethel High	57/70581-00-024	09/29/22	\$ 2,775,937	\$ -
Los Angeles Unified	Los Angeles	One Hundred Fifty-Third Street	57/64733-00-743	10/05/22	\$ 578,191	\$ -
Ocean View	Orange	Star View Elementary	57/66613-00-025	10/07/22	\$ 858,917	\$ -
Castro Valley Unified	Alameda	Chabot Elementary	57/61150-00-032	10/10/22	\$ 510,060	\$ -
San Juan Unified	Sacramento	Greer Elementary	57/67447-00-080	10/10/22	\$ 474,022	\$ -
Castro Valley Unified	Alameda	Independent Elementary	57/61150-00-033	10/13/22	\$ 2,053,061	\$ -
East Side Union High	Santa Clara	Independence High	57/69427-00-042	10/14/22	\$ 1,129,027	\$ -
San Juan Unified	Sacramento	Lichen K-8	57/67447-00-081	10/17/22		\$ -
Los Angeles Unified	Los Angeles	Garvanza Elementary	57/64733-00-744	10/18/22	\$ 2,019,801	\$ -
Capistrano Unified	Orange	Aliso Niguel High	57/66464-00-027	10/18/22	\$ 1,874,147	\$ -
Natomas Unified	Sacramento	American Lakes	57/75283-00-010	10/18/22	\$ 3,340,838	\$ -
San Diego Unified	San Diego	Balboa Elementary	57/68338-00-273	10/19/22	\$ 9,474,093	
Val Verde Unified	Riverside	Vista Verde Middle	57/75242-00-013	10/19/22	\$ 549,789	
Los Angeles Unified	Los Angeles	Aragon Avenue Elementary	57/64733-00-745	10/20/22	\$ 3,468,406	\$ -
Los Angeles Unified	Los Angeles	Belvedere Middle	57/64733-09-012	10/20/22	\$ 8,317,822	\$ -
Los Angeles Unified	Los Angeles	Thomas Jefferson Senior High	57/64733-13-011	10/20/22	\$ 26,205,856	
Castro Valley Unified	Alameda	Castro Valley Elementary	57/61150-00-034	10/25/22	\$ 889,525	\$ -
Castro Valley Unified	Alameda	Marshall Elementary	57/61150-00-035	10/25/22	\$ 1,000,074	\$ -
Castro Valley Unified	Alameda	Stanton Elementary	57/61150-00-036	10/25/22	\$ 1,006,248	\$ -
Castro Valley Unified	Alameda	Proctor Elementary	57/61150-00-037	10/25/22	\$ 1,517,774	\$ -
Monterey Peninsula Unified	Monterey	Martin Luther King	57/66092-00-043	10/25/22	\$ 329,990	\$ -
Pomona Unified	Los Angeles	Simons Middle	57/64907-00-051	10/26/22	\$ 2,993,985	\$ -
Pittsburg Unified	Contra Costa	Parkside Elementary	57/61788-00-014	10/27/22	\$ 139,907	
-	•	· · · ·			\$1,618,122,785	\$ 26,571,788
						\$1,644,694,572

INF	OR	MAT		I IT	EM
-----	----	-----	--	------	----

FACILITY HARDSHIP/REHABILITATION APPROVALS WITHOUT FUNDING

As of October 26, 2022

FACILITY HARDSHIP/REHABILITATION APPROVALS WITHOUT FUNDING

As of October 26, 2022 State Allocation Board

FACILITY HARDSHIP

	School District	County	Program	Application Number	School Site Name	SAB Approval Date	Funding Application Due Date	Estimated State Grant
Estimated Total Need (State Share)								

REHABILITATION

School District	County	Program	Application Number	School Site Name	SAB Approval Date	Funding Application Due Date	Estin	mated Stat Grant	te
Del Norte Unified	Del Norte	Facility Hardship	58/61820-00-009	Crescent Elk Middle	8/25/2021	Not Applicable**	\$	1,253,864	
Estimated Total Need (State Share)								1,253,864	

Facility Hardship and Rehabilitation Estimated Total Need (State Share)	\$ 1,253,864	

^{**}These projects have received conceptual approval from the State Allocation Board. Districts are no longer subject to a timeline to submit a funding request corresponding to these projects, however conceptual approval does not reseve Bond Authority.

Section 1859.81. Financial Hardship.

Except for Joint-Use Projects and Career Technical Education Facilities Projects, a district is eligible for financial hardship to fund all or a portion of its matching share requirement after demonstrating the requirements of (a), (c), and (d) below:

(a) The district is financially unable to provide all necessary matching funds for an eligible project. To determine this, an analysis shall be made of the district's financial records by the OPSC including data and records maintained by the CDE and the County Office of Education. The analysis shall consist of a review of the district's latest Independent Audit regarding funds available from all capital facility accounts, including, but not limited to, developer fees, funds generated from capital facility certificates of participation, federal grants, redevelopment funds, sale proceeds from surplus property, the appraised value of facilities approved for replacement pursuant to Section 1859.82, bond funds either encumbered, unencumbered or authorized but unsold, and savings from other SFP projects. All funds thus identified that have not been expended or encumbered by a contractual agreement for a specific capital outlay purpose prior to the initial request for financial hardship status shall be deemed available as a matching contribution.

After the initial request for financial hardship status is granted, no further encumbrances will be approved by the OPSC and all prospective revenue made available to the district's capital facility accounts shall be deemed available as matching contribution on the subsequent financial hardship review, with the exception of:

- (1) Approved interim housing expenditures.
- (2) Funding to pay for previously recognized multi-year encumbrances approved at the initial financial hardship approval.
- (3) Funding that is transferred into a Special Reserve Fund and is used for the express purpose of the Federal Renovation Program when the amount expended out of that fund does not exceed the maximum Federal Renovation Grant amount.
- (4) Funding that is transferred into a Special Reserve Fund and is used for the express purpose of the School Facilities Needs Assessment Grant Program or Emergency Repair Program when the amount expended out of that fund does not exceed the maximum grant amount apportioned.
- (5) Funding that is transferred into a Special Reserve Fund and is used for the express purpose of the Career Technical Education Facilities Program when the amount expended out of that fund does not exceed the applicant's share of the maximum grant amount apportioned.
- (6) Funding that is transferred into a Special Reserve Fund and used for the express purpose of the Overcrowding Relief Grant when the amount expended out of that fund does not exceed the amount of the site acquisition and design costs of the project and the district has submitted an approved Form SAB 50-11.
- (7) Funding that is used for the express purpose of reimbursing the State a proportionate share of financial hardship received when there has been a transfer of a special education program and title to the facility. In addition, the funding was used within five years of the title transfer.
- (8) Funding to pay for obtaining a structural report pursuant to Section 1859.82.2 for an approvable and funded seismic mitigation project.
- (9) All other capital facility funding for a period of three years when no subsequent financial hardship request is made during this period, with the exception of the funding identified in (6). The three-year period begins with the date of the most recent financial hardship new construction or modernization adjusted grant funding apportionment.

When Overcrowding Relief Grant funding is set aside pursuant to (6) and the School District has not submitted, or the OPSC has not accepted, a Form SAB 50-04 for an Overcrowding Relief Grant within three years from the date of deposit into the Special Reserve Fund, or the School District has not met the requirements in Sections 1859.90 or 1859.105, remaining funds plus interest accrued at the Pooled Money Investment Board rate at that time period shall be deemed available as matching contribution on a subsequent financial hardship project or be captured through an audit adjustment pursuant to Section 1859.106.

The financial hardship analysis is subject to approval by the Board.

- (b) From the funds deemed available as a matching contribution, the district may retain \$19,776 per classroom in each enrollment reporting period for the cost to provide interim housing for the currently unhoused pupils of the district. The amount shown shall be adjusted annually in the manner prescribed in Section 1859.71. The number of classrooms needed for interim housing for the currently unhoused pupils shall be the sum of the positive numbers determined in (b)(7) as follows:
- (1) Determine the current enrollment of the district by grade level as shown on the latest Form SAB 50-01.
- (2) Determine the New Construction Grants apportioned by grade level for all SFP projects and LPP funded under the provisions of Sections 1859.12 or 1859.13 where the district has submitted Form SAB 50-06 indicating that the project is 100 percent complete.
- (3) Subtract (b)(2) from (b)(1).
- (4) Determine the number of classrooms by grade level reported in Part 1, Line 8 on Form SAB 50-02.
- (5) Multiply the classrooms determined in (b)(4) by 25 for K-6, 27 for 7-12, 13 for Non-Severe and 9 for Severe.
- (6) Subtract the product determined in (b)(5) from the difference determined in (b)(3) by grade level.
- (7) Divide the difference by grade level determined in (b)(6) by 25 for K-6, 27 for 7-12, 13 for Non-Severe and 9 for Severe and round up to the nearest whole number.

From the funds deemed available as a matching contribution, the district may also retain \$19,776 per portable toilet unit in each reporting period for the cost to provide necessary interim toilet facilities for the currently unhoused pupils of the district. The amount shown shall be adjusted annually in the manner prescribed in Section 1859.71. The number of toilet facilities needed for interim housing shall be the sum of the positive numbers determined in (b)(7) divided by eight rounded up to the nearest whole number.

From the funds deemed available as a matching contribution, the district may also retain \$19,776 per classroom in each reporting period for the cost to provide necessary interim housing for the currently unhoused pupils displaced as a result of a SAB approved seismic mitigation project pursuant to Section 1859.82.2. The amount shown shall be adjusted annually in the manner prescribed in Section 1859.71. The number of classrooms needed for interim housing shall be the quotient of the displaced pupils by 25 for K-6, 27 for 7-12, 13 for Non-Severe and 9 for Severe and round up to the nearest whole number.

If the district's available funds, as determined by the OPSC analysis less costs for interim housing, is less than its matching share, the district will be deemed to have met the requirements of this Subsection.

- (c) The district has made all reasonable efforts to fund its matching share of the project by demonstrating it is levying the developer fee justified under law or an alternative revenue source equal to or greater than the developer fee otherwise justified under law at the time of request for hardship and the district meets at least one of the following:
- (1) The current outstanding bonded indebtedness of the district issued for the purpose of constructing school facilities in accordance with Education Code Section 17072.35 or 17074.25 as appropriate, at the time of request for financial hardship status, is at least 60 percent of the district's total bonding capacity. Outstanding bonded indebtedness includes that part of general obligation bonds, Mello-Roos Bonds, School Facility Improvement District Bonds and certificates of participation which the district is paying a debt service that was issued for capital outlay school facility purposes.
- (2) The district had a successful registered voter bond election for at least the maximum amount allowed under Proposition 39 within the previous two years from the date of request for financial hardship status. The proceeds from the bond election that represent the maximum amount allowed under the provisions of Proposition 39 must be used to fund the district's matching share requirement for SFP project(s).
- (3) It is a County Superintendent of Schools.

status.

- (4) The district's total bonding capacity at the time of the request for financial hardship status is \$5 million or less.
- (5) Other evidence of reasonable effort as approved by the SAB.

If the district's request for financial hardship status is denied by the Board, the district may be deemed eligible for rental payments of \$2,000 per year per classroom under the Emergency School Classroom Law of 1979 for a two year period when relocatable classroom buildings are available and the district provides financial documentation that it is unable to afford the full rental amount and any other information satisfactory to the Board that the rental reduction is necessary. The number of classrooms eligible for the \$2,000 rental payments shall be the sum of the numbers determined in (c)(5)(B) as follows:

(A) Determine the number of pupils by grade level that the district requested a New Construction Grant on the Form SAB 50-04 that were denied financial hardship

- (B) Divide the number by grade level determined in (c)(5)(A) by 25 for K-6, 27 for 7-
- 12, 13 for Non-Severe and 9 for Severe and round up to the nearest whole number.
- (d) The district has not signed a contract for acquisition or construction of classrooms that replace existing facility(ies), which were included in the determination of the district's new construction eligibility pursuant to Education Code Section 17071.75, in a locally funded project during the five-year period immediately preceding the district's application for financial hardship assistance. This restriction may be lifted if the Board finds that unforeseen and extenuating circumstances existed that required the district to use local funds to replace the facility(ies).
- (e) If the district meets the financial hardship requirements in this Section, the amount of financial hardship is equal to the district's matching share less funds deemed available in (a).
- (1) Once a district has been notified by OPSC that it meets the requirements of financial hardship in this Section, the district may file Form SAB 50-04 under the

provisions of financial hardship anytime within a period of 180 calendar days from the date of the OPSC notification.

- (2) If the district does not submit Form SAB 50-04 under the provisions of financial hardship within 180 calendar days of the OPSC notification of approval of financial hardship status, the district must re-qualify for financial hardship status under the provisions of this Section by submittal of a new request for financial hardship status.
- (3) If the project(s) has been included on an unfunded list for more than 180 calendar days, a review of the district's funds pursuant to (a) will be made to determine if additional district funds are available to fund the district's matching share of the project(s).

Financial hardship approval status by the OPSC for a separate design and/or site apportionment does not apply to any subsequent funding for the project(s).

- (f) If the district submits Form SAB 50-04 within 180 calendar days of the OPSC notification of approval of financial hardship and the project(s) has been included on the "Unfunded List (Lack of AB 55 Loans)" for more than 180 calendar days as a result of the State of California's inability to provide interim financing from the Pooled Money Investment Account (AB 55 loans), the Board may suspend the unfunded review requirement as defined in Regulation Section 1859.81(e). Projects added to any other unfunded list shall be subject to the review detailed in Regulation Section 1859.81(e). Regulation Section 1859.81(f) shall become inoperative July 1, 2011.
- (g) A project added to an unfunded list on or after July 1, 2011 will be subject to the review detailed in section (e)(3). For projects added to an unfunded list between February 25, 2009 and June 30, 2011, only the district's financial records on or after July 1, 2011 will be considered in calculating any adjustment to the district's matching share.
- (h) On or after September 22, 2017, a district may submit a request for funding in advance of obtaining a determination of Financial Hardship.
- (1) To be considered for Financial Hardship, the district must check the box on the Form SAB 50-04 requesting Financial Hardship pursuant to this subsection when submitting a request for funding.
- (2) Prior to processing an application OPSC will notify the district in writing to submit the necessary documentation for a Financial Hardship analysis pursuant to (a), (b), (c) and (d). OPSC will not accept any documents for a Financial Hardship analysis in advance of the notification. Failure to submit the requested documentation within 60 calendar
- days of OPSC's notification will result in either a. or b.:
- a. District may amend their Form SAB 50-04 to exclude the request for Financial Hardship determination.
- b. OPSC will return the request for funding and related materials to the district.
- (3) Upon notification of Financial Hardship approval, any Form SAB 50-04 processed within 180 calendar days of the approval date will be included in the approval.
- (4) For any Form SAB 50-04 processed more than 180 calendar days after the date of the Financial Hardship approval the district shall re-qualify for Financial Hardship status.

Note: Authority cited: Sections 17070.35, 17075.15, 17078.72 and 17592.73, Education Code.

Reference: Sections 17071.75, 17075.10, 17075.15, and 17079.20, Education Code.