State Allocation Board Meeting Notice and Agenda



Lisa Silverman, Executive Officer Office of Public School Construction 707 3rd Street, 6th Floor West Sacramento, CA 95605

Public Meeting Wednesday, September 30, 2020 Department of General Services Ziggurat Building 707 3rd Street, 6th Floor, Conference Room 6-300* West Sacramento, CA 95605 4:00 p.m.*

Pursuant to Governor Newsom's Executive Order N-25-20, issued March 12, 2020, the upcoming meeting of the State Allocation Board will be conducted by way of teleconferencing. The physical, publiclyaccessible teleconference location from which members of the public may observe and offer public comment is reflected above.

Additionally, interested persons may observe the meeting by going to Zoom Meeting at:

Join Zoom Meeting https://zoom.us/j/97745554673?pwd=RXVadlplaXZOT2RFQ05MTnliWUJh dz09

Meeting ID: 977 4555 4673 Passcode: 434273 One tap mobile

+16699006833,,97745554673#,,,,,0#,,434273# US (San Jose) +13462487799,,97745554673#,,,,,0#,,434273# US (Houston)

Dial by your location

+1 669 900 6833 US (San Jose)

+1 346 248 7799 US (Houston)

+1 253 215 8782 US (Tacoma)

+1 312 626 6799 US (Chicago)

+1 929 205 6099 US (New York)

+1 301 715 8592 US (Germantown)

Meeting ID: 977 4555 4673 Passcode: 434273

General Information (916) 376-1771

For further information, please contact your Project Manager.

*Meeting location and time subject to change.

Individuals who need auxiliary aids for effective participation are invited to make their requests and preferences known to Ms. Lisa Jones at (916) 376-1753 five days prior to the meeting.

A copy of the 10-Day Notice can be found on <u>OPSC's website</u>.

September 30, 2020 Agenda

SUBJECT	PRESENTER	PAGE	
Call Meeting to Order	Chair		
Roll Call	Secretary		
Table of Contents		i - ii	
Alphabetical Listing		iii	
Minutes of August 26, 2020		1 – 7	
Executive Officer Statement		8-9	
CONSENT AGENDA			
SCHOOL FACILITY PROGRAM			
Resolution Eligibility Approvals Unfunded Approvals Amended CSFP Preliminary Apportionm Close Outs SFP Substantial Progress Reduction to 0 Facility Hardship/Rehabilitation Program	10 11 - 21 22 - 37 38 40 - 41 42 - 43 44 - 53		
FULL-DAY KINDERGARTEN FACILITIES GRANT PROGRAM			
Resolution Funding	54 55		

NEXT MONTHLY STATE ALLOCATION BOARD MEETING - OCTOBER 28, 2020

September 30, 2020 Agenda

SUBJECT	PAGE
FINANCIAL REPORTS	56 - 76
APPEAL ITEMS	
GREENFIELD UNION ELEMENTARY/MONTEREY 71/66035-00-001 To present the District's request for a change of scope and time extension for a Full-Day Kindergarten Facilities Grant Program project.	77 – 87
PIONEER UNION ELEMENTARY/KINGS 50/63990-00-003 To present the District's request to approve a new construction application for funding based on an enrollment period that differs from the enrollment period in which the application was processed.	88 – 110
ACTION ITEMS	
CAREER TECHNICAL EDUCATION FACILITIES PROGRAM SIXTH FILING ROUND UNFUNDED APPROVALS To present to the State Allocation Board unfunded approvals for the sixth filing round for some of the projects listed on Attachment A for the Career Technical Education Facilities Program.	111 – 297
PROPOSED REGULATIONS: EMERGENCY POWERS OF THE EXECUTIVE OFFICER OF THE STATE ALLOCATION BOARD AND OFFICE OF PUBLIC SCHOOL CONSTRUCTION To present proposed regulations amending Regulation Section 1580 under Article 2, of Subgroup 2, of Group 1, of Subchapter 4, of Chapter 3, of Division 2, of Title 2 of the California Code of Regulations	298 – 301
USE OF SURPLUS SCHOOL PROPERTY PROCEEDS PROPOSED REGULATIONS To present to the State Allocation Board proposed regulations implementing Education Code Section 17463.7 provisions into the existing Site Sale Proceeds regulations.	302 – 311
REPORTS, DISCUSSION AND INFORMATION ITEMS	
State Allocation Board Three-Month Projected Workload Dates for Remaining 2020 State Allocation Board Meetings School Facility Program Unfunded List (Regulation Section 1859.95) School Facility Program Workload List Full-Day Kindergarten Facilities Grant Program Workload List School Facility Program Acknowledged List (Regulation Section 1859.95.1) Facility Hardship/Rehabilitation Approvals Without Funding Financial Hardship Regulation Section 1859.81	312 - 313 314 315 - 320 321 - 345 346 - 352 353 - 367 368 - 369 370 - 373

September 30, 2020 Alphabetical Listing

School District	County	Category	Page No.
ANTELOPE ELEMENTARY	TEHAMA	SFP - New Construction	Consent22*
BURBANK UNIFIED	LOS ANGELES	SFP - Modernization	Consent13
BURBANK UNIFIED	LOS ANGELES	SFP - Modernization	Consent22*
CHICO UNIFIED	BUTTE	SFP – Charter	Consent38
COLUMBIA ELEMENTARY	SHASTA	SFP - Modernization	Consent22*
CUTLER-OROSI JOINT UNIFIED	TULARE	SFP - Modernization	Consent13
CUTLER-OROSI JOINT UNIFIED	TULARE	SFP - Modernization	Consent22*
FOLSOM-CORDOVA UNIFIED	SACRAMENTO	SFP - New Construction	Consent13
FOLSOM-CORDOVA UNIFIED	SACRAMENTO	SFP - New Construction	Consent22*
FOLSOM-CORDOVA UNIFIED	SACRAMENTO	SFP - New Construction	Consent22*
GREENFIELD UNION ELEMENTARY	MONTEREY	SFP - New Construction	Consent22*
GREENFIELD UNION ELEMENTARY	MONTEREY	SFP - Modernization	Consent49*
HOPE ELEMENTARY	TULARE	SFP - New Construction	Consent13
KERMAN UNIFIED	FRESNO	SFP - New Construction	Consent13
KERN COUNTY OFFICE OF ED.	KERN	SFP - New Construction	Consent13
KERN COUNTY OFFICE OF ED.	KERN	SFP - New Construction	Consent13
KNIGHTS FERRY ELEMENTARY	STANISLAUS	SFP - New Construction	Consent13
LASSEN COUNTY OFFICE OF ED.	LASSEN	SFP - New Construction	Consent42
MANZANITA ELEMENTARY	BUTTE	Full-Day Kinder	Consent55
MARTINEZ UNIFIED	CONTRA COSTA	SFP - New Construction	Consent40*
MOUNTAIN EMPIRE UNIFIED	SAN DIEGO	SFP - New Construction	Consent13
NEWHALL ELEMENTARY	LOS ANGELES	SFP - Modernization	Consent22*
NORWALK-LA MIRADA UNIFIED	LOS ANGELES	SFP - Modernization	Consent13
NORWALK-LA MIRADA UNIFIED	LOS ANGELES	SFP - Modernization	Consent22*
NORWALK-LA MIRADA UNIFIED	LOS ANGELES	SFP - Modernization	Consent22*
NORWALK-LA MIRADA UNIFIED	LOS ANGELES	SFP - Modernization	Consent22*
REDONDO BEACH UNIFIED	LOS ANGELES	SFP - New Construction	Consent 11/13
ROUND VALLEY UNIFIED	MENDOCINO	SFP - New Construction	Consent11
SAN JUAN UNIFIED	SACRAMENTO	SFP – Charter	Consent22*
SAN MARCOS UNIFIED	SACRAMENTO	SFP - New Construction	Consent13
SAN MARCOS UNIFIED	SONOMA	SFP - Charter Schools	Consent41
SOUTHERN HUMBOLDT JOINT	HUMBOLDT	SFP - New Construction	Consent13
UNIFIED	HUMBOLDT	SFF - New Construction	Consentis
SOUTHERN HUMBOLDT JOINT	HUMBOLDT	SFP - Modernization	Consent13
UNIFIED SUNNYSIDE UNION ELEMENTARY	TULARE	SFP - New Construction	Consent13
TRINITY ALPS UNIFIED	TRINITY	SFP - New Construction	Consent44*
TWIN RIVERS UNIFIED	SACRAMENTO	SFP - Modernization	Consent13
TWIN RIVERS UNIFIED	SACRAMENTO	SFP - Modernization	Consent22*
WASHINGTON UNIFIED	FRESNO	SFP - Modernization	Consent13
WHEATLAND UNION HIGH	YUBA	SFP - New Construction	Consent13
WILLOWS UNIFIED	GLENN	SFP - New Construction	Consent13
			CONSCILLO

School District	County	Application Number
ABC UNIFIED	LOS ANGELES	55/64212-00-001
ACALANES UNION HIGH	CONTRA COSTA	55/61630-00-001
ALHAMBRA UNIFIED	LOS ANGELES	55/75713-00-003
ANAHEIM UNION HIGH	ORANGE	59/66431-02-001
ANAHEIM UNION HIGH	ORANGE	55/66431-05-001
ANDERSON UNION HIGH	SHASTA	55/69856-00-001
ATASCADERO UNIFIED	SAN LUIS OBISPO	59/68700-00-003
ATASCADERO UNIFIED	SAN LUIS OBISPO	55/68700-00-002
ATASCADERO UNIFIED	SAN LUIS OBISPO	55/68700-00-003
BANNING UNIFIED	RIVERSIDE	55/66985-00-003
BENICIA UNIFIED	SOLANO	55/70524-00-003
CAMPBELL UNION HIGH	SANTA CLARA	55/69401-00-013
CAMPBELL UNION HIGH	SANTA CLARA	55/69401-00-015
CAMPBELL UNION HIGH	SANTA CLARA	55/69401-00-014
CARUTHERS UNIFIED	FRESNO	59/75598-00-001
CARUTHERS UNIFIED	FRESNO	55/75598-00-002
CASTRO VALLEY UNIFIED	ALAMEDA	55/61150-00-002
CENTER JOINT UNIFIED	SACRAMENTO	55/73973-00-001
CENTER JOINT UNIFIED	SACRAMENTO	55/73973-00-003
CENTER JOINT UNIFIED	SACRAMENTO	59/73973-00-004
CENTER JOINT UNIFIED	SACRAMENTO	55/73973-00-002
CENTER JOINT UNIFIED	SACRAMENTO	55/73973-00-004
CENTINELA VALLEY UNION HIGH	LOS ANGELES	55/64352-00-008
CENTINELA VALLEY UNION HIGH	LOS ANGELES	55/64352-00-009
CENTINELA VALLEY UNION HIGH	LOS ANGELES	55/64352-00-007
CHICO UNIFIED	BUTTE	55/61424-00-009
CHICO UNIFIED	BUTTE	55/61424-00-010
CHICO UNIFIED	BUTTE	59/61424-00-012
CHICO UNIFIED	BUTTE	55/61424-00-008
CHICO UNIFIED	BUTTE	59/61424-00-013
COLTON JOINT UNIFIED	SAN BERNARDINO	55/67686-00-001
COMPTON UNIFIED	LOS ANGELES	55/73437-00-006
COMPTON UNIFIED	LOS ANGELES	55/73437-00-004
COMPTON UNIFIED	LOS ANGELES	55/73437-00-005
CORONA-NORCO UNIFIED	RIVERSIDE	55/67033-00-002
CORONA-NORCO UNIFIED	RIVERSIDE	55/67033-00-003
DAVIS JOINT UNIFIED	YOLO	55/72678-00-004
DAVIS JOINT UNIFIED	YOLO	59/72678-00-001
DAVIS JOINT UNIFIED	YOLO	55/72678-00-002
DAVIS JOINT UNIFIED	YOLO	55/72678-00-003
DEL NORTE COUNTY UNIFIED	DEL NORTE	55/61820-00-001

School District	County	Application Number
DEL NORTE COUNTY UNIFIED	DEL NORTE	59/61820-00-002
DEL NORTE COUNTY UNIFIED	DEL NORTE	59/61820-00-001
DELHI UNIFIED	MERCED	55/75366-00-001
DINUBA UNIFIED	TULARE	55/75531-00-007
DINUBA UNIFIED	TULARE	55/75531-00-006
DIXON UNIFIED	SOLANO	55/70532-00-003
DOWNEY UNIFIED	LOS ANGELES	55/64451-00-005
DOWNEY UNIFIED	LOS ANGELES	55/64451-00-004
DOWNEY UNIFIED	LOS ANGELES	55/64451-00-006
DUBLIN UNIFIED	ALAMEDA	55/75093-00-002
DUBLIN UNIFIED	ALAMEDA	55/75093-00-003
EL MONTE UNION HIGH	LOS ANGELES	59/64519-00-008
ELK GROVE UNIFIED	SACRAMENTO	55/67314-00-013
ELK GROVE UNIFIED	SACRAMENTO	55/67314-00-014
ESPARTO UNIFIED	YOLO	55/72686-00-004
ESPARTO UNIFIED	YOLO	55/72686-00-002
ESPARTO UNIFIED	YOLO	55/72686-00-003
FARMERSVILLE UNIFIED	TULARE	55/75325-00-003
FIREBAUGH-LAS DELTAS UNIFIED	FRESNO	59/73809-00-004
FOLSOM-CORDOVA UNIFIED	SACRAMENTO	55/67330-21-007
FOLSOM-CORDOVA UNIFIED	SACRAMENTO	55/67330-21-006
FREMONT UNION HIGH	SANTA CLARA	55/69468-00-002
FREMONT UNION HIGH	SANTA CLARA	55/69468-00-001
FRESNO UNIFIED	FRESNO	55/62166-00-015
FRESNO UNIFIED	FRESNO	55/62166-00-016
FRESNO UNIFIED	FRESNO	55/62166-00-017
FRESNO UNIFIED	FRESNO	55/62166-00-013
FRESNO UNIFIED	FRESNO	55/62166-00-014
GEYSERVILLE UNIFIED	SONOMA	55/70706-00-001
GLENDALE UNIFIED	LOS ANGELES	59/64568-00-003
GLENN COUNTY OFFICE OF ED.	GLENN	55/10116-00-001
GOLDEN PLAINS UNIFIED	FRESNO	59/75234-00-003
GROSSMONT UNION HIGH	SAN DIEGO	59/68130-00-005
HACIENDA LA PUENTE UNIFIED	LOS ANGELES	59/73445-00-003
HANFORD JOINT UNION HIGH	KINGS	55/63925-00-004
IMPERIAL UNIFIED	IMPERIAL	55/63164-00-004
IMPERIAL UNIFIED	IMPERIAL	55/63164-00-003
IMPERIAL VALLEY ROP	IMPERIAL	59/74401-00-001
JOHN SWETT UNIFIED	CONTRA COSTA	59/61697-00-003
JURUPA UNIFIED	RIVERSIDE	59/67090-00-007
JURUPA UNIFIED	RIVERSIDE	59/67090-00-006

School District	County	Application Number
JURUPA UNIFIED	RIVERSIDE	59/67090-00-005
KELSEYVILLE UNIFIED	LAKE	55/64014-00-002
KERN HIGH	KERN	55/63529-00-020
KINGS CANYON JOINT UNIFIED	FRESNO	55/62265-00-004
KINGS CANYON JOINT UNIFIED	FRESNO	59/62265-00-003
KINGS CANYON JOINT UNIFIED	FRESNO	59/62265-00-004
KINGS CANYON JOINT UNIFIED	FRESNO	59/62265-00-005
KINGS CANYON JOINT UNIFIED	FRESNO	59/62265-00-006
KLAMATH-TRINITY JOINT UNIFIED	HUMBOLDT	55/62901-00-001
LE GRAND UNION HIGH	MERCED	55/65730-00-001
LE GRAND UNION HIGH	MERCED	59/65730-00-001
LIBERTY UNION HIGH	CONTRA COSTA	55/61721-00-003
LIBERTY UNION HIGH	CONTRA COSTA	55/61721-00-002
LODI UNIFIED	SAN JOAQUIN	55/68585-00-003
LONG BEACH UNIFIED	LOS ANGELES	55/64725-05-003
LONG BEACH UNIFIED	LOS ANGELES	55/64725-00-009
LONG BEACH UNIFIED	LOS ANGELES	55/64725-05-004
LOS ALAMITOS UNIFIED	ORANGE	55/73924-00-002
LOS ANGELES UNIFIED	LOS ANGELES	55/64733-00-030
LOS ANGELES UNIFIED	LOS ANGELES	55/64733-00-029
LOS ANGELES UNIFIED	LOS ANGELES	55/64733-00-031
LOS ANGELES UNIFIED	LOS ANGELES	55/64733-00-032
LUCIA MAR UNIFIED	SAN LUIS OBISPO	55/68759-00-007
LUCIA MAR UNIFIED	SAN LUIS OBISPO	55/68759-00-005
LUCIA MAR UNIFIED	SAN LUIS OBISPO	55/68759-00-006
LYNWOOD UNIFIED	LOS ANGELES	59/64774-00-003
LYNWOOD UNIFIED	LOS ANGELES	55/64774-00-001
MADERA UNIFIED	MADERA	55/65243-00-008
MAMMOTH UNIFIED	MONO	59/73692-00-002
MANTECA UNIFIED	SAN JOAQUIN	55/68593-03-001
MENDOTA UNIFIED	FRESNO	55/75127-00-002
MISSION VALLEY ROP	ALAMEDA	59/74021-00-002
MODESTO CITY HIGH	STANISLAUS	59/71175-00-002
MODESTO CITY HIGH	STANISLAUS	55/71175-00-005
MODESTO CITY HIGH	STANISLAUS	55/71175-00-006
MONTEREY PENINSULA UNIFIED	MONTEREY	59/66092-00-004
MONTEREY PENINSULA UNIFIED	MONTEREY	59/66092-00-005
MORENO VALLEY UNIFIED	RIVERSIDE	59/67124-00-003
MORENO VALLEY UNIFIED	RIVERSIDE	59/67124-00-001
MORENO VALLEY UNIFIED	RIVERSIDE	59/67124-00-002
MORENO VALLEY UNIFIED	RIVERSIDE	55/67124-00-004

School District	County	Application Number
MORENO VALLEY UNIFIED	RIVERSIDE	55/67124-00-005
MORENO VALLEY UNIFIED	RIVERSIDE	55/67124-00-006
MORGAN HILL UNIFIED	SANTA CLARA	55/69583-00-003
MORGAN HILL UNIFIED	SANTA CLARA	55/69583-00-004
MOUNTAIN VALLEY UNIFIED	TRINITY	55/75028-00-002
NAPA VALLEY UNIFIED	NAPA	55/66266-00-007
NAPA VALLEY UNIFIED	NAPA	55/66266-00-008
NATOMAS UNIFIED	SACRAMENTO	55/75283-00-002
NATOMAS UNIFIED	SACRAMENTO	55/75283-00-001
NEVADA JOINT UNION HIGH	NEVADA	59/66357-00-003
NEVADA JOINT UNION HIGH	NEVADA	59/66357-00-002
NEVADA JOINT UNION HIGH	NEVADA	55/66357-00-001
NORTHERN HUMBOLDT UNION HIGH	HUMBOLDT	59/62687-00-007
NORTHERN HUMBOLDT UNION HIGH	HUMBOLDT	59/62687-00-008
NORTHERN HUMBOLDT UNION HIGH	HUMBOLDT	59/62687-00-009
NORTHERN HUMBOLDT UNION HIGH	HUMBOLDT	59/62687-00-010
NORTHERN HUMBOLDT UNION HIGH	HUMBOLDT	59/62687-00-011
OAKLAND UNIFIED	ALAMEDA	59/61259-00-004
PALM SPRINGS UNIFIED	RIVERSIDE	55/67173-00-003
PALO VERDE UNIFIED	RIVERSIDE	55/67181-00-001
PARLIER UNIFIED	FRESNO	55/62364-00-001
PATTERSON JOINT UNIFIED	STANISLAUS	55/71217-00-003
PIERCE JOINT UNIFIED	COLUSA	55/61614-00-002
PLEASANTON UNIFIED	ALAMEDA	55/75101-00-008
PLEASANTON UNIFIED	ALAMEDA	55/75101-00-007
PORTERVILLE UNIFIED	TULARE	55/75523-00-006
PORTERVILLE UNIFIED	TULARE	55/75523-00-007
POWAY UNIFIED	SAN DIEGO	55/68296-00-008
REEF-SUNSET UNIFIED	KINGS	55/73932-00-001
RIPON UNIFIED	SAN JOAQUIN	55/68650-00-001
RIVERSIDE UNIFIED	RIVERSIDE	55/67215-00-002
ROCKLIN UNIFIED	PLACER	59/75085-00-007
ROCKLIN UNIFIED	PLACER	59/75085-00-006
ROWLAND UNIFIED	LOS ANGELES	59/73452-00-007
ROWLAND UNIFIED	LOS ANGELES	59/73452-00-008
SACRAMENTO CITY UNIFIED	SACRAMENTO	55/67439-00-002
SAN BERNARDINO CITY UNIFIED	SAN BERNARDINO	59/67876-00-003
SAN BERNARDINO CITY UNIFIED	SAN BERNARDINO	55/67876-00-005
SAN BERNARDINO CITY UNIFIED	SAN BERNARDINO	55/67876-00-004
SAN DIEGO UNIFIED	SAN DIEGO	59/68338-00-035
SAN DIEGO UNIFIED	SAN DIEGO	59/68338-00-034

School District	County	Application Number
SAN DIEGO UNIFIED	SAN DIEGO	59/68338-00-032
SAN DIEGO UNIFIED	SAN DIEGO	59/68338-00-033
SAN DIEGO UNIFIED	SAN DIEGO	59/68338-00-027
SAN DIEGO UNIFIED	SAN DIEGO	59/68338-00-036
SAN DIEGO UNIFIED	SAN DIEGO	59/68338-00-023
SAN DIEGO UNIFIED	SAN DIEGO	59/68338-00-028
SAN DIEGO UNIFIED	SAN DIEGO	59/68338-00-030
SAN DIEGO UNIFIED	SAN DIEGO	59/68338-00-029
SAN DIEGO UNIFIED	SAN DIEGO	59/68338-00-026
SAN DIEGO UNIFIED	SAN DIEGO	55/68338-00-005
SAN DIEGO UNIFIED	SAN DIEGO	59/68338-00-025
SAN DIEGO UNIFIED	SAN DIEGO	59/68338-08-001
SAN DIEGO UNIFIED	SAN DIEGO	59/68338-00-024
SAN DIEGO UNIFIED	SAN DIEGO	59/68338-00-031
SAN DIEGUITO UNION HIGH	SAN DIEGO	59/68346-00-002
SAN DIEGUITO UNION HIGH	SAN DIEGO	59/68346-00-003
SAN FRANCISCO UNIFIED	SAN FRANCISCO	59/68478-27-001
SAN JUAN UNIFIED	SACRAMENTO	59/67447-00-005
SAN JUAN UNIFIED	SACRAMENTO	59/67447-00-004
SAN LUIS COASTAL UNIFIED	SAN LUIS OBISPO	59/68809-00-011
SAN LUIS COASTAL UNIFIED	SAN LUIS OBISPO	59/68809-00-013
SAN LUIS COASTAL UNIFIED	SAN LUIS OBISPO	59/68809-00-012
SAN LUIS COASTAL UNIFIED	SAN LUIS OBISPO	59/68809-00-010
SAN LUIS COASTAL UNIFIED	SAN LUIS OBISPO	55/68809-00-002
SAN RAFAEL CITY HIGH	MARIN	59/65466-00-002
SANTA ANA UNIFIED	ORANGE	59/66670-00-009
SANTA ANA UNIFIED	ORANGE	59/66670-00-008
SANTA ANA UNIFIED	ORANGE	55/66670-00-006
SANTA ANA UNIFIED	ORANGE	55/66670-00-005
SANTA BARBARA UNIFIED	SANTA BARBARA	55/76786-00-004
SANTA BARBARA UNIFIED	SANTA BARBARA	55/76786-00-005
SANTA CRUZ CITY HIGH	SANTA CRUZ	59/69823-00-003
SANTA MARIA JOINT UNION HIGH	SANTA BARBARA	55/69310-00-007
SANTA MARIA JOINT UNION HIGH	SANTA BARBARA	55/69310-00-006
SANTA MARIA JOINT UNION HIGH	SANTA BARBARA	59/69310-00-005
SANTA MARIA JOINT UNION HIGH	SANTA BARBARA	59/69310-00-006
SANTA MARIA JOINT UNION HIGH	SANTA BARBARA	55/69310-00-005
SANTA MARIA JOINT UNION HIGH	SANTA BARBARA	59/69310-00-008
SANTA MARIA JOINT UNION HIGH	SANTA BARBARA	59/69310-00-007
SANTA PAULA UNIFIED	VENTURA	59/76828-00-002
SANTA ROSA HIGH	SONOMA	55/70920-00-004

School District	County	Application Number
SANTA YNEZ VALLEY UNION HIGH	SANTA BARBARA	55/69328-00-002
SELMA UNIFIED	FRESNO	55/62430-00-001
SELMA UNIFIED	FRESNO	55/62430-00-002
SELMA UNIFIED	FRESNO	55/62430-00-003
SEQUOIA UNION HIGH	SAN MATEO	59/69062-00-002
SHORELINE UNIFIED	MARIN	55/73361-00-001
SIMI VALLEY UNIFIED	VENTURA	55/72603-00-003
SISKIYOU UNION HIGH	SISKIYOU	59/70466-00-003
SONOMA VALLEY UNIFIED	SONOMA	59/70953-00-003
SOUTH MONTEREY COUNTY HIGH	MONTEREY	59/66068-00-003
TAHOE-TRUCKEE UNIFIED	PLACER	55/66944-00-009
TAHOE-TRUCKEE UNIFIED	PLACER	55/66944-00-006
TAHOE-TRUCKEE UNIFIED	PLACER	55/66944-00-007
TAHOE-TRUCKEE UNIFIED	PLACER	55/66944-00-008
TORRANCE UNIFIED	LOS ANGELES	55/65060-00-007
TORRANCE UNIFIED	LOS ANGELES	55/65060-00-008
TUSTIN UNIFIED	ORANGE	55/73643-00-003
TUSTIN UNIFIED	ORANGE	55/73643-00-004
VAL VERDE UNIFIED	RIVERSIDE	59/75242-00-001
VENTURA UNIFIED	VENTURA	59/72652-00-004
VENTURA UNIFIED	VENTURA	59/72652-00-001
VENTURA UNIFIED	VENTURA	59/72652-00-002
VENTURA UNIFIED	VENTURA	59/72652-00-003
VISTA UNIFIED	SAN DIEGO	55/68452-00-006
VISTA UNIFIED	SAN DIEGO	55/68452-00-005
VISTA UNIFIED	SAN DIEGO	55/68452-00-004
WASHINGTON UNIFIED	FRESNO	59/76778-00-002
WATERFORD UNIFIED	STANISLAUS	55/75572-00-002
WEST CONTRA COSTA UNIFIED	CONTRA COSTA	55/61796-01-003
WEST CONTRA COSTA UNIFIED	CONTRA COSTA	55/61796-01-004
WEST CONTRA COSTA UNIFIED	CONTRA COSTA	55/61796-01-005
WEST CONTRA COSTA UNIFIED	CONTRA COSTA	55/61796-02-002
WEST CONTRA COSTA UNIFIED	CONTRA COSTA	55/61796-02-003
WEST CONTRA COSTA UNIFIED	CONTRA COSTA	55/61796-04-003
WEST CONTRA COSTA UNIFIED	CONTRA COSTA	55/61796-04-002
WEST CONTRA COSTA UNIFIED	CONTRA COSTA	55/61796-04-001
WEST COVINA UNIFIED	LOS ANGELES	55/65094-00-006
WEST COVINA UNIFIED	LOS ANGELES	55/65094-00-005
WHEATLAND UNION HIGH	YUBA	55/72769-00-002
WILLIAM S. HART UNION HIGH	LOS ANGELES	55/65136-00-003
WILLIAMS UNIFIED	COLUSA	59/61622-00-002

	School District	County	Application Number
WISEBURN UNIFIED LOS ANGELES 55/76869-00-00	WISEBURN UNIFIED WISEBURN UNIFIED	LOS ANGELES LOS ANGELES	55/76869-00-007 55/76869-00-006 55/76869-00-005 55/76869-00-008

OPSC PROGRAM CODES

SCHOOL FACILITY PROGRAM (SFP)

- 50 NEW CONSTRUCTION
- 51 FACILITY HARDSHIP NEW CONSTRUCTION
- 52 SFP JOINT-USE
- 53 CRITICALLY OVERCROWDED SCHOOLS
- 54 CHARTER SCHOOL FACILITIES PROGRAM
- 55 CAREER TECH NEW CONSTRUCTION
- 56 OVERCROWDING RELIEF GRANT PROGRAM
- 57 MODERNIZATION
- 58 FACILITY HARDSHIP MODERNIZATION
- 59 CAREER TECH MODERNIZATION

OTHER PROGRAMS

- 25 STATE RELOCATABLE CLASSROOM PROGRAM
- 34 AIR CONDITIONING AND/OR INSULATION PROGRAM
- 40 DEFERRED MAINTENANCE PROGRAM
- 61 EMERGENCY REPAIR PROGRAM
- 70 FULL-DAY KINDERGARTEN FACILITIES GRANT PROGRAM NEW CONSTRUCTION
- 71 FULL-DAY KINDERGARTEN FACILITIES GRANT PROGRAM RETROFIT

MINUTES State Allocation Board August 26, 2020

Upon notice duly given, the meeting of the State Allocation Board (SAB) was held at the Department of General Services, Ziggurat Building, located at 707 3rd Street, 6th Floor, Conference Room 6-300, in West Sacramento, California on August 26, 2020 at 4:00 p.m.

Ms. Gayle Miller, the SAB Chair, announced that pursuant to Governor Newsom's Executive Order N-25-20, issued March 12, 2020, this meeting would be conducted by way of teleconference/Zoom meeting. The meeting was physically webcast from Conference Room 6-300 in the Ziggurat Building in West Sacramento for anyone that would have liked to provide public comment in person.

Members of the SAB were present in order to establish a quorum for the meeting as follows:

- Gayle Miller, Chief Deputy Director, Policy, Department of Finance, designated representative for Keely Bosler, Director, Department of Finance
- Daniel Kim, Director, Department of General Services (DGS)
- Juan Mireles, Director, School Facilities and Transportation Services Division, California Department of Education, designated representative for Tony Thurmond, Superintendent of Public Instruction
- Senator Connie Leyva
- Assembly Member Patrick O'Donnell
- Assembly Member Autumn Burke

Members of the SAB absent were as follows:

- Senator Scott Wilk
- Senator Richard Roth
- Assembly Member Jordan Cunningham
- Vacant, Governor's appointee

Representative of the SAB was as follows:

Lisa Silverman, Executive Officer

Representatives of the Department of General Services, Office of Public School Construction, were as follows:

- Lisa Silverman, Executive Officer
- > Barbara Kampmeinert, Deputy Executive Officer

Representative of the Department of General Services, Office of Legal Services, was as follows:

> Tom Patton, Assistant Chief Counsel

With a quorum present, Ms. Miller, Chair, called the meeting to order at 4:02 p.m.

PRIOR MINUTES

A motion was made, and seconded, to approve the June 24, 2020 Meeting Minutes. The Chair called for a roll-call vote and the motion carried per the following votes:

MEMBER	AYE	NAY	ABSTAIN	ABSENT
Senator Wilk				Х
Senator Leyva	Х			
Senator Roth				Х
Assembly Member O'Donnell	Х			
Assembly Member Cunningham				Х
Assembly Member Burke	Х			
Juan Mireles	Х			
VACANT				
Daniel Kim	Х			
Gayle Miller	Х			
Total	6			3

Motion:

Carried X Failed

EXECUTIVE OFFICER'S STATEMENT

The Executive Officer informed the SAB of the following:

Office of Public School Construction (OPSC) "OPSC Online" Application System Now Covers all School Facility Program (SFP) Programs

It was announced that the OPSC Online Application System was released in early July 2020 and the new capabilities include submitting applications for New Construction, Modernization, Facility Hardship, Seismic Mitigation, and the Charter School Facilities Programs. There are new functionalities that allow for side-by-side comparisons for different versions of submitted applications, a Grants Calculator to view potential project funding based on scenarios, and other modifications to name a few. School districts are encouraged to submit their applications electronically through OPSC Online. The result is a completely paperless process!

Director Kim praised OPSC staff for getting the online system up and running so school districts and stakeholders could start utilizing it. He also commended the DGS Enterprise Technology Solutions (ETS) team for working with OPSC in making this huge accomplishment a reality.

May 2020 Priority Funding Apportionments

The General Obligation Bond Sale that took place in March and April 2020 provided cash proceeds for the SAB to approve priority funding apportionments at its May 27, 2020 meeting in the amount of \$811.7 million for 266 projects representing 127 school districts that participated in the 18th priority funding filing round. School districts were required to submit a *Fund Release Authorization* (Form SAB 50-05) by the close of business on Tuesday, August 25, 2020 to OPSC in order to request the release of those funds.

As of August 7, 2020, OPSC received 207 of the required 252 Form SAB 50-05's for a total of \$664.2 million. School districts and charter schools are reminded that the requirements for participation in the priority funding process remain in effect.

EXECUTIVE OFFICER'S STATEMENT (cont.)

Time Extension Requests are Being Accepted

An online extension request form for school districts that are unable to meet OPSC's response deadlines has been made available at <u>https://tinyurl.com/ufrq6wm</u>. OPSC reviews the request and if approved sends the approval to the District Representative. As of August 7, 2020, 258 requests were received and of those requests 249 have been approved, five were denied and four are pending further review. Additionally, 53 of the 249 requests have been closed as staff has received the documentation for which the extensions were requested.

Current Priority Funding Filing Round Will be Closing Soon

The 19th Priority Funding filing period closed on August 28, 2020. Priority funding requests were accepted with electronic signatures via email. These requests are valid from July 1, 2020 through December 31, 2020. All projects that received an Unfunded Approval through the August 26, 2020 SAB meeting were eligible to submit a request. Projects on the OPSC Workload List cannot make this request and, if submitted, will be returned to the district.

The Executive Officer announced that the State Treasurer's Office was committed to a Fall bond sale.

Next SAB Meeting

The SAB and stakeholders were reminded that the next SAB meeting scheduled would be Wednesday, September 23 or 30, 2020 via Zoom Meeting, with the time to be determined.

CONSENT ITEMS

A motion was made, and seconded, to approve the Consent calendar as presented, and to include the approval of the Appeal item for the Los Molinos Unified School District. The Chair called for a roll-call vote and the motion carried per the following votes:

MEMBER	AYE	NAY	ABSTAIN	ABSENT
Senator Wilk				Х
Senator Leyva	Х			
Senator Roth				Х
Assembly Member O'Donnell	Х			
Assembly Member Cunningham				Х
Assembly Member Burke	Х			
Juan Mireles	Х			
VACANT				
Daniel Kim	Х			
Gayle Miller	Х			
Total	6			3

Motion:

Carried <u>X</u> Failed ____

FINANCIAL REPORTS

The SAB accepted the Financial Reports as presented.

ACTION ITEMS

Use of Surplus School Property Proceeds

This Item was withdrawn from the Agenda and will be presented at a future SAB meeting.

REPORTS, DISCUSSION, AND INFORMATION ITEMS

The SAB acknowledged the following reports:

- State Allocation Board Three-Month Projected Workload
- Remaining State Allocation Board Meeting Dates for the 2020 Calendar Year
- School Facility Program Unfunded List as of June 24, 2020
- School Facility Program Workload List of Applications Received Through July 31, 2020
- Full-Day Kindergarten Facilities Grant Program Workload List as of July 31, 2020
- School Facility Program Applications Received Beyond Bond Authority List as of July 31, 2020
- Facility Hardship/Rehabilitation Approvals Without Funding as of June 24, 2020

ADJOURNMENT

There being no further business to come before the SAB, the Chair adjourned the meeting at 4:18 p.m.

Jua Silverma

ATTACHMENT A Approved Consent Items on 08/26/2020

Program	Application Number	District	County
Continued Use	91/62166-00-000	FRESNO UNIFIED	FRESNO
SFP-Career Tech	55/61424-00-006	CHICO UNIFIED	BUTTE
SFP- Career Tech	55/66266-00-005	NAPA VALLEY UNIFIED	NAPA
SFP-Career Tech	55/66266-00-006	NAPA VALLEY UNIFIED	NAPA
SFP-Career Tech	55/76455-00-001	SCOTT VALLEY UNIFIED	SISKIYOU
SFP-Career Tech	55/72769-00-001	WHEATLAND UNION HIGH	YUBA
SFP-Charter	54/64352-00-007	CENTINELA VALLEY UNION HIGH	LOS ANGELES
SFP-Charter	54/64352-00-001	CENTINELA VALLEY UNION HIGH	LOS ANGELES
SFP-Charter	54/61424-00-005	CHICO UNIFIED	BUTTE
SFP-Charter	54/61259-00-006	OAKLAND UNIFIED	ALAMEDA
SFP-Charter	54/67199-00-002	PERRIS ELEMENTARY	RIVERSIDE
SFP-Modernization	58/65631-00-002	ATWATER ELEMENTARY	MERCED
SFP-Modernization	58/70524-00-002	BENICIA UNIFIED	SOLANO
SFP-Modernization	58/71662-00-001	BURNT RANCH ELEMENTARY	TRINITY
SFP-Modernization	57/68098-00-013	ESCONDIDO UNION ELEMENTARY	SAN DIEGO
SFP-Modernization	57/68098-00-014	ESCONDIDO UNION ELEMENTARY	SAN DIEGO
SFP-Modernization	57/68098-00-000	ESCONDIDO UNION ELEMENTARY	SAN DIEGO
SFP-Modernization	57/73809-00-000	FIREBAUGH-LAS DELTAS UNIFIED	FRESNO
SFP-Modernization	58/67355-00-001	GALT JOINT UNION HIGH	SACRAMENTO
SFP-Modernization	58/66035-00-006	GREENFIELD UNION ELEMENTARY	MONTEREY
SFP-Modernization	58/66035-00-003	GREENFIELD UNION ELEMENTARY	MONTEREY
SFP-Modernization	58/66035-00-001	GREENFIELD UNION ELEMENTARY	MONTEREY
SFP-Modernization	58/66035-00-004	GREENFIELD UNION ELEMENTARY	MONTEREY
SFP-Modernization	57/66076-00-001	LAGUNITA ELEMENTARY	MONTEREY
SFP-Modernization	57/65367-00-007	LARKSPUR-CORTE MADERA	MARIN
SFP-Modernization	57/64733-00-633	LOS ANGELES UNIFIED	LOS ANGELES
SFP-Modernization	57/64733-00-613	LOS ANGELES UNIFIED	LOS ANGELES
SFP-Modernization	57/64733-00-617	LOS ANGELES UNIFIED	LOS ANGELES
SFP-Modernization	57/64733-10-003	LOS ANGELES UNIFIED	LOS ANGELES
SFP-Modernization	57/64733-00-615	LOS ANGELES UNIFIED	LOS ANGELES
SFP-Modernization	57/64733-00-614	LOS ANGELES UNIFIED	LOS ANGELES
SFP-Modernization	57/64733-10-000	LOS ANGELES UNIFIED	LOS ANGELES
SFP-Modernization	57/64733-00-000	LOS ANGELES UNIFIED	LOS ANGELES
SFP-Modernization	57/64733-39-000	LOS ANGELES UNIFIED	LOS ANGELES
SFP-Modernization	57/64733-73-000	LOS ANGELES UNIFIED	LOS ANGELES
		LOS ANGELES UNIFIED	LOS ANGELES
SFP-Modernization	57/64733-00-629		
SFP-Modernization	57/64733-00-621		LOS ANGELES
SFP-Modernization	57/64733-39-008		LOS ANGELES
SFP-Modernization	57/64733-20-019		LOS ANGELES
SFP-Modernization	57/64733-00-634		LOS ANGELES
SFP-Modernization	57/64733-00-612		LOS ANGELES
SFP-Modernization	57/64733-00-618		LOS ANGELES
SFP-Modernization	57/64733-00-619		LOS ANGELES
SFP-Modernization	57/64733-73-005		LOS ANGELES
SFP-Modernization	57/64733-00-616		LOS ANGELES
SFP-Modernization	57/64733-00-630		LOS ANGELES
SFP-Modernization	57/61499-00-001		BUTTE
SFP-Modernization	57/70425-00-000	MT. SHASTA UNION	SISKIYOU
SFP-Modernization	57/66597-00-042	NEWPORT-MESA UNIFIED	ORANGE
SFP-Modernization	57/73825-00-010	NORTH MONTEREY COUNTY UNIFIED	MONTEREY
SFP-Modernization	57/73825-00-000	NORTH MONTEREY COUNTY UNIFIED	MONTEREY
SFP-Modernization	57/71217-00-014	PATTERSON JOINT UNIFIED	STANISLAUS
SFP-Modernization	57/71217-00-011	PATTERSON JOINT UNIFIED	STANISLAUS

ATTACHMENT A Approved Consent Items on 08/26/2020

Program	Application Number	District	County
SFP-Modernization	57/70896-00-012	RINCON VALLEY UNION ELEMENTARY	SONOMA
SFP-Modernization	57/70896-00-000	RINCON VALLEY UNION ELEMENTARY	SONOMA
SFP-Modernization	57/69062-00-037	SEQUOIA UNION HIGH	SAN MATEO
SFP-Modernization	57/68411-00-043	SWEETWATER UNION HIGH	SAN DIEGO
SFP-Modernization	57/68411-00-046	SWEETWATER UNION HIGH	SAN DIEGO
SFP-Modernization	57/68411-00-047	SWEETWATER UNION HIGH	SAN DIEGO
SFP-Modernization	57/68411-00-045	SWEETWATER UNION HIGH	SAN DIEGO
SFP-Modernization	57/68411-00-000	SWEETWATER UNION HIGH	SAN DIEGO
SFP-Modernization	57/76505-00-052	TWIN RIVERS UNIFIED	SACRAMENTO
SFP-Modernization	57/76505-00-048	TWIN RIVERS UNIFIED	SACRAMENTO
SFP-Modernization	57/76505-00-050	TWIN RIVERS UNIFIED	SACRAMENTO
SFP-Modernization	57/76505-00-054	TWIN RIVERS UNIFIED	SACRAMENTO
SFP-Modernization	57/76505-00-000	TWIN RIVERS UNIFIED	SACRAMENTO
SFP-Modernization	57/67918-00-006	VICTOR ELEMENTARY	SAN BERNARDINO
SFP-Modernization	57/67918-00-000	VICTOR ELEMENTARY	SAN BERNARDINO
SFP-Modernization	57/72256-00-000	VISALIA UNIFIED	TULARE
SFP-Modernization	57/65862-00-002	WEAVER UNION ELEMENTARY	MERCED
SFP-Modernization	57/70516-00-003	YREKA UNION HIGH	SISKIYOU
SFP-New Construction	50/67280-00-000	ARCOHE UNION ELEMENTARY	SACRAMENTO
SFP-New Construction	50/63875-00-000	ARMONA UNION ELEMENTARY	KINGS
SFP-New Construction	50/71357-00-002	BRITTAN ELEMENTARY	SUTTER
SFP-New Construction	50/62554-00-001	CAPAY JOINT UNION ELEMENTARY	GLENN
SFP-New Construction	50/62554-00-000	CAPAY JOINT UNION ELEMENTARY	GLENN
SFP-New Construction	50/65193-00-000	CHOWCHILLA ELEMENTARY	MADERA
SFP-New Construction	50/67033-05-001	CORONA-NORCO UNIFIED	RIVERSIDE
SFP-New Construction	50/67033-05-000	CORONA-NORCO UNIFIED	RIVERSIDE
SFP-New Construction	50/68049-00-001	DEHESA	SAN DIEGO
SFP-New Construction	50/68049-00-000	DEHESA	SAN DIEGO
SFP-New Construction	50/64477-00-010	EASTSIDE UNION	LOS ANGELES
SFP-New Construction	50/65680-00-000	EL NIDO ELEMENTARY	MERCED
SFP-New Construction	50/75168-00-000	EL TEJON UNIFIED	KERN
SFP-New Construction	50/68098-00-008	ESCONDIDO UNION ELEMENTARY	SAN DIEGO
SFP-New Construction	50/68098-00-000	ESCONDIDO UNION ELEMENTARY	SAN DIEGO
SFP-New Construction	50/68098-00-007	ESCONDIDO UNION ELEMENTARY	SAN DIEGO
SFP-New Construction	50/75325-00-006	FARMERSVILLE UNIFIED	TULARE
SFP-New Construction	50/75325-00-007	FARMERSVILLE UNIFIED	TULARE
SFP-New Construction	50/75325-00-007	FARMERSVILLE UNIFIED	TULARE
SFP-New Construction	50/71381-00-000	FRANKLIN ELEMENTARY	SUTTER
SFP-New Construction	51/66514-00-001	FULLERTON JOINT UNION HIGH	ORANGE
SFP-New Construction	50/75507-00-000	GRIDLEY UNIFIED	BUTTE
SFP-New Construction	50/63131-00-007	HEBER ELEMENTARY	IMPERIAL
SFP-New Construction		HERMOSA BEACH CITY ELEMENTARY	
	50/64600-00-000		LOS ANGELES
SFP-New Construction SFP-New Construction	50/62893-00-000 51/61697-00-001		HUMBOLDT
			CONTRA COSTA
SFP-New Construction	50/71969-00-000	KINGS RIVER UNION ELEMENTARY	TULARE
SFP-New Construction	50/63958-00-000		KINGS
SFP-New Construction	50/66076-00-002		MONTEREY
SFP-New Construction	50/71993-00-005		TULARE
SFP-New Construction	50/61499-00-002		BUTTE
SFP-New Construction	50/65771-00-022	MERCED CITY ELEMENTARY	MERCED
SFP-New Construction	50/65771-00-000	MERCED CITY ELEMENTARY	MERCED
SFP-New Construction	50/65318-00-000	MILLER CREEK ELEMENTARY	MARIN
SFP-New Construction	50/68213-00-000	MOUNTAIN EMPIRE UNIFIED	SAN DIEGO

ATTACHMENT A Approved Consent Items on 08/26/2020

Program	Application Number	District	County
SFP-New Construction	50/66894-01-001	PLACER UNION HIGH	PLACER
SFP-New Construction	50/66894-01-000	PLACER UNION HIGH	PLACER
SFP-New Construction	50/66894-02-000	PLACER UNION HIGH	PLACER
SFP-New Construction	50/75523-00-007	PORTERVILLE UNIFIED	TULARE
SFP-New Construction	50/75523-00-008	PORTERVILLE UNIFIED	TULARE
SFP-New Construction	50/71654-00-000	RICHFIELD ELEMENTARY	TEHAMA
SFP-New Construction	50/67538-00-000	SAN BENITO HIGH	SAN BENITO
SFP-New Construction	50/62414-00-020	SANGER UNIFIED	FRESNO
SFP-New Construction	50/64998-00-019	SAUGUS UNION ELEMENTARY	LOS ANGELES
SFP-New Construction	50/64998-00-000	SAUGUS UNION ELEMENTARY	LOS ANGELES
SFP-New Construction	51/63024-00-001	SCOTIA UNION ELEMENTARY	HUMBOLDT
SFP-New Construction	50/10488-00-029	SOLANO COUNTY OFFICE OF EDUCATION	SOLANO
SFP-New Construction	50/72371-00-000	SONORA ELEMENTARY	TUOLUMNE
SFP-New Construction	50/63040-00-000	SOUTHERN HUMBOLDT JOINT UNIFIED	HUMBOLDT
SFP-New Construction	50/72199-00-000	TERRA BELLA UNION ELEMENTARY	TULARE
SFP-New Construction	50/72223-00-000	TRAVER JOINT ELEMENTARY	TULARE
SFP-New Construction	50/70995-00-000	WAUGH ELEMENTARY	SONOMA
SFP-New Construction	50/65862-00-002	WEAVER UNION ELEMENTARY	MERCED
SFP-New Construction	50/66951-00-009	WESTERN PLACER UNIFIED	PLACER
SFP-New Construction	50/72702-00-000	WINTERS JOINT UNIFIED	YOLO
SFP-New Construction	50/71035-00-000	WRIGHT ELEMENTARY	SONOMA
SFP-ORG	56/64733-00-004	LOS ANGELES UNIFIED	LOS ANGELES
Unused Sites	92/63503-00-000	GREENFIELD UNION	KERN
Unused Sites	92/71035-00-000	WRIGHT ELEMENTARY	SONOMA

EXECUTIVE OFFICER STATEMENT State Allocation Board Meeting, September 30, 2020

EXTENDING EMERGENCY POWERS OF THE EXECUTIVE OFFICER DURING STATES OF EMERGENCY

As part of the Action item section at today's meeting, we are requesting the State Allocation Board (Board) to extend the Executive Officer Emergency Powers to cover all States of Emergency declared by the Governor and remove the sunset date for the existing Emergency Powers regulation. The current regulations were approved at the March 25, 2020 Emergency Meeting and gave the Executive Officer Emergency Powers to temporarily extend any deadline set by the Board and/or the Office of Public School Construction (OPSC) to school districts.

AMENDED FACILITY HARDSHIP PROGRAM (FHP) REGULATIONS AND SEISMIC MITIGATION PROGRAM (SMP) ARE NOW IN EFFECT

At the May 27, 2020 meeting, the Board approved proposed regulatory amendments that revised the regulations for the FHP and SMP to provide new program changes, improve clarity, increase consistency, and improve user readability of the School Facility Program (SFP) regulations governing the programs. These regulatory amendments are now in effect as of August 31, 2020.

TIME EXTENSION REQUESTS ARE BEING ACCEPTED

OPSC continues to provide extensions for school districts that are unable to meet OPSC's response deadlines. As of September 10, 2020, we have received 305 requests. Of those requests, 291 have been approved, 10 were denied and 4 are pending further review. In addition, 57 of the 291 have been closed as staff has received the documents for which the extensions were requested.

The Online Extension Request Form Link can be found at: https://tinyurl.com/ufrq6wm

19th PRIORITY FUNDING FILING ROUND APPORTIONMENTS

The Priority Funding Filing Round closed on August 28, 2020. Valid requests made during this window are eligible for apportionments from July 1, 2020 through December 31, 2020. OPSC received requests in the amount of \$964.1 million for all 285 unique projects and 12 out of 21 eligible Charter School Facilities Program projects.

Staff will be receiving proceeds from the Fall General Obligation Bond sale and will prepare Priority Funding Apportionments for presentation to the Board at the October 28, 2020 meeting.

CAREER TECHNICAL EDUCATION FACILITY PROGRAM (CTEFP) SIXTH FILING ROUND

The Action Item section of this agenda includes unfunded approvals for the sixth funding cycle of the CTEFP. \$287.8 million is available in this last round of CTEFP funding from Propositions 1D and 51. This item requests the Board to approve projects using these funds for placement on the Unfunded List (Lack of AB 55 Loans).

Applicants with CTEFP projects that received an unfunded approval at this meeting will be able to participate in the next Priority Funding Filing Round which will open on November 11, 2020 and will close on December 10, 2020.

NEXT STATE ALLOCATION BOARD MEETING

The next meeting is scheduled for Wednesday, October 28, 2020 at 4:00 p.m. via Zoom.

State of California State Allocation Board School Facility Program

This Resolution of the State Allocation Board (hereafter referred to as the "Board") is applicable to the appropriate sections of the Education Code and is described and filed in the office of the Executive Officer and will be made available to all interested parties as the Resolution pertains to the documents attached hereto. Said documents were acted upon by the Board at its meeting on September 30, 2020.

WHEREAS, the Board has previously approved or determined to be approvable a number of projects for construction or modernization eligibility of facilities for school districts and is making apportionments and/or unfunded approvals for the grant amounts for projects that meet the Board's criteria for the apportionment of grants pursuant to Education Code Sections 17072.10, 17078.52, 17078.70, 17079 or 17074.10 or Board Regulations 1859.81.1 or 1859.83;

WHEREAS, Treasury Regulations Section 1.150-2 require the State (on whose behalf the Board is acting) to declare its reasonable intent to provide grant funding to school districts, in accordance with Board policy and law, for costs of the projects with proceeds of State bonds;

NOW THEREFORE, BE IT RESOLVED:

- 1. This Resolution is adopted by the Board for the purposes of establishing compliance with Treasury Regulations Section 1.150-2, and this Resolution does not bind the Board to make any additional apportionment, or bind the State to incur any indebtedness.
- 2. The Board anticipates that some or all of the school districts listed on the list of "Projects" referred to in this Resolution will pay certain capital expenditures in connection with some or all of the project costs prior to the issuance of bonds by the State to pay for the grants for the projects. The reimbursement of such costs is consistent with the State's budgetary and financial circumstances, and in accordance with Board policy, as no other funds or accounts of the State have been budgeted or are available to pay the costs of the projects on either a shortterm or a long-term basis.
- 3. The Board, acting on behalf of the State, hereby declares that it is the State's official intent to use proceeds of general obligation bonds that may become available for such purpose, consistent with the requirements of law that are in effect at the time the funds are available, to provide grants in accordance with applicable laws and regulations.
- 4. This Resolution shall be continuously available for inspection by the general public during normal business hours at the offices of the Board at 707 3rd Street, West Sacramento, California, commencing within one week after the date of enactment of this Resolution.
- 5. Any eligibility determination does not constitute a commitment of future funding by the Board.

I, the undersigned, duly authorized as the Executive Officer of the State Allocation Board, do hereby certify the foregoing to be true and correct, and that this Resolution was adopted at a meeting of said Board on September 30, 2020 at Sacramento, California.

Jean Silverma

Lisa Silverman Executive Officer State Allocation Board

SCHOOL FACILITY PROGRAM

PURPOSE OF REPORT

To present the Districts' requests for School Facility Program (SFP) eligibility approval.

DESCRIPTION

The school districts shown in the following sections have complied with State Allocation Board (Board) regulations regarding new construction or modernization eligibility determinations for the projects listed.

RECOMMENDATIONS

- 1. Approve the eligibility determinations for the districts/projects shown on the Attachment.
- 2. Provide that this approval of eligibility determination for the districts/projects listed does not constitute a commitment for future funding by the Board.
- 3. For purposes of any application for funding, provide that the district must comply with all requirements of law and regulations pertaining to the SFP.

ELIGIBILITY APPROVALS NEW CONSTRUCTION

District	Attendance	<u>County</u>	Application	Justification	Site Baseline				
	Area		Number	<u>Document</u>	<u>Eligibility</u>	<u>Eligibility</u>	<u>Eligibility</u>	<u>Eligibility</u>	<u>Eligibility</u>
			<u>50/</u>	<u>Date</u>	<u>K-6</u>	<u>7-8</u>	<u>9-12</u>	Non Severe	Severe
Redondo Beach Unified	Districtwide	Los Angeles	75341-00-000	8/19/2020	-1412	-562	512	47	42
Round Valley Unified	Districtwide	Mendocino	65607-00-000	7/8/2020	17	75	-211	-31	0

SCHOOL FACILITY PROGRAM

PURPOSE OF REPORT

To adjust the baseline eligibility for new construction and modernization projects under the Leroy F. Greene School Facilities Act of 1998.

DESCRIPTION

The districts listed on Attachment A have received eligibility approval for new construction. There has been a change in their baseline in accordance with the California Code of Regulations relating to the Leroy F. Greene School Facilities Act of 1998, Section 1859.51.

The districts listed on Attachment B have received eligibility approval for modernization. There has been a change in their baseline in accordance with the California Code of Regulations relating to the Leroy F. Greene School Facilities Act of 1998, Section 1859.61.

RECOMMENDATIONS

- 1. Approve an adjustment to the new construction eligibility baseline determination as shown on Attachment A.
- 2. Approve an adjustment to the modernization eligibility baseline determination as shown on Attachment B.
- 3. Provide that this approval of adjusted eligibility determination does not constitute a commitment for future funding by the State Allocation Board.

KEY TO ADJUSTMENTS

NEW CONSTRUCTION ONLY

- (a) Reduced by the number of pupils provided grants in a new construction School Facility Program (SFP) project and by the number of pupils that received a Preliminary Apportionment pursuant to Section 1859.140 or a Preliminary Charter School Apportionment pursuant to Regulation Section 1859.162.2.
- (b) Reduced by the number of pupils housed, based on the loading standards pursuant to Ed. Code Section 17071.25(a)(2)(A), in a new construction LPP project funded under the provisions of the LPP pursuant to Regulation Section 1859.12 or 1859.13.
- (c) Reduced by the number of pupils housed in additional classrooms constructed or purchased based on the loading standards, pursuant to Ed. Code Section 17071.25(a)(2)(A), in a modernization SFP project.
- (d) Adjusted as a result of audit findings made pursuant to Regulation Sections 1859.90 and 1859.105.
- (e) Increased/decreased by changes in projected enrollment in subsequent enrollment reporting years, except as provided in (j) below.
- (f) Adjusted as a result of errors or omissions by the district or by the Office of Public School Construction (OPSC).
- (g) Adjusted as result of amendments to the SFP Regulations that affect the eligibility.
- (h) Increased by the number of pupils eligible for grants pursuant to Regulation Section 1859.82(a).
- (i) Reduced by the number of pupils housed in classrooms provided after the baseline eligibility was determined by the State Allocation Board, with 12 exceptions at Regulation Section 1859.51(i).
- (j) For Small School Districts, following a 3-year period after the district's eligibility was approved by the Board, decreased by any reduction in projected enrollment, and by any increase in pupils in the latest CDE operational grant report per Ed. Code Sec. 42268.
- (k) Adjusted for any changes in classroom inventory as a result of a reorganization election.
- (I) For classroom loading standards adopted by the Board for non-severely and severely disabled individuals with exceptional needs.
- (m) As directed by the SAB due to finding a Material Inaccuracy pursuant to Section 1859.104.1.
- (n) Increased by the number of pupils that received a Preliminary Apportionment that was rescinded pursuant to Section 1859.148 or a Preliminary Charter School Apportionment that was rescinded pursuant to Section 1859.166.
- (o) Adjusted for operational grant changes as determined/provided by the California Department of Education.
- (p) For High School Attendance Area (HSAA) districts with Preliminary Apportionments within the 2002 or 2004 Critically Overcrowded School Facilities Account, adjusted in accordance with Regulation Section 1859.51(p)(1), (2), or (3).
- (q) Adjusted by the difference between the Alternative Enrollment Projection for the current enrollment reporting year and the projected enrollment determined pursuant to Section 1859.42 for the current enrollment reporting year, or by the eligibility remaining from this calculation that can no longer be utilized if the funds made available pursuant to EC Section 17071.75(a)(1)(A) have been exhausted.
- (r) Adjusted per Ed. Code Sec. 17071.75(b)(2) by the number of pupils housed, based on the loading standards per Ed. Code Sec. 17071.25(a)(2)(A), in any classroom(s) where title was relinquished to the School District receiving the transferred classrooms.

KEY TO ADJUSTMENTS

MODERNIZATION ONLY

- (a) Reduced by the number of pupils provided grants in a modernization SFP project or CSFP Rehabilitation project at the specific site.
- (b) Reduced by the number of pupils housed, based on the loading standard pursuant to EC Section 17071.25(a)(2), in a modernization LPP project funded under the LPP pursuant to Regulation Section 1859.14 and 1859.15.
- (c) Increased by changes in projected enrollment in subsequent enrollment reporting years.
- (d) (1) Increased for additional facilities not previously modernized with State funds, that become 25 years old, if permanent, or 20 years old, if portable or, (2) as a result of audit findings made pursuant to Regulation Sections 1859.90 and 1859.105.
- (e) Adjusted as a result of errors or omissions by the district or by the OPSC.
- (f) Adjusted as result of amendments to the Subgroup 5.5 Regulations that affect the eligibility.
- (g) For classroom loading standards adopted by the Board for non-severely and severely disabled individuals with exceptional needs.
- (h) As directed by the SAB due to finding a Material Inaccuracy pursuant to Regulation Section 1859.104.1.
- (i) Increased for facilities previously modernized with State funds, which qualify for an additional modernization apportionment pursuant to Regulation Section 1859.78.8.
- (j) Adjusted as a result of the Reconfiguration of an existing high school under the Small High School Program.
- (k) Decreased for facilities that were deemed eligible for modernization pursuant to Regulation Sections 1859.60 and 1859.61(d) and subsequently replaced, or will be replaced under a signed contract for construction or acquisition of facilities, in a project funded by the district without participation from the State.
- (I) Adjusted as a result of replaced eligible portables funded with the Overcrowding Relief Grant, per Ed. Code Section 17079 et seq.
- (m) Adjusted as a result of classrooms demolished and replaced pursuant to Regulation Section 1859.82.

District: <u>Folsom-Cordova Unified</u> Attendance Area: <u>Folsom</u> County: <u>Sacramento</u> Application Number: 50/67330-21-000

	Type of Adj.	K-6	7-8	9-12	Non-Severe	Severe
Current Baseline Eligibility		3,537	694	2,945	84	431
Adjustment Per This Item	е	309	-161	92	-180	-194
Net Baseline Eligibility	_	3,846	533	3,037	-96	237

District: <u>Hope Elementary</u> Attendance Area: <u>Districtwide</u> County: <u>Tulare</u> Application Number: 50/71944-00-000

	Type of Adj.	K-6	7-8	9-12	Non-Severe	Severe
Current Baseline Eligibility		121	32	0	0	0
Adjustment Per This Item	е	194	32	0	0	0
Net Baseline Eligibility		315	64	0	0	0
••••						

District: <u>Kerman Unified</u> Attendance Area: <u>Districtwide</u> County: <u>Fresno</u> Application Number: <u>50/73999-00-000</u>

	Type of Adj.	K-6	7-8	9-12	Non-Severe	Severe
Current Baseline Eligibility		1,045	32	142	33	30
Adjustment Per This Item	е	-468	-61	145	-4	-9
Net Baseline Eligibility		577	-29	287	29	21

District: Kern County Office of Education

Attendance Area: <u>Community School</u> County: Kern

Application Number: <u>50/10157-99-000</u>

	Type of Adj.	K-6	7-8	9-12	Non-Severe	Severe
Current Baseline Eligibility		47	265	1,854	0	0
Adjustment Per This Item	е	-95	-316	-1,547	0	0
Net Baseline Eligibility		-48	-51	307	0	0

District: <u>Kern County Office of Education</u> Attendance Area: <u>Special Ed.</u> County: <u>Kern</u> Application Number: <u>50/10157-98-000</u>

	Type of Adj.	K-6	7-8	9-12	Non-Severe	Severe
Current Baseline Eligibility		0	0	0	106	1,738
Adjustment Per This Item	е	0	0	0	-220	-1,558
Net Baseline Eligibility		0	0	0	-114	180

District: <u>Knights Ferry Elementary</u> Attendance Area: <u>Districtwide</u> County: <u>Stanislaus</u> Application Number: <u>50/71142-00-000</u>

	Type of Adj.	K-6	7-8	9-12	Non-Severe	Severe
Current Baseline Eligibility		32	-33	0	0	0
Adjustment Per This Item	е	206	54	0	0	0
Net Baseline Eligibility		238	21	0	0	0

District: <u>Mountain Empire Unified</u> Attendance Area: <u>Districtwide</u> County: <u>San Diego</u> Application Number: <u>50/68213-00-000</u>

	Type of Adj.	K-6	7-8	9-12	Non-Severe	Severe
Current Baseline Eligibility		0	-200	-25	-23	-59
Adjustment Per This Item	f	-51	-56	38	10	64
Net Baseline Eligibility		-51	-256	13	-13	5

District: <u>Redondo Beach Unified</u> Attendance Area: <u>Districtwide</u> County: <u>Los Angeles</u> Application Number: <u>50/75341-00-000</u>

	Type of Adj.	K-6	7-8	9-12	Non-Severe	Severe
Current Baseline Eligibility		-1,412	-562	512	47	42
Adjustment Per This Item	е	-165	-22	37	-25	-55
Net Baseline Eligibility		-1,577	-584	549	22	-13

District: <u>San Marcos Unified</u> Attendance Area: <u>Districtwide</u> County: <u>San Diego</u> Application Number: <u>50/73791-00-000</u>

	Type of Adj.	K-6	7-8	9-12	Non-Severe	Severe
Current Baseline Eligibility		3,285	341	620	101	495
Adjustment Per This Item	е	-653	-188	90	-374	-340
Net Baseline Eligibility		2,632	153	710	-273	155

District: <u>Southern Humboldt Joint Unified</u> Attendance Area: <u>Districtwide</u> County: <u>Humboldt</u> Application Number: <u>50/63040-00-000</u>

	Type of Adj.	K-6	7-8	9-12	Non-Severe	Severe
Current Baseline Eligibility		17	75	-184	-31	0
Adjustment Per This Item	f	-550	-218	-264	-7	0
Net Baseline Eligibility		-533	-143	-448	-38	0

District: <u>Sunnyside Union</u> Attendance Area: <u>Districtwide</u> County: <u>Tulare</u> Application Number: <u>50/72181-00-000</u>

	Type of Adj.	K-6	7-8	9-12	Non-Severe	Severe
Current Baseline Eligibility		88	-205	0	0	0
Adjustment Per This Item	е	365	83	0	0	0
Net Baseline Eligibility		453	-122	0	0	0

District: <u>Wheatland Union High</u> Attendance Area: <u>Districtwide</u> County: <u>Yuba</u> Application Number: <u>50/72769-00-000</u>

	Type of Adj.	K-6	7-8	9-12	Non-Severe	Severe
Current Baseline Eligibility		0	0	-299	6	-9
Adjustment Per This Item	е	0	0	1,630	-15	0
Net Baseline Eligibility		0	0	1,331	-9	-9

District: <u>Willows Unified</u> Attendance Area: <u>Districtwide</u> County: <u>Glenn</u> Application Number: <u>50/62661-00-000</u>

	Type of Adj.	K-6	7-8	9-12	Non-Severe	Severe
Current Baseline Eligibility		108	-118	-375	-8	2
Adjustment Per This Item	е	75	15	26	-7	9
Net Baseline Eligibility		183	-103	-349	-15	11

District: <u>Burbank Unified</u> School Name: <u>Stevenson Elementary</u> County: <u>Los Angeles</u> Application Number: 57/64337-00-000

	Type of Adj.	K-6	7-8	9-12	Non-Severe	Severe
Current Baseline Eligibility		10	0	0	0	1
Adjustment Per This Item	С	57	0	0	35	-1
Net Baseline Eligibility		67	0	0	35	0

District: <u>Cutler-Orosi Joint Unified</u> School Name: <u>Orosi High</u> County: <u>Tulare</u> Application Number: <u>57/71860-00-000</u>

	Type of Adj.	K-6	7-8	9-12	Non-Severe	Severe
Current Baseline Eligibility		0	0	0	0	0
Adjustment Per This Item	С	0	0	203	0	0
Adjustment Per This Item	d1	0	0	364	0	0
Net Baseline Eligibility		0	0	567	0	0

District: <u>Norwalk-La Mirada Unified</u> School Name: <u>Benton (Reginald M.) Middle</u> County: <u>Los Angeles</u> Application Number: 57/64840-00-000

	Type of Adj.	K-6	7-8	9-12	Non-Severe	Severe
Current Baseline Eligibility		0	573	0	24	5
Adjustment Per This Item	d1	0	108	0	0	0
Adjustment Per This Item	е	0	-573	0	-24	-5
Net Baseline Eligibility		0	108	0	0	0

District: <u>Norwalk-La Mirada Unified</u> School Name: <u>Corvallis Middle</u> County: <u>Los Angeles</u> Application Number: <u>57/64840-00-000</u>

	Type of Adj.	K-6	7-8	9-12	Non-Severe	Severe
Current Baseline Eligibility		0	270	0	13	0
Adjustment Per This Item	d1	0	40	0	-3	3
Net Baseline Eligibility		0	310	0	10	3

District: <u>Southern Humboldt Joint Unified</u> School Name: <u>Redway Elementary</u> County: <u>Humboldt</u> Application Number: <u>57/63040-00-000</u>

	Type of Adj.	K-6	7-8	9-12	Non-Severe	Severe
Current Baseline Eligibility		205	63	0	9	0
Adjustment Per This Item	d1	143	44	0	6	0
Adjustment Per This Item	е	-143	-44	0	-6	0
Net Baseline Eligibility		205	63	0	9	0

District: <u>Twin Rivers Unified</u> School Name: <u>Foothill High</u> County: <u>Sacramento</u> Application Number: <u>57/76505-00-000</u>

	Type of Adj.	K-6	7-8	9-12	Non-Severe	Severe
Current Baseline Eligibility		0	0	36	-36	0
Adjustment Per This Item	d1	0	0	27	0	0
Adjustment Per This Item	d1	0	0	41	0	0
Adjustment Per This Item	f	0	0	45	0	0
Adjustment Per This Item	g	0	0	-81	36	0
Adjustment Per This Item	-	0	0	68	0	0
Net Baseline Eligibility		0	0	36	-36	0

District: <u>Washington Unified</u> School Name: <u>West Fresno Elementary</u> County: <u>Fresno</u> Application Number: <u>57/76778-00-000</u>

	Type of Adj.	K-6	7-8	9-12	Non-Severe	Severe
Current Baseline Eligibility		117	0	0	1	0
Adjustment Per This Item	е	0	0	0	-1	0
Adjustment Per This Item	е	0	0	0	1	0
Net Baseline Eligibility		117	0	0	1	0

SCHOOL FACILITY PROGRAM UNFUNDED APPROVALS

(Lack of AB 55 Loans)

PURPOSE OF REPORT

To present to the State Allocation Board (Board) a list of School Facility Program (SFP) applications for unfunded approval.

DESCRIPTION

At the January 2020 Board meeting, the Board elected to provide an increase adjustment of 2.08 percent to SFP projects for calendar year 2020. The projects listed on the Attachment reflect the Board's action of the adoption of the 2.08 percent increase based on the RS Means Construction Cost Index. In addition, the project applications represent SFP New Construction, Modernization, Charter School and Overcrowding Relief Grant projects in date order of a complete application being received by the Office of Public School Construction (OPSC).

<u>AUTHORITY</u>

SFP Regulation Section 1859.2 defines an Unfunded List (Lack of AB 55 Loans) as an information list of unfunded projects that was created due to the State's inability to provide interim financing from the Pooled Money Investment Account (AB 55 loans) to fund school construction projects as declared in the Department of Finance Budget Letter #33 issued on December 18, 2008.

SFP Regulation Section 1859.95 states:

"When the Board has no funds to apportion ..., the Board will also accept and process applications for apportionment for purposes of developing an Unfunded List based on the date the application is ready for Apportionment, with the exception of New Construction funding applications that utilize eligibility generated by the Alternative Enrollment Projection.

An application for funding included on an Unfunded List is eligible for reimbursement subject to adjustments in the New Construction Grants amount pursuant to Section 1859.77."

BACKGROUND

At the March 11, 2009 SAB meeting, the Board requested that Staff continue to process applications to the Board for unfunded approval, up to the bonding authority. The Attachment reflects applications being presented for unfunded approval, including SFP modernization and new construction projects in date order of a complete application being received by the OPSC. The list also includes health and safety facility hardship applications for funding that have been processed and are ready for approval regardless of received date. The unfunded approval of the applications as reflected on the Attachment does not constitute a guarantee of future funding.

RECOMMENDATIONS

- 1. Approve the SFP applications as presented on the Attachment.
- 2. Provide that these unfunded approvals do not constitute a guarantee of future funding.

ATTACHMENT UNFUNDED APPROVALS (Lack of AB 55 Loans) State Allocation Board Meeting, September 30, 2020

County	District	School Site	Application Number	Received Date	Grant Amount
SACRAMENTO	TWIN RIVERS UNIFIED	FOOTHILL HIGH	57/76505-00-045	6/21/2017	\$566,251.00
SACRAMENTO	SAN JUAN UNIFIED	CMP SAN JUAN AT AMERICAN RIVER	54/67447-00-006	6/25/2017	\$5,567,404.10
MONTEREY	GREENFIELD UNION ELEMENTARY	MARY CHAPA	50/66035-00-003	10/3/2017	\$857,128.00
LOS ANGELES	NORWALK-LA MIRADA UNIFIED	GLENN (JOHN H.) HIGH	57/64840-00-027	10/4/2017	\$1,704,749.00
TEHAMA	ANTELOPE ELEMENTARY	ANTELOPE ELEMENTARY	50/71472-00-004	10/6/2017	\$103,920.00
LOS ANGELES	NORWALK-LA MIRADA UNIFIED	CORVALLIS MIDDLE	57/64840-00-028	10/6/2017	\$1,779,709.00
LOS ANGELES	NORWALK-LA MIRADA UNIFIED	BENTON (REGINALD M.) MIDDLE	57/64840-00-029	10/6/2017	\$596,943.00
SACRAMENTO	FOLSOM-CORDOVA UNIFIED	SUTTER MIDDLE	50/67330-21-010	10/16/2017	\$6,904,041.00
SACRAMENTO	FOLSOM-CORDOVA UNIFIED	OAK CHAN ELEMENTARY	50/67330-21-011	10/16/2017	\$8,247,647.00
TULARE	CUTLER-OROSI JOINT UNIFIED	OROSI HIGH	57/71860-00-009	10/16/2017	\$854,742.00
LOS ANGELES	BURBANK UNIFIED	STEVENSON ELEMENTARY	57/64337-00-020	10/17/2017	\$727,622.00
LOS ANGELES	NEWHALL ELEMENTARY	PEACHLAND AVENUE ELEMENTARY	57/64832-00-005	10/19/2017	\$1,411,480.00
SHASTA	COLUMBIA ELEMENTARY	COLUMBIA ELEMENTARY	57/69948-00-002	10/20/2017	\$2,564,811.00

Program	Amount (in Dollars)
New Construction	\$16,112,736.00
Modernization	\$10,206,307.00
Charter School Facilities Program	\$5,567,404.10
Total	\$31,886,447.10

Modernization – Adjusted Grant Approval

SCHOOL DISTRICT DATA

Application No:	57/76505-00-045	County:	Sacramento
School District:	Twin Rivers Unified	School Name:	Foothill High

PROJECT DATA						
Type of Project:	High School	Application Filing Basis:	Site Specific			
Pupils Assigned (Under 50 Yrs) K-6:		Pupils Assigned (Over 50 Yrs) K-6:				
7-8:		7-8:				
9-12:	50	9-12:	18			
Non-Severe:		Non-Severe:				
Severe:		Severe:				
Financial Hardship Requested:	No	Recommended Acres:	46.5			
Alternative Education School:	No	Existing Acres:	45.13			

ADJUSTED GRANT D	ATA	PROJECT FINA	NCING
Modernization Grant – Under 50 Yrs	\$328,250.00	State Share	
Modernization Grant - Over 50 Yrs	164,142.00	This Project	\$566,251.00
Small Size Project	59,087.00		
Accessibility/Fire Code Req.	14,772.00	District Share	
Total State Share (60%)	566,251.00	Cash Contribution	377,501.00
District Share (40%)	377,501.00	Financial Hardship	
Total Project Cost	\$943,752.00	Total Project Cost	\$943,752.00

HISTORY OF PROJECT COST AND APPORTIONMENT

-	Fund Code	Proposition	Previously Authorized	Authorized This Action	Unfunded Approval This Action
<u>State Share</u>					
Modernization/Additional Grant	951-570	51		\$566,251.00	\$566,251.00
District Share					
Cash Contribution				377,501.00	
Total		_		\$943,752.00	\$566,251.00

Funding Source(s): Proposition 51 Bonds/2016-Nov.

Pursuant to the Board's action on March 11, 2009, this application has been approved and placed on the Unfunded List (Lack of AB 55 Loans). This approval does not constitute a guarantee or commitment of future State funding.

The District shall ensure that it is in compliance with all applicable laws, regulations and certifications it made on the program forms.

Based on the Board's action on June 5, 2017, this project is subject to the Grant Agreement submittal pursuant to School Facility Program Regulation Section 1859.90.4.

The District is responsible for ensuring that the project is compliant with Prevailing Wage Monitoring and/or Labor Compliance Program requirements at the time construction contracts are executed and/or construction commenced.

SCHOOL DISTRICT DATA

Application No:54/67447-00-006School District:San Juan Unified		County: Charter School: School Name:	Sacramento I: California Montessori Project CMP San Juan at American River		
PROJECT DA	TA	AD	JUSTED GRANT	DATA	
Type of Project:	Elementary	Charter School	Base Grant	\$6,020,298.00	
Pupils Assigned K-6:		Accessibility/F	ire Code	180,609.00	
7-8:		Total State Sha	re (50%)	\$6,200,907.00	
9-12:		CSFA Lease-Paym	ient Amount	0.00	
Non-Severe:		Charter School Ca	sh Contribution	6,200,907.00	
Severe:		Total Project Cost	-	\$12,401,814.00	
Non-Toilet sq.ft.: Toilet sq.ft.:	27,640 1,043	_	- ROJECT FINANCI	NG	
Application Filing Basis:	Charter School	<u>State Share</u> This Project		\$6,200,907.00	
Number of Classrooms: Master Plan Acres:	20	District Share		\$0,200,907.00	
Existing Acres:	9.26	CSFA Lease Ar	nount	0.00	
Proposed Acres:		Cash Contribut	ion	6,200,907.00	
Recommended Acres:	10.1	Total Project C	ost	\$12,401,814.00	
Alternative Education School:	No				
Addition to Existing Site:	No				
HIST	ORY OF PROJECT CO	ST AND APPORTIO	ONMENT		
		Prelimina		Unfunded	

	Fund Code	Proposition	Preliminary Apportionment	Preliminary Apportionment This Action	Authorized This Action	Unfunded Approval This Action
State Share						
Charter School Grant	951-540	51	\$5,701,526.10	(\$5,701,526.10)	\$5,567,404.10	\$5,567,404.10
Charter School Grant	051-540	51	633,502.90	(633,502.90)	633,502.90	
District Share						
CSFP Lease Amount						
Cash Contribution			6,335,029.00	(6,335,029.00)	6,200,907.00	
Total			\$12,670,058.00	(\$12,670,058.00)	\$12,401,814.00	\$5,567,404.10

Funding Source(s): Proposition 51 Bonds/2016-Nov.

Pursuant to the Board's action on March 11, 2009, this application has been approved and placed on the Unfunded List (Lack of AB 55 Loans). This approval does not constitute a guarantee or commitment of future State funding.

The Applicant shall ensure that it is in compliance with all applicable laws, regulations and certifications it made on the program forms.

Based on the Board's action on June 5, 2017, this project is subject to the Grant Agreement submittal pursuant to School Facility Program Regulation Section 1859.90.4.

The Applicant is responsible for ensuring that the project is compliant with Prevailing Wage Monitoring and/or Labor Compliance Program requirements at the time construction contracts are executed and/or construction commenced.

The Applicant previously received \$633,502.90 for advance design funding.

This approval is pending a current financial soundness determination by the California School Finance Authority at their next regularly scheduled board meeting.

STATE ALLOCATION BOARD

APPROVAL * * *

September 30, 2020

SCHOOL DISTRICT DATA

Application No:50/66035-00-003School District:Greenfield Union Elementary

County:	Monterey
School Name:	Mary Chapa

PROJECT DATA			ADJUSTED GRANT DATA		
Type of Project:	Element	ary School	New Construct	ion Grant	\$410,883.00
Pupils Assigned K-6:		33	Fire Detection	Alarm	495.00
7-8:			Service Site		278,125.00
9-12:			Off-Site		12,937.00
Non-Severe:			Utilities		82,348.00
Severe:			Geographic Inc	lex Factor – 5%	23,034.00
Application Filing Basis:	Distri	ct Wide	Small Size Proj	ect	49,306.00
Number of Classrooms:			Total State Sha	re (50%)	857,128.00
Master Acres:	1	1.7	District Share (50%)	857,128.00
Existing Acres:	1	7.5	Total Project C	ost	\$1,714,256.00
Proposed Acres:			F		G
Recommended Acres:	1	1.7	State Share		<u>×</u>
Facility Hardship (a):	No		This Project		\$857,128.00
Financial Hardship Requested:	Yes		This Troject		ψ 007 ,120.00
Alternative Education School:	No		District Share		
Addition to Existing Site:	Yes		Cash Contribut	ion	857,128.00
Core Facilities:	Library/M	edia Center	Financial Hards	ship	
			Total Project Co	ost	\$1,714,256.00
н	STORYO		OST AND APPOR		
<u></u>					Unfunded
	Fund Code	Proposition	Previously Authorized	Authorized This Action	Approval This Action
State Share		-			
New Construction/Additional Grant	951-500	51		\$857,128.00	\$857,128.00
District Share					
Cash Contribution				857,128.00	
Total				\$1,714,256.00	\$857,128.00

Funding Source(s): Proposition 51 Bonds/2016-Nov.

Pursuant to the Board's action on March 11, 2009, this application has been approved and placed on the Unfunded List (Lack of AB 55 Loans). This approval does not constitute a guarantee or commitment of future State funding.

The District shall ensure that it is in compliance with all applicable laws, regulations and certifications it made on the program forms. Based on the Board's action on June 5, 2017, this project is subject to the Grant Agreement submittal pursuant to School Facility Program Regulation Section 1859.90.4.

The District qualifies for financial hardship pursuant to SFP Regulation Section 1859.81(c)(1). The District has demonstrated it is financially unable to provide all or a part of the matching funds and is levying the developer fees or equal alternative revenue source justified by law. The District's outstanding bonded indebtedness (as of April 15, 2020) is at least 60 percent of its total bonding capacity.

This project is a Use of Grants under Regulation Section 1859.77.3(a).

The District is responsible for ensuring that the project is compliant with Prevailing Wage Monitoring and/or Labor Compliance Program requirements at the time construction contracts are executed and/or construction commenced.

STATE ALLOCATION BOARD

APPROVAL * * *

September 30, 2020

	SCHOOL DIS	TRICT DATA			
Application No: 57/64840-00-027		County:	Los Angeles	Angeles	
School District: Norwalk-La Mirad	a Unified	School Name	Glenn (John H.)	High	
	PROJEC	CT DATA			
Type of Project:	High School	Application Fi	ling Basis:	Site Specific	
Pupils Assigned (Over 50 Yrs) K-6:					
7-8:					
9-12:	172				
Non-Severe:					
Severe:					
Financial Hardship Requested:	No	Recommended Acres:		38.4	
Alternative Education School:	No	Existing Acre	s:	36	
ADJUSTED GRANT D	ΑΤΑ	PROJECT FINANCING			
Modernization Grant – Over 50 Yrs	\$1,568,468.00	State Share			
Fire Detection Alarm	26,488.00	This Project		\$1,704,749.00	
Small Size Project	62,739.00	-			
Accessibility/Fire Code Req.	47,054.00	District Share			
Total State Share (60%)	1,704,749.00	Cash Contrib		1,136,499.00	
District Share (40%)	1,136,499.00	Financial Har			
Total Project Cost	\$2,841,248.00	Total Project	Cost	\$2,841,248.00	
HISTOR	Y OF PROJECT CO				
Fund Cod		Previously Authorized	Authorized This Action	Unfunded Approval This Action	
Modernization/Additional Grant 951-5	70 51		\$1,704,749.00	\$1,704,749.00	
District Share	10 01		φ1,104,149.00	φ1,104,149.00	
Cash Contribution			1,136,499.00		
Total	_		\$2,841,248.00	\$1,704,749.00	
Funding Source(s): Proposition 5	1 Bonds/2016-Nov	,	Ψ2,071,270.00	ψι, <i>ι</i> υ ι , <i>ι</i> το.00	

Funding Source(s): Proposition 51 Bonds/2016-Nov.

Pursuant to the Board's action on March 11, 2009, this application has been approved and placed on the Unfunded List (Lack of AB 55 Loans). This approval does not constitute a guarantee or commitment of future State funding.

The District shall ensure that it is in compliance with all applicable laws, regulations and certifications it made on the program forms.

Based on the Board's action on June 5, 2017, this project is subject to the Grant Agreement submittal pursuant to School Facility Program Regulation Section 1859.90.4.

The District is responsible for ensuring that the project is compliant with Prevailing Wage Monitoring and/or Labor Compliance Program requirements at the time construction contracts are executed and/or construction commenced.

Tehama

SCHOOL DISTRICT DATA

Application No: 50/71472-00-004 School Distric

County:

			oounty.	renama	
School District: Antelope Elementary			School Name:	Antelope Elementar	у
PROJECT DATA			ADJUSTED GRANT DATA		
Type of Project:		Elementary School	New Construct	ion Grant	\$74,706.00
Pupils Assigned	K-6:	6	Project Assista	ince	7,615.00
	7-8:		Fire Detection	Alarm	90.00
	9-12:		Service Site		2,817.00
Non-Severe:		Utilities		9,727.00	
Severe:		Small Size Proj	iect	8,965.00	
Application Filing Basis: District Wide		District Wide	Total State Sha	ire (50%)	103,920.00
Number of Classroo	ms:	1	District Share (50%)	103,920.00
Master Acres:		10.2	Total Project Cost		\$207,840.00
Existing Acres:		12.5			
Proposed Acres:			<u> </u>	PROJECT FINANCING	<u>}</u>
Recommended Acres: 10.2		State Share			
Facility Hardship (a): No		No	This Project		\$103,920.00
Financial Hardship Requ	ested:	No			
Alternative Education Sc	hool:	No	District Share		
Addition to Existing Site: Yes		Cash Contribut	ion	103,920.00	

Financial Hardship

Total Project Cost

HISTORY OF PROJECT COST AND APPORTIONMENT

	Fund Code	Proposition	Previously Authorized	Authorized This Action	Unfunded Approval This Action
State Share					
New Construction/Additional Grant	951-500	51		\$103,920.00	\$103,920.00
District Share					
Cash Contribution				103,920.00	
Total		-		\$207,840.00	\$103,920.00
Funding Sourco(s): Propositi	ion 51 Bor	nde/2016-Nov =			

Funding Source(s): Proposition 51 Bonds/2016-Nov.

Pursuant to the Board's action on March 11, 2009, this application has been approved and placed on the Unfunded List (Lack of AB 55 Loans). This approval does not constitute a guarantee or commitment of future State funding.

The District shall ensure that it is in compliance with all applicable laws, regulations and certifications it made on the program forms.

Based on the Board's action on June 5, 2017, this project is subject to the Grant Agreement submittal pursuant to School Facility Program Regulation Section 1859.90.4.

The District is responsible for ensuring that the project is compliant with Prevailing Wage Monitoring and/or Labor Compliance Program requirements at the time construction contracts are executed and/or construction commenced.

\$207,840.00

Application No: 57/64840-00-028 County: Los Angeles School District: Norwalk-La Mirada Unified School Name: Corvallis Middle PROJECT DATA Type of Project: Middle School Application Filing Basis: Site Specific Pupils Assigned (Under 50 Yrs) K-6: 7-8: 305 9-12: Non-Severe: 10 Severe: 3 Site Specific 10 Severe: 14 Alternative Education School: No Recommended Acres: 14 Alternative Education School: No Existing Acres: 16.9 Modernization Grant – Under 50 Yrs \$1,675,690.00 State Share \$1,779,709.00 Prevailing Wage Monitoring 2,666.00 State Share \$1,779,709.00 Accessibility/Fire Code Req. 50,271.00 District Share \$1,186,473.00 District Share (60%) 1,779,709.00 Financial Hardship 1,186,473.00 District Share (40%) 1,186,473.00 Financial Hardship \$2,966,182.00 HISTORY OF PROJECT COST AND APPORTIONMENT Unfunded Approval This Action Authorized This Action				SCHOOL DIS	TRICT DATA		
PROJECT DATA Type of Project: Middle School Application Filing Basis: Site Specific Pupils Assigned (Under 50 Yrs) K-6: 7-8: 305 9-12:	Application No:	57/64840-0	0-028		County:	Los Angeles	
Type of Project:Middle SchoolApplication Filing Basis:Site SpecificPupils Assigned (Under 50 Yrs) K-6: 7-8:7-8:3059-12:109-12:Non-Severe:101014Non-Severe:331414Alternative Education School:NoRecommended Acres:14Alternative Education School:NoExisting Acres:16.9ADJUSTED GRANT DATAPROJECT FINANCINGModernization Grant - Under 50 Yrs\$1,675,690.00State ShareFire Detection Alarm51,082.00This Project\$1,779,709.00Prevailing Wage Monitoring Accessibility/Fire Code Req. Total State Share (60%)0001,1779,709.001,186,473.00Financial Hardship Total Project Cost1,186,473.00HISTORY OF PROJECT COST AND APPORTIONMENT FundUnfunded Approval ThisUnfunded Approval This	School District:	Norwalk-La	ı Mirada I	Jnified	School Name	: Corvallis Middle	
Type of Project:Middle SchoolApplication Filing Basis:Site SpecificPupils Assigned (Under 50 Yrs) K-6: 7-8:7-8:3059-12:109-12:Non-Severe:101014Non-Severe:331414Alternative Education School:NoRecommended Acres:14Alternative Education School:NoExisting Acres:16.9ADJUSTED GRANT DATAPROJECT FINANCINGModernization Grant - Under 50 Yrs\$1,675,690.00State ShareFire Detection Alarm51,082.00This Project\$1,779,709.00Prevailing Wage Monitoring Accessibility/Fire Code Req. Total State Share (60%)0001,1779,709.001,186,473.00Financial Hardship Total Project Cost1,186,473.00HISTORY OF PROJECT COST AND APPORTIONMENT FundUnfunded Approval ThisUnfunded Approval This							
Pupils Assigned (Under 50 Yrs) K-6: 7-8: 305 9-12: Non-Severe: 10 Severe: 3 Financial Hardship Requested: No Alternative Education School: No Existing Acres: 14 Alternative Education School: No Existing Acres: 16.9 ADJUSTED GRANT DATA PROJECT FINANCING Modernization Grant – Under 50 Yrs \$1,675,690.00 State Share Fire Detection Alarm 51,082.00 This Project \$1,779,709.00 Prevailing Wage Monitoring 2,666.00 Accessibility/Fire Code Req. 50,271.00 District Share Total State Share (60%) 1,779,709.00 Financial Hardship Total Project Cost \$2,966,182.00 HISTORY OF PROJECT COST AND APPORTIONMENT Unfunded Monument S2,966,182.00				PROJEC	T DATA		
7-8: 305 9-12: Non-Severe: 10 Severe: 3 Financial Hardship Requested: No Recommended Acres: 14 Alternative Education School: No Existing Acres: 16.9 ADJUSTED GRANT DATA PROJECT FINANCING Modernization Grant - Under 50 Yrs \$1,675,690.00 State Share Fire Detection Alarm 51,082.00 This Project \$1,779,709.00 Prevailing Wage Monitoring 2,666.00 District Share 1,186,473.00 Accessibility/Fire Code Req. 50,271.00 District Share 1,186,473.00 Total State Share (60%) 1,186,473.00 Financial Hardship 1,186,473.00 District Share (40%) 1,186,473.00 Financial Hardship 1,2966,182.00 HISTORY OF PROJECT COST AND APPORTIONMENT Unfunded Approval This	Type of Project:			Middle School	Application F	iling Basis:	Site Specific
9-12:Non-Severe:10Severe:3Financial Hardship Requested:NoAlternative Education School:NoExisting Acres:14Alternative Education School:NoExisting Acres:16.9ADJUSTED GRANT DATAPROJECT FINANCINGModernization Grant - Under 50 Yrs\$1,675,690.00Fire Detection Alarm51,082.00Prevailing Wage Monitoring2,666.00Accessibility/Fire Code Req.50,271.00Total State Share (60%)1,779,709.00District Share (40%)1,186,473.00Total Project Cost\$2,966,182.00HISTORY OF PROJECT COST AND APPORTIONMENTUnfundedFundPreviouslyAuthorized ThisAuthorized ThisApproval This	Pupils Assigned (Un	nder 50Yrs) K	K-6 :				
Non-Severe:10 Severe:Severe:3Financial Hardship Requested:NoRecommended Acres:14Alternative Education School:NoExisting Acres:16.9ADJUSTED GRANT DATAPROJECT FINANCINGModernization Grant - Under 50 Yrs\$1,675,690.00State ShareFire Detection Alarm51,082.00This Project\$1,779,709.00Prevailing Wage Monitoring2,666.00District Share\$1,779,709.00Accessibility/Fire Code Req.50,271.00District Share1,186,473.00Total State Share (60%)1,779,709.00Financial Hardship1,186,473.00District Share (40%)1,186,473.00Financial Hardship\$2,966,182.00Total Project Cost\$2,966,182.00\$2,966,182.00\$2,966,182.00HISTORY OF PROJECT COST AND APPORTIONMENTFundPreviouslyAuthorized ThisApproval This		7	7-8:	305			
Severe:3Financial Hardship Requested:NoRecommended Acres:14Alternative Education School:NoExisting Acres:16.9ADJUSTED GRANT DATAPROJECT FINANCINGModernization Grant - Under 50 Yrs\$1,675,690.00State ShareFire Detection Alarm51,082.00This Project\$1,779,709.00Prevailing Wage Monitoring2,666.00District Share1,186,473.00Accessibility/Fire Code Req.50,271.00District Share1,186,473.00Total State Share (60%)1,1779,709.00Financial Hardship1,186,473.00District Share (40%)1,186,473.00Financial Hardship51,082.00Total Project Cost\$2,966,182.00Y2,966,182.00Y2,966,182.00HISTORY OF PROJECT COST AND APPORTIONMENTFundPreviouslyAuthorized ThisApproval This		-					
Financial Hardship Requested:NoRecommended Acres:14Alternative Education School:NoExisting Acres:16.9ADJUSTED GRANT DATAPROJECT FINANCINGModernization Grant – Under 50 Yrs\$1,675,690.00State ShareFire Detection Alarm51,082.00This Project\$1,779,709.00Prevailing Wage Monitoring2,666.00District Share14Accessibility/Fire Code Req.50,271.00District Share1,186,473.00Total State Share (60%)1,779,709.00Financial Hardship1,186,473.00District Share (40%)1,186,473.00Financial Hardship\$2,966,182.00Total Project Cost\$2,966,182.00\$2,966,182.00\$2,966,182.00HISTORY OF PROJECT COST AND APPORTIONMENTUnfunded Approval ThisUnfunded Approval This		Non-Seve	ere:	10			
Alternative Education School: No Existing Acres: 16.9 ADJUSTED GRANT DATA PROJECT FINANCING Modernization Grant – Under 50 Yrs \$1,675,690.00 State Share Fire Detection Alarm 51,082.00 This Project \$1,779,709.00 Prevailing Wage Monitoring 2,666.00 District Share 1,186,473.00 Accessibility/Fire Code Req. 50,271.00 District Share 2,3966,182.00 District Share (40%) 1,186,473.00 Financial Hardship 1,186,473.00 Total Project Cost \$2,966,182.00 Without and the project Cost \$2,966,182.00 HISTORY OF PROJECT COST AND APPORTIONMENT Unfunded Approval This		Seve	ere:	3			
ADJUSTED GRANT DATAPROJECT FINANCINGModernization Grant - Under 50 Yrs\$1,675,690.00State ShareFire Detection Alarm51,082.00This Project\$1,779,709.00Prevailing Wage Monitoring2,666.00District ShareAccessibility/Fire Code Req.50,271.00Cash Contribution1,186,473.00Total State Share (60%)1,1779,709.00Financial HardshipTotal Project Cost\$2,966,182.00District Share (40%)1,186,473.00Total Project Cost\$2,966,182.00UnfundedHISTORY OF PROJECT COST AND APPORTIONMENTUnfundedApproval This	Financial Hardshi	p Requested	:	No	Recommende	ed Acres:	14
Modernization Grant - Under 50 Yrs\$1,675,690.00State ShareFire Detection Alarm51,082.00This Project\$1,779,709.00Prevailing Wage Monitoring2,666.00District Share1,779,709.00Accessibility/Fire Code Req.50,271.00District Share1,186,473.00Total State Share (60%)1,779,709.00Financial Hardship1,186,473.00District Share (40%)1,186,473.00Financial Hardship52,966,182.00Total Project Cost\$2,966,182.00\$2,966,182.00\$2,966,182.00HISTORY OF PROJECT COST AND APPORTIONMENTFundPreviouslyAuthorized ThisUnfunded Approval This	Alternative Educa	tion School:		No	Existing Acre	s:	16.9
Fire Detection Alarm51,082.00This Project\$1,779,709.00Prevailing Wage Monitoring2,666.00District Share0Accessibility/Fire Code Req.50,271.00District Share1,186,473.00Total State Share (60%)1,779,709.001,186,473.00Financial HardshipDistrict Share (40%)1,186,473.00Total Project Cost\$2,966,182.00HISTORY OF PROJECT COST AND APPORTIONMENTUnfundedFundPreviouslyAuthorized ThisUnfunded	ADJ	USTED GR		ΓΑ		PROJECT FINANCI	NG
Prevailing Wage Monitoring Accessibility/Fire Code Req. Total State Share (60%)2,666.00 50,271.00 1,779,709.00 1,186,473.00District Share Cash Contribution Financial Hardship Total Project CostDistrict Share 1,186,473.00District Share (40%) Total Project Cost1,186,473.00 \$2,966,182.00District Share Cash Contribution Financial Hardship Total Project Cost1,186,473.00 \$2,966,182.00HISTORY OF PROJECT COST AND APPORTIONMENT FundUnfunded Approval This	Modernization Gran	nt – Under 50 `	Yrs	\$1,675,690.00	State Share		
Accessibility/Fire Code Req.50,271.00District ShareTotal State Share (60%)1,779,709.001,186,473.00District Share (40%)1,186,473.00Financial HardshipTotal Project Cost\$2,966,182.00Total Project CostHISTORY OF PROJECT COST AND APPORTIONMENTUnfundedFundPreviouslyAccessibility/Fire Code Req.50,271.001,779,709.001,779,709.001,186,473.001,186,473.00Financial Hardship50,271.00Total Project Cost\$2,966,182.00HISTORY OF PROJECT COST AND APPORTIONMENTUnfundedFundPreviouslyAuthorized ThisApproval ThisApproval This	Fire Detection A	larm		51,082.00	This Project		\$1,779,709.00
Accessibility/inte code keq.30,271.00Cash Contribution1,186,473.00Total State Share (60%)1,779,709.00Financial Hardship1,186,473.00District Share (40%)1,186,473.00Total Project Cost\$2,966,182.00Total Project Cost\$2,966,182.00S2,966,182.00UnfundedFundPreviouslyAuthorized This	Prevailing Wage	Monitoring	g	2,666.00			
Total State Share (60%) 1,779,709.00 District Share (40%) 1,186,473.00 Total Project Cost \$2,966,182.00 HISTORY OF PROJECT COST AND APPORTIONMENT Unfunded Fund Previously Authorized This	Accessibility/Fir	e Code Ree	q.	50,271.00			
District Share (40 %) 1,100,47 5.00 Total Project Cost \$2,966,182.00 Total Project Cost \$2,966,182.00 \$2,966,182.00 \$2,966,182.00 HISTORY OF PROJECT COST AND APPORTIONMENT Unfunded Fund Previously Authorized This	Total State Shar	re (60%)		1,779,709.00			1,186,473.00
HISTORY OF PROJECT COST AND APPORTIONMENT Unfunded Fund Previously Authorized This Approval This	District Share (4	0%)		1,186,473.00		· · · · · · · · · · · · · · · · · · ·	<u> </u>
Fund Unfunded Fund Previously Authorized This Approval This	Total Project Co	ost		\$2,966,182.00	Total Project Cost		\$2,966,182.00
Fund Previously Authorized This Approval This		<u>HI</u>	STORY	OF PROJECT CO	ST AND APPOR	<u>FIONMENT</u>	
Code Proposition Authorized Action Action							Approval This
State Share	State Share		Code	Proposition	Authorized	Action	Action
State Share Modernization/Additional Grant 951-570 51 \$1,779,709.00 \$1,779,709.00		tional Grant	951-570	51		\$1,779,709.00	\$1,779,709.00
District Share	District Share						· · ·
Cash Contribution1,186,473.00		on				1,186,473.00	
	Total						\$1,779,709.00

Funding Source(s): Proposition 51 Bonds/2016-Nov.

Pursuant to the Board's action on March 11, 2009, this application has been approved and placed on the Unfunded List (Lack of AB 55 Loans). This approval does not constitute a guarantee or commitment of future State funding.

The District shall ensure that it is in compliance with all applicable laws, regulations and certifications it made on the program forms.

Based on the Board's action on June 5, 2017, this project is subject to the Grant Agreement submittal pursuant to School Facility Program Regulation Section 1859.90.4.

The District is responsible for ensuring that the project is compliant with Prevailing Wage Monitoring and/or Labor Compliance Program requirements at the time construction contracts are executed and/or construction commenced.

Modernization – Adjusted Grant Approval

			SCHOOL DIS	TRICT DATA			
Application No:	57/64840-00	-029		County:	Los Ange	eles	
School District:	Norwalk-La I	Mirada U	Inified	School Name:	: Benton (F	Reginal	d M.) Middle
			PROJEC	T DATA			
Type of Project:		N	/liddle School	Application Fi	iling Basis:		Site Specific
Pupils Assigned (Ur	nder 50 Yrs) K-	6:					
	7-	8:	108				
	9-1	2:					
	Non-Sever	e:					
	Sever	e:					
Financial Hardshi	p Requested:		No	Recommende	d Acres:		10.7
Alternative Educa	tion School:		No	Existing Acres	s:		21.3
<u>ADJ</u>	USTED GRA	NT DAT	<u>A</u>		PROJECT F	INANC	<u>NG</u>
Modernization Grar	nt – Under 50 Yr	ſS	\$541,512.00	State Share			
Fire Detection A	larm		16,632.00	This Project			\$596,943.00
Prevailing Wage	•		894.00	District Share			
Small Size Proje			21,660.00	District Share Cash Contrib			397,962.00
Accessibility/Fi	-	·	16,245.00	Financial Har			397,902.00
Total State Shar			596,943.00	Total Project	· ·		\$994,905.00
District Share (4			397,962.00	rotal Project			əjj4,j0j.00
Total Project Co			\$994,905.00				
	HIS	TORY O	F PROJECT CO	ST AND APPOR	<u>FIONMENT</u>		l la famala d
		Fund		Previously	Authorized	Thie	Unfunded Approval This
		Code	Proposition	Authorized	Action		Action
State Share			.				
Modernization/Add	itional Grant	951-570	51		\$596,94	43.00	\$596,943.00
District Share							
Cash Contributi	on				397,90	62.00	
Total					\$994,9	05.00	\$596,943.00
Funding Source	(s): Proposit	tion 51 E	Bonds/2016-Nov				

Pursuant to the Board's action on March 11, 2009, this application has been approved and placed on the Unfunded List (Lack of AB 55 Loans). This approval does not constitute a guarantee or commitment of future State funding.

The District shall ensure that it is in compliance with all applicable laws, regulations and certifications it made on the program forms.

Based on the Board's action on June 5, 2017, this project is subject to the Grant Agreement submittal pursuant to School Facility Program Regulation Section 1859.90.4.

The District is responsible for ensuring that the project is compliant with Prevailing Wage Monitoring and/or Labor Compliance Program requirements at the time construction contracts are executed and/or construction commenced.

\$13,808,082.00

			SCHOOL DIST	IRICT DATA		
Application No:	50/67330)-21-010		County:	Sacramento	
School District:	Folsom-(Cordova U	nified	School Name:	Sutter Middle	
High School						
Attendance Area:	Folsom					
<u>PR</u>	OJECT DA	TA		<u>AD</u>	JUSTED GRANT D	<u>ATA</u>
Type of Project:		Middle	e School	New Construction	on Grant	\$5,333,445.00
Pupils Assigned	K-6:			Fire Detection A	larm	8,100.00
	7-8:	4	05	Multi-Level Con	str. – 16 Crs.	640,013.00
	9-12:			Service Site		775,586.00
Non-	Severe:			Off-Site		50,387.00
	Severe:			Utilities		96,510.00
Application Filing I	Basis:		School	Total State Shar	re (50%)	6,904,041.00
			ance Area	District Share (5	50%)	6,904,041.00
Number of Classro	oms:		16	Total Project Co	ost	\$13,808,082.00
Master Acres:			31			
Existing Acres:		2	1.33	<u>P</u>	ROJECT FINANCIN	<u>IG</u>
Proposed Acres:				State Share		
Recommended Ac	res:	2	7.7	This Project		\$6,904,041.00
Facility Hardship (a	•	I	No	-		
Financial Hardship Rec		I	No	District Share		
Alternative Education S	School:	I	No	Cash Contributi		6,904,041.00
Addition to Existin	g Site:	١	'es	Financial Hards	•	
				Total Project Co	st	\$13,808,082.00
	<u> </u>		PROJECT COS	ST AND APPORTIC		Unfunded
		Fund Code	Proposition	Previously Authorized	Authorized This Action	Approval This Action
State Share						
New Construction/Addit	ional Grant	951-500	51		\$6,904,041.00	\$6,904,041.00
District Share					· - / · · · · · · · · · · · · · · ·	, - , · , - · · · • •
Cash Contribution					6,904,041.00	

Funding Source(s): Proposition 51 Bonds/2016-Nov.

Pursuant to the Board's action on March 11, 2009, this application has been approved and placed on the Unfunded List (Lack of AB 55 Loans). This approval does not constitute a guarantee or commitment of future State funding.

The District shall ensure that it is in compliance with all applicable laws, regulations and certifications it made on the program forms.

Based on the Board's action on June 5, 2017, this project is subject to the Grant Agreement submittal pursuant to School Facility Program Regulation Section 1859.90.4.

The District is responsible for ensuring that the project is compliant with Prevailing Wage Monitoring and/or Labor Compliance Program requirements at the time construction contracts are executed and/or construction commenced.

Total

\$6,904,041.00

8,247,647.00

\$16,495,294.00

			SCHOOL DIST	TRICT DATA		
Application No:	50/67330	-21-011		County:	Sacramento	
School District:	Folsom-C	Cordova U	nified	School Name:	Oak Chan Eler	nentary
High School						
Attendance Area:	Folsom					
PR	OJECT DA	TA		<u>AD</u>	JUSTED GRANT D	ATA
Type of Project:		Element	ary School	New Construction	on Grant	\$6,855,266.00
Pupils Assigned	K-6:	5	500	Fire Detection A	larm	8,616.00
	7-8:			Service Site		1,362,544.00
	9-12:			Off-Site		2,394.00
Non-	Severe:			Utilities		18,827.00
	Severe:		18	Total State Shar	re (50%)	8,247,647.00
Application Filing	Basis:		School	District Share (5	60%)	8,247,647.00
			ance Area	Total Project Co	ost	\$16,495,294.00
Number of Classro	oms:		22	-		
Master Acres:		1	1.5	<u>P</u>	ROJECT FINANCI	<u>IG</u>
Existing Acres:		9	.88	State Share		
Proposed Acres:				This Project		\$8,247,647.00
Recommended Ac	res:	(6.9			
Facility Hardship (a			No	District Share		
Financial Hardship Red	1		No	Cash Contributi	-	8,247,647.00
Alternative Education S	School:		No	Financial Hards	-	
Addition to Existin	g Site:	١	les	Total Project Co	st	\$16,495,294.00
	HIST	ORY OF	PROJECT COS	ST AND APPORTIC	<u>DNMENT</u>	
		Fund Code	Proposition	Previously Authorized	Authorized This Action	Unfunded Approval This Action
State Share						
New Construction/Addit	ional Grant	951-500	51		\$8,247,647.00	\$8,247,647.00
District Share						

Cash Contribution

Total

Funding Source(s): Proposition 51 Bonds/2016-Nov.

Pursuant to the Board's action on March 11, 2009, this application has been approved and placed on the Unfunded List (Lack of AB 55 Loans). This approval does not constitute a guarantee or commitment of future State funding.

The District shall ensure that it is in compliance with all applicable laws, regulations and certifications it made on the program forms.

Based on the Board's action on June 5, 2017, this project is subject to the Grant Agreement submittal pursuant to School Facility Program Regulation Section 1859.90.4.

The District is responsible for ensuring that the project is compliant with Prevailing Wage Monitoring and/or Labor Compliance Program requirements at the time construction contracts are executed and/or construction commenced.

\$8,247,647.00

SAB	Meeting:	September	30, 2020
-----	-----------------	-----------	----------

Modernization – Separate Design

Site Specific

SCHOOL DISTRICT DATA

Application No:	57/7860-00-009
School District:	Cutler-Orosi Jt. Unified

Tulare County: School Name: Orosi High

PROJECT DATA

Type of Project:		High School	Application Filing Basis:
Pupils Assigned	K-6:		Number of Classrooms:
	7-8:		Existing Acres:
	9-12:	567	Proposed Acres:
Non-Severe:			Facility Hardship (a):
	Severe:		Addition to Existing Site:
Financial Hardship Rec	quested:	Yes	

GRANT DATA

Estimated Total		Separate Design Grant							
Modernization Grant	\$3,7	22,355.00	Total Design	(25% of Grant)	\$930,589.00				
	-		Design State	Share (60%)	558,353.00				
Total State Share (60%)	3,7	22,355.00	Design Distric	ct Share (40%)	372,236.00				
District Share (40%)	2,4	81,570.00	District Cash	Contribution	\$75,847.00				
Total Estimated Cost	\$6,2	03,925.00	Financial Har	dship	\$296,389.00				
DESIGN PROJECT FINANCING									
State Share									
Modernization Design Grant		\$558,3	353.00						
District Share									
Cash Contribution	75,847.00								
Financial Hardship	296,389.00								
Total Design Cost		\$930,5	589.00						
HISTORY OF PROJECT COST AND APPORTIONMENT									
	Fund Code	Proposition	Previously Authorized	Authorized This Action	Unfunded Approval This Action				
<u>State Share</u>		·	•	* ==0 0=0 00	* === == = = = =				
Modernization Design Grant	951-570	51	\$	\$ 558,353.00	\$ 558,353.00				
District Share				75,847.00					
Cash Contribution Financial Hardship		Γ1		296,389.00	296,389.00				
Total	951-570	51	\$	\$ 930,589.00	\$ 854,742.00				
Funding Course(a): Dreposition	. FA David	- 10040 Nav	Ψ	ψ 330,303.00	ψ 0 0 7 ,7 4 2.00				

Funding Source(s): Proposition 51 Bonds/2016-Nov.

Pursuant to the Board's action on March 11, 2009, this application has been approved and placed on the Unfunded List (Lack of AB 55 Loans). This approval does not constitute a guarantee or commitment of future State funding.

The District shall ensure that it is in compliance with all applicable laws, regulations and certifications it made on the program forms.

Based on the Board's action on June 5, 2017, this project is subject to the Grant Agreement submittal pursuant to School Facility Program Regulation Section 1859.90.4.

The District is responsible for ensuring that the project is compliant with Prevailing Wage Monitoring and/or Labor Compliance Program requirements at the time construction contracts are executed and/or construction commenced.

Amounts shown for financial hardship assistance are subject to adjustment as a result of a review of the District's financial records pursuant to Regulation Section 1859.81(a) at the time of apportionment.

The District gualifies for financial hardship pursuant to SFP Regulation Section 1859.81(c)(1). The District has demonstrated it is financially unable to provide all or a part of the matching funds and is levying the developer fees or equal alternative revenue source justified by law. The District's outstanding bonded indebtedness (as of July 28, 2020) is at least 60 percent of its total bonding capacity.

STATE ALLOCATION BOARD

* * APPROVAL

September 30, 2020

SAB Meeting: September 30, 2020

Modernization – Adjusted Grant Approval

	<u>SCHOOL I</u>	DISTRICT DATA		
Application No: 57/64337-00-02	20	County:	Los Angeles	
School District: Burbank Unified	d	School Name:	Stevenson Elem	nentary
	PROJ	ECT DATA		
Type of Project:	Elementary Scho	ol Application Fili	ng Basis:	Site Specific
Pupils Assigned (Under 50 Yrs) K-6:	67		•	·
7-8:				
9-12:				
Non-Severe:	34			
Severe:				
Financial Hardship Requested:	No	Recommended	Acres:	10.2
Alternative Education School:	No	Existing Acres:		7.2
ADJUSTED GRANT	Γ ΔΑΤΑ	Р	ROJECT FINANC	ING
Modernization Grant – Under 50 Yrs	\$661,353.00			
Fire Detection Alarm	19,974.00			\$727,622.00
Small Size Project	26,454.00	•		
Accessibility/Fire Code Req.	19,841.00	District Share		
Total State Share (60%)	727,622.00	Cash Contribu		485,081.00
District Share (40%)	485,081.00	Financial Hard	-	<u> </u>
Total Project Cost	\$1,212,703.00	Total Project C	ost	\$1,212,703.00
HISTO	DRY OF PROJECT	COST AND APPORTI	<u>ONMENT</u>	
Co	und ode Proposition		Authorized This Action	Unfunded Approval This Action
State Share				.
Modernization/Additional Grant 951	1-570 51		\$727,622.00	\$727,622.00
District Share				
Cash Contribution			485,081.00	
Total			\$1,212,703.00	\$727,622.00

SCHOOL DISTRICT DATA

Funding Source(s): Proposition 51 Bonds/2016-Nov.

Pursuant to the Board's action on March 11, 2009, this application has been approved and placed on the Unfunded List (Lack of AB 55 Loans). This approval does not constitute a guarantee or commitment of future State funding.

The District shall ensure that it is in compliance with all applicable laws, regulations and certifications it made on the program forms.

Based on the Board's action on June 5, 2017, this project is subject to the Grant Agreement submittal pursuant to School Facility Program Regulation Section 1859.90.4.

The District is responsible for ensuring that the project is compliant with Prevailing Wage Monitoring and/or Labor Compliance Program requirements at the time construction contracts are executed and/or construction commenced.

SAB Meeting: September 30, 2020

Modernization – Adjusted Grant Approval

SAD Meeting. September 50, 20	20	model		isteu Grant Approva
	SCHOOL DIS	TRICT DATA		
Application No: 57/64832-00-00)5	County:	Los Angeles	
School District: Newhall Element	ntary	School Name:	Peachland Av	enue Elementary
	PROJEC	ΤΡΑΤΑ		
Type of Project:	Elementary School	Application Filir	na Baeie:	Site Specific
Pupils Assigned (Under 50 Yrs) K-6:	225	Application I illi	iy Dasis.	
7-8 :	220			
9-12:				
Non-Severe:	26			
Severe:	20			
Financial Hardship Requested:	No	Recommended	Acres:	9.9
Alternative Education School:	No	Existing Acres:		11.6
ADJUSTED GRANT	DATA	P	ROJECT FINAI	NCING
Modernization Grant – Under 50 Yrs	\$1,329,559.00	State Share		
Fire Detection Alarm	42,034.00	This Project		\$1,411,480.00
Accessibility/Fire Code Req.	39,887.00			
Total State Share (60%)	1,411,480.00	District Share	_	
District Share (40%)	940,987.00	Cash Contribut	-	940,987.00
Total Project Cost	\$2,352,467.00	Financial Hards	·	
		Total Project Co	ost	\$2,352,467.00

	Fund Code	Proposition	Previously Authorized	Authorized This Action	Approval This Action		
State Share		-					
Modernization/Additional Grant	951-570	51		\$1,411,480.00	\$1,411,480.00		
District Share							
Cash Contribution				940,987.00			
Total				\$2,352,467.00	\$1,411,480.00		
Funding Source(s): Proposition 51 Bonds/2016-Nov.							

Pursuant to the Board's action on March 11, 2009, this application has been approved and placed on the Unfunded List (Lack of AB 55 Loans). This approval does not constitute a guarantee or commitment of future State funding.

The District shall ensure that it is in compliance with all applicable laws, regulations and certifications it made on the program forms.

Based on the Board's action on June 5, 2017, this project is subject to the Grant Agreement submittal pursuant to School Facility Program Regulation Section 1859.90.4.

The District is responsible for ensuring that the project is compliant with Prevailing Wage Monitoring and/or Labor Compliance Program requirements at the time construction contracts are executed and/or construction commenced.

Unfunded

val

1,709,874.00

\$4,274,685.00

SAB Meeting: September 30, 20	20	Moder	nization – Adjus	ted Grant Approval
	SCHOOL DIS	TRICT DATA		
Application No:57/69948-00-00School District:Columbia Element		County: School Name:	Shasta Columbia Eleme	entary
	PROJEC			
Type of Project:	Elementary School	Application Fili	ng Basis:	Site Specific
Pupils Assigned (Under 50 Yrs) K-6:	518		0	·
7-8:				
9-12:				
Non-Severe:	3			
Severe:				
Financial Hardship Requested:	No	Recommended	Acres:	17.2
Alternative Education School:	No	Existing Acres:		21.37
ADJUSTED GRANT	DATA	P	ROJECT FINANC	ING
Modernization Grant – Under 50 Yrs	\$2,486,165.00	State Share		
Project Assistance	4,061.00	This Project		\$2,564,811.00
Accessibility/Fire Code Req.	74,585.00			
Total State Share (60%)	2,564,811.00	District Share		
District Share (40%)	1,709,874.00	Cash Contribut		1,709,874.00
Total Project Cost	\$4,274,685.00	Financial Hards	· ·	<u> </u>
-		Total Project C	ost	\$4,274,685.00
HISTO	RY OF PROJECT CO			
				Unfunded
Co	nd de Proposition	Previously A Authorized	Authorized This Action	Approval This Action
State Share				•• •• • • • • • •
Modernization/Additional Grant 951	-570 51		\$2,564,811.00	\$2,564,811.00

District Share Cash Contribution

Total

Funding Source(s): Proposition 51 Bonds/2016-Nov.

Pursuant to the Board's action on March 11, 2009, this application has been approved and placed on the Unfunded List (Lack of AB 55 Loans). This approval does not constitute a guarantee or commitment of future State funding.

The District shall ensure that it is in compliance with all applicable laws, regulations and certifications it made on the program forms.

Based on the Board's action on June 5, 2017, this project is subject to the Grant Agreement submittal pursuant to School Facility Program Regulation Section 1859.90.4.

The District is responsible for ensuring that the project is compliant with Prevailing Wage Monitoring and/or Labor Compliance Program requirements at the time construction contracts are executed and/or construction commenced.

\$2,564,811.00

Charter School Facilities Program Rehabilitation Amended Preliminary Apportionment

SCHOOL DISTRICT DATA

SCHOOL DISTRICT DATA						
Application No:	54/61424-00-007	County:	Butte			
School District:	Chico Unified	Charter School:	Inspire School of Arts and Sciences			
		School Name:	Inspire School of Arts and Sciences			

PROJECT DATA		ADJUSTED GRANT D	ATA
Type of Project:	High School	Charter School Base Grant	\$3,484,800.00
Pupils Assigned K-6:		Urban/Security/Impacted Site	868,851.00
7-8:		Subtotal	4,353,651.00
9-12:		Inflator Factor	740,121.00
Non-Severe:		Total State Share (50%)	5,093,772.00
Severe:		CSFA Lease-Payment Amount	3,064,437.00
Non-Toilet sq.ft.:	15,360	Charter School Cash Contribution	2,029,335.00
Toilet sq.ft.:	960	Total Project Cost	\$10,187,544.00
Application Filing Basis:	District	PROJECT FINANCI	NG
Number of Classrooms:	14	State Share	
Master Plan Acres:		This Project	\$5,093,772.00
Existing Acres:	7.00	District Share	ψ3,093,772.00
Proposed Acres:		CSFA Lease Amount	3,064,437.00
Recommended Acres:	23.2	Cash Contribution	2,029,335.00
Alternative Education School:			
Addition to Existing Site:		Total Project Cost	\$10,187,544.00

HISTORY OF PROJECT COST AND APPORTIONMENT					
Fund		Previously	Authorized	Unfunded Approval	
Code	Proposition	Authorized	This Action	This Action	
957-540	1D	\$3,087,580.00	(\$286,261.00)	(\$286,261.00)	
951-540	51	2,292,453.00			
957-540	1D	3,350,698.00	(286,261.00)	(286,261.00)	
		2,029,335.00			
		\$10,760,066.00	(\$572,522.00)	(\$572,522.00)	
	Fund Code 957-540 951-540	Fund Code Proposition 957-540 1D 951-540 51	Fund Code Proposition Previously Authorized 957-540 1D \$3,087,580.00 951-540 51 2,292,453.00 957-540 1D 3,350,698.00 2,029,335.00 2,029,335.00	Fund Code Proposition Previously Authorized Authorized This Action 957-540 1D \$3,087,580.00 (\$286,261.00) 951-540 51 2,292,453.00 (\$286,261.00) 957-540 1D 3,350,698.00 (286,261.00) 2,029,335.00 2,029,335.00 (\$286,261.00)	

Funding Source(s): Proposition 51 Bonds/2016-Nov

Pursuant to the Board's action on March 11, 2009, this application has been approved and placed on the Unfunded List (Lack of AB 55 Loans). This approval does not constitute a guarantee or commitment of future State funding.

The Applicant shall ensure that it is in compliance with all applicable laws, regulations and certifications it made on the program forms. Based on the Board's action on June 5, 2017, this project is subject to the Grant Agreement submittal pursuant to School Facility Program Regulation Section 1859.90.4.

The Applicant is responsible for ensuring that the project is compliant with Prevailing Wage Monitoring and/or Labor Compliance Program requirements at the time construction contracts are executed and/or construction commenced.

The above Charter School Grant is a maximum reservation of funding for each of the construction and site acquisition amounts (50 percent State share amount) and is not intended to reflect the actual project costs at the time the project is converted to a Final Charter School Apportionment (FCSA). The FCSA shall be based on SAB regulation allowances established at the time the project is converted and shall not exceed the maximum amounts in each category.

This project is being amended to decrease the non-toilet square feet from 16,320 to 15,360; the Charter School Base grant from \$3,680,640 to \$3,484,800; the Urban Security grant from \$917,679 to \$868,851; and the Inflator Factor from \$781,714 to \$740,121.

STATE ALLOCATION BOARD \diamond \diamond \diamond APPROVAL

September 30, 2020

THIS PAGE INTENTIONALLY LEFT BLANK

SCHOOL DISTRICT DATA

Application Number: <u>51/61739-00-002</u> County: <u>Contra Costa</u> Financial Hardship: <u>No</u> School District: <u>Martinez Unified</u> School Name: <u>Vincent Martinez Continuation High</u> Date of Financial Hardship Status: <u>N/A</u>

PURPOSE OF REPORT

To recommend accounting revisions to close out a completed project.

DESCRIPTION

A review of expenditures reported by the District has been made in accordance with School Facility Program (SFP) Regulation Section 1859.106 and the revisions indicated are necessary to close out this completed project.

The District incurred additional eligible expenditures per SFP Regulation Sections 1859.74 and 1859.106 and may receive additional hazardous waste removal funding in the amount of \$59.035.41. The District was also over-funded for Department of Toxic Substances Control (DTSC) costs in the amount of \$12,974.97. The District has concurred with these findings and is eligible for an additional apportionment in the amount of \$23,030.22.

Detail of Final Cost & Financing

Budget Item	Curr	ently Approved	Req	uired Change	Rev	vised Approval
SFP New Construction	\$	1,359,545.00	\$	-	\$	1,359,545.00
SFP Site Acquisition		350,000.00		-		350,000.00
SFP Site Other		25,000.00		-		25,000.00
SFP Service Site		247,976.00		-		247,976.00
SFP General Site		101,988.00		-		101,988.00
SFP Offsite		128,400.00		-		128,400.00
SFP Utilities		15,931.00		-		15,931.00
SFP New School		1,013,392.00		-		1,013,392.00
SFP Site DTSC Fee		51,231.00		(6,487.49)		44,743.51
SFP Site Hazardous Removal		202,543.00		29,517.71		232,060.71
SFP Replacement Area Other		2,755.00		-		2,755.00
SFP Fire Detection/Alarm		20,900.00		-		20,900.00
Total State Apportionment	\$	3,519,661.00	\$	23,030.22	\$	3,542,691.22

Financing	Currently Approved		Required Change		Revised Approval	
State (SFP)	\$	3,519,661.00	\$	23,030.22	\$	3,542,691.22
District Contribution		3,519,661.00		23,030.22		3,542,691.22
Total Project Costs	\$	7,039,322.00	\$	46,060.44	\$	7,085,382.44

RECOMMENDATIONS

- 1. Approve an increase of \$46,060.44 in the total project cost from \$7,039,322.00 to \$7,085,382.44.
- 2. Approve an increase of \$23,030.22 in the District Contribution from \$3,519,661.00 to \$3,542,691.22.
- 3. Approve an increase of \$23,030.22 in the State Apportionment [Bonds/2016-Nov.; 951-500] from \$3,519,661.00 to \$3,542,691.22.
- 4. Approve an unfunded approval in the amount of \$23,030.22.

STATE ALLOCATION BOARD APPROVAL ****

SCHOOL DISTRICT DATA

Application Number: <u>54/70920-00-002</u> County: <u>Sonoma</u> Financial Hardship: <u>No</u> School District: <u>Santa Rosa High</u> School Name: <u>Roseland Charter</u>

PURPOSE OF REPORT

To recommend accounting revisions to close out a completed project.

DESCRIPTION

A review of expenditures reported by the District has been made in accordance with School Facility Program (SFP) Regulation Section 1859.106 and the revisions indicated are necessary to close out this completed project.

This is a Charter School Facilities Program (CSFP) project and has savings in the amount of \$28,043.81. SFP Regulation Section 1859.169.1 states "Projects funded under the CSFP do not generate savings pursuant to Section 1859.103. In addition, State funds remaining at the completion of the project may not be used to satisfy the local matching share obligation. Remaining funds must be returned to the State." The Charter School has concurred with the findings and agrees to return the State funds in the amount of \$28,043.81.

Detail of Final Cost & Financing							
Budget Item	Currently Approved	Required Change	Revised Approval				
SFP New Construction	\$5,569,200.00	\$(14,021.91)	\$5,555,178.09				
SFP Multi Level Construction	668,304.00	-	668,304.00				
SFP Service Site	377,533.00	-	377,533.00				
SFP Offsite	81,443.00	-	81,443.00				
SFP Utilities	31,869.00	-	31,869.00				
SFP Urban Security	1,853,946.00	-	1,853,946.00				
SFP Site DTSC Fee	6,485.00	-	6,485.00				
SFP Fire Detection/Alarm	11,200.00	-	11,200.00				
SFP Fire Sprinklers	85,600.00	-	85,600.00				
SFP CSFA Lease Amount	6,791,179.35	(14,021.90)	6,777,157.45				
Total State Apportionment	\$15,476,759.35	\$(28,043.81)	\$15,448,715.54				
Financing	Currently Approved	Required Change	Revised Approval				
State (SFP)	\$8,685,580.00	\$(14,021.91)	\$8,671,558.09				
CSFA Lease Amount	6,791,179.35	(14,021.90)	6,777,157.45				
District Contribution	1,894,400.65	-	1,894,400.65				
Total Project Costs	\$17,371,160.00	\$(28,043.81)	\$17,343,116.19				

RECOMMENDATIONS

- 1. Approve a decrease of \$28,043.81 in the total project cost from \$17,371,160.00 to \$17,343,116.19.
- 2. Approve a decrease of \$14,021.91 in the State Apportionment [Bonds/2006-Nov.; 057-540] from \$8,685,580.00 to \$8,671,558.09.
- 3. Approve a decrease of \$14,021.90 in the CSFA Lease Amount [Bonds/2006-Nov.; 057-540] from \$6,791,179.35 to \$6,777,157.45.
- 4. Require the Charter School to return State funds in the amount of \$28,043.81.

SCHOOL FACILITY PROGRAM

SUBSTANTIAL PROGRESS REDUCTION TO COSTS INCURRED

PURPOSE OF REPORT

To present School Facility Program (SFP) project apportionment to be reduced to eligible costs incurred.

DESCRIPTION

The SFP project listed on the Attachment are financial hardship County Office of Education (COE) that received a separate design and site fund release. The COE has either requested to have their project reduced to costs incurred or have not met the substantial progress requirement or have indicated that they will be unable to move forward with the SFP project listed on the Attachment. The COE has requested that their apportionment be reduced to costs incurred to recognize eligible costs for the separate design and site phase.

AUTHORITY

Pursuant to Education Code Section 17076.10(b), sufficient evidence of substantial progress for the design, site and adjusted grant apportionments shall be due 18 months from the date any funds were released to the district. The SFP Regulation Section 1859.105 requires that when an apportionment is reduced to project costs incurred or rescinded, all State funds not used to finance eligible expenditures are to be returned to the State Allocation Board (SAB). The SFP Regulations also stipulate that interest earned on State funds, which is not used to finance eligible expenditures, is due to the SAB.

RECOMMENDATIONS

- 1. Find that the COE is unable to meet the substantial progress requirements or indicated that they will be unable to move forward with the project listed on the Attachment.
- 2. Reduce the funded apportionment to costs incurred for the project listed on the Attachment.
- 3. Direct Staff to adjust the District baseline eligibility, according to the increases (identified in the "Pupils Returned to the District's Baseline" column) on the Attachment, once all funds due to the State have been received.

ATTACHMENT

SCHOOL FACILITY PROGRAM

SUBSTANTIAL PROGRESS REDUCTION TO COSTS INCURRED

State Allocation Board Meeting, September 30, 2020

Pupil Grant Adjustments

Grant Adjustments

		<u></u>							
Type of Grant	District County Application Number	Type of Original Pupils Assigned to Apportionment	Number of Original Pupils Assigned to Apportionment	Number of Pupils Returned to the District's Baseline	State/FH Contribution	District Contribution	Interest	Amount of Eligible Expenditures	Reduction in Apportionment
Design Grant	Lassen County Office of Education* Lassen 50/10181-99-001	7-8 9-12	58	14	\$ 482,025.00	\$ 136,496.00	\$ 11,979.88	\$ 675,000.00	\$ 44,499.12
							Total of Re		\$ 44,499.12

in Apportionment:

\$ 44,499.1Z

*This is a Financial Hardship project and the net overspent amount of \$44,499.12 must be returned to the State to reduce the Financial Hardship contribution on this project.

Facility Hardship / Rehabilitation Program

FACILITY HARDSHIP / REHABILITATION PROGRAM

SCHOOL DISTRICT DATA

School District: <u>Trinity Alps Unified</u> Application Number: <u>51/76513-00-001</u> Total District Enrollment: <u>679</u> County: <u>Trinity</u> School Name: <u>Trinity High</u> Project Grade Level: <u>9-12</u> Financial Hardship: <u>Yes</u>

The District qualifies for financial hardship pursuant to SFP Regulation Section 1859.81(c)(5). The District has demonstrated it is financially unable to provide all or a part of the matching funds and is levying the developer fees or equal alternative revenue source justified by law. The District qualifies for financial hardship using "other evidence of reasonable effort as approved by the SAB" on February 26, 2020.

TYPE OF REQUEST

State Allocation Board (Board) approval for an immediate Apportionment for a School Facility Program (SFP) Facility Hardship replacement project.

Total Project Cost: \$7,206,588.00 Total Cost to the State: \$7,162,928.59

DESCRIPTION

DESCRIPTION OF HEALTH AND SAFETY THREAT

In June of 2019, Trinity Alps Unified School District became aware of potential mold growth in the gymnasium building at the Trinity High School site. Observations by a licensed industrial hygienist, on September 13, 2019 and September 14, 2019 confirmed the presence of extensive mold growth throughout the gymnasium including the locker rooms and ceiling insulation throughout the building. The building was determined to be unsafe for occupation by students and staff and subsequently closed. A follow up report dated September 19, 2019, by Interstate Restoration LLC. indicates that "multiple areas throughout the school have been identified needing mold abatement before students can be allowed back into the building to resume regular activities."

SCOPE OF PROJECT

Mitigation work consists of mold abatement on all surfaces, including the removal and replacement of ceiling tiles and drywall, the cleaning of all HVAC systems and components, and performing the necessary repairs to prevent future water intrusion and return the affected facilities to pre-loss condition.

STATUS OF SCHOOL SITE

They gymnasium at the Trinity High School site is closed to occupancy. The first phase of work to mitigate the mold has been completed. The District anticipates completing the second phase of work to restore the gymnasium to pre-loss conditions pending approval of this request.

QUALIFYING CRITERIA

GOVERNMENT/STATE LEVEL OCCURENCE

The Trinity County Environmental Health Division has provided written concurrence that supports the industry specialist's findings and recommended work to mitigate the health and safety threat.

Staff Supports the District's Request: Yes

SITE VISIT COMPLETED BY STAFF

Staff completed site visits on September 4, 2019 and November 19, 2019.

<u>AUTHORITY</u>

See Attachment A

RECOMMENDATIONS

1. Approve the District's request for an immediate Apportionment for replacement funding for the mitigation of mold and subsequent rehabilitation of the gymnasium building at the Trinity High School site pursuant to the Board's approval on February 26, 2020 and SFP Regulation Section 1859.82(a), as provided on Attachment B.

2. Provide that the State portion of any and all savings which may be realized from the funding of this Facility Hardship project must be returned to the State.

3. Provide that in the event local bond proceeds become available prior to the District's submittal of the final Expenditure Report for the project, the District shall apply any available proceeds to the Financial Hardship grant provided.

4. Provide that the District's Modernization eligibility for the gymnasium building will be reset to the date of Apportionment of replacement funds.

ATTACHMENT A

AUTHORITY

Education Code (EC) Section 17075.10(a) states:

A school district may apply for hardship assistance in cases of extraordinary circumstances. Extraordinary circumstances may include, but are not limited to, the need to repair, reconstruct, or replace the most vulnerable school facilities that are identified as a Category 2 building, as defined in the report submitted pursuant to Section 17317, determined by the department to pose an unacceptable risk of injury to its occupants in the event of a seismic event.

SFP Regulation Section 1859.81 states:

Except for Joint-Use Projects and Career Technical Education Facilities Projects, a district is eligible for financial hardship to fund all or a portion of its matching share requirement after demonstrating the requirements of (a), (c), and (d) below:

- a) The district is financially unable to provide all necessary matching funds for an eligible project. To determine this, an analysis shall be made of the district's financial records by the OPSC including data and records maintained by the CDE and the County Office of Education....
- b) From the funds deemed available as a matching contribution, the district may retain \$19,776 per classroom in each enrollment reporting period for the cost to provide interim housing for the currently unhoused pupils of the district....
- c) The district has made all reasonable efforts to fund its matching share of the project by demonstrating it is levying the developer fee justified under law or an alternative revenue source equal to or greater than the developer fee otherwise justified under law at the time of request for hardship and the district meets at least one of the following:
- The current outstanding bonded indebtedness of the district issued for the purpose of constructing school facilities in accordance with Education Code Section 17072.35 or 17074.25 as appropriate, at the time of request for financial hardship status, is at least 60 percent of the district's total bonding capacity. Outstanding bonded indebtedness includes that part of general obligation bonds, Mello-Roos Bonds, School Facility Improvement District Bonds and certificates of participation which the district is paying a debt service that was issued for capital outlay school facility purposes.
- 2. The district had a successful registered voter bond election for at least the maximum amount allowed under Proposition 39 within the previous two years from the date of request for financial hardship status. The proceeds from the bond election that represent the maximum amount allowed under the provisions of Proposition 39 must be used to fund the district's matching share requirement for SFP project(s).
- 3. It is a County Superintendent of Schools.
- 4. The district's total bonding capacity at the time of the request for financial hardship status is \$5 million or less.
- 5. Other evidence of reasonable effort as approved by the SAB....

SFP Regulation Section 1859.82 states, "A district is eligible for facility hardship funding to repair, replace or construct new classrooms and related facilities if the district demonstrates there is an unmet need for pupil housing or the condition of the facilities, or the lack of facilities, is a threat to the health and safety of the pupils."

SFP Regulation Section 1859.82(a)(1) provides for Facility Hardship grant funding when: The facilities are needed to ensure the health and safety of the pupils if the district can demonstrate to the satisfaction of the Board that the health and safety of the pupils is at

ATTACHMENT A

risk. Factors to be considered by the Board shall include the close proximity to a major freeway, airport, electrical facility, high power transmission

- lines, dam, pipeline, industrial facility, adverse air quality emission or other health and safety risks, including structural deficiencies required by the DSA to be repaired, seismic mitigation of the Most Vulnerable
- Category 2 Buildings as verified by the DSA, traffic safety or because the pupils reside in remote areas of the district and transportation to existing facilities is not possible or poses a health and safety risk.

SFP Regulation Section 1859.82(a)(1)(A)(2) states in part, "If the total cost to remain in the classroom or related facility is greater than 50 percent of the Current Replacement Cost and the Application is for replacement facilities, the district may qualify for a grant for a new or replacement school or replacement facilities as a new construction project."

SFP Regulation Section 1859.82 further states, "If the district qualifies for repair of a Qualified Historical School Building pursuant to (a)(1)(A)3. or replacement facilities on the same site pursuant to either (a)(1)(A)2. or (a)(2) above, the district is eligible for funding as a new construction project. Replacement facilities and square footage amounts used to determine funding for a Qualified Historical School Building shall be allowed in accordance with the square footage amounts provided in the chart in Section (b) below...The square footage provided, after accounting for all useable facilities on the site, shall not exceed the following:"

Facility	Elementary School	Middle School	High School
	Pupils	Pupils	Pupils
Multi-Purpose (includes food service)	5.3 sq. ft. per pupil minimum 4,000 sq. ft.	5.3 sq. ft. per pupil minimum 5,000 sq. ft.	6.3 sq. ft. per pupil minimum 8,200 sq. ft.
Toilet	3 sq. ft. per pupil	4 sq. ft. per pupil	5 sq. ft. per pupil
	minimum 300 sq. ft.	minimum 300 sq. ft.	minimum 300 sq. ft.
Gymnasium (includes shower/locker)	N/A	12.9 sq. ft. per pupil minimum 6,828 sq. ft. maximum 16,000 sq. ft.	15.3 sq. ft. per pupil minimum 8,380 sq. ft. maximum 18,000 sq. ft.
School	3 sq. ft. per pupil	3 sq. ft. per pupil	4 sq. ft. per pupil
Administration	minimum 600 sq. ft.	minimum 600 sq. ft.	minimum 800 sq. ft.
Library/Media	2.3 sq. ft. per pupil	3.3 sq. ft. per pupil	4.3 sq. ft. per pupil
Center	plus 600 sq. ft.	plus 600 sq. ft.	plus 600 sq. ft.

SFP Regulation Section 1859.90 states that "a district must submit the Form SAB 50-05, within 18 months of the Apportionment of the SFP grant for the project or the entire...apportionment shall be rescinded without further Board action...."

SAB Meeting: Se	ptember 30	, 2020	New Construction – Adjusted Grant Approv						
	SCHOOL DISTRICT DATA								
Application No:	51/76513-00	-001	County:	Trinity					
School District:	Trinity Alps L	Inified	School Name:	Trinity High					
<u> </u>	PROJECT D	<u>ATA</u>	<u>ADJL</u>	JSTED GRANT DA	TA				
Type of Project:	:	High School	Fac. Hardship Toile	et 2,272 Sq.Ft.	\$ 831,552.00				
Pupils Assigned	d K-6:	-	Fac. Hardship Othe	r 11,331 Sq.Ft.	2,311,524.00				
	7-8:		Geographic Index	10%	\$326,880.00				
	9-12:		Project Assistance		7,615.00				
N	on-Severe:		Small Size Project	4%	125,723.00				
	Severe:		Total State Share (50%)	\$3,603,294.00				
Application Filin	ng Basis:	District Wide	District Share (50%)	\$3,603,294.00				
Number of Clas	srooms:		Total Project Cost	-	\$7,206,588.00				
Master Acres:			PR		3				
Existing Acres:		41.9	State Share		_				
Proposed Acres			This Project		\$3,603,294.00				
Recommended	Acres:	21.2			<i>,</i>				
Facility Hardshi	р (а):	Yes	District Share						
Financial Hardship	Requested:	Yes	Cash Contribution		43,659.41				
Alternative Educati	on School:	No	Financial Hardship		3,559,634.59				
Addition to Exis	sting Site:	No	Total Project Cost		\$7,206,588.00				

ATTACHMENT B

HIST	HISTORY OF PROJECT COST AND APPORTIONMENT					
	Fund Code	Proposition	Previously Authorized	Authorized This Action	State Apportionment This Action	
State Share						
New Construction/Additional Grant	051-500	51	\$	\$3,603,294.00	\$3,603,294.00	
District Share						
Cash Contribution				43,659.41		
Financial Hardship	051-500	51		3,559,634.59	3,559,634.59	
Total			\$	\$7,206,588.00	\$7,162,928.59	

Funding Source(s): Proposition 51 Bonds/2016-Nov.

The District is required to submit a valid Fund Release Authorization (Form SAB 50-05) within 18 months of the date of the apportionment; otherwise, the apportionment will be rescinded without further board action.

Provide that the State portion of any and all project savings realized from the funding of this Facility Hardship Program project must be returned to the State.

In the event local bond proceeds become available prior to the District's submittal of the final Expenditure Report for the project, the District shall apply any available proceeds to the Financial Hardship grant provided.

The District qualifies for financial hardship pursuant to SFP Regulation Section 1859.81(c)(5). The District has demonstrated it is financially unable to provide all or a part of the matching funds and is levying the developer fees or equal alternative revenue source justified by law. The District qualifies for financial hardship using "other evidence of reasonable effort as approved by the SAB" on February 26, 2020.

The District shall ensure that it is in compliance with all applicable laws, regulations and certifications it made on the program forms.

Based on the Board's action on June 5, 2017, this project is subject to the Grant Agreement submittal pursuant to School Facility Program Regulation Section 1859.90.4.

The District is responsible for ensuring that the project is compliant with Prevailing Wage Monitoring and/or Labor Compliance Program requirements at the time construction contracts are executed and/or construction commenced.



(Rev. 1)

FACILITY HARDSHIP / REHABILITATION PROGRAM

SCHOOL DISTRICT DATA

School District: <u>Greenfield Union Elementary</u> Application Number: <u>58/66035-00-002</u> Total District Enrollment: <u>3,550</u> County: <u>Monterey</u> School Name: <u>Mary Chapa Academy</u> Project Grade Level: <u>K-6</u> Financial Hardship: <u>Yes</u>

The District qualifies for financial hardship pursuant to SFP Regulation Section 1859.81(c)(1). The District has demonstrated it is financially unable to provide all or a part of the matching funds and is levying the developer fees or equal alternative revenue source justified by law. The District's outstanding bonded indebtedness (as of April 15, 2020) is at least 60 percent of its total bonding capacity.

TYPE OF REQUEST

State Allocation Board (Board) approval for placement on the Unfunded List (Lack of AB 55 Loans) for a School Facility Program (SFP) Facility Hardship replacement project.

Estimated Total Project Cost: \$352,640.00 Estimated Cost to the State: \$291,913.70

DESCRIPTION

DESCRIPTION OF HEALTH AND SAFETY THREAT

The fire alarm system at Mary Chapa Academy has failed and is no longer reliable to provide warning in case of a fire. The system has consistently malfunctioned, generating multiple false alarms over the past several years. There are indications of rewiring between panels as a stop-gap measure, however this does not allow the panels to operate as a coordinated system in the event of a fire. The system does not meet current fire codes and the extensive failures throughout multiple components of the system indicate that the system cannot be retrofitted. According to a report by ACIES Engineering, dated January 16, 2019, "Nuisance tripping events have been reported by District staff during rainy periods. This is indicative of the signal line circuit cable not being appropriate for the environment for which it is installed," and "The existing conditions represent an imminent health and life-safety hazard."

SCOPE OF PROJECT

The scope of this project includes the replacement of the fire alarm system in multiple buildings on the site.

STATUS OF SCHOOL SITE

Construction is expected to begin in the Spring of 2021. The project is anticipated to be completed during the Summer of 2021.

QUALIFYING CRITERIA

GOVERNMENT/STATE LEVEL CONCURRENCE

The Greenfield City Fire Department has provided written concurrence from their Fire Chief supporting the industry specialist's findings and recommended work to mitigate the health and safety threat.

Staff Supports the District's Request: Yes

SITE VISIT COMPLETED BY STAFF

Staff accepted detailed reports from an industry specialist and photographs in lieu of a site visit.

<u>AUTHORITY</u>

See Attachment A

RECOMMENDATIONS

- 1. Approve the District's request for an unfunded approval for the replacement of the fire alarm system at the Mary Chapa Academy site, pursuant to SFP Regulation Section 1859.83(e) as shown on Attachment B.
- 2. Provide that the State portion of any and all savings which may be realized from the funding of this Facility Hardship project must be returned to the State.

ATTACHMENT A

<u>AUTHORITY</u>

Education Code (EC) Section 17075.10(a) states:

A school district may apply for hardship assistance in cases of extraordinary circumstances. Extraordinary circumstances may include, but are not limited to, the need to repair, reconstruct, or replace the most vulnerable school facilities that are identified as a Category 2 building, as defined in the report submitted pursuant to Section 17317, determined by the department to pose an unacceptable risk of injury to its occupants in the event of a seismic event.

SFP Regulation Section 1859.82 states, "A district is eligible for facility hardship funding to repair, replace, or construct new classrooms and related facilities if the district demonstrates there is an unmet need for pupil housing or the condition of the facilities, or the lack of facilities, is a threat to the health and safety of the pupils."

SFP Regulation Section 1859.82(a)(1) provides for Facility Hardship grant funding when: The facilities are needed to ensure the health and safety of the pupils if the district can demonstrate to the satisfaction of the Board that the health and safety of the pupils is at risk. Factors to be considered by the Board shall include the close proximity to a major freeway, airport, electrical facility, high power transmission lines, dam, pipeline, industrial facility, adverse air quality emission or other health and safety risks, including structural deficiencies required by the DSA to be repaired, seismic mitigation of the Most Vulnerable

Category 2 Buildings as verified by the DSA, traffic safety or because the pupils reside in remote areas of the district and transportation to existing facilities is not possible or poses a health and safety risk.

SFP Regulation Section 1859.82(a)(1)(A)(1) states,

If the total cost to remain in the classroom or related facility is 50 percent or less than the Current Replacement Cost, the district may qualify for either grant below, as applicable:

- a. Modernization Excessive Cost Hardship Grant for Rehabilitation Costs pursuant to Section 1859.83(e), or
- b. A grant not to exceed 50 percent of the cost estimate that has been reviewed and approved by the OPSC and approved by the Board for seismic repair.

Regulation Section 1859.83(e) states:

Excessive Cost for rehabilitation of facilities the Board has determined are a health and safety risk to the pupils pursuant to Section 1859.82(a)(1) and the cost/benefit analysis to mitigate the problem and remain in the facility is less than 50 percent of the Current Replacement Cost of the facility. The cost/benefit analysis shall not include increased costs associated with high performance related costs or components, with the exception of those high performance components that were pre-existing in the classroom or related facility. If the district qualifies, the district is eligible for funding of Rehabilitation Costs as a modernization project. If the Approved Application is received on or before April 29, 2002, the grant amount provided is 80 percent of the amount of the cost estimate required in Section 1859.82(a)(1) that has been reviewed by the

ATTACHMENT A

OPSC and approved by the Board. If the Approved Application is received after April 29, 2002, the grant amount provided is 60 percent of the amount of the cost estimate required in Section 1859.82(a)(1) that has been reviewed by the OPSC and approved by the Board. An additional grant may be provided for high performance incentive pursuant to Section 1859.77.4 provided that the high performance points attained are related to the scope of the Facility Hardship project. For any project funded in whole or in part from Proposition 47 or Proposition 55 for which the construction contract is awarded prior to January 1, 2012, the district may be eligible for the funding provided to initiate and enforce a LCP as prescribed in Section 1859.78.1(a). For any project for which the construction contract is awarded on January 1, 2012 through June 19, 2014, the grant may be adjusted in the manner prescribed in Section 1859.78.1(b) and subject to the limitations established in Section 1859.78.1(c).

SAB Meeting: September 30, 2020

Modernization – Adjusted Grant Approval

SCHOOL DISTRICT DATA

Application No: 58/66035-00-002 School District: Greenfield Union Elementary

County:

School Name:

Monterey Mary Chapa Academy

PROJECT DATA

Type of Project:	Elementary School	Application Filing Basis:	Site Specific
Pupils Assigned (Under 50 Yrs) K-6:			
7-8:		Recommended Acres:	15.1
9-12:		Existing Acres:	17.5
Non-Severe:			
Severe:			
Financial Hardship Requested:	Yes		
Alternative Education School:	No		

ADJUSTED GRANT DATA PROJECT FINANCING Rehabilitation \$211,584.00 **State Share** \$211,584.00 211,584.00 This Project Total State Share (60%) **District Share (40%)** 141,056.00 **District Share** \$352,640.00 **Total Project Cost Cash Contribution** 60,726.30 80,329.70 **Financial Hardship** \$352,640.00 **Total Project Cost**

HISTORY OF PROJECT COST AND APPORTIONMENT

State Share	Fund Code	Proposition	Previously Authorized	Authorized This Action	Approval This Action
Modernization/Additional Grant	051-570	51	\$120,494.55		
Modernization/Additional Grant	951-570	51	ψ120,+04.00	\$91,089.45	\$91,089.45
District Share	731-370	51		ψ91,009. 4 0	ψ91,009.40
Cash Contribution				60,726.30	
Financial Hardship	051-570	51	80,329.70		
Total		-	\$200,824.25	\$151,815.75	\$91,089.45

Funding Source(s): Proposition 51 Bonds/2016-Nov.

Pursuant to the Board's action on March 11, 2009, this application has been approved and placed on the Unfunded List (Lack of AB 55 Loans). This approval does not constitute a guarantee or commitment of future State funding.

The District shall ensure that it is in compliance with all applicable laws, regulations and certifications it made on the program forms.

Based on the Board's action on June 5, 2017, this project is subject to the Grant Agreement submittal pursuant to School Facility Program Regulation Section 1859.90.4.

The District is responsible for ensuring that the project is compliant with Prevailing Wage Monitoring and/or Labor Compliance Program requirements at the time construction contracts are executed and/or construction commenced.

The District gualifies for financial hardship pursuant to SFP Regulation Section 1859.81(c)(1). The District has demonstrated it is financially unable to provide all or a part of the matching funds and is levying the developer fees or equal alternative revenue source justified by law. The District's outstanding bonded indebtedness (as of April 15, 2020) is at least 60 percent of its total bonding capacity.



September 30, 2020

Infundad

State of California State Allocation Board Full-Day Kindergarten Facilities Grant Program

This Resolution of the State Allocation Board (hereafter referred to as the "Board") is applicable to the appropriate sections of the Education Code and is described and filed in the office of the Executive Officer and will be made available to all interested parties as the Resolution pertains to the documents attached hereto. Said documents were acted upon by the Board at its meeting on September 30, 2020.

WHEREAS, the Board has determined to be approvable a number of projects for new construction or retrofit eligibility of kindergarten facilities for school districts, it is making apportionments and/or adjustments for the grant amounts for projects that meet the Board's criteria for the apportionment of grants pursuant to Education Code Section 17375.

NOW THEREFORE, BE IT RESOLVED:

- 1. The Board anticipates that the school district(s) will pay certain capital expenditures in connection with some or all of the project(s) cost.
- 2. The Board, acting on behalf of the State, hereby declares that it is the State's official intent to use General Fund proceeds that are available for such purpose, consistent with the requirements of law that are in effect at the time the funds are available, to provide grants, in accordance with applicable laws and regulations.
- 3. This Resolution shall be continuously available for inspection by the general public during normal business hours at the office of the Board at 707 Third Street, 6th Floor, West Sacramento, California, commencing within one week after the date of enactment of this Resolution.

I, the undersigned, duly authorized as the Executive Officer of the State Allocation Board, do hereby certify the foregoing to be true and correct, and that this Resolution was adopted at a meeting of said Board on September 30, 2020 at Sacramento, California.

fian f Siderme

Lisa Silverman Executive Officer State Allocation Board

SCHOOL DISTRICT DATA

Application No: 70/61499-00-001 School District: Manzanita Elementary County: Butte School Name: Manzanita Elementary

PROJECT DATA

Type of Project:	New Construction	Application Filing Basis:	Site Specific
Pupils Assigned:	50		
Classroom(s):	2	Recommended Acres:	
Financial Hardship Requested:	Yes	Existing Acres:	
Preference Points:	40		

ADJUSTED GRANT DATA

PROJECT FINANCING

New Construction	\$ 609,850.00	State Share	
Automatic Fire Detection/Alarm	750.00	This Project	\$831,508.00
Site Development	213,448.00		
Project Assistance	7,460.00	District Share	
Total State Share (50%)	831,508.00	Cash Contribution	
District Share (50%)	831,508.00	Financial Hardship	831,508.00
Total Project Cost	\$ 1,663,016.00	Total Project Cost	\$ 1,663,016.00

HISTORY OF PROJECT COST AND APPORTIONMENT

	Fund Code	Previously Authorized	Authorized This Action	Apportionment This Action
State Share				
New Construction/Additional Grant	1027-1819	\$ 841,758.00	\$ (10,250.00)	\$ (10,250.00)
District Share				
Cash Contribution				
Financial Hardship	1027-1819	841,758.00	(10,250.00)	(10,250.00)
Total	-	\$1,683,516.00	\$ (20,500.00)	\$ (20,500.00)

Funding Source: General Fund Full-Day Kindergarten Facilities Grant Program

This project is being amended as a result of the removal of the previously authorized additional grant for automatic sprinkler system, which was not included in the approved plans and specifications.

The District shall ensure that it is in compliance with all applicable laws, regulations and certifications it made on the program forms.

This project is subject to the Grant Agreement submittal pursuant to Regulation Section 1860.17.

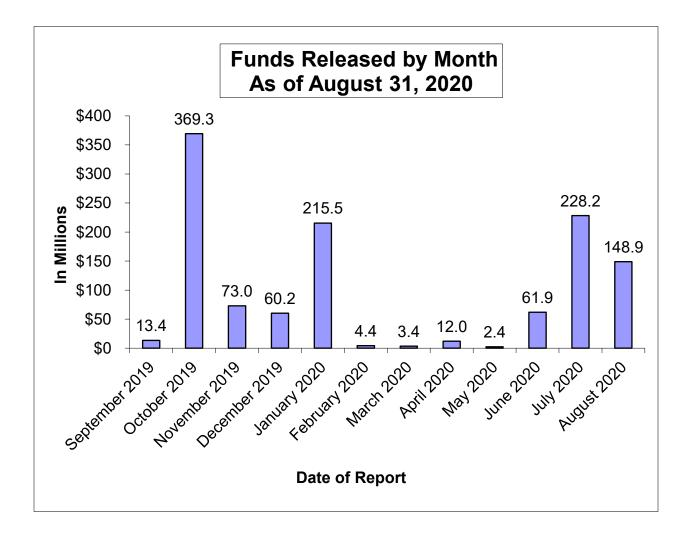
The District is responsible for ensuring that the project is compliant with Prevailing Wage Monitoring and/or Labor Compliance Program requirements at the time construction contracts are executed and/or construction commenced.

The District qualifies for financial hardship pursuant to Regulation Section 1860.14(a)(3). The District has demonstrated it is financially unable to provide all or a part of the matching funds and is levying the developer fees or equal alternative revenue source justified by law. The District's total bonding capacity (as of August 13, 2019) is \$5 million or less.

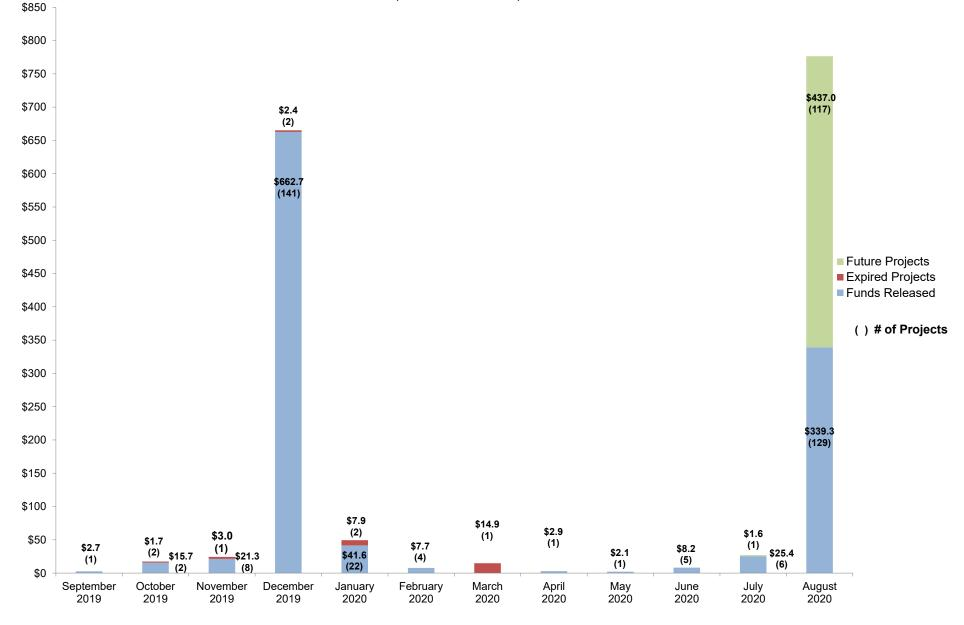
Advance funds in the amount of \$243,940.00 were previously released to the District. The remaining funds in the amount of \$1,419,076.00 (\$1,663,016.00 less advance funds released and available district contribution) will be released by OPSC upon the receipt of a valid, signed Grant Agreement as specified in Regulation Section 1860.17 and a complete Fund Release Request (Form SAB 70-02).

REPORT OF THE EXECUTIVE OFFICER State Allocation Board Meeting, September 30, 2020

STATUS OF FUND RELEASES



Status of School Facility Program Apportionments Set to Expire due to Time Limit on Fund Release, as of August 26, 2020 SAB (in millions of dollars)



SCHOOL FACILITY PROGRAM Available Funds (in Millions) As of September 30, 2020

	Prop. 51 - \$7 Billion - November 2016									
Program	Original Bond Allocation	Remaining Bond Authority as of August 26, 2020	Estimated Approvals for September 30, 2020	Special Items/PIF	Administrative Costs Adjustment	Remaining Bond Authority as of September 30, 2020 (excludes Unfunded Approvals)	Accumulated Unfunded Approvals as of August 26, 2020	Estimated Unfunded Approvals for September 30, 2020	Special Items/PIF	Remaining Bond Authority as of September 30, 2020 (includes Unfunded Approvals)
New Construction	\$3,000.0	\$1,537.9				\$1,537.9	-\$585.8	-\$16.1		\$936.0
Modernization	3,000.0	2,103.6				2,103.6	-364.5	-10.3		1,728.8
Career Technical Education	500.0	277.0				277.0	-7.9			269.1
Charter School	500.0	421.2				421.2	-420.9	0.1		0.4
SUBTOTAL	\$7,000.0	\$4,339.7	\$0.0	\$0.0	\$0.0	\$4,339.7	A -\$1,379.1	A -\$26.3	\$0.0	\$2,934.3
	Prop. 1D - \$7.3 Billion - November 2006									
Program	Original Bond Allocation	Remaining Bond Authority as of August 26, 2020	Estimated Approvals for September 30, 2020	Special Items/PIF	G Administrative Costs Adjustment	Remaining Bond Authority as of September 30, 2020 (excludes Unfunded Approvals)	Accumulated Unfunded Approvals as of August 26, 2020	Estimated Unfunded Approvals for September 30, 2020	Special Items/PIF	Remaining Bond Authority as of September 30, 2020 (includes Unfunded Approvals)
New Construction	\$1,900.0	\$5.4				\$5.4				\$5.4
Seismic Repair		2.7				2.7	-\$2.7			0.0
Modernization	3,300.0	2.2				2.2	-0.7			1.5
Career Technical Education	500.0	18.6				18.6				18.6
High Performance Schools	100.0	0.7				0.7				0.7
Overcrowding Relief	1,000.0	1.5				1.5				1.3
Charter School	500.0	152.2				152		0.6		10.4
Joint Use	57.5					0.0				0.0
SUBTOTAL	\$7,357.5	\$183.3	\$0.0	\$0.0	\$0.0	\$183.3	A -\$146.0	\$0.6	\$0.0	\$37.9
	Prop. 55 - \$10 Billion - March 2004									
D	Original Bond	Remaining Bond	Estimated Approvals	0 111 (DIE	Administrative Costs	Remaining Bond Authority as of September 30, 2020	Accumulated	Estimated Unfunded		Remaining Bond Authority as of

Program	Original Bond Allocation	Remaining Bond Authority as of August 26, 2020	Estimated Approvals for September 30, 2020	Special Items/PIF	Administrative Costs Adjustment	Remaining Bond Authority as of September 30, 2020 (excludes Unfunded Approvals)			Special Items/PIF	Remaining Bond Authority as of September 30, 2020 (includes Unfunded Approvals)
New Construction	\$4,965.8	c \$3.7	D			\$3.7	-\$0.8			\$2.9 F
Modernization	2,250.0	0.2				0.2				0.2
Critically Overcrowded Schools	2,440.0	0.0				0.0				0.0
Charter School	300.0	19.2				19.2	-12.3			6.9 F
Joint Use	66.7	e 0.0				0.0				0.0
SUBTOTAL	\$10,022.5	\$23.1	\$0.0	\$0.0	\$0.0	\$23.1	A -\$13.1	\$0.0	\$0.0	\$10.0
TOTAL PAGE 1	\$24,380.0	\$4,546.1	\$0.0	\$0.0	\$0.0	\$4,546.1	-\$1,538.2	-\$25.7	\$0.0	\$2,982.2

A. Balance of bonding authority excludes unfunded approvals.

B. The original bond allocation of \$29 million augmented by \$21 million from Prior Bond Funds to Joint Use at the 06/27/07 SAB meeting and \$7.5 million at the 7/23/08 SAB meeting pursuant to Assembly Bill 127, Chapter 35, Statutes of 2006 (Perata/Nunez).

C. The original bond allocation of \$4,960,000,000 augmented by \$5,831,911 from Prior Bonds at the 10/6/2010 SAB meeting.

D. It includes the transfer of Critically Overcrowded School Facilities Program Funds to New Construction (transfers in Prop. 55 includes: \$268.8 million approved at the 1/25/2006 SAB meeting, \$318.3 million approved at the 9/23/2009 SAB meeting, \$225 million approved at the 1/25/2010 SAB meeting, \$211.7 million approved at the 12/15/2010 SAB meeting, \$145 million at the 4/25/2012 SAB meeting, \$30.4 million after the 3/20/2013 SAB meeting, and \$32.297 after the 3/26/2014 SAB meeting per SFP Regulation Sections 1859.154 (c)).

E. Original bond allocation of \$50,000,000 augmented by \$15,547,233 from the State School Building Aid Fund at the 2/28/2007 SAB meeting and by \$1,232,224 from Prior Bonds at the 10/6/2010 SAB meeting.

F. Total authority is not available at this time due to outstanding accounts receivable. For Proposition 1D, \$97,452.24 for New Construction, \$28,043.81 for Charter, \$265,626.00 for Modernization, and \$16,861.16 for Overcrowding Relief. For Proposition 55, \$161,315.00 for New Construction and \$815,461.50 for Charter.

SCHOOL FACILITY PROGRAM

Available Funds (in Millions) As of September 30, 2020

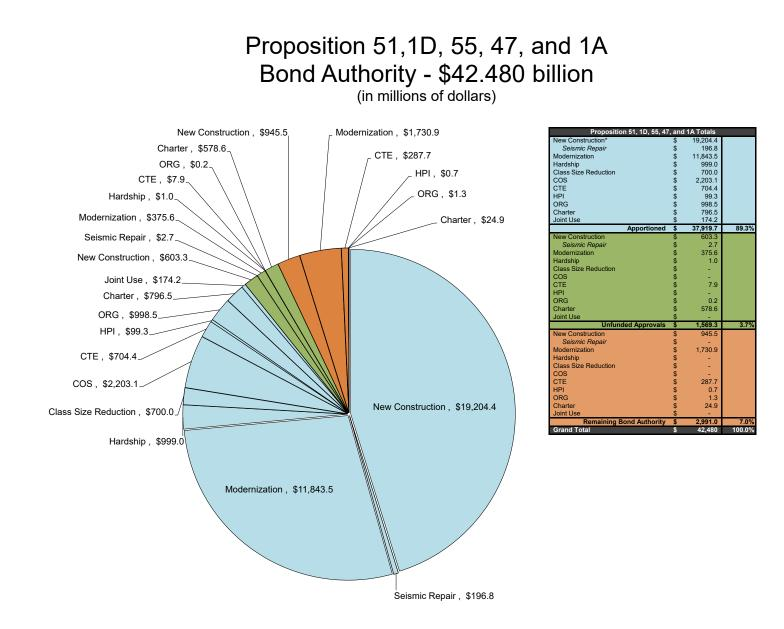
	Prop. 47 - \$11.4 Billion - November 2002									
Program	Original Bond Allocation	Authority as of	Estimated Approvals for September 30, 2020	Special Items/PIF	Administrative Costs Adjustment	Remaining Bond Authority as of September 30, 2020 (excludes Unfunded Approvals)	Unfunded Approvals		Special Items/PIF	Remaining Bond Authority as of September 30, 2020 (includes Unfunded Approvals)
New Construction	\$6,250.0	\$1.2				\$1.2				\$1.2
Modernization	3,300.0	0.5				0.5	-\$0.1			0.4
Critically Overcrowded Schools	1,700.0	0.0				0.0				0.0
Charter School	100.0	10.9				10.9	-3.7			7.2
Joint Use	50.0	0.0				0.0				0.0
SUBTOTAL	\$11,400.0	\$12.6	\$0.0	\$0.0	\$0.0	\$12.6	A -\$3.8	\$0.0	\$0.0	\$8.8

				Prop. 1A - \$6.7 Billio	on - November 1998					
Program	Original Bond Allocation	Authority as of	Estimated Approvals for September 30, 2020	Special Items/PIF	Administrative Costs Adjustment	Remaining Bond Authority as of September 30, 2020 (excludes Unfunded Approvals)	Accumulated Unfunded Approvals as of August 26, 2020	Estimated Unfunded Approvals for September 30, 2020	Special Items/PIF	Remaining Bond Authority as of September 30, 2020 (includes Unfunded Approvals)
New Construction	\$2,900.0	\$0.6				\$0.6	-\$0.6			\$0.0
Modernization	2,100.0	0.0				0.0				0.0
Hardship	1,000.0	1.0				1.0	-1.0			0.0
Class Size Reduction	700.0	0.0				0.0				0.0
SUBTOTAL	\$6,700.0	\$1.6	\$0.0	\$0.0	\$0.0	\$1.6	а -\$1.6	\$0.0	\$0.0	\$0.0
TOTAL PAGE 2	\$18,100.0	\$14.2	\$0.0	\$0.0	\$0.0	\$14.2	-\$5.4	\$0.0	\$0.0	\$8.8
TOTAL FROM PAGE 1	\$24,380.0	\$4,546.1	\$0.0	\$0.0	\$0.0	\$4,546.1	-\$1,538.2	-\$25.7	\$0.0	\$2,982.2
GRAND TOTAL	\$42,480.0	\$4,560.3	\$0.0	\$0.0	\$0.0	\$4,560.3	-\$1,543.6	-\$25.7	\$0.0	\$2,991.0

Full-Day Kindergarten Facilities Grant Program (FDKFGP)

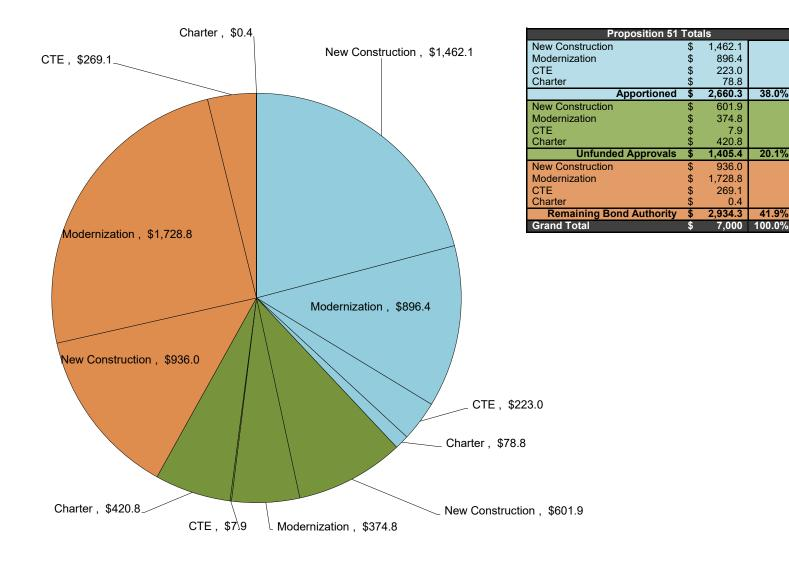
		Remaining Bond	Estimated Approvals	Miscellaneous	Remaining Authority						
Program	Appropriation	Authority as of	for	Adjustments for	as of September 30,						
		August 26, 2020	September 30, 2020	September 30, 2020	2020						
Chapter 32, Statutes of 2018 (AB											
1808) - Full-Day Kindergarten (FY	\$100.0	\$0.2			\$0.2						
18/19)											
TOTAL	\$100.0	\$0.2	\$0.0	\$0.0	\$0.2						

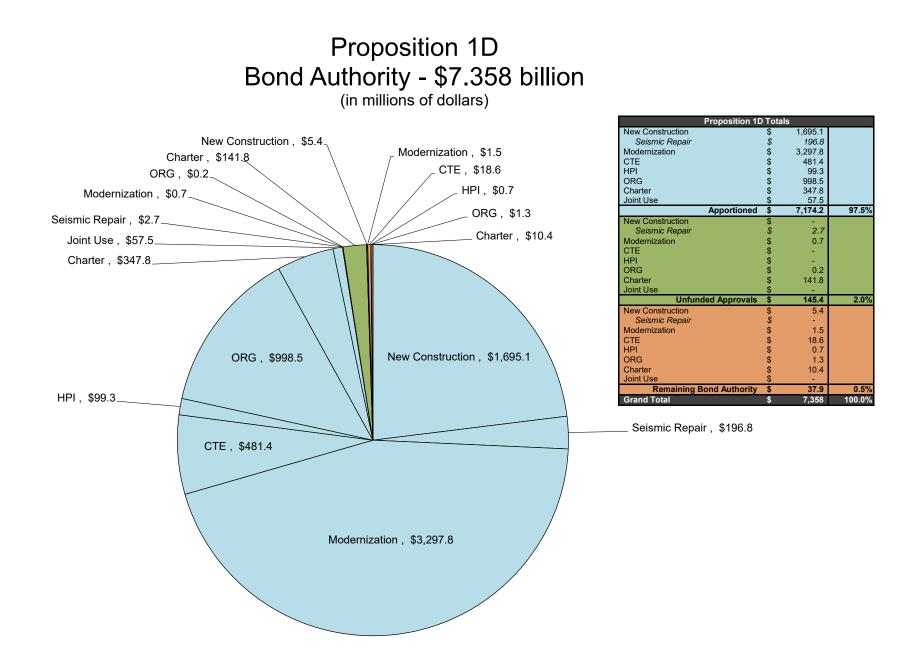
A. Balance of Bonding Authority Excludes Unfunded Approvals.



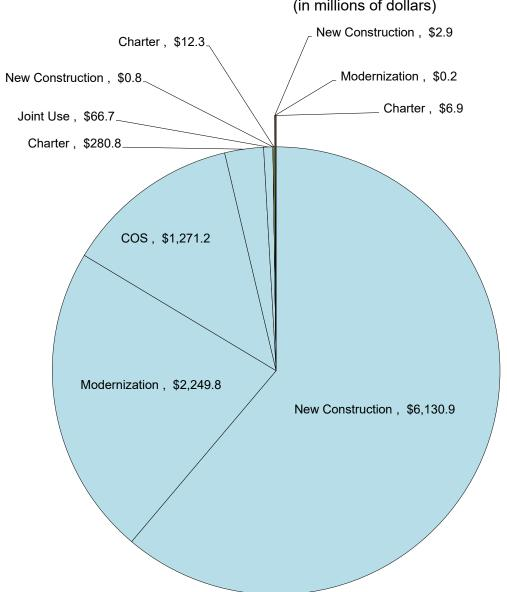
*Includes Energy Efficiency, Small High Schools, Seismic Repair, and the transfer of Critically Overcrowded School Facilities Program Funds to New Construction (\$700 million and \$68.1 million from Prop. 47; \$268.8 million, \$318.3 million, \$225 million, \$211.7 million, \$145 million, and \$30.4 million from Prop. 55). Also, Prop 55 includes \$5.8 million from the Lease Purchase Program on October 6, 2010.

Proposition 51 Bond Authority - \$7.000 billion (in millions of dollars)





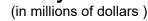
Proposition 55 Bond Authority - \$10.023 billion (in millions of dollars)

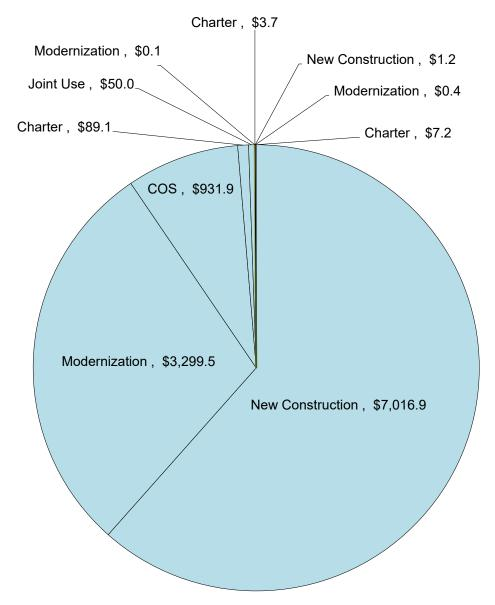


Proposition 55	I Ota	lis	
New Construction	\$	6,130.9	
Modernization	\$	2,249.8	
COS	\$	1,271.2	
Charter	\$	280.8	
Joint Use	\$	66.7	
Apportioned	\$	9,999.4	99.8%
New Construction	\$	0.8	
Modernization	\$	-	
COS	\$	-	
Charter	\$	12.3	
Joint Use	\$	-	
Unfunded Approvals	\$	13.1	0.1%
New Construction	\$	2.9	
Modernization	\$	0.2	
COS	\$	-	
Charter	\$	6.9	
Joint Use	\$	-	
Remaining Bond Authority	\$	10.0	0.1%
Grand Total	\$	10,023	100.0%

Drange itige EE Totale

Proposition 47 Bond Authority - \$11.400 billion

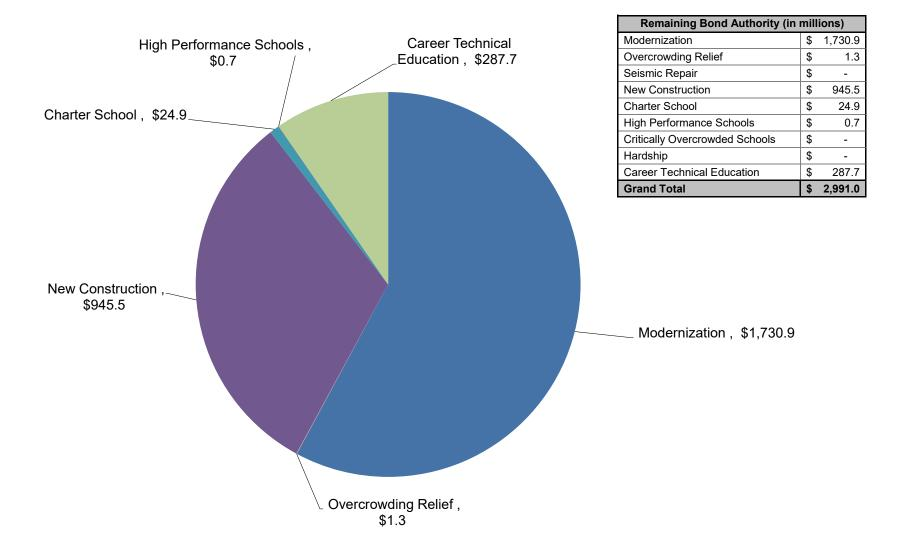




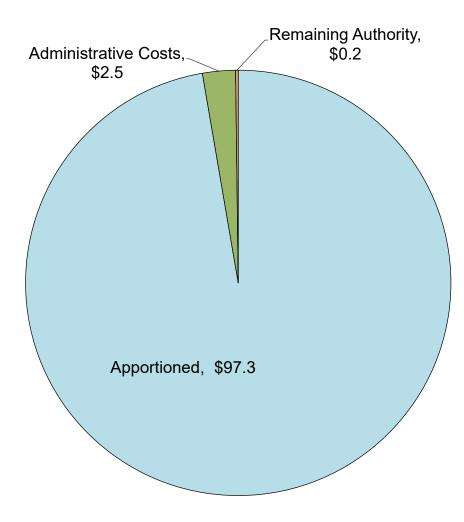
Proposition 47	Tot	als	
New Construction	\$	7,016.9	
Modernization	\$	3,299.5	
COS	\$	931.9	
Charter	\$	89.1	
Joint Use	\$	50.0	
Apportioned	\$	11,387.4	99.9%
New Construction	\$	-	
Modernization	\$	0.1	
COS	\$	-	
Charter	\$	3.7	
Joint Use	\$	-	
Unfunded Approvals	\$	3.8	0.0%
New Construction	\$	1.2	
Modernization	\$	0.4	
COS	\$	-	
Charter	\$	7.2	
Joint Use	\$	-	
Remaining Bond Authority	\$	8.8	0.1%
Grand Total	\$	11,400	100.0%

Remaining Bond Authority - \$3,015.1 million

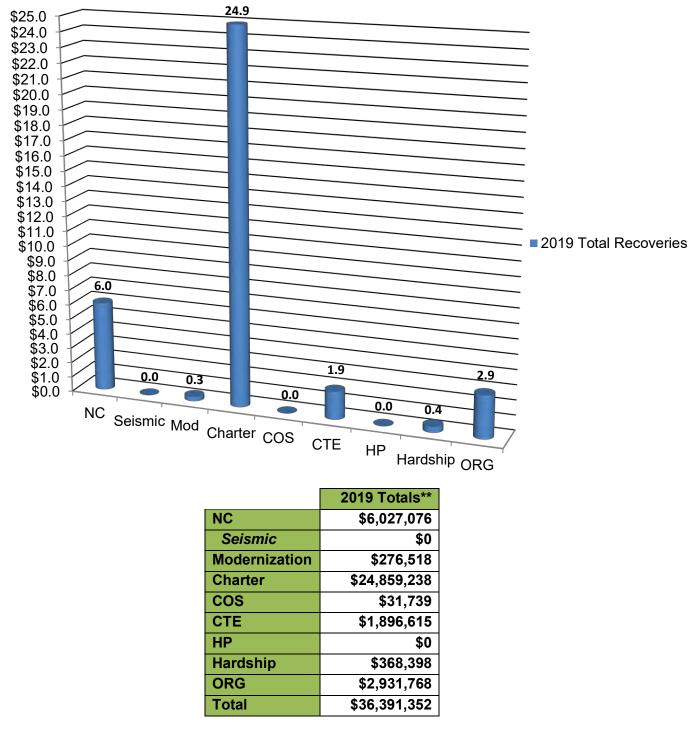
(by program, in millions) As of September 30, 2020 SAB



Full-Day Kindergarten Facilities Grant Program (FDKFGP) FY 2018/2019 Authority - \$100 million



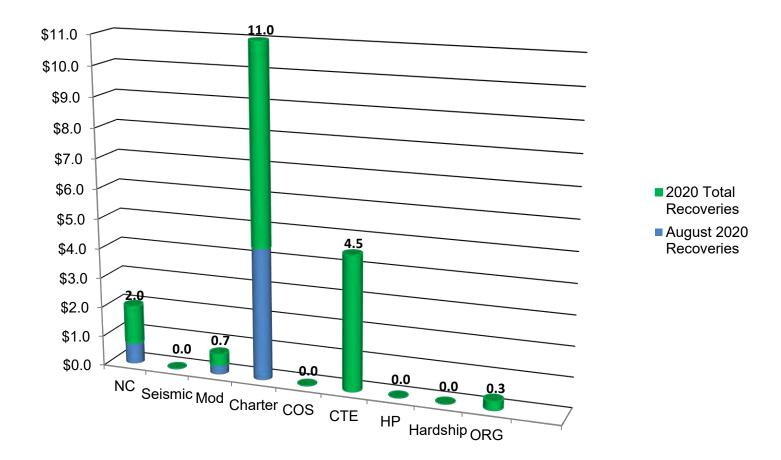
Fund Recoveries* – 2019 (Totals represented in millions of dollars)



*Includes bond proceeds returned (authority may not be available) to the program through reductions to cost incurred, close-outs, loan repayments, rescissions and special education local plan area transfers.

** 2019 Totals does not reflect any reallocation of authority. For current availability of bond authority, see Status of Funds.

Fund Recoveries* – as of August 26, 2020 SAB (Totals represented in millions of dollars)



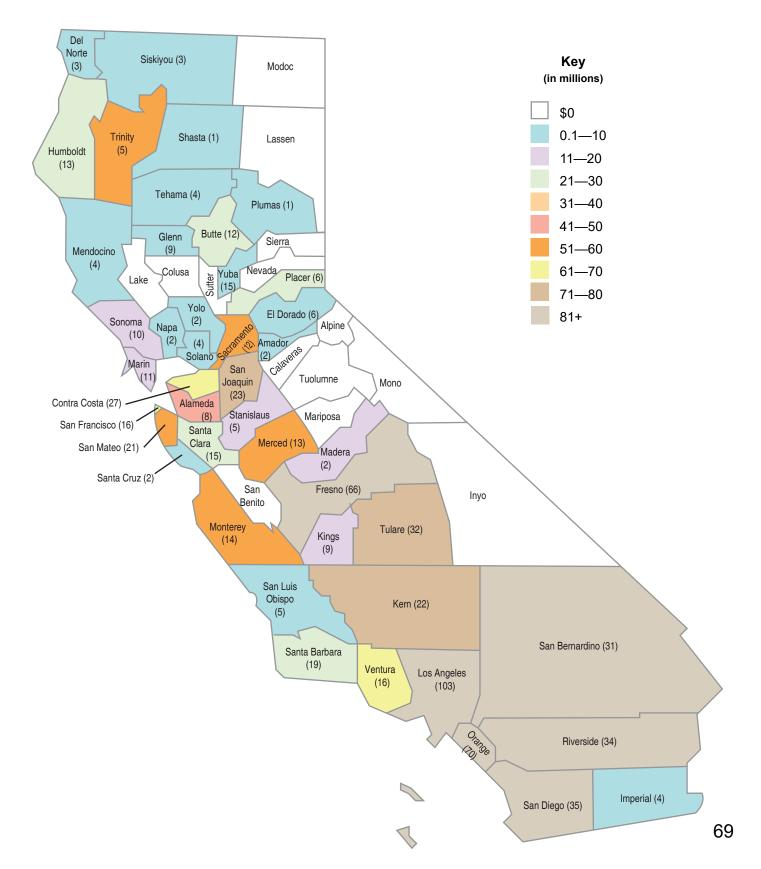
August 2020	1A	47	55	1D	51	August Totals	2020 Totals**
NC	\$0	\$448,081	\$163,494	\$64,933	\$0	\$676,508	\$1,990,154
Seismic	\$0	\$0	\$0	\$0	\$0	\$0	\$0
Modernization	\$0	\$0	\$0	\$265,626	\$0	\$265,626	\$652,438
Charter	\$0	\$8,887	\$64,939	\$4,302,588	\$0	\$4,376,414	\$11,042,935
COS	\$0	\$0	\$0	\$0	\$0	\$0	\$0
CTE	\$0	\$0	\$0	\$0	\$0	\$0	\$4,467,787
HP	\$0	\$0	\$0	\$0	\$0	\$0	\$0
Hardship	\$0	\$0	\$0	\$0	\$0	\$0	\$0
ORG	\$0	\$0	\$0	\$16,861	\$0	\$16,861	\$289,917
Total						\$5,335,409	\$18,443.231

*Includes bond proceeds returned (authority may not be available) to the program through reductions to cost incurred, close-outs, loan repayments, rescissions and special education local plan area transfers.

** 2020 Totals does not reflect any reallocation of authority. For current availability of bond authority, see Status of Funds.

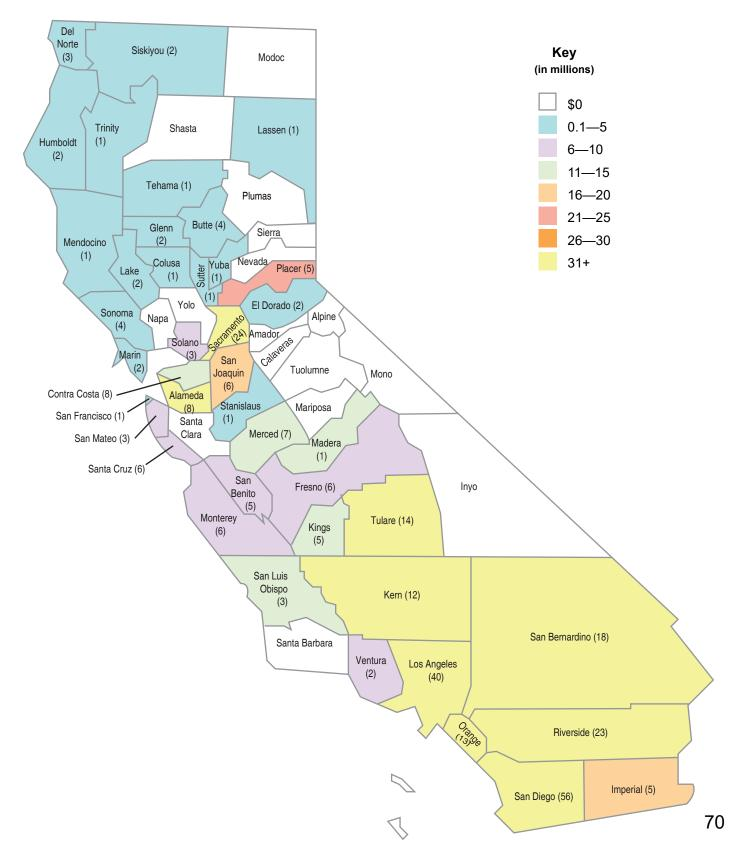
School Facility Program Proposition 51 Apportionments by County

The graphic below displays the amount Apportioned (\$2,319.9 million) for 717 School Facility Program projects from 252 school districts as of August 31, 2020. The data includes only bond authority provided by Proposition 51 approved by voters in November 2016.



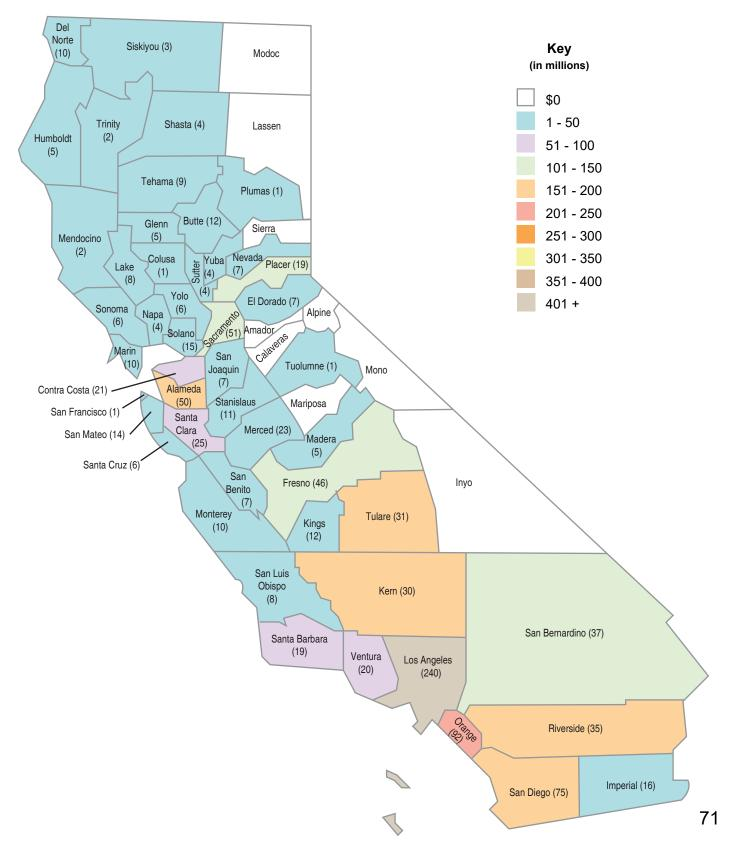
School Facility Program Proposition 51 Unfunded Approvals by County

The graphic below displays the amount of Unfunded Approvals (\$950.0 million) for 284 School Facility Program projects from 128 school districts as of August 31, 2020. The data includes only bond authority provided by Proposition 51 approved by voters in November 2016.



School Facility Program Proposition 51 Current Workload by County

The graphic below displays the Office of Public School Construction's Workload List for New Construction and Modernization (\$2,887.8 million) for 1,016 School Facility Program projects from 284 school districts as of August 31, 2020. The projects are anticipated to be allocated from bond authority provided by Proposition 51 approved by voters in November 2016.



Proposition 51 Distribution As of 8/31/2020

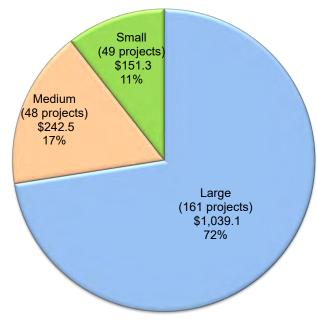
	Apportioned	<u>Apportioned</u>	<u>Unfunded</u>	<u>Unfunded</u>	Workload	<u>Workload</u>
County	Project	Dollar Amount	Project	Dollar Amount	Project	Dollar Amount
5	Count		Count		Count	
Alameda	8	\$44,887,006.00	8	\$39,254,411.00	50	\$163,251,918.00
Alpine	0	\$0.00	0	\$0.00	0	\$0.00
Amador	2	\$5,892,241.00	0	\$0.00	0	\$0.00
Butte	12	\$28,533,807.00	4	\$4,727,185.00	9	\$12,277,412.60
Calaveras	0	\$0.00	0	\$0.00	0	\$0.00
Colusa	0	\$0.00	1	\$1,640,446.00	1	\$1,771,024.80
Contra Costa	27	\$61,402,523.56	8	\$14,695,519.00	21	\$61,637,039.00
Del Norte	3	\$733,128.60	3	\$1,223,103.00	10	\$3,587,716.55
El Dorado	6	\$4,841,288.00	2	\$3,263,653.00	7	\$16,929,539.80
Fresno	66	\$198,874,073.45	6	\$8,784,558.00	46	\$122,052,529.85
Glenn	9	\$9,663,158.00	2	\$5,448,291.00	5	\$7,070,921.80
Humboldt	13	\$29,927,853.04	2	\$4,390,060.40	5	\$3,264,051.45
Imperial	4	\$6,966,138.00	5	\$20,850,409.00	16	\$36,003,948.15
Inyo	0	\$0.00	0	\$0.00	0	\$0.00
Kern	22	\$93,071,931.51	12	\$32,487,625.42	30	\$160,693,275.45
Kings	9	\$16,989,219.00	5	\$13,003,088.00	12	\$18,984,142.25
Lake	0	\$0.00	2	\$1,372,524.00	8	\$10,750,448.20
Lassen	0	\$0.00	1	\$38,056.00	0	\$0.00
Los Angeles	103	\$270,052,527.73	57	\$221,173,929.33	224	\$576,504,748.90
Madera	2	\$13,169,499.00	1	\$12,030,816.00	5	\$41,671,783.70
Marin	11	\$16,937,115.00	2	\$1,831,782.00	10	\$16,596,665.20
Mariposa	0	\$0.00	0	\$0.00	0	\$0.00
Mendocino	4	\$2,740,152.00	1	\$1,496,185.00	2	\$2,557,723.20
Merced	13	\$52,729,176.00	7	\$12,589,711.00	23	\$44,181,268.40
Modoc	0	\$0.00	0	\$0.00	0	\$0.00
Mono	0	\$0.00	0	\$0.00	0	\$0.00
Monterey	14	\$53,481,385.47	6	\$8,532,544.25	10	\$31,247,550.80
Napa	2	\$8,989,320.00	0	\$0,032,044.20	4	\$10,717,371.00
Nevada	0	\$0,969,320.00	0	\$0.00	7	\$6,996,559.95
Orange	70	\$401,583,655.56	13	\$106,035,100.19	92	\$235,335,321.00
Placer	6	\$23,409,757.00	5	\$22,468,868.00	92 19	\$114,235,840.15
Plumas	1	\$526,164.00	0	\$22,400,000.00	17	\$2,881,602.00
Riverside	34	\$108,890,040.00	23	\$121,976,355.02	35	\$165,239,225.00
Sacramento	12	\$54,111,623.96	23	\$68,951,647.00	51	\$105,239,225.00
San Benito	0	\$0.00	5	\$7,799,228.32	7	\$32,248,847.40
San Bernardino	31	\$109,259,350.66	18	\$38,024,754.00	37	\$110,880,962.60
San Diego	35	\$208,070,409.88	10	\$56,094,263.00	75	\$198,934,443.10
San Francisco	16	\$67,518,869.11	14	\$1,849,363.00	10	\$1,522,603.20
San Joaquin	23			\$1,649,303.00	7	\$27,478,759.80
	5	\$79,418,264.00	63		8	
San Luis Obispo	21	\$5,222,822.32		\$12,949,659.00		\$15,299,349.00
San Mateo		\$56,214,172.00	3	\$7,603,492.00	13	\$35,333,460.20
Santa Barbara	19	\$29,129,452.50	0	\$0.00	19 25	\$87,385,104.00
Santa Clara	15	\$22,571,327.41	0	\$0.00	25	\$52,191,100.40
Santa Cruz	2	\$511,886.00	6	\$9,889,421.00	6	\$6,326,146.80
Shasta		\$451,339.00	0	\$0.00	4	\$4,965,296.20
Sierra	0	\$0.00	0	\$0.00	0	\$0.00
Siskiyou	3	\$3,182,195.00	2	\$1,402,711.00	3	\$1,929,780.00
Solano	4	\$3,967,897.00	3	\$7,040,879.00	15	\$33,894,180.80

Proposition 51 Distribution As of 8/31/2020

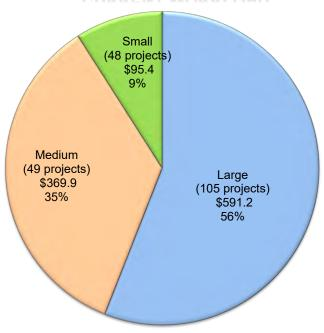
County	Apportioned Project Count	<u>Apportioned</u> Dollar Amount	<u>Unfunded</u> Project Count	<u>Unfunded</u> Dollar Amount	<u>Workload</u> Project Count	<u>Workload</u> Dollar Amount
Sonoma	10	\$11,230,568.00	4	\$4,318,848.00	6	\$12,950,698.60
Stanislaus	5	\$11,061,094.00	1	\$1,861,876.00	11	\$15,784,358.10
Sutter	0	\$0.00	1	\$2,527,280.00	4	\$16,181,200.80
Tehama	4	\$6,813,808.29	0	\$0.00	9	\$19,536,119.75
Trinity	5	\$56,040,582.60	1	\$22,232.00	2	\$7,475,381.00
Tulare	32	\$72,023,459.40	14	\$42,649,097.71	31	\$156,817,736.70
Tuolumne	0	\$0.00	0	\$0.00	1	\$1,990,027.20
Ventura	16	\$65,158,440.00	2	\$7,976,752.00	19	\$47,833,347.40
Yolo	2	\$1,820,253.00	0	\$0.00	6	\$10,417,233.20
Yuba	15	\$1,861,917.00	0	\$0.00	4	\$4,374,651.20
Total	717	\$2,319,930,890.05	284	\$949,998,746.22	1,016	\$2,887,832,434.45

School Facility Program Bond Authority from Proposition 51 (in millions of dollars, as of August 31, 2020) New Construction

APPORTIONED



CURRENT WORKLOAD



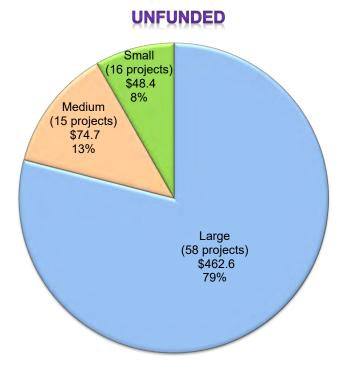
Legend

Small School Districts – ADA < 2,500 pupils

Medium School Districts – ADA > 2,500 pupils < 10,000 pupils

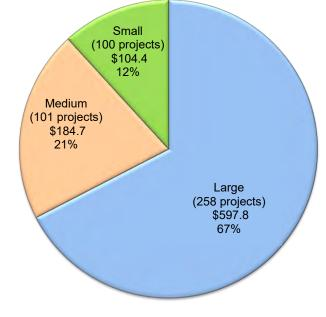
Large School Districts – ADA > 10,000 pupils

District Size (based on 2019/20 Enrollment) (# of projects) (in millions)

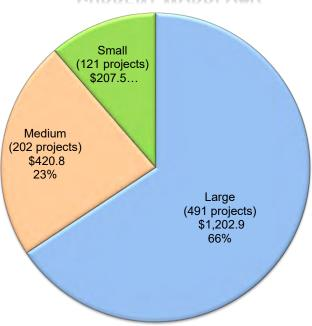


School Facility Program Bond Authority from Proposition 51 (in millions of dollars, as of August 31, 2020) Modernization

APPORTIONED



CURRENT WORKLOAD



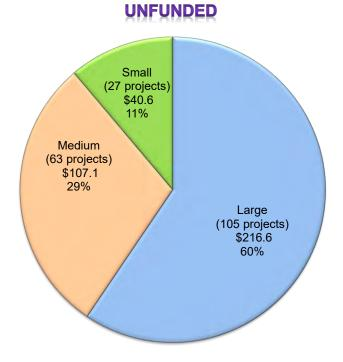
Legend

Small School Districts – ADA < 2,500 pupils

Medium School Districts – ADA > 2,500 pupils < 10,000 pupils

Large School Districts – ADA > 10,000 pupils

District Size (based on 2019/20 Enrollment) (# of projects) (in millions)



Unique School Districts (USD) Receiving Proposition 51 Funds

(As of August 31, 2020)

New Construction

2019/20 Enrollment	School Districts Statewide				
	#	%	Enrollment		
Small – ADA < 2,500 pupils	592	57%	419,625		
Medium – ADA > 2,500 pupils < 10,000 pupils	267	26%	1,371,422		
Large – ADA > 10,000 pupils	175	17%	4,395,231		
	1,034	100%	6,186,278		

Apportioned									
# of USD	Enrollment	\$ Amount	By Size*	Size vs.	Students**				
29	27,377	\$ 151,338,193	24.0%	2.8%	0.4%				
34	189,443	\$ 242,502,844	28.1%	3.3%	3.1%				
58	1,995,440	\$ 1,039,146,539	47.9%	5.6%	32.3%				
121	2,212,260	\$ 1,432,987,576	100.0%	11.7%	35.8%				

Unfunded								
# of USD	Enrollment		\$ Amount	By Size*	Size vs.	Students**		
15	12,848	\$	48,444,326	23.4%	1.5%	0.2%		
14	70,372	\$	74,687,371	21.9%	1.4%	1.1%		
35	1,549,169	\$	462,627,990	54.7%	3.4%	25.0%		
64	1,632,389	\$	585,759,686	100.0%	6.2%	26.4%		

Workload								
# of USD	Enrollment		\$ Amount	By Size*	Size vs.	Students**		
31	36,853	\$	95,416,433	29.0%	3.0%	0.6%		
33	184,046	\$	369,900,700	30.8%	3.2%	3.0%		
43	1,480,165	\$	591,231,850	40.2%	4.2%	23.9%		
107	1,701,064	\$	1,056,548,983	100.0%	10.3%	27.5%		

*Percentage of funding to small, medium or large school districts

** Percentage of funding to small, medium, and large school district vs. all school districts statewide

***Percentage of students statewide

Modernization

2019/20 Enrollment	School Districts Statewide				
	#	%	Enrollment		
Small – ADA < 2,500 pupils	592	57%	419,625		
Medium – ADA > 2,500 pupils < 10,000 pupils	267	26%	1,371,422		
Large – ADA > 10,000 pupils	175	17%	4,395,231		
	1,034	100%	6,186,278		

Apportioned							
# of USD	Enrollment		\$ Amount	By Size*	Size vs.	Students**	
66	58,395	\$	104,428,345	34.9%	6.4%	0.9%	
53	295,384	\$	184,692,089	28.0%	5.1%	4.8%	
70	2,408,157	\$	597,822,880	37.0%	6.8%	38.9%	
189	2,761,936	\$	886,943,315	100.0%	18.3%	44.6%	

Unfunded						
# of USD	Enrollment		\$ Amount	By Size*	Size vs.	Students**
21	20,587	\$	40,613,593	24.1%	2.0%	0.3%
33	152,980	\$	107,070,046	37.9%	3.2%	2.5%
33	1,411,343	\$	216,555,422	37.9%	3.2%	22.8%
87	1,584,910	\$	364,239,060	100.0%	8.4%	25.6%

Workload							
# of USD	Enrollment	\$ Amount	By Size*	Size vs.	Students**		
80	85,410	\$ 207,527,245	33.5%	7.7%	1.4%		
77	414,961	\$ 420,807,082	32.2%	7.4%	6.7%		
82	2,774,742	\$ 1,202,949,125	34.3%	7.9%	44.9%		
239	3,275,113	\$ 1,831,283,452	100.0%	23.1%	52.9%		

REPORT OF THE EXECUTIVE OFFICER State Allocation Board Meeting, September 30, 2020

SCHOOL DISTRICT DATA

School District: <u>Greenfield Union Elementary</u> Application Number: <u>71/66035-00-001</u> Total District Enrollment: <u>3,550</u> County: <u>Monterey</u> School Name: <u>Mary Chapa Academy</u> Project Grade Level: <u>K-8</u> Financial Hardship: <u>Yes</u>

The District qualifies for financial hardship pursuant to Regulation Section 1860.14(b)(1). The District has demonstrated it is financially unable to provide all or a part of the matching funds and is levying the developer fees of equal alternative revenue source justified by law. The District's outstanding bonded indebtedness at the date of request (April 4, 2019) is at least 60 percent of the bonding capacity.

PURPOSE OF REPORT

To present the District's request for the following:

- Allow a change in scope for a Full-Day Kindergarten Facilities Grant Program (FDKFGP) project.
- Approve a time extension to submit the fund release request.

DESCRIPTION

On May 22, 2019, the District received an Apportionment in the amount of \$2,078,434 for a FDKFGP project. The project as originally approved consisted of retrofitting nine existing classrooms adjacent to the Kindergarten playground to be Title 5 compliant Kindergarten classrooms. The site currently has two Title 5 compliant Kindergarten classrooms to house the District's existing full day kindergarten program.

Program regulations require the District to obtain plan approval from the Division of the State Architect (DSA) and the California Department of Education (CDE), and submit a *Fund Release Request* (Form SAB 70-02) to the Office of Public School Construction (OPSC) within 12 months of the Apportionment date.

The District was required to submit CDE and DSA approvals by May 23, 2020. The District has not yet submitted plans to DSA for review as design is not yet completed. The District and its architect have selected a different design from the original design concept that would be more 'in alignment with the District's long-term Facilities Master Plan'. The District submitted an appeal request on May 22, 2020 asking to modify the scope and be granted a time extension to submit the *Fund Release Request* (Form SAB 70-02) by June 30, 2022.

<u>AUTHORITY</u>

See Attachment A.

BACKGROUND

Assembly Bill 1808, the Education Finance: Education Omnibus Trailer Bill, was signed by the Governor on June 27, 2018 and established the FDKFGP, commencing with Education Code Section 17375. The FDKFGP allows school districts that lack the facilities to provide full-day kindergarten to apply for one-time grants to construct new school facilities or retrofit existing facilities for the purpose of providing full-day kindergarten classrooms. Applications may be approved in advance of the District obtaining DSA and CDE approvals.

The Greenfield Union Elementary School District is a K-8 school district located in Greenfield, in Monterey County. The District has five existing school sites. Mary Chapa Academy with a student population of 879, is the District's largest campus.

The District was apportioned for an advance request for FDKFGP funding in May 2019. Around the time this project was approved, the District discovered electrical and fire alarm issues throughout the campus and at two other campuses that posed health and safety risks for students and staff. The District submitted requests in February 2020 and April 2020 for Facility Hardship funding to mitigate these issues. These facility hardship projects, a new construction project, and the FDKFGP project will all be part of the District's long-term Facilities Master Plan. The SAB approved Design funding for the facility hardship projects at the August 26, 2020 meeting.

The District determined that the original location of the retrofit for the nine classrooms as part of the FDKFGP project (rear of the campus), is not practical and would like to move forward with retrofitting nine existing classrooms located at the front of the campus as it is closer to the drop-off/pick-up zone located on El Camino Real. With the changes to the planned design, the District did not meet the deadlines to obtain CDE and DSA approvals.

As a result, the FDKFGP project at Mary Chapa Academy did not meet the required due date to submit CDE and DSA approvals and would have been rescinded on May 22, 2020. However, the status of the project will be determined by the outcome of this appeal request.

Status of the Project

The District is waiting to receive State Allocation Board approvals for this appeal before it will complete the design for the newly proposed combined projects. Once the design is complete, the District will then submit the plans to DSA and CDE for approval.

STAFF ANALYSIS/STATEMENTS

District Position

The District requests approval of a change in scope for the following considerations:

- "The architect, in conjunction with District staff, found that the TK/K programs would be better served at the front of the campus."
- "The current nine classrooms are located at the rear of the campus, far away from the student drop-off/pick-up zone and adjacent to busy on- and off-ramps for CA Hwy 101."

The full text of the District's request is included as Attachment B.

Staff Position

Scope Change

The District is requesting to modify the scope of work by designating different classrooms for the retrofit work. Staff has analyzed and determine that the outcome of the change request still meets the FDKFGP criteria to qualify for funding and the preference points would still be the same irrespective of which particular nine non-Title 5 compliant Kindergarten classrooms are to be retrofitted on the campus. Some of the re-designated classrooms will be undergoing facility hardship remediation but the work will be separate from the FDKFGP retrofit work. In addition, the proposed design appears best address the safety of the students.

Time Extension

The District was required to submit the State agency approvals, Form SAB 70-02 by May 22, 2020, based on the prior scope of work. If the scope change is approved, the District is requesting an extension be granted to submit the Form SAB 70-02 by June 30, 2022. The District is basing their timeframe since they have not submitted plans to DSA and will need adequate time to obtain all the State agency approvals and enter into the construction contract before requesting a release of funds.

FDKFGP Regulation Section 1860.4 states that "funds available for the Program from the 2018-2019 Budget Act must be encumbered by the Board by June 30, 2021." Funds that have been rescinded can be used to provide additional apportionment or be returned to the General Funds. Once encumbered, by Board, the funds must be released by June 30, 2023.

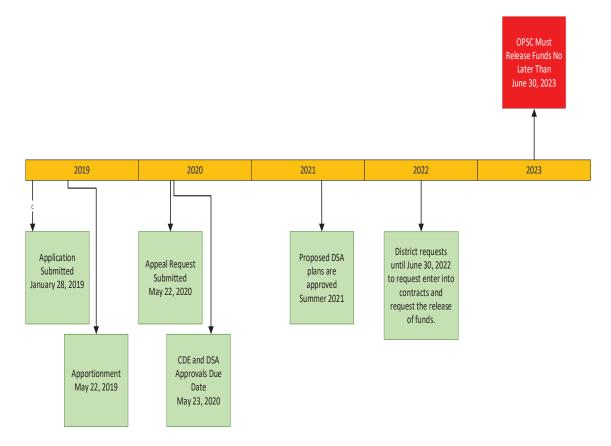
The District has proposed the following timelines to meet the extension due date:

Late 2020 -	Complete the design of the project.
Early 2021 -	Submit plans to DSA.
Summer 2021 -	DSA plans are approved.
Fall 2021 -	Construction will commence and allow the District to submit the Form SAB 70-02

Staff has determined if the District has signed contracts by June 30, 2021, there is flexibility to release the funds no later than June 30, 2023 and the fund release deadline by the State Controller's Office will still be met.

Staff does not see an issue with the proposed timeline but emphasizes that the goals of receiving State agency approvals and signing of the construction contract will need to be met. Otherwise, \$2,078,433 will revert to the state's General Fund, as there will not be enough time to fund any other districts if the District is unable to submit a Form SAB 70-02 by the June 30, 2022.

The following timeline outlines proposed and critical due dates for the project:



Conclusion

Staff supports the District's requests for a scope change and the extension request. Targeting different classrooms on the site does not impact the intent of the original approved project. As the deadline for approvals has already passed, Staff believe a two-year extension is adequate and does not jeopardize the program's funding requirements.

BOARD OPTION

Pursuant to the Rules and Procedures of the State Allocation Board, "Staff is providing the following option for the Board's consideration. A positive vote by six members is required for the Board to take action that is an alternative to Staff's administrative action. Absent a positive vote by six members of the Board, Staff's administrative action will stand, and the school district's appeal will be considered closed."

BOARD ACTION

In considering this Item, the Board approved the District's appeal request. The approval consisted of 1) a change of scope which would target different classrooms on the site and not impact the intent of the originally approved project; and 2) a two-year time extension to submit the fund release request (until June 30, 2022).

ATTACHMENT A

AUTHORITY

Full-Day Kindergarten Facilities Grant Program (FDKFGP) Regulation Section 1860.4. Funding Guidelines

(a) For the funding provided pursuant to Section 1860.3(a), funds available for the Program from the 2018-2019 Budget Act must be encumbered by the Board by June 30, 2021. Funds that are not completely encumbered or that return to the Program through project rescissions may be applied as follows:

(1) Any funds that return on or before June 30, 2021, shall be returned to the Full-Day Kindergarten Facilities Grant Program Account and may be used to provide additional Apportionments.

(2) Any funds that return, or remain unencumbered by the Board, on or after June 30, 2021, shall be returned to the General Fund.

(b) For the funding provided pursuant to Section 1860.3(b), funds available for the Program from the 2019-2020 Budget Act must be encumbered by the Board by June 30, 2022. Funds that are not completely encumbered or that return to the Program through project rescissions may be applied as follows:

(1) Any funds that return on or before June 30, 2022, shall be returned to the Full-Day Kindergarten Facilities Grant Program Account and may be used to provide additional Apportionments.

(2) Any funds that return or remain unencumbered by the Board, on or after June 30, 2022, shall be returned to the General Fund.

(c) New school facilities built in accordance with the Program shall not be included in the eligibility determination used for the purposes of the School Facilities Program pursuant to EC Section 17071.25.

FDKFGP Regulation Section 1860.16. Fund Release Process.

OPSC will release State funds that have been Apportioned by the Board pursuant to Sections 1860.9,1860.10, 1860.10.2, 1860.10.3 and 1860.12 when the following requirements have been satisfied:

(a) For an advance fund release for design costs, 40 percent of the grant determined in 1860.9(a) or 25 percent of the grant determined in 1860.12(a) will be released once an executed design, or design and site, Grant Agreement, as required by Section 1860.17, has been received by OPSC.

(b) For an advance fund release for two percent site other costs, funds will be released once an executed site, or design and site, Grant Agreement, as required by Section 1860.17, has been received by OPSC.

(c) For an advance fund release for site acquisition costs, other than two percent site other, funds will be released once an executed site, or design and site, Grant Agreement, as required by Section 1860.17, has been received by OPSC and the following requirements have been met:

(1) The School District has entered escrow for the site.

(2) There has been a final appraisal of the site.

(3) The School District received either contingent or final site approval from the California Department of Education.

(4) A complete Form SAB 70-02 has been received by OPSC.

ATTACHMENT A

(d) For New Construction Grant or Retrofit Grant funding, all unreleased funds will be released once an executed full grant agreement, as required by Section 1860.17, has been received by OPSC and the following requirements have been met:

(1) The School District's applicable matching share has already been deposited or expended by the School District for the project, unless the School District meets the requirements for Financial Hardship pursuant to Section 1860.14.

(2) The School District has entered into a binding contract(s) for the completion of the project.

(3) The plans and specifications applicable to the state funded project have been approved by DSA.

(4) If the project includes site acquisition, there has been a final appraisal of the site, the site received written final approval by CDE and the School District has entered escrow for the site.

(5) A complete Form SAB 70-02 has been received by OPSC.

(f) For an Apportionment received pursuant to Section 1860.7(b) and 1860.7(d), where submittal of the necessary CDE plan approval and/or DSA-approved plans and specifications were not required at the time the Board granted an Apportionment, the School District has up to 12 months to submit the required approvals from the date of Apportionment. If the required submittals are not received within 12 months, the Apportionment shall be rescinded and the Full-Day Kindergarten Facilities Grant will return to the Program for reallocation.

• • •

. . .

STATE OF CALIFORNIA SCHOOL DISTRICT APPEAL REQUEST

STATE ALLOCATION BOARD OFFICE OF PUBLIC SCHOOL CONSTRUCTION

SAB 189 (REV 10/09)

Page 2 of 2

SCHOOL DISTRICT Greenfield Union School District	APPLICATION NUMBER 71/66035-00-001	
school NAME Mary Chapa Academy	Monterey	
DISTRICT REPRESENTATIVE Mr. Fernando Nieto	E-MAIL ADDRESS fnieto@greenfield.K12.ca.us	

Purpose of Request:

GUESD is requesting a change in scope and a time extension to the currently-approved Full Day Kindergarten Grant Program funding for the Mary Chapa Academy campus. The District is requesting that the June 30, 2022 date be used to submit the Form SAB 70-02 for the current Application Number 71/66035-00-001.

GUESD currently provides a full-day kindergarten schedule and the facilities are still needed at Mary Chapa Academy. The facilities need to be retrofitted to convert existing classrooms into Tittle 5 compliant Kindergarten classrooms.

Basis of Request:
Law (Statute)
Regulation_Tittle 2, Article 1 FDKFGP
Other (specify)

Description:

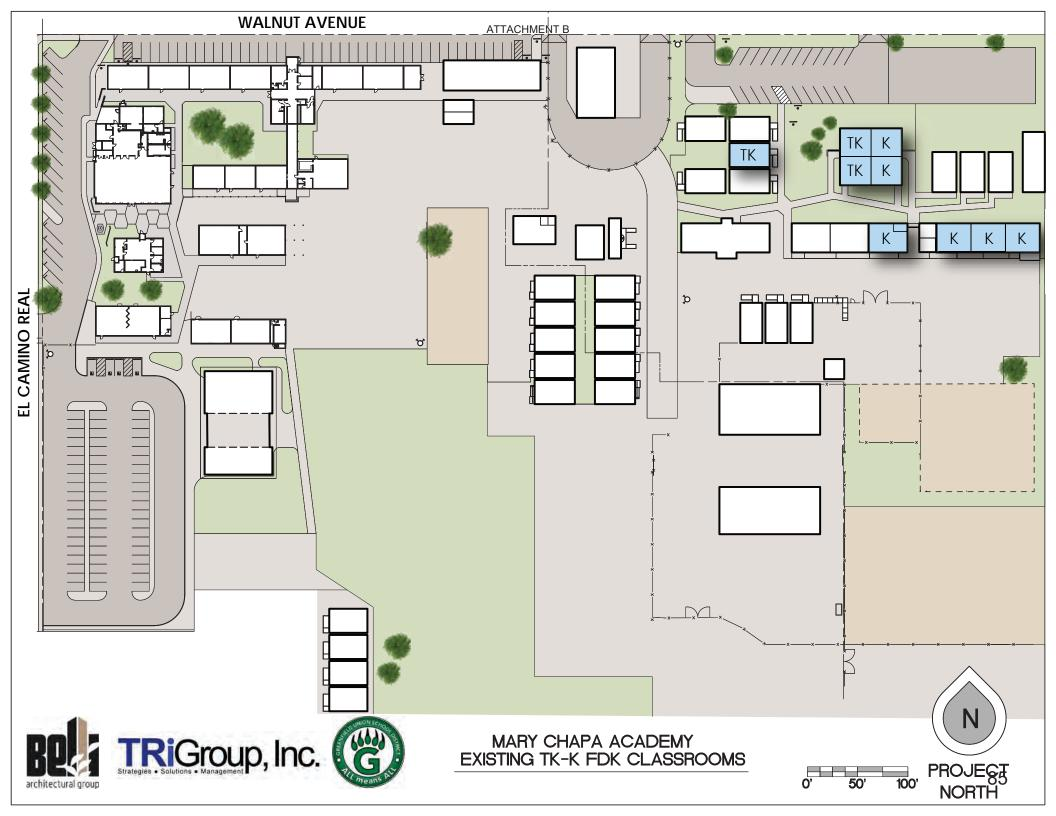
The District has been approved to receive funding from the FDKFGP to retrofit nine classrooms. However, during the first year of the project, the architect, in conjunction with District staff, found that the TK/K programs would be better served at the front of the campus. The current nine classrooms are located at the rear of the campus, far away from the student drop-off/pick-up zone and adjacent to busy on- and off-ramps for CA Hwy 101.

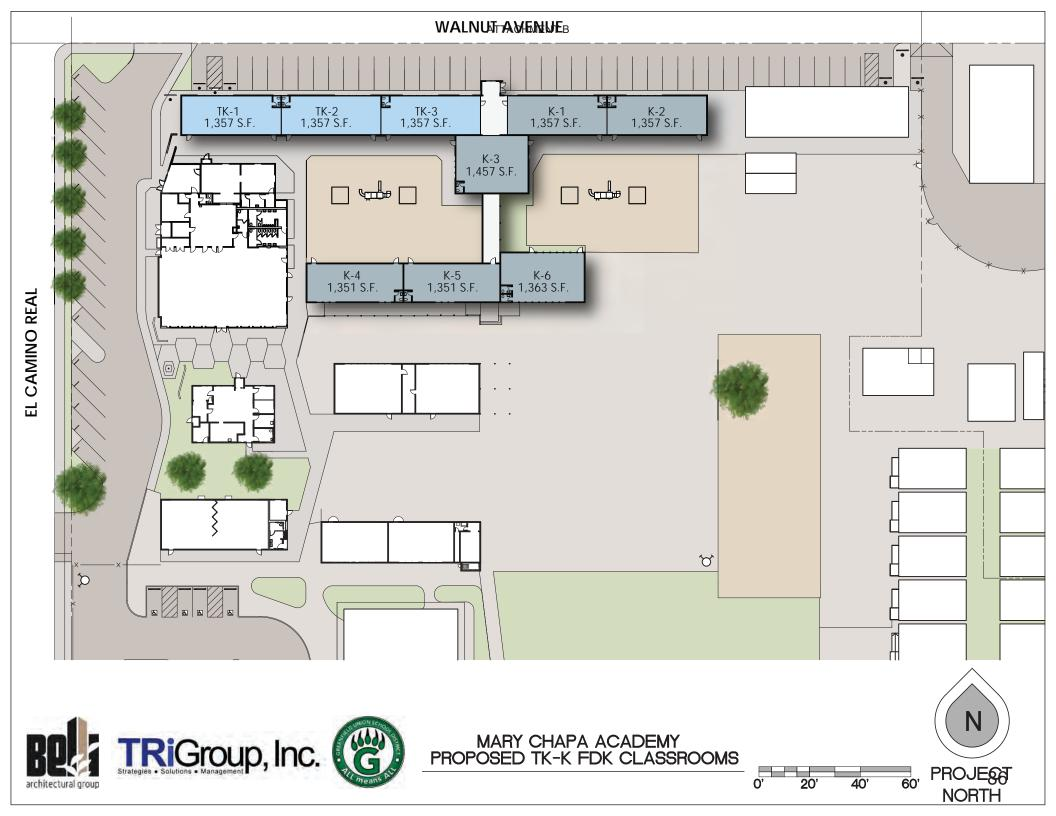
Therefore, in alignment with the District's long-term Facilities Master Plan, the goal is to relocate all TK-K programs to the front of the campus. Unfortunately, critical structural and electrical problems have been discovered in the new location. Applications for facilities hardship have been submitted to the OPSC to address the health and safety issues in the new location.

Pending approval by the SAB of the facility hardship projects and the FDK appeal, the District would finish the design work by the end of 2020, submit to the DSA by early 2021, with plan approval around Summer of 2021. Construction would commence in the Fall of 2021.

The attached maps present A) the current layout, B) the proposed relocation for the nine Kindergarten classrooms, and C) the long-term plan for the campus reconfiguration.

NTURE OF AUTHORIZED DISTRICT REPRESENTATIVE	DATE
Jernando fielo	May 22, 2020







REPORT OF THE EXECUTIVE OFFICER State Allocation Board Meeting, September 30, 2020

SCHOOL DISTRICT DATA

School District: <u>Pioneer Union Elementary</u> Application Number: <u>50/63990-00-003</u> Total District Enrollment: <u>1,605</u> County: <u>Kings</u> School Name: <u>Pioneer Elementary</u> Project Grade Level: <u>K-5</u> Financial Hardship: <u>NO</u>

PURPOSE OF REPORT

To present the District's request to approve a new construction application for funding based on an enrollment period that differs from the enrollment period in which the application was processed.

DESCRIPTION

The District is requesting the Board's approval of a new construction project that consists of removing 12 excluded portables and building back 12 permanent classrooms. The project was completed in September 2019. The District had available K-6 pupil grants in its new construction eligibility at the time the funding application was submitted on October 26, 2016 but did not have the sufficient eligibility required to qualify for all School Facility Program (SFP) funding requested at the time the full funding application was processed in August 2019.

The District requested 200 K-6, 49 7-8, and 11 Special Day Class (SDC) Non-Severe pupils grant totaling to \$3,323,691 but only received 13 SDC Non-Severe pupil grants totaling to \$297,986, as 13 was the maximum number of pupil grants available from the new construction eligibility at the time application was processed using the 2018/2019 enrollment year projection.

The District is requesting to use its new construction eligibility based on the 2013/2014 enrollment year projection. If the Board approves the District's Appeal Request, the District will receive approximately \$3,064,067 more than the funding already provided based on the 2018/2019 enrollment year projection.

The new construction eligibility update based on 2018/2019 enrollment resulted in the following available eligibility amounts:

	New Co	Elementary Sonstruction El 018/2019 enroll	• •		
K-6 7-8 9-12 Non-Severe Severe					
-25	-7	0	13	0	

<u>AUTHORITY</u>

See Attachment A.

BACKGROUND

The Pioneer Union Elementary School District is a small school district located in Kings County and has a 2019/2020 student enrollment of 1,605. Pioneer Elementary School is one of the District's three school sites which are all located in city of Hanford. The school serves grades K-5 students.

The District established district-wide SFP New Construction eligibility in May 1999. Prior to the submittal of this new construction funding application, the last update to the New Construction eligibility was for the 2007/2008 enrollment year resulting in the following eligibility:

Pioneer Union Elementary School District New Construction Eligibility

(Based on 2007/2008 enrollment update)							
K-6	7-8	9-12	Non-Severe	Severe			
190	87	0	11	0			
construction			t a correction is ne hat will take place				

In October 2014 the District submitted a district-wide SFP New Construction eligibility update using the 2013/2014 enrollment year. At this time bond authority in the SFP was exhausted and per Board direction, staff was not processing eligibility updates. Had the update been processed it would have resulted in the following eligibility:

Pioneer Union Elementary School District
New Construction Eligibility
(Based on 2013/2014 enrollment update)K-67-89-12Non-SevereSevere202500100

In October 2016, the District submitted a new construction funding application for Pioneer Elementary School, Application Number 50/63990-00-003, for the construction of 11 (K-5) grade level and 1 SDC Non-Severe grade classrooms with an initial request of 200 (K-6), 49 (7-8), and 11 SDC Non-Severe pupil grants.

BACKGROUND (cont.)

At that time, new construction bond authority was exhausted, and the application was not processed and was placed on the Applications Received Beyond Bond Authority (ARBBA) List. In accordance with SFP Regulations, the District submitted the required board resolution acknowledging the following along with its application for funding:

- That the remaining SFP bond authority is currently exhausted for the funds being requested on these applications.
- That the State of California is not expected nor obligated to provide funding for the projects and the acceptance of the applications does not provide a guarantee of future State funding.
- That any future State bond measures for the SFP may not provide funds for the applications being submitted.
- That criteria under a future State school facilities program may be substantially different that the current SFP. The District's Approved Application(s) may be returned.
- That they are electing to commence any pre-construction or construction activities at the District's discretion and that the State is not responsible for any pre-construction or construction activities.

In November 2016 voters approved the Kindergarten Through Community College Public Education Facilities Bond Act of 2016 (Proposition 51) which provided \$3 billion for new construction.

Demonstration of Current Need for New Construction Projects

Upon passage of Proposition 51, the Board endeavored to ensure that new bond funds were provided only for new construction projects with current unhoused pupil needs at the time the applications were processed. At the June 5, 2017 meeting, the Board took action to move all projects from the ARBBA list to OPSC's active workload list while also requiring districts to update new construction eligibility for the enrollment year in which the application is processed by OPSC in order to demonstrate a current need for additional classrooms. At the same meeting, the Board stated that it would consider appeals relating to eligibility on a case-by-case basis.

In accordance with the Board's action, districts are required to submit an *Enrollment Certification/Projection* (Form SAB 50-01) to update their eligibility within 90 days of receiving notification from OPSC that an application will be processed.

During the beginning of the OPSC review period for this application in June 2019, the District submitted the Form SAB 50-01 for the 2018/2019 enrollment period.

BACKGROUND (cont.)

Upon reviewing, OPSC determined that the updated new construction eligibility did not support the pupil grants requested, as it resulted in the following projection:

Pioneer Union Elementary School District
New Construction Eligibility
(Based on 2018/2019 enrollment update)K-67-89-12Non-SevereSevere-25-70130

The District revised the pupil grants request to exhaust the available 13 SDC Non-Severe pupil grants and the project was approved by the Board at the October 23, 2019 meeting for placement on the Unfunded List (Lack of AB 55 Loans). On March 2, 2020, the District submitted a *School District Appeal Request* (Form SAB 189) to request to use the eligibility that may have been available at the time of application submittal in October 2016 to support its request for new construction funding.

Status of the Project

The new construction project is combined with a modernization project that together results in a total of 24 classrooms being replaced by 24 new classrooms along with alterations to existing facilities. The combined projects were completed in October 2019 using the District's local funds in combination with developer fees and a Certification of Participation used as interim financing.

The District received a Priority Funding Apportionment at the May 2020 Board meeting for the eligible grants based on the 2018/2019 enrollment year. The project was not considered full and final pending the outcome of the District's appeal.

STAFF ANALYSIS/STATEMENTS

District Position

In its appeal request, the District states the following:

This school was the District's original school and it housed most of the students (70%) in aging portable classrooms. The project was necessary in order to replace older portable classrooms built in 1991 that are now 28 years old, as well as, coordinate the new construction work with the modernization project. The modernization project was designed to upgrade the office, library and replace 12 of the portable with permanent classrooms. The new construction project replaces another 12 portables with new permanent classrooms...

The end result of these two projects was to remove the old portables that were at the end of their life cycle and bring equity in facilities to the school which has the District's greatest percentage of unduplicated students.

The District also states the following:

Approval of this appeal is being requested as the modernization and new construction project was built in anticipation of receiving State funding when the next state bond passed (which occurred with Prop 51 in November 2016). This project was a major priority for the district, as it was needed in order to provide a permanent and safer environment for our students attending the Pioneer Elementary School.

The full text of the District's request is included as Attachment B.

Staff Position

Application Timing and 2018/2019 Enrollment Projections

On November 1, 2012, the Board's regulations to create the ARRBA List were approved by the Office of Administrative Law. The ARRBA List was created by the Board to allow school districts to continue to submit applications when bond authority has been exhausted. The District adopted a resolution in August 2016 acknowledging the lack of bond authority in anticipation of submitting an application to OPSC. The District submitted an *Application for Funding* on October 26, 2016.

OPSC began processing the District's application in August 2019. The enrollment update submitted to OPSC during processing for 2018/2019 did not generate sufficient new construction eligibility to support all of the pupil grants requested for this project. Therefore, the District reduced the funding requested from 200 (K-6), 49 (7-8), and 11 SDC Non-Severe pupils down to the 13 SDC Non-Severe pupil grants that were available at the time of processing.

The District has also stated that it would still not have sufficient eligibility if the current enrollment year, 2019/2020, was used.

Enrollment Projections & Cohort Method

To determine new construction eligibility, a district must demonstrate that existing seating capacity within the district is insufficient to house the anticipated future enrollment generated by the enrollment projection on the Form SAB 50-01 using the Cohort Survival Enrollment Projection (Cohort) method. Through this requirement, districts are afforded an opportunity to demonstrate continued district-wide unhoused pupil need for additional classroom capacity, and the requirement also ensures continued district compliance with the intent and spirit of the statute and supporting regulations.

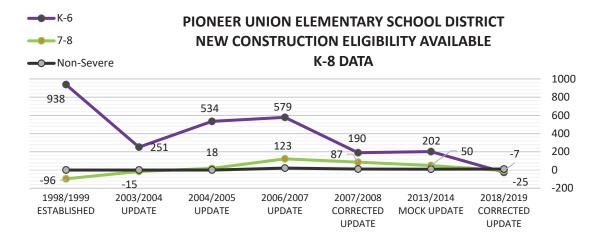
The Cohort is the mathematical means used to determine a district's enrollment projection. It estimates what a district's enrollment will be in five or 10 years by observing the trend of enrollment (increasing or decreasing) between grade levels, projecting that the same trend will continue for five or 10 years and allows districts to plan future construction activities accordingly. If a district is experiencing a declining enrollment trend, any enrollment projections submitted during the period of decline would likely result in a downward projection of the district's future eligibility. Conversely, if district-wide enrollment is trending upwards, it is likely that a district's eligibility would also increase to account for the projected number of additional pupils.

New Construction Eligibility is determined by calculating the average rate of change for each grade level, based on weighting mechanisms. In the standard calculation, the most recent year is weighted the heaviest. Therefore, the prior year's kindergarten enrollment has the largest impact on the enrollment projection and depending how much it has increased or decreased from the prior year could determine if the if the district's enrollment projection results in a positive or negative outcome.

Analysis of the District's New Construction Eligibility

From 2006/2007 to 2018/2019, the District's K-6 grade level projected enrollment was on an overall decline which resulted in a decrease in projected need from 579 to -25 K-6 pupils.

The following graph below demonstrates the District's resulting new construction eligibility from data available:



Use of 2013/2014 Enrollment

If the eligibility application submitted for the 2013/2014 enrollment year had been processed at the time it was received in October 2014, the District's would have had sufficient eligibility to support the pupil grants requested on the full funding application due to the "three-year lock" afforded Small School Districts. The net projected unhoused pupil need 10 years later was 202 K-6 and 10 SDC Non-Severe pupils.

However, since 2013/2014, the District's K-6 and SDC Non-Severe grade level enrollment has actually decreased. As a result, the overall district-wide pupil enrollment trend coupled with the District's existing school facilities capacity (district-wide) has resulted in less District's New Construction eligibility.

Staff does not support permitting the District to use the potential new construction eligibility it may have had in 2013/2014 to fund the project at Pioneer Elementary School as it does not comply with Board's action taken on June 5, 2017 requiring districts to demonstrate a current capacity need. Moreover, Board approval for this project would represent an unfair funding advantage to the District not extended to other districts experiencing similar current eligibility circumstances.

The projection submitted uses the tenth-year weighting method. The typical five-year projection method uses a weighted mechanism of 1-2-3, where the greatest weight is given to the most current change in enrollment. For the 10-year option, the concept is applied the same way but requires eight years of data and uses a weighted mechanism of 1-2-3-4-5-6-7. For an enrollment update using the 2013/2014 enrollment year, the emphasis of change would be between 2011/2012 and 2012/2013. Using this method, the District's enrollment projection anticipates a K-6 enrollment need of 1,392 K-6 in 2019/2020.

Because the emphasis is between 2006/2007 and 2012/2013 where there was an enrollment increase (whereas the years between 2013/2014 through 2017/2018 reveal a consistent decline in enrollment), the current projection results in a marked increase in enrollment in 2024/2025.

The tenth-year option to update new construction eligibility provides an option for Districts to use longer periods of time to forecast the future enrollment trends. However, given that we are several years past the 2013/2014 enrollment reporting year, additional data points are available to determine if the tenth-year option used by the District accurately projected future growth. Using the data submitted for the 2018/2019 enrollment year, OPSC verified that the 2013/2014 projection was not accurate.

1,202

1,189

1,239

1,209

A comparison between the projected enrollment using 2013/2014 enrollment data with the alternate weighting mechanism proposed by the District and actual enrollment is shown below. Actual enrollment has not materialized as the 2013/2014 enrollment projection would have predicted.

Actual District Enrollment Using 2013/2014 10-year Projection Data										
(K-6 Grade Level)										
	06/07 07/08 08/09 09/10 10/11 11/12 12/13 13/14									
	1,188	1,224	1,243	1,225	1,170	1,146	1,162	1,219		
			<u> </u>	rojected	Enrollme	nt				
14/15	15/16	16/17	17/18	18/19	19/20	20/21	21/22	22/23	23/24	
1,244	1,283	1,305	1,305	1,323	1,364	1,392	1,420	1,448	1,476	
				Actual E	nrollment					
14/15	15/16	16/17	17/18	18/19	19/20	20/21	21/22	22/23	23/24	

The District's 2018/2019 enrollment adjustment, approved by	the Board on October
23, 2019, confirms that the District no longer has sufficient elig	gibility to support its
original funding application today.	

TBD

TBD

TBD

TBD

TBD

Use of 2020/2021 Enrollment and Increased Pupils Due to Housing Permits

1,216

The District has stated in its appeal, that "there are tentative tract maps showing 693 new housing units planned in this community that will soon result in increased enrollment...Students generated from these homes are expected to enroll in the 2020/2021 school year. Therefore, the District is expecting an increase in enrollment from these existing developments beginning in the fall of 2020 through the fall of 2021". However, the amending the enrollment update for 2018/2019 with the 693 dwelling units and does not provide sufficient pupil grants to support the project and staff is unable to verify an increase in enrollment for the 2020/2021 school year.

Funding Amount Difference Using the 2013/2014 Enrollment Year versus the 2018/2019 Enrollment Year

If the Board approves the District's Appeal Request, the District will receive approximately \$3,064,067 more in funding based on the 2013/2014 enrollment year eligibility.

Enrollment Year	K-6 Pupil Grants	7-8 Pupil Grants	SDC Non- Severe	SFP Grant Index	Total Estimated State Share
2018/2019	0	0	11	2019	\$1,056,836
2013/2014	202	48	10	2019	\$4,122,903

Pioneer Union Elementary Project Funding Comparison

Other Considerations

The District submitted the application in October 2016 prior to the approval of Proposition 51 in November 2016. Over the next several months, the Board had numerous discussions on how to process projects on the Applications Received Beyond Bond Authority List. With the submittal of the District's application, the District included the school board's August 24, 2016 resolution acknowledging, among other items, they were submitting an application at a time when bond authority was not available.

Despite the acknowledgement and the Board's ongoing discussions, the District issued approximately \$7 million in general obligation bonds in early 2016 and \$9.1 million in Certificates of Participation to start the projects. Construction commenced in 2017 and completed the project in September 2019. The District has indicated that the funding was obtained with the expectation that they would be reimbursed under Proposition 51 and that if the bond measure failed they would have scaled back the project scope. However, even with the Board's decision to verify eligibility at the time of processing in June 2017, the District continued with the project as originally designed.

The District has indicated that denial of the appeal would not likely result in a "qualified" or "negative" budget certification; however, it would jeopardize the district's ability to fund its portion of future modernization projects, other capital outlay projects, and negatively impacts program for students as debt service payments will require expenditures from their general fund.

Prior New Construction Eligibility Appeals

The Board has heard six prior requests to fund applications based on eligibility generated from a different year than which an application was being processed. Of these requests, five of them were approved using the following enrollment year that became available during the processing of the appeal and/or demonstrating the most current eligibility available. One of the appeals was not approved because the District

was unable to demonstrate a current need and was requesting eligibility based on a prior year, similar to the request in this appeal. See Attachment C.

Conclusion

Staff does not support the District's request as funding would not be based on the current enrollment projection. Staff believes that this option does not conform with the Board's intention of funding projects based on current facility needs at the time of application processing. Further, the District has already indicated the 2019/2020 enrollment projections would not generate eligibility for the project.

BOARD OPTION

Pursuant to the Rules and Procedures of the State Allocation Board, "Staff is providing the following option for the Board's consideration. A positive vote by six members is required for the Board to take action that is an alternative to Staff's administrative action. Absent a positive vote by six members of the Board, Staff's administrative action will stand, and the school district's appeal will be considered closed."

Grant the District's appeal.

BOARD ACTION

In considering this Item, the Board did not make a motion to approve the District's appeal request. Therefore, pursuant to the Rules and Procedures of the State Allocation Board, "... Absent a positive vote by six members of the Board, Staff's administrative action will stand, and the school district's appeal will be considered closed."

ATTACHMENT A

<u>AUTHORITY</u>

Education Code (EC) Section 17071.75 states in part:

After a one-time initial report of existing school building capacity has been completed, the ongoing eligibility of a school district for new construction funding shall be determined by making all of the following calculations:

(a) A school district that applies to receive funding for new construction shall use the following methods to determine projected enrollment:

•••

(g) For a school district with an enrollment of 2,500 or less, an adjustment in enrollment projections shall not result in a loss of ongoing eligibility to that school district for a period of three years from the date of the approval of eligibility by the board.

SFP Regulation Section 1859.2 Definitions states in part:

"Small School District" means a school district with current districtwide enrollment reported in Part A, the continuation high pupils reported in Part C, and the Special Day Class pupils reported in Part D on the latest Form SAB 50-01, used to determine or adjust the district's baseline eligibility pursuant to Sections 1859.50 and 1859.51 or submitted separately to the OPSC, that is 2,500 or less.

SFP Regulation Section 1859.51(j) Adjustments to the New Construction Baseline Eligibility states:

(j) For Small School Districts:

(1) Decreased by any reduction in projected enrollment that follows a three-year period after the district's eligibility was approved by the Board, and either (A) or (B), as applicable:

(Å)Increased/decreased by changes in projected enrollment in the 2016/2017 enrollment year using a fifth-year

projection or a tenth-year projection if the Form SAB 50-01 was received at OPSC by October 31, 2017.

(B)Increased/decreased by changes in projected enrollment in subsequent enrollment reporting years following

2016/2017 using a fifth-year projection or a tenth-year projection.

(2) If the Small School District does not submit an adjustment under (A) or (B) prior to OPSC notification of its

schedule to begin processing the School District's request for new construction funding that was received by

OPSC on or after November 1, 2012, then the requirements of (e) shall apply.

School Facility Program Regulation Section 1859.51. Adjustments to the New Construction Baseline Eligibility.

The baseline eligibility for new construction determined on the Form SAB 50-03 will be adjusted as follows:

•••

ATTACHMENT A

<u>AUTHORITY</u>

(i) Reduced by the number of pupils housed, based on loading standards pursuant to Education Code Section 17071.25(a)(2)(A), in any Classroom Provided after the baseline eligibility was determined by the Board with the exception of those pupils housed or to be housed in a classroom:

(1) That is a trailer and transportable/towed on its own wheels and axles.

(2) Of less than 700 interior square feet.

(3) That is a portable classroom, leased pursuant to Chapter 14 (commencing with Section 17085) of the Education Code.

(4) That is a portable classroom leased for a period of less than five years, whether in a single lease or cumulative total of several leases.

(5) That is a portable classroom that needs to be leased beyond five years to provide interim housing in a modernization or new construction project provided the cumulative lease term does not exceed a specified time period as determined by the SAB not to exceed three years on each qualifying project. For this purpose, a project means all work contained in a single set of construction plans.

(6) Where the contract for the lease, lease-purchase, purchase, or construction of the classroom was made prior to January 1, 2000.

(7) That is included in a SFP project where the district has funded a portion of the project beyond its required district contribution and the pupil capacity of the classroom does not exceed 150 percent of the number of pupils receiving a new construction grant (rounded up) for the SFP project.



Facility Problem Solvers

OPSC DELIVERY

October 16, 2019

Jonathan Bernstein, Project Manager OFFICE OF PUBLIC SCHOOL CONSTRUCTION 707 3rd Street, 6th Floor West Sacramento, CA 95605

Re: Pioneer Union Elementary School District, Kings County Appeal Request for New construction at Pioneer Elementary School OPSC Application #50/63990-00-003

Dear Jonathan:

The Pioneer Union Elementary School District is submitting the following documents.

The following documents are enclosed:

- SAB 189 Appeal Request
- Letter from District in this regard

If you need further information or have any questions, please call me, or one of the following people:

Paul Van Loon Ken Reynolds
 Superintendent
 (559) 585-2400

 President – SchoolWorks
 (916) 733-0402

Sincerely,

Owen Alvarez SFP Consultant to the District

18 PM 3:4-

SchoolW orks, Inc. 8331 Sierra College Blvd.#221 Roseville, CA 95661

Phone (916) 733-0402 Fax (916) 733-0404 www.SchoolWorksGlS.Com

100

AF 10-21-19 LONLIN JETICH

STATE OF CALIFORNIA SCHOOL DISTRICT APPEAL REQUEST

STATE ALLOCATION BOARD OFFICE OF PUBLIC SCHOOL CONSTRUCTION

SAB 189 (REV 10/09)

Page 2 of 2

and too (net toros)		
	2018 OCT 18 PM 3:47	
school district Pioneer Union Elementary	APPLICATION NUMBER 50/63990-00-003	
school NAME Pioneer Elementary	COUNTY Kings	
district representative Paul Van Loon	E-MAIL ADDRESS vanloonp@puesd.net	

Purpose of Request:

To request funding for a new construction project that was deemed ineligible for funding due to SFP Regulation Section 1859.51(e) which resulted in a loss of eligibility at the elementary grade levels during the 2018/19 school year.

Basis of Request:

Law (Statute) _

Regulation SFP Regulation Sections 1859.51(e)

Other (specify) _

SIGNATURE OF AUTHORIZED DISTRICT REPRESENTATIVE

1a

era.

Description:

See attached Letter from District

101



PIONEER UNION ELEMENTARY SCHOOL DISTRICTVED 1888 N Mustang Drive – Hanford Ca 93230 FICE OF PUBLIC (559)585-2400 Fax (559) 584-5048HOOL CONSTRUCTION www.puesd.net

2020 MAR -2 AM 2:04

MAIL ROOM

Pioneer Union Elementary, Kings County Appeal Request for Pioneer Elementary Project 50/63990-00-003

Pioneer Union Elementary is a small K-8 school district with three schools on the north side of Hanford in Kings County. It serves as a bedroom community for Hanford, Lemoore, Visalia and Tulare and even provides housing for some of the members of the Lemoore Naval Air Station. The district serves a diverse student population in which 43% are eligible for free/reduced meals, English learners, or homeless/foster.

The Pioneer Elementary School project is rather unique in that it is a combination of a new construction project and a modernization project. This school was the District's original school and it housed most of the students (70%) in aging portable classrooms. The project was necessary in order to replace older portable classrooms built in 1991 that are now 28 years old, as well as, coordinate the new construction work with the modernization project. The modernization project was designed to upgrade the office, library and replace 12 of the portables with permanent classrooms. This project was able to use new construction funds to replace the aging portables since several portables were not included in the baseline capacity due to the significant number of portables in the district at the time the baseline was established. The end result of these two projects was to remove the old portables that were at the end of their life cycle and bring equity in facilities to the school which has the District's greatest percentage of unduplicated students.

Now the District is able to house its students in permanent facilities and also have equity with the other two school sites within the district which were built in 2000 and 2008 as well as with the other schools in Hanford and the region in general.

This project has been completed using the District's local bond funds in combination with capital facilities funds and a Certificate of Participation (COP). The COP was used as interim financing until the SAB is able to provide funding for the project. The Governing Board authorized the COP for interim financing rather than delay the project for several reasons:

- 1. Reduce the negative impact that rising construction costs would have on the scope of the project.
- 2. Preserve the purchasing power of the pupil grants.
- 3. Avoid a delay in construction phases which would have mandated resubmittal of the project plans to DSA and, ultimately, increase the cost of the project.

The district submitted its new construction funding application for 12 classrooms on October 26, 2016. At that time, the enrollment projection used was based on the 2013/14 school year data which was allowed since we are a small school district. The projection generated an eligibility of 260 student grants which equaled \$4,337,647 for the State's portion of this project. Due to errors in submission, the district re-submitted its 50-01 form based on the 2013-14 school year. The corrected eligibility resulted in 256 student grants and the State's portion of funding equaled \$3,263,474.

The current rules (that were adopted after this project was submitted) now require an application to be based on eligibility at the time it is processed by OPSC. A SAB 50-01 was submitted using the 2018/19 enrollment. Based on the 2018-19 enrollment, the current eligibility for this project is now only 13 grants resulting in a reduction of state funding of \$2,158,708. A 66% reduction in state funding based on the district's 2013-14 eligibility.

The district is collecting level II developer fees. Even with the increase of level I fees and the level II developer fees the district is authorized to collect, all future developer fees generated from these housing units will be needed to make the COP debt service payments which was intended to be interim financing.

A review of the 2019 enrollment numbers does not show an increase in the eligibility; however, there are tentative tract maps showing 693 new housing units planned in this community that will soon result in increased enrollment. Based on the November 19, 2019 School Facilities Needs Analysis (SNA), these housing units are projected to generate 307 students. Based on discussions with the developers, Lennar, Woodside and San Joaquin Valley Homes, there is a two year build out for these developments with construction of a home taking four to six months once a permit is issued. In the time period of November, 2019 - January, 2020, there were 91 housing permits issued within these developments. Students generated from these homes are expected to enroll in the 2020-21 school year. Therefore, the district is expecting an increase in enrollment from these existing developments beginning in the fall of 2020 through the fall of 2021.

Approval of this appeal is being requested as the modernization and new construction project was built in anticipation of receiving of State funding when the next state bond passed (which occurred with Prop 51 in November 2016). This project was a major priority for the district, as it was needed in order to provide a permanent and safer environment for our students attending the Pioneer Elementary School.

Although enrollment has not materialized as was projected in the original application, significant new housing developments will produce an influx of students in the district in the very near future as demonstrated above. Therefore, the district is requesting funding equal to that of the amended 2013-14 application or, as an alternative, allowing the district to establish its eligibility based on the 2020-21 CBEDS considering the significant housing development that is occurring within the District boundaries.

The funding being requested will allow for the District to pay down the interim financing costs (the COP) that were incurred in order to complete this project in a timeline that was needed to mitigate increasing construction costs, avoid the costs of construction plan resubmittal to DSA, avoid costs

associated with changes in construction code/building regulations and to complete the project in advance of the new housing developments that are planned.

Consequences and negative impacts of reduced state funding:

- Reduced funding will result in depleting the district's debt service fund and developer fee fund and thereby jeopardize the district's next facility projects. All future developer fees collected will be used to pay down the District's COP. Additionally, the debt service payments will require substantial contributions from the district's general funds.
- Pioneer Middle School is eligible for modernization in 2026. Without the anticipated State bond funding based on the 2013-14 projections, it will not be possible for the district to generate a local match for this project as funds will be directed to the debt payment.
- Frontier Elementary School is eligible for modernization in 2032. The COP debt will not be paid off until 2043. With all future developer fees diverted to debt payment, this modernization project is also jeopardized as the district will not be able to provide matching funds.
- Increased debt that is the result of reduced State funding will divert fiscal resources intended for programs and services to students to be allocated to debt service payments. Thereby, negatively impacting the educational opportunities for our students.

Considering the articulated facts and impacts, the district respectfully requests an increase in funding from the 13 grants currently being approved for the project, to a total of 256 grants as originally requested or, as an alternative, allow the district to establish its eligibility based on the 2020-21 CBEDS considering the significant new housing development within the district boundaries.

Sincerely,

S. C. Marco

Paul van Loon Superintendent, Pioneer Union Elementary School District



#100

LEASE PAYMENT SCHEDULE

Following is the schedule of principal and interest payments with respect to the Refunding Certificates. Under the Lease Agreement, Lease Payments are due the 15th calendar day of the month immediately preceding each Interest Payment Date.

	Date	Principal Component	Interest Component	Total Payments
	August 1, 2016	\$160,000.00	\$13,280.97	\$173,280.97
	February 1, 2017		25,565.63	25,565.63
	August 1, 2017	180,000.00	25,565.63	205,565.63
	February 1, 2018		23,765.63	23,765.63
	August 1, 2018	185,000.00	23,765.63	208,765.63
13-19	February 1, 2019	-	21,915.63	21,915.63
	August 1, 2019	185,000.00	21,915.63	206,915.63
19-20	February 1, 2020		20,065.63	20,065.63
	August 1, 2020	195,000.00	20,065.63	215,065.63
20-21	February 1, 2021		18,115.63	18,115.63
<u> </u>	August 1, 2021	195,000.00	18,115.63	213,115.63
21-22	February 1, 2022	-	16,165.63	16,165.63
51	August 1, 2022	200,000.00	16,165.63	216,165.63
22-28	February 1, 2023	-	14,165.63	14,165.63
	August 1, 2023	205,000.00	14,165.63	219,165.63
23-24	February 1, 2024		12,115.63	12,115.63
1.5.5.5	August 1, 2024	210,000.00	12,115.63	222,115.63
24-25	February 1, 2025		10,015.63	10,015.63
	August 1, 2025	215,000.00	10,015.63	225,015.63
35-26	February 1, 2026		6,790.63	6,790.63
	August 1, 2026	220,000.00	6,790.63	226,790.63
26-27	February 1, 2027		4,590.63	4,590.63
	August 1, 2027	220,000.00	4,590.63	224,590.63
27-28	February 1, 2028		2,390.63	2,390.63
28-29	August 1, 2028	225,000.00	2,390.63	227,390.63
	Totals	\$2,595,000.00	\$364,605.97	\$2,959,605.97

2500-90100-743800-000 7439.00-000

#acop

LEASE PAYMENT SCHEDULE

Following is the schedule of Payment Dates with respect to the Certificates, assuming no optional prepayment. Under the Lease Agreement, Lease Payments are due the fifth Business Day immediately preceding each Payment Date.

PIONEER UNION ELEMENTARY SCHOOL DISTRICT SCHEDULE OF LEASE PAYMENTS

Date (May 1)	Principal Component	Interest Component	Total Payments
2019	-	\$275,442.97	\$275,442.97
2020		287,418.76	287,418.76
2021	\$295,000.00	287,418.76	582,418.76
2022	300,000.00	281,518.76	581,518.76
2023	305,000.00	275,518.76	580,518.76
2024	310,000.00	269,418.76	579,418.76
2025	320,000.00	263,218.76	583,218.76
2026	325,000.00	256,018.76	581,018.76
2027	335,000.00	248,300.00	583,300.00
2028	340,000.00	239,925.00	579,925.00
2029	350,000.00	230,575.00	580,575.00
2030	360,000.00	220,512.50	580,512.50
2031	370,000.00	209,712.50	579,712.50
2032	385,000.00	198,150.00	583,150.00
2033	395,000.00	186,118.76	581,118.76
2034	405,000.00	173,281.26	578,281.26
2035	420,000.00	159,612.50	579,612.50
2036	435,000.00	144,912.50	579,912.50
2037	450,000.00	129,687.50	579,687.50
2038	465,000.00	113,937,50	578,937.50
2039	485,000.00	97,081.26	582,081.26
2040	500,000.00	79,500.00	579,500.00
2041	520,000.00	60,750.00	580,750.00
2042	540,000.00	41,250.00	581,250.00
2043	560,000.00	21,000.00	581,000.00
Total	\$9,170,000.00	\$4,750,280.57	\$13,920,280.57

PIONEER UNION ELEMENTARY SCHOOL DISTRICT NOTES TO THE FINANCIAL STATEMENTS

YEAR ENDED JUNE 30, 2018

On May 3, 2016, the District deposited \$278,637 of cash reserves held with a fiscal agent/trustee in the Debt Service Fund into an escrow account and issued refunding certificates of participation in the amount of \$2,595,000 to refund \$2,640,000 of the outstanding 2006 certificates of participation with an interest rate of 2.00% and pay the related costs of issuing the new refunding certificates. The net proceeds were deposited into an irrevocable trust to provide future debt service on the refunded portion of the 2006 certificates of participation. As a result, that portion of the 2006 certificates of participation is considered defeased and the District has removed the liability from its accounts. The District's portion of future payments are as follows:

Year Ending June 30,	Principal	Interest	Total
2019	\$ 185,000	\$ 45,681	\$ 230,681
2020	185,000	41,981	226,981
2021	195,000	38,181	233,181
2022	195,000	34,281	229,281
2023	200,000	30,331	230,331
2024-2028	1,070,000	83,581	1,153,581
2029	225,000	2,391	227,391
Totals	\$ 2,255,000	\$ 276,427	\$ 2,531,427

On May 16, 2018 the District issued certificates of participation of \$9,170,000 (2018 Capital Improvement Projects) with interest rates ranging from 2.00% to 3.75%. The District issed the certificates of participation to finance the acquisition and improvement of real property to be used as educational facilities by the District and pay costs of delivery of the certificates. The District's portion of future payments are as follows:

Year Ending June 30,	Principal	Interest	Total
2019	\$	\$ 275,443	\$ 275,443
2019	ψ -	287,419	287,419
2021	295,000	287,419	582,419
2022	300,000	281,519	581,519
2023	305,000	275,519	580,519
2024-2028	1,630,000	1,276,882	2,906,882
2029-2033	1,860,000	1,045,070	2,905,070
2034-2038	2,175,000	721,433	2,896,433
2039-2043	2,605,000	299,581	2,904,581
Totals	\$ 9,170,000	\$ 4,750,285	\$ 13,920,285

During the year, the District made payments on the certificates of participation of \$229,331 including interest of \$49,331, which is reported as Debt Service in these statements.

J. Commitments Under Noncapitalized Leases

Commitments under operating (noncapitalized) lease agreements for equipment provide for minimum future rental payments as of June 30, 2018, as follows:

Year Ended June 30	Lease Payments
2019	\$ 25,055
2020	19,777
2021	10,279
2022	5,972
2023	837
Total	\$ 61,920

STATE OF CALIFORNIA

ENROLLMENT CERTIFICATION/PROJECTION

SAB 50-01 (REV 05/09)

OFFICE OF PUBLIC SCHOOL CONSTRUCTION

Page 6 of 6

SCHOOL DISTRICT	FIVE DIGIT DISTRICT CODE.NUMBER (see California Public School Directory)
Pioneer Union Elementary	63990
COUNTY Kings	HIGH SCHOOL ATTENDANCE AREA (HSAA) OR SUPER HSAA (II applicable)

Check one: D Fifth-Year Enrollment Projection D Tenth-Year Enrollment Projection A Part G. Number of New Dwelling Units HSAA Districts Only - Check one: □ Attendance

□ Residency /Eifth Voor Droine

	Previous to Current
	d Prev. to 2nd Prev. nd Prev. to Prev.

Part H. District Student Yield Factor (Fifth-Year Projection Only)

Part A. K-12 Pupil Data

	7th Prev.	6th Prev.	5th Prev.	4th Prev.	3rd Prev.	2nd Prev.	Previous	Current
Grade	2006/2007	2007 / 2008	2008/2009	2009/2010	2010/2011	2011/2012	2012/2013	2013/2014
К	165	173	163	155	172	168	193	199
1	170	153	177	171	154	157	166	173
2	194	178	153	165	158	164	151	179
3	171	199	185	148	153	152	165	152
4	146	173	200	185	159	163	157	169
5	167	160	188	212	172	163	159	171
6	175	188	177	189	202	179	171	176
7	160	184	210	184	198	209	189	189
8	168	165	188	198	172	200	205	193
9	0	0	0	0	0	0	0	0
10	0	0	0	0	0	0	0	0
11	0	0	0	0	0	0	0	0
12	0	0	0	0	0	0	0	0
TOTAL	1516	1573	1641	1607	1540	1555	1556	1601

Part B. Pupils Attending Schools Chartered By Another District

7th Prev.	6th Prev.	5th Prev.	4th Prev.	3rd Prev.	2nd Prev.	Previous	Current
0	0	0	0	0	0	0	0

Part C. Continuation High School Pupils - (Districts Only)

Grade	7th Prev.	6th Prev.	5th Prev.	4th Prev.	3rd Prev.	2nd Prev.	Previous	Current
9	0	0	0	0	0	0	0	0
10	0	0	0	0	0	0	0	0
11	0	0	0	0	0	0	0	0
12	0	0	0	0	0	0	0	0
TOTAL	0	0	0	0	0	0	0	0

Part D. Special Day Class Pupils - (Districts or County Superintendent of Schools)

	Elementary	Secondary	TOTAL
Non-Severe	16	0	16
Severe	0	0	0
TOTAL	16	0	

Part E. Special Day Class Pupils - (County Superintendent of Schools Only)

7th Prev.	6th Prev.	5th Prev.	4th Prev.	3rd Prev.	2nd Prev.	Previous	Current
2006 / 2007	2007 / 2008	2008/2009	2009/2010	2010/2011	2011 / 2012	2012/2013	2013 / 2014
						1.7723	

Part F. Birth Data - (Fifth-Year Projection Only)

						Estimate		
8th Prev.	7th Prev.	6th Prev.	5th Prev.	4th Prev.	3rd Prev.	2nd Prev.	Previous	Current
			1	1				

Part I. Projected Enrollment

1. Fifth-Year Projection

Enrollment/Residency - (except Special Day Class pupils)

(Fifth-Year Projection Only)

Special Day Class pupils only - Enrollment/Residency

	Elementary	Secondary	TOTAL
Non-Severe			
Severe			
TOTAL			1

2. Tenth-Year Projection

Enrollment/Residency - (except Special Day Class pupils)

K-6	7-8	9-12	TOTAL
1719	473	0	2192

Special Day Class pupils only - Enrollment/Residency

-	Elementary	Secondary	TOTAL
Non-Severe	23	0	23
Severe	0	0	0
TOTAL	23	0	1

I certify, as the District Representative, that the information reported on this form and, when applicable, the High School Attendance Area Residency Reporting Worksheet attached, is true and correct and that:

· I am designated as an authorized district representative by the governing board of the district.

· If the district is requesting an augmentation in the enrollment projection pursuant to Regulation Section 1859.42.1 (a), the local planning commission or approval authority has approved the tentative subdivision map used for augmentation of the enrollment and the district has identified dwelling units in that map to be contracted. All subdivision maps used for augmentation of enrollment are available at the district for review by the Office of Public School Construction (OPSC).

· This form is an exact duplicate (verbatim) of the form provided by the Office of Public School Construction. In the event a conflict should exist, then the language in the OPSC form will prevail.

NAME OF DISTRICT REPRESENTATIVE (PRINT OR TYPE)

Mr. Paul Van Loon

DATE V	TELEPHONE NUMBER
11/13/2019	(559) 585-2400

ATTACHMENT C

Districts Seeking to Update New Construction Eligibility Using Alternate Enrollment Year

District	District Eligibility Request	Enrollment Year of Request	Summary	SAB Meeting Date	Board Action
Island Union Elementary	Use eligibility at the time of application receipt.	2010/2011*	 Three-year lock valid at time of application submittal. Received prior design but not enough eligibility for full unfunded approvals. During the appeal review, the next enrollment year became available (2018/2019). 	December 11, 2018	Approved using 2018/2019 enrollment year.
Ross Valley	Use eligibility at the time of application receipt.	2008/2009*	 Three-year lock valid at time of application submittal. During the appeal review, the next enrollment year became available (2018/2019). 	December 11, 2018	Approved using 2018/2019 enrollment year.
Pleasant View	Use eligibility at the time of an application receipt and allow funding for classrooms occupied prior to submittal of the application for funding.	2013/2014*	 Three-year lock was valid at time of application submittal. Project completed and facilities constructed were occupied prior to requesting for State funding. 	February 27, 2019	Not approved.
			year (2018/2019) would not generate sufficient eligibility.		

ATTACHMENT C

District	District Eligibility Request	Enrollment Year of Request	Summary	SAB Meeting Date	Board Action
McFarland Unified	Approve a new construction application for funding based on an enrollment period that differs from the enrollment period in which the application was processed.	2019/2020	During the appeal review, the next enrollment year became available (2019/2020).	December 9, 2019	Approved using 2019/2020 enrollment year.
Porterville Unified	Approve a new construction application for funding based on an enrollment period that differs from the enrollment period in which the application was processed	2019/2020	 Three-year lock was valid at time of application submittal. District had no available eligibility for the pupil grants requested using the 2018/2019 enrollment year. Application was revoked in 2019. District submitted appeal when 2019/2020 enrollment became available. 	May 27, 2020	Approved.
Dehesa	Approve a new construction application for funding based on an enrollment period that differs from the enrollment period in which the application was processed	2019/2020	 Three-year lock was valid at time of application submittal. District had no available eligibility for the pupil grants requested using the 2018/2019 enrollment year. Application was revoked in 2019. District submitted appeal when 2019/2020 enrollment became available. 	June 24, 2020	Approved.

*Small School District – District's eligibility is locked for three years.

REPORT OF THE EXECUTIVE OFFICER State Allocation Board Meeting, September 30, 2020

SCHOOL FACILITY PROGRAM CAREER TECHNICAL EDUCATION FACILITIES PROGRAM UNFUNDED APPROVALS

PURPOSE OF REPORT

To present unfunded approvals for the sixth funding cycle of the School Facility Program (SFP) Career Technical Education Facilities Program (CTEFP).

DESCRIPTION

In June 2019, the State Allocation Board (Board) approved \$250 million, plus any remaining available funds, for the sixth funding cycle of CTEFP as a result of the passage of the Kindergarten through Community College Public Education Facilities Bond Act of 2016 (Proposition 51). Proposition 51 provided CTEFP \$500 million in bond authority. In addition, some funds from the Kindergarten-University Public Education Facilities Bond Act of 2006 (Proposition 1D) are also available. After combining these funds, this item requests the Board to approve 178 projects totaling \$287.0 million for placement on the Unfunded List (Lack of AB 55 Loans) for CTEFP grants as shown on Attachment A1.

Second, Staff is recommending that applications not funded due to insufficient funds be retained until June 30, 2022.

AUTHORITY

See Attachment B.

BACKGROUND

Under CTEFP, a local educational agency (LEA) operating a comprehensive high school may construct new or modernize existing facilities for career technical education programs. A Joint Powers Authority (JPA) operating career technical education programs as of May 20, 2006 may modernize existing facilities. The LEA is not required to demonstrate that it has unhoused pupils or that buildings are older than 25 years to be eligible for the program. The maximum grant for a new construction project is \$3 million. The maximum grant for a modernization project is \$1.5 million.

All projects are funded on a 50/50 state and local share basis. A financial contribution toward the cost of the CTEFP project must be equal to the

BACKGROUND (cont.)

State's grant. The local contribution toward the project cannot be waived. However, the applicant may request a loan for all or part of the local contribution if funds are not immediately available, as Financial Hardship assistance is not an option under CTEFP statute.

In August 2017, the Board approved an option to allocate \$250 million to the sixth, and final, funding cycle of CTEFP. Applications were submitted as follows:

- Grant Applications were due to the California Department of Education (CDE) by October 19, 2019.
- Applications for Career Technical Education Facility Funding (Form SAB 50-10) were originally due to the Office of Public School Construction (OPSC) by close of business April 6, 2020. However, due to the COVID-19 global pandemic this due date was extended to June 30, 2020.

Successful applicants, who achieved a minimum career technical education plan score of 105 on the Grant Application submitted to CDE, were eligible to submit a Form SAB 50-10 to OPSC. The score is based on relevant career technical education curriculum and facility needs to increase student achievement as required by statute and determined by CDE.

STAFF ANALYSIS/STATEMENTS

OPSC received 249 applications requesting approximately \$427.3 million for the sixth CTEFP funding cycle by June 30, 2020. In accordance with SFP Regulations, the applications are ranked by highest career technical education plan score and locale (as determined by the National Center for Education Statistics). The highest scoring application in each of the three designated locales, urban, suburban and rural, is presented for funding and then the pattern repeats until all applications or funding is exhausted, whichever comes first. Using this prescribed funding order, Staff is presenting 178 CTEFP projects for placement on the Unfunded List (Lack of AB 55 Loans) as shown in Attachment A1. The applications are within the available \$287,763,128 allotted to this funding cycle.

After accounting for the 178 applications that can be fully funded within the available \$287,763,128, there is a remaining balance of approximately \$792,328 available for the next project in line. Pursuant to SFP Regulation Section 1859.196, "if a project within any funding cycle cannot be fully apportioned because insufficient funding is available, the applicant may either accept the available funding as the full and final apportionment for the project or refuse funding entirely".

At the June 26, 2019 meeting, the Board directed Staff to retain unapproved applications until December 31, 2021. However, with the extension of the application filing round due to the COVID-19 Pandemic, Staff recommends extending the date to retain unapproved applications for six additional months to June 30, 2022.

Rather than offering a partial approval to the next unapproved application at this time, and due to the additional time that Staff is proposing the applications exceeding available bond authority to be retained, Staff recommends waiting until sufficient funds are available to fully fund the next project shown on Attachment A2 before presenting it to the Board for approval. Any applications that do not receive an unfunded approval by June 30, 2022 will then be returned.

Tied Scores

In some instances, two or more CTEFP applications have the same career technical education plan score. The criteria outlined in SFP Regulation Sections 1859.196 (d)(3)(A-C) were used to determine the final funding order on Attachment A1. The application with the highest points in all weighted areas identified in Education Code Section 17078.72(j) is the first criterion. That number appears next to the plan score. If the weighted scores are also equal, the second criterion applied looks at whether the applicant will receive funding within the same funding cycle for another project or has received funding in the immediate prior funding cycle. If the applicant has already or will receive funding for another project, Yes appears in the designated column. If not, No is entered.

Receiving an Apportionment

All applicants must participate in the priority funding process to receive an Apportionment and are subject to the requirements for participation in priority funding. Some projects on Attachment A1 are requesting an unfunded approval with a "reservation of funds." This means that the applicant has not yet obtained the required Division of the State Architect plan approval and/or a CDE Plan approval for the project. In these instances, the applicants will have 12 months from the date of Apportionment to submit the required approval(s) pursuant to SFP Regulation Section 1859.193(d). Failure to submit the required approvals within the 12-month period will result in the rescission of the project without further Board action.

<u>Summary</u>

Staff recommends approval of the CTEFP projects on Attachment A1 for placement on the Unfunded List (Lack of AB 55 Loans). The total funding requested is \$286,970,800, which exhausts the majority of the funded available CTEFP funding as approved by the Board for this cycle.

As this is the final CTEFP funding cycle, OPSC is also proposing to retain the remaining, unprocessed applications until June 30, 2022, rather than the previously approved date of December 31, 2021 due to the COVID-19 Pandemic. Retaining the applications for this time will allow Staff to continue bringing eligible applications forward to the Board for approval when additional funds become available.

RECOMMENDATIONS

- 1. Approve the CTEFP projects in the amount of \$286,970,800 as shown on Attachment A1 for placement on the Unfunded List (Lack of AB 55 Loans).
- 2. Declare that the applications remaining in the sixth funding cycle, as shown on Attachment A2 be retained through June 30, 2022 to enable the Board to continue awarding unfunded CTEPF projects, provided additional bond authority is available. Any applications that do not receive an unfunded CTEFP approval by June 30, 2022 will be returned without further Board action.

The State Allocation Board approved this Item on September 30, 2020.

ATTACHMENT A1 Career Technical Education Facilities Program Unfunded Approvals State Allocation Board Meeting, September 30, 2020

		Locale -	CTE Second	Weighted Scores	Drior Funding MiN	CTEED Euroding Toma	Application Num	ber District/ Joint Powers Authority	Site Name	County	Received Date	State Grant	State Loan	Total Unfunded Approval
Funding Cycle 6	Funding Order 001	Locale Suburban	CTE Score 139.00	Weighted Scores 108.00	Prior Funding Y/N	Modernization	Application Numb 59/67124-00-003	MORENO VALLEY UNIFIED	CANYON SPRINGS HIGH	Riverside	04/07/2020	\$ 1,069,918.00 \$	- \$	1,069,918.00
6	002	Rural Urban	137.00 136.00			New Construction Modernization	55/70532-00-003 59/65466-00-002	DIXON UNIFIED SAN RAFAEL CITY HIGH	DIXON HIGH TERRA LINDA HIGH	Solano Marin	06/29/2020 03/27/2020	\$ 1,126,440.00 \$ \$ 1,351,059.00 \$	- \$	1,126,440.00 1,351,059.00
6	004	Suburban	139.00	107.00		Modernization	59/67124-00-002	MORENO VALLEY UNIFIED	MORENO VALLEY HIGH	Riverside	04/03/2020	\$ 1,099,967.00 \$	- \$	1,099,967.00
6	005	Urban Rural	135.00	108.00		New Construction	55/75283-00-001 55/66357-00-001	NATOMAS UNIFIED NEVADA JOINT UNION HIGH	NATOMAS HIGH SILVER SPRINGS CONTINUATION HIGH	Sacramento Nevada	04/07/2020 03/30/2020	\$ 2,109,740.00 \$ \$ 1,182,648.00 \$	- \$	2,109,740.00 1,182,648.00
6	007	Suburban	138.00	100.00		New Construction	55/67124-00-004	MORENO VALLEY UNIFIED	MORENO VALLEY HIGH	Riverside	04/03/2020	\$ 1,635,834.00 \$	- 5	1,635,834.00
6	008	Rural	134.50	102.00		New Construction	55/62265-00-004	KINGS CANYON JOINT UNIFIED	REEDLEY HIGH	Fresno	03/27/2020	\$ 1,729,498.00 \$	- \$	1,729,498.00
6	009	Urban Rural	133.00	108.00		New Construction Modernization	55/75283-00-002 59/62687-00-007	NATOMAS UNIFIED NORTHERN HUMBOLDT UNION HIGH	INDERKUM HIGH ARCATA HIGH	Sacramento Humboldt	04/08/2020 03/23/2020	\$ 3,000,000.00 \$ \$ 42,933.00 \$	- 5	3,000,000.00 42,933.00
6	011	Suburban	132.50	98.00		New Construction	55/67686-00-001	COLTON JOINT UNIFIED	COLTON HIGH	San Bernardino	02/25/2020	\$ 2,870,223.00 \$	- S	2,870,223.00
6	012 013	Urban Rural	132.00	102.00		New Construction Modernization	55/66266-00-007 59/66357-00-003	NAPA VALLEY UNIFIED NEVADA JOINT UNION HIGH	VINTAGE HIGH NEVADA UNION HIGH	Napa Nevada	06/23/2020 03/25/2020	\$ 3,000,000.00 \$ \$ 1.500.000.00 \$	- \$	3,000,000.00
6	014	Urban	133.50	100.00		New Construction	55/61424-00-009	CHICO UNIFIED	INSPIRE SCHOOL OF ARTS AND SCIENCES	Butte	06/08/2020	\$ 796,730.00 \$	- \$	796,730.00
6	015	Suburban	131.50	97.00	N	Modernization	59/72678-00-001	DAVIS JOINT UNIFIED	DAVIS SENIOR HIGH	Yolo	02/18/2020	\$ 1,500,000.00 \$	- \$	1,500,000.00
6	016	Rural Urban	133.00 132.00	105.00 97.00		New Construction New Construction	55/72769-00-002 55/66670-00-005	WHEATLAND UNION HIGH SANTA ANA UNIFIED	WHEATLAND UNION HIGH VALLEY HIGH	Yuba Orange	06/04/2020 03/31/2020	\$ 3,000,000.00 \$ \$ 3,000,000.00 \$	2,065,940.00 \$	5,065,940.00 3,000,000.00
6	018	Suburban	131.50	97.00	Y	New Construction	55/67314-00-013	ELK GROVE UNIFIED	ELK GROVE HIGH	Sacramento	04/03/2020	\$ 2,255,663.00 \$	- \$	2,255,663.00
6	019 020	Rural Suburban	133.00 131.00	100.00 105.00		Modernization New Construction	59/62687-00-008	NORTHERN HUMBOLDT UNION HIGH	ARCATA HIGH	Humboldt	03/23/2020 12/20/2019	\$ 1,394,648.00 \$	- \$	1,394,648.00
6	020	Urban	131.00	100.00		New Construction	55/61721-00-002 55/62166-00-014	LIBERTY UNION HIGH FRESNO UNIFIED	HERITAGE HIGH SUNNYSIDE HIGH	Contra Costa Fresno	03/17/2020	\$ 1,727,095.00 \$ \$ 3,000.000.00 \$	- 5	1,727,095.00 3,000,000.00
6	022	Rural	132.50	101.00	N	Modernization	59/66068-00-003	SOUTH MONTEREY COUNTY HIGH	KING CITY HIGH	Monterey	06/26/2020	\$ 1,500,000.00 \$	- \$	1,500,000.00
6	023	Suburban Urban	131.00	103.00 97.00		New Construction New Construction	55/76786-00-004	SANTA BARBARA UNIFIED	DOS PUEBLOS HIGH ARROYO GRANDE HIGH	Santa Barbara San Luis Obispo	11/18/2019 03/31/2020	\$ 1,700,000.00 \$ \$ 613,177,00 \$	- \$	1,700,000.00 613,177,00
6	025	Rural	132.50	101.00	Y	Modernization	59/62265-00-003	KINGS CANYON JOINT UNIFIED	REEDLEY HIGH	Fresno	03/27/2020	\$ 288,088.00 \$	- \$	288,088.00
6	026	Urban	131.00	92.00		Modernization	59/66670-00-009	SANTA ANA UNIFIED	CENTURY HIGH	Orange	03/31/2020	\$ 1,345,256.00 \$	- \$	1,345,256.00
6	027	Suburban Rural	130.50 132.50	102.00 97.00		New Construction New Construction	55/69310-00-007 55/65730-00-001	SANTA MARIA JOINT UNION HIGH LE GRAND UNION HIGH	RIGHETTI (ERNEST) HIGH/CTE CENTER LE GRAND HIGH	Santa Barbara Merced	06/29/2020 04/03/2020	\$ 1,149,638.00 \$ \$ 2,010,383.00 \$	- \$	1,149,638.00 3,930,185.00
6	029	Suburban	130.50	101.00		Modernization	59/73445-00-003	HACIENDA LA PUENTE UNIFIED	LOS ALTOS HIGH	Los Angeles	11/21/2019	\$ 1,184,442.00 \$	- \$	1,184,442.00
6	030	Urban Rural	130.50 131.50	98.00 101.00		Modernization Modernization	59/66670-00-008 59/66357-00-002	SANTA ANA UNIFIED NEVADA JOINT UNION HIGH	SADDLEBACK HIGH NEVADA UNION HIGH	Orange Nevada	03/31/2020 03/25/2020	\$ 1,500,000.00 \$ \$ 1,132,501.00 \$	- \$	1,500,000.00 1,132,501.00
6	032	Suburban	130.50	94.00	Y	New Construction	55/72678-00-002	DAVIS JOINT UNIFIED	DAVIS SENIOR HIGH	Yolo	02/18/2020	\$ 3,000,000.00 \$	- 5	3,000,000.00
6	033	Urban	129.50			New Construction	55/62166-00-015	FRESNO UNIFIED	EDISON HIGH	Fresno	03/17/2020	\$ 3,000,000.00 \$	- \$	3,000,000.00
6	034	Rural Suburban	131.00 130.50	99.00 94.00	v	Modernization Modernization	59/75598-00-001 59/67090-00-005	CARUTHERS UNIFIED JURUPA UNIFIED	CARUTHERS HIGH RUBIDOUX HIGH	Fresno Riverside	04/03/2020 04/06/2020	\$ 161,628.00 \$ \$ 122,769.00 \$	- \$	161,628.00 122,769.00
6	036	Urban	129.00			New Construction	55/67330-21-007	FOLSOM-CORDOVA UNIFIED	FOLSOM HIGH	Sacramento	03/23/2020	\$ 3,000,000.00 \$	- 5	3,000,000.00
6	037	Rural Suburban	130.50	101.00		New Construction Modernization	55/67173-00-003	PALM SPRINGS UNIFIED	DESERT HOT SPRINGS HIGH	Riverside	03/17/2020	\$ 2,607,547.00 \$	- \$	2,607,547.00
6	038	Urban	129.50	99.00		New Construction	59/73452-00-007 55/66266-00-008	ROWLAND UNIFIED NAPA VALLEY UNIFIED	JOHN A. ROWLAND HIGH VINTAGE HIGH	Los Angeles Napa	04/01/2020 06/23/2020	\$ 507,780.00 \$ \$ 1,849,613.00 \$	- \$	507,780.00 1,849,613.00
6	040	Rural	129.50	103.00		Modernization	59/70953-00-003	SONOMA VALLEY UNIFIED	SONOMA VALLEY HIGH	Sonoma	10/11/2019	\$ 1,500,000.00 \$	- \$	1,500,000.00
6	041	Suburban	129.50 128.00	90.00		New Construction New Construction	55/73973-00-001 55/62166-00-016	CENTER JOINT UNIFIED	CENTER HIGH EDISON HIGH	Sacramento Fresno	03/18/2020	\$ 1,801,045.00 \$ \$ 1,698,775.00 \$	- \$	1,801,045.00
6	043	Rural	129.50	100.00		New Construction	55/69856-00-001	ANDERSON UNION HIGH	ANDERSON HIGH	Shasta	04/13/2020	\$ 682,615.00 \$	- \$	682,615.00
6	044	Suburban	129.00	92.00		New Construction	55/72678-00-003 55/62166-00-013	DAVIS JOINT UNIFIED FRESNO UNIFIED	DAVIS SENIOR HIGH ERESNO HIGH	Yolo	02/18/2020	\$ 1,659,421.00 \$ \$ 1,888,000,00 \$	- \$	1,659,421.00
6	045	Urban Rural	127.50	101.00 99.00		New Construction New Construction	55/62166-00-013 55/75598-00-002	FRESNO UNIFIED CARUTHERS UNIFIED	FRESNO HIGH CARUTHERS HIGH	Fresno Fresno	03/17/2020 04/03/2020	\$ 1,888,000.00 \$ \$ 618,763.00 \$	- \$	1,888,000.00 618,763.00
6	047	Suburban	128.50			Modernization	59/73452-00-008	ROWLAND UNIFIED	NOGALES HIGH	Los Angeles	04/01/2020	\$ 256,812.00 \$	- 5	256,812.00
6	048	Urban Rural	127.50	99.00		New Construction	55/67330-21-006	FOLSOM-CORDOVA UNIFIED	FOLSOM HIGH	Sacramento	03/23/2020	\$ 3,000,000.00 \$	- \$	3,000,000.00
6	049	Suburban	129.50	98.00		New Construction	55/75531-00-007 55/61796-02-002	DINUBA UNIFIED WEST CONTRA COSTA UNIFIED	DINUBA HIGH EL CERRITO SENIOR HIGH	Tulare Contra Costa	09/06/2019	\$ 3,000,000.00 \$ \$ 1,037,417.00 \$	3,000,000.00 \$	6,000,000.00 1,037,417.00
6	051	Urban	127.00			New Construction	55/62166-00-017	FRESNO UNIFIED	EDISON HIGH	Fresno	03/17/2020	\$ 1,608,404.00 \$	- \$	1,608,404.00
6	052	Rural Suburban	129.50	97.00		New Construction Modernization	55/68759-00-006 59/67090-00-007	LUCIA MAR UNIFIED	NIPOMO HIGH JURUPA VALLEY HIGH	San Luis Obispo Riverside	03/31/2020	\$ 613,177.00 \$ \$ 77,576.00 \$	- \$	613,177.00 77 576 00
6	054	Urban	126.50	100.00	Y	Modernization	59/68809-00-010	SAN LUIS COASTAL UNIFIED	SAN LUIS OBISPO HIGH	San Luis Obispo	09/27/2019	\$ 1,057,353.00 \$	- \$	1,057,353.00
6	055	Rural Suburban	129.00 127.50	101.00		Modernization New Construction	59/68809-00-011	SAN LUIS COASTAL UNIFIED	MORRO BAY HIGH	San Luis Obispo	09/27/2019 04/06/2020	\$ 1,241,808.00 \$	- \$	1,241,808.00
6	056	Urban	127.50	102.00	Y	New Construction New Construction	55/63164-00-004 55/67876-00-005	IMPERIAL UNIFIED SAN BERNARDINO CITY UNIFIED	IMPERIAL HIGH PACIFIC HIGH	Imperial San Bernardino	04/06/2020 03/27/2020	\$ 2,309,681.00 \$ \$ 3,000,000.00 \$	- \$	2,309,681.00 3,000,000.00
6	058	Rural	129.00	98.00		Modernization	59/62265-00-004	KINGS CANYON JOINT UNIFIED	REEDLEY HIGH	Fresno	03/27/2020	\$ 504,670.00 \$	- \$	504,670.00
6	059	Suburban Urban	127.50 126.00	98.00		Modernization Modernization	59/75085-00-006 59/67876-00-003	ROCKLIN UNIFIED SAN BERNARDING CITY UNIFIED	WHITNEY HIGH INDIAN SPRINGS HIGH	Placer San Bernardino	02/18/2020 04/22/2020	\$ 1,500,000.00 \$ \$ 1,500,000.00 \$	- \$	1,500,000.00
6	060	Rural	128.00	53.00		Modernization	59/73692-00-002	MAMMOTH UNIFIED	MAMMOTH HIGH	San Bernardino Mono	02/18/2020	\$ 1,387,970.00 \$	- 5	1,387,970.00
6	062	Suburban	127.50	90.00		New Construction	55/72678-00-004	DAVIS JOINT UNIFIED	DA VINCI CHARTER SCHOOL	Yolo	03/04/2020	\$ 3,000,000.00 \$	- \$	3,000,000.00
6	063	Urban Suburban	126.00	96.00		New Construction New Construction	55/61424-00-010 55/61796-01-003	CHICO UNIFIED WEST CONTRA COSTA UNIFIED	PLEASANT VALLEY SENIOR HIGH DE ANZA SENIOR HIGH	Butte Contra Costa	06/02/2020 09/06/2019	\$ 1,974,856.00 \$ \$ 462,307.00 \$	- \$	1,974,856.00 462,307.00
6	065	Rural	126.50	98.00		Modernization	59/62265-00-005	KINGS CANYON JOINT UNIFIED	REEDLEY HIGH	Fresno	03/30/2020	\$ 237,003.00 \$	- \$	237,003.00
6	066	Urban Suburban	125.50 127.00	98.00 98.00		Modernization Modernization	59/68338-00-031 59/76778-00-002	SAN DIEGO UNIFIED	UNIVERSITY CITY HIGH WASHINGTON HIGH	San Diego Fresno	04/01/2020 04/03/2020	\$ 1,189,438.00 \$ \$ 505,934.00 \$	- \$	1,189,438.00 828,668.00
6	067	Rural	127.00	96.00		Modernization	59/68809-00-013	SAN LUIS COASTAL UNIFIED	MORRO BAY HIGH	San Luis Obispo	03/03/2020	\$ 505,934.00 \$ \$ 1,400,231.00 \$	322,734.00 \$	1,400,231.00
6	069	Urban	125.50	94.00	Y	New Construction	55/65060-00-008	TORRANCE UNIFIED	WEST HIGH	Los Angeles	04/02/2020	\$ 3,000,000.00 \$	- \$	3,000,000.00
6	070	Suburban Rural	127.00	94.00		New Construction Modernization	55/76869-00-005 59/62265-00-006	WISEBURN UNIFIED KINGS CANYON JOINT UNIFIED	DA VINCI SCIENCE REEDLEY HIGH	Los Angeles Fresno	06/24/2020 04/01/2020	\$ 1,193,841.00 \$ \$ 1,268.327.00 \$	- \$	1,193,841.00 1,268.327.00
6	072	Urban	125.50	94.00	Y	New Construction	55/65060-00-007	TORRANCE UNIFIED	NORTH HIGH	Los Angeles				
6	073	Suburban	126.50								04/02/2020	\$ 3,000,000.00 \$	- \$	3,000,000.00
6	074	Rural Urban	126.00	95.00		New Construction	55/68296-00-008	POWAY UNIFIED	POWAY HIGH	San Diego	02/27/2020	\$ 310,282.00 \$	- \$ - \$	310,282.00
6				93.00		New Construction Modernization Modernization	59/768296-00-008 59/76828-00-002 59/61424-00-012	POWAY UNIFIED SANTA PAULA UNIFIED CHICO UNIFIED					- \$ - \$ - \$ - \$	
6	076	Suburban	126.00	93.00 96.00		Modernization Modernization New Construction	59/76828-00-002 59/61424-00-012 55/65094-00-006	SANTA PAULA UNIFIED CHICO UNIFIED WEST COVINA UNIFIED	POWAY HIGH SANTA PAULA UNION HIGH PLEASANT VALLEY SENIOR HIGH EDGEWOOD HIGH	San Diego Ventura Butte Los Angeles	02/27/2020 04/06/2020 06/02/2020 01/14/2020	\$ 310,282.00 \$ \$ 832,697.00 \$ \$ 1,215,148.00 \$ \$ 3,000,000.00 \$	- \$ - \$ - \$ - \$ - \$	310,282.00 832,697.00 1,215,148.00 3,000,000.00
U	076 077 078	Urban	126.00 125.50	93.00 96.00 91.00		Modernization Modernization New Construction New Construction	59/76828-00-002 59/61424-00-012 55/65094-00-006 55/76786-00-005	SANTA PAULA UNIFIED CHICO UNIFIED WEST COVINA UNIFIED SANTA BARBARA UNIFIED	POWAY HIGH SANTA PAULA UNION HIGH PLEASANT VALLEY SENIOR HIGH EDGEWOOD HIGH SANTA BARBARA SENIOR HIGH	San Diego Ventura Butte Los Angeles Santa Barbara	02/27/2020 04/06/2020 06/02/2020 01/14/2020 04/03/2020	\$ 310,282.00 \$ \$ 832,697.00 \$ \$ 1,215,148.00 \$ \$ 3,000,000.00 \$ \$ 2,203,744.00 \$	- \$ - \$ - \$ - \$ - \$ - \$	310,282.00 832,697.00 1,215,148.00 3,000,000.00 2,203,744.00
6	078 077 078 079		126.00 125.50 125.00 126.00	93.00 96.00		Modernization Modernization New Construction New Construction New Construction New Construction	59/76828-00-002 59/61424-00-012 55/65094-00-006	SANTA PAULA UNIFIED CHICO UNIFIED WEST COVINA UNIFIED	POWAY HIGH SANTA PAULA UNION HIGH PLEASANT VALLEY SENIOR HIGH EDGEWOOD HIGH	San Diego Ventura Butte Los Angeles	02/27/2020 04/06/2020 06/02/2020 01/14/2020	\$ 310,282.00 \$ \$ 832,697.00 \$ \$ 1,215,148.00 \$ \$ 3,000,000.00 \$	- \$ - \$ - \$ - \$ - \$ - \$ - \$ - \$ - \$ - \$	310,282.00 832,697.00 1,215,148.00 3,000,000.00
6	078 079 080	Urban Rural Suburban Urban	126.00 125.50 125.00 126.00 125.30	93.00 96.00 91.00 99.00 94.00		Modernization Modernization New Construction New Construction New Construction New Construction New Construction	59/76828-00-002 59/61424-00-012 55/65094-00-006 55/76786-00-006 55/66944-00-006 55/61796-01-004 55/61424-00-008	SANTA PALLA UNIFIED CHIGO UNIFIED WEST COVINA UNIFIED SANTA BARBARA UNIFIED TAHOE-TRUCKEE UNIFIED WEST CONTRA COSTA UNIFIED CHIGO UNIFIED	POWAY HIGH SANTA PAULU NIKON HIGH PLEASANT VALLEY SENIOR HIGH EDGEWOOD MIGH SANTA BARBARA SENIOR HIGH TRUICKE HIGH SCHOOL DE ANZA SENIOR HIGH PLEASANT VALLEY SENIOR HIGH	San Diego Ventura Butte Los Angeles Santa Barbara Piacer Contra Costa Butte	02/27/2020 04/06/2020 06/02/2020 01/14/2020 04/03/2020 03/11/2020 09/06/2019 06/02/2020	\$ 310,282.00 \$ \$ 832,697.00 \$ \$ 1,215,148.00 \$ \$ 3,000,000.00 \$ \$ 2,203,744.00 \$ \$ 1,949,582.00 \$ \$ 1,223,971.00 \$ \$ 731,544.00 \$	- \$ - \$ - \$ - \$ - \$ - \$ - \$ - \$ - \$ - \$	310,282,00 832,697,00 1,215,148,00 3,000,000,00 2,203,744,00 1,249,582,00 1,223,971,00 731,544,00
6 6 6	078 079 080 081	Urban Rural Suburban Urban Rural	126.00 125.50 125.00 126.00 125.30 125.00	93.00 96.00 91.00 99.00 94.00 91.00		Modernization New Construction New Construction New Construction New Construction New Construction New Construction	59/76828-00-002 59/61424-00-012 55/65094-00-006 55/76786-00-005 55/66944-00-006 55/61796-01-004 55/617942-00-008 55/75531-00-006	SANTA PAULA UNIFIED CHICO UNIFIED WEST COVINA UNIFIED SANTA SARBARA UNIFIED TAHOE-TRUCKEE UNIFIED WEST CONTRA COSTA UNIFIED CHICO UNIFIED DRUGA UNIFIED DRUGA UNIFIED	POWAY HIGH SANTA PALLA UNION HIGH PLEASANT VALLEY SENIOR HIGH EDGEWOOD HIGH SANTA BARDARA SENOR HIGH SANTA BARDARA SENOR HIGH DE ANAZ SENIOR HIGH PLEASANT VALLEY SENIOR HIGH DAUBA HIGH	San Diego Ventura Butte Los Angeles Santa Barbara Placer Contra Costa Butte Tulare	02/27/2020 04/06/2020 06/02/2020 01/14/2020 04/03/2020 03/11/2020 09/06/2019 06/02/2020 04/07/2020	\$ 310,282.00 \$ \$ 832,697.00 \$ \$ 1,215,148.00 \$ \$ 3,000,000.00 \$ \$ 2,203,744.00 \$ \$ 1,949,582.00 \$ \$ 1,223,971.00 \$ \$ 731,544.00 \$ \$ 3,000,000.00 \$ \$	- \$ - \$ - \$ - \$ - \$ - \$ - \$ - \$ - \$ - \$	310,282.00 832,697.00 1,215,148.00 3,000,000,00 2,203,744.00 1,949,582.00 1,223,971.00 731,544.00 6,000,000.00
6 6 6 6	078 079 080 081 082 083	Urban Rural Suburban Urban Rural Suburban Urban	126.00 125.50 125.00 126.00 125.30 125.00 126.00 125.00	93.00 96.00 91.00 99.00 94.00		Modernization Modernization New Construction New Construction New Construction New Construction New Construction New Construction New Construction Modernization	59/76828-00-002 59/61424-00-012 55/65094-00-006 55/76786-00-006 55/66944-00-006 55/61796-01-004 55/61424-00-008	SANTA PALLA LINIFIED CHICQ UNIFIED WEST COVINA LINIFIED SANTA BARRARA LINIFIED TAHOG-TRUCKE LINIFIED WEST CONTRA COSTA LINIFIED CHICQ LINIFIED DINURA UNIFIED DELH LINIFIED ANAFEIM LINION HIGH	POWAY HIGH SANTA PAULU NIKON HIGH PLEASANT VALLEY SENIOR HIGH EDGEWOOD MIGH SANTA BARBARA SENIOR HIGH TRUICKE HIGH SCHOOL DE ANZA SENIOR HIGH PLEASANT VALLEY SENIOR HIGH	San Diego Ventura Butte Los Angeles Santa Barbara Piacer Contra Costa Butte	02/27/2020 04/06/2020 06/02/2020 01/14/2020 03/11/2020 03/11/2020 09/06/2019 06/02/2020 04/07/2020 06/22/2020 04/03/2020	\$ 310,282.00 \$ \$ 832,697.00 \$ \$ 1,215,148.00 \$ \$ 2,203,744.00 \$ \$ 2,203,744.00 \$ \$ 1,949,582.00 \$ \$ 1,949,582.00 \$ \$ 1,223,971.00 \$ \$ 3,000,000.00 \$ \$ 3,000,000.00 \$ \$ 3,000,000.00 \$ \$ 1,139,295.00 \$	- \$ - \$	310,282,00 832,697,00 1,215,148,00 3,000,000,00 2,203,744,00 1,949,562,00 1,223,971,00 731,544,00 6,000,000,00 3,000,000,00 1,132,285,00
6 6 6 6 6 6 6	078 079 080 081 082 083 084	Urban Rural Suburban Urban Rural Suburban Urban Rural	126.00 125.50 125.00 126.00 125.30 125.00 126.00 125.00 124.00	93.00 96.00 91.00 99.00 94.00 91.00 92.00 93.00		Modernization Modernization New Construction New Construction New Construction New Construction New Construction New Construction New Construction Modernization	59/78238-00-002 59/61424-00-012 55/65094-00-006 55/76786-00-005 55/65944-00-006 55/65944-00-008 55/7531-00-006 55/7531-00-006 55/75386-00-001 59/66431-02-001 59/73806-00-004	SANTA PAULA UNIFIED CHICO UNIFIED WEST COVINA UNIFIED SANTA BARRAR UNIFIED TAHOG: TRUCKSE UNIFIED WEST COVINA COSTA UNIFIED DIVERA UNIFIED DENH UNIFIED DENH UNIFIED ANAHEIM UNION HIGH FIREBUCHLAS DELTAS UNIFIED	POWAY HIGH SANTA PAULA UNION HIGH PLEASANT VALLEY SENIOR HIGH EDGEWOOD MIGH SANTA BARBARA SENIOR HIGH TRUICKE HIGH SCHOOL DE ANZA SENIOR HIGH DINUBA HIGH DINUBA HIGH KATELLA HIGH FIREBAUGH HIGH	San Diego Ventura Butte Los Angeles Santa Barbara Piacer Contra Costa Butte Tulare Merced Orange Fresno	02/27/2020 04/06/2020 06/02/2020 04/14/2020 03/11/2020 03/11/2020 09/06/2019 06/02/2020 04/07/2020 06/02/2020 06/17/2020 06/11/2020	\$ 310,282.00 \$ \$ 832,697.00 \$ \$ 1.215,148.00 \$ \$ 3.000,000.00 \$ \$ 1.940,582.00 \$ \$ 1.940,582.00 \$ \$ 1.940,582.00 \$ \$ 1.940,582.00 \$ \$ 3.000,000.00 \$ \$ 3.000,000.00 \$ \$ 1.139,295.00 \$ \$ 1.500,000.00 \$	- \$ - \$ - \$ - \$ - \$ - \$ - \$ - \$ - \$ - \$	310.282.00 832.697.00 1.215,148.00 3.000,000.00 2.203,744.00 1.233,574.00 7.31,544.00 6.000,000.00 3.000.000.00 1.139,295.00 2.633,528.00 \$
6 6 6 6 6 6 6 6 6	078 079 080 081 082 083	Urban Rural Suburban Urban Rural Suburban Urban	126.00 125.50 125.00 126.00 125.30 125.00 126.00 125.00	93.00 96.00 91.00 99.00 94.00 91.00 92.00		Modernization Modernization New Construction New Construction New Construction New Construction New Construction New Construction New Construction Modernization	59/76828-00-002 59/61424-00-012 55/65094-00-006 55/76786-00-005 55/6786-00-005 55/61796-01-004 55/61424-00-008 55/75331-00-006 55/753366-00-001 59/66431-02-001	SANTA PALLA LINIFIED CHICQ UNIFIED WEST COVINA LINIFIED SANTA BARRARA LINIFIED TAHOG-TRUCKE LINIFIED WEST CONTRA COSTA LINIFIED CHICQ LINIFIED DINURA UNIFIED DELH LINIFIED ANAFEIM LINION HIGH	POWAY HIGH SANTA PAULA UNION HIGH PLEASANT VALLEY DENIOR HIGH EDGEWOOD HIGH SANTA BARBARA SENOR HIGH TRUCKEE HIGH SCHOOL PLEASANT VALLEY SENIOR HIGH DENIDA HIGH DENIDA HIGH DELID HIGH	San Diego Ventura Butte Los Angeles Santa Barbara Piacer Contra Costa Butte Tulare Merced Orange	02/27/2020 04/06/2020 06/02/2020 01/14/2020 03/11/2020 03/11/2020 09/06/2019 06/02/2020 04/07/2020 06/22/2020 04/03/2020	\$ 310,282.00 \$ \$ 832,697.00 \$ \$ 1,215,148.00 \$ \$ 2,203,744.00 \$ \$ 2,203,744.00 \$ \$ 1,949,582.00 \$ \$ 1,949,582.00 \$ \$ 1,223,971.00 \$ \$ 3,000,000.00 \$ \$ 3,000,000.00 \$ \$ 3,000,000.00 \$ \$ 1,139,295.00 \$	- \$ - \$	310,282,00 832,697,00 1,215,148,00 3,000,000,00 2,203,744,00 1,949,562,00 1,223,971,00 731,544,00 6,000,000,00 3,000,000,00 1,132,285,00
6 6 6 6 6 6 6 6 6 6	078 079 080 081 082 083 084 085 086 086 087	Urban Rural Suburban Urban Rural Suburban Urban Rural Suburban Urban Rural	126.00 125.50 125.00 126.00 125.30 125.00 125.00 124.00 125.00 125.00 124.00 125.00 124.50 123.00	93.00 96.00 91.00 94.00 94.00 91.00 92.00 93.00 99.00 88.00		Modernization Modernization New Construction New Construction New Construction New Construction New Construction New Construction New Construction Modernization Modernization Modernization	5076822-00-012 5961424-00-012 5565034-00-006 5576786-00-006 55676786-00-006 5561424-00-006 5561424-00-008 5576353-00-008 5577536-00-010 5966431-02-001 5966853-03-001 5966853-03-001 5966853-03-001 5966853-03-001	SANTA PAULA LINIFIED CHICQ UNIFIED WEST COVINA UNIFIED SANTA BARRARA UNIFIED TAHOG-TRUCKEE UNIFIED CHICQ UNIFIED CHICQ UNIFIED DINURA UNIFIED DELHI UNIFIED ANAHEEM UNION HIGH FIRTEBAUGH-LAS DEL TAS UNIFIED MARTECA UNIFIED SAN DEGO UNIFIED SISKYOU UNION HIGH	POWAY HIGH SANTA PAULLA UNION HIGH PLEASANT VALLEY SENIOR HIGH EDGEWOOD HIGH SANTA BARBARA SENIOR HIGH TRUCKEE HIGH SCHOOL DE ARZA SENIOR HIGH PLEASANT VALLEY SENIOR HIGH DELH HIGH KATELLA HIGH FIREBAUGH HIGH EAST UNION HIGH MISSION BAY SENIOR HIGH MISSION BAY SENIOR HIGH	San Diego Ventura Butte Butte Santa Barbara Placer Contra Costa Butte Tulare Merced Orange Fresno San Joaquin San Diego Siskiyou	02/27/2020 04/06/2020 06/02/2020 01/14/2020 04/03/2020 09/06/2020 09/06/2020 06/02/2020 04/07/2020 06/02/2020 04/07/2020 06/11/2020 06/11/2020 04/01/2020 04/01/2020	\$ 310,282.00 \$ \$ 832,697.00 \$ \$ 1,215,148.00 \$ \$ 1,215,148.00 \$ \$ 1,215,148.00 \$ \$ 2,037,440.01 \$ \$ 2,203,740.00 \$ \$ 1,223,971.00 \$ \$ 3,000,000.00 \$ \$ 3,000,000.00 \$ \$ 3,000,000.00 \$ \$ 3,000,000.00 \$ \$ 1,139,295.00 \$ \$ 1,500,000.00 \$ \$ 1,500,000.00 \$ \$ 1,500,000.00 \$ \$ 2,761,499.00 \$ \$ 488,794.00 \$	- \$ - \$	3 10 282 00 82 2697 200 1 215 (48 00 3 .000 000 00 2 203 744 00 1 243 97 100 1 243 97 100 1 243 97 100 1 243 97 100 1 3 000 000 00 1 3 90 200 000 1 3 90 265 00 2 6 3 3 282 00 9 2 6 3 3 282 00 9 4 7 3 6 5 5 00 4 8 7 84 00 1 4 8 7 84 00 1 5 8 7 8 7 8 1 5 8 7 8
6 6 6 6 6 6 6 6 6 6 6 6	078 079 080 081 082 083 084 085 086 086 087 088	Urban Rural Suburban Urban Rural Suburban Urban Rural Suburban Rural Suburban	126.00 125.50 125.00 126.00 126.00 125.00 125.00 125.00 124.00 125.00 124.50 123.00 125.00	93.00 96.00 91.00 99.00 94.00 91.00 92.00 93.00 99.00 98.00 99.00	b)	Nodemization New Construction New Construction New Construction New Construction New Construction New Construction New Construction New Construction Ned Construction Nodemization Nodemization Nodemization Ned Construction	507/6828-00-002 55/65204-00-012 55/65204-00-012 55/76728-00-005 55/76728-00-005 55/6124-00-008 55/6124-00-008 55/7536-00-001 55/6524-00-001 55/6524-00-004 55/6524-00-004 55/6524-00-006	SANTA PAULA UNIFIED CHICQ UNIFIED WEST COVINA UNIFIED SANTA BARRARA UNIFIED TAHOG-TRUCKEE UNIFIED CHICQ UNIFIED DANUGA UNIFIED DANUGA UNIFIED DANUGA UNIFIED MARTECA UNIFIED MARTECA UNIFIED SAN DEGO UNIFIED SISTYOU UNICH MIGH MACEMA UNIFIED	POWAY HIGH SANTA PAULA UNION HIGH PLEASANT VALLEY SENIOR HIGH EDGEWOOD HIGH SANTA BARDARA SEOGHIGH DAWATA BARDARA SEOGHIGH PLEASANT VALLEY SENIOR HIGH DE AVAZ SENIOR HIGH DE VAZ SENIOR HIGH MATURAL HIGH FAST UNION HIGH MISSION BAY SENIOR HIGH	San Diego Ventura Butte Los Angeles Santa Barbara Piacer Contra Costa Butte Tulare Merced Orange Freino San Diego Siarkoru Madera	02/27/2020 04/06/2020 06/02/2020 04/03/2020 04/03/2020 09/06/2020 09/06/2021 06/02/2020 06/25/2020 06/25/2020 06/11/2020 06/25/2020 06/11/2020 04/07/2020	\$ 310,282.00 \$ \$ 832,697.00 \$ \$ 1,215,148.00 \$ \$ 1,215,148.00 \$ \$ 2,037,440.00 \$ \$ 2,037,440.00 \$ \$ 1,940,582.00 \$ \$ 1,223,971.00 \$ \$ 3,000,000.00 \$ \$ 3,000,000.00 \$ \$ 3,000,000.00 \$ \$ 1,829,800 \$ \$ 1,132,926.00 \$ \$ 2,761,499.00 \$ \$ 947,365.00 \$ \$ 947,365.00 \$ \$ 1,112,72.00 \$	- \$ - \$	3 10 282 00 83 2697 00 1 215 (445 00 2 200, 149 00 1 220, 149 00 1 223 371 00 1 23 371 00 1 23 371 00 0 6,000,000 00 1,138 2955 00 2,238 295 00 2,238 295 00 2,238 295 00 2,238 295 00 2,238 295 00 1,258 295 00 1
6 6 6 6 6 6 6 6 6 6 6 6 6 6	078 079 080 081 082 083 084 085 086 086 087	Urban Rural Suburban Urban Rural Suburban Urban Rural Suburban Urban Rural	126.00 125.50 125.00 126.00 125.30 125.00 125.00 124.00 125.00 125.00 124.00 125.00 124.50 123.00	93.00 96.00 91.00 94.00 94.00 91.00 92.00 93.00 99.00 88.00	N	Modernization Modernization New Construction New Construction New Construction New Construction New Construction New Construction New Construction Modernization Modernization Modernization	5076822-00-012 5961424-00-012 5565034-00-006 5576786-00-006 55676786-00-006 5561424-00-006 5561424-00-008 5576353-00-008 5577536-00-010 5966431-02-001 5966853-03-001 5966853-03-001 5966853-03-001 5966853-03-001	SANTA PALLA UNIFIED CHICO UNIFIED WEST COVINA UNIFIED SANTA BARRAR UNIFIED TAHOE TRUCKEE UNIFIED WHICI CONTRUCKEE UNIFIED DIVERUINE COSTA UNIFIED DIVERUINE COSTA UNIFIED DELH UNIFIED DELH UNIFIED ANAVEEM UNION HIGH FRREBURLAS DELTAS UNIFIED MARTECA UNIFIED SANT RECO UNIFIED MARTECA UNIFIED SANTA RECO UNIFIED SANTA ROCK HIGH	POWAY HIGH SANTA PAULLA UNION HIGH PLEASANT VALLEY SENIOR HIGH EDGEWOOD HIGH SANTA BARBARA SENIOR HIGH TRUCKEE HIGH SCHOOL DE ARZA SENIOR HIGH PLEASANT VALLEY SENIOR HIGH DELH HIGH KATELLA HIGH FIREBAUGH HIGH EAST UNION HIGH MISSION BAY SENIOR HIGH MISSION BAY SENIOR HIGH	San Diego Ventura Butte Butte Santa Barbara Placer Contra Costa Butte Tulare Merced Orange Fresno San Joaquin San Diego Siskiyou	02/27/2020 04/06/2020 06/02/2020 01/14/2020 04/03/2020 09/06/2020 09/06/2020 06/02/2020 04/07/2020 06/02/2020 04/07/2020 06/11/2020 06/11/2020 04/01/2020 04/01/2020	\$ 310,282.00 \$ \$ 832,697.00 \$ \$ 1,215,148.00 \$ \$ 1,215,148.00 \$ \$ 1,215,148.00 \$ \$ 2,037,440.01 \$ \$ 2,203,740.00 \$ \$ 1,223,971.00 \$ \$ 3,000,000.00 \$ \$ 3,000,000.00 \$ \$ 3,000,000.00 \$ \$ 3,000,000.00 \$ \$ 1,139,295.00 \$ \$ 1,500,000.00 \$ \$ 1,500,000.00 \$ \$ 1,500,000.00 \$ \$ 2,761,499.00 \$ \$ 488,794.00 \$	- \$ - \$	3 10 282 00 82 2697 200 1 215 (48 00 3 .000 000 00 2 203 744 00 1 243 97 100 1 243 97 100 1 243 97 100 1 243 97 100 1 3 000 000 00 1 3 90 200 000 1 3 90 265 00 2 6 3 3 282 00 9 2 6 3 3 282 00 9 4 7 3 6 5 5 00 4 8 7 84 00 1 4 8 7 84 00 1 5 8 7 8 7 8 1 5 8 7 8
6 6 6 6 6 6 6 6 6 6 6 6 6 6 6 6 6	078 079 080 081 082 083 084 085 086 085 086 087 088 089 089 090	Urban Rural Suburban Urban Rural Suburban Urban Urban Rural Suburban Rural Suburban Rural Suburban	126.00 125.50 125.00 125.00 125.00 125.00 125.00 125.00 125.00 125.00 124.50 123.00 124.50 124.50 124.50	93.00 96.00 91.00 94.00 91.00 92.00 93.00 93.00 99.00 88.00 99.00 98.00 96.00 103.00 101.00	N	Modernization Modernization New Construction New Construction New Construction New Construction New Construction New Construction New Construction Modernization Modernization Modernization New Construction New Construction New Construction New Construction New Construction New Construction New Construction New Construction New Construction New Construction	59/78828-00-002 59/81424-00-012 55/87628-00-005 55/87628-00-005 55/877828-00-005 55/81728-00-005 55/81728-01-004 55/81728-01-004 55/81728-00-005 55/7531-00-006 55/75330-00-004 55/8238-00-003 55/8243-00-004 55/870220-00-004 55/8328-00-004	SANTA PALLA UNIFIED CHICO UNIFIED WEST COVINA UNIFIED SANTA BARRAR UNIFIED TAHOG: TRUCKEE UNIFIED WEST COVINA UNIFIED DIVERUNTEC COSTA UNIFIED DIVERUNTEC COSTA UNIFIED DIVERUNTEC COSTA UNIFIED DELH UNIFIED ANAVEEM UNIFIED SANT ROC UNIFIED SANT ROC UNIFIED SANTA TROC UNIFIED SANTA TROC UNIFIED SANTA TROCK UNIFIED SANTA TROCK UNIFIED SANTA TROCK UNIFIED SANTA TROCK UNIFIED SANTA TROCK UNIFIED	POWAY HIGH SANTA PAULLU NUKON HIGH PLEASANT VALLEY SENIOR HIGH EDGEWOOD HIGH SANTA BARBARA SENIOR HIGH TRUICKE HIGH SCHOOL DE AKZA SENIOR HIGH DRUBA HIGH DRUBA HIGH KATELANAH HIGH MSSION BAY SENIOR HIGH MSSION BAY SENIOR HIGH MSTATLDA TORREE HIGH SANTA NGSA HIGH SANTA TARSO HIGH SANTA TARSO HIGH SANTA TARSO HIGH SANTA TARSO HIGH SANTA TARSO HIGH SANTA TARSO HIGH	San Diego Ventura Bute Los Angeles Santa Bataran Placer Contra Costa Bute Tutere Orange Fresto San Joego San Joego Sankyou Madera Sonoma Santa Barbara Imperial	02772020 04/06/2020 06/02/2020 01/14/0202 02/14/0202 02/14/0202 06/02/2020 06/02/2020 06/02/2020 06/02/2020 06/02/2020 06/02/2020 06/02/2020 04/07/2020 06/02/2020 04/03/2020 02/26/2020	S 31(2,22:00 5 832(897:00 \$ 3,000,000:00 \$ \$ 3,000,000:00 \$ \$ 3,000,000:00 \$ \$ 3,000,000:00 \$ \$ 2,200,714:00:0 \$ \$ \$ 1,240,852:00 \$ \$ 3,000,000:00 \$ \$ \$ 1,242,971:00 \$ \$ 3,000,000:00 \$ \$ \$ 3,000,000:00 \$ \$ 3,000,000:00 \$ \$ \$ 3,000,000:00 \$ \$ 3,000,000:00 \$ \$ \$ 3,000,000:00 \$ \$ \$ \$ \$ \$ 3,000,000:00 \$ \$ \$ \$ \$ \$ 3,000,000:00 \$ \$ \$ \$ \$ \$ 3,000,000:00 \$ \$ \$ \$ \$ \$ 3,000,000:00 \$ \$ \$ \$ \$	- \$ - \$	3 10 282 00 82 097 00 1 215 148 00 3 .000 000 00 2 203 744 00 1 223 971 00 73 1544 00 6 .000 000 00 3 .000 000 00 2 .75 1498 00 947 365 00 947 365 00 1 .186 172 00 1 .186 172 00 1 .186 172 00 3 .000 000 00 3 .000 00 3 .000 000 00 3 .000 00 3 .000 000 00 3 .0000 000 00 3 .0000 000 00 3 .0000 000 00 3 .0000 0000 00 3 .0000 0000 00 3 .00000 00 3 .0000 0000 00 3 .00000 00 3 .00000 00 3 .000000 00 3 .0000000 00 3 .000000000000000000000000000000000000
6 6 6 6 6 6 6 6 6 6 6 6 6 6 6 6 6 6 6	078 079 080 081 082 083 084 085 086 085 086 087 088 089 089 090	Urban Rural Suburban Urban Rural Suburban Urban Rural Suburban Urban Rural Suburban Urban Rural Suburban Urban Urban Urban	126.00 125.50 125.00 126.00 126.00 126.00 125.00 126.00 125.00 124.00 124.50 123.00 124.50 123.00 124.50 123.00 124.00 125.50	93.00 96.00 91.00 99.00 94.00 94.00 92.00 93.00 93.00 95.00 90.00 95.00 95.00 95.00	N	Modernization Modernization New Construction New Construction New Construction New Construction New Construction New Construction New Construction New Construction New Construction Ned enrization New Construction New Construction New Construction New Construction	59/78828-00-002 59/61242-00-012 55/6728-00-012 55/76728-00-005 55/76728-00-005 55/6728-00-005 55/6728-00-005 55/6728-00-001 55/7586-00-001 55/7586-00-001 55/6528-00-004 55/6528-00-006 55/6528-00-000	SANTA PAULA UNIFIED CHICQ UNIFIED WEST COVINA UNIFIED SANTA BARRARA UNIFIED TAHOG-TRUCKEE UNIFIED CHICQ UNIFIED DAUGA UNIFIED DAUGA UNIFIED DAUGA UNIFIED MARTECA UNIFIED MANTECA UNIFIED SAN DEGO UNIFIED SISKIYOU UNIGH MIGH MADERA UNIFIED SANTA ROSA HIGH SANTA TYPEZ VALLEY UNION HIGH	POWAY HIGH SANTA PAULA UNION HIGH PLEASANT VALLEY SENIOR HIGH EDGEWOOD HIGH SANTA BARBARA SENIOR HIGH SANTA BARBARA SENIOR HIGH PLEASANT VALLEY SENIOR HIGH PLEASANT VALLEY SENIOR HIGH DAUBA HIGH DAUBA HIGH FREBALGH HIGH KATELLA HIGH FREBALGH HIGH MATLDA TORRES HIGH MATLDA TORRES HIGH SANTA NORSA HIGH	San Diego Ventura Butte Los Angeles Santa Barbara Placer Conta Costa Butte Tutare Merced Orange Fresno San Diego Siskiyou Madera Santa Barbara Imperial Orange	02/27/2020 94/06/2020 96/02/2020 96/02/2020 94/03/2020 94/03/2020 96/06/2020 96/06/2020 96/06/2020 96/06/2020 96/06/2020 96/05/2020 96/05/2020 96/05/2020 96/05/2020	3 310,222.00 5 832,697.00 \$ 832,697.00 \$ \$ 1,215,148.00 \$ \$ 3,000,000,00 \$ \$ \$ 3,000,000,00 \$ \$ 2,003,744.00 \$	- \$ - \$	3 10 282 00 832 00 1 215 (445 00 3 .000,000 00 2 203 744 00 1 233 77 00 2 33 77 00 3 .000,000 00 1 3 23 57 00 3 .000,000 00 1 3 29 295 00 2 .83 3 22 00 3 .000,000 00 3 .0000,000 00 3 .0000,000 00 3 .0000,000 00 3 .0000,000 00 3 .0000,0000 00 3 .0000,0000 00 3 .0000,0000 00 3 .00000,00000 3 .0000,00000000000000000000000000000000
6 6 6 6 6 6 6 6 6 6 6 6 6 6 6 6 6 6 6	078 079 080 081 082 083 084 085 086 086 087 088 089 099 090 091 092	Urban Rural Suburban Urban Rural Suburban Urban Urban Rural Suburban Rural Suburban Rural Suburban	126.00 125.50 125.00 125.00 126.00 125.00 125.00 125.00 125.00 124.00 125.00 124.00 124.00 124.00 124.50 124.00 124.50 124.50 124.50	93.00 96.00 91.00 94.00 94.00 94.00 93.00 93.00 93.00 95.00 96.00 96.00 96.00 96.00 96.00 97.00	N N	Modernization Modernization New Construction New Construction	997828200002 997828200002 998142400012 55856040006 5597838400005 5597838400005 5597838400005 559783400005 5597128400005 559735100006 557753100006 557753100006 55755100006 55755100006 55755100006 55755100006 55755100006 55755100006 557764300006 557764300006 557764300006 557784400005 55778400005 557784000005 55778400005 55778	SANTA PAULA UNIFIED CHICQ UNIFIED WEST COVINA UNIFIED SANTA BARRARA UNIFIED TAHOG: TRUCKE UNIFIED CHICQ UNIFIED DEUEN UNIFIED DEUEN UNIFIED DEUEN UNIFIED DEUEN UNIFIED ANAVEEW UNICH HICH PREEMUGH-LAS DEL TAS UNIFIED MARTECA UNIFIED SANTA TYPE VALLEY UNION HIGH IMPERAL UNIFIED SANTA TYPEZ VALLEY UNION HIGH IMPERAL UNIFIED TUTSTN UNIFIED SECUCIO UNION HIGH	POWAY HIGH SANTA PAULA UNION HIGH PLEASANT VALLEY SENIOR HIGH EDGEWOOD HIGH SANTA BARBARA SENIOR HIGH TRUICSE HIGH SCHOOL DE ANZA SENIOR HIGH DE ANZA SENIOR HIGH DE ANZA SENIOR HIGH DE ANZA SENIOR HIGH KATELLA HIGH FIREBAUGH HIGH EAST UNION HIGH MISTATATA HIGH MATTLDA TORRES HIGH SANTA NGA HIGH CARLMONT HIGH	San Diego Ventura Bute Los Angeles Santa Bataran Placer Contra Costa Bute Tutere Orange Fresto San Joego San Joego Sankyou Madera Sonoma Santa Barbara Imperial	202770200 04/06/2020 06/02/2020 04/06/2020 04/04/2020 04/04/2020 04/04/2020 04/04/2020 06/02/2020 04/04/2020 04/04/2020 04/04/2020 04/04/2020	S 310,222.00 5 832,607.00 8 3,000,000.00 8 9 1,215,145.00 8 3,000,000.00 8 9 3,000,000.00 8 2,002,744.00 8 9 1,242,547.00 8 1,242,547.00 8 9 1,223,971.00 8 3,000,000.00 8 1,300,000.00 9 1,313,245.00 8 1,500,000.00 8 1,438,456.00 8 1,438,456.00 8 1,438,456.00 8 1,438,457.00 8 1,448,457.00 8 1,448,457.00 8 1,438,457.00 8 1,448,457.00 8 3,200,000,00 8 3,200,000,00 8 3,200,000,00 8 3,200,000,00 8 3,200,000,00 8 3,200,000,00 8 3,200,000,00 8 1,500,000,00 8 1,500,000,00 8 1,500,000,00 8 1,500,000,00 8 1,500,000,00 8 1,500,000,00 8 1,500,000,00 8 1,500,000,00 8 1,500,000,00	- \$ - \$	3 10 282 00 82 2697 00 1 215 148 00 3 .000 000 00 2 203 744 00 1 223 971 00 0 6 .000 000 1 3 .000 000 00 1 .39 295 00 2 .75 35 582 00 9 47 .855 00 487 744 00 1 188 172 00 1 2.85 70 0 0.000 00 1 .39 295 00 3 .000 000 00 1 .39 295 00 3 .000 000 00 1 .39 295 00 3 .000 000 00 1 .30 3 .000 000 00 3 .0000 00 3 .00000 00 3 .00000 00 3 .00000 00 3 .000000 00 3 .000000000
6 6 6 6 6 6 6 6 6 6 6 6 6 6 6 6 6 6 6	078 079 080 081 082 083 084 085 086 086 087 088 089 089 069 069 069 069 069 069 069 069 069 06	Urban Rural Suburban Urban Rural Suburban Urban Rural Suburban Urban Rural Suburban Urban Rural Suburban Urban Rural Suburban Urban Rural Suburban Urban	126.00 125.50 125.00 126.00 125.00 125.00 126.00 125.00 124.00 124.00 124.00 124.00 124.00 124.00 122.50 124.00 122.50 124.00 122.50 124.00	93.00 96.00 91.00 94.00 92.00 92.00 93.00 99.00 99.00 99.00 98.00 96.00 103.00 96.00 96.00 96.00 96.00 97.00 98.00 98.00 98.00 98.00	N	Modernization Modernization New Construction New Construction	9977828-20-002 9961424-00-12 5555094-00-06 5557978-00-005 5558944-00-06 5577878-00-005 5558944-00-06 5577818-00-005 5577898-00-001 5977808-00-004 5977808-00-004 597898-00-004 5978853-00-028 557784-00-005 557594-0005 557594-0005 557594-0005 557594-0005 557594-0005 557594-0005 557594-0005 557594-0005 557594-0005 557594-0005 557594-0005 557594-0005 557594-	SANTA PAULA UNIFIED CHICQ UNIFIED WEST COVINA UNIFIED SANTA BARRARA UNIFIED TAHOG-TRUCKEE UNIFIED WEST COVINA CONTRA COSTA UNIFIED CHICQ UNIFIED CHICQ UNIFIED ANAVERIM UNICA HIGH PREBAUCHLAS DELTAS UNIFIED MARTECA UNIFIED SAN TIEGO UNIFIED SANTA ROSA HIGH MADERA UNIFIED SANTA ROSA HIGH USTA UNIFIED WILLAMS UNIFIED SECURIA UNIFIED SECURIA UNIFIED SECURIA UNIFIED SECURIA UNIFIED SECURIA UNIFIED SECURIA UNIFIED SECURIA UNIFIED	POWAY HIGH SANTA PAULA UNION HIGH PLEASANT VALLEY SENIOR HIGH BARTA BARGARA SENIOR HIGH SANTA BARGARA SENIOR HIGH DE AWAS SENIOR HIGH MATCLE LAN HIGH PREBALIGH HIGH MS SIGN BAY SENIOR HIGH MS HIGH CARLMONT HIGH DE AGAM MC MILLEY SENIOR HIGH CARLMONT HIGH DE AGAM SIGN HIGH CARLMONT HIGH	San Diego Ventura Butte Los Angeles Santa Barbara Placer Contra Costa Butte Tutare Marcod Oranoe Fresno San Diego Santo Diego Santo Santo Diego Santo	202770200 04/06/2020 04/06/2020 04/06/2020 04/06/2020 04/06/2020 04/06/2020 04/06/2020 04/06/2020 04/06/2020 04/06/2020 04/06/2020 04/06/2020 04/06/2020	S 31(282:00 5 8 32(697:00 8 8 12(148:00 8 8 3.000,000.00 8 8 2.203,744:00 8 9 1.240,582:00 8 9 1.240,582:00 8 9 3.000,000.00 9 9 3.200,000.00 9 9 3.000,000.00 9 9 3.000,000.00 9 9 1.500,000.00 9 9 1.500,000.00 9 9 1.600,000.00 9 9 1.600,000.00 9 9 1.600,000.00 9 9 1.600,000.00 9 9 3.000,000.00 9 9 3.000,000.00 9 9 3.000,000.00 9 9 3.000,000.00 9 9 3.000,000.00 9 9 1.500,000.00 9 9 1.500,000.00	- \$ - \$	3 10 282 00 82 2697 00 1 215 (48 00 3 200 (48 00 1 220 (48 00 1 220 (48 00 1 220 (48 00 1 223 971 00 1 233 971 00 1 233 971 00 3 .000 (000 00 1 .138 2955 00 2 .457 395 00 1 .458 7700 3 .000 (000 00 1 .243 977 00 3 .000 (000 00 1 .500 000 00 1
6 6 6 6 6 6 6 6 6 6 6 6 6 6 6 6 6 6 6 6 6 6 6 6 6 6 6 6 6 6 6 6 6 6 6 6 6 6 6 6	078 079 080 081 082 083 084 086 086 086 086 089 089 090 091 092 093 094 095 095 095	Urban Rural Suburban Urban Rural Suburban Urban Rural Suburban Rural Suburban Urban Rural Suburban Urban Rural Suburban Rural Suburban Rural Suburban Rural Suburban Rural Suburban	126.00 125.50 125.00 126.00 125.00 125.00 125.00 126.00 126.00 124.00 125.00 124.00 125.00 124.00 122.50 124.00 122.50 124.00 122.50 124.00	93.00 96.00 91.00 94.00 94.00 94.00 93.00 93.00 93.00 95.00 96.00 96.00 96.00 96.00 96.00 97.00	N	Modernization Modernization New Construction New Construction Ned Amization	997828200002 997828200002 998142400012 55856040006 5597838400005 5597838400005 5597838400005 559783400005 5597128400005 559735100006 557753100006 557753100006 55755100006 55755100006 55755100006 55755100006 55755100006 55755100006 557764300006 557764300006 557764300006 557784400005 55778400005 557784000005 557784000005 557784000005 557784000005 557784000005 557784000005 557784000005 557784000005 557784000005 5577840000	SANTA PAULA UNIFIED CHICQ UNIFIED WEST COVINA UNIFIED SANTA BARRARA UNIFIED TAHOG: TRUCKE UNIFIED CHICQ UNIFIED DEUEN UNIFIED DEUEN UNIFIED DEUEN UNIFIED DEUEN UNIFIED ANAVEEW UNICH HICH PREEMUGH-LAS DEL TAS UNIFIED MARTECA UNIFIED SANTA TYPE VALLEY UNION HIGH IMPERAL UNIFIED SANTA TYPEZ VALLEY UNION HIGH IMPERAL UNIFIED TUTSTN UNIFIED SECUCIO UNION HIGH	POWAY HIGH SANTA PAULA UNION HIGH PLEASANT VALLEY SENIOR HIGH EDGEWOOD HIGH SANTA BARBARA SENIOR HIGH TRUCKEE HIGH SCHOOL PLEASANT VALEY SENIOR HIGH DAUBA HIGH SCHOOL DAUBA HIGH DAUBA HIGH KATELLA HIGH FREEALGH HIGH MCD STA HI	San Diego Ventura Butte Los Angeles Santa Barbara Phicor Contra Merced Orange Fresno San Josep Sandyan Madea San Josep Santa Barbara Imperial Orange Cotase San Madoa	02/27/2020 04/06/2020 04/06/2020 04/06/2020 04/06/2020 04/06/2020 04/06/2020 04/06/2020 04/07/2020 04/07/2020 04/07/2020 04/07/2020 04/07/2020 04/07/2020 04/07/2020 04/07/2020	S 310,282.00 8 832,697.00 8 1,215,148.00 8 9 1,215,148.00 8 3,000,000,00 8 9 3,000,000,00 8 2,002,744.00 8 9 1,242,547.10.0 8 1,242,547.10.0 9 1,223,971.00 8 3,000,000,00 8 9 3,000,000,00 9 8 3,000,000,00 8 1,158,245,00 8 1,500,000,00 9 1,158,245,00 8 1,464,967,00 8 1,445,457,00 8 1,448,457,00 8 1,448,497,00 8 1,448,457,00 8 3,300,000,00 9 3,300,000,00 8 3,300,000,00 8 3,300,000,00 9 3,300,000,00 9 3,300,000,00 9 3,300,000,00 9 1,500,000,00 8 1,500,000,00 8 1,500,000,00 8 1,500,000,00 8 1,500,000,00 8 1,500,000,00 8 1,500,000,00 8 1,500,000,00 8 1,500,000,00 8	- \$ - \$	3 10 282 00 82 2697 00 1 215 148 00 3 .000 000 00 2 203 744 00 1 223 971 00 0 6 .000 000 1 3 .000 000 00 1 .39 295 00 2 .75 35 582 00 9 47 .855 00 487 744 00 1 188 172 00 1 2.85 70 0 0.000 00 1 .39 295 00 3 .000 000 00 1 .39 295 00 3 .000 000 00 1 .39 295 00 3 .000 000 00 1 .30 3 .000 000 00 3 .0000 00 3 .00000 00 3 .00000 00 3 .00000 00 3 .000000 00 3 .000000000
6 6 6 6 6 6 6 6 6 6 6 6 6 6 6 6 6 6 6	078 079 080 081 082 083 084 085 086 086 086 088 089 089 089 090 090 091 092 093 094 095 096	Urban Rural Suburban Urban Rural Suburban Urban Rural Suburban Urban Rural Suburban Rural Suburban Urban Rural Suburban Urban Rural Suburban Urban Rural Suburban Urban Rural Suburban Urban Rural Suburban Urban	126.00 125.50 125.00 126.00 125.00 125.00 125.00 124.00 124.50 124.50 124.50 124.50 124.50 124.50 124.50 124.50 124.50 124.50 124.50 122.50 124.50	93.00 96.00 91.00 94.00 94.00 92.00 92.00 98.00 98.00 98.00 99.00 96.00 101.00 96.00 101.00 96.0	N	Modernization Modernization New Construction New Construction	9977828-00-002 9991424-00-012 5556504-00-005 55565144-00-005 55567878-00-005 55567878-00-005 5577878-00-005 5577538-00-005 5577538-00-001 5577538-00-001 5577538-00-001 5577538-00-005 5577538-00-005 5577538-00-005 5577538-00-005 5577828-00-005 557788-00-005 557788-00-005 557898-00-005 557898-00-005 55898-0005 558988-0005 55898-0005	SANTA PALLA UNIFIED CHICO UNIFIED WEST COVINA UNIFIED SANTA BARRRA UNIFIED TAHOG: TRUCKEE UNIFIED WEST COVINA UNIFIED DIVER UNIFIED DIVER UNIFIED DIVER UNIFIED DEHL UNIFIED ANAVERM UNION HIGH FRREBUCHLAS DEL TAS UNIFIED MANTECA UNIFIED SANT ROC UNIFIED SANTA TROCH UNIFIED SANTA TROCH UNIFIED WILLAMS UNIFIED WILLAMS UNIFIED WILLAMS UNIFIED WILLAMS UNIFIED WILLAMS UNIFIED SECON UNIFIED SANTA TROCK UNIFIED SANTA MORE SANTA WIGHT	POWAY HIGH SANTA PAULU UNION HIGH PLEASANT VALLEY SENIOR HIGH EDGEWOOD HIGH SANTA BARBARA SENIOR HIGH TRUICKE HIGH SCHOOL DE ARAZA SENIOR HIGH PLEASANT VALLEY SENIOR HIGH DE VALLEY SENIOR HIGH EAST UNION HIGH KATELLA HIGH FIREBAUGH HIGH EAST UNION HIGH MSTATLDA TORRES HIGH SANTA ROSA HIGH SANTA TACEY VALLEY VENION HIGH METRIAL HIGH BEACT UNION HIGH MATLDA TORRES HIGH SANTA TACEY VALLEY SENIOR HIGH PLEASANT VALLEY SENIO	San Diego Ventura Butte Los Angeles Santa Barbara Placer Contra Costa Butte Diater Contra Costa Butte Diater Contra Costa Mercad Crange Fresno San Joego Santoguin San Joego Santoguin Sanona Santoguin Sanona Santa Barbara Diater Costas San Metro Santa Barbara Butte Placer Santa Barbara Los Angeles	202770220 04/06/2020 06/02/2020 06/02/2020 04/04/2020 0	S 310,282.00 8 8 822,697.00 8 8 1,216,146.00 8 8 3,000,000.00 8 9 3,000,000.00 8 9 2,020,744.00 8 9 1,246,562.00 8 9 2,213,971.00 8 9 2,300,000,00 8 9 3,000,000,00 8 9 3,000,000,00 8 9 1,139,2450.01 8 9 1,139,2450.01 8 9 1,146,970.00 8 9 1,148,970.00 8 9 1,148,970.00 8 9 1,148,970.00 8 9 3,000,000,00 9 10,000,000,00 5 1,500,000,00 9 1,148,972.00 8 9 1,149,100 8 9 1,242,987.00 8 9 1,242,987.00 8 9	- \$ - \$	3 10 282 00 82 097 00 1 215 (48 00 3 .000 000 00 2 203 744 00 1 223 971 00 1 223 971 00 1 223 971 00 1 223 971 00 1 233 971 00 1 243 972 00 1 243 98 250 01 2 253 528 00 9 47 385 00 9 47 385 00 1 186 172 00 1 243 972 00 3 .000 000 00 1 186 172 00 1 243 975 00 3 .000 000 00 1 500 000 00 1 500 000 00 2 741 861 00 1 446 475 00 1
6 6 6 6 6 6 6 6 6 6 6 6 6 6 6 6 6 6 6	078 079 080 081 082 083 084 086 086 086 086 089 090 091 092 093 094 095 094 095 095 095 095	Urban Rural Suburban Urban Rural Suburban Urban Rural Suburban Urban Rural Suburban Urban Rural Suburban Rural Suburban Rural Suburban Rural Suburban Rural Rural	126.00 125.50 125.00 126.00 126.00 126.00 126.00 126.00 126.00 126.00 126.00 126.00 124.00 122.50 124.00 122.50 124.00 122.50 124.00 122.50 124.00 122.50 124.00 122.50 124.00 122.50 124.00 122.50 124.50 124.50 124.50 124.50 124.50 124.50 124.50 124.50 124.50 124.50 124.50 124.50 124.50 124.50 124.50 124.50 125.50 125.50 125.50 126.50 12	93.00 96.00 91.00 94.00 94.00 94.00 95.00 98.00 98.00 98.00 98.00 96.00 96.00 96.00 96.00 96.00 96.00 96.00 96.00 96.00 96.00 96.00	N N	Modernization Modernization New Construction New Construction New Construction New Construction New Construction New Construction Nedernization New Construction New Construction	997828-20-002 997828-20-002 9981424-00-12 5585034-00-06 5597878-00-005 5597878-00-005 5597878-00-005 5597878-00-005 5597788-00-005 5597788-00-005 5597834-00-005 5597834-00-005 5597834-00-005 5597834-00-005 55978-00-005 55978	SANTA PAULA UNIFIED CHICQ UNIFIED WEST COVINA UNIFIED SANTA BARRARA UNIFIED TAHOG-TRUCKEE UNIFIED CHICQ UNIFIED DAUGA UNIFIED DAUGA UNIFIED DAUGA UNIFIED DAUGA UNIFIED SANTA COSA HIGH MADERA UNIFIED SANTA ROSA HIGH SANTA ROSA HIGH MADERA UNIFIED SANTA ROSA HIGH MADERA UNIFIED TUTTI UNIFIED TUTI UNIFIED TAHOG-TRUCKEE UNIFIED SANTA ROSA HIGH SANTA TARAS VALLEY UNION HIGH UNIFIED TAHOG-TRUCKEE UNIFIED SANTA ROSA HIGH SANTA TARAS UNIFIED TAHOG-TRUCKE UNIFIED SANTA ROSA HIGH SANTA ROSA HIGH DISCOMPLED SANTA ROSA HIGH DISCOMPLED SANTA ROSA UNIFIED SANTA ROSA JOINT VINION HIGH LOS ANGELES UNIFIED NORTHERN HUMBOLDT UNION HIGH	POWAY HIGH SANTA PAULA UNION HIGH PLEASANT VALLEY SENIOR HIGH EDGEWOOD HIGH SANTA BARBARA SENIOR HIGH TRUCKEE HIGH SCHOOL DELASANT VALLEY SENIOR HIGH DELASANT VALLEY SENIOR HIGH DELA HIGH KATELLA HIGH FIREBAUGH HIGH EAST UNION HIGH MISSION BAY SENIOR HIGH MISSION HIGH SANTA NOSA HIGH WILLIAMS HIGH CARLMONT HIGH SENIOR HIGH TIGH SENIOR CARLMONT HIGH SENIOR TUCKEE HIGH SENIOR HIGH TIGH SENIOR TUCKEE HIGH SENIOR	San Diego Ventura Butte Los Angeles Ibace Placet Placet Placet Placet Merced Orrange Freeno San Joequín San Joequí	02/27/0200 04/06/2020 04/06/2020 04/06/2020 04/06/2020 04/07/2020 04/07/2020 06/07/2020 06/07/2020 06/07/2020 06/07/2020 06/07/2020 06/07/2020 04/07/2020 06/07/2020	S 310,282.00 5 822,697.00 8 822,697.00 8 9 822,697.00 8 3,000,000,00 9 9 3,000,000,00 9 3,000,000,00 9 9 1,246,852,00 9 3,000,000,00 9 9 1,324,852,00 9 3,000,000,00 9 3,000,000,00 9 1,139,255,00 8 1,139,255,00 8 1,159,255,00 9 1,159,255,00 9 1,159,255,00 9 1,159,245,00 9 1,159,245,00 9 1,159,245,00 9 1,159,245,00 9 1,159,245,00 9 1,159,245,00 9 1,159,245,00 9 1,159,245,00 9 1,159,245,00 9 3,000,00,00,0 9 3,000,00,00,0 9 3,000,00,00,00 9 3,000,00,00,00 9 3,000,00,00,00 9 3,000,00,00,00 9 3,000,00,00,00 9 3,000,00,00,00 9 1,000,00,00,00 9 1,000,00,00,00 9 1,000,00,00,00 9 1,000,00	- \$ - \$	3 10 282 00 82 097 00 1 215 (48 00 3 000 000 00 1 245 (48 00 1 245
6 6 6 6 6 6 6 6 6 6 6 6 6 6 6 6 6 6 6 6 6 6 6 6 6 6 6 6 6 6 6 6 6 6 6 6 6 6 6 6	078 079 080 081 082 083 084 086 089 089 090 091 092 093 094 096 095 096 096 096 096 096 096 096 096 096 096	Urban Rural Suburban Urban Rural Suburban Urban Rural Suburban Urban Rural Suburban Urban Rural Suburban Urban Rural Suburban Urban Rural Suburban Urban Rural Suburban Urban Rural Suburban Urban Rural Suburban Urban Urban Rural Suburban Urban Urban Rural Suburban Urban Urban Rural Suburban Urban Urban	$\begin{array}{c} 126.00\\ 125.50\\ 125.50\\ 125.00\\ 125.00\\ 125.00\\ 125.00\\ 125.00\\ 125.00\\ 125.00\\ 125.00\\ 125.00\\ 124.00\\ 125.00\\ 124.50\\$	93.00 96.00 96.00 94.00 94.00 94.00 93.00 93.00 93.00 93.00 90.00 95.00 96.00 96.00 95.00 95.00 95.00 95.00 95.00 95.00 95.00 95.00 96.00 95.00 96.00 95.00 96.00 95.00 96.00 96.00 96.00 97.00 95.00 96.00 96.00 97.00	N N N	Modernization Modernization New Construction New Construction	9977828-00-002 9961424-00-12 5565034-00-06 5577783-00-005 5577783-00-005 5577783-00-005 5577783-00-005 5577783-00-005 5577531-00-005 5577531-00-005 5577531-00-005 5577534-00-005 5577534-00-005 5577534-00-005 5577534-00-005 5577534-00-005 5577534-00-005 5577534-00-005 5577534-00-005 5577534-00-005 5577534-00-005 5577534-00-005 5577534-00-005 5577534-00-005 5577534-00-005 5577534-00-005 5577534-00-005 557754-00-005 557754-00-005 557754-00-005 557754-00-005 557754-00-005 5577734-00-005 557773-00-005 557773-00-005 557773-00-005 557773-00-005 557773-00-005 557773-00-005 557773-00-005 557773-00-005 557773-00-005 557773-00-005 557773-00-005 557773-00-005 557773-00-005 557773-00-005 557773-00-005 557773-00-005 557773-00-005 5577775-00-005 557773-00-005 557	SANTA PALLA UNIFIED CHICQ UNIFIED WEST COVINA UNIFIED SANTA BARRAA UNIFIED TAHOG-TRUCKEE UNIFIED CHICQ UNIFIED DAUGA UNIFIED DAUGA UNIFIED DAUGA UNIFIED DAUGA UNIFIED DAUGA UNIFIED MARTECA UNIFIED MARTECA UNIFIED SANTA ROSA HIGH SANTA TOSA HIGH MARTECA UNIFIED UNIFIED TUTISTU UNIFIED TUTISTU UNIFIED TUTISTU UNIFIED WILLIAMS UNIFIED CHICQ UNIFIED SEQUIDA UNIFIED SECONDA UNIFIED MARTERA UNIFIED DAUGA UNIFIED SECONDA UNIFIED SANTA TOSA HIGH SECONDA UNIFIED MARTERA UNIFIED CHICQ UNIFIED SANTA TOSA HIGH SECONDA UNIFIED MARTERAL UNIFIED CHICQ UNIFIED SANTA MARKA CONT UNION HIGH LOS ANGELES UNIFIED MORTERAL UNIFIED MARTERAL UNIFIED MORTERAL UNIFIED MARTERAL UNIFIED MORTERAL UNIFIED MORTERAL UNIFIED MORTERAL UNIFIED MORTERAL UNIFIED MORTERAL UNIFIED MO	POWAY HIGH SANTA PAULA UNION HIGH PLEASANT VALLEY SENIOR HIGH EDGEWOOD HIGH SANTA BARBARA SENIOR HIGH TRUCKEE HIGH SECHOOL DE AUSAN MICH HIGH DE AUSAN MICH HIGH DE AUSAN MICH HIGH DE AUSAN HIGH KATELLA HIGH FIREBAUGH HIGH EAST UNION HIGH MISTASTA HIGH MISTASTA HIGH MISTASTA HIGH MISTASTA HIGH MISTASTA HIGH MISTASTA HIGH MISTASTA HIGH MISTASTA HIGH MISTASTA HIGH DECIMAN HIGH PLEASANT VALLEY SENIOR HIGH TRUCKE HIGH BECKMAN HIGH CARLMONT HIGH DECIMAN HIGH CARLMONT HIGH MISTASTA HIGH MISTASTA HIGH MISTASTA HIGH MISTASTASTASTASTASTASTASTASTASTASTASTASTAS	San Diego Ventura Butte Los Angeles Santa Barbara Octor Placer Contra Merced Orange Fresno San Josep San Josep San Josep Santa Barbara Santa Barbara Merced Orange Cotus San Diego Santa Barbara Meteo Barbara Orange Cotus Santa Barbara Santa Barbara Meteo Barbara Orange Cotus San Meteo Barbara Diaget Santa Andreilis Los Andrelis Los Andrelis	02/27/0200 04/06/2020 04/06/2020 04/06/2020 04/06/2020 04/06/2020 04/07/2020	S 310,222.00 5 822,697.00 \$ 822,697.00 \$ \$ 1215,148.00 \$ 3,000,000,00 \$ \$ 3,000,000,00 \$ 3,000,000,00 \$ \$ \$ 1,246,562,00 \$ \$ \$ \$ \$ 1,246,562,00 \$ \$ \$ \$ \$ 1,246,562,00 \$	- \$ - \$	310.282.00 830.2867.00 822.097.00 1.215.145.00 3.000.000.00 2.203.744.00 2.203.744.00 1.23.971.00 0.400.000.00 1.23.971.00 0.000.000.00 3.000.000.00 1.39.975.00 2.43.582.00 947.385.00 947.385.00 3.000.000.00 3.000.000.00 3.000.000.00 3.000.000.00 3.000.000.00 3.000.000.00 3.000.000.00 3.000.000.00 3.000.000.00 3.000.000.00 3.000.000.00 3.000.000.00 3.000.000.00 1.500.000.00 1.500.000.00 1.500.000.00 1.500.000.00 1.500.000.00 1.500.000.00 1.500.000.00 1.500.000.00 1.500.000.00 1.500.000.00 1.500.000.00 1.500.000.00 1.500.000.00
6 6	078 079 080 081 082 084 086 086 086 086 088 088 088 089 094 092 093 094 095 095 095 095 095 095	Urban Rural Suburban Urban Rural Suburban Urban Rural Suburban Urban Rural Suburban Urban Rural Suburban Urban Rural Suburban Urban Rural Suburban Urban Rural Suburban Urban Rural Suburban Urban Rural Suburban Urban Rural Rural Rural Rural	126.00 125.00 125.00 125.00 125.00 125.00 125.00 125.00 125.00 124.00 125.00 124.00 124.00 124.00 122.50 124.00 122.50 124.00 122.50 124.00 122.50 124.00 122.50 124.00 122.50 123.50 123.50 123.50 123.50 124.00	9 3.00 96.00 96.00 94.00 94.00 92.00 92.00 98.00 98.00 98.00 98.00 98.00 98.00 96.00 9	N N N	Modernization Modernization New Construction New Construction	997828200002 991782800002 55569040006 55569040006 55569040006 55569040006 557778300006 557778300006 557778300006 557739300000 557759600001 59778900000 59778900000 59778900000 59778900000 59778900000 59778900000 59778900000 59778900000 59778900000 59778900000 59778900000 59778900000 59778900000 59778900000 59778900000 59778900000 59778900000 59778900000 597789000000 597789000000 597789000000 597789000000 597789000000 597789000000 597789000000 597789000000 597789000000 5977890000000 5977890000000 5977890000000 5977890000000 558900000000000000000000000000000000000	SANTA PALLA UNIFIED CHICO UNIFIED WEST COVINA UNIFIED SANTA BARRAR UNIFIED TAHOG: TRUCKEE UNIFIED WEST COVINA CONTRA COSTA UNIFIED O'DI UNIFIED O'DI UNIFIED O'DI UNIFIED ANAVEM UNICH HIGH PREBAUCHAS DELTAS UNIFIED MANTECA UNIFIED SANTECA UNIFIED SANTECA UNIFIED SANTA RECO UNIFIED SANTA RECO UNIFIED SANTA RECO UNIFIED SANTA RECO UNIFIED SANTA RECO UNIFIED SECURA UNIFIED UNITIA UNIFIED TUSTIN UNIFIED SECURA UNIFIED SECURA UNIFIED SECURA UNIFIED TAHOG: TRUCKEE UNIFIED SANTA MARA JOINT VINICH HIGH LOOD RECEDES UNIFIED SECURA UNICH HIGH HIGH LOOD RECEDES UNIFIED SECURA UNIC VINICH HIGH LOOD JOINT UNIFIED	POWAY HIGH SANTA PAULA UNION HIGH PLEASANT VALLEY SENIOR HIGH BASANTA BARBARA SENIOR HIGH SANTA BARBARA SENIOR HIGH DE CAMAS SENIOR HIGH DE CAMAS SENIOR HIGH DE CAMAS SENIOR HIGH DE LAMAS SENIOR HIGH DE LAMAS SENIOR HIGH MATULE TORRES HIGH KATELLA HIGH FREEALIGH HIGH MESION BAY SENIOR HIGH MESION BAY SENIOR HIGH MESION BAY SENIOR HIGH MATULE TORRES HIGH SANTA TROSA HIGH DE LAMAS HIGH CARLMONT HIGH DELSANT VALLEY SENIOR HIGH TRUCKEE HIGH SCHOOL RUGHET IIGH SCHOOL RUGHET IIGH SCHOOL RUGH TRUCKEE HIGH SCHOOL RUGH SERRA PACIFIC HIGH SERRA PACIFIC HIGH SERRA PACIFIC HIGH SERRA PACIFIC HIGH	San Diego Ventura Butte Los Angeles Los Angeles Los Angeles Santa Barbana Contra Costa Butte Contra Costa Butte Merced Orange Fiscano calan San Dango Santa Barbana Imperial Costas Santa Barbana Los Angeles Humbodo Kangeles Humbodo Kangeles Humbodo Kangeles Humbodo Kangeles Humbodo Kangeles Humbodo Kangeles Humbodo Kangeles Humbodo Kangeles Humbodo Kangeles Humbodo Kangeles Humbodo Kangeles Humbodo Kangeles Humbodo Kangeles Humbodo Kangeles Humbodo Kangeles Humbodo Humbodo Kangeles Humbodo Kangeles Humbodo Humbodo Kangeles Humbodo Kangeles Humbodo Kangeles Humbodo Kangeles Humbodo Kangeles Humbodo Kangeles Humbodo Kangeles Humbodo Kangeles Humbodo Kangeles Humbodo Kangeles Humbodo Humbo	02/27/2020 04/08/2020 04/08/2020 04/08/2020 04/14/2020 04/14/2020 04/14/2020 04/14/2020 04/04/2020 04/04/2020 04/05/2020 04/05/2020 04/05/2020 04/05/2020 04/05/2020 04/05/2020 04/05/2020 04/05/2020 04/05/2020	S 310,282.00 S 8 32,807.00 S 9 1215,146.00 S 9 2,300,000.00 S 9 2,300,746.00 S 9 2,307,145.00 S 9 2,307,145.00 S 9 3,300,000,00 S 9 3,300,000,00 S 9 1,158,265.00 S 9 1,468,070.00 S 9 1,468,070.00 S 9 1,468,070.00 S 9 1,469,070.00 S 9 1,449,870.00 S 9 1,480,070.00 S 1,158,240,070.00 S 3,300,000.00 1 3,300,000.00 S 1,500,000.00 1 1,500,000.00 S 1,500,000.00 1 1,500,000.00 S 1,500,000.00 1 1,500,000.00 S 1,500,000.00 1 1,500,000.00 S <td< td=""><td>- \$ - \$</td><td>3 10 282 00 82 097 00 1 215 (4400 3 000,000 00 1 2203 744 00 1 233 971 00 1 233 971 00 1 233 971 00 1 233 971 00 1 33 975 00 2 33 975 00 1 38 955 00 2 485 744 00 1 485 747 00 1 3000 000 00 1 500 000 00 1 484 675 00 1 500 000 00 1 484 675 00 1 1 484 675 00 1 1 284 582 00 1 284 582 00 1 284 787 70 1 284 582 00 1 285 787 70 1 28</td></td<>	- \$ - \$	3 10 282 00 82 097 00 1 215 (4400 3 000,000 00 1 2203 744 00 1 233 971 00 1 233 971 00 1 233 971 00 1 233 971 00 1 33 975 00 2 33 975 00 1 38 955 00 2 485 744 00 1 485 747 00 1 3000 000 00 1 500 000 00 1 484 675 00 1 500 000 00 1 484 675 00 1 1 484 675 00 1 1 284 582 00 1 284 582 00 1 284 787 70 1 284 582 00 1 285 787 70 1 28
6 6 6 6	078 079 080 081 082 083 084 086 089 089 089 090 091 092 093 094 095 096 096 096 096 096 096 096 096 096 096	Utban Rural Suburban Uthan Rural Suburban Uthan Rural Suburban Utban Rural Suburban Utban Rural Suburban Utban Rural Suburban Utban Rural Suburban Utban Rural Suburban Utban Rural Suburban Utban Rural Suburban Utban	126.00 125.50 125.50 125.00 125.00 125.00 125.00 125.00 124.00 125.00 124.00 125.00 124.00 125.00 124.40 122.50 124.40 122.50 124.00 122.50 124.00 122.50 124.00 122.50 124.00 122.50 124.00 122.50	93.00 96.00 96.00 94.00 94.00 94.00 95.00 95.00 96.00 96.00 96.00 96.00 96.00 96.00 96.00 96.00 97.00 96.00 96.00 96.00 96.00 97.00 96.00 96.00 96.00 97.00 96.00 96.00 97.00 96.00 97.00 96.00 97.00 96.00 97.00 98.00 98.00 98.00 98.00 98.00 98.00 98.00 98.00 98.00 98.00 99.00 90	N N N	Modernization Modernization New Construction New Construction	9977828-00-002 9981424-00-12 5558504-00-005 55587778-00-005 5569144-00-005 5569144-00-005 55691424-00-005 557738-00-005 557738-00-005 557738-00-005 557738-00-005 557738-00-005 557738-00-005 557738-00-005 557738-00-005 557728-00-005 557828-00-005	SANTA PALLA UNIFIED CHICO UNIFIED WEST COVINA UNIFIED SANTA GARRARA UNIFIED TAHOE TRUCKSE UNIFIED DIAL OLIVIENT CHICO UNIFIED DIAL UNIFIED DIAL UNIFIED DIAL UNIFIED DALL UNIFIED MARTECA UNIFIED MARTECA UNIFIED MARTECA UNIFIED SANTA ROSA HIGH SANTA TAGSA HIGH SANTA TAGSA HIGH SANTA TAGSA HIGH SANTA TAGSA HIGH SANTA TAGSA HIGH CHICO UNIFIED SANTA ROSA HIGH SANTA TAGSA HIGH SANTA MARLA JOINT UNION HIGH DIAL SANTA MARLA JOINT UNION HIGH CHICO UNIFIED NORTHERIN FUNDEDCONT UNION HIGH HARPEGE JOINT UNION HIGH PHERCE JOINT UNION HIGH PHERCE JOINT UNION HIGH PHERCE JOINT UNION HIGH	POWAY HIGH SANTA PAULA UNION HIGH PLEASANT VALLEY SENIOR HIGH EDGEWOOD HIGH SANTA BARBARA SENIOR HIGH TRUDGEE HIGH SCHOOL DE ANZA SENIOR HIGH TRUDGEE HIGH SCHOOL DE ANZA SENIOR HIGH DE ANZA SENIOR HIGH DE ANZA SENIOR HIGH DE ANZA HIGH KATELLA HIGH HIGH SCHOOL HIGH MISTATATA HIGH MISTATATA HIGH MISTATATA HIGH MISTATATA HIGH MISTATATA HIGH MISTATATA HIGH MISTATATA HIGH DE COMMIT HIGH DE COMMIT HIGH DE COMMIT HIGH PLEASANT VALLEY SENIOR HIGH TRUDGEE HIGHS CHOOL RIGHETTII CRIVES THOM THIGH DE SCHOOL HIGH DE SCHOOL HIGH DE SCHOOL HIGH DE SCHOOL HIGH DE SCHOOL HIGH DE SCHOOL HIGH CONSCIENTER SERIA ANGS CENTER FOR ENRICHED STUDIES ARCATA HIGH SERIA SCHOOL HIGH DE SCHOOL HIGH DE SCHOOL HIGH DE SCHOOL HIGH CONSCIENTER ON ENRICHED STUDIES ARCATA HIGH SERIA SCHOOL HIGH DE SCHOOL HIGH DE SCHOOL HIGH DE SCHOOL SCHOOL HIGH DE SCHOOL SCHOOL STUDIES ARCATA HIGH MIRTINA HIGH	San Diego Ventura Butte Los Angeles Santa Barbara Octor Placer Conta Marco Orange Freeno San Joaquín San Jangen San Jangen Jangen Jangen Jangen Jangen Jangen Jangen Jangen Jangen Jangen Jangen Jangen Jangen Jangen Jangen Jangen Jangen Jan Jangen Jan Jangen Jan Jan Jan Jan Jan Jan Jan Jan Jan Jan Jan Jan Jan Jan Jan Jan Jan Jan J	02/27/02/02 04/06/2020 04/06/2020 04/06/2020 04/06/2020 04/07/2020 04/07/2020 06/07/2020 06/07/2020 06/07/2020 06/07/2020 06/07/2020 06/07/2020 06/07/2020 04/07/2020	S 310,222.00 3 8 32,807.00 8 8 12,114.80.00 8 9 3,000,000,00 8 9 3,200,200,000 8 9 2,200,744.00 8 9 1,240,852.00 8 3 1,240,852.00 8 3 3,000,000.00 8 3 3,000,000.00 8 5 3,000,000.00 9 5 3,403,940.00 5 5 4,485,440.00 5 5 3,448,974.00 5 5 3,448,974.00 5 5 3,448,970.00 5 5 3,448,970.00 5 5 3,400,000.00 5 5 3,400,000.00 5 5 3,000,000.00 5 5 3,000,000.00 5 5 3,000,000.00 5 5 1,456,475,000 5 5 1,456,	- \$ - \$	3 10 282 00 82 2697 20 3 2697 20 3 200 0000 00 2 203 744 00 1 223 971 00 0 2 000 000 00 1 249 920 00 1 253 971 00 0 6 000 00 1 39 295 00 2 78 35 283 00 9 47 355 00 487 744 00 1 128 172 00 1 48 172 00 1 48 172 00 1 500 000 00 1 500 0000
6 6	078 079 080 081 082 084 086 086 086 086 088 088 088 089 094 092 093 094 095 095 095 095 095 095	Urban Rural Suburban Urban Rural Suburban Urban Rural Suburban Urban Rural Suburban Urban Rural Suburban Urban Rural Suburban Urban Rural Suburban Urban Rural Suburban Urban Rural Suburban Urban Rural Suburban Urban Rural Rural Rural Rural	126.00 125.00 125.00 125.00 125.00 125.00 125.00 125.00 125.00 124.00 125.00 124.00 124.00 124.00 122.50 124.00 122.50 124.00 122.50 124.00 122.50 124.00 122.50 124.00 122.50 123.50 123.50 123.50 123.50 124.00	9 3.00 96.00 96.00 94.00 94.00 92.00 92.00 98.00 98.00 98.00 98.00 98.00 98.00 96.00 9	N N N N	Modernization Modernization New Construction New Construction	997828200002 991782800002 55569040006 55569040006 55569040006 55569040006 557778300006 557778300006 557778300006 557739300000 557759600001 59778900000 59778900000 59778900000 59778900000 59778900000 59778900000 59778900000 59778900000 59778900000 59778900000 59778900000 59778900000 59778900000 59778900000 59778900000 59778900000 59778900000 59778900000 597789000000 597789000000 597789000000 597789000000 597789000000 597789000000 597789000000 597789000000 597789000000 5977890000000 5977890000000 5977890000000 5977890000000 558900000000000000000000000000000000000	SANTA PALLA UNIFIED CHICO UNIFIED WEST COVINA UNIFIED SANTA BARRAR UNIFIED TAHOG: TRUCKEE UNIFIED WEST COVINA CONTRA COSTA UNIFIED O'DI UNIFIED O'DI UNIFIED O'DI UNIFIED ANAVEM UNICH HIGH PREBAUCHAS DELTAS UNIFIED MANTECA UNIFIED SANTECA UNIFIED SANTECA UNIFIED SANTA RECO UNIFIED SANTA RECO UNIFIED SANTA RECO UNIFIED SANTA RECO UNIFIED SANTA RECO UNIFIED SECURA UNIFIED UNITIA UNIFIED TUSTIN UNIFIED SECURA UNIFIED SECURA UNIFIED SECURA UNIFIED TAHOG: TRUCKEE UNIFIED SANTA MARA JOINT VINICH HIGH LOOD RECEDES UNIFIED SECURA UNICH HIGH HIGH LOOD RECEDES UNIFIED SECURA UNIC VINICH HIGH LOOD JOINT UNIFIED	POWAY HIGH SANTA PAULA UNION HIGH PLEASANT VALLEY SENIOR HIGH BASANTA BARBARA SENIOR HIGH SANTA BARBARA SENIOR HIGH DE CAMAS SENIOR HIGH DE CAMAS SENIOR HIGH DE CAMAS SENIOR HIGH DE LAMAS SENIOR HIGH DE LAMAS SENIOR HIGH MATULE TORRES HIGH KATELLA HIGH FREEALIGH HIGH MESION BAY SENIOR HIGH MESION BAY SENIOR HIGH MESION BAY SENIOR HIGH MATULE TORRES HIGH SANTA TROSA HIGH DE LAMAS HIGH CARLMONT HIGH DELSANT VALLEY SENIOR HIGH TRUCKEE HIGH SCHOOL RUGHET IIGH SCHOOL RUGHET IIGH SCHOOL RUGH TRUCKEE HIGH SCHOOL RUGH SERRA PACIFIC HIGH SERRA PACIFIC HIGH SERRA PACIFIC HIGH SERRA PACIFIC HIGH	San Diego Ventura Butte Los Angeles Los Angeles Los Angeles Santa Barbana Contra Costa Butte Contra Costa Butte Merced Orange Fiscano calan San Dango Santa Barbana Imperial Costas Santa Barbana Los Angeles Hatte Piacer Santa Barbana Los Angeles Handes Hatte Piacer Santa Barbana	02/27/2020 04/08/2020 04/08/2020 04/08/2020 04/14/2020 04/14/2020 04/14/2020 04/14/2020 04/04/2020 04/04/2020 04/05/2020 04/05/2020 04/05/2020 04/05/2020 04/05/2020 04/05/2020 04/05/2020 04/05/2020 04/05/2020	S 310,282.00 S 8 32,807.00 S 9 1215,146.00 S 9 2,300,000.00 S 9 2,300,746.00 S 9 2,307,145.00 S 9 2,307,145.00 S 9 3,300,000,00 S 9 3,300,000,00 S 9 1,158,265.00 S 9 1,468,070.00 S 9 1,468,070.00 S 9 1,468,070.00 S 9 1,469,070.00 S 9 1,449,870.00 S 9 1,480,070.00 S 1,158,240,070.00 S 3,300,000.00 1 3,300,000.00 S 1,500,000.00 1 1,500,000.00 S 1,500,000.00 1 1,500,000.00 S 1,500,000.00 1 1,500,000.00 S 1,500,000.00 1 1,500,000.00 S <td< td=""><td>- \$ - \$</td><td>3 10 282 00 82 097 00 1 215 (4400 3 000,000 00 1 2203 744 00 1 233 971 00 1 233 971 00 1 233 971 00 1 233 971 00 1 33 975 00 2 33 975 00 1 38 955 00 2 485 744 00 1 485 747 00 1 3000 000 00 1 500 000 00 1 484 675 00 1 500 000 00 1 484 675 00 1 1 484 675 00 1 1 284 582 00 1 284 582 00 1 284 787 70 1 284 582 00 1 285 787 70 1 28</td></td<>	- \$ - \$	3 10 282 00 82 097 00 1 215 (4400 3 000,000 00 1 2203 744 00 1 233 971 00 1 233 971 00 1 233 971 00 1 233 971 00 1 33 975 00 2 33 975 00 1 38 955 00 2 485 744 00 1 485 747 00 1 3000 000 00 1 500 000 00 1 484 675 00 1 500 000 00 1 484 675 00 1 1 484 675 00 1 1 284 582 00 1 284 582 00 1 284 787 70 1 284 582 00 1 285 787 70 1 28
6 6	078 079 080 081 082 083 084 086 086 087 088 086 087 088 089 089 089 089 090 090 091 092 095 096 096 096 096 096 096 096 096 096 096	Uthan Rural Suburban Uthan Diban Suburban Uthan Rural Suburban Kural Suburban Uthan Rural Suburban Uthan Rural Suburban Uthan Rural Suburban Uthan Rural Suburban Uthan Rural Suburban Uthan Suburban Uthan Suburban Uthan Suburban Uthan Suburban Uthan Suburban Uthan Suburban Uthan Suburban Uthan Suburban Uthan Suburban Uthan Rural Suburban Uthan Rural Suburban Uthan Rural Suburban Uthan Rural Suburban Uthan Rural Suburban Uthan Rural Suburban Uthan Rural Suburban Uthan Rural Suburban Uthan Rural Suburban Uthan Rural Suburban Uthan Rural Suburban Uthan Rural Suburban	$\begin{array}{c} 126.00\\ 125.50\\ 125.50\\ 126.00\\ 126.00\\ 126.00\\ 126.00\\ 126.00\\ 126.00\\ 126.00\\ 126.00\\ 126.00\\ 126.00\\ 126.00\\ 126.00\\ 124.50\\ 124.50\\ 124.50\\ 124.50\\ 124.50\\ 124.50\\ 124.50\\ 124.50\\ 122.50\\ 124.40\\ 122.50\\ 124.50\\ 124.50\\ 124.50\\ 124.50\\ 124.50\\ 124.50\\ 124.50\\ 124.50\\ 124.50\\ 124.50\\ 124.00\\ 122.20\\ 124.00\\ 122.00\\ 122.00\\ 122.00\\ 123.00\\$	9 3.00 9 6.00 9 6.00 9 6.00 9 4.00 9 4.00 9 2.00 9 9.00 9 9.00 9 9.00 9 0.00 9 0.00	N N N N N	Modernization Modernization New Construction New Construction	9977828-00-002 5956924-00-012 5956924-00-012 5956924-00-005 5556924-00-005 5556924-00-005 555777378-00-005 55777378-00-005 5577358-00-001 5577358-00-001 5577358-00-001 5577358-00-004 5577258-00-004 5577258-00-005 5577358-00-005 5577358-00-005 5577358-00-005 5577358-00-005 5577358-00-005 5577358-00-005 5556733-00-005 555673-00-005 55673-	SANTA PAULA UNIFIED CHICQ UNIFIED WEST COVINA UNIFIED SANTA BARRARA UNIFIED TAHOG-TRUCKEE UNIFIED WEST COVINA CONTRA COSTA UNIFIED CHICQ UNIFIED CHICQ UNIFIED ANAVERIA UNICA UNIFIED ANAVERIA UNICA HIGH PREBAUCHLAS DEL TAS UNIFIED MARTECA UNIFIED SANT BEOS UNIFIED SANTA ROSA HIGH MADEFA UNIFIED SANTA ROSA HIGH WILLIAMS UNIFIED SELUTION UNIFIED SELUTION UNIFIED SANTA ROSA HIGH DISTRU UNIFIED SELUTION UNIFIED SANTA ROSA HIGH CHICQ UNIFIED SANTA ROSA HIGH DISTRU UNIFIED SANTA ROSA HIGH CHICQ UNIFIED CHICQ UNIFIED CHICQ UNIFIED SANTA ROSA UNIFIED SANTA ROSA UNIFIED SANTA ROSA UNIFIED SANTA ROSA UNIFIED CHICQ UNIFIED CHICQ UNIFIED CHICQ UNIFIED MORTEREY PENNISULA UNIFIED MORTEREY VENNISULA UNIFIED MORTEREY VENNISULA UNIFIED MORTEREY VENNISULA UNIFIED MORTEREY VENNISULA UNIFIED MORTEREY VENNISULA UNIFIED	POWAY HIGH SANTA PAULA UNION HIGH PLEASANT VALLEY SENIOR HIGH EDGEWOOD HIGH SANTA PAURA SENIOR HIGH TRUCKEE HIGH SCHOOL DELASANT VALEY SENIOR HIGH DELASANT VALEY SENIOR HIGH DELASANT VALEY SENIOR HIGH DELASANT VALEY SENIOR HIGH DELA HIGH FREEALGH HIGH EAST UNION HIGH MICTUR SENIOR HIGH MICTUR SENIOR MICTUR SENIOR HIGH MICTUR SENIOR HIGH MICTUR SENIOR HIGH MICTUR SENIOR MICTUR SENIOR HIGH MICTUR SENIOR ACADEMY LE GRAND HIGH	San Diego Ventura Butte Los Angeles Los Angeles International Contract Butte Butte Marceal Orrange Freeno San Joaquin San Joaq	02/27/02/20 04/06/2020 06/02/2020 04/06/2020 04/06/2020 04/06/2020 04/06/2020 06/07/02/20 06/07/20 06/07/02/20 06/07/20 00/00 06/07/20 00/000	S 310,282.00 3 8 32,087.00 8 9 82,2697.00 8 9 3,000,000,00 9 3 3,000,000,00 9 3 1,248,2692.00 9 3 1,248,2692.00 9 3 3,000,000,00 9 3 3,000,000,00 9 3 1,139,2492.00 9 3 1,139,2495.00 8 3 1,139,2495.00 8 3 1,148,172.00 9 3 1,148,172.00 9 3 3,000,000,00 8 3 3,000,000,00 9 3 3,000,000,00 9 3 3,000,000,00 9 3 3,000,000,00 9 3 3,000,000,00 9 3 3,000,000,00 9 3 1,484,46750.00 9 3 1,284,467.00 9 3 1,2	- \$ 1,133,528.00 \$ - \$ - \$ - \$ - \$ - \$ - \$ - \$ -	3 10 282 00 82 097 00 1 215 (48 00 3 000 000 00 2 203 744 00 1 945 92 00 2 83 528 00 2 83 528 00 1 945 92 00 2 83 528 00 1 945 92 00 1 94
6 6	078 079 080 081 084 084 086 086 086 086 088 088 088 088 088 088	Utban Raral Suburban Utban Suburban Suburban Utban Raral Suburban Utban Rural Suburban Utban Rural Suburban Utban Rural Suburban Utban Rural Suburban Utban Rural Suburban Utban Rural Suburban Utban Rural Suburban Utban Rural Suburban Utban Rural Suburban Utban Rural Suburban Utban Rural Suburban Utban Rural Suburban Utban Rural Suburban Utban	$\begin{array}{c} 126 \ 00 \\ 125 \ 80 \ 80 \\ 125 \ 80 \ 80 \\ 125 \ 80 \ 80 \\ 125 \ 80 \ 80 \ 80 \ 80 \ 80 \ 80 \ 80 \ 8$	93.00 96.00 97	N N N N N	Modernization Modernization New Construction New Construc	9977828-00-002 9991424-00-012 5556504-00-012 5556504-00-005 5569144-00-005 556914-00-005 5577878-00-005 5577878-00-005 5577878-00-005 5577838-00-001 5977859-00-001 5977859-00-004 5577859-00-004 5598833-00-005 5577829-00-004 55988128-00-005 5577829-00-004 55988128-00-005 5577829-00-004 55988128-00-005 5577829-00-004 55988128-00-005 5598128-00-	SANTA PALLA UNIFIED CHICO UNIFIED WEST COVINA UNIFIED SANTA BARRAA UNIFIED TAHOG: TRUCKSE UNIFIED WEST COVINA CONTRA COSTA UNIFIED ONUBA UNIFIED DOUBA UNIFIED DEHL UNIFIED ANAVEM UNION HIGH FRIEBUCHLAS DEL TAS UNIFIED MANTECA UNIFIED SANTE CO UNIFIED SANTA YMEZ VALLEY UNION HIGH BARTA VIEZ VALLEY UNION HIGH MARTAL UNIFIED WILLAWS UNIFIED SANTA WEZ VALLEY UNION HIGH DIMENED UNIFIED SANTA MORE JOINT UNION HIGH CHICOLES UNIFIED SANTA MARA JOINT UNION HIGH CHICOLES UNIFIED SANTA MARA JOINT UNION HIGH DATA VALLEY UNION HIGH CETTIELS VALLEY UNION HIGH HARVORD JOINT UNION HIGH CETTIELS VALLEY UNION HIGH MORTHERN HUMBOLDT UNION HIGH MARTERA VALLEY UNION HIGH MORTHERN HUMBOLDT UNION HIGH MARTERA VALLEY VINION HIGH MORTHERN HUMBOLDT UNION HIGH MORTHERN HUMBOLDT UNION HIGH MORTEREY PENNISULA UNIFED MORTEREY PENNISULA UNIFED MORTEREY PENNISULA UNIFED MORTEREY PENNISULA UNIFED	POWAY HIGH SANTA PAULA UNION HIGH PLEASANT VALLEY SENIOR HIGH DESERVOOD HIGH SANTA PAULA UNION HIGH SANTA BARBARA SENIOR HIGH TRUCKEE HIGH SCHOOL DE ARAX SENIOR HIGH PLEASANT VALEY SENIOR HIGH DELH HIGH KATELLA HIGH FIREBAUGH HIGH EAST UNION HIGH MISTANTA HIGH MISTANTA HIGH MISTANTA HIGH SANTA ROSA HIGH SANTA ROSA HIGH SANTA ROSA HIGH SANTA NEGY VALLEY SENIOR HIGH TRUCKE HIGH HIGH HIGH BANTA NEGY VALLEY SENIOR HIGH TRUCKE HIGH HIGH BANTA NEGY VALLEY SENIOR HIGH HIE FIREBAUGH HIGH SANTA ROSA CHITER FOR ENRICHED STUDIES ARCATA HIGH HIGH SCHOOL SERVA PACHE HIGH SERVA PACHE HIGH SERVA PACHE HIGH SERVA PACHE HIGH ROVERSIDE STEM ACADEMY LE GRAND HIGH	San Diego Ventura Butte Los Angeles Santa Barbara Placer Contra Costa Butte Orange Crange Fresno San Joequin San Joequin Joequin Joequin San Joequin San Joequin San Joequin Joequin Joequin Joequin San Joequin San Joequin S	02/27/0200 04/06/2020 06/02/2020 06/02/2020 04/06/2020 04/07/200 04/07/2020 04/07/2020 04/07/2020 04/07/20 04/07/2020 04/	S 310,282.00 3 8 822,697.00 8 8 822,697.00 8 9 1.215,148.00 8 9 3.000,000,00 8 9 2.020,744.00 8 9 1.246,582.00 5 9 1.232,971.00 8 9 1.232,971.00 8 9 1.234,982.00 8 9 1.309,000,00 8 9 1.158,265.00 8 9 1.466,567.00 8 9 1.468,970.00 8 9 1.468,970.00 8 9 1.468,970.00 8 9 1.468,970.00 8 9 1.468,970.00 8 9 1.469,000.00 9 9 1.456,475.00 8 9 1.456,475.00 8 9 1.456,475.00 8 9 1.454,475.00 8 9 1.454,475	- \$ 1,133,528.00 \$ - \$ - \$ - \$ - \$ - \$ - \$ - \$ -	310.282.00 830.2867.00 82.267.00 1.215.148.00 3.000.000.00 2.203.744.00 1.223.97.100 1.223.97.100 1.233.97.100 2.633.260.0000 1.309.0000 1.39.925.00 2.633.282.00 \$ 2.734.489.00 9.47.355.00 487.345.00 9.47.355.00 487.74.00 1.186.172.00 1.263.97.00 3.000.000.00 3.000.000.00 1.500.000.00 1.500.000.00 1.500.000.00 1.741.861.00 1.48.472.00 1.48.472.00 1.500.000.00 1.500.000.00 1.500.000.00 1.90.33.00 3.000.000.00 1.244.28.00 1.244.28.00 1.244.28.00 1.244.28.00 1.244.28.00 1.244.28.00 1.244.28.00 1.244.28.00 1.244.28.00
6 6	078 079 080 081 082 084 084 086 086 086 086 088 088 088 089 093 094 093 094 095 066 094 095 066 095 066 095 066 095 066 095 066 093 094 095 066 093 094 095 066 079 079 079 079 079 079 079 079 079 079	Utban Raral Suburban Utban Rural Suburban Utban Rural Suburban Utban Rural Suburban Utban Rural Suburban Utban Rural Suburban Utban Rural Suburban Suburban	$\begin{array}{c} 126.00\\ 125.50\\ 125.50\\ 125.00\\ 125.00\\ 125.00\\ 125.00\\ 125.00\\ 125.00\\ 125.00\\ 125.00\\ 124.00\\ 124.00\\ 124.00\\ 124.00\\ 124.00\\ 122.50\\ 124.00\\ 122.00\\ 124.00\\$	93.00 96.00 97.00 97.00 97.00 97.00 97.00 98.00 98.00 98.00 98.00 98.00 99.00 98.00 99.00 99.00 99.00 99.00 90	N N N N N N	Modernization Modernization New Construction New Construction New Construction New Construction New Construction New Construction New Construction Modernization New Construction New Construction	9978228-00-002 9978228-00-002 9981424-00-012 5556934-00-005 5556934-00-005 5556934-00-005 5577878-00-005 5577878-00-005 5577358-00-005 5577358-00-001 5977359-00-004 5577358-00-005 5577358-00-005 5577358-00-005 557834-00-005 5577834-00-005 557784-00-005 557784-00-005 557784-00-005 557784-00-005 557784-00-005 557784-00-005 557784-00-005 557784-00-005 557784-00-005 557784-00-005 557784-00-005 557784-00-005 557784-00-005 557784-00-005 557784-00-005 557784-00-005 557784-00-0	SANTA PAULA UNIFIED CHICO UNIFIED WEST COVINA UNIFIED SANTA BARRARA UNIFIED TAHOG: TRUCKEE UNIFIED WEST COVINA COSTA UNIFIED ODI SANTA BARRARA UNIFIED ODI SANTA COSTA UNIFIED ODI SANTA UNIFIED DEHL UNIFIED ANAVERIA UNIFIED ANAVERIA UNIFIED MARTECA UNIFIED SANTA YAEZ VALLEY UNION HIGH MARTECA UNIFIED SANTA YAEZ VALLEY UNION HIGH MARTEL UNIFIED TUSTIN UNIFIED TUSTIN UNIFIED TUSTIN UNIFIED CHICO UNIFIED CHICO UNIFIED CHICO UNIFIED CHICO UNIFIED CHICO UNIFIED MARTECA VALLEY UNION HIGH CHICO UNIFIED MARTECA VALLEY UNION HIGH CHICO UNIFIED MARTECA VALLEY UNION HIGH CHICO UNIFIED MARTECA VALLEY UNION HIGH CHICO UNIFIED MARTECA VALLEY UNION HIGH MARTERE VALLEY UNION HIGH CHICO UNIFIED MARTERE VENISULA UNIFIED SANTERE VENISULA UNIFIED SANTERE VENISULA UNIFIED SANTERE VENISULA UNIFIED SANTERED UNIFIED SANTERED UNIFIED SANTERED UNIFIED SANTERED UNIFIED SANTERED UNIFIED SANTERED VENISULA UNIFIED SANTERED VENISULA UNIFIED SANTERED VENISULA UNIFIED SANTERED VENISULA UNIFIED SANTERED VENISULA UNIFIED SANTERED UNIFIED SANTERED VENISULA UNIFIED	POWAY HIGH SANTA PAULA UNION HIGH PLEASANT VALLEY SENIOR HIGH EDGEWOOD HIGH SANTA PAURA ASSNOR HIGH DE AWAS SENIOR HIGH MATELD ATORES HIGH KATELLA HIGH FREEALIGH HIGH MATELD ATORES HIGH MATELD ATORES HIGH MATELD ATORES HIGH MATELD ATORES HIGH SANTA NORES HIGH DE AWAS SENIOR HIGH MATELD ATORES HIGH DE AWAS SENIOR HIGH MATELD ATORES HIGH DE AWAS HIGH DE AWAS HIGH DE AWAS HIGH TRUCKEE HIGH SCHOOL RIGH TRUCKEE HIGH SCHOOL RIGH TRUCKEE HIGH SCHOOL RIGH TRUCKEE HIGH SCHOOL RIGH MATELD ATORES HIGH DE AWAS HIGH DE AWAS HIGH TRUCKEE HIGH SCHOOL RIGH TRUCKEE HIGH SCHOOL RIGH DE AWAS HIGH DE AWAS HIGH DE AWAS HIGH MARNA HIGH MARNA HIGH MARNA HIGH MARNA HIGH MARNA HIGH TRUCKEE HIGH SCHOOL DE AWAS SENIOR ACADEMY LE GRAND HIGH TAUGHST HIGH TAUCKEE HIGH TAUCKEE HIGH TAUCKEE HIGH TAUCKEE HIGH TAUCKEE HIGH TAUCKEE HIGH TAWAESHIGH	San Diego Ventura Butte Los Angeles Los Angeles Los Angeles Los Angeles Contra Conta Butte Contra Conta Butte Merced Orange Franco- Franco- Franco- San Deapo Santo Barto- Santo Barto- San	02/27/2020 04/08/2020 04/08/2020 04/08/2020 04/04/2020 04/04/2020 04/04/2020 04/04/2020 04/04/2020 04/04/2020 04/04/2020 04/04/2020 04/04/2020 04/04/2020 04/04/2020 04/04/2020 04/04/2020 04/04/2020	S 310,282.00 5 8 32,807.00 8 9 82,2807.00 8 9 3,000,000.00 9 9 2,203,744.00 8 9 2,203,744.00 8 9 3,300,000,00 9 8 3,300,000,00 9 9 3,300,000,00 9 9 3,300,000,00 9 9 1,158,265.00 5 9 1,400,000,00 9 9 1,440,870.00 5 9 1,440,870.00 5 9 1,440,970.00 5 9 1,440,970.00 5 9 1,450,000.00 9 9 1,450,000.00 9 9 1,450,000.00 9 9 1,450,000.00 9 9 1,450,000.00 9 9 1,450,000.00 9 9 1,450,000.00 9 9 1,420,8727	- \$ 1,133,528.00 \$ - \$ - \$ - \$ - \$ - \$ - \$ - \$ -	3 10 282 00 82 097 00 1 215 (4400 3 000,000 00 1 2203 744 00 1 223 77 00 1 233 77 00 3 000,000 00 1 323 875 00 2 453 785 00 1 485 794 00 1 500 000 00 1 500 000 00 1 500 000 00 1 484 675 00 1 484 675 00 1 300 000 00 1 484 675 00 1 300 000 00 1 484 675 00 1 307 785 00 1 317 678 00 3 000 000 00 1 300 00
6 6	078 079 080 081 082 083 084 086 086 087 088 089 090 091 062 089 090 091 062 089 090 091 062 093 094 099 100 101 101 102 103 104 106 106 106 106 106 106 106 106 106 106	Utban Rural Suburban Utban Rural Utban Rural Suburban Utban Rural Suburban Utban Rural Suburban Utban Rural Suburban Utban Rural Suburban Utban Rural Suburban Utban Rural Suburban Suburban	$\begin{array}{c} 126\ 00\\ 125\ 50\\ 125\ 50\\ 125\ 50\\ 125\ 50\\ 125\ 50\\ 125\ 50\\ 125\ 50\\ 125\ 50\\ 125\ 50\\ 124\ 50\\ 125\ 50\\ 125\ 50\\ 124\ 50\\ 122\ 50\\ 124\ 50\\ 122\ 50\\ 124\ 50\\ 122\ 50\ 50\\ 122\ 50\\ 122\ 50\ 50\\ 122\ 50\ 50\ 50\ 50\ 50\ 50\ 50\ 50\ 50\ 50$	93.00 96.00 96.00 94.00 94.00 93.00 93.00 93.00 90	N N N N N N	Modernization Modernization New Construction New Construction	9977828-00-002 9981424-00-012 5558504-00-005 55597778-00-005 55597778-00-005 55597778-00-005 55597738-00-005 557738-00-005 557738-00-005 557738-00-005 557738-00-005 557738-00-005 557738-00-005 557738-00-005 5558314-00-005 557782-00-004 557782-00-004 557782-00-005 557782-00-004 557782-00-004 557782-00-005 557782-00-004 557782-00-005 557782-00-004 557782-00-005 557782-00-004 557782-00-004 557782-00-005 557782-00-004 557782-00	SANTA PALLA UNIFIED CHICO UNIFIED SANTA BARRAA UNIFIED DIVEST COVINA UNIFIED TAHOG: TRUCKSE UNIFIED DIVEST COVINA UNIFIED DIVEST COVINA UNIFIED DIVEST COVINA UNIFIED DIVEST UNIFIED DIVEST UNIFIED DIVEST UNIFIED ANAVERIM UNICA HIGH FRIEBUIGHA STREET AS UNIFIED MARTECA UNIFIED SANTA TAGSA HIGH SANTA YNEZ VALLEV UNICH HIGH MARTERA UNIFIED SANTA TAGSA HIGH SANTA TAGSA HIGH CHICO UNIFIED TUGTIN UNIFIED MARTERA UNIFIED CHICO UNIFIED THE COVINT UNICH HIGH CHICOLOGES UNIFIED SANTA MARLA JOINT UNICH HIGH DISANTA MARLA JOINT UNICH HIGH CENTRELA VALLEV UNICH HIGH PIERCE JOINT UNIFIED MORTHERE UNIFIED NORTHEREN HABBCOLT UNICH HIGH PIERCE JOINT UNIFIED MORTHERE VALLEV UNICH HIGH DISANTA MARLA UNIFIED NORTHEREN HABBCOLT UNICH HIGH PIERCE JOINT UNICH HIGH DISANTA MARLA UNIFIED RAVERSIDE UNIFIED SANTA MARLA UNIFIED MORTHEREN HABBCOLT UNICH HIGH JOHN SWETT UNIFIED SANTA MARLA JOINT UNICH HIGH SANTA MARLA JOINT UNICH HIGH SANTA MARLA JOINT UNICH HIGH	POWAY HIGH SANTA PAULA UNION HIGH PLEASANT VALLEY SENIOR HIGH EDGEWOOD HIGH SANTA BARBARA SENIOR HIGH TRUCKEE HIGH SCHOOL DE ARXA SENIOR HIGH DE ARXA SENIOR HIGH KATELLA HIGH FIREBAUGH HIGH EAST UNION HIGH MISTATISTA HIGH MISTATISTA HIGH MISTATISTA HIGH MISTATISTA HIGH DE ARXA HIGH SERRA PACIFC HIGH SIRRA PACIFC HIGH BERARA HIGH MARTH HIGH SIRRA PACIFC HIGH MARTH HIGH DE ARACIC HIGH DE ARACIC HIGH DE ARACIC HIGH D	San Diego Ventura Butte Los Angeles Santa Barbara Octore Pracer Orange Preseno San Jacquin San Mateo Butte Diaces and San Jacquin San Mateo Butte Diaces and San Jacquin San Mateo Butte Diaces and San Jacquin San Mateo San Mateo Butte Diaces and San Mateo Butte Diaces and San Jacquin San Mateo Colusa Colu	02/27/0202 04/06/2020 04/06/2020 04/06/2020 04/06/2020 04/07/2020	S 310,222.00 3 8 32,807.00 8 8 12,114.80.00 8 9 3,000,000,00 8 9 3,000,000,00 8 9 1,246,542.00 8 9 1,246,542.00 8 9 1,249,740.00 8 9 1,219,740.00 8 9 1,139,249.00 8 9 1,159,249.00 8 9 1,159,249.00 8 9 1,159,249.00 9 9 1,159,249.00 9 9 1,159,249.00 9 9 1,159,249.00 9 9 1,250,000.00 9 9 3,000,000.00 9 9 3,000,000.00 9 9 1,500,000.00 9 9 1,249,428.00 9 9 1,249,428.00 9 9 1,249,428.00 9 9 1,249,42		31028200 830280 82200 82200 82200 82000 12514800 30000000 12897100 6000000 12897100 6000000 12897100 6000000 13928500 27141900 27141900 27141900 27141900 27141900 27141900 30000000 30000000 30000000 30000000 30000000 30000000 15000000 15000000 15000000 15000000 15000000 15000000 150000000 132872700 132872700 132872700 132872700 18404100 29645200 15390300 15390300
6 6	078 079 080 081 082 084 084 086 086 086 087 088 088 089 089 089 094 095 094 095 095 095 095 095 095 095 095 095 095	Utban Raral Suburban Urban Rural Suburban Urban Rural Suburban Urban Rural Suburban Urban Rural Suburban Urban Rural Suburban Urban Rural Suburban Urban Rural Suburban Rural Suburban Rural Suburban Rural Suburban Rural Suburban Urban Rural Suburban Rural Rural Suburban Rural Rural Rural Rural Rural Rural Suburban Rural Rural Suburban Rural Suburban Rural Suburban Rural Suburban Rural Suburban Rural Suburban Rural Suburban Rural Suburban Rural Suburban Rural Rural Suburban Rural Rural Suburban Rural Suburban Rural Rural Suburban Rural	$\begin{array}{c} 126.00\\ 125.50\\ 125.50\\ 125.50\\ 125.00\\ 125.00\\ 125.00\\ 125.00\\ 125.00\\ 125.00\\ 125.00\\ 124.00\\ 124.00\\ 124.00\\ 124.00\\ 122.50\\ 124.00\\ 122.50\\ 124.00\\ 122.50\\ 124.00\\ 122.50\\ 124.00\\ 122.50\\ 124.00\\ 122.50\\ 124.00\\ 122.50\\ 124.00\\ 122.50\\ 124.00\\ 122.50\\ 124.00\\ 122.50\\ 124.00\\ 122.50\\ 124.00\\ 122.50\\ 124.00\\ 122.50\\ 124.00\\ 122.50\\ 124.00\\ 122.50\\ 124.00\\ 122.50\\ 124.00\\ 122.50\\$	93.00 96.00 91.00 91.00 91.00 92.00 99.00 99.00 99.00 99.00 90	N N N N N N N	Modernization Modernization New Construction New Construction	9978228-00-002 9978228-00-002 9981424-00-012 5556934-00-005 5556934-00-005 5556934-00-005 5577878-00-005 5577878-00-005 5577358-00-005 5577358-00-001 5977359-00-004 5577358-00-005 5577358-00-005 5577358-00-005 557834-00-005 5577834-00-005 557784-00-005 557784-00-005 557784-00-005 557784-00-005 557784-00-005 557784-00-005 557784-00-005 557784-00-005 557784-00-005 557784-00-005 557784-00-005 557784-00-005 557784-00-005 557784-00-005 557784-00-005 557784-00-005 557784-00-0	SANTA PALLA UNIFIED CHICO UNIFIED WEST COVINA UNIFIED SANTA BARRARA UNIFIED TAHOG: TRUCKEE UNIFIED WEST COVINA CONTRA COSTA UNIFIED O'DI UNIFIED O'DI UNIFIED O'DI UNIFIED ANAVEM UNICH HIGH PREBAUCHAS DELTAS UNIFIED MANTECA UNIFIED SANT ROOM UNIFIED SANT ROOM UNIFIED SANTA ROOM UNIFIED UNIFIED UNIFIED UNIFIED SANTA ROOM UNICH HIGH CHICO UNIFIED TUSTIN UNIFIED SECURIA UNIFIED SANTA ROOM UNICH HIGH CHICO UNIFIED TUSTIN UNIFIED SANTA ROOM UNICH HIGH CHICO UNIFIED SANTA MARA JOINT VINICH HIGH UNIFIED UNIFIED SANTA ROOM JOINT UNICH HIGH CHICO UNIFIED CHICO UNIFI	POWAY HIGH SANTA PAULA UNION HIGH PLEASANT VALLEY SENIOR HIGH EDGEWOOD HIGH SANTA PAURA ASSNOR HIGH DE AWAS SENIOR HIGH MATELD ATORES HIGH KATELLA HIGH FREEALIGH HIGH MATELD ATORES HIGH MATELD ATORES HIGH MATELD ATORES HIGH MATELD ATORES HIGH SANTA NORES HIGH DE AWAS SENIOR HIGH MATELD ATORES HIGH DE AWAS SENIOR HIGH MATELD ATORES HIGH DE AWAS HIGH DE AWAS HIGH DE AWAS HIGH TRUCKEE HIGH SCHOOL RIGH TRUCKEE HIGH SCHOOL RIGH TRUCKEE HIGH SCHOOL RIGH TRUCKEE HIGH SCHOOL RIGH MATELD ATORES HIGH DE AWAS HIGH DE AWAS HIGH TRUCKEE HIGH SCHOOL RIGH TRUCKEE HIGH SCHOOL RIGH DE AWAS HIGH DE AWAS HIGH DE AWAS HIGH DE AWAS HIGH DE AWAS HIGH DE AWAS HIGH MARNA HIGH MARNA HIGH MARNA HIGH MARNA HIGH TRUCKEE HIGH SCHOOL DE AWAS HIGH TRUCKEE HIGH DE AWAS HIGH TRUCKEE HIGH TAUCKEE HIGH TAUCKEE HIGH TAUCKEE HIGH TAUCKEE HIGH TAWAESHIGH	San Diego Ventura Butte Los Angeles Santa Barbara Porte Marcea Utare Mercea Orrange Freeno San Joaquin San Joaquin San Joaquin San Joaquin San Joaquin San Joaquin San Joaquin Santa Barbara Coma Santa Barbara Das Joaquin Santa Barbara Los Angeles Marter Piacer Santa Barbara Monterey Riverside Marter Costa	02/27/2020 04/06/2020 04/06/2020 04/06/2020 04/06/2020 04/07/2020	S 310,282.00 5 8 32,207.00 8 9 832,267.00 8 9 3,200,000,000 9 9 3,200,000,000 9 9 3,200,000,000 9 9 3,200,000,000 9 9 3,200,000,000 9 9 3,300,000,000 9 9 3,200,000,000 9 9 1,459,249,00 9 9 1,448,974,000 9 9 1,448,974,000 9 9 1,448,974,000 9 9 1,448,974,000 9 9 1,448,974,000 9 9 1,448,974,000 9 9 1,450,976,000 9 9 1,450,970,000 9 9 1,450,970,000 9 9 1,450,970,000 9 9 1,450,970,000 9 9 1,450,970,000 9 9		310.282.00 830.2807.00 822.097.00 1.215.145.00 3.000.000.00 1.235.145.00 7.31.544.00 0.731.544.00 0.731.544.00 0.731.544.00 0.731.544.00 0.731.544.00 0.731.544.00 0.731.544.00 0.731.544.00 0.731.544.00 0.731.544.00 1.283.727.00 0.748.77.00 3.000.000.00 1.454.975.00 1.500.000.00 1.500.000.00 1.454.975.00 1.454.975.00 1.454.975.00 1.307.778.00 3.000.000.00 1.377.778.00 3.454.470.00 1.387.770.00 3.454.470.00 1.387.678.00 3.090.000.00 1.387.678.00 3.454.470.00 3.454.470.00 3.454.470.00 3.454.470.00 3.454.470.00 3.454.470.00 3.454.470.00
$\begin{array}{c} 6\\ 6\\ 6\\ 6\\ 6\\ 6\\ 6\\ 6\\ 6\\ 6\\ 6\\ 6\\ 6\\ $	078 079 080 081 082 083 084 086 086 087 088 089 090 091 062 089 090 091 062 089 090 091 062 093 094 099 100 101 101 102 103 104 106 106 106 106 106 106 106 106 106 106	Utban Rural Suburban Utban Rural Utban Rural Suburban Utban Rural Suburban Utban Rural Suburban Utban Rural Suburban Utban Rural Suburban Utban Rural Suburban Utban Rural Suburban Suburban	$\begin{array}{c} 126\ 00\\ 125\ 50\\ 125\ 50\\ 125\ 50\\ 125\ 50\\ 125\ 50\\ 125\ 50\\ 125\ 50\\ 125\ 50\\ 125\ 50\\ 124\ 50\\ 125\ 50\\ 125\ 50\\ 124\ 50\\ 122\ 50\\ 124\ 50\\ 122\ 50\\ 124\ 50\\ 122\ 50\ 50\\ 122\ 50\ 50\\ 122\ 50\ 50\ 50\\ 122\ 50\ 50\ 50\ 50\ 50\ 50\ 50\ 50\ 50\ 50$	93.00 96.00 96.00 94.00 94.00 93.00 93.00 93.00 90	N N N N N N	Modernization Modernization New Construction New Construction	9977828-00-002 9981424-00-012 5558504-00-005 55597778-00-005 55597778-00-005 55597778-00-005 55597738-00-005 557738-00-005 557738-00-005 557738-00-005 557738-00-005 557738-00-005 557738-00-005 557738-00-005 5558314-00-005 557782-00-004 557782-00-004 557782-00-005 557782-00-004 557782-00-004 557782-00-005 557782-00-004 557782-00-005 557782-00-004 557782-00-005 557782-00-004 557782-00-004 557782-00-005 557782-00-004 557782-00	SANTA PALLA UNIFIED CHICO UNIFIED SANTA BARRAA UNIFIED DIVEST COVINA UNIFIED TAHOG: TRUCKSE UNIFIED DIVEST COVINA UNIFIED DIVEST COVINA UNIFIED DIVEST COVINA UNIFIED DIVEST UNIFIED DIVEST UNIFIED DIVEST UNIFIED ANAVERIM UNICA HIGH FRIEBUIGHA STREET AS UNIFIED MARTECA UNIFIED SANTA TAGSA HIGH SANTA YNEZ VALLEV UNICH HIGH MARTERA UNIFIED SANTA TAGSA HIGH SANTA TAGSA HIGH CHICO UNIFIED TUGTIN UNIFIED MARTERA UNIFIED CHICO UNIFIED THE COVINT UNICH HIGH CHICOLOGES UNIFIED SANTA MARLA JOINT UNICH HIGH DISANTA MARLA JOINT UNICH HIGH CENTRELA VALLEV UNICH HIGH PIERCE JOINT UNIFIED MORTHERE UNIFIED NORTHEREN HABBCOLT UNICH HIGH PIERCE JOINT UNIFIED MORTHERE VALLEV UNICH HIGH DISANTA MARLA UNIFIED NORTHEREN HABBCOLT UNICH HIGH PIERCE JOINT UNICH HIGH DISANTA MARLA UNIFIED RAVERSIDE UNIFIED SANTA MARLA UNIFIED MORTHEREN HABBCOLT UNICH HIGH JOHN SWETT UNIFIED SANTA MARLA JOINT UNICH HIGH SANTA MARLA JOINT UNICH HIGH SANTA MARLA JOINT UNICH HIGH	POWAY HIGH SANTA PAULA UNION HIGH PLEASANT VALLEY SENIOR HIGH EDGEWOOD OHGH SANTA PAURALA UNION HIGH BARTA BARBARA SENIOR HIGH THE AXMS SENIOR HIGH PLEASANT VALEY SENIOR HIGH DEUBA HIGH PLEASANT VALEY SENIOR HIGH DEUBA HIGH KATELLA HIGH FREEALGH HIGH KATELLA HIGH FREEALGH HIGH MATLDA TORRES HIGH MATLDA TORRES HIGH MATLDA TORRES HIGH MATLDA TORRES HIGH BECKMAN HIGH NORMAN HIGH TRUCKEE HIGH SENIOR HIGH HIGH THEH HIGH HIGH MARINA HIGH HIGH MARIA HIGH HIGHALLEY HIGH HIGH HIGHALLEY HIGH HIGH HIGHALLEY HIGH HIGH	San Diego Ventura Butte Los Angeles Santa Barbara Octore Pracer Orange Preseno San Jacquin San Mateo Butte Diaces and San Jacquin San Mateo Butte Diaces and San Jacquin San Mateo Butte Diaces and San Jacquin San Mateo San Mateo Butte Diaces and San Mateo Butte Diaces and San Jacquin San Mateo Colusa Colu	02/27/0200 04/06/202 04/06/202 04/06/202 04/06/202 04/06/202 04/07	S 310,222.00 3 8 32,807.00 8 8 12,114.80.00 8 9 3,000,000,00 8 9 3,000,000,00 8 9 1,246,542.00 8 9 1,246,542.00 8 9 1,249,740.00 8 9 1,219,740.00 8 9 1,139,249.00 8 9 1,159,249.00 8 9 1,159,249.00 8 9 1,159,249.00 9 9 1,159,249.00 9 9 1,159,249.00 9 9 1,159,249.00 9 9 1,250,000.00 9 9 3,000,000.00 9 9 3,000,000.00 9 9 1,500,000.00 9 9 1,249,428.00 9 9 1,249,428.00 9 9 1,249,428.00 9 9 1,249,42		31028200 830280 82200 82200 82200 82000 12514800 30000000 12897100 6000000 12897100 6000000 12897100 6000000 13928500 27141900 27141900 27141900 27141900 27141900 27141900 30000000 30000000 30000000 30000000 30000000 30000000 15000000 15000000 15000000 15000000 15000000 15000000 150000000 132872700 132872700 132872700 132872700 18404100 29645200 15390300 15390300

ATTACHMENT A1 Career Technical Education Facilities Program Unfunded Approvals State Allocation Board Meeting, September 30, 2020

Funding Cycle	Funding Order	Locale	CTE Score	Weighted Scores	Prior Funding Y/N	CTEFP Funding Type	Application Number	District/ Joint Powers Authority	Site Name	County	Received Date	State Grant State Lo	Total I	Unfunded Approval
Funding Cycle	116	Urban	122.50	87.00	Prior Funding 1/N	Modernization	59/68338-00-035	SAN DIEGO UNIFIED	CLAIREMONT SENIOR HIGH	San Diego	04/01/2020	\$ 1,448,250.00 \$	- S	1.448.250.00
6	117	Rural	120.00			Modernization	59/62687-00-010	NORTHERN HUMBOLDT UNION HIGH	ARCATA HIGH	Humboldt	05/13/2020	\$ 51.123.00 \$	- S	51,123.00
6	118	Suburban	122.50	91.00	Y	New Construction	55/76869-00-008	WISEBURN UNIFIED	DA VINCI SCIENCE	Los Angeles	06/24/2020	\$ 495,746.00 \$	- S	495,746.00
6	119	Urban	122.00	93.00		Modernization	59/71175-00-002	MODESTO CITY HIGH	FRED C. BEYER HIGH	Stanislaus	04/01/2020	\$ 287,106.00 \$	- \$	287,106.00
6	120	Rural	119.50	92.00		New Construction	55/66985-00-003	BANNING UNIFIED	BANNING HIGH	Riverside	02/27/2020	\$ 3,000,000.00 \$	- \$	3,000,000.00
6	121	Suburban	122.50	90.00		New Construction	55/69310-00-006	SANTA MARIA JOINT UNION HIGH	RIGHETTI HIGH/CTE CENTER	Santa Barbara	06/29/2020	\$ 1,074,691.00 \$	- \$	1,074,691.00
6	122	Urban	122.00	92.00		Modernization	59/68338-00-025	SAN DIEGO UNIFIED	SAN DIEGO SCIENCE AND TECHNOLOGY	San Diego	04/01/2020	\$ 1,349,428.00 \$	- \$	1,349,428.00
6	123	Rural	119.50	91.00	N	New Construction	55/75572-00-002	WATERFORD UNIFIED	WATERFORD HIGH	Stanislaus	00/20/2020	\$ 166,699.00 \$	- \$	166,699.00
6	124	Suburban	122.00	93.00		Modernization	59/66092-00-005	MONTEREY PENINSULA UNIFIED	MARINA HIGH	Monterey	05/07/2020	\$ 814,710.00 \$	- \$	814,710.00
6	125	Urban	122.00	87.00		New Construction	55/69468-00-002	FREMONT UNION HIGH	HOMESTEAD HIGH	Santa Clara	06/24/2020	\$ 2,610,583.00 \$	- \$	2,610,583.00
6	126	Rural	119.50	91.00	N	New Construction	55/61820-00-001	DEL NORTE COUNTY UNIFIED	DEL NORTE HIGH	Del Norte		\$ 510,136.00 \$	- \$	510,136.00
6	127	Suburban	121.50	100.00		New Construction	55/65094-00-005	WEST COVINA UNIFIED	WEST COVINA HIGH	Los Angeles	01/14/2020	\$ 3,000,000.00 \$	- \$	3,000,000.00
6	128	Urban Rural	121.50	99.00		New Construction	55/71175-00-005 55/73932-00-001	MODESTO CITY HIGH REEF-SUNSET UNIFIED	GRACE M. DAVIS HIGH AVENAL HIGH	Stanislaus		\$ 1,501,533.00 \$ \$ 3,000,000.00 \$	- \$	1,501,533.00 3.000.000.00
6	129	Urban	121.50	92.00	~	New Construction	55/68759-00-005	LUCIA MAR UNIFIED	ARROYO GRANDE HIGH	Kings San Luis Obispo	03/31/2020	\$ 1.756.962.00 \$	- 5	1.756.962.00
6	131	Suburban	121.50	105.00	1	Modernization	59/75085-00-007	ROCKLIN UNIFIED	ROCKLIN HIGH	Placer		\$ 1,474,836.00 \$	- 5	1,474,836.00
6	132	Rural	118.00	165.66		New Construction	55/62430-00-001	SELMA UNIFIED	SELMA HIGH	Fresno	04/10/2020	\$ 246970800 \$	- 3	2 469 708 00
6	133	Urban	121.50	92.00	~	New Construction	55/64733-00-032	LOS ANGELES UNIFIED	SHERMAN OAKS CENTER FOR ENRICHED STUDIES	Los Angeles		\$ 1,602,168.00 \$		1,602,168.00
6	134	Suburban	121.00	92.00		Modernization	59/67447-00-005	SAN JUAN UNIFIED	DEL CAMPO HIGH	Sacramento	03/26/2020	\$ 1.073.833.00 \$	- 5	1.073.833.00
6	135	Rural	117.00	95.00		Modernization	59/62687-00-011	NORTHERN HUMBOLDT UNION HIGH	MCKINI EYVILLE HIGH	Humboldt		\$ 182,601,00 \$	- 5	182 601 00
6	136	Urban	121.50	87.00		New Construction	55/64725-05-003	LONG BEACH UNIFIED	BROWNING HIGH SCHOOL	Los Angeles		\$ 798.477.00 \$	- S	798,477.00
6	137	Suburban	121.00	90.00	N	New Construction	55/67124-00-006	MORENO VALLEY UNIFIED	VISTA DEL LAGO HIGH	Riverside	04/03/2020	\$ 2,957,959.00 \$	- S	2,957,959.00
6	138	Rural	117.00	83.00		New Construction	55/72686-00-004	ESPARTO UNIFIED	ESPARTO HIGH	Yolo	04/06/2020	\$ 1,225,224.00 \$	- \$	1,225,224.00
6	139	Suburban	121.00	90.00	N	New Construction	55/61796-02-003	WEST CONTRA COSTA UNIFIED	EL CERRITO SENIOR HIGH	Contra Costa	03/27/2020	\$ 653,042.00 \$	- \$	653,042.00
6	140	Urban	120.50			Modernization	59/69310-00-007	SANTA MARIA JOINT UNION HIGH	SANTA MARIA HIGH	Santa Barbara	06/29/2020	\$ 1,293,265.00 \$	- \$	1,293,265.00
6	141	Rural	116.00			New Construction	55/64014-00-002	KELSEYVILLE UNIFIED	KELSEYVILLE HIGH	Lake		\$ 3,000,000.00 \$	- \$	3,000,000.00
6	142	Suburban	120.50	99.00		New Construction	55/69583-00-003	MORGAN HILL UNIFIED	ANN SOBRATO HIGH	Santa Clara	04/10/2020	\$ 3,000,000.00 \$	- \$	3,000,000.00
6	143	Urban	120.00			New Construction	55/71175-00-006	MODESTO CITY HIGH	MODESTO HIGH	Stanislaus	04/01/2020	\$ 1,164,131.00 \$	- \$	1,164,131.00
6	144	Rural	114.50			New Construction	55/63529-00-020	KERN HIGH	ARVIN HIGH	Kern		\$ 2,080,999.00 \$	- \$	2,080,999.00
6	145	Suburban	120.50	92.00		New Construction	55/67124-00-005	MORENO VALLEY UNIFIED	VISTA DEL LAGO HIGH	Riverside	04/03/2020	\$ 2,800,000.00 \$	- \$	2,800,000.00
6	146	Urban	119.50			Modernization	59/61259-00-004	OAKLAND UNIFIED	FREMONT HIGH	Alameda		\$ 1,500,000.00 \$	- \$	1,500,000.00
6	147	Rural	114.00			New Construction	55/72686-00-002	ESPARTO UNIFIED	ESPARTO HIGH	Yolo		\$ 1,139,072.00 \$	- \$	1,139,072.00
6	148	Suburban	120.50	85.00		Modernization	59/67124-00-001	MORENO VALLEY UNIFIED	MARCH MOUNTAIN (CONT.)	Riverside		\$ 424,464.00 \$	- \$	424,464.00
6	149	Urban	119.00	96.00		Modernization	59/68338-08-001	SAN DIEGO UNIFIED TAHOE-TRUCKEE UNIFIED	SERRA SENIOR HIGH TRUCKEE HIGH SCHOOL	San Diego	04/01/2020	\$ 1,216,691.00 \$ \$ 1,314,477.00 \$	- \$	1,216,691.00
6	150	Suburban	112.50	81.00		New Comparation	55/66944-00-008		THOULEE THOIT OUT OUT OUT OUT	Placer	03/11/2020	\$ 1,314,477.00 \$ \$ 1.753.121.00 \$		1,314,477.00
6	151	Urban	120.00	93.00		New Construction New Construction	55/61150-00-002	CASTRO VALLEY UNIFIED ACALANES UNION HIGH	CASTRO VALLEY HIGH LAS LOMAS HIGH	Alameda Contra Costa		\$ 1,615,242.00 \$	- 5	1,753,121.00
6	152	Rural	112.50	79.00		New Construction	55/72686-00-003	ESPARTO UNIFIED	ESPARTO HIGH	Yolo		\$ 1,015,242.00 \$ \$ 1,225,748.00 \$	- \$	1,615,242.00
6	154	Suburban	119.50	89.00		New Construction	55/73437-00-006	COMPTON UNIFIED	COMPTON HIGH	Los Angeles		\$ 624,052.00 \$	- 5	624,052.00
6	155	Urban	118.00	90.00		Modernization	59/68346-00-002	SAN DIEGUITO UNION HIGH	LA COSTA CANYON HIGH	San Diego		\$ 673.860.00 \$	- 5	673.860.00
6	156	Rural	112.00	88.00		Modernization	59/75234-00-003	GOLDEN PLAINS UNIFIED	TRANQUILLITY HIGH	Fresno		\$ 1500,000,00 \$		1 500 000 00
6	157	Suburban	119.50	88.00		New Construction	55/76869-00-007	WISEBURN UNIFIED	DA VINCI COMMUNICATIONS HIGH	Los Angeles	06/24/2020	\$ 108.881.00 \$	- 5	108.881.00
6	158	Urban	118.00	89.00		Modernization	59/68338-00-029	SAN DIEGO UNIFIED	MIRA MESA SENIOR HIGH	San Diego	04/01/2020	\$ 1,034,980.00 \$	- 5	1,034,980.00
6	159	Rural	112.00	82.00		New Construction	55/62364-00-001	PARLIER UNIFIED	PARLIER HIGH	Fresno	03/30/2020	\$ 1.595.385.00 \$	- S	1.595.385.00
6	160	Suburban	119.50	87.00		New Construction	55/76869-00-006	WISEBURN UNIFIED	DA VINCI COMMUNICATIONS HIGH	Los Angeles	06/24/2020	\$ 153,133.00 \$	- S	153,133.00
6	161	Urban	117.00	100.00		New Construction	55/75523-00-006	PORTERVILLE UNIFIED	MONACHE HIGH	Tulare	03/04/2020	\$ 3,000,000.00 \$	- \$	3,000,000.00
6	162	Rural	109.50			New Construction	55/10116-00-001	GLENN COUNTY OFFICE OF EDUCATION	WILLIAM FINCH	Glenn	04/06/2020	\$ 1,073,463.00 \$	- \$	1,073,463.00
6	163	Suburban	119.00			New Construction	55/68452-00-006	VISTA UNIFIED	RANCHO BUENA VISTA HIGH	San Diego	06/22/2020	\$ 1,374,914.00 \$	- \$	1,374,914.00
6	164	Urban	117.00	88.00		Modernization	59/68346-00-003	SAN DIEGUITO UNION HIGH	TORREY PINES HIGH	San Diego	04/03/2020	\$ 1,067,835.00 \$	- \$	1,067,835.00
6	165	Rural	108.50			New Construction	55/70706-00-001	GEYSERVILLE UNIFIED	GEYSERVILLE NEW TECH ACADEMY	Sonoma		\$ 2,006,040.00 \$	- \$	2,006,040.00
6	166	Suburban	118.50	96.00		New Construction	55/64774-00-001	LYNWOOD UNIFIED	MARCO ANTONIO FIREBAUGH HIGH	Los Angeles	04/03/2020	\$ 600,000.00 \$	- \$	600,000.00
6	167	Urban	117.00	86.00		Modernization	59/68338-00-024	SAN DIEGO UNIFIED	SERRA SENIOR HIGH	San Diego		\$ 1,170,061.00 \$	- \$	1,170,061.00
6	168	Rural	107.00	79.00		Modernization	59/61820-00-002	DEL NORTE COUNTY UNIFIED	DEL NORTE HIGH	Del Norte		\$ 183,311.00 \$	- \$	183,311.00
6	169	Suburban	118.50	93.00		New Construction	55/68452-00-005	VISTA UNIFIED	RANCHO BUENA VISTA HIGH	San Diego		\$ 1,374,914.00 \$	- \$	1,374,914.00
6	170	Urban	117.00	83.00		Modernization	59/68338-00-033	SAN DIEGO UNIFIED	HOOVER SENIOR HIGH	San Diego		\$ 962,262.00 \$	- \$	962,262.00
6		Rural	107.00	76.00		New Construction	55/75523-00-007	PORTERVILLE UNIFIED	STRATHMORE HIGH	Tulare	00/20/2020	\$ 3,000,000.00 \$	- \$	3,000,000.00
6	172	Suburban Urban	118.50	90.00 91.00		New Construction Modernization	55/61796-01-005	WEST CONTRA COSTA UNIFIED	DE ANZA SENIOR HIGH	Contra Costa		\$ 1,348,434.00 \$	- 5	1,348,434.00
6	173	Rural	116.50	91.00		New Construction	59/68478-27-001 55/65136-00-003	SAN FRANCISCO UNIFIED WILLIAM S. HART UNION HIGH	MARSHALL (THURGOOD) ACADEMIC H CASTAIC HIGH	San Francisco Los Angeles	03/12/2020	\$ 1,246,541.00 \$ \$ 461.463.00 \$	- \$	1,246,541.00
0			106.50	83.00									- 5	
6	175	Suburban Urban	118.50	89.00		New Construction New Construction	55/73924-00-002	LOS ALAMITOS UNIFIED PLEASANTON UNIFIED	LOS ALAMITOS HIGH FOOTHILL HIGH	Orange Alameda	12/17/2019 06/26/2020	\$ 1,172,559.00 \$ \$ 2,000,000,00 \$	- 5	1,172,559.00
6	176	Rural	106.50	77.00		New Construction	55/75101-00-008 55/66944-00-009	TAHOE-TRUCKEE UNIFIED	SIERRA CONTINUATION HIGH	Placer		\$ 3,000,000.00 \$ \$ 260,535.00 \$	- 5	3,000,000.00 260,535.00
6	177	Suburban	118.50	88.00		New Construction	55/66944-00-009	CENTER JOINT UNIFIED	CENTER HIGH	Sacramento	03/18/2020	\$ 260,535.00 \$ \$ 1.370.529.00 \$	- 3	1.370.529.00
0	.//0	Gabarbarr	113.30	30.00		New Construction	33113813-00-003	CENTER JOINT ONITIED	GENTENTION	Jacraniento	TOTAL	\$ 274.590.495.00 \$ 12.380.3		286.970.800.00
											TOTAL	# 214,000,400.00 \$ 12,360,5	100.00 ą	200,970,800.00

ATTACHMENT A2 Career Technical Education Facilities Program Workload List

State Allocation Board Meeting, September 30, 2020

Funding Cycle	<u>Locale</u>	CTE Score	Weighted Scores	Prior CTEFP Funding Y/N	CTEFP Funding Type	Application Number	District/ Joint Powers Authority	<u>Site Name</u>	<u>County</u>	Received Date	REQUESTED STATE GRANT	<u>REQUESTED</u> STATE LOAN	TOTAL ESTIMATED STATE GRANT
6	Urban	116.50	85.00		New Construction	55/69468-00-001	FREMONT UNION HIGH	HOMESTEAD HIGH	Santa Clara	06/24/2020	\$ 1,148,679.00	\$ -	\$ 1,148,679.00
6	Rural	105.50			New Construction	55/62430-00-002	SELMA UNIFIED	SELMA HIGH	Fresno	04/10/2020	\$ 2,980,536.00	\$ -	\$ 2,980,536.00
6	Suburban Urban	118.00 116.00	90.00		Modernization New Construction	59/67090-00-006	JURUPA UNIFIED	JURUPA VALLEY HIGH	Riverside	04/06/2020	\$ 62,830.00	\$ - \$ -	\$ 62,830.00
6	Rural	105.00	82.00		Modernization	55/68338-00-005 59/61820-00-001	SAN DIEGO UNIFIED DEL NORTE COUNTY UNIFIED	MORSE SENIOR HIGH DEL NORTE HIGH	San Diego Del Norte	04/01/2020 02/20/2020	\$ 3,000,000.00 \$ 152,781.00	\$ - \$ -	\$ 3,000,000.00 \$ 152,781.00
6	Suburban	118.00	89.00		New Construction	55/67314-00-014	ELK GROVE UNIFIED	PLEASANT GROVE HIGH	Sacramento	04/03/2020	\$ 935,792.00	ş - \$ -	\$ 935,792.00
6	Urban	116.00	86.00		New Construction	55/68585-00-003	LODI UNIFIED	BEAR CREEK HIGH	San Joaquin	03/31/2020	\$ 1,834,512.00	\$ -	\$ 1,834,512.00
6	Rural	105.00	80.00		New Construction	55/75028-00-002	MOUNTAIN VALLEY UNIFIED	HAYFORK HIGH	Trinity	03/18/2020	\$ 3,000,000.00	\$-	\$ 3,000,000.00
6	Suburban	118.00	85.00		New Construction	55/70524-00-003	BENICIA UNIFIED	BENICIA HIGH	Solano	12/11/2019	\$ 2,783,347.00	\$ -	\$ 2,783,347.00
6	Urban	115.50	88.00		New Construction	55/73643-00-004	TUSTIN UNIFIED	LEGACY MAGNET ACADEMY	Orange	03/09/2020	\$ 3,000,000.00	ş -	\$ 3,000,000.00
6	Rural Suburban	105.00 118.00	79.00 84.00		New Construction Modernization	55/67181-00-001 59/73973-00-004	PALO VERDE UNIFIED CENTER JOINT UNIFIED	PALO VERDE HIGH CENTER HIGH	Riverside Sacramento	04/06/2020 12/06/2019	\$ 3,000,000.00 \$ 280,817.00	\$ - e	\$ 3,000,000.00 \$ 280,817.00
6	Urban	115.50	84.00		Modernization	59/68338-00-023	SAN DIEGO UNIFIED	LA JOLLA SENIOR HIGH	San Diego	04/01/2020	\$ 744,868.00	s -	\$ 744,868.00
6	Rural	105.00	77.00		New Construction	55/62430-00-003	SELMA UNIFIED	SELMA HIGH	Fresno	04/10/2020	\$ 3,000,000.00	\$ -	\$ 3,000,000.00
6	Suburban	117.00	91.00		New Construction	55/64352-00-009	CENTINELA VALLEY UNION HIGH	HAWTHORNE HIGH	Los Angeles	04/06/2020	\$ 1,393,286.00	\$-	\$ 1,393,286.00
6	Urban	115.00			Modernization	59/64568-00-003	GLENDALE UNIFIED	HOOVER (HERBERT) SENIOR HIGH	Los Angeles	04/03/2020	\$ 303,570.00	\$ -	\$ 303,570.00
6	Suburban	117.00	87.00		New Construction	55/61796-04-003	WEST CONTRA COSTA UNIFIED	PINOLE VALLEY HIGH	Contra Costa	03/27/2020	\$ 1,206,614.00	ş -	\$ 1,206,614.00
6	Urban Suburban	114.50 116.50			New Construction New Construction	55/64733-00-030 55/67033-00-003	LOS ANGELES UNIFIED CORONA-NORCO UNIFIED	BOYLE HEIGHTS STEM HIGH ROOSEVELT HIGH	Los Angeles Riverside	06/30/2020 04/01/2020	\$ 2,068,338.00 \$ 1,787,158.00	ş -	\$ 2,068,338.00 \$ 1,787,158.00
6	Urban	113.50			New Construction	55/64725-05-004	LONG BEACH UNIFIED	MILLIKAN SENIOR HIGH	Los Angeles	06/02/2020	\$ 1,787,158.00 \$ -	\$ -	\$ 1,787,158.00
6	Suburban	116.00			New Construction	55/61796-04-002	WEST CONTRA COSTA UNIFIED	PINOLE VALLEY HIGH	Contra Costa	03/27/2020	\$ 1,201,883.00	\$ -	\$ 1,201,883.00
6	Urban	113.00			Modernization	59/72652-00-001	VENTURA UNIFIED	VENTURA HIGH	Ventura	05/06/2020	\$ 1,243,874.00	\$ -	\$ 1,243,874.00
6	Suburban	115.00			New Construction	55/75713-00-003	ALHAMBRA UNIFIED	MARK KEPPEL HIGH	Los Angeles	03/16/2020	\$ 2,201,792.00	\$ -	\$ 2,201,792.00
6	Urban	111.50	92.00		Modernization	59/72652-00-002	VENTURA UNIFIED	VENTURA HIGH	Ventura	05/06/2020	\$ 762,547.00	\$ -	\$ 762,547.00
6	Suburban	114.50	91.00		New Construction	55/72603-00-003	SIMI VALLEY UNIFIED	SANTA SUSANA HIGH	Ventura	06/30/2020	\$ 3,000,000.00	\$ -	\$ 3,000,000.00
6	Urban Suburban	111.50 114.50	80.00 86.00	N	New Construction New Construction	55/69401-00-013 55/73437-00-004	CAMPBELL UNION HIGH COMPTON UNIFIED	LEIGH HIGH COMPTON HIGH	Santa Clara	06/29/2020 06/25/2020	\$ 2,397,889.00 \$ 3,000,000.00	\$ 2,397,889.00	\$ 4,795,778.00 \$ 3.000.000.00
6	Urban	114.50	76.00	N	New Construction	55/66670-00-004	SANTA ANA UNIFIED	SEGERSTROM HIGH	Los Angeles Orange	03/31/2020	\$ 3,000,000.00	\$ - \$	\$ 3,000,000.00
6	Suburban	114.50	86.00	N	New Construction	55/73973-00-002	CENTER JOINT UNIFIED	CENTER HIGH	Sacramento	03/18/2020	\$ 2,247,127.00	ş -	\$ 2,247,127,00
6	Urban	111.00	82.00		Modernization	59/68338-00-028	SAN DIEGO UNIFIED	LINCOLN HIGH SCHOOL	San Diego	04/01/2020	\$ 636,004.00	\$ -	\$ 636,004.00
6	Suburban	114.00	82.00		Modernization	59/67447-00-004	SAN JUAN UNIFIED	DEL CAMPO HIGH	Sacramento	03/26/2020	\$ 908,534.00	\$ -	\$ 908,534.00
6	Urban	111.00	80.00		New Construction	55/69401-00-014	CAMPBELL UNION HIGH	WESTMONT HIGH	Santa Clara	06/29/2020	\$ 2,472,522.00	\$ 2,472,522.00	\$ 4,945,044.00
6	Suburban	114.00	79.00		New Construction	55/67033-00-002	CORONA-NORCO UNIFIED	ELEANOR ROOSEVELT HIGH	Riverside	04/01/2020	\$ 1,833,277.00	\$ -	\$ 1,833,277.00
6	Urban	110.50 113.50	87.00		Modernization	59/68338-00-030	SAN DIEGO UNIFIED	LINCOLN HIGH SCHOOL	San Diego	04/01/2020	\$ 619,549.00	ş -	\$ 619,549.00
6	Suburban Urban	113.50	87.00		New Construction Modernization	55/67439-00-002 59/72652-00-003	SACRAMENTO CITY UNIFIED VENTURA UNIFIED	ROSEMONT HIGH VENTURA HIGH	Sacramento Ventura	06/29/2020 05/06/2020	\$ 1,250,000.00 \$ 777,650.00	s -	\$ 1,250,000.00 \$ 777,650.00
6	Suburban	113.50	86.00		New Construction	55/61796-04-001	WEST CONTRA COSTA UNIFIED	PINOLE VALLEY HIGH	Contra Costa	03/27/2020	\$ 2,003,776.00	ş - S -	\$ 2,003,776.00
6	Urban	108.50			New Construction	55/64733-00-029	LOS ANGELES UNIFIED	GRANT (ULYSSES S.) SENIOR HIGH	Los Angeles	06/30/2020	\$ 2,842,443.00	\$ -	\$ 2,842,443.00
6	Suburban	113.00	77.00		New Construction	55/64352-00-007	CENTINELA VALLEY UNION HIGH	HAWTHORNE HIGH	Los Angeles	03/30/2020	\$ 1,881,729.00	\$ -	\$ 1,881,729.00
6	Urban	107.50	80.00		New Construction	55/66431-05-001	ANAHEIM UNION HIGH	MAGNOLIA HIGH	Orange	04/03/2020	\$ 1,316,065.00	\$-	\$ 1,316,065.00
6	Suburban	112.00			Modernization	59/64774-00-003	LYNWOOD UNIFIED	LYNWOOD HIGH	Los Angeles	04/03/2020	\$ 675,000.00	\$ -	\$ 675,000.00
6	Urban	107.50	77.00		New Construction	55/68650-00-001	RIPON UNIFIED	RIPON HIGH	San Joaquin	03/31/2020	\$ 1,582,695.00	\$ -	\$ 1,582,695.00
6	Suburban Urban	111.50 107.00	84.00		Modernization New Construction	59/68130-00-005 55/75101-00-007	GROSSMONT UNION HIGH PLEASANTON UNIFIED	MT. MIGUEL HIGH FOOTHILL HIGH	San Diego Alameda	03/03/2020 06/26/2020	\$ 1,399,749.00 \$ 3,000,000.00	\$ - ¢	\$ 1,399,749.00 \$ 3,000,000.00
6	Suburban	111.50	80.00		New Construction	55/69401-00-015	CAMPBELL UNION HIGH	PROSPECT HIGH	Santa Clara	06/29/2020	\$ 2,455,157.00	\$ 2,455,157.00	\$ 4,910,313.00
6	Urban	107.00	80.00		Modernization	59/68338-00-034	SAN DIEGO UNIFIED	CRAWFORD SENIOR HIGH	San Diego	04/01/2020	\$ 1,251,938.00	\$ -	\$ 1,251,938.00
6	Suburban	110.50	82.00		Modernization	59/75242-00-001	VAL VERDE UNIFIED	RANCHO VERDE HIGH	Riverside	06/30/2020	\$ 224,132.00	\$ -	\$ 224,132.00
6	Urban	106.00	91.00		Modernization	59/72652-00-004	VENTURA UNIFIED	BUENA HIGH	Ventura	05/06/2020	\$ 1,050,526.00	\$ -	\$ 1,050,526.00
6	Suburban	110.50	80.00		New Construction	55/73973-00-004	CENTER JOINT UNIFIED	CENTER HIGH	Sacramento	03/18/2020	\$ 1,856,948.00	\$ -	\$ 1,856,948.00
6	Urban	106.00	82.00 87.00		Modernization	59/68338-00-027	SAN DIEGO UNIFIED	HOOVER SENIOR HIGH	San Diego	04/01/2020	\$ 1,418,508.00	Ş -	\$ 1,418,508.00
6	Suburban Urban	110.00 105.00	87.00		New Construction New Construction	55/75093-00-002 55/64725-00-009	DUBLIN UNIFIED LONG BEACH UNIFIED	DUBLIN HIGH JORDAN HIGH	Alameda Los Angeles	06/30/2020 04/17/2020	\$ 265,505.00 \$ 3,000,000.00	ş - \$ -	\$ 265,505.00 \$ 3,000,000.00
6	Suburban	110.00	80.00		New Construction	55/73437-00-005	COMPTON UNIFIED	COMPTON HIGH	Los Angeles	06/25/2020	\$ 2,384,231.00	ş - \$ -	\$ 2,384,231.00
6	Urban	105.00	77.00		Modernization	59/68338-00-036	SAN DIEGO UNIFIED	KEARNY SCT	San Diego	04/01/2020	\$ 1,498,092.00	\$ -	\$ 1,498,092.00
6	Suburban	108.50	87.00		New Construction	55/64451-00-005	DOWNEY UNIFIED	WARREN HIGH	Los Angeles	03/24/2020	\$ 3,000,000.00	\$-	\$ 3,000,000.00
6	Urban	105.00	73.00		New Construction	55/68809-00-002	SAN LUIS COASTAL UNIFIED	SAN LUIS OBISPO HIGH	San Luis Obispo	03/03/2020	\$ 3,000,000.00	\$ -	\$ 3,000,000.00
6	Suburban	108.50	86.00		Modernization	59/69823-00-003	SANTA CRUZ CITY HIGH	SOQUEL HIGH	Santa Cruz	04/01/2020	\$ 372,071.00	\$ -	\$ 372,071.00
6	Suburban Suburban	108.50 108.50	84.00 80.00		New Construction Modernization	55/69583-00-004 59/68700-00-003	MORGAN HILL UNIFIED ATASCADERO UNIFIED	ANN SOBRATO HIGH ATASCADERO HIGH	Santa Clara San Luis Obispo	04/10/2020 03/31/2020	\$ 3,000,000.00 \$ 919,970.00	> - ¢	\$ 3,000,000.00 \$ 919,970.00
6	Suburban	108.50	60.00		New Construction	55/64451-00-004	DOWNEY UNIFIED	WARREN HIGH	Los Angeles	03/24/2020	\$ 3,000,000.00		\$ 3,000,000.00
6	Suburban	107.50			New Construction	55/61721-00-003	LIBERTY UNION HIGH	FREEDOM HIGH	Contra Costa	04/03/2020	\$ 1,166,863.00	\$ -	\$ 1,166,863.00
6	Suburban	107.00			New Construction	55/68452-00-004	VISTA UNIFIED	VISTA HIGH	San Diego	06/22/2020	\$ 3,000,000.00	\$ -	\$ 3,000,000.00
6	Suburban	106.50			New Construction	55/75093-00-003	DUBLIN UNIFIED	DUBLIN HIGH	Alameda	06/30/2020	\$ 312,724.00	\$-	\$ 312,724.00
6	Suburban	106.00			New Construction	55/64212-00-001	ABC UNIFIED	ARTESIA HIGH	Los Angeles	04/02/2020	\$ 2,673,655.00	\$ -	\$ 2,673,655.00
6	Suburban	105.50	81.00		Modernization	59/74021-00-002	MISSION VALLEY ROP	MISSION VALLEY ROCP	Alameda	02/11/2020	\$ 450,000.00	\$ -	\$ 450,000.00
6	Suburban	105.50	76.00 82.00		New Construction	55/69310-00-005	SANTA MARIA JOINT UNION HIGH	RIGHETTI (ERNEST) HIGH	Santa Barbara	06/29/2020	\$ 1,466,944.00	\$ - \$ -	\$ 1,466,944.00
6	Suburban Suburban	105.00 105.00	82.00		Modernization New Construction	59/74401-00-001 55/64451-00-006	IMPERIAL VALLEY ROP DOWNEY UNIFIED	IMPERIAL VALLEY ROP WARREN HIGH	Imperial Los Angeles	03/19/2020 03/24/2020	\$ 261,000.00 \$ 3,000,000.00	ş - \$ -	\$ 261,000.00 \$ 3,000,000.00
6	Suburban	105.00	76.00		New Construction	55/71217-00-003	PATTERSON JOINT UNIFIED	PATTERSON HIGH	Stanislaus	06/16/2020	\$ 2,999,965.00	ş - \$ -	\$ 2,999,965.00
6	Suburban	105.00	72.00		New Construction	55/68700-00-002	ATASCADERO UNIFIED	ATASCADERO HIGH	San Luis Obispo	04/01/2020	\$ 2,180,967.00	\$ -	\$ 2,180,967.00
6	Suburban	105.00	70.00		New Construction	55/68700-00-003	ATASCADERO UNIFIED	ATASCADERO HIGH	San Luis Obispo	04/01/2020	\$ 532,386.00	\$-	\$ 532,386.00
										TOTAL	\$ 121,678,815.00	\$ 7,325,568.00	\$ 129,004,382.00

NOTE: Final funding order for tied applications to be determined at a later date.

ATTACHMENT B

AUTHORITY REFERENCE

EC Section 101122(a)(4) states: "The amount of five hundred million dollars (\$500,000,000) for facilities for career technical education programs pursuant to Article 13 (commencing with Section 17078.70) of Chapter 12.5 of Part 10 of Division 1 of Title 1."

SFP Regulation Section 1859.193(d) states in part:

If an applicant meets the eligibility criteria in Section 1859.192, but does not have the necessary approvals from the [Division of the State Architect] and/or the [California Department of Education] CDE at the time of Apportionment, the Board may apportion funds for the Career Technical Education Facilities Project and reserve them for a period of up to 12 months. The grant amount to be reserved for the project will be the maximum funding as determined above in (a), (b), or (c).

SFP Regulation Section 1859.196(d) states in part:

(d) For the third and any subsequent cycles, the Board shall apportion funds regardless of Service Region.

(1) Funds shall be apportioned to the highest ranked project in each locale. In order to continue this funding process, one project from each locale must be apportioned. If there are no applications in a given locale(s), projects will be apportioned in the remaining locale(s).

(2) The process will continue until the applications or funds are exhausted, whichever comes first.

(3) In the event two or more applications have the same career technical education plan score, the Board shall approve the applications in the following order:

(A) The application with the highest total score in all weighted areas of the career technical education plan score identified in Education Code Section 17078.72(j).
(B) The applicant without a Career Technical Education Facilities Project in the immediate prior funding cycle or without an Approved Application for Career Technical Education Facilities Project Funding that will receive funding in the current cycle.

(C) After the above criteria have been applied, a lottery system may be used to determine the final funding order.

(e) If an Approved Application for Career Technical Education Facilities Project Funding within any funding cycle cannot be fully apportioned because insufficient funding is available, the applicant may either accept the available funding as the full and final apportionment for the project or refuse funding entirely. If funding is refused, the Board shall consider funding the next project eligible for an apportionment pursuant to this Section.

(f) For any Approved Application for Career Technical Education Facilities Project Funding not apportioned pursuant to this Section, the application shall be returned to the applicant. An Approved Application for Career Technical Education Facilities Project Funding returned to the applicant may be resubmitted during a subsequent application acceptance period identified in Section 1859.191, provided the application meets the eligibility criteria in Section 1859.192.

Note: Authority cited: Sections 17070.35 and 17078.72(k), Education Code. Reference: Section 17078.72, Education Code.

(Rev. 1) **Career Technical Education Facilities Program – Grant Approval**

GRANT DATA

APPLICANT DATA

Application No:	59/67124-00-003	Site Name:	Canyon Springs High
County:	Riverside	Industry Sector:	Information and Communication
Applicant:	Moreno Valley Unified		Technologies
	·	Pathway:	Information Support and Services

PROJECT DATA

Type of Project:	Modernization	Eligible Project Costs (50%)	
Reservation of Funds:	Yes	Construction:	\$913,814.00
Loan Requested:	No	Equipment:	156,104.00
Qualifying SFP Project:	N/A	Site Development:	0.00
Number of CTE Classrooms:	2	SFP Deduction:	0.00
SFP Classroom Allowance		Total State Share (50%)	1,069,918.00
Deduction:	N/A	District Share (50%)	1,069,918.00
		Total Project Costs	\$2,139,836.00

PROJECT FINANCIING

	Fund Code	Proposition	
<u>State Share (50%)</u> This Project	957-600	1D	\$1,069,918.00
<u>District Share (50%)</u> Cash Contribution State Loan			1,069,918.00
Total Project Cost		_	\$2,139,836.00

Funding Source(s): Proposition 1D Bonds/2006-Nov.

Pursuant to the Board's action on March 11, 2009, this application is presented for unfunded approval and placement on the Unfunded List (Lack of AB 55 Loans). This approval does not constitute a guarantee or commitment of future State funding.

Pursuant to School Facility Program Regulation Section 1859.90.4, the applicant is required to submit a signed Grant Agreement for the project prior to or concurrent with a request for the release of funds.

Pursuant to School Facility Program Regulation Section 1859.199, the State portion of any and all project savings realized from the funding of a Career Technical Education Facilities Program project must be returned to the State.

The Applicant shall ensure that it is in compliance with all applicable laws, regulations and certifications it made on the program forms.

The Applicant is responsible for ensuring that the project is compliant with Prevailing Wage Monitoring and/or Labor Compliance Program requirements at the time construction contracts are executed and/or construction commenced.

The Applicant has requested a Reservation of Funds. Pursuant to School Facility Program Regulation Section 1859.197, the Applicant is required to submit the California Department of Education plan approval and the Division of the State Architect approved plans and specifications to the Office of Public School Construction within 12 months of receiving an Apportionment. If this requirement is not met, the Apportionment will be rescinded without further Board action.

Application No:	55/70532-00-003	Site Name:	Dixon High
County:	Solano	Industry Sector:	Agriculture and Natural Resources
Applicant:	Dixon Unified	Pathway:	Ornamental Horticulture; Agriscience; Agricultural Mechanics

PROJECT DATA

GRANT DATA

Type of Project:	New Construction	Eligible Project Costs (50%)	
Reservation of Funds:	Yes	Construction:	\$888,690.00
Loan Requested:	No	Equipment:	0.00
Qualifying SFP Project:	N/A	Site Development:	237,750.00
Number of CTE Classrooms:	3	SFP Deduction:	0.00
SFP Classroom Allowance		Total State Share (50%)	1,126,440.00
Deduction:	N/A	District Share (50%)	1,126,440.00
		Total Project Costs	\$2,252,880.00

PROJECT FINANCIING

	Fund Code	Proposition	
<u>State Share (50%)</u> This Project	957-600	1D	\$1,126,440.00
<u>District Share (50%)</u> Cash Contribution State Loan			1,126,440.00
Total Project Cost			\$2,252,880.00

Funding Source(s): Proposition 1D Bonds/2006-Nov.

Pursuant to the Board's action on March 11, 2009, this application is presented for unfunded approval and placement on the Unfunded List (Lack of AB 55 Loans). This approval does not constitute a guarantee or commitment of future State funding.

Pursuant to School Facility Program Regulation Section 1859.90.4, the applicant is required to submit a signed Grant Agreement for the project prior to or concurrent with a request for the release of funds.

Pursuant to School Facility Program Regulation Section 1859.199, the State portion of any and all project savings realized from the funding of a Career Technical Education Facilities Program project must be returned to the State.

The Applicant shall ensure that it is in compliance with all applicable laws, regulations and certifications it made on the program forms.

The Applicant is responsible for ensuring that the project is compliant with Prevailing Wage Monitoring and/or Labor Compliance Program requirements at the time construction contracts are executed and/or construction commenced.

Application No:	59/65466-00-002	Site Name:	Terra Linda High
County:	Marin	Industry Sector:	Information and Communication
Applicant:	San Rafael City High		Technologies
		Pathway(s):	Games and Simulation

<u>GRANT DATA</u>

Type of Project:	Modernization	Eligible Project Costs (50%)	
Reservation of Funds:	Yes	Construction:	\$1,263,960.00
Loan Requested:	No	Equipment:	87,099.00
Qualifying SFP Project:	n/a	Site Development:	0.00
Number of CTE Classrooms:	3	SFP Deduction:	0.00
SFP Classroom Allowance		Total State Share (50%)	1,351,059.00
Deduction:	n/a	District Share (50%)	1,351,059.00
		Total Project Costs	\$2,702,118.00

PROJECT FINANCIING

	Fund Code	Proposition	
<u>State Share (50%)</u> This Project	957-600	1D	\$1,351,059.00
<u>District Share (50%)</u> Cash Contribution			1,351,059.00
State Loan Total Project Cost		—	\$2,702,118.00

Funding Source(s): Proposition 1D Bonds/2006-Nov.

PROJECT DATA

Pursuant to the Board's action on March 11, 2009, this application is presented for unfunded approval and placement on the Unfunded List (Lack of AB 55 Loans). This approval does not constitute a guarantee or commitment of future State funding.

Pursuant to School Facility Program Regulation Section 1859.90.4, the applicant is required to submit a signed Grant Agreement for the project prior to or concurrent with a request for the release of funds.

Pursuant to School Facility Program Regulation Section 1859.199, the State portion of any and all project savings realized from the funding of a Career Technical Education Facilities Program project must be returned to the State.

The Applicant shall ensure that it is in compliance with all applicable laws, regulations and certifications it made on the program forms.

The Applicant is responsible for ensuring that the project is compliant with Prevailing Wage Monitoring and/or Labor Compliance Program requirements at the time construction contracts are executed and/or construction commenced.

Application No:	59/67124-00-002	Site Name:	Moreno Valley High
County:	Riverside	Industry Sector:	Manufacturing and Product
Applicant:	Moreno Valley Unified		Development
	•	Pathway:	Welding and Materials Joining

<u>GRANT DATA</u>

Type of Project:	Modernization	Eligible Project Costs (50%)	
Reservation of Funds:	Yes	Construction:	\$572,022.00
Loan Requested:	No	Equipment:	527,945.00
Qualifying SFP Project:	N/A	Site Development:	0.00
Number of CTE Classrooms:	2	SFP Deduction:	0.00
SFP Classroom Allowance		Total State Share (50%)	1,099,967.00
Deduction:	N/A	District Share (50%)	1,099,967.00
		Total Project Costs	\$2,199,934.00

PROJECT FINANCIING

	Fund Code	Proposition	
<u>State Share (50%)</u> This Project	957-600	1D	\$1,099,967.00
<u>District Share (50%)</u> Cash Contribution State Loan			1,099,967.00
Total Project Cost			2,199,934.00

Funding Source(s): Proposition 1D Bonds/2006-Nov.

PROJECT DATA

Pursuant to the Board's action on March 11, 2009, this application is presented for unfunded approval and placement on the Unfunded List (Lack of AB 55 Loans). This approval does not constitute a guarantee or commitment of future State funding.

Pursuant to School Facility Program Regulation Section 1859.90.4, the applicant is required to submit a signed Grant Agreement for the project prior to or concurrent with a request for the release of funds.

Pursuant to School Facility Program Regulation Section 1859.199, the State portion of any and all project savings realized from the funding of a Career Technical Education Facilities Program project must be returned to the State.

The Applicant shall ensure that it is in compliance with all applicable laws, regulations and certifications it made on the program forms.

The Applicant is responsible for ensuring that the project is compliant with Prevailing Wage Monitoring and/or Labor Compliance Program requirements at the time construction contracts are executed and/or construction commenced.

Application No:	55/75283-00-001	Site Name:	Natomas High
County:	Sacramento	Industry Sector	Building and Construction Trades
Applicant:	Natomas Unified	Pathway:	Residential and Commercial Construction

PROJECT DATA

GRANT DATA

Type of Project:	New Construction	Eligible Project Costs (50%)	
Reservation of Funds:	Yes	Construction:	\$2,041,241.00
Loan Requested:	No	Equipment:	68,499.00
Qualifying SFP Project:	N/A	Site Development:	0.00
Number of CTE Classrooms:	2	SFP Deduction:	0.00
SFP Classroom Allowance		Total State Share (50%)	2,109,740.00
Deduction:	N/A	District Share (50%)	2,109,740.00
		Total Project Costs	\$4,219,480.00

PROJECT FINANCIING

	Fund Code	Proposition	
<u>State Share (50%)</u> This Project	957-600	1D	\$2,109,740.00
District Share (50%) Cash Contribution			2,109,740.00
State Loan Total Project Cost		_	\$4,219,480.00

Funding Source(s): Proposition 1D Bonds/2006-Nov.

Pursuant to the Board's action on March 11, 2009, this application is presented for unfunded approval and placement on the Unfunded List (Lack of AB 55 Loans). This approval does not constitute a guarantee or commitment of future State funding.

Pursuant to School Facility Program Regulation Section 1859.90.4, the applicant is required to submit a signed Grant Agreement for the project prior to or concurrent with a request for the release of funds.

Pursuant to School Facility Program Regulation Section 1859.199, the State portion of any and all project savings realized from the funding of a Career Technical Education Facilities Program project must be returned to the State.

The Applicant shall ensure that it is in compliance with all applicable laws, regulations and certifications it made on the program forms.

The Applicant is responsible for ensuring that the project is compliant with Prevailing Wage Monitoring and/or Labor Compliance Program requirements at the time construction contracts are executed and/or construction commenced.

Application No:	55/66357-00-001	Site Name:	Silver Springs Continuation High
County:	Nevada	Industry Sector:	Building and Construction Trades
Applicant:	Nevada County Union High	Pathway(s):	Residential and Commercial Construction

PROJECT DATA

<u>GRANT DATA</u>

Type of Project:	New Construction	Eligible Project Costs (50%)	
Reservation of Funds:	Yes	Construction:	\$1,182,648.00
Loan Requested:	No	Equipment:	0.00
Qualifying SFP Project:	N/A	Site Development:	0.00
Number of CTE Classrooms:	1	SFP Deduction:	0.00
SFP Classroom Allowance		Total State Share (50%)	1,182,648.00
Deduction:	N/A	District Share (50%)	1,182,648.00
		Total Project Costs	\$2,365,296.00

PROJECT FINANCIING

	Fund Code	Proposition	
<u>State Share (50%)</u> This Project	957-600	1D	\$1,182,648.00
<u>District Share (50%)</u> Cash Contribution State Loan			1,182,648.00
Total Project Cost		_	\$2,365,296.00

Funding Source(s): Proposition 1D Bonds/2006-Nov.

Pursuant to the Board's action on March 11, 2009, this application is presented for unfunded approval and placement on the Unfunded List (Lack of AB 55 Loans). This approval does not constitute a guarantee or commitment of future State funding.

Pursuant to School Facility Program Regulation Section 1859.90.4, the applicant is required to submit a signed Grant Agreement for the project prior to or concurrent with a request for the release of funds.

Pursuant to School Facility Program Regulation Section 1859.199, the State portion of any and all project savings realized from the funding of a Career Technical Education Facilities Program project must be returned to the State.

The Applicant shall ensure that it is in compliance with all applicable laws, regulations and certifications it made on the program forms.

The Applicant is responsible for ensuring that the project is compliant with Prevailing Wage Monitoring and/or Labor Compliance Program requirements at the time construction contracts are executed and/or construction commenced.

APPLICANT DATA

Application No:	55/67124-00-004	Site Name:	Moreno Valley High
County:	Riverside	Industry Sector	: Hospitality, Tourism, and Recreation
Applicant:	Moreno Valley Unified	Pathway:	Food Service and Hospitality

PROJECT DAT	<u>A</u>	<u>GRANT DATA</u>	
Type of Project:	New Construction	Eligible Project Costs (50%)	
Reservation of Funds:	Yes	Construction:	\$1,414,653.00
Loan Requested:	No	Equipment:	221,181.00
Qualifying SFP Project:	N/A	Site Development:	0.00
Number of CTE Classrooms:	3	SFP Deduction:	0.00
SFP Classroom Allowance		Total State Share (50%)	1,635,834.00
Deduction:	N/A	District Share (50%)	1,635,834.00
		Total Project Costs	\$3,271,668.00

PROJECT FINANCIING

	Fund Code	Proposition	
<u>State Share (50%)</u> This Project	957-600	1D	\$1,635,834.00
District Share (50%) Cash Contribution			1,635,834.00
State Loan Total Project Cost			\$3,271,668.00

Funding Source(s): Proposition 1D Bonds/2006-Nov.

Pursuant to the Board's action on March 11, 2009, this application is presented for unfunded approval and placement on the Unfunded List (Lack of AB 55 Loans). This approval does not constitute a guarantee or commitment of future State funding.

Pursuant to School Facility Program Regulation Section 1859.90.4, the applicant is required to submit a signed Grant Agreement for the project prior to or concurrent with a request for the release of funds.

Pursuant to School Facility Program Regulation Section 1859.199, the State portion of any and all project savings realized from the funding of a Career Technical Education Facilities Program project must be returned to the State.

The Applicant shall ensure that it is in compliance with all applicable laws, regulations and certifications it made on the program forms.

The Applicant is responsible for ensuring that the project is compliant with Prevailing Wage Monitoring and/or Labor Compliance Program requirements at the time construction contracts are executed and/or construction commenced.

Application No:	55/62265-00-004	Site Name:	Reedley High
County:	Fresno	Industry Sector:	Education, Child Development,
Applicant:	Kings Canyon Joint Unified		Family Service
		Pathway:	Child Development

GRANT DATA

Type of Project:	New Construction
Reservation of Funds:	Yes
Loan Requested:	No
Qualifying SFP Project:	N/A
Number of CTE Classrooms:	1
SFP Classroom Allowance	
Deduction:	N/A

PROJECT DATA

<u>Eligible Project Costs (50%)</u>	
Construction:	\$625,104.00
Equipment:	11,051.00
Site Development:	1,093,343.00
SFP Deduction:	0.00
Total State Share (50%)	1,729,498.00
District Share (50%)	1,729,498.00
Total Project Costs	\$3,458,996.00

PROJECT FINANCIING

	Fund Code	Proposition	
<u>State Share (50%)</u> This Project	951-600	51	\$1,729,498.00
<u>District Share (50%)</u> Cash Contribution State Loan			1,729,498.00
Total Project Cost		_	\$3,458,996.00

Funding Source(s): Proposition 51 Bonds/2016-Nov.

Pursuant to the Board's action on March 11, 2009, this application is presented for unfunded approval and placement on the Unfunded List (Lack of AB 55 Loans). This approval does not constitute a guarantee or commitment of future State funding.

Pursuant to School Facility Program Regulation Section 1859.90.4, the applicant is required to submit a signed Grant Agreement for the project prior to or concurrent with a request for the release of funds.

Pursuant to School Facility Program Regulation Section 1859.199, the State portion of any and all project savings realized from the funding of a Career Technical Education Facilities Program project must be returned to the State.

The Applicant shall ensure that it is in compliance with all applicable laws, regulations and certifications it made on the program forms.

The Applicant is responsible for ensuring that the project is compliant with Prevailing Wage Monitoring and/or Labor Compliance Program requirements at the time construction contracts are executed and/or construction commenced.

Application No:	55/75283-00-002	Site Name:	Inderkum High
County:	Sacramento	Industry Sector:	Public Services
Applicant:	Natomas Unified	Pathway:	Public Safety

PROJECT DATA

GRANT DATA

Type of Project:	New Construction	Eligible Project Costs (50%)	
Reservation of Funds:	Yes	Construction:	\$3,000,000.00
Loan Requested:	No	Equipment:	0.00
Qualifying SFP Project:	N/A	Site Development:	0.00
Number of CTE Classrooms:	2	SFP Deduction:	0.00
SFP Classroom Allowance		Total State Share (50%)	3,000,000.00
Deduction:	N/A	District Share (50%)	3,000,000.00
		Total Project Costs	\$6,000,000.00

PROJECT FINANCIING

	Fund Code	Proposition	
<u>State Share (50%)</u> This Project	957-600	1D	\$3,000,000.00
District Share (50%) Cash Contribution			3,000,000.00
State Loan Total Project Cost		_	\$6,000,000.00

Funding Source(s): Proposition 1D Bonds/2006-Nov.

Pursuant to the Board's action on March 11, 2009, this application is presented for unfunded approval and placement on the Unfunded List (Lack of AB 55 Loans). This approval does not constitute a guarantee or commitment of future State funding.

Pursuant to School Facility Program Regulation Section 1859.90.4, the applicant is required to submit a signed Grant Agreement for the project prior to or concurrent with a request for the release of funds.

Pursuant to School Facility Program Regulation Section 1859.199, the State portion of any and all project savings realized from the funding of a Career Technical Education Facilities Program project must be returned to the State.

The Applicant shall ensure that it is in compliance with all applicable laws, regulations and certifications it made on the program forms.

The Applicant is responsible for ensuring that the project is compliant with Prevailing Wage Monitoring and/or Labor Compliance Program requirements at the time construction contracts are executed and/or construction commenced.

Application No:	59/62687-00-007	Site Name:	Arcata High
County:	Humboldt	Industry Sector:	Agriculture and Natural Resources
Applicant:	Northern Humboldt Union High	Pathway(s):	Agriscience

PROJECT DATA	<u>.</u>	<u>GRANT DATA</u>	
Type of Project:	Modernization	Eligible Project Costs (50%)	
Reservation of Funds:	Yes	Construction:	\$38,872.00
Loan Requested:	No	Equipment:	0.00
Qualifying SFP Project:	N/A	Site Development:	0.00
Number of CTE Classrooms:	N/A	Project Assistance:	4,061.00
SFP Classroom Allowance		Total State Share (50%)	42,933.00
Deduction:	N/A	District Share (50%)	42,933.00
		Total Project Costs	\$85,866.00

PROJECT FINANCIING

	Fund Code	Proposition	
<u>State Share (50%)</u> This Project	951-600	51	\$42,933.00
<u>District Share (50%)</u> Cash Contribution State Loan			42,933.00
Total Project Cost			\$85,866.00

Funding Source(s): Proposition 51 Bonds/2016-Nov.

Pursuant to the Board's action on March 11, 2009, this application is presented for unfunded approval and placement on the Unfunded List (Lack of AB 55 Loans). This approval does not constitute a guarantee or commitment of future State funding.

Pursuant to School Facility Program Regulation Section 1859.90.4, the applicant is required to submit a signed Grant Agreement for the project prior to or concurrent with a request for the release of funds.

Pursuant to School Facility Program Regulation Section 1859.199, the State portion of any and all project savings realized from the funding of a Career Technical Education Facilities Program project must be returned to the State.

The Applicant shall ensure that it is in compliance with all applicable laws, regulations and certifications it made on the program forms.

The Applicant is responsible for ensuring that the project is compliant with Prevailing Wage Monitoring and/or Labor Compliance Program requirements at the time construction contracts are executed and/or construction commenced.

APPLICANT DATA

Application No:	55/67686-00-001	Site Name:	Colton High
County:	San Bernardino	Industry Sector	: Hospitality, Tourism, and Recreation
Applicant:	Colton Joint Unified	Pathway(s):	Food Service and Hospitality

PROJECT DA	<u>ΓΑ</u>	<u>GRANT DATA</u>	
Type of Project:	New Construction	Eligible Project Costs (50%)	
Reservation of Funds:	Yes	Construction:	\$2,384,726.00
Loan Requested:	No	Equipment:	426,729.00
Qualifying SFP Project:	N/A	Site Development:	58,768.00
Number of CTE Classrooms:	4	SFP Deduction:	0.00
SFP Classroom Allowance		Total State Share (50%)	2,870,223.00
Deduction:	N/A	District Share (50%)	2,870,223.00
		Total Project Costs	\$5,740,446.00

PROJECT FINANCIING

	Fund Code	Proposition	
<u>State Share (50%)</u> This Project	957-600	1D	\$2,870,223.00
District Share (50%) Cash Contribution			2,870,223.00
State Loan Total Project Cost		_	\$5,740,446.00

Funding Source(s): Proposition 1D Bonds/2006-Nov.

Pursuant to the Board's action on March 11, 2009, this application is presented for unfunded approval and placement on the Unfunded List (Lack of AB 55 Loans). This approval does not constitute a guarantee or commitment of future State funding.

Pursuant to School Facility Program Regulation Section 1859.90.4, the applicant is required to submit a signed Grant Agreement for the project prior to or concurrent with a request for the release of funds.

Pursuant to School Facility Program Regulation Section 1859.199, the State portion of any and all project savings realized from the funding of a Career Technical Education Facilities Program project must be returned to the State.

The Applicant shall ensure that it is in compliance with all applicable laws, regulations and certifications it made on the program forms.

The Applicant is responsible for ensuring that the project is compliant with Prevailing Wage Monitoring and/or Labor Compliance Program requirements at the time construction contracts are executed and/or construction commenced.

Application No:	55/66266-00-007	Site Name:	Vintage High
County:	Napa	Industry Sector:	Agriculture and Natural Resources
Applicant:	Napa Valley Unified	Pathway(s):	Animal Science

PROJECT DATA		<u>GRANT DATA</u>	
Type of Project:	New Construction	Eligible Project Costs (50%)	
Reservation of Funds:	Yes	Construction:	\$1,863,324.00
Loan Requested:	No	Equipment:	35,543.00
Qualifying SFP Project:	N/A	Site Development:	1,101,133.00
Number of CTE Classrooms:	1	SFP Deduction:	0.00
SFP Classroom Allowance		Total State Share (50%)	3,000,000.00
Deduction:	N/A	District Share (50%)	3,000,000.00
		Total Project Costs	\$6,000,000.00

PROJECT FINANCIING

	Fund Code	Proposition	
<u>State Share (50%)</u> This Project	957-600	1D	\$3,000,000.00
<u>District Share (50%)</u> Cash Contribution State Loan			3,000,000.00
Total Project Cost		—	\$6,000,000.00

Funding Source(s): Proposition 1D Bonds/2006-Nov.

Pursuant to the Board's action on March 11, 2009, this application is presented for unfunded approval and placement on the Unfunded List (Lack of AB 55 Loans). This approval does not constitute a guarantee or commitment of future State funding.

Pursuant to School Facility Program Regulation Section 1859.90.4, the applicant is required to submit a signed Grant Agreement for the project prior to or concurrent with a request for the release of funds.

Pursuant to School Facility Program Regulation Section 1859.199, the State portion of any and all project savings realized from the funding of a Career Technical Education Facilities Program project must be returned to the State.

The Applicant shall ensure that it is in compliance with all applicable laws, regulations and certifications it made on the program forms.

The Applicant is responsible for ensuring that the project is compliant with Prevailing Wage Monitoring and/or Labor Compliance Program requirements at the time construction contracts are executed and/or construction commenced.

Application No:	59/66357-00-003	Site Name:	Nevada Union High
County:	Nevada	Industry Sector:	Agriculture and Natural Resources
Applicant:	Nevada Joint Union High	Pathway(s):	Agricultural Mechanics, Agriscience
			Agricultural Business, Forestry and Natural Resources

PROJECT DATA

GRANT DATA

Type of Project:	Modernization	Eligible Project Costs (50%)	
Reservation of Funds:	Yes	Construction:	\$1,500,000.00
Loan Requested:	No	Equipment:	0.00
Qualifying SFP Project:	N/A	Site Development:	0.00
Number of CTE Classrooms:	5	SFP Deduction:	0.00
SFP Classroom Allowance		Total State Share (50%)	1,500,000.00
Deduction:	N/A	District Share (50%)	1,500,000.00
		Total Project Costs	\$3,000,000.00

PROJECT FINANCIING

	Fund Code	Proposition	
<u> State Share (50%)</u>			
This Project	957-600	1D	\$149,527.45
	951-600	51	\$1,350.472.55
District Share (50%)			
Cash Contribution			1,500,000.00
State Loan			
Total Project Cost			\$3,000,000.00

Funding Source(s): Proposition 1D Bonds/2006- Nov; Proposition 51 Bonds/2016-Nov.

Pursuant to the Board's action on March 11, 2009, this application is presented for unfunded approval and placement on the Unfunded List (Lack of AB 55 Loans). This approval does not constitute a guarantee or commitment of future State funding.

Pursuant to School Facility Program Regulation Section 1859.90.4, the applicant is required to submit a signed Grant Agreement for the project prior to or concurrent with a request for the release of funds.

Pursuant to School Facility Program Regulation Section 1859.199, the State portion of any and all project savings realized from the funding of a Career Technical Education Facilities Program project must be returned to the State.

The Applicant shall ensure that it is in compliance with all applicable laws, regulations and certifications it made on the program forms.

The Applicant is responsible for ensuring that the project is compliant with Prevailing Wage Monitoring and/or Labor Compliance Program requirements at the time construction contracts are executed and/or construction commenced.

(Rev. 1) Career Technical Education Facilities Program – Grant Approval

APPLICANT DATA

Application No:	55/61424-00-009	Site Name:	Inspire School of Arts and Sciences
County:	Butte	Industry Sector:	Arts, Media, and Entertainment
Applicant:	Chico Unified	Pathway(s):	Design, Visual, and Media Arts

PROJECT DATA

<u>GRANT DATA</u>

Type of Project:	New Construction	Eligible Project Costs (50%)	
Reservation of Funds:	Yes	Construction:	\$608,249.00
Loan Requested:	No	Equipment:	188,481.00
Qualifying SFP Project:	n/a	Site Development:	0.00
Number of CTE Classrooms:	1	SFP Deduction:	0.00
SFP Classroom Allowance		Total State Share (50%)	796,730.00
Deduction:	n/a	District Share (50%)	796,730.00
		Total Project Costs	\$1,593,460.00

PROJECT FINANCIING

	Fund Code	Proposition	
<u>State Share (50%)</u> This Project	951-600	51	\$796,730.00
<u>District Share (50%)</u> Cash Contribution State Loan			796,730.00
Total Project Cost		_	\$1,593,460.00

Funding Source(s): Proposition 51 Bonds/2016-Nov.

Pursuant to the Board's action on March 11, 2009, this application is presented for unfunded approval and placement on the Unfunded List (Lack of AB 55 Loans). This approval does not constitute a guarantee or commitment of future State funding.

Pursuant to School Facility Program Regulation Section 1859.90.4, the applicant is required to submit a signed Grant Agreement for the project prior to or concurrent with a request for the release of funds.

Pursuant to School Facility Program Regulation Section 1859.199, the State portion of any and all project savings realized from the funding of a Career Technical Education Facilities Program project must be returned to the State.

The Applicant shall ensure that it is in compliance with all applicable laws, regulations and certifications it made on the program forms.

The Applicant is responsible for ensuring that the project is compliant with Prevailing Wage Monitoring and/or Labor Compliance Program requirements at the time construction contracts are executed and/or construction commenced.

Application No:	59/72678-00-001	Site Name:	Davis Senior High
County:	Yolo	Industry Sector:	Agriculture and Natural Resources
Applicant:	Davis Joint Unified	Pathway:	Agricultural Mechanics
			Agriscience
			Animal Science

PROJECT DATA

GRANT DATA

Type of Project:	Modernization	Eligible Project Costs (50%)	
Reservation of Funds:	Y	Construction:	\$1,500,000.00
Loan Requested:	Ν	Equipment:	0.00
Qualifying SFP Project:	N/A	Site Development:	0.00
Number of CTE Classrooms:	3	SFP Deduction:	0.00
SFP Classroom Allowance		Total State Share (50%)	1,500,000.00
Deduction:	N/A	District Share (50%)	1,500,000.00
		Total Project Costs	\$3,000,000.00

PROJECT FINANCIING

	Fund Code	Proposition	
<u>State Share (50%)</u> This Project	951-600	51	\$1,500,000.00
<u>District Share (50%)</u> Cash Contribution State Loan			1,500,000.00
Total Project Cost		_	\$3,000,000.00

Funding Source(s): Proposition 51 Bonds/2016-Nov.

Pursuant to the Board's action on March 11, 2009, this application is presented for unfunded approval and placement on the Unfunded List (Lack of AB 55 Loans). This approval does not constitute a guarantee or commitment of future State funding.

Pursuant to School Facility Program Regulation Section 1859.90.4, the applicant is required to submit a signed Grant Agreement for the project prior to or concurrent with a request for the release of funds.

Pursuant to School Facility Program Regulation Section 1859.199, the State portion of any and all project savings realized from the funding of a Career Technical Education Facilities Program project must be returned to the State.

The Applicant shall ensure that it is in compliance with all applicable laws, regulations and certifications it made on the program forms.

The Applicant is responsible for ensuring that the project is compliant with Prevailing Wage Monitoring and/or Labor Compliance Program requirements at the time construction contracts are executed and/or construction commenced.

(Rev. 1) Career Technical Education Facilities Program – Grant Approval

APPLICANT DATA

Application No:	55/72769-00-002	Site Name:	Wheatland Union High
County:	Yuba	Industry Sector:	Agriculture and Natural Resources
Applicant:	Wheatland Union High	Pathway:	Agricultural Mechanics; Agriscience;
			Ornamental Horticulture

PROJECT DATA

Type of Project:	New Construction	<u>Eligibl</u>
Reservation of Funds:	Yes	Constr
Loan Requested:	Yes	Equipr
Qualifying SFP Project:	N/A	Site De
Number of CTE Classrooms:	4	SFP D
SFP Classroom Allowance		Total S
Deduction:	N/A	Distric

Eligible Project Costs (50%)				
Construction:	\$2,359,230.00			
Equipment:	300,430.00			
Site Development:	340,340.00			
SFP Deduction:	0.00			
Total State Share (50%)	3,000,000.00			
District Share (50%)	3,000,000.00			
Total Project Costs	\$6,000,000.00			

GRANT DATA

PROJECT FINANCIING

	Fund Code	Proposition	
<u>State Share (50%)</u> This Project	951-600	51	\$3,000,000.00
District Share (50%)			
Cash Contribution			934,060.00
State Loan	951-605	51	2,065,940.00
Total Project Cost			\$6,000,000.00

Funding Source(s): Proposition 51 Bonds/2016-Nov.

Pursuant to the Board's action on March 11, 2009, this application is presented for unfunded approval and placement on the Unfunded List (Lack of AB 55 Loans). This approval does not constitute a guarantee or commitment of future State funding.

Pursuant to School Facility Program Regulation Section 1859.90.4, the applicant is required to submit a signed Grant Agreement for the project prior to or concurrent with a request for the release of funds.

Pursuant to School Facility Program Regulation Section 1859.199, the State portion of any and all project savings realized from the funding of a Career Technical Education Facilities Program project must be returned to the State.

The Applicant shall ensure that it is in compliance with all applicable laws, regulations and certifications it made on the program forms.

The Applicant is responsible for ensuring that the project is compliant with Prevailing Wage Monitoring and/or Labor Compliance Program requirements at the time construction contracts are executed and/or construction commenced.

The Applicant has requested a Reservation of Funds. Pursuant to School Facility Program Regulation Section 1859.197, the Applicant is required to submit the California Department of Education plan approval and the Division of the State Architect approved plans and specifications to the Office of Public School Construction within 12 months of receiving an Apportionment. If this requirement is not met, the Apportionment will be rescinded without further Board action.

Pursuant to School Facility Program Regulation Section 1859.194, the Applicant has requested a loan to supplement the Applicant's required matching share. The loan agreement shall include interest set at the same rate as charged by the Pooled Money Investment Board as of the date of Apportionment.

The Applicant is required to submit a complete and executed loan agreement within 30 days of the date that the Office of Public School Construction provides the loan agreement to the Applicant.

STATE ALLOCATION BOARD

APPROVAL ***

Application No:	55/66670-00-005	Industry Sector:	Transportation
County:	Orange	Pathway(s):	System Diagnostics, Service, and
Applicant:	Santa Ana Unified		Repair
Site Name:	Valley High		
	PROJECT DATA		<u>GRANT DATA</u>

Type of Project:	New Construction	Eligible Project Costs (50%)	
Reservation of Funds:	Yes	Construction:	\$2,553,985.00
Loan Requested:	No	Equipment:	97,626.00
Qualifying SFP Project:	n/a	Site Development:	348,389.00
Number of CTE Classrooms:	2	SFP Deduction:	0.00
SFP Classroom Allowance		Total State Share (50%)	3,000,000.00
Deduction:	n/a	District Share (50%)	3,000,000.00
		Total Project Costs	\$6,000,000.00

PROJECT FINANCIING

	Fund Code	Proposition	
<u>State Share (50%)</u> This Project	951-600	51	\$3,000,000.00
<u>District Share (50%)</u> Cash Contribution State Loan			3,000,000.00
Total Project Cost		_	\$6,000,000.00

Funding Source(s): Proposition 51 Bonds/2016-Nov.

Pursuant to the Board's action on March 11, 2009, this application is presented for unfunded approval and placement on the Unfunded List (Lack of AB 55 Loans). This approval does not constitute a guarantee or commitment of future State funding.

Pursuant to School Facility Program Regulation Section 1859.90.4, the applicant is required to submit a signed Grant Agreement for the project prior to or concurrent with a request for the release of funds.

Pursuant to School Facility Program Regulation Section 1859.199, the State portion of any and all project savings realized from the funding of a Career Technical Education Facilities Program project must be returned to the State.

The Applicant shall ensure that it is in compliance with all applicable laws, regulations and certifications it made on the program forms.

The Applicant is responsible for ensuring that the project is compliant with Prevailing Wage Monitoring and/or Labor Compliance Program requirements at the time construction contracts are executed and/or construction commenced.

Application No:	55/67314-00-013	Site Name:	Elk Grove High
County:	Sacramento	Industry Sector:	Agriculture and Natural Resources
Applicant:	Elk Grove Unified	Pathway:	Agriscience

PROJECT DAT	<u>A</u>	<u>GRANT DATA</u>	
Type of Project:	New Construction	Eligible Project Costs (50%)	
Reservation of Funds:	Yes	Construction:	\$1,946,116.00
Loan Requested:	No	Equipment:	108,445.00
Qualifying SFP Project:	N/A	Site Development:	201,102.00
Number of CTE Classrooms:	3	SFP Deduction:	0.00
SFP Classroom Allowance		Total State Share (50%)	2,255,663.00
Deduction:	N/A	District Share (50%)	2,255,663.00
		Total Project Costs	\$4,511,326.00

PROJECT FINANCIING

	Fund Code	Proposition	
<u>State Share (50%)</u> This Project	951-600	51	\$2,255,663.00
<u>District Share (50%)</u> Cash Contribution State Loan			2,255,663.00
Total Project Cost			\$4,511,326.00

Funding Source(s): Proposition 51 Bonds/2016-Nov.

Pursuant to the Board's action on March 11, 2009, this application is presented for unfunded approval and placement on the Unfunded List (Lack of AB 55 Loans). This approval does not constitute a guarantee or commitment of future State funding.

Pursuant to School Facility Program Regulation Section 1859.90.4, the applicant is required to submit a signed Grant Agreement for the project prior to or concurrent with a request for the release of funds.

Pursuant to School Facility Program Regulation Section 1859.199, the State portion of any and all project savings realized from the funding of a Career Technical Education Facilities Program project must be returned to the State.

The Applicant shall ensure that it is in compliance with all applicable laws, regulations and certifications it made on the program forms.

The Applicant is responsible for ensuring that the project is compliant with Prevailing Wage Monitoring and/or Labor Compliance Program requirements at the time construction contracts are executed and/or construction commenced.

Application No:	59/62687-00-008	Site Name:	Arcata High
County:	Humboldt	Industry Sector:	Arts, Media, and Entertainment
Applicant:	Northern Humboldt Union High	Pathway(s):	Production and Managerial Arts, Design, Visual, and Media Arts, Performing Arts

PROJECT DATA

GRANT DATA

Type of Project:	 Modernization	Eligible Project Costs (50%)	
Reservation of Funds:	Yes	Construction:	\$1,165,766.00
Loan Requested:	No	Equipment:	224,821.00
Qualifying SFP Project:	N/A	Site Development:	0.00
Number of CTE Classrooms:	2	Project Assistance:	4,061.00
SFP Classroom Allowance		Total State Share (50%)	1,394,648.00
Deduction:	N/A	District Share (50%)	1,394,648.00
		Total Project Costs	\$2,789,296.00

PROJECT FINANCIING

	Fund Code	Proposition	
<u>State Share (50%)</u> This Project	951-600	51	\$1,394,648.00
<u>District Share (50%)</u> Cash Contribution State Loan			1,394,648.00
Total Project Cost		-	\$2,789,296.00

Funding Source(s): Proposition 51 Bonds/2016-Nov.

Pursuant to the Board's action on March 11, 2009, this application is presented for unfunded approval and placement on the Unfunded List (Lack of AB 55 Loans). This approval does not constitute a guarantee or commitment of future State funding.

Pursuant to School Facility Program Regulation Section 1859.90.4, the applicant is required to submit a signed Grant Agreement for the project prior to or concurrent with a request for the release of funds.

Pursuant to School Facility Program Regulation Section 1859.199, the State portion of any and all project savings realized from the funding of a Career Technical Education Facilities Program project must be returned to the State.

The Applicant shall ensure that it is in compliance with all applicable laws, regulations and certifications it made on the program forms.

The Applicant is responsible for ensuring that the project is compliant with Prevailing Wage Monitoring and/or Labor Compliance Program requirements at the time construction contracts are executed and/or construction commenced.

Application No:	55/61721-00-002	Site Name:	Heritage High
County:	Contra Costa	Industry Sector	: Hospitality, Tourism, and Recreation
Applicant:	Liberty Union High	Pathway(s):	Food Service and Hospitality

PROJECT DA	Δ	<u>GRANT DATA</u>	
Type of Project:	New Construction	Eligible Project Costs (50%)	
Reservation of Funds:	No	Construction:	\$1,248,887.00
Loan Requested:	No	Equipment:	60,171.00
Qualifying SFP Project:	N/A	Site Development:	418,037.00
Number of CTE Classrooms:	1	SFP Deduction:	0.00
SFP Classroom Allowance		Total State Share (50%)	1,727,095.00
Deduction:	N/A	District Share (50%)	1,727,095.00
		Total Project Costs	\$3,454,190.00

PROJECT FINANCIING

	Fund Code	Proposition	
<u>State Share (50%)</u> This Project	951-600	51	\$1,727,095.00
<u>District Share (50%)</u> Cash Contribution State Loan			1,727,095.00
Total Project Cost		_	\$3,454,190.00

Funding Source(s): Proposition 51 Bonds/2016-Nov.

Pursuant to the Board's action on March 11, 2009, this application is presented for unfunded approval and placement on the Unfunded List (Lack of AB 55 Loans). This approval does not constitute a guarantee or commitment of future State funding.

Pursuant to School Facility Program Regulation Section 1859.90.4, the applicant is required to submit a signed Grant Agreement for the project prior to or concurrent with a request for the release of funds.

Pursuant to School Facility Program Regulation Section 1859.199, the State portion of any and all project savings realized from the funding of a Career Technical Education Facilities Program project must be returned to the State.

The Applicant shall ensure that it is in compliance with all applicable laws, regulations and certifications it made on the program forms.

The Applicant is responsible for ensuring that the project is compliant with Prevailing Wage Monitoring and/or Labor Compliance Program requirements at the time construction contracts are executed and/or construction commenced.

Application No:	55/62166-00-014	Site Name:	Sunnyside High
County:	Fresno	Industry Sector:	Health Science and Medical
Applicant:	Fresno Unified		Technology
		Pathway:	Patient Care

PROJECT DATA

<u>GRANT DATA</u>

Type of Project:	New Construction	Eligible Project Costs (50%)	
Reservation of Funds:	Yes	Construction:	\$3,000,000.00
Loan Requested:	No	Equipment:	0.00
Qualifying SFP Project:	N/A	Site Development:	0.00
Number of CTE Classrooms:	4	SFP Deduction:	0.00
SFP Classroom Allowance		Total State Share (50%)	3,000,000.00
Deduction:	N/A	District Share (50%)	3,000,000.00
		Total Project Costs	\$6,000,000.00

PROJECT FINANCIING

	Fund Code	Proposition	
<u>State Share (50%)</u> This Project	951-600	51	\$3,000,000.00
<u>District Share (50%)</u> Cash Contribution			3,000,000.00
State Loan Total Project Cost		_	\$6,000,000.00

Funding Source(s): Proposition 51 Bonds/2016-Nov.

Pursuant to the Board's action on March 11, 2009, this application is presented for unfunded approval and placement on the Unfunded List (Lack of AB 55 Loans). This approval does not constitute a guarantee or commitment of future State funding.

Pursuant to School Facility Program Regulation Section 1859.90.4, the applicant is required to submit a signed Grant Agreement for the project prior to or concurrent with a request for the release of funds.

Pursuant to School Facility Program Regulation Section 1859.199, the State portion of any and all project savings realized from the funding of a Career Technical Education Facilities Program project must be returned to the State.

The Applicant shall ensure that it is in compliance with all applicable laws, regulations and certifications it made on the program forms.

The Applicant is responsible for ensuring that the project is compliant with Prevailing Wage Monitoring and/or Labor Compliance Program requirements at the time construction contracts are executed and/or construction commenced.

Application No:	59/66068-00-003	Site Name:	King City High
County:	Monterey	Industry Sector:	Agriculture and Natural Resources
Applicant:	South Monterey County High	Pathway(s):	Agricultural Mechanics; Agriscience; Animal Science

<u>GRANT DATA</u>

Type of Project:	 Modernization	Eligible Project Costs (50%)	
Reservation of Funds:	Yes	Construction:	\$1,500,000.00
Loan Requested:	No	Equipment:	0.00
Qualifying SFP Project:	N/A	Site Development:	0.00
Number of CTE Classrooms:	9	SFP Deduction:	0.00
SFP Classroom Allowance		Total State Share (50%)	1,500,000.00
Deduction:	N/A	District Share (50%)	1,500,000.00
		Total Project Costs	\$3,000,000.00

PROJECT FINANCIING

	Fund Code	Proposition	
<u>State Share (50%)</u> This Project	951-600	51	\$1,500,000.00
<u>District Share (50%)</u> Cash Contribution State Loan			1,500,000.00
Total Project Cost		_	\$3,000,000.00

Funding Source(s): Proposition 51 Bonds/2016-Nov.

PROJECT DATA

Pursuant to the Board's action on March 11, 2009, this application is presented for unfunded approval and placement on the Unfunded List (Lack of AB 55 Loans). This approval does not constitute a guarantee or commitment of future State funding.

Pursuant to School Facility Program Regulation Section 1859.90.4, the applicant is required to submit a signed Grant Agreement for the project prior to or concurrent with a request for the release of funds.

Pursuant to School Facility Program Regulation Section 1859.199, the State portion of any and all project savings realized from the funding of a Career Technical Education Facilities Program project must be returned to the State.

The Applicant shall ensure that it is in compliance with all applicable laws, regulations and certifications it made on the program forms.

The Applicant is responsible for ensuring that the project is compliant with Prevailing Wage Monitoring and/or Labor Compliance Program requirements at the time construction contracts are executed and/or construction commenced.

Application No:	55/76786-00-004	Site Name:	Dos Pueblos High
County:	Santa Barbara	Industry Sector:	Manufacturing and Product
Applicant:	Santa Barbara Unified		Development
		Pathway:	Product Innovation and Design

<u>GRANT DATA</u>

Type of Project:	New Construction	Eligible Project Costs (50%)	
Reservation of Funds:	No	Construction:	\$1,600,000.00
Loan Requested:	No	Equipment:	0.00
Qualifying SFP Project:	N/A	Site Development:	100,000.00
Number of CTE Classrooms:	3	SFP Deduction:	0.00
SFP Classroom Allowance		Total State Share (50%)	1,700,000.00
Deduction:	N/A	District Share (50%)	1,700,000.00
		Total Project Costs	\$3,400,000.00

PROJECT FINANCIING

	Fund Code	Proposition	
<u>State Share (50%)</u> This Project	951-600	51	\$1,700,000.00
District Share (50%) Cash Contribution			1,700,000.00
State Loan Total Project Cost		—	\$3,400,000.00

Funding Source(s): Proposition 51 Bonds/2016-Nov.

PROJECT DATA

Pursuant to the Board's action on March 11, 2009, this application is presented for unfunded approval and placement on the Unfunded List (Lack of AB 55 Loans). This approval does not constitute a guarantee or commitment of future State funding.

Pursuant to School Facility Program Regulation Section 1859.90.4, the applicant is required to submit a signed Grant Agreement for the project prior to or concurrent with a request for the release of funds.

Pursuant to School Facility Program Regulation Section 1859.199, the State portion of any and all project savings realized from the funding of a Career Technical Education Facilities Program project must be returned to the State.

The Applicant shall ensure that it is in compliance with all applicable laws, regulations and certifications it made on the program forms.

The Applicant is responsible for ensuring that the project is compliant with Prevailing Wage Monitoring and/or Labor Compliance Program requirements at the time construction contracts are executed and/or construction commenced.

(Rev. 1) Career Technical Education Facilities Program – Grant Approval

APPLICANT DATA

Application No:	55/68759-00-007	Site Name:	Arroyo Grande High
County:	San Luis Obispo	Industry Sector:	Health Science and Medical Tech
Applicant:	Lucia Mar Unified	Pathway:	Patient Care

PROJECT DATA

<u>GRANT DATA</u>

Type of Project:	New Construction	Eligible Project Costs (50%)	
Reservation of Funds:	Yes	Construction:	\$547,500.00
Loan Requested:	No	Equipment:	10,927.00
Qualifying SFP Project:	N/A	Site Development:	54,750.00
Number of CTE Classrooms:	2	SFP Deduction:	0.00
SFP Classroom Allowance		Total State Share (50%)	613,177.00
Deduction:	N/A	District Share (50%)	613,177.00
		Total Project Costs	\$1,226,354.00

PROJECT FINANCIING

	Fund Code	Proposition	
<u>State Share (50%)</u> This Project	951-600	51	\$613,177.00
<u>District Share (50%)</u> Cash Contribution State Loan			613,177.00
Total Project Cost		_	\$1,226,354.00

Funding Source(s): Proposition 51 Bonds/2016-Nov.

Pursuant to the Board's action on March 11, 2009, this application is presented for unfunded approval and placement on the Unfunded List (Lack of AB 55 Loans). This approval does not constitute a guarantee or commitment of future State funding.

Pursuant to School Facility Program Regulation Section 1859.90.4, the applicant is required to submit a signed Grant Agreement for the project prior to or concurrent with a request for the release of funds.

Pursuant to School Facility Program Regulation Section 1859.199, the State portion of any and all project savings realized from the funding of a Career Technical Education Facilities Program project must be returned to the State.

The Applicant shall ensure that it is in compliance with all applicable laws, regulations and certifications it made on the program forms.

The Applicant is responsible for ensuring that the project is compliant with Prevailing Wage Monitoring and/or Labor Compliance Program requirements at the time construction contracts are executed and/or construction commenced.

(Rev. 1) Career Technical Education Facilities Program – Grant Approval

APPLICANT DATA

Application No:	59/62265-00-003	Site Name:	Reedley High
County:	Fresno	Industry Sector:	Agriculture and Natural Resources
Applicant:	Kings Canyon Joint Unified	Pathway:	Animal Science; Agricultural
			Mechanics; Ornamental Horticulture

<u>GRANT DATA</u>

Type of Project:	Modernization	Eligible Project Costs (50%)	
Reservation of Funds:	Yes	Construction:	\$251,077.00
Loan Requested:	No	Equipment:	37,011.00
Qualifying SFP Project:	N/A	Site Development:	0.00
Number of CTE Classrooms:	3	SFP Deduction:	0.00
SFP Classroom Allowance		Total State Share (50%)	288,088.00
Deduction:	N/A	District Share (50%)	288,088.00
		Total Project Costs	\$576,176.00

PROJECT FINANCIING

	Fund Code	Proposition	
<u>State Share (50%)</u> This Project	951-600	51	\$288,088.00
<u>District Share (50%)</u> Cash Contribution State Loan			288,088.00
Total Project Cost		_	\$576,176.00

Funding Source(s): Proposition 51 Bonds/2016-Nov.

PROJECT DATA

Pursuant to the Board's action on March 11, 2009, this application is presented for unfunded approval and placement on the Unfunded List (Lack of AB 55 Loans). This approval does not constitute a guarantee or commitment of future State funding.

Pursuant to School Facility Program Regulation Section 1859.90.4, the applicant is required to submit a signed Grant Agreement for the project prior to or concurrent with a request for the release of funds.

Pursuant to School Facility Program Regulation Section 1859.199, the State portion of any and all project savings realized from the funding of a Career Technical Education Facilities Program project must be returned to the State.

The Applicant shall ensure that it is in compliance with all applicable laws, regulations and certifications it made on the program forms.

The Applicant is responsible for ensuring that the project is compliant with Prevailing Wage Monitoring and/or Labor Compliance Program requirements at the time construction contracts are executed and/or construction commenced.

Application No:	59/66670-00-009	Site Name:	Century High
County:	Orange	Industry Sector:	Marketing, Sales, and Services
Applicant:	Santa Ana Unified	Pathway(s):	Entrepreneurship/Self-Employment

PROJECT DAT	<u>A</u>	<u>GRANT DATA</u>	
Type of Project:	Modernization	Eligible Project Costs (50%)	
Reservation of Funds:	Yes	Construction:	\$1,134,437.00
Loan Requested:	No	Equipment:	210,819.00
Qualifying SFP Project:	57/66670-00-057	Site Development:	0.00
Number of CTE Classrooms:	3	SFP Deduction:	0.00
SFP Classroom Allowance		Total State Share (50%)	1,345,256.00
Deduction:	n/a	District Share (50%)	1,345,256.00
		Total Project Costs	\$2,690,512.00

PROJECT FINANCIING

	Fund Code	Proposition	
<u>State Share (50%)</u> This Project	951-600	51	\$1,345,256.00
<u>District Share (50%)</u> Cash Contribution State Loan			1,345,256.00
Total Project Cost			\$2,690,512.00

Funding Source(s): Proposition 51 Bonds/2016-Nov.

Pursuant to the Board's action on March 11, 2009, this application is presented for unfunded approval and placement on the Unfunded List (Lack of AB 55 Loans). This approval does not constitute a guarantee or commitment of future State funding.

Pursuant to School Facility Program Regulation Section 1859.90.4, the applicant is required to submit a signed Grant Agreement for the project prior to or concurrent with a request for the release of funds.

Pursuant to School Facility Program Regulation Section 1859.199, the State portion of any and all project savings realized from the funding of a Career Technical Education Facilities Program project must be returned to the State.

The Applicant shall ensure that it is in compliance with all applicable laws, regulations and certifications it made on the program forms.

The Applicant is responsible for ensuring that the project is compliant with Prevailing Wage Monitoring and/or Labor Compliance Program requirements at the time construction contracts are executed and/or construction commenced.

The Applicant has requested a Reservation of Funds. Pursuant to School Facility Program Regulation Section 1859.197, the Applicant is required to submit the California Department of Education plan approval and the Division of the State Architect approved plans and specifications to the Office of Public School Construction within 12 months of receiving an Apportionment. If this requirement is not met, the Apportionment will be rescinded without further Board action.

Pursuant to SFP Regulation Sections 1859.193 and 1859.193.1, the District has combined this application with a qualifying SFP application. If the SFP project apportionment is rescinded, this apportionment must also be rescinded.

Application No:	55/69310-00-00)7	Industry Sector:	Building and Constr	uction Trades
County:	Santa Barbara		Pathway(s):	Residential and Cor	nmercial
Applicant:	Santa Maria Jo	int Union High		Construction	
Site Name:	Righetti High/C	TE Center			
	PROJECT DAT	A		GRANT DATA	
Type of Project:		New Construction	Eligible Project C	osts (50%)	
Reservation of F		Yes	Construction:		\$1,169,998.00

		Total Project Costs	\$2,299,276.00
Deduction:	\$194,880.00	District Share (50%)	1,149,638.00
SFP Classroom Allowance		Total State Share (50%)	1,149,638.00
Number of CTE Classrooms:	1	SFP Deduction:	(194,880.00)
Qualifying SFP Project:	50/69310-00-008	Site Development:	0.00
Loan Requested:	No	Equipment:	174,520.00
Reservation of Funds:	Yes	Construction:	\$1,169,998.00
Type of Project:	New Construction		

PROJECT FINANCIING

	Fund Code	Proposition	
<u>State Share (50%)</u> This Project	951-600	51	\$1,149,638.00
<u>District Share (50%)</u> Cash Contribution State Loan			1,149,638.00
Total Project Cost		-	\$2,299,276.00

Funding Source(s): Proposition 51 Bonds/2016-Nov.

Pursuant to the Board's action on March 11, 2009, this application is presented for unfunded approval and placement on the Unfunded List (Lack of AB 55 Loans). This approval does not constitute a guarantee or commitment of future State funding.

Pursuant to School Facility Program Regulation Section 1859.90.4, the applicant is required to submit a signed Grant Agreement for the project prior to or concurrent with a request for the release of funds.

Pursuant to School Facility Program Regulation Section 1859.199, the State portion of any and all project savings realized from the funding of a Career Technical Education Facilities Program project must be returned to the State.

The Applicant shall ensure that it is in compliance with all applicable laws, regulations and certifications it made on the program forms.

The Applicant is responsible for ensuring that the project is compliant with Prevailing Wage Monitoring and/or Labor Compliance Program requirements at the time construction contracts are executed and/or construction commenced.

The Applicant has requested a Reservation of Funds. Pursuant to School Facility Program Regulation Section 1859.197, the Applicant is required to submit the California Department of Education plan approval and the Division of the State Architect approved plans and specifications to the Office of Public School Construction within 12 months of receiving an Apportionment. If this requirement is not met, the Apportionment will be rescinded without further Board action.

Pursuant to SFP Regulation Sections 1859.193 and 1859.193.1, the District has combined this application with a qualifying SFP application. If the SFP project apportionment is rescinded, this apportionment must also be rescinded.

Application No:	55/65730-00-001	Site Name:	Le Grand High
County:	Merced	Industry Sector:	Health Science and Medical
Applicant:	Le Grand Union High		Technology
	-	Pathway(s):	Patient Care

GRANT DATA PROJECT DATA Eligible Project Costs (50%) Type of Project: New Construction **Construction:** \$1,636,576.00 **Reservation of Funds:** Yes Equipment: 142,684.00 Loan Requested: Yes Site Development: 223,508.00 **Qualifying SFP Project:** N/A **Project Assistance:** Number of CTE Classrooms: 3 **Total State Share (50%)** 2,010,383.00 SFP Classroom Allowance **Deduction:** N/A **District Share (50%)** 2,010,383.00 **Total Project Costs** \$4,020,766.00

PROJECT FINANCIING

	Fund Code	Proposition	
<u>State Share (50%)</u> This Project	951-600	51	\$2,010,383.00
<u>District Share (50%)</u> Cash Contribution			90,581.00
State Loan	951-605	51	1,919,802.00
Total Project Cost			\$4,020,766.00

Funding Source(s): Proposition 51 Bonds/2016-Nov.

Pursuant to the Board's action on March 11, 2009, this application is presented for unfunded approval and placement on the Unfunded List (Lack of AB 55 Loans). This approval does not constitute a guarantee or commitment of future State funding.

Pursuant to School Facility Program Regulation Section 1859.90.4, the applicant is required to submit a signed Grant Agreement for the project prior to or concurrent with a request for the release of funds.

Pursuant to School Facility Program Regulation Section 1859.199, the State portion of any and all project savings realized from the funding of a Career Technical Education Facilities Program project must be returned to the State.

The Applicant shall ensure that it is in compliance with all applicable laws, regulations and certifications it made on the program forms.

The Applicant is responsible for ensuring that the project is compliant with Prevailing Wage Monitoring and/or Labor Compliance Program requirements at the time construction contracts are executed and/or construction commenced.

The Applicant has requested a Reservation of Funds. Pursuant to School Facility Program Regulation Section 1859.197, the Applicant is required to submit the California Department of Education plan approval and the Division of the State Architect approved plans and specifications to the Office of Public School Construction within 12 months of receiving an Apportionment. If this requirement is not met, the Apportionment will be rescinded without further Board action.

Pursuant to School Facility Program Regulation Section 1859.194, the Applicant has requested a loan to supplement the Applicant's required matching share. The loan agreement shall include interest set at the same rate as charged by the Pooled Money Investment Board as of the date of Apportionment.

The Applicant is required to submit a complete and executed loan agreement within 30 days of the date that the Office of Public School Construction provides the loan agreement to the Applicant.

STATE ALLOCATION BOARD * * * APPROVAL

September 30, 2020

7,615.00

Application No:	59/73445-00-003	Site Name:	Los Altos High
County:	Los Angeles	Industry Sector:	Engineering and Architecture
Applicant:	Hacienda La Puente Unified	Pathway(s):	Engineering Technology

PROJECT DATA	<u>N</u>	<u>GRANT DATA</u>	
Type of Project:	Modernization	Eligible Project Costs (50%)	
Reservation of Funds:	Yes	Construction:	\$1,059,632.00
Loan Requested:	No	Equipment:	124,810.00
Qualifying SFP Project:	n/a	Site Development:	0.00
Number of CTE Classrooms:	3	SFP Deduction:	0.00
SFP Classroom Allowance		Total State Share (50%)	1,184,442.00
Deduction:	n/a	District Share (50%)	1,184,442.00
		Total Project Costs	\$2,368,884.00

PROJECT FINANCIING

	Fund Code	Proposition	
<u>State Share (50%)</u> This Project	951-600	51	\$1,184,442.00
<u>District Share (50%)</u> Cash Contribution State Loan			1,184,442.00
Total Project Cost		_	\$2,368,884.00

Funding Source(s): Proposition 51 Bonds/2016-Nov.

Pursuant to the Board's action on March 11, 2009, this application is presented for unfunded approval and placement on the Unfunded List (Lack of AB 55 Loans). This approval does not constitute a guarantee or commitment of future State funding.

Pursuant to School Facility Program Regulation Section 1859.90.4, the applicant is required to submit a signed Grant Agreement for the project prior to or concurrent with a request for the release of funds.

Pursuant to School Facility Program Regulation Section 1859.199, the State portion of any and all project savings realized from the funding of a Career Technical Education Facilities Program project must be returned to the State.

The Applicant shall ensure that it is in compliance with all applicable laws, regulations and certifications it made on the program forms.

The Applicant is responsible for ensuring that the project is compliant with Prevailing Wage Monitoring and/or Labor Compliance Program requirements at the time construction contracts are executed and/or construction commenced.

Application No:	59/66670-00-008	Site Name:	Saddleback High
County:	Orange	Industry Sector:	Arts, Media, and Entertainment
Applicant:	Santa Ana Unified	Pathway(s):	Design, Visual, and Media Arts

PROJECT DATA		<u>GRANT DATA</u>	
Type of Project:	Modernization	Eligible Project Costs (50%)	
Reservation of Funds:	Yes	Construction:	\$1,120,808.00
Loan Requested:	No	Equipment:	379,192.00
Qualifying SFP Project:	n/a	Site Development:	0.00
Number of CTE Classrooms:	1	SFP Deduction:	0.00
SFP Classroom Allowance		Total State Share (50%)	1,500,000.00
Deduction:	n/a	District Share (50%)	1,500,000.00
		Total Project Costs	\$3,000,000.00

PROJECT FINANCIING

	Fund Code	Proposition	
<u>State Share (50%)</u> This Project	951-600	51	\$1,500,000.00
<u>District Share (50%)</u> Cash Contribution State Loan			1,500,000.00
Total Project Cost		—	\$3,000,000.00

Funding Source(s): Proposition 51 Bonds/2016-Nov.

Pursuant to the Board's action on March 11, 2009, this application is presented for unfunded approval and placement on the Unfunded List (Lack of AB 55 Loans). This approval does not constitute a guarantee or commitment of future State funding.

Pursuant to School Facility Program Regulation Section 1859.90.4, the applicant is required to submit a signed Grant Agreement for the project prior to or concurrent with a request for the release of funds.

Pursuant to School Facility Program Regulation Section 1859.199, the State portion of any and all project savings realized from the funding of a Career Technical Education Facilities Program project must be returned to the State.

The Applicant shall ensure that it is in compliance with all applicable laws, regulations and certifications it made on the program forms.

The Applicant is responsible for ensuring that the project is compliant with Prevailing Wage Monitoring and/or Labor Compliance Program requirements at the time construction contracts are executed and/or construction commenced.

Application No:	59/66357-00-002	Site Name:	Nevada Union High
County:	Nevada	Industry Sector	: Hospitality, Tourism, and Recreation
Applicant:	Nevada Joint Union High	Pathway(s):	Food Service and Hospitality

PROJECT DATA		GRANT DATA		
Type of Project:	Modernization	Eligible Project Costs (50%)		
Reservation of Funds:	Yes	Construction:	\$1,005,683.00	
Loan Requested:	No	Equipment:	126,818.00	
Qualifying SFP Project:	N/A	Site Development:	0.00	
Number of CTE Classrooms:	1	SFP Deduction:	0.00	
SFP Classroom Allowance		Total State Share (50%)	1,132,501.00	
Deduction:	N/A	District Share (50%)	1,132,501.00	
		Total Project Costs	\$2,265.002.00	

PROJECT FINANCIING

	Fund Code	Proposition	
<u>State Share (50%)</u> This Project	951-600	51	\$1,132,501.00
<u>District Share (50%)</u> Cash Contribution State Loan			1,132,501.00
Total Project Cost			\$2,265,002.00

Funding Source(s): Proposition 51 Bonds/2016-Nov.

Pursuant to the Board's action on March 11, 2009, this application is presented for unfunded approval and placement on the Unfunded List (Lack of AB 55 Loans). This approval does not constitute a guarantee or commitment of future State funding.

Pursuant to School Facility Program Regulation Section 1859.90.4, the applicant is required to submit a signed Grant Agreement for the project prior to or concurrent with a request for the release of funds.

Pursuant to School Facility Program Regulation Section 1859.199, the State portion of any and all project savings realized from the funding of a Career Technical Education Facilities Program project must be returned to the State.

The Applicant shall ensure that it is in compliance with all applicable laws, regulations and certifications it made on the program forms.

The Applicant is responsible for ensuring that the project is compliant with Prevailing Wage Monitoring and/or Labor Compliance Program requirements at the time construction contracts are executed and/or construction commenced.

Application No:	55/72678-00-002	Site Name:	Davis Senior High
County:	Yolo	Industry Sector:	Engineering and Architecture
Applicant:	Davis Joint Unified	Pathway:	Engineering Design

PROJECT DAT	<u>ГА</u>	<u>GRANT DATA</u>	
Type of Project:	New Construction	Eligible Project Costs (50%)	
Reservation of Funds:	Yes	Construction:	\$3,000,000.00
Loan Requested:	No	Equipment:	0.00
Qualifying SFP Project:	N/A	Site Development:	0.00
Number of CTE Classrooms:	1	SFP Deduction:	0.00
SFP Classroom Allowance		Total State Share (50%)	3,000,000.00
Deduction:	N/A	District Share (50%)	3,000,000.00
		Total Project Costs	\$6,000,000.00

PROJECT FINANCIING

	Fund Code	Proposition	
<u>State Share (50%)</u> This Project	951-600	51	\$3,000,000.00
<u>District Share (50%)</u> Cash Contribution State Loan			3,000,000.00
Total Project Cost		_	\$6,000,000.00

Funding Source(s): Proposition 51 Bonds/2016-Nov.

Pursuant to the Board's action on March 11, 2009, this application is presented for unfunded approval and placement on the Unfunded List (Lack of AB 55 Loans). This approval does not constitute a guarantee or commitment of future State funding.

Pursuant to School Facility Program Regulation Section 1859.90.4, the applicant is required to submit a signed Grant Agreement for the project prior to or concurrent with a request for the release of funds.

Pursuant to School Facility Program Regulation Section 1859.199, the State portion of any and all project savings realized from the funding of a Career Technical Education Facilities Program project must be returned to the State.

The Applicant shall ensure that it is in compliance with all applicable laws, regulations and certifications it made on the program forms.

The Applicant is responsible for ensuring that the project is compliant with Prevailing Wage Monitoring and/or Labor Compliance Program requirements at the time construction contracts are executed and/or construction commenced.

Application No:	55/62166-00-015	Site Name:	Edison High
County:	Fresno	Industry Sector:	Health Science and Medical
Applicant:	Fresno Unified		Technology
		Pathway(s):	Biotechnology

PROJECT DATA

<u>GRANT DATA</u>

Type of Project:	New Construction	Eligible Project Costs (50%)	
Reservation of Funds:	Yes	Construction:	\$3,000,000.00
Loan Requested:	No	Equipment:	0.00
Qualifying SFP Project:	N/A	Site Development:	0.00
Number of CTE Classrooms:	7	SFP Deduction:	0.00
SFP Classroom Allowance		Total State Share (50%)	3,000,000.00
Deduction:	N/A	District Share (50%)	3,000,000.00
		Total Project Costs	\$6,000,000.00

PROJECT FINANCIING

	Fund Code	Proposition	
<u>State Share (50%)</u> This Project	951-600	51	\$3,000,000.00
District Share (50%) Cash Contribution			3,000,000.00
State Loan Total Project Cost		_	\$6,000,000.00

Funding Source(s): Proposition 51 Bonds/2016-Nov.

Pursuant to the Board's action on March 11, 2009, this application is presented for unfunded approval and placement on the Unfunded List (Lack of AB 55 Loans). This approval does not constitute a guarantee or commitment of future State funding.

Pursuant to School Facility Program Regulation Section 1859.90.4, the applicant is required to submit a signed Grant Agreement for the project prior to or concurrent with a request for the release of funds.

Pursuant to School Facility Program Regulation Section 1859.199, the State portion of any and all project savings realized from the funding of a Career Technical Education Facilities Program project must be returned to the State.

The Applicant shall ensure that it is in compliance with all applicable laws, regulations and certifications it made on the program forms.

The Applicant is responsible for ensuring that the project is compliant with Prevailing Wage Monitoring and/or Labor Compliance Program requirements at the time construction contracts are executed and/or construction commenced.

Application No:	59/75598-00-001	Site Name:	Caruthers High
County:	Fresno	Industry Sector:	Agriculture and Natural Resources
Applicant:	Caruthers Unified	Pathway:	Agricultural Mechanics

PROJECT DATA	<u>.</u>	<u>GRANT DATA</u>	
Type of Project:	Modernization	Eligible Project Costs (50%)	
Reservation of Funds:	Yes	Construction:	\$161,628.00
Loan Requested:	No	Equipment:	0.00
Qualifying SFP Project:	N/A	Site Development:	0.00
Number of CTE Classrooms:	1	SFP Deduction:	0.00
SFP Classroom Allowance		Total State Share (50%)	161,628.00
Deduction:	N/A	District Share (50%)	161,628.00
		Total Project Costs	\$323,256.00

PROJECT FINANCIING

	Fund Code	Proposition	
<u>State Share (50%)</u> This Project	951-600	51	\$161,628.00
<u>District Share (50%)</u> Cash Contribution State Loan			161,628.00
Total Project Cost			\$323,256.00

Funding Source(s): Proposition 51 Bonds/2016-Nov.

Pursuant to the Board's action on March 11, 2009, this application is presented for unfunded approval and placement on the Unfunded List (Lack of AB 55 Loans). This approval does not constitute a guarantee or commitment of future State funding.

Pursuant to School Facility Program Regulation Section 1859.90.4, the applicant is required to submit a signed Grant Agreement for the project prior to or concurrent with a request for the release of funds.

Pursuant to School Facility Program Regulation Section 1859.199, the State portion of any and all project savings realized from the funding of a Career Technical Education Facilities Program project must be returned to the State.

The Applicant shall ensure that it is in compliance with all applicable laws, regulations and certifications it made on the program forms.

The Applicant is responsible for ensuring that the project is compliant with Prevailing Wage Monitoring and/or Labor Compliance Program requirements at the time construction contracts are executed and/or construction commenced.

Application No:	59/67090-00-005	Site Name:	Rubidoux High
County:	Riverside	Industry Sector:	Arts, Media, and Entertainment
Applicant:	Jurupa Unified	Pathway(s):	Production and Managerial Arts

PROJECT DAT	<u> </u>	<u>GRANT DATA</u>	
Type of Project:	Modernization	Eligible Project Costs (50%)	
Reservation of Funds:	Yes	Construction:	\$105,131.00
Loan Requested:	No	Equipment:	17,638.00
Qualifying SFP Project:	57/67090-00-014	Site Development:	0.00
Number of CTE Classrooms:	1	SFP Deduction:	0.00
SFP Classroom Allowance		Total State Share (50%)	122,769.00
Deduction:	n/a	District Share (50%)	122,769.00
		Total Project Costs	\$245,538.00

PROJECT FINANCIING

	Fund Code	Proposition	
<u>State Share (50%)</u> This Project	951-600	51	\$122,769.00
<u>District Share (50%)</u> Cash Contribution State Loan			122,769.00
Total Project Cost		—	\$245,538.00

Funding Source(s): Proposition 51 Bonds/2016-Nov.

Pursuant to the Board's action on March 11, 2009, this application is presented for unfunded approval and placement on the Unfunded List (Lack of AB 55 Loans). This approval does not constitute a guarantee or commitment of future State funding.

Pursuant to School Facility Program Regulation Section 1859.90.4, the applicant is required to submit a signed Grant Agreement for the project prior to or concurrent with a request for the release of funds.

Pursuant to School Facility Program Regulation Section 1859.199, the State portion of any and all project savings realized from the funding of a Career Technical Education Facilities Program project must be returned to the State.

The Applicant shall ensure that it is in compliance with all applicable laws, regulations and certifications it made on the program forms.

The Applicant is responsible for ensuring that the project is compliant with Prevailing Wage Monitoring and/or Labor Compliance Program requirements at the time construction contracts are executed and/or construction commenced.

The Applicant has requested a Reservation of Funds. Pursuant to School Facility Program Regulation Section 1859.197, the Applicant is required to submit the California Department of Education plan approval and the Division of the State Architect approved plans and specifications to the Office of Public School Construction within 12 months of receiving an Apportionment. If this requirement is not met, the Apportionment will be rescinded without further Board action.

Pursuant to SFP Regulation Sections 1859.193 and 1859.193.1, the District has combined this application with a qualifying SFP application. If the SFP project apportionment is rescinded, this apportionment must also be rescinded.

Application No:	55/67330-21-007	Site Name:	Folsom High
County:	Sacramento	Industry Sector:	Engineering and Architecture
Applicant:	Folsom-Cordova Unified	Pathway(s):	Architectural Design; Engineering Technology

PROJECT DATA

<u>GRANT DATA</u>

Type of Project:	New Construction	Eligible Project Costs (50%)	
Reservation of Funds:	Yes	Construction:	\$2,312,167.00
Loan Requested:	No	Equipment:	46,627.00
Qualifying SFP Project:	N/A	Site Development:	641,206.00
Number of CTE Classrooms:	3	SFP Deduction:	0.00
SFP Classroom Allowance		Total State Share (50%)	3,000,000.00
Deduction:	N/A	District Share (50%)	3,000,000.00
		Total Project Costs	\$6,000,000.00

PROJECT FINANCIING

	Fund Code	Proposition	
<u>State Share (50%)</u> This Project	951-600	51	\$3,000,000.00
<u>District Share (50%)</u> Cash Contribution			3,000,000.00
State Loan Total Project Cost		—	\$6,000,000.00

Funding Source(s): Proposition 51 Bonds/2016-Nov.

Pursuant to the Board's action on March 11, 2009, this application is presented for unfunded approval and placement on the Unfunded List (Lack of AB 55 Loans). This approval does not constitute a guarantee or commitment of future State funding.

Pursuant to School Facility Program Regulation Section 1859.90.4, the applicant is required to submit a signed Grant Agreement for the project prior to or concurrent with a request for the release of funds.

Pursuant to School Facility Program Regulation Section 1859.199, the State portion of any and all project savings realized from the funding of a Career Technical Education Facilities Program project must be returned to the State.

The Applicant shall ensure that it is in compliance with all applicable laws, regulations and certifications it made on the program forms.

The Applicant is responsible for ensuring that the project is compliant with Prevailing Wage Monitoring and/or Labor Compliance Program requirements at the time construction contracts are executed and/or construction commenced.

Application No:	55/67173-00-003	Site Name:	Desert Hot Springs High
County:	Riverside	Industry Sector:	Public Safety
Applicant:	Palm Springs Unified	Pathway(s):	Public Safety; Emergency Response

PROJECT DATA		GRANT DATA	
Type of Project:	New Construction	Eligible Project Costs (50%)	
Reservation of Funds:	No	Construction:	\$2,095,983.00
Loan Requested:	No	Equipment:	0.00
Qualifying SFP Project:	n/a	Site Development:	511,564.00
Number of CTE Classrooms:	2	SFP Deduction:	0.00
SFP Classroom Allowance		Total State Share (50%)	2,607,547.00
Deduction:	n/a	District Share (50%)	2,607,547.00
		Total Project Costs	\$5,215,094.00

PROJECT FINANCIING

	Fund Code	Proposition	
<u>State Share (50%)</u> This Project	951-600	51	\$2,607,547.00
<u>District Share (50%)</u> Cash Contribution State Loan			2,607,547.00
Total Project Cost		_	\$5,215,094.00

Funding Source(s): Proposition 51 Bonds/2016-Nov.

Pursuant to the Board's action on March 11, 2009, this application is presented for unfunded approval and placement on the Unfunded List (Lack of AB 55 Loans). This approval does not constitute a guarantee or commitment of future State funding.

Pursuant to School Facility Program Regulation Section 1859.90.4, the applicant is required to submit a signed Grant Agreement for the project prior to or concurrent with a request for the release of funds.

Pursuant to School Facility Program Regulation Section 1859.199, the State portion of any and all project savings realized from the funding of a Career Technical Education Facilities Program project must be returned to the State.

The Applicant shall ensure that it is in compliance with all applicable laws, regulations and certifications it made on the program forms.

The Applicant is responsible for ensuring that the project is compliant with Prevailing Wage Monitoring and/or Labor Compliance Program requirements at the time construction contracts are executed and/or construction commenced.

Application No:	59/73452-00-007	Site Name:	John A. Rowland High
County:	Los Angeles	Industry Sector:	Transportation
Applicant:	Rowland Unified	Pathway(s):	System Diagnostics, Service, and Repair

PROJECT DATA

<u>GRANT DATA</u>

Type of Project:	Modernization	Eligible Project Costs (50%)	
Reservation of Funds:	Yes	Construction:	\$502,530.00
Loan Requested:	No	Equipment:	5,250.00
Qualifying SFP Project:	N/A	Site Development:	0.00
Number of CTE Classrooms:	2	SFP Deduction:	0.00
SFP Classroom Allowance		Total State Share (50%)	507,780.00
Deduction:	N/A	District Share (50%)	507,780.00
		Total Project Costs	\$1,015,560.00

PROJECT FINANCIING

	Fund Code	Proposition	
<u>State Share (50%)</u> This Project	951-600	51	\$507,780.00
<u>District Share (50%)</u> Cash Contribution State Loan			507,780.00
Total Project Cost			\$1,015,560.00

Funding Source(s): Proposition 51 Bonds/2016-Nov.

Pursuant to the Board's action on March 11, 2009, this application is presented for unfunded approval and placement on the Unfunded List (Lack of AB 55 Loans). This approval does not constitute a guarantee or commitment of future State funding.

Pursuant to School Facility Program Regulation Section 1859.90.4, the applicant is required to submit a signed Grant Agreement for the project prior to or concurrent with a request for the release of funds.

Pursuant to School Facility Program Regulation Section 1859.199, the State portion of any and all project savings realized from the funding of a Career Technical Education Facilities Program project must be returned to the State.

The Applicant shall ensure that it is in compliance with all applicable laws, regulations and certifications it made on the program forms.

The Applicant is responsible for ensuring that the project is compliant with Prevailing Wage Monitoring and/or Labor Compliance Program requirements at the time construction contracts are executed and/or construction commenced.

Application No:	55/66266-00-008	Site Name:	Vintage High
County:	Napa	Industry Sector:	Hospitality, Tourism, and Recreation
Applicant:	Napa Valley Unified	Pathway(s):	Food Service and Hospitality

PROJECT DATA		GRANT DATA	
Type of Project:	New Construction	Eligible Project Costs (50%)	
Reservation of Funds:	Yes	Construction:	\$1,216,677.00
Loan Requested:	No	Equipment:	148,363.00
Qualifying SFP Project:	N/A	Site Development:	484,573.00
Number of CTE Classrooms:	1	SFP Deduction:	0.00
SFP Classroom Allowance		Total State Share (50%)	1,849,613.00
Deduction:	N/A	District Share (50%)	1,849,613.00
		Total Project Costs	\$3,699,226.00

PROJECT FINANCIING

	Fund Code	Proposition	
<u>State Share (50%)</u> This Project	951-600	51	\$1,849,613.00
<u>District Share (50%)</u> Cash Contribution State Loan			1,849,613.00
Total Project Cost		_	\$3,699,226.00

Funding Source(s): Proposition 51 Bonds/2016-Nov.

Pursuant to the Board's action on March 11, 2009, this application is presented for unfunded approval and placement on the Unfunded List (Lack of AB 55 Loans). This approval does not constitute a guarantee or commitment of future State funding.

Pursuant to School Facility Program Regulation Section 1859.90.4, the applicant is required to submit a signed Grant Agreement for the project prior to or concurrent with a request for the release of funds.

Pursuant to School Facility Program Regulation Section 1859.199, the State portion of any and all project savings realized from the funding of a Career Technical Education Facilities Program project must be returned to the State.

The Applicant shall ensure that it is in compliance with all applicable laws, regulations and certifications it made on the program forms.

The Applicant is responsible for ensuring that the project is compliant with Prevailing Wage Monitoring and/or Labor Compliance Program requirements at the time construction contracts are executed and/or construction commenced.

Application No:	59/70953-00-003	Site Name:	Sonoma Valley High
County:	Sonoma	Industry Sector	: Hospitality, Tourism, and Recreation
Applicant:	Sonoma Valley Unified	Pathway(s):	Food Service and Hospitality

PROJECT DATA	<u>A</u>	<u>GRANT DATA</u>	
Type of Project:	Modernization	Eligible Project Costs (50%)	
Reservation of Funds:	Yes	Construction:	\$1,455,912.00
Loan Requested:	No	Equipment:	44,088.00
Qualifying SFP Project:	N/A	Site Development:	0.00
Number of CTE Classrooms:	2	SFP Deduction:	0.00
SFP Classroom Allowance		Total State Share (50%)	1,500,000.00
Deduction:	N/A	District Share (50%)	1,500,000.00
		Total Project Costs	\$3,000,000.00

PROJECT FINANCIING

	Fund Code	Proposition	
<u>State Share (50%)</u> This Project	951-600	51	\$1,500,000.00
<u>District Share (50%)</u> Cash Contribution State Loan			1,500,000.00
Total Project Cost			\$3,000,000.00

Funding Source(s): Proposition 51 Bonds/2016-Nov.

Pursuant to the Board's action on March 11, 2009, this application is presented for unfunded approval and placement on the Unfunded List (Lack of AB 55 Loans). This approval does not constitute a guarantee or commitment of future State funding.

Pursuant to School Facility Program Regulation Section 1859.90.4, the applicant is required to submit a signed Grant Agreement for the project prior to or concurrent with a request for the release of funds.

Pursuant to School Facility Program Regulation Section 1859.199, the State portion of any and all project savings realized from the funding of a Career Technical Education Facilities Program project must be returned to the State.

The Applicant shall ensure that it is in compliance with all applicable laws, regulations and certifications it made on the program forms.

The Applicant is responsible for ensuring that the project is compliant with Prevailing Wage Monitoring and/or Labor Compliance Program requirements at the time construction contracts are executed and/or construction commenced.

Application No:	55/73973-00-001	Site Name:	Center High
County:	Sacramento	Industry Sector:	Building and Construction Trades
Applicant:	Center Joint Unified	Pathway(s):	Residential and Commercial Construction

PROJECT DATA

<u>GRANT DATA</u>

Type of Project:	New Construction	Eligible Project Costs (50%)	
Reservation of Funds:	Yes	Construction:	\$1,644,450.00
Loan Requested:	No	Equipment:	26,095.00
Qualifying SFP Project:	N/A	Site Development:	130,500.00
Number of CTE Classrooms:	1	SFP Deduction:	0.00
SFP Classroom Allowance		Total State Share (50%)	1,801,045.00
Deduction:	N/A	District Share (50%)	1,801,045.00
		Total Project Costs	\$3,602,090.00

PROJECT FINANCIING

	Fund Code	Proposition	
<u>State Share (50%)</u> This Project	951-600	51	\$1,801,045.00
<u>District Share (50%)</u> Cash Contribution			1,801,045.00
State Loan Total Project Cost		_	\$3,602,090.00

Funding Source(s): Proposition 51 Bonds/2016-Nov.

Pursuant to the Board's action on March 11, 2009, this application is presented for unfunded approval and placement on the Unfunded List (Lack of AB 55 Loans). This approval does not constitute a guarantee or commitment of future State funding.

Pursuant to School Facility Program Regulation Section 1859.90.4, the applicant is required to submit a signed Grant Agreement for the project prior to or concurrent with a request for the release of funds.

Pursuant to School Facility Program Regulation Section 1859.199, the State portion of any and all project savings realized from the funding of a Career Technical Education Facilities Program project must be returned to the State.

The Applicant shall ensure that it is in compliance with all applicable laws, regulations and certifications it made on the program forms.

The Applicant is responsible for ensuring that the project is compliant with Prevailing Wage Monitoring and/or Labor Compliance Program requirements at the time construction contracts are executed and/or construction commenced.

Application No:	55/62166-00-016	Site Name:	Edison High
County:	Fresno	Industry Sector:	Engineering and Architecture
Applicant:	Fresno Unified	Pathway(s):	Engineering Technology

PROJECT DA	TA	<u>GRANT DATA</u>	
Type of Project:	New Construction	Eligible Project Costs (50%)	
Reservation of Funds:	Yes	Construction:	\$1,605,950.00
Loan Requested:	No	Equipment:	0.00
Qualifying SFP Project:	N/A	Site Development:	92,825.00
Number of CTE Classrooms:	3	SFP Deduction:	0.00
SFP Classroom Allowance		Total State Share (50%)	1,698,775.00
Deduction:	N/A	District Share (50%)	1,698,775.00
		Total Project Costs	\$3,397,550.00

PROJECT FINANCIING

	Fund Code	Proposition	
<u>State Share (50%)</u> This Project	951-600	51	\$1,698,775.00
<u>District Share (50%)</u> Cash Contribution State Loan			1,698,775.00
Total Project Cost		—	\$3,397,550.00

Funding Source(s): Proposition 51 Bonds/2016-Nov.

Pursuant to the Board's action on March 11, 2009, this application is presented for unfunded approval and placement on the Unfunded List (Lack of AB 55 Loans). This approval does not constitute a guarantee or commitment of future State funding.

Pursuant to School Facility Program Regulation Section 1859.90.4, the applicant is required to submit a signed Grant Agreement for the project prior to or concurrent with a request for the release of funds.

Pursuant to School Facility Program Regulation Section 1859.199, the State portion of any and all project savings realized from the funding of a Career Technical Education Facilities Program project must be returned to the State.

The Applicant shall ensure that it is in compliance with all applicable laws, regulations and certifications it made on the program forms.

The Applicant is responsible for ensuring that the project is compliant with Prevailing Wage Monitoring and/or Labor Compliance Program requirements at the time construction contracts are executed and/or construction commenced.

The Applicant has requested a Reservation of Funds. Pursuant to School Facility Program Regulation Section 1859.197, the Applicant is required to submit the California Department of Education plan approval and the Division of the State Architect approved plans and specifications to the Office of Public School Construction within 12 months of receiving an Apportionment. If this requirement is not met, the Apportionment will be rescinded without further Board action.

COANT DATA

APPLICANT DATA

Application No:	55/69856-00-001	Site Name:	Anderson High
County:	Shasta	Industry Sector:	Agriculture and Natural Resources
Applicant:	Anderson Union High	Pathway:	Agriscience

PROJECT DAT	A	GRANTDATA	
Type of Project:	New Construction	Eligible Project Costs (50%)	
Reservation of Funds:	Yes	Construction:	\$675,000.00
Loan Requested:	No	Equipment:	0.00
Qualifying SFP Project:	N/A	Site Development:	0.00
Number of CTE Classrooms:	2	Project Assistance:	7,615.00
SFP Classroom Allowance		SFP Deduction:	0.00
Deduction:	N/A	Total State Share (50%)	682,615.00
		District Share (50%)	682,615.00
		Total Project Costs	\$1,365,230.00

PROJECT FINANCIING

	Fund Code	Proposition	
<u>State Share (50%)</u> This Project	951-600	51	\$682,615.00
<u>District Share (50%)</u> Cash Contribution State Loan			682,615.00
Total Project Cost		—	\$1,365,230.00

Funding Source(s): Proposition 51 Bonds/2016-Nov.

Pursuant to the Board's action on March 11, 2009, this application is presented for unfunded approval and placement on the Unfunded List (Lack of AB 55 Loans). This approval does not constitute a guarantee or commitment of future State funding.

Pursuant to School Facility Program Regulation Section 1859.90.4, the applicant is required to submit a signed Grant Agreement for the project prior to or concurrent with a request for the release of funds.

Pursuant to School Facility Program Regulation Section 1859.199, the State portion of any and all project savings realized from the funding of a Career Technical Education Facilities Program project must be returned to the State.

The Applicant shall ensure that it is in compliance with all applicable laws, regulations and certifications it made on the program forms.

The Applicant is responsible for ensuring that the project is compliant with Prevailing Wage Monitoring and/or Labor Compliance Program requirements at the time construction contracts are executed and/or construction commenced.

Application No:	55/72678-00-003	Site Name:	Davis Senior High
County:	Yolo	Industry Sector:	Transportation
Applicant:	Davis Joint Unified	Pathway:	System Diagnostics, Service and Repair

PROJECT DATA

<u>GRANT DATA</u>

Type of Project:	New Construction	Eligible Project Costs (50%)	
Reservation of Funds:	Yes	Construction:	\$1,282,492.00
Loan Requested:	No	Equipment:	129,742.00
Qualifying SFP Project:	N/A	Site Development:	247,187.00
Number of CTE Classrooms:	1	SFP Deduction:	0.00
SFP Classroom Allowance		Total State Share (50%)	1,659,421.00
Deduction:	N/A	District Share (50%)	1,659,421.00
		Total Project Costs	\$3,318,842.00

PROJECT FINANCIING

	Fund Code	Proposition	
<u>State Share (50%)</u> This Project	951-600	51	\$1,659,421.00
<u>District Share (50%)</u> Cash Contribution			1,659,421.00
State Loan Total Project Cost		—	\$3,318,842.00

Funding Source(s): Proposition 51 Bonds/2016-Nov.

Pursuant to the Board's action on March 11, 2009, this application is presented for unfunded approval and placement on the Unfunded List (Lack of AB 55 Loans). This approval does not constitute a guarantee or commitment of future State funding.

Pursuant to School Facility Program Regulation Section 1859.90.4, the applicant is required to submit a signed Grant Agreement for the project prior to or concurrent with a request for the release of funds.

Pursuant to School Facility Program Regulation Section 1859.199, the State portion of any and all project savings realized from the funding of a Career Technical Education Facilities Program project must be returned to the State.

The Applicant shall ensure that it is in compliance with all applicable laws, regulations and certifications it made on the program forms.

The Applicant is responsible for ensuring that the project is compliant with Prevailing Wage Monitoring and/or Labor Compliance Program requirements at the time construction contracts are executed and/or construction commenced.

Application No:	55/62166-00-013	Site Name:	Fresno High
County:	Fresno	Industry Sector:	Engineering and Architecture
Applicant:	Fresno Unified	Pathway:	Architectural Design; Engineering Design

PROJECT DATA

GRANT DATA

Type of Project:	New Construction	Eligible Project Costs (50%)	
Reservation of Funds:	Yes	Construction:	\$1,669,467.00
Loan Requested:	No	Equipment:	0.00
Qualifying SFP Project:	N/A	Site Development:	218,533.00
Number of CTE Classrooms:	2	SFP Deduction:	0.00
SFP Classroom Allowance		Total State Share (50%)	1,888,000.00
Deduction:	N/A	District Share (50%)	1,888,000.00
		Total Project Costs	\$3,776,000.00

PROJECT FINANCIING

	Fund Code	Proposition	
<u>State Share (50%)</u> This Project	951-600	51	\$1,888,000.00
District Share (50%) Cash Contribution			1,888,000.00
State Loan Total Project Cost		_	\$3,776,000.00

Funding Source(s): Proposition 51 Bonds/2016-Nov.

Pursuant to the Board's action on March 11, 2009, this application is presented for unfunded approval and placement on the Unfunded List (Lack of AB 55 Loans). This approval does not constitute a guarantee or commitment of future State funding.

Pursuant to School Facility Program Regulation Section 1859.90.4, the applicant is required to submit a signed Grant Agreement for the project prior to or concurrent with a request for the release of funds.

Pursuant to School Facility Program Regulation Section 1859.199, the State portion of any and all project savings realized from the funding of a Career Technical Education Facilities Program project must be returned to the State.

The Applicant shall ensure that it is in compliance with all applicable laws, regulations and certifications it made on the program forms.

The Applicant is responsible for ensuring that the project is compliant with Prevailing Wage Monitoring and/or Labor Compliance Program requirements at the time construction contracts are executed and/or construction commenced.

Application No:	55/75598-00-002	Site Name:	Caruthers High
County:	Fresno	Industry Sector:	Agriculture and Natural Resources
Applicant:	Caruthers Unified	Pathway(s):	Ornamental Horticulture

PROJECT DA	ΤΑ	<u>GRANT DATA</u>	
Type of Project:	New Construction	Eligible Project Costs (50%)	
Reservation of Funds:	Yes	Construction:	\$548,550.00
Loan Requested:	No	Equipment:	0.00
Qualifying SFP Project:	N/A	Site Development:	62,598.00
Number of CTE Classrooms:	1	Project Assistance:	7,615.00
SFP Classroom Allowance		SFP Deduction:	0.00
Deduction:	N/A	Total State Share (50%)	618,763.00
		District Share (50%)	618,763.00
		Total Project Costs	\$1,237,526.00

PROJECT FINANCIING

	Fund Code	Proposition	
<u>State Share (50%)</u> This Project	951-600	51	\$618,763.00
<u>District Share (50%)</u> Cash Contribution State Loan			618,763.00
Total Project Cost			\$1,237,526.00

Funding Source(s): Proposition 51 Bonds/2016-Nov.

Pursuant to the Board's action on March 11, 2009, this application is presented for unfunded approval and placement on the Unfunded List (Lack of AB 55 Loans). This approval does not constitute a guarantee or commitment of future State funding.

Pursuant to School Facility Program Regulation Section 1859.90.4, the applicant is required to submit a signed Grant Agreement for the project prior to or concurrent with a request for the release of funds.

Pursuant to School Facility Program Regulation Section 1859.199, the State portion of any and all project savings realized from the funding of a Career Technical Education Facilities Program project must be returned to the State.

The Applicant shall ensure that it is in compliance with all applicable laws, regulations and certifications it made on the program forms.

The Applicant is responsible for ensuring that the project is compliant with Prevailing Wage Monitoring and/or Labor Compliance Program requirements at the time construction contracts are executed and/or construction commenced.

Application No:	59/73452-00-008	Site Name:	Nogales High
County:	Los Angeles	Industry Sector:	Engineering and Architecture
Applicant:	Rowland Unified	Pathway(s):	Engineering Technology

PROJECT DATA	<u>N</u>	<u>GRANT DATA</u>	
Type of Project:	Modernization	Eligible Project Costs (50%)	
Reservation of Funds:	Yes	Construction:	\$256,812.00
Loan Requested:	No	Equipment:	0.00
Qualifying SFP Project:	N/A	Site Development:	0.00
Number of CTE Classrooms:	2	SFP Deduction:	0.00
SFP Classroom Allowance		Total State Share (50%)	256,812.00
Deduction:	N/A	District Share (50%)	256,812.00
		Total Project Costs	\$513,624.00

PROJECT FINANCIING

	Fund Code	Proposition	
<u>State Share (50%)</u> This Project	951-600	51	\$256,812.00
<u>District Share (50%)</u> Cash Contribution State Loan			256,812.00
Total Project Cost			\$513,624.00

Funding Source(s): Proposition 51 Bonds/2016-Nov.

Pursuant to the Board's action on March 11, 2009, this application is presented for unfunded approval and placement on the Unfunded List (Lack of AB 55 Loans). This approval does not constitute a guarantee or commitment of future State funding.

Pursuant to School Facility Program Regulation Section 1859.90.4, the applicant is required to submit a signed Grant Agreement for the project prior to or concurrent with a request for the release of funds.

Pursuant to School Facility Program Regulation Section 1859.199, the State portion of any and all project savings realized from the funding of a Career Technical Education Facilities Program project must be returned to the State.

The Applicant shall ensure that it is in compliance with all applicable laws, regulations and certifications it made on the program forms.

The Applicant is responsible for ensuring that the project is compliant with Prevailing Wage Monitoring and/or Labor Compliance Program requirements at the time construction contracts are executed and/or construction commenced.

GRANT DATA

APPLICANT DATA

••	55/67330-21-006	Industry Sector:	Manufacturing and Product
County:	Sacramento		Development
Applicant:	Folsom-Cordova Unified	Pathway(s):	Product Innovation and Design
Site Name:	Folsom High		

PROJECT DATA		<u>GRANT DATA</u>		
Type of Project:	New Construction	Eligible Project Costs (50%)		
Reservation of Funds:	Yes	Construction:	\$2,183,207.00	
Loan Requested:	No	Equipment:	300,477.00	
Qualifying SFP Project:	N/A	Site Development:	516,316.00	
Number of CTE Classrooms:	1	SFP Deduction:	0.00	
SFP Classroom Allowance		Total State Share (50%)	3,000,000.00	
Deduction:	N/A	District Share (50%)	3,000,000.00	
		Total Project Costs	\$6,000,000.00	

PROJECT FINANCIING

	Fund Code	Proposition	
<u>State Share (50%)</u> This Project	951-600	51	\$3,000,000.00
<u>District Share (50%)</u> Cash Contribution State Loan			3,000,000.00
Total Project Cost		_	\$6,000,000.00

Funding Source(s): Proposition 51 Bonds/2016-Nov.

Pursuant to the Board's action on March 11, 2009, this application is presented for unfunded approval and placement on the Unfunded List (Lack of AB 55 Loans). This approval does not constitute a guarantee or commitment of future State funding.

Pursuant to School Facility Program Regulation Section 1859.90.4, the applicant is required to submit a signed Grant Agreement for the project prior to or concurrent with a request for the release of funds.

Pursuant to School Facility Program Regulation Section 1859.199, the State portion of any and all project savings realized from the funding of a Career Technical Education Facilities Program project must be returned to the State.

The Applicant shall ensure that it is in compliance with all applicable laws, regulations and certifications it made on the program forms.

The Applicant is responsible for ensuring that the project is compliant with Prevailing Wage Monitoring and/or Labor Compliance Program requirements at the time construction contracts are executed and/or construction commenced.

Career Technical Education Facilities Program – Grant Approval

APPLICANT DATA

Application No: County: Applicant:	55/75531-00-007 Tulare Dinuba Unified		Site Name: Industry Sector: Pathway:	Dinuba High Agriculture and Natural Resources Plant and Soil Science Animal Science
	PROJECT DATA			<u>GRANT DATA</u>
Type of Project:	New	Construction	Eligible Project C	osts (50%)
Reservation of I	Funds:	Yes	Construction:	\$2,741,049.00
Loan Requested	d:	Yes	Equipment:	118,144.00
Qualifying SFP	Project:	N/A	Site Developmen	t: 140,807.00
Number of CTE	Classrooms:	5	SFP Deduction:	0.00
SFP Classroom	Allowance		Total State Share	(50%) 3,000,000.00
Deduction:		N/A	District Share (50	%) 3,000,000.00
			Total Project Cos	ts \$6,000,000.00
		PROJECT FI	NANCIING	
State Share (50	Fund Code 9%)	e Proposition		
This Project	951-600	51	\$3,000,000.00	
District Share (Cash Contribut	•			
State Loan	951-605	51	3,000,000.00	
Total Project C	ost	_	\$6,000,000.00	-
	(c): Proposition 51 Ro			-

Funding Source(s): Proposition 51 Bonds/2016-Nov.

Pursuant to the Board's action on March 11, 2009, this application is presented for unfunded approval and placement on the Unfunded List (Lack of AB 55 Loans). This approval does not constitute a guarantee or commitment of future State funding.

Pursuant to School Facility Program Regulation Section 1859.90.4, the applicant is required to submit a signed Grant Agreement for the project prior to or concurrent with a request for the release of funds.

Pursuant to School Facility Program Regulation Section 1859.199, the State portion of any and all project savings realized from the funding of a Career Technical Education Facilities Program project must be returned to the State.

The Applicant shall ensure that it is in compliance with all applicable laws, regulations and certifications it made on the program forms.

The Applicant is responsible for ensuring that the project is compliant with Prevailing Wage Monitoring and/or Labor Compliance Program requirements at the time construction contracts are executed and/or construction commenced.

The Applicant has requested a Reservation of Funds. Pursuant to School Facility Program Regulation Section 1859.197, the Applicant is required to submit the California Department of Education plan approval and the Division of the State Architect approved plans and specifications to the Office of Public School Construction within 12 months of receiving an Apportionment. If this requirement is not met, the Apportionment will be rescinded without further Board action.

Pursuant to School Facility Program Regulation Section 1859.194, the Applicant has requested a loan to supplement the Applicant's required matching share. The loan agreement shall include interest set at the same rate as charged by the Pooled Money Investment Board as of the date of Apportionment.

The Applicant is required to submit a complete and executed loan agreement within 30 days of the date that the Office of Public School Construction provides the loan agreement to the Applicant.

Since the Applicant has requested a loan equal to the Applicant's entire matching share, the Office of Public School Construction will release ten percent of the CTEFP grant amount to the applicant within 30 calendar days of the Apportionment pursuant to School Facility Program Regulation Section 1859.197. If the Applicant does not meet the requirements of School Facility Program Regulation Section 1859.197 related to a reservation and the requirements for a release of funds, the Applicant is required to return the amount released, plus interest, in accordance with the repayment provisions identified in School Facility Program Regulation Section 1859.106.1.



September 30, 2020

Application No:	55/61796-02-002	Site Name:	El Cerrito Senior High
County:	Contra Costa	Industry Sector:	Information and Communication
Applicant:	West Contra Costa Unified		Technologies
		Pathway:	Software and Systems Development

GRANT DATA

Type of Project:	New Construction	Eligible Project Costs (50%)	
Reservation of Funds:	Yes	Construction:	\$1,028,433.00
Loan Requested:	No	Equipment:	0.00
Qualifying SFP Project:	N/A	Site Development:	8,984.00
Number of CTE Classrooms:	3	SFP Deduction:	0.00
SFP Classoom Allowance		Total State Share (50%)	1,037,417.00
Deduction:	N/A	District Share (50%)	1,037,417.00
		Total Project Costs	\$2,074,834.00

PROJECT FINANCIING

	Fund Code	Proposition	
<u>State Share (50%)</u> This Project	951-600	51	\$1,037,417.00
<u>District Share (50%)</u> Cash Contribution			1,037,417.00
State Loan Total Project Cost			\$2,074,834.00

Funding Source(s): Proposition 51 Bonds/2016-Nov.

PROJECT DATA

Pursuant to the Board's action on March 11, 2009, this application is presented for unfunded approval and placement on the Unfunded List (Lack of AB 55 Loans). This approval does not constitute a guarantee or commitment of future State funding.

Pursuant to School Facility Program Regulation Section 1859.90.4, the applicant is required to submit a signed Grant Agreement for the project prior to or concurrent with a request for the release of funds.

Pursuant to School Facility Program Regulation Section 1859.199, the State portion of any and all project savings realized from the funding of a Career Technical Education Facilities Program project must be returned to the State.

The Applicant shall ensure that it is in compliance with all applicable laws, regulations and certifications it made on the program forms.

The Applicant is responsible for ensuring that the project is compliant with Prevailing Wage Monitoring and/or Labor Compliance Program requirements at the time construction contracts are executed and/or construction commenced.

Application No:	55/62166-00-017	Site Name:	Edison High
County:	Fresno	Industry Sector:	Information and Communication
Applicant:	Fresno Unified		Technologies
		Pathway(s):	Software and Systems Development

PROJECT DATA

GRANT DATA

Type of Project:	New Construction	<u>Eligible Project Costs (50%)</u>	
Reservation of Funds:	Yes	Construction:	\$1,520,543.00
Loan Requested:	No	Equipment:	0.00
Qualifying SFP Project:	N/A	Site Development:	87,861.00
Number of CTE Classrooms:	3	SFP Deduction:	0.00
SFP Classroom Allowance		Total State Share (50%)	1,608,404.00
Deduction:	N/A	District Share (50%)	1,608,404.00
		Total Project Costs	\$3,216,808.00

PROJECT FINANCIING

	Fund Code	Proposition	
<u>State Share (50%)</u> This Project	951-600	51	\$1,608,404.00
<u>District Share (50%)</u> Cash Contribution State Loan			1,608,404.00
Total Project Cost		_	\$3,216,808.00

Funding Source(s): Proposition 51 Bonds/2016-Nov.

Pursuant to the Board's action on March 11, 2009, this application is presented for unfunded approval and placement on the Unfunded List (Lack of AB 55 Loans). This approval does not constitute a guarantee or commitment of future State funding.

Pursuant to School Facility Program Regulation Section 1859.90.4, the applicant is required to submit a signed Grant Agreement for the project prior to or concurrent with a request for the release of funds.

Pursuant to School Facility Program Regulation Section 1859.199, the State portion of any and all project savings realized from the funding of a Career Technical Education Facilities Program project must be returned to the State.

The Applicant shall ensure that it is in compliance with all applicable laws, regulations and certifications it made on the program forms.

The Applicant is responsible for ensuring that the project is compliant with Prevailing Wage Monitoring and/or Labor Compliance Program requirements at the time construction contracts are executed and/or construction commenced.

Application No:	55/68759-00-006	Site Name:	Nipomo High
County:	San Luis Obispo	Industry Sector:	Health Science and Medical Tech
Applicant:	Lucia Mar Unified	Pathway:	Patient Care

PROJECT DATA		<u>GRANT DATA</u>	
Type of Project:	New Construction	Eligible Project Costs (50%)	
Reservation of Funds:	Yes	Construction:	\$547,500.00
Loan Requested:	No	Equipment:	10,927.00
Qualifying SFP Project:	N/A	Site Development:	54,750.00
Number of CTE Classrooms:	2	SFP Deduction:	0.00
SFP Classroom Allowance		Total State Share (50%)	613,177.00
Deduction:	N/A	District Share (50%)	613,177.00
		Total Project Costs	\$1,226,354.00

PROJECT FINANCIING

	Fund Code	Proposition	
<u>State Share (50%)</u> This Project	951-600	51	\$613,177.00
<u>District Share (50%)</u> Cash Contribution State Loan			613,177.00
Total Project Cost		_	\$1,226,354.00

Funding Source(s): Proposition 51 Bonds/2016-Nov.

Pursuant to the Board's action on March 11, 2009, this application is presented for unfunded approval and placement on the Unfunded List (Lack of AB 55 Loans). This approval does not constitute a guarantee or commitment of future State funding.

Pursuant to School Facility Program Regulation Section 1859.90.4, the applicant is required to submit a signed Grant Agreement for the project prior to or concurrent with a request for the release of funds.

Pursuant to School Facility Program Regulation Section 1859.199, the State portion of any and all project savings realized from the funding of a Career Technical Education Facilities Program project must be returned to the State.

The Applicant shall ensure that it is in compliance with all applicable laws, regulations and certifications it made on the program forms.

The Applicant is responsible for ensuring that the project is compliant with Prevailing Wage Monitoring and/or Labor Compliance Program requirements at the time construction contracts are executed and/or construction commenced.

Application No: County: Applicant: Site Name:	59/67090-00-007 Riverside Jurupa Unified Jurupa Valley High		Industry Sector: Pathway(s):	Building and Constr Residential and Con Construction	
	PROJECT DATA			GRANT DATA	
Type of Project:	Mo	odernization	Eligible Project C	<u> Costs (50%)</u>	
Reservation of F	unds:	No	Construction:		\$38,565.00
Loan Requested	:	No	Equipment:		39,011.00
Qualifying SFP F	Project: 57/6	7090-00-011	Site Developmen	it:	0.00
Number of CTE	Classrooms:	3	SFP Deduction:		0.00
SFP Classroom	Allowance		Total State Share	e (50%)	77,576.00
Deduction:		n/a	District Share (50	0%)	77,576.00
			Total Project Cos	sts	\$155,152.00
		PROJECT I	FINANCIING		
	Fund Coc	le Proposition			
State Share (50	<u>%)</u>				
This Project	951-600	51	\$77,576.00		
District Share (50% <u>)</u>				

Funding Source(s): Proposition 51 Bonds/2016-Nov.

Pursuant to the Board's action on March 11, 2009, this application is presented for unfunded approval and placement on the Unfunded List (Lack of AB 55 Loans). This approval does not constitute a guarantee or commitment of future State funding.

Pursuant to School Facility Program Regulation Section 1859.90.4, the applicant is required to submit a signed Grant Agreement for the project prior to or concurrent with a request for the release of funds.

Pursuant to School Facility Program Regulation Section 1859.199, the State portion of any and all project savings realized from the funding of a Career Technical Education Facilities Program project must be returned to the State.

The Applicant shall ensure that it is in compliance with all applicable laws, regulations and certifications it made on the program forms.

The Applicant is responsible for ensuring that the project is compliant with Prevailing Wage Monitoring and/or Labor Compliance Program requirements at the time construction contracts are executed and/or construction commenced.

Pursuant to SFP Regulation Sections 1859.193 and 1859.193.1, the District has combined this application with a qualifying SFP application. If the SFP project apportionment is rescinded, this apportionment must also be rescinded.

Application No:	59/68809-00-010	Site Name:	San Luis Obispo High
County:	San Luis Obispo	Industry Sector:	Agriculture and Natural Resources
Applicant:	San Luis Coastal Unified	Pathway:	Agricultural Business; Agriscience; Animal Science; Ornamental Horticulture

PROJECT DATA

GRANT DATA

Type of Project:	 Modernization	Eligible Project Costs (50%)	
Reservation of Funds:	Yes	Construction:	\$1,049,547.00
Loan Requested:	No	Equipment:	7,806.00
Qualifying SFP Project:	N/A	Site Development:	0.00
Number of CTE Classrooms:	3	SFP Deduction:	0.00
SFP Classroom Allowance		Total State Share (50%)	1,057,353.00
Deduction:	N/A	District Share (50%)	1,057,353.00
		Total Project Costs	\$2,114,706.00

PROJECT FINANCIING

	Fund Code	Proposition	
<u>State Share (50%)</u> This Project	951-600	51	\$1,057,353.00
<u>District Share (50%)</u> Cash Contribution State Loan			1,057,353.00
Total Project Cost		_	\$2,114,706.00

Funding Source(s): Proposition 51 Bonds/2016-Nov.

Pursuant to the Board's action on March 11, 2009, this application is presented for unfunded approval and placement on the Unfunded List (Lack of AB 55 Loans). This approval does not constitute a guarantee or commitment of future State funding.

Pursuant to School Facility Program Regulation Section 1859.90.4, the applicant is required to submit a signed Grant Agreement for the project prior to or concurrent with a request for the release of funds.

Pursuant to School Facility Program Regulation Section 1859.199, the State portion of any and all project savings realized from the funding of a Career Technical Education Facilities Program project must be returned to the State.

The Applicant shall ensure that it is in compliance with all applicable laws, regulations and certifications it made on the program forms.

The Applicant is responsible for ensuring that the project is compliant with Prevailing Wage Monitoring and/or Labor Compliance Program requirements at the time construction contracts are executed and/or construction commenced.

Application No:	59/68809-00-011	Site Name:	Morro Bay High
County:	San Luis Obispo	Industry Sector:	Agriculture and Natural Resources
Applicant:	San Luis Coastal Unified	Pathway:	Agricultural Business; Agriscience; Animal Science

<u>PROJECT DATA</u>

GRANT DATA

Type of Project:	Modernization	Eligible Project Costs (50%)	
Reservation of Funds:	Yes	Construction:	\$1,148,680.00
Loan Requested:	No	Equipment:	93,128.00
Qualifying SFP Project:	N/A	Site Development:	0.00
Number of CTE Classrooms:	2	SFP Deduction:	0.00
SFP Classroom Allowance		Total State Share (50%)	1,241,808.00
Deduction:	N/A	District Share (50%)	1,241,808.00
		Total Project Costs	\$2,483,616.00

PROJECT FINANCIING

	Fund Code	Proposition	
<u>State Share (50%)</u> This Project	951-600	51	\$1,241,808.00
District Share (50%) Cash Contribution			1,241,808.00
State Loan Total Project Cost		—	\$2,483,616.00

Funding Source(s): Proposition 51 Bonds/2016-Nov.

Pursuant to the Board's action on March 11, 2009, this application is presented for unfunded approval and placement on the Unfunded List (Lack of AB 55 Loans). This approval does not constitute a guarantee or commitment of future State funding.

Pursuant to School Facility Program Regulation Section 1859.90.4, the applicant is required to submit a signed Grant Agreement for the project prior to or concurrent with a request for the release of funds.

Pursuant to School Facility Program Regulation Section 1859.199, the State portion of any and all project savings realized from the funding of a Career Technical Education Facilities Program project must be returned to the State.

The Applicant shall ensure that it is in compliance with all applicable laws, regulations and certifications it made on the program forms.

The Applicant is responsible for ensuring that the project is compliant with Prevailing Wage Monitoring and/or Labor Compliance Program requirements at the time construction contracts are executed and/or construction commenced.

Application No:	55/63164-00-004	Site Name:	Imperial High
County:	Imperial	Industry Sector:	Hospitality, Tourism, and Recreation
Applicant:	Imperial Unified	Pathway(s):	Food Service and Hospitality

PROJECT DATA		<u>GRANT DATA</u>	
Type of Project:	New Construction	Eligible Project Costs (50%)	
Reservation of Funds:	Yes	Construction:	\$1,751,484.00
Loan Requested:	No	Equipment:	426,735.00
Qualifying SFP Project:	N/A	Site Development:	131,462.00
Number of CTE Classrooms:	1	SFP Deduction:	
SFP Classroom Allowance		Total State Share (50%)	2,309,681.00
Deduction:	N/A	District Share (50%)	2,309,681.00
		Total Project Costs	\$4,619,362.00

PROJECT FINANCIING

	Fund Code	Proposition	
<u>State Share (50%)</u> This Project	951-600	51	\$2,309,681.00
<u>District Share (50%)</u> Cash Contribution State Loan			2,309,681.00
Total Project Cost		—	\$4,619,362.00

Funding Source(s): Proposition 51 Bonds/2016-Nov.

Pursuant to the Board's action on March 11, 2009, this application is presented for unfunded approval and placement on the Unfunded List (Lack of AB 55 Loans). This approval does not constitute a guarantee or commitment of future State funding.

Pursuant to School Facility Program Regulation Section 1859.90.4, the applicant is required to submit a signed Grant Agreement for the project prior to or concurrent with a request for the release of funds.

Pursuant to School Facility Program Regulation Section 1859.199, the State portion of any and all project savings realized from the funding of a Career Technical Education Facilities Program project must be returned to the State.

The Applicant shall ensure that it is in compliance with all applicable laws, regulations and certifications it made on the program forms.

The Applicant is responsible for ensuring that the project is compliant with Prevailing Wage Monitoring and/or Labor Compliance Program requirements at the time construction contracts are executed and/or construction commenced.

Career Technical Education Facilities Program – Grant Approval

APPLICANT DATA

Application No:	55/67876-00-005	Site Name:	Pacific High
County:	San Bernardino	Industry Sector:	Health Science and Medical
Applicant:	San Bernardino City Unified		Technology
	-	Pathway:	Biotechnology

PROJECT DATA

GRANT DATA

Patient Care

Type of Project:	New Construction	Eligible Project Costs (50%)	
Reservation of Funds:	Yes	Construction:	\$2,332,863.00
Loan Requested:	No	Equipment:	179,539.00
Qualifying SFP Project:	N/A	Site Development:	487,598.00
Number of CTE Classrooms:	4	SFP Deduction:	0.00
SFP Classroom Allowance		Total State Share (50%)	3,000,000.00
Deduction:	N/A	District Share (50%)	3,000,000.00
		Total Project Costs	\$6,000,000.00

PROJECT FINANCIING

	Fund Code	Proposition	
<u>State Share (50%)</u> This Project	951-600	51	\$3,000,000.00
<u>District Share (50%)</u> Cash Contribution State Loan			3,000,000.00
Total Project Cost		_	\$6,000,000.00

Funding Source(s): Proposition 51 Bonds/2016-Nov.

Pursuant to the Board's action on March 11, 2009, this application is presented for unfunded approval and placement on the Unfunded List (Lack of AB 55 Loans). This approval does not constitute a guarantee or commitment of future State funding.

Pursuant to School Facility Program Regulation Section 1859.90.4, the applicant is required to submit a signed Grant Agreement for the project prior to or concurrent with a request for the release of funds.

Pursuant to School Facility Program Regulation Section 1859.199, the State portion of any and all project savings realized from the funding of a Career Technical Education Facilities Program project must be returned to the State.

The Applicant shall ensure that it is in compliance with all applicable laws, regulations and certifications it made on the program forms.

The Applicant is responsible for ensuring that the project is compliant with Prevailing Wage Monitoring and/or Labor Compliance Program requirements at the time construction contracts are executed and/or construction commenced.

Application No:	59/62265-00-004	Site Name:	Reedley High
County:	Fresno	Industry Sector:	Transportation
Applicant:	Kings Canyon Joint Unified	Pathway:	System Diagnostics, Service, and Repair

PROJECT DATA

<u>GRANT DATA</u>

Type of Project:	Modernization	Eligible Project Costs (50%)	
Reservation of Funds:	Yes	Construction:	\$277,923.00
Loan Requested:	No	Equipment:	226,747.00
Qualifying SFP Project:	N/A	Site Development:	0.00
Number of CTE Classrooms:	2	SFP Deduction:	0.00
SFP Classroom Allowance		Total State Share (50%)	504,670.00
Deduction:	N/A	District Share (50%)	504,670.00
		Total Project Costs	\$1,009,340.00

PROJECT FINANCIING

	Fund Code	Proposition	
<u>State Share (50%)</u> This Project	951-600	51	\$504,670.00
District Share (50%) Cash Contribution			504,670.00
State Loan Total Project Cost		—	\$1,009,340.00

Funding Source(s): Proposition 51 Bonds/2016-Nov.

Pursuant to the Board's action on March 11, 2009, this application is presented for unfunded approval and placement on the Unfunded List (Lack of AB 55 Loans). This approval does not constitute a guarantee or commitment of future State funding.

Pursuant to School Facility Program Regulation Section 1859.90.4, the applicant is required to submit a signed Grant Agreement for the project prior to or concurrent with a request for the release of funds.

Pursuant to School Facility Program Regulation Section 1859.199, the State portion of any and all project savings realized from the funding of a Career Technical Education Facilities Program project must be returned to the State.

The Applicant shall ensure that it is in compliance with all applicable laws, regulations and certifications it made on the program forms.

The Applicant is responsible for ensuring that the project is compliant with Prevailing Wage Monitoring and/or Labor Compliance Program requirements at the time construction contracts are executed and/or construction commenced.

Application No:	59/75085-00-006	Industry Sector:	Building and Construction Trades
County:	Placer	Pathway(s):	Residential and Commercial
Applicant:	Rocklin Unified		Construction
Site Name:	Whitney High		
	PROJECT DATA		<u>GRANT DATA</u>

Type of Project:	 Modernization	Eligible Project Costs (50%)	
Reservation of Funds:	Yes	Construction:	\$1,182,438.00
Loan Requested:	No	Equipment:	317,562.00
Qualifying SFP Project:	N/A	Site Development:	0.00
Number of CTE Classrooms:	1	SFP Deduction:	0.00
SFP Classroom Allowance		Total State Share (50%)	1,500,000.00
Deduction:	N/A	District Share (50%)	1,500,000.00
		Total Project Costs	\$3,000,000.00

PROJECT FINANCIING

	Fund Code	Proposition	
<u>State Share (50%)</u> This Project	951-600	51	\$1,500,000.00
<u>District Share (50%)</u> Cash Contribution State Loan			1,500,000.00
Total Project Cost		_	\$3,000,000.00

Funding Source(s): Proposition 51 Bonds/2016-Nov.

Pursuant to the Board's action on March 11, 2009, this application is presented for unfunded approval and placement on the Unfunded List (Lack of AB 55 Loans). This approval does not constitute a guarantee or commitment of future State funding.

Pursuant to School Facility Program Regulation Section 1859.90.4, the applicant is required to submit a signed Grant Agreement for the project prior to or concurrent with a request for the release of funds.

Pursuant to School Facility Program Regulation Section 1859.199, the State portion of any and all project savings realized from the funding of a Career Technical Education Facilities Program project must be returned to the State.

The Applicant shall ensure that it is in compliance with all applicable laws, regulations and certifications it made on the program forms.

The Applicant is responsible for ensuring that the project is compliant with Prevailing Wage Monitoring and/or Labor Compliance Program requirements at the time construction contracts are executed and/or construction commenced.

Application No:	59/67876-00-003	Site Name:	Indian Springs High
County:	San Bernardino	Industry Sector:	Manufacturing and Product
Applicant:	San Bernardino City Unified		Development
		Pathway:	Machining and Forming Technologies

PROJECT DATA

GRANT DATA

Type of Project:	Modernization	Eligible Project Costs (50%)	
Reservation of Funds:	Yes	Construction:	\$1,217,262.00,
Loan Requested:	No	Equipment:	282,738.00
Qualifying SFP Project:	N/A	Site Development:	0.00
Number of CTE Classrooms:	5	SFP Deduction:	0.00
SFP Classroom Allowance		Total State Share (50%)	1,500,000.00
Deduction:	N/A	District Share (50%)	1,500,000.00
		Total Project Costs	\$3,000,000.00

PROJECT FINANCIING

	Fund Code	Proposition	
<u>State Share (50%)</u> This Project	951-600	51	\$1,500,000.00
<u>District Share (50%)</u> Cash Contribution State Loan			1,500,000.00
Total Project Cost		-	\$3,000,000.00

Funding Source(s): Proposition 51 Bonds/2016-Nov.

Pursuant to the Board's action on March 11, 2009, this application is presented for unfunded approval and placement on the Unfunded List (Lack of AB 55 Loans). This approval does not constitute a guarantee or commitment of future State funding.

Pursuant to School Facility Program Regulation Section 1859.90.4, the applicant is required to submit a signed Grant Agreement for the project prior to or concurrent with a request for the release of funds.

Pursuant to School Facility Program Regulation Section 1859.199, the State portion of any and all project savings realized from the funding of a Career Technical Education Facilities Program project must be returned to the State.

The Applicant shall ensure that it is in compliance with all applicable laws, regulations and certifications it made on the program forms.

The Applicant is responsible for ensuring that the project is compliant with Prevailing Wage Monitoring and/or Labor Compliance Program requirements at the time construction contracts are executed and/or construction commenced.

Application No:	59/73692-00-002	Industry Sector:	Building and Construction Trades
County:	Mono	Pathway(s):	Residential and Commercial
Applicant:	Mammoth Unified		Construction, Cabinetry, Millwork,
Site Name:	Mammoth High		and Woodworking

PROJECT DATA

<u>GRANT DATA</u>

Type of Project:	Modernization	Eligible Project Costs (50%)	
Reservation of Funds:	Yes	Construction:	\$1,338,704.00
Loan Requested:	No	Equipment:	45,205.00
Qualifying SFP Project:	N/A	Site Development:	0.00
Number of CTE Classrooms:	5	Project Assistance:	4,061.00
SFP Classroom Allowance		Total State Share (50%)	1,387,970.00
Deduction:	N/A	District Share (50%)	1,387,970.00
		Total Project Costs	\$2,775,940.00

PROJECT FINANCIING

	Fund Code	Proposition	
<u>State Share (50%)</u> This Project	951-600	51	\$1,387,970.00
District Share (50%) Cash Contribution			1,387,970.00
State Loan Total Project Cost			\$2,775,940.00

Funding Source(s): Proposition 51 Bonds/2016-Nov.

Pursuant to the Board's action on March 11, 2009, this application is presented for unfunded approval and placement on the Unfunded List (Lack of AB 55 Loans). This approval does not constitute a guarantee or commitment of future State funding.

Pursuant to School Facility Program Regulation Section 1859.90.4, the applicant is required to submit a signed Grant Agreement for the project prior to or concurrent with a request for the release of funds.

Pursuant to School Facility Program Regulation Section 1859.199, the State portion of any and all project savings realized from the funding of a Career Technical Education Facilities Program project must be returned to the State.

The Applicant shall ensure that it is in compliance with all applicable laws, regulations and certifications it made on the program forms.

The Applicant is responsible for ensuring that the project is compliant with Prevailing Wage Monitoring and/or Labor Compliance Program requirements at the time construction contracts are executed and/or construction commenced.

Application No:	55/72678-00-004	Site Name:	Da Vinci Charter School
County:	Yolo	Industry Sector:	Information and Communication
Applicant:	Davis Joint Unified		Technologies
		Pathway:	Software and Systems Development

PROJECT DATA

<u>GRANT DATA</u>

Type of Project:	New Construction	<u>Eligible Project Costs (50%)</u>	
Reservation of Funds:	Yes	Construction:	\$2,646,300.00
Loan Requested:	No	Equipment:	0.00
Qualifying SFP Project:	N/A	Site Development:	353,700.00
Number of CTE Classrooms:	2	SFP Deduction:	0.00
SFP Classroom Allowance		Total State Share (50%)	3,000,000.00
Deduction:	N/A	District Share (50%)	3,000,000.00
		Total Project Costs	\$6,000,000.00

PROJECT FINANCIING

	Fund Code	Proposition	
<u>State Share (50%)</u> This Project	951-600	51	\$3,000,000.00
<u>District Share (50%)</u> Cash Contribution State Loan			3,000,000.00
Total Project Cost		—	\$6,000,000.00

Funding Source(s): Proposition 51 Bonds/2016-Nov.

Pursuant to the Board's action on March 11, 2009, this application is presented for unfunded approval and placement on the Unfunded List (Lack of AB 55 Loans). This approval does not constitute a guarantee or commitment of future State funding.

Pursuant to School Facility Program Regulation Section 1859.90.4, the applicant is required to submit a signed Grant Agreement for the project prior to or concurrent with a request for the release of funds.

Pursuant to School Facility Program Regulation Section 1859.199, the State portion of any and all project savings realized from the funding of a Career Technical Education Facilities Program project must be returned to the State.

The Applicant shall ensure that it is in compliance with all applicable laws, regulations and certifications it made on the program forms.

The Applicant is responsible for ensuring that the project is compliant with Prevailing Wage Monitoring and/or Labor Compliance Program requirements at the time construction contracts are executed and/or construction commenced.

GRANT DATA

APPLICANT DATA

Application No:	55/61424-00-010	Industry Sector:	Manufacturing and Product
County:	Butte		Development
Applicant:	Chico Unified	Pathway(s):	Welding and Materials Joining
Site Name:	Pleasant Valley Senior High		

FRUJECT DA	A		
Type of Project:	New Construction	Eligible Project Costs (50%)	
Reservation of Funds:	Yes	Construction:	\$1,663,774.00
Loan Requested:	No	Equipment:	209,330.00
Qualifying SFP Project:	n/a	Site Development:	101,752.00
Number of CTE Classrooms:	3	SFP Deduction:	0.00
SFP Classroom Allowance		Total State Share (50%)	1,974,856.00
Deduction:	n/a	District Share (50%)	1,974,856.00
		Total Project Costs	\$3,949,712.00

PROJECT FINANCIING

	Fund Code	Proposition	
<u>State Share (50%)</u> This Project	951-600	51	\$1,974,856.00
<u>District Share (50%)</u> Cash Contribution State Loan			1,974,856.00
Total Project Cost		_	\$3,949,712.00

Funding Source(s): Proposition 51 Bonds/2016-Nov.

DDO IECT DATA

Pursuant to the Board's action on March 11, 2009, this application is presented for unfunded approval and placement on the Unfunded List (Lack of AB 55 Loans). This approval does not constitute a guarantee or commitment of future State funding.

Pursuant to School Facility Program Regulation Section 1859.90.4, the applicant is required to submit a signed Grant Agreement for the project prior to or concurrent with a request for the release of funds.

Pursuant to School Facility Program Regulation Section 1859.199, the State portion of any and all project savings realized from the funding of a Career Technical Education Facilities Program project must be returned to the State.

The Applicant shall ensure that it is in compliance with all applicable laws, regulations and certifications it made on the program forms.

The Applicant is responsible for ensuring that the project is compliant with Prevailing Wage Monitoring and/or Labor Compliance Program requirements at the time construction contracts are executed and/or construction commenced.

Application No:	55/61796-01-003	Site Name:	De Anza Senior High
County:	Contra Costa	Industry Sector:	Information and Communication
Applicant:	West Contra Costa Unified		Technologies
		Pathway:	Networking; Software and Systems Development

PROJECT DATA

GRANT DATA

Type of Project:	New Construction	Eligible Project Costs (50%)	
Reservation of Funds:	Yes	Construction:	\$410,369.00
Loan Requested:	No	Equipment:	0.00
Qualifying SFP Project:	N/A	Site Development:	51,938.00
Number of CTE Classrooms:	2	SFP Deduction:	0.00
SFP Classroom Allowance		Total State Share (50%)	462,307.00
Deduction:	N/A	District Share (50%)	462,307.00
		Total Project Costs	\$924,614.00

PROJECT FINANCIING

	Fund Code	Proposition	
<u>State Share (50%)</u> This Project	951-600	51	\$462,307.00
<u>District Share (50%)</u> Cash Contribution State Loan			462,307.00
Total Project Cost		-	\$924,614.00

Funding Source(s): Proposition 51 Bonds/2016-Nov.

Pursuant to the Board's action on March 11, 2009, this application is presented for unfunded approval and placement on the Unfunded List (Lack of AB 55 Loans). This approval does not constitute a guarantee or commitment of future State funding.

Pursuant to School Facility Program Regulation Section 1859.90.4, the applicant is required to submit a signed Grant Agreement for the project prior to or concurrent with a request for the release of funds.

Pursuant to School Facility Program Regulation Section 1859.199, the State portion of any and all project savings realized from the funding of a Career Technical Education Facilities Program project must be returned to the State.

The Applicant shall ensure that it is in compliance with all applicable laws, regulations and certifications it made on the program forms.

The Applicant is responsible for ensuring that the project is compliant with Prevailing Wage Monitoring and/or Labor Compliance Program requirements at the time construction contracts are executed and/or construction commenced.

Application No:	59/62265-00-005	Site Name:	Reedley High
County:	Fresno	Industry Sector:	Arts, Media, and Entertainment
Applicant:	Kings Canyon Joint Unified	Pathway:	Production and Managerial Arts

PROJECT DATA		<u>GRANT DATA</u>	
Type of Project:	Modernization	Eligible Project Costs (50%)	
Reservation of Funds:	Yes	Construction:	\$193,345.00
Loan Requested:	No	Equipment:	43,658.00
Qualifying SFP Project:	N/A	Site Development:	0.00
Number of CTE Classrooms:	1	SFP Deduction:	0.00
SFP Classroom Allowance		Total State Share (50%)	237,003.00
Deduction:	N/A	District Share (50%)	237,003.00
		Total Project Costs	\$474,006.00

PROJECT FINANCIING

	Fund Code	Proposition	
<u>State Share (50%)</u> This Project	951-600	51	\$237,003.00
<u>District Share (50%)</u> Cash Contribution State Loan			237,003.00
Total Project Cost		-	\$474,006.00

Funding Source(s): Proposition 51 Bonds/2016-Nov.

Pursuant to the Board's action on March 11, 2009, this application is presented for unfunded approval and placement on the Unfunded List (Lack of AB 55 Loans). This approval does not constitute a guarantee or commitment of future State funding.

Pursuant to School Facility Program Regulation Section 1859.90.4, the applicant is required to submit a signed Grant Agreement for the project prior to or concurrent with a request for the release of funds.

Pursuant to School Facility Program Regulation Section 1859.199, the State portion of any and all project savings realized from the funding of a Career Technical Education Facilities Program project must be returned to the State.

The Applicant shall ensure that it is in compliance with all applicable laws, regulations and certifications it made on the program forms.

The Applicant is responsible for ensuring that the project is compliant with Prevailing Wage Monitoring and/or Labor Compliance Program requirements at the time construction contracts are executed and/or construction commenced.

Application No:	59/68338-00-031	Site Name:	University City High
County:	San Diego	Industry Sector:	Education, Child Development, Family
Applicant:	San Diego Unified		Service
		Pathway(s):	Child Development

GRANT DATA

Type of Project:	Modernization	Eligible Project Costs (50%)	
Reservation of Funds:	Yes	Construction:	\$ 1,147,900.00
Loan Requested:	No	Equipment:	41,538.00
Qualifying SFP Project:	N/A	Site Development:	0.00
Number of CTE Classrooms:	1	SFP Deduction:	0.00
SFP Classroom Allowance		Total State Share (50%)	1,189,438.00
Deduction:	N/A	District Share (50%)	1,189,438.00
		Total Project Costs	\$ 2,378,876.00

PROJECT FINANCIING

	Fund Code	Proposition	
<u>State Share (50%)</u> This Project	951-600	51	\$ 1,189,438.00
<u>District Share (50%)</u> Cash Contribution			1,189,438.00
State Loan Total Project Cost			\$ 2,378,876.00

Funding Source(s): Proposition 51 Bonds/2016-Nov.

PROJECT DATA

Pursuant to the Board's action on March 11, 2009, this application is presented for unfunded approval and placement on the Unfunded List (Lack of AB 55 Loans). This approval does not constitute a guarantee or commitment of future State funding.

Pursuant to School Facility Program Regulation Section 1859.90.4, the applicant is required to submit a signed Grant Agreement for the project prior to or concurrent with a request for the release of funds.

Pursuant to School Facility Program Regulation Section 1859.199, the State portion of any and all project savings realized from the funding of a Career Technical Education Facilities Program project must be returned to the State.

The Applicant shall ensure that it is in compliance with all applicable laws, regulations and certifications it made on the program forms.

The Applicant is responsible for ensuring that the project is compliant with Prevailing Wage Monitoring and/or Labor Compliance Program requirements at the time construction contracts are executed and/or construction commenced.

COANT DATA

APPLICANT DATA

Application No:	59/76778-00-002	Site Name:	Washington High
County:	Fresno	Industry Sector:	Health Science and Medical
Applicant:	Washington Unified		Technology
	-	Pathway(s):	Patient Care

PROJECT DATA	<u>A</u>	GRANTDATA	
Type of Project:	Modernization	Eligible Project Costs (50%)	
Reservation of Funds:	Yes	Construction:	\$403,147.00
Loan Requested:	Yes	Equipment:	102,787.00
Qualifying SFP Project:	N/A	Site Development:	0.00
Number of CTE Classrooms:	3	SFP Deduction:	0.00
SFP Classroom Allowance		Total State Share (50%)	505,934.00
Deduction:	N/A	District Share (50%)	505,934.00
		Total Project Costs	\$1,011,868.00

PROJECT FINANCIING

	Fund Code	Proposition	
<u>State Share (50%)</u> This Project	951-600	51	\$505,934.00
<u>District Share (50%)</u> Cash Contribution			183,200.00
State Loan	951-605	51	322,734.00
Total Project Cost			\$1,011,868.00

Funding Source(s): Proposition 51 Bonds/2016-Nov.

Pursuant to the Board's action on March 11, 2009, this application is presented for unfunded approval and placement on the Unfunded List (Lack of AB 55 Loans). This approval does not constitute a guarantee or commitment of future State funding.

Pursuant to School Facility Program Regulation Section 1859.90.4, the applicant is required to submit a signed Grant Agreement for the project prior to or concurrent with a request for the release of funds.

Pursuant to School Facility Program Regulation Section 1859.199, the State portion of any and all project savings realized from the funding of a Career Technical Education Facilities Program project must be returned to the State.

The Applicant shall ensure that it is in compliance with all applicable laws, regulations and certifications it made on the program forms.

The Applicant is responsible for ensuring that the project is compliant with Prevailing Wage Monitoring and/or Labor Compliance Program requirements at the time construction contracts are executed and/or construction commenced.

The Applicant has requested a Reservation of Funds. Pursuant to School Facility Program Regulation Section 1859.197, the Applicant is required to submit the California Department of Education plan approval and the Division of the State Architect approved plans and specifications to the Office of Public School Construction within 12 months of receiving an Apportionment. If this requirement is not met, the Apportionment will be rescinded without further Board action.

Pursuant to School Facility Program Regulation Section 1859.194, the Applicant has requested a loan to supplement the Applicant's required matching share. The loan agreement shall include interest set at the same rate as charged by the Pooled Money Investment Board as of the date of Apportionment.

The Applicant is required to submit a complete and executed loan agreement within 30 days of the date that the Office of Public School Construction provides the loan agreement to the Applicant.

STATE ALLOCATION BOARD APPROVAL * * *

September 30, 2020

Application No:	59/68809-00-013	Site Name:	Morro Bay High
County:	San Luis Obispo	Industry Sector:	Arts, Media, and Entertainment
Applicant:	San Luis Coastal Unified	Pathway:	Design, Visual, and Media Arts

PROJECT DATA		GRANT DATA	
Type of Project:	Modernization	Eligible Project Costs (50%)	
Reservation of Funds:	Yes	Construction:	\$1,159,108.00
Loan Requested:	No	Equipment:	241,123.00
Qualifying SFP Project:	N/A	Site Development:	0.00
Number of CTE Classrooms:	2	SFP Deduction:	0.00
SFP Classroom Allowance		Total State Share (50%)	1,400,231.00
Deduction:	N/A	District Share (50%)	1,400,231.00
		Total Project Costs	\$2,800,462.00

PROJECT FINANCIING

	Fund Code	Proposition	
<u>State Share (50%)</u> This Project	951-600	51	\$1,400,231.00
<u>District Share (50%)</u> Cash Contribution State Loan			1,400,231.00
Total Project Cost		_	\$2,800,462.00

Funding Source(s): Proposition 51 Bonds/2016-Nov.

Pursuant to the Board's action on March 11, 2009, this application is presented for unfunded approval and placement on the Unfunded List (Lack of AB 55 Loans). This approval does not constitute a guarantee or commitment of future State funding.

Pursuant to School Facility Program Regulation Section 1859.90.4, the applicant is required to submit a signed Grant Agreement for the project prior to or concurrent with a request for the release of funds.

Pursuant to School Facility Program Regulation Section 1859.199, the State portion of any and all project savings realized from the funding of a Career Technical Education Facilities Program project must be returned to the State.

The Applicant shall ensure that it is in compliance with all applicable laws, regulations and certifications it made on the program forms.

The Applicant is responsible for ensuring that the project is compliant with Prevailing Wage Monitoring and/or Labor Compliance Program requirements at the time construction contracts are executed and/or construction commenced.

(Rev. 1) Career Technical Education Facilities Program – Grant Approval

APPLICANT DATA

Application No:	55/65060-00-008	Site Name:	West High
County:	Los Angeles	Industry Sector:	Arts, Media, and Entertainment
Applicant:	Torrance Unified	Pathway(s):	Performing Arts;
			Design, Visual, and Media Arts

PROJECT DATA

GRANT DATA

Type of Project:	New Construction
Reservation of Funds:	Yes
Loan Requested:	No
Qualifying SFP Project:	N/A
Number of CTE Classrooms:	3
SFP Classroom Allowance	
Deduction:	N/A

Eligible Project Costs (50%)	
Construction:	\$2,782,608.00
Equipment:	217,392.00
Site Development:	0.00
SFP Deduction:	0.00
Total State Share (50%)	3,000,000.00
District Share (50%)	3,000,000.00
Total Project Costs	\$6,000,000.00

PROJECT FINANCIING

	Fund Code	Proposition	
<u>State Share (50%)</u> This Project	951-600	51	\$3,000,000.00
<u>District Share (50%)</u> Cash Contribution State Loan			3,000,000.00
Total Project Cost			\$6,000,000.00

Funding Source(s): Proposition 51 Bonds/2016-Nov.

Pursuant to the Board's action on March 11, 2009, this application is presented for unfunded approval and placement on the Unfunded List (Lack of AB 55 Loans). This approval does not constitute a guarantee or commitment of future State funding.

Pursuant to School Facility Program Regulation Section 1859.90.4, the applicant is required to submit a signed Grant Agreement for the project prior to or concurrent with a request for the release of funds.

Pursuant to School Facility Program Regulation Section 1859.199, the State portion of any and all project savings realized from the funding of a Career Technical Education Facilities Program project must be returned to the State.

The Applicant shall ensure that it is in compliance with all applicable laws, regulations and certifications it made on the program forms.

The Applicant is responsible for ensuring that the project is compliant with Prevailing Wage Monitoring and/or Labor Compliance Program requirements at the time construction contracts are executed and/or construction commenced.

Application No:	55/76869-00-005	Site Name:	Da Vinci Science
County:	Los Angeles	Industry Sector:	Engineering and Architecture
Applicant:	Wiseburn Unified	Pathway:	Engineering Design

PROJECT DAT	<u>A</u>	<u>GRANT DATA</u>	
Type of Project:	New Construction	Eligible Project Costs (50%)	
Reservation of Funds:	Yes	Construction:	\$930,889.00
Loan Requested:	No	Equipment:	195,052.00
Qualifying SFP Project:	N/A	Site Development:	67,900.00
Number of CTE Classrooms:	3	SFP Deduction:	0.00
SFP Classroom Allowance		Total State Share (50%)	1,193,841.00
Deduction:	N/A	District Share (50%)	1,193,841.00
		Total Project Costs	\$2,387,682.00

PROJECT FINANCIING

	Fund Code	Proposition	
<u>State Share (50%)</u> This Project	951-600	51	\$1,193,841.00
<u>District Share (50%)</u> Cash Contribution State Loan			1,193,841.00
Total Project Cost			\$2,387,682.00

Funding Source(s): Proposition 51 Bonds/2016-Nov.

Pursuant to the Board's action on March 11, 2009, this application is presented for unfunded approval and placement on the Unfunded List (Lack of AB 55 Loans). This approval does not constitute a guarantee or commitment of future State funding.

Pursuant to School Facility Program Regulation Section 1859.90.4, the applicant is required to submit a signed Grant Agreement for the project prior to or concurrent with a request for the release of funds.

Pursuant to School Facility Program Regulation Section 1859.199, the State portion of any and all project savings realized from the funding of a Career Technical Education Facilities Program project must be returned to the State.

The Applicant shall ensure that it is in compliance with all applicable laws, regulations and certifications it made on the program forms.

The Applicant is responsible for ensuring that the project is compliant with Prevailing Wage Monitoring and/or Labor Compliance Program requirements at the time construction contracts are executed and/or construction commenced.

Application No:	59/62265-00-006	Site Name:	Reedley High
County:	Fresno	Industry Sector:	Building and Construction Trades
Applicant:	Kings Canyon Joint Unified	Pathway:	Residential and Commercial Construction

PROJECT DATA

<u>GRANT DATA</u>

Type of Project:	Modernization	Eligible Project Costs (50%)	
Reservation of Funds:	Yes	Construction:	\$1,241,081.00
Loan Requested:	No	Equipment:	27,246.00
Qualifying SFP Project:	N/A	Site Development:	0.00
Number of CTE Classrooms:	1	SFP Deduction:	0.00
SFP Classroom Allowance		Total State Share (50%)	1,268,327.00
Deduction:	N/A	District Share (50%)	1,268,327.00
		Total Project Costs	\$2,536,654.00

PROJECT FINANCIING

	Fund Code	Proposition	
<u>State Share (50%)</u> This Project	951-600	51	\$1,268,327.00
District Share (50%) Cash Contribution			1,268,327.00
State Loan Total Project Cost		—	\$2,536,654.00

Funding Source(s): Proposition 51 Bonds/2016-Nov.

Pursuant to the Board's action on March 11, 2009, this application is presented for unfunded approval and placement on the Unfunded List (Lack of AB 55 Loans). This approval does not constitute a guarantee or commitment of future State funding.

Pursuant to School Facility Program Regulation Section 1859.90.4, the applicant is required to submit a signed Grant Agreement for the project prior to or concurrent with a request for the release of funds.

Pursuant to School Facility Program Regulation Section 1859.199, the State portion of any and all project savings realized from the funding of a Career Technical Education Facilities Program project must be returned to the State.

The Applicant shall ensure that it is in compliance with all applicable laws, regulations and certifications it made on the program forms.

The Applicant is responsible for ensuring that the project is compliant with Prevailing Wage Monitoring and/or Labor Compliance Program requirements at the time construction contracts are executed and/or construction commenced.

Application No:	55/65060-00-007	Site Name:	North High
County:	Los Angeles	Industry Sector:	Arts, Media, and Entertainment
Applicant:	Torrance Unified	Pathway(s):	Performing Arts;
			Design, Visual, and Media Arts

PROJECT DATA

GRANT DATA

Type of Project:	New Construction	<u>Eligible Project Costs (50%)</u>	
Reservation of Funds:	Yes	Construction:	\$2,791,419.00
Loan Requested:	No	Equipment:	208,581.00
Qualifying SFP Project:	N/A	Site Development:	0.00
Number of CTE Classrooms:	3	SFP Deduction:	0.00
SFP Classroom Allowance		Total State Share (50%)	3,000,000.00
Deduction:	N/A	District Share (50%)	3,000,000.00
		Total Project Costs	\$6,000,000.00

PROJECT FINANCIING

	Fund Code	Proposition	
<u>State Share (50%)</u> This Project	951-600	51	\$3,000,000.00
<u>District Share (50%)</u> Cash Contribution			3,000,000.00
State Loan Total Project Cost		_	\$6,000,000.00

Funding Source(s): Proposition 51 Bonds/2016-Nov.

Pursuant to the Board's action on March 11, 2009, this application is presented for unfunded approval and placement on the Unfunded List (Lack of AB 55 Loans). This approval does not constitute a guarantee or commitment of future State funding.

Pursuant to School Facility Program Regulation Section 1859.90.4, the applicant is required to submit a signed Grant Agreement for the project prior to or concurrent with a request for the release of funds.

Pursuant to School Facility Program Regulation Section 1859.199, the State portion of any and all project savings realized from the funding of a Career Technical Education Facilities Program project must be returned to the State.

The Applicant shall ensure that it is in compliance with all applicable laws, regulations and certifications it made on the program forms.

The Applicant is responsible for ensuring that the project is compliant with Prevailing Wage Monitoring and/or Labor Compliance Program requirements at the time construction contracts are executed and/or construction commenced.

Application No:	55/68296-00-008	Site Name:	Poway High
County:	San Diego	Industry Sector:	Agriculture and Natural Resources
Applicant:	Poway Unified	Pathway(s):	Agriscience

PROJECT DA	ΓΑ	<u>GRANT DATA</u>	
Type of Project:	New Construction	Eligible Project Costs (50%)	
Reservation of Funds:	Yes	Construction:	\$258,510.00
Loan Requested:	No	Equipment:	24,759.00
Qualifying SFP Project:	N/A	Site Development:	27,013.00
Number of CTE Classrooms:	N/A	SFP Deduction:	0.00
SFP Classroom Allowance		Total State Share (50%)	310,282.00
Deduction:	N/A	District Share (50%)	310,282.00
		Total Project Costs	\$620,564.00

PROJECT FINANCIING

	Fund Code	Proposition	
<u>State Share (50%)</u> This Project	951-600	51	\$310,282.00
<u>District Share (50%)</u> Cash Contribution State Loan			310,282.00
Total Project Cost			\$620,564.00

Funding Source(s): Proposition 51 Bonds/2016-Nov.

Pursuant to the Board's action on March 11, 2009, this application is presented for unfunded approval and placement on the Unfunded List (Lack of AB 55 Loans). This approval does not constitute a guarantee or commitment of future State funding.

Pursuant to School Facility Program Regulation Section 1859.90.4, the applicant is required to submit a signed Grant Agreement for the project prior to or concurrent with a request for the release of funds.

Pursuant to School Facility Program Regulation Section 1859.199, the State portion of any and all project savings realized from the funding of a Career Technical Education Facilities Program project must be returned to the State.

The Applicant shall ensure that it is in compliance with all applicable laws, regulations and certifications it made on the program forms.

The Applicant is responsible for ensuring that the project is compliant with Prevailing Wage Monitoring and/or Labor Compliance Program requirements at the time construction contracts are executed and/or construction commenced.

Application No:	59/76828-00-002	Site Name:	Santa Paula Union High
County:	Ventura	Industry Sector:	Arts, Media, and Entertainment
Applicant:	Santa Paula Unified	Pathway:	Design, Visual, and Media Arts; Game Design and Integration

PROJECT DATA

<u>GRANT DATA</u>

Type of Project:	Modernization	Eligible Project Costs (50%)	
Reservation of Funds:	Yes	Construction:	\$819,508.00
Loan Requested:	No	Equipment:	13,189.00
Qualifying SFP Project:	N/A	Site Development:	0.00
Number of CTE Classrooms:	3	SFP Deduction:	0.00
SFP Classroom Allowance		Total State Share (50%)	832,697.00
Deduction:	N/A	District Share (50%)	832,697.00
		Total Project Costs	\$1,665,394.00

PROJECT FINANCIING

	Fund Code	Proposition	
<u>State Share (50%)</u> This Project	951-600	51	\$832,697.00
<u>District Share (50%)</u> Cash Contribution			832,697.00
State Loan Total Project Cost		—	\$1,665,394.00

Funding Source(s): Proposition 51 Bonds/2016-Nov.

Pursuant to the Board's action on March 11, 2009, this application is presented for unfunded approval and placement on the Unfunded List (Lack of AB 55 Loans). This approval does not constitute a guarantee or commitment of future State funding.

Pursuant to School Facility Program Regulation Section 1859.90.4, the applicant is required to submit a signed Grant Agreement for the project prior to or concurrent with a request for the release of funds.

Pursuant to School Facility Program Regulation Section 1859.199, the State portion of any and all project savings realized from the funding of a Career Technical Education Facilities Program project must be returned to the State.

The Applicant shall ensure that it is in compliance with all applicable laws, regulations and certifications it made on the program forms.

The Applicant is responsible for ensuring that the project is compliant with Prevailing Wage Monitoring and/or Labor Compliance Program requirements at the time construction contracts are executed and/or construction commenced.

GRANT DATA

APPLICANT DATA

Application No:	59/61424-00-012	Industry Sector:	Education, Child Development,
County:	Butte		Family Service
Applicant:	Chico Unified	Pathway(s):	Education; Child Development
Site Name:	Pleasant Valley Senior High		

PROJECT DATA	4	ONANI DATA	
Type of Project:	Modernization	Eligible Project Costs (50%)	
Reservation of Funds:	Yes	Construction:	\$1,150,954.00
Loan Requested:	No	Equipment:	64,194.00
Qualifying SFP Project:	n/a	Site Development:	0.00
Number of CTE Classrooms:	2	SFP Deduction:	0.00
SFP Classroom Allowance		Total State Share (50%)	\$1,215,148.00
Deduction:	n/a	District Share (50%)	1,215,148.00
		Total Project Costs	\$2,430,296.00

PROJECT FINANCIING

	Fund Code	Proposition	
<u>State Share (50%)</u> This Project	951-600	51	\$1,215,148.00
District Share (50%) Cash Contribution			1,215,148.00
State Loan			0.00
Total Project Cost			\$2,430,296.00

Funding Source(s): Proposition 51 Bonds/2016-Nov.

DDO IECT DATA

Pursuant to the Board's action on March 11, 2009, this application is presented for unfunded approval and placement on the Unfunded List (Lack of AB 55 Loans). This approval does not constitute a guarantee or commitment of future State funding.

Pursuant to School Facility Program Regulation Section 1859.90.4, the applicant is required to submit a signed Grant Agreement for the project prior to or concurrent with a request for the release of funds.

Pursuant to School Facility Program Regulation Section 1859.199, the State portion of any and all project savings realized from the funding of a Career Technical Education Facilities Program project must be returned to the State.

The Applicant shall ensure that it is in compliance with all applicable laws, regulations and certifications it made on the program forms.

The Applicant is responsible for ensuring that the project is compliant with Prevailing Wage Monitoring and/or Labor Compliance Program requirements at the time construction contracts are executed and/or construction commenced.

Application No:	55/65094-00-006	Site Name:	Edgewood High
County:	Los Angeles	Industry Sector:	Arts, Media, and Entertainment
Applicant:	West Covina Unified	Pathway(s):	Design, Visual, and Media Arts

PROJECT DATA		<u>GRANT DATA</u>	
Type of Project:	New Construction	Eligible Project Costs (50%)	
Reservation of Funds:	Yes	Construction:	\$3,000,000.00
Loan Requested:	No	Equipment:	0.00
Qualifying SFP Project:	n/a	Site Development:	0.00
Number of CTE Classrooms:	4	SFP Deduction:	0.00
SFP Classroom Allowance		Total State Share (50%)	3,000,000.00
Deduction: n/a		District Share (50%)	3,000,000.00
		Total Project Costs	\$6,000,000.00

PROJECT FINANCIING

	Fund Code	Proposition	
<u>State Share (50%)</u> This Project	951-600	51	\$3,000,000.00
District Share (50%) Cash Contribution			3,000,000.00
State Loan Total Project Cost		_	\$6,000,000.00

Funding Source(s): Proposition 51 Bonds/2016-Nov.

Pursuant to the Board's action on March 11, 2009, this application is presented for unfunded approval and placement on the Unfunded List (Lack of AB 55 Loans). This approval does not constitute a guarantee or commitment of future State funding.

Pursuant to School Facility Program Regulation Section 1859.90.4, the applicant is required to submit a signed Grant Agreement for the project prior to or concurrent with a request for the release of funds.

Pursuant to School Facility Program Regulation Section 1859.199, the State portion of any and all project savings realized from the funding of a Career Technical Education Facilities Program project must be returned to the State.

The Applicant shall ensure that it is in compliance with all applicable laws, regulations and certifications it made on the program forms.

The Applicant is responsible for ensuring that the project is compliant with Prevailing Wage Monitoring and/or Labor Compliance Program requirements at the time construction contracts are executed and/or construction commenced.

Application No:	55/76786-00-005	Site Name:	Santa Barbara Senior High
County:	Santa Barbara	Industry Sector:	Arts, Media, and Entertainment
Applicant:	Santa Barbara Unified	Pathway:	Design, Visual, and Media Arts

PROJECT DAT	<u>A</u>	<u>GRANT DATA</u>	
Type of Project:	New Construction	Eligible Project Costs (50%)	
Reservation of Funds:	Yes	Construction:	\$1,998,868.00
Loan Requested:	No	Equipment:	38,661.00
Qualifying SFP Project:	N/A	Site Development:	166,215.00
Number of CTE Classrooms:	2	SFP Deduction:	0.00
SFP Classroom Allowance		Total State Share (50%)	2,203,744.00
Deduction:	N/A	District Share (50%)	2,203,744.00
		Total Project Costs	\$4,407,488.00

PROJECT FINANCIING

	Fund Code	Proposition	
<u>State Share (50%)</u> This Project	951-600	51	\$2,203,744.00
<u>District Share (50%)</u> Cash Contribution State Loan			2,203,744.00
Total Project Cost			\$4,407,488.00

Funding Source(s): Proposition 51 Bonds/2016-Nov.

Pursuant to the Board's action on March 11, 2009, this application is presented for unfunded approval and placement on the Unfunded List (Lack of AB 55 Loans). This approval does not constitute a guarantee or commitment of future State funding.

Pursuant to School Facility Program Regulation Section 1859.90.4, the applicant is required to submit a signed Grant Agreement for the project prior to or concurrent with a request for the release of funds.

Pursuant to School Facility Program Regulation Section 1859.199, the State portion of any and all project savings realized from the funding of a Career Technical Education Facilities Program project must be returned to the State.

The Applicant shall ensure that it is in compliance with all applicable laws, regulations and certifications it made on the program forms.

The Applicant is responsible for ensuring that the project is compliant with Prevailing Wage Monitoring and/or Labor Compliance Program requirements at the time construction contracts are executed and/or construction commenced.

Application No:	55/66944-00-006	Site Name:	Truckee High School
County:	Placer	Industry Sector:	Health Science and Medical
Applicant:	Tahoe-Truckee Unified		Technology
		Pathway(s):	Biotechnology

PROJECT DATA

<u>GRANT DATA</u>

Type of Project:	New Construction	<u>Eligible Project Costs (50%)</u>	
Reservation of Funds:	Yes	Construction:	\$1,355,221.00
Loan Requested:	No	Equipment:	12,388.00
Qualifying SFP Project:	N/A	Site Development:	581,973.00
Number of CTE Classrooms:	3	SFP Deduction:	0.00
SFP Classroom Allowance		Total State Share (50%)	1,949,582.00
Deduction:	N/A	District Share (50%)	1,949,582.00
		Total Project Costs	\$3,899,164.00

PROJECT FINANCIING

	Fund Code	Proposition	
<u>State Share (50%)</u> This Project	951-600	51	\$1,949,582.00
<u>District Share (50%)</u> Cash Contribution			1,949,582.00
State Loan Total Project Cost		_	\$3,899,164.00

Funding Source(s): Proposition 51 Bonds/2016-Nov.

Pursuant to the Board's action on March 11, 2009, this application is presented for unfunded approval and placement on the Unfunded List (Lack of AB 55 Loans). This approval does not constitute a guarantee or commitment of future State funding.

Pursuant to School Facility Program Regulation Section 1859.90.4, the applicant is required to submit a signed Grant Agreement for the project prior to or concurrent with a request for the release of funds.

Pursuant to School Facility Program Regulation Section 1859.199, the State portion of any and all project savings realized from the funding of a Career Technical Education Facilities Program project must be returned to the State.

The Applicant shall ensure that it is in compliance with all applicable laws, regulations and certifications it made on the program forms.

The Applicant is responsible for ensuring that the project is compliant with Prevailing Wage Monitoring and/or Labor Compliance Program requirements at the time construction contracts are executed and/or construction commenced.

The Applicant has requested a Reservation of Funds. Pursuant to School Facility Program Regulation Section 1859.197, the Applicant is required to submit the California Department of Education plan approval and the Division of the State Architect approved plans and specifications to the Office of Public School Construction within 12 months of receiving an Apportionment. If this requirement is not met, the Apportionment will be rescinded without further Board action.

This CTEFP project application is included in the DSA-approved plans and specifications with SFP New Construction application number 50/66944-00-007. Pursuant to SFP Regulation Sections 1859.193 and 1859.193.1, if the New Construction project is funded in the future, an adjustment for funding provided under this application must be made.

APPLICANT DATA

Application No:	55/61796-01-004	Site Name:	De Anza Senior High
County:	Contra Costa	Industry Sector:	Health Science and Medical
Applicant:	West Contra Costa Unified		Technology
		Pathway:	Patient Care

PROJECT DAT	ΓΑ	GRANIDATA	
Type of Project:	New Construction	Eligible Project Costs (50%)	
Reservation of Funds:	Yes	Construction:	\$886,735.00
Loan Requested:	No	Equipment:	0.00
Qualifying SFP Project:	N/A	Site Development:	337,236.00
Number of CTE Classrooms:	2	SFP Deduction:	0.00
SFP Classroom Allowance		Total State Share (50%)	1,223,971.00
Deduction:	N/A	District Share (50%)	1,223,971.00
		Total Project Costs	\$2,447,942.00

PROJECT FINANCIING

	Fund Code	Proposition	
<u>State Share (50%)</u> This Project	951-600	51	\$1,223,971.00
<u>District Share (50%)</u> Cash Contribution State Loan			1,223,971.00
Total Project Cost			\$2,447,942.00

Funding Source(s): Proposition 51 Bonds/2016-Nov.

_ _ ._ _ _ _ . _ .

Pursuant to the Board's action on March 11, 2009, this application is presented for unfunded approval and placement on the Unfunded List (Lack of AB 55 Loans). This approval does not constitute a guarantee or commitment of future State funding.

Pursuant to School Facility Program Regulation Section 1859.90.4, the applicant is required to submit a signed Grant Agreement for the project prior to or concurrent with a request for the release of funds.

Pursuant to School Facility Program Regulation Section 1859.199, the State portion of any and all project savings realized from the funding of a Career Technical Education Facilities Program project must be returned to the State.

The Applicant shall ensure that it is in compliance with all applicable laws, regulations and certifications it made on the program forms.

The Applicant is responsible for ensuring that the project is compliant with Prevailing Wage Monitoring and/or Labor Compliance Program requirements at the time construction contracts are executed and/or construction commenced.

Application No:	55/61424-00-008
County:	Butte
Applicant:	Chico Unified
Site Name:	Pleasant Valley Senior High

Industry Sector:Engineering and ArchitecturePathway(s):Engineering Design; Architectural
Design

PROJECT DAT	<u>[A</u>	<u>GRANT DATA</u>	
Type of Project:	New Construction	Eligible Project Costs (50%)	
Reservation of Funds:	Yes	Construction:	\$611,489.00
Loan Requested:	No	Equipment:	83,500.00
Qualifying SFP Project:	n/a	Site Development:	36,555.00
Number of CTE Classrooms:	1	SFP Deduction:	0.00
SFP Classroom Allowance		Total State Share (50%)	731,544.00
Deduction:	n/a	District Share (50%)	731,544.00
		Total Project Costs	\$1,463,088.00

PROJECT FINANCIING

	Fund Code	Proposition	
<u>State Share (50%)</u> This Project	951-600	51	\$731,544.00
This Project	951-000	51	φ <i>1</i> 51,544.00
District Share (50%)			
Cash Contribution			731,544.00
State Loan			0.00
Total Project Cost			\$1,463,088.00

Funding Source(s): Proposition 51 Bonds/2016-Nov.

Pursuant to the Board's action on March 11, 2009, this application is presented for unfunded approval and placement on the Unfunded List (Lack of AB 55 Loans). This approval does not constitute a guarantee or commitment of future State funding.

Pursuant to School Facility Program Regulation Section 1859.90.4, the applicant is required to submit a signed Grant Agreement for the project prior to or concurrent with a request for the release of funds.

Pursuant to School Facility Program Regulation Section 1859.199, the State portion of any and all project savings realized from the funding of a Career Technical Education Facilities Program project must be returned to the State.

The Applicant shall ensure that it is in compliance with all applicable laws, regulations and certifications it made on the program forms.

The Applicant is responsible for ensuring that the project is compliant with Prevailing Wage Monitoring and/or Labor Compliance Program requirements at the time construction contracts are executed and/or construction commenced.

Application No:	55/75531-00-006		Site Name:	Dinuba High	
County: Tulare		Industry Secto	r: Health Science and Medical		
Applicant:	Dinuba Unified		-	Technology	
			Pathway:	Patient Care	
	PROJECT DATA			GRANT DATA	
Type of Project:	New C	Construction	Eligible Project Costs (50%)		
Reservation of		Yes	Construction:	\$2,807,996.0	0
Loan Requested	d:	Yes	Equipment:	17,462.0	0
Qualifying SFP Project:		N/A	Site Developme	ent: 174,542.0	0
Number of CTE Classrooms:		6	SFP Deduction:	: 0.00	0
SFP Classroom Allowance		Total State Sha	re (50%) 3,000,000.0	0	
Deduction:		N/A	District Share (50%) 3,000,000.00	0
			Total Project Co	osts \$6,000,000.0	0
PROJECT FINANCIING					
	Fund Code	Proposition			
State Share (50	0%)	-			
This Project	951-600	51	\$3,000,000.0	0	
District Share	(50%)				
Cash Contribu	tion				
State Loan	951-605	51	3,000,000.00		
Total Project C	ost		\$6,000,000.0	0	
Funding Source(s): Proposition 51 Bonds/2016-Nov.					

Funding Source(s): Proposition 51 Bonds/2016-Nov.

Pursuant to the Board's action on March 11, 2009, this application is presented for unfunded approval and placement on the Unfunded List (Lack of AB 55 Loans). This approval does not constitute a guarantee or commitment of future State funding.

Pursuant to School Facility Program Regulation Section 1859.90.4, the applicant is required to submit a signed Grant Agreement for the project prior to or concurrent with a request for the release of funds.

Pursuant to School Facility Program Regulation Section 1859.199, the State portion of any and all project savings realized from the funding of a Career Technical Education Facilities Program project must be returned to the State.

The Applicant shall ensure that it is in compliance with all applicable laws, regulations and certifications it made on the program forms.

The Applicant is responsible for ensuring that the project is compliant with Prevailing Wage Monitoring and/or Labor Compliance Program requirements at the time construction contracts are executed and/or construction commenced.

The Applicant has requested a Reservation of Funds. Pursuant to School Facility Program Regulation Section 1859.197, the Applicant is required to submit the California Department of Education plan approval and the Division of the State Architect approved plans and specifications to the Office of Public School Construction within 12 months of receiving an Apportionment. If this requirement is not met, the Apportionment will be rescinded without further Board action.

Pursuant to School Facility Program Regulation Section 1859.194, the Applicant has requested a loan to supplement the Applicant's required matching share. The loan agreement shall include interest set at the same rate as charged by the Pooled Money Investment Board as of the date of Apportionment.

The Applicant is required to submit a complete and executed loan agreement within 30 days of the date that the Office of Public School Construction provides the loan agreement to the Applicant.

Since the Applicant has requested a loan equal to the Applicant's entire matching share, the Office of Public School Construction will release ten percent of the CTEFP grant amount to the applicant within 30 calendar days of the Apportionment pursuant to School Facility Program Regulation Section 1859.197. If the Applicant does not meet the requirements of School Facility Program Regulation Section 1859.197 related to a reservation and the requirements for a release of funds, the Applicant is required to return the amount released, plus interest, in accordance with the repayment provisions identified in School Facility Program Regulation Section 1859.197.

Application No:	55/75366-00-001	Site Name:	Delhi High
County:	Merced	Industry Sector:	Agricultural and Natural Resources
Applicant:	Delhi Unified	Pathway(s):	Agricultural Mechanics

PROJECT DATA

GRANT DATA

Type of Project:	New Construction	Eligible Project Costs (50%)	
Reservation of Funds:	Yes	Construction:	\$2,416,647.00
Loan Requested:	No	Equipment:	583,353.00
Qualifying SFP Project:	N/A	Site Development:	0.00
Number of CTE Classrooms:	5	SFP Deduction:	0.00
SFP Classroom Allowance		Total State Share (50%)	3,000,000.00
Deduction:	N/A	District Share (50%)	3,000,000.00
		Total Project Costs	\$6,000,000.00

PROJECT FINANCIING

	Fund Code	Proposition	
<u>State Share (50%)</u> This Project	951-600	51	\$3,000,000.00
<u>District Share (50%)</u> Cash Contribution			3,000,000.00
State Loan Total Project Cost		—	\$6,000,000.00

Funding Source(s): Proposition 51 Bonds/2016-Nov.

Pursuant to the Board's action on March 11, 2009, this application is presented for unfunded approval and placement on the Unfunded List (Lack of AB 55 Loans). This approval does not constitute a guarantee or commitment of future State funding.

Pursuant to School Facility Program Regulation Section 1859.90.4, the applicant is required to submit a signed Grant Agreement for the project prior to or concurrent with a request for the release of funds.

Pursuant to School Facility Program Regulation Section 1859.199, the State portion of any and all project savings realized from the funding of a Career Technical Education Facilities Program project must be returned to the State.

The Applicant shall ensure that it is in compliance with all applicable laws, regulations and certifications it made on the program forms.

The Applicant is responsible for ensuring that the project is compliant with Prevailing Wage Monitoring and/or Labor Compliance Program requirements at the time construction contracts are executed and/or construction commenced.

Application No:	59/66431-02-001	Site Name:	Katella High
County:	Orange	Industry Sector:	Hospitality, Tourism and Recreation
Applicant:	Anaheim Union High	Pathway(s):	Food Service and Hospitality

PROJECT DATA	<u> </u>	<u>GRANT DATA</u>	
Type of Project:	Modernization	Eligible Project Costs (50%)	
Reservation of Funds:	Yes	Construction:	\$1,079,295.00
Loan Requested:	No	Equipment:	60,000.00
Qualifying SFP Project:	N/A	Site Development:	0.00
Number of CTE Classrooms:	2	SFP Deduction:	0.00
SFP Classroom Allowance		Total State Share (50%)	1,139,295.00
Deduction:	N/A	District Share (50%)	1,139,295.00
		Total Project Costs	\$2,278,590.00

PROJECT FINANCIING

	Fund Code	Proposition	
<u>State Share (50%)</u> This Project	951-600	51	\$1,139,295.00
<u>District Share (50%)</u> Cash Contribution State Loan			1,139,295.00
Total Project Cost		_	\$2,278,590.00

Funding Source(s): Proposition 51 Bonds/2016-Nov.

Pursuant to the Board's action on March 11, 2009, this application is presented for unfunded approval and placement on the Unfunded List (Lack of AB 55 Loans). This approval does not constitute a guarantee or commitment of future State funding.

Pursuant to School Facility Program Regulation Section 1859.90.4, the applicant is required to submit a signed Grant Agreement for the project prior to or concurrent with a request for the release of funds.

Pursuant to School Facility Program Regulation Section 1859.199, the State portion of any and all project savings realized from the funding of a Career Technical Education Facilities Program project must be returned to the State.

The Applicant shall ensure that it is in compliance with all applicable laws, regulations and certifications it made on the program forms.

The Applicant is responsible for ensuring that the project is compliant with Prevailing Wage Monitoring and/or Labor Compliance Program requirements at the time construction contracts are executed and/or construction commenced.

GRANT DATA

APPLICANT DATA

Application No:	59/73809-00-004	Industry Sector:	Transportation
County:	Fresno	Pathway(s):	System Diagnostics, Services, and
Applicant:	Firebaugh-Las Deltas Unified		Repair
Site Name:	Firebaugh High		

Type of Project:	Modernization	Eligible Project Costs (50%)	
Reservation of Funds:	Yes	Construction:	\$1,302,726.00
Loan Requested:	Yes	Equipment:	197,274.00
Qualifying SFP Project:	N/A	Site Development:	0.00
Number of CTE Classrooms:	1	SFP Deduction:	0.00
SFP Classroom Allowance		Total State Share (50%)	1,500,000.00
Deduction:	N/A	District Share (50%)	1,500,000.00
		Total Project Costs	\$3,000,000.00

PROJECT FINANCIING

	Fund Code	Proposition	
<u>State Share (50%)</u> This Project	951-600	51	\$1,500,000.00
<u>District Share (50%)</u> Cash Contribution State Loan	951-605	51 _	366,472.00 1,133,528.00
Total Project Cost		_	\$3,000,000.00

Funding Source(s): Proposition 51 Bonds/2016-Nov.

PROJECT DATA

Pursuant to the Board's action on March 11, 2009, this application is presented for unfunded approval and placement on the Unfunded List (Lack of AB 55 Loans). This approval does not constitute a guarantee or commitment of future State funding.

Pursuant to School Facility Program Regulation Section 1859.90.4, the applicant is required to submit a signed Grant Agreement for the project prior to or concurrent with a request for the release of funds.

Pursuant to School Facility Program Regulation Section 1859.199, the State portion of any and all project savings realized from the funding of a Career Technical Education Facilities Program project must be returned to the State.

The Applicant shall ensure that it is in compliance with all applicable laws, regulations and certifications it made on the program forms.

The Applicant is responsible for ensuring that the project is compliant with Prevailing Wage Monitoring and/or Labor Compliance Program requirements at the time construction contracts are executed and/or construction commenced.

The Applicant has requested a Reservation of Funds. Pursuant to School Facility Program Regulation Section 1859.197, the Applicant is required to submit the California Department of Education plan approval and the Division of the State Architect approved plans and specifications to the Office of Public School Construction within 12 months of receiving an Apportionment. If this requirement is not met, the Apportionment will be rescinded without further Board action.

Pursuant to School Facility Program Regulation Section 1859.194, the Applicant has requested a loan to supplement the Applicant's required matching share. The loan agreement shall include interest set at the same rate as charged by the Pooled Money Investment Board as of the date of Apportionment.

The Applicant is required to submit a complete and executed loan agreement within 30 days of the date that the Office of Public School Construction provides the loan agreement to the Applicant.



Application No	: 55/68593-03-001	Industry Sector: Agriculture and Natural Resources	
County:	San Joaquin	Pathway(s): Agricultural Mechanics; Ornamental	
Applicant: Site Name:	Manteca Unified East Union High	Horticulture; Agriscience	
	PROJECT DATA	GRANT DATA	

Type of Project:	New Construction	Eligible Project Costs (50%)	
Reservation of Funds:	Yes	Construction:	\$2,537,074.00
		Equipment:	111,810.00
Loan Requested:	No	• •	,
Qualifying SFP Project:	N/A	Site Development:	112,615.00
Number of CTE Classrooms:	5	SFP Deduction:	0.00
SFP Classroom Allowance		Total State Share (50%)	2,761,499.00
Deduction:	N/A	District Share (50%)	2,761,499.00
		Total Project Costs	\$5,522,998.00

PROJECT FINANCIING

	Fund Code	Proposition	
<u>State Share (50%)</u> This Project	951-600	51	\$2,761,499.00
<u>District Share (50%)</u> Cash Contribution State Loan			2,761,499.00
Total Project Cost			\$5,522,998.00

Funding Source(s): Proposition 51 Bonds/2016-Nov.

Pursuant to the Board's action on March 11, 2009, this application is presented for unfunded approval and placement on the Unfunded List (Lack of AB 55 Loans). This approval does not constitute a guarantee or commitment of future State funding.

Pursuant to School Facility Program Regulation Section 1859.90.4, the applicant is required to submit a signed Grant Agreement for the project prior to or concurrent with a request for the release of funds.

Pursuant to School Facility Program Regulation Section 1859.199, the State portion of any and all project savings realized from the funding of a Career Technical Education Facilities Program project must be returned to the State.

The Applicant shall ensure that it is in compliance with all applicable laws, regulations and certifications it made on the program forms.

The Applicant is responsible for ensuring that the project is compliant with Prevailing Wage Monitoring and/or Labor Compliance Program requirements at the time construction contracts are executed and/or construction commenced.

Application No:	59/68338-00-026	Site Name:	Mission Bay Senior High
County:	San Diego	Industry Sector:	Engineering and Architecture
Applicant:	San Diego Unified	Pathway(s):	Engineering Design

PROJECT DATA		<u>GRANT DATA</u>	
Type of Project:	Modernization	Eligible Project Costs (50%)	
Reservation of Funds:	Yes	Construction:	\$900,790.00
Loan Requested:	No	Equipment:	46,575
Qualifying SFP Project:	N/A	Site Development:	0.00
Number of CTE Classrooms:	2	SFP Deduction:	0.00
SFP Classroom Allowance		Total State Share (50%)	947,365.00
Deduction:	N/A	District Share (50%)	947,365.00
		Total Project Costs	\$1,894,730.00

PROJECT FINANCIING

	Fund Code	Proposition	
<u>State Share (50%)</u> This Project	951-600	51	\$947,365.00
<u>District Share (50%)</u> Cash Contribution			947,365.00
Total Project Cost		—	\$ 1,894,730.00

Funding Source(s): Proposition 51 Bonds/2016-Nov.

Pursuant to the Board's action on March 11, 2009, this application is presented for unfunded approval and placement on the Unfunded List (Lack of AB 55 Loans). This approval does not constitute a guarantee or commitment of future State funding.

Pursuant to School Facility Program Regulation Section 1859.90.4, the applicant is required to submit a signed Grant Agreement for the project prior to or concurrent with a request for the release of funds.

Pursuant to School Facility Program Regulation Section 1859.199, the State portion of any and all project savings realized from the funding of a Career Technical Education Facilities Program project must be returned to the State.

The Applicant shall ensure that it is in compliance with all applicable laws, regulations and certifications it made on the program forms.

The Applicant is responsible for ensuring that the project is compliant with Prevailing Wage Monitoring and/or Labor Compliance Program requirements at the time construction contracts are executed and/or construction commenced.

Application No:	59/70466-00-003	Industry Sector:	Manufacturing and Product
County:	Siskiyou		Development
Applicant:	Siskiyou Union High	Pathway(s):	Machining and Forming
Site Name:	Mt. Shasta High		Technologies

PROJECT DATA

<u>GRANT DATA</u>

Type of Project:	Modernization	Eligible Project Costs (50%)	
Reservation of Funds:	No	Construction:	\$409,369.00
Loan Requested:	No	Equipment:	75,364.00
Qualifying SFP Project:	n/a	Site Development:	0.00
Number of CTE Classrooms:	2	Project Assistance:	\$4,061.00
SFP Classroom Allowance		SFP Deduction:	0.00
Deduction:	n/a	Total State Share (50%)	488,794.00
		District Share (50%)	488,794.00
		Total Project Costs	\$977,588.00

PROJECT FINANCIING

	Fund Code	Proposition	
<u>State Share (50%)</u> This Project	951-600	51	\$488,794.00
<u>District Share (50%)</u> Cash Contribution State Loan			488,794.00
Total Project Cost		-	\$977,588.00

Funding Source(s): Proposition 51 Bonds/2016-Nov.

Pursuant to the Board's action on March 11, 2009, this application is presented for unfunded approval and placement on the Unfunded List (Lack of AB 55 Loans). This approval does not constitute a guarantee or commitment of future State funding.

Pursuant to School Facility Program Regulation Section 1859.90.4, the applicant is required to submit a signed Grant Agreement for the project prior to or concurrent with a request for the release of funds.

Pursuant to School Facility Program Regulation Section 1859.199, the State portion of any and all project savings realized from the funding of a Career Technical Education Facilities Program project must be returned to the State.

The Applicant shall ensure that it is in compliance with all applicable laws, regulations and certifications it made on the program forms.

The Applicant is responsible for ensuring that the project is compliant with Prevailing Wage Monitoring and/or Labor Compliance Program requirements at the time construction contracts are executed and/or construction commenced.

Application No:	55/65243-00-008	Site Name:	Matilda Torres High
County:	Madera	Industry Sector:	Hospitality, Tourism, and Recreation
Applicant:	Madera Unified	Pathway:	Food Service and Hospitality

PROJECT DAT	<u>A</u>	<u>GRANT DATA</u>	
Type of Project:	New Construction	Eligible Project Costs (50%)	
Reservation of Funds:	Yes	Construction:	\$1,173,456.00
Loan Requested:	No	Equipment:	207,596.00
Qualifying SFP Project:	50/65243-00-011	Site Development:	0.00
Number of CTE Classrooms:	1	SFP Deduction:	(194,880)
SFP Classroom Allowance		Total State Share (50%)	1,186,172.00
Deduction:	\$194,880.00	District Share (50%)	1,186,172.00
		Total Project Costs	\$2,372,344.00

PROJECT FINANCIING

	Fund Code	Proposition	
<u>State Share (50%)</u> This Project	951-600	51	\$1,186,172.00
<u>District Share (50%)</u> Cash Contribution State Loan			1,186,172.00
Total Project Cost			\$2,372,344.00

Funding Source(s): Proposition 51 Bonds/2016-Nov.

Pursuant to the Board's action on March 11, 2009, this application is presented for unfunded approval and placement on the Unfunded List (Lack of AB 55 Loans). This approval does not constitute a guarantee or commitment of future State funding.

Pursuant to School Facility Program Regulation Section 1859.90.4, the applicant is required to submit a signed Grant Agreement for the project prior to or concurrent with a request for the release of funds.

Pursuant to School Facility Program Regulation Section 1859.199, the State portion of any and all project savings realized from the funding of a Career Technical Education Facilities Program project must be returned to the State.

The Applicant shall ensure that it is in compliance with all applicable laws, regulations and certifications it made on the program forms.

The Applicant is responsible for ensuring that the project is compliant with Prevailing Wage Monitoring and/or Labor Compliance Program requirements at the time construction contracts are executed and/or construction commenced.

The Applicant has requested a Reservation of Funds. Pursuant to School Facility Program Regulation Section 1859.197, the Applicant is required to submit the California Department of Education plan approval and the Division of the State Architect approved plans and specifications to the Office of Public School Construction within 12 months of receiving an Apportionment. If this requirement is not met, the Apportionment will be rescinded without further Board action.

Pursuant to SFP Regulation Sections 1859.193 and 1859.193.1, the District has combined this application with a qualifying SFP application. If the SFP project apportionment is rescinded, this apportionment must also be rescinded.

Application No:	55/70920-00-004	Site Name:	Santa Rosa High
County:	Sonoma	Industry Sector:	Agriculture and Natural Resources
Applicant:	Santa Rosa High	Pathway:	Agrisciene; Animal Science

PROJECT DAT	<u>A</u>	<u>GRANT DATA</u>	
Type of Project:	New Construction	Eligible Project Costs (50%)	
Reservation of Funds:	Yes	Construction:	\$974,454.00
Loan Requested:	No	Equipment:	0.00
Qualifying SFP Project:	N/A	Site Development:	269,503.00
Number of CTE Classrooms:	2	SFP Deduction:	0.00
SFP Classroom Allowance		Total State Share (50%)	1,243,957.00
Deduction:	N/A	District Share (50%)	1,243,957.00
		Total Project Costs	\$2,487,914.00

PROJECT FINANCIING

	Fund Code	Proposition	
<u>State Share (50%)</u> This Project	951-600	51	\$1,243,957.00
<u>District Share (50%)</u> Cash Contribution State Loan			1,243,957.00
Total Project Cost			\$2,487,914.00

Funding Source(s): Proposition 51 Bonds/2016-Nov.

Pursuant to the Board's action on March 11, 2009, this application is presented for unfunded approval and placement on the Unfunded List (Lack of AB 55 Loans). This approval does not constitute a guarantee or commitment of future State funding.

Pursuant to School Facility Program Regulation Section 1859.90.4, the applicant is required to submit a signed Grant Agreement for the project prior to or concurrent with a request for the release of funds.

Pursuant to School Facility Program Regulation Section 1859.199, the State portion of any and all project savings realized from the funding of a Career Technical Education Facilities Program project must be returned to the State.

The Applicant shall ensure that it is in compliance with all applicable laws, regulations and certifications it made on the program forms.

The Applicant is responsible for ensuring that the project is compliant with Prevailing Wage Monitoring and/or Labor Compliance Program requirements at the time construction contracts are executed and/or construction commenced.

Application No:	55/69328-00-002	Site Name:	Santa Ynez Valley Union High
County:	Santa Barbara	Industry Sector:	Hospitality, Tourism, and Recreation
Applicant:	Santa Ynez Valley Union High	Pathway:	Food Service and Hospitality;
			Hospitality, Tourism, and Recreation

PROJECT DATA

<u>GRANT DATA</u>

Type of Project:	New Construction	Eligible Project Costs (50%)	
Reservation of Funds:	Yes	Construction:	\$3,000,000.00
Loan Requested:	No	Equipment:	0.00
Qualifying SFP Project:	N/A	Site Development:	0.00
Number of CTE Classrooms:	3	SFP Deduction:	0.00
SFP Classroom Allowance		Total State Share (50%)	3,000,000.00
Deduction:	N/A	District Share (50%)	3,000,000.00
		Total Project Costs	\$6,000,000.00

PROJECT FINANCIING

	Fund Code	Proposition	
<u>State Share (50%)</u> This Project	951-600	51	\$3,000,000.00
<u>District Share (50%)</u> Cash Contribution			3,000,000.00
State Loan Total Project Cost		—	\$6,000,000.00

Funding Source(s): Proposition 51 Bonds/2016-Nov.

Pursuant to the Board's action on March 11, 2009, this application is presented for unfunded approval and placement on the Unfunded List (Lack of AB 55 Loans). This approval does not constitute a guarantee or commitment of future State funding.

Pursuant to School Facility Program Regulation Section 1859.90.4, the applicant is required to submit a signed Grant Agreement for the project prior to or concurrent with a request for the release of funds.

Pursuant to School Facility Program Regulation Section 1859.199, the State portion of any and all project savings realized from the funding of a Career Technical Education Facilities Program project must be returned to the State.

The Applicant shall ensure that it is in compliance with all applicable laws, regulations and certifications it made on the program forms.

The Applicant is responsible for ensuring that the project is compliant with Prevailing Wage Monitoring and/or Labor Compliance Program requirements at the time construction contracts are executed and/or construction commenced.

Application No:	55/63164-00-003	Industry Sector:	Agriculture and Natural Resources
County:	Imperial	Pathway(s):	Agricultural Mechanics, Animal
Applicant:	Imperial Unified		Science, Plant and Soil Science
Site Name:	Imperial High		
	PROJECT DATA		GRANT DATA

TROUEUT DA			
Type of Project:	New Construction	Eligible Project Costs (50%)	
Reservation of Funds:	Yes	Construction:	\$2,816,352.00
Loan Requested:	No	Equipment:	158,530.00
Qualifying SFP Project:	N/A	Site Development:	25,118.00
Number of CTE Classrooms:	3	SFP Deduction:	
SFP Classroom Allowance		Total State Share (50%)	3,000,000.00
Deduction:	N/A	District Share (50%)	3,000,000.00
		Total Project Costs	\$6,000,000.00

PROJECT FINANCIING

	Fund Code	Proposition	
<u>State Share (50%)</u> This Project	951-600	51	\$3,000,000.00
<u>District Share (50%)</u> Cash Contribution State Loan			3,000,000.00
Total Project Cost		_	\$6,000,000.00

Funding Source(s): Proposition 51 Bonds/2016-Nov.

Pursuant to the Board's action on March 11, 2009, this application is presented for unfunded approval and placement on the Unfunded List (Lack of AB 55 Loans). This approval does not constitute a guarantee or commitment of future State funding.

Pursuant to School Facility Program Regulation Section 1859.90.4, the applicant is required to submit a signed Grant Agreement for the project prior to or concurrent with a request for the release of funds.

Pursuant to School Facility Program Regulation Section 1859.199, the State portion of any and all project savings realized from the funding of a Career Technical Education Facilities Program project must be returned to the State.

The Applicant shall ensure that it is in compliance with all applicable laws, regulations and certifications it made on the program forms.

The Applicant is responsible for ensuring that the project is compliant with Prevailing Wage Monitoring and/or Labor Compliance Program requirements at the time construction contracts are executed and/or construction commenced.

Application No:	55/73643-00-003	Site Name:	Beckman High
County:	Orange	Industry Sector:	Engineering and Architecture
Applicant:	Tustin Unified	Pathway(s):	Engineering Design

<u>GRANT DATA</u>

Type of Project:	New Construction	Eligible Project Costs (50%)	
Reservation of Funds:	Yes	Construction:	\$3,000,000.00
Loan Requested:	No	Equipment:	0.00
Qualifying SFP Project:	n/a	Site Development:	0.00
Number of CTE Classrooms:	4	SFP Deduction:	0.00
SFP Classroom Allowance		Total State Share (50%)	3,000,000.00
Deduction:	n/a	District Share (50%)	3,000,000.00
		Total Project Costs	\$6,000,000.00

PROJECT FINANCIING

	Fund Code	Proposition	
<u>State Share (50%)</u> This Project	951-600	51	\$3,000,000.00
District Share (50%) Cash Contribution			3,000,000.00
State Loan Total Project Cost		_	\$6,000,000.00

Funding Source(s): Proposition 51 Bonds/2016-Nov.

PROJECT DATA

Pursuant to the Board's action on March 11, 2009, this application is presented for unfunded approval and placement on the Unfunded List (Lack of AB 55 Loans). This approval does not constitute a guarantee or commitment of future State funding.

Pursuant to School Facility Program Regulation Section 1859.90.4, the applicant is required to submit a signed Grant Agreement for the project prior to or concurrent with a request for the release of funds.

Pursuant to School Facility Program Regulation Section 1859.199, the State portion of any and all project savings realized from the funding of a Career Technical Education Facilities Program project must be returned to the State.

The Applicant shall ensure that it is in compliance with all applicable laws, regulations and certifications it made on the program forms.

The Applicant is responsible for ensuring that the project is compliant with Prevailing Wage Monitoring and/or Labor Compliance Program requirements at the time construction contracts are executed and/or construction commenced.

Application No:	59/61622-00-002	Site Name:	Williams High
County:	Colusa	Industry Sector:	Agriculture and Natural Resources
Applicant:	Williams Unified	Pathway:	Agricultural Mechanics; Agriscience

PROJECT DATA		<u>GRANT DATA</u>	
Type of Project:	Modernization	Eligible Project Costs (50%)	
Reservation of Funds:	Yes	Construction:	\$1,361,529.50
Loan Requested:	No	Equipment:	138,470.50
Qualifying SFP Project:	N/A	Site Development:	0.00
Number of CTE Classrooms:	4	SFP Deduction:	0.00
SFP Classroom Allowance		Total State Share (50%)	1,500,000.00
Deduction:	N/A	District Share (50%)	1,500,000.00
		Total Project Costs	\$3,000,000.00

PROJECT FINANCIING

	Fund Code	Proposition	
<u>State Share (50%)</u> This Project	951-600	51	\$1,500,000.00
<u>District Share (50%)</u> Cash Contribution State Loan			1,500,000.00
Total Project Cost			\$3,000,000.00

Funding Source(s): Proposition 51 Bonds/2016-Nov.

Pursuant to the Board's action on March 11, 2009, this application is presented for unfunded approval and placement on the Unfunded List (Lack of AB 55 Loans). This approval does not constitute a guarantee or commitment of future State funding.

Pursuant to School Facility Program Regulation Section 1859.90.4, the applicant is required to submit a signed Grant Agreement for the project prior to or concurrent with a request for the release of funds.

Pursuant to School Facility Program Regulation Section 1859.199, the State portion of any and all project savings realized from the funding of a Career Technical Education Facilities Program project must be returned to the State.

The Applicant shall ensure that it is in compliance with all applicable laws, regulations and certifications it made on the program forms.

The Applicant is responsible for ensuring that the project is compliant with Prevailing Wage Monitoring and/or Labor Compliance Program requirements at the time construction contracts are executed and/or construction commenced.

Application No:	59/69062-00-002	Site Name:	Carlmont High
County:	San Mateo	Industry Sector	: Hospitality, Tourism, and Recreation
Applicant:	Sequoia Union High	Pathway(s):	Food Service and Hospitality

PROJECT DATA		<u>GRANT DATA</u>	
Type of Project:	Modernization	Eligible Project Costs (50%)	
Reservation of Funds:	Yes	Construction:	\$1,372,165.00
Loan Requested:	No	Equipment:	127,835.00
Qualifying SFP Project:	N/A	Site Development:	0.00
Number of CTE Classrooms:	1	SFP Deduction:	0.00
SFP Classroom Allowance		Total State Share (50%)	1,500,000.00
Deduction:	N/A	District Share (50%)	1,500,000.00
		Total Project Costs	\$3,000,000.00

PROJECT FINANCIING

	Fund Code	Proposition	
<u>State Share (50%)</u> This Project	951-600	51	\$1,500,000.00
<u>District Share (50%)</u> Cash Contribution State Loan			1,500,000.00
Total Project Cost		<u> </u>	\$3,000,000.00

Funding Source(s): Proposition 51 Bonds/2016-Nov.

Pursuant to the Board's action on March 11, 2009, this application is presented for unfunded approval and placement on the Unfunded List (Lack of AB 55 Loans). This approval does not constitute a guarantee or commitment of future State funding.

Pursuant to School Facility Program Regulation Section 1859.90.4, the applicant is required to submit a signed Grant Agreement for the project prior to or concurrent with a request for the release of funds.

Pursuant to School Facility Program Regulation Section 1859.199, the State portion of any and all project savings realized from the funding of a Career Technical Education Facilities Program project must be returned to the State.

The Applicant shall ensure that it is in compliance with all applicable laws, regulations and certifications it made on the program forms.

The Applicant is responsible for ensuring that the project is compliant with Prevailing Wage Monitoring and/or Labor Compliance Program requirements at the time construction contracts are executed and/or construction commenced.

Application No:	59/61424-00-013	Site Name:	Pleasant Valley Senior High
County:	Butte	Industry Sector:	Arts, Media, and Entertainment
Applicant:	Chico Unified	Pathway(s):	Design, Visual, and Media Arts

PROJECT DATA		<u>GRANT DATA</u>	
Type of Project:	Modernization	Eligible Project Costs (50%)	
Reservation of Funds:	Yes	Construction:	\$1,500,000.00
Loan Requested:	No	Equipment:	0.00
Qualifying SFP Project:	n/a	Site Development:	0.00
Number of CTE Classrooms:	4	SFP Deduction:	0.00
SFP Classroom Allowance		Total State Share (50%)	1,500,000.00
Deduction:	n/a	District Share (50%)	1,500,000.00
		Total Project Costs	\$3,000,000.00

PROJECT FINANCIING

	Fund Code	Proposition	
<u>State Share (50%)</u> This Project	951-600	51	\$1,500,000.00
<u>District Share (50%)</u> Cash Contribution State Loan			1,500,000.00
Total Project Cost		—	\$3,000,000.00

Funding Source(s): Proposition 51 Bonds/2016-Nov.

Pursuant to the Board's action on March 11, 2009, this application is presented for unfunded approval and placement on the Unfunded List (Lack of AB 55 Loans). This approval does not constitute a guarantee or commitment of future State funding.

Pursuant to School Facility Program Regulation Section 1859.90.4, the applicant is required to submit a signed Grant Agreement for the project prior to or concurrent with a request for the release of funds.

Pursuant to School Facility Program Regulation Section 1859.199, the State portion of any and all project savings realized from the funding of a Career Technical Education Facilities Program project must be returned to the State.

The Applicant shall ensure that it is in compliance with all applicable laws, regulations and certifications it made on the program forms.

The Applicant is responsible for ensuring that the project is compliant with Prevailing Wage Monitoring and/or Labor Compliance Program requirements at the time construction contracts are executed and/or construction commenced.

Application No:	55/66944-00-007	Site Name:	Truckee High School
County:	Placer	Industry Sector:	Engineering and Architecture
Applicant:	Tahoe-Truckee Unified	Pathway(s):	Engineering Design

PROJECT DATA		<u>GRANT DATA</u>	
Type of Project:	New Construction	Eligible Project Costs (50%)	
Reservation of Funds:	Yes	Construction:	\$1,445,569.00
Loan Requested:	No	Equipment:	4,941.00
Qualifying SFP Project:	N/A	Site Development:	620,771.00
Number of CTE Classrooms:	3	SFP Deduction:	0.00
SFP Classroom Allowance		Total State Share (50%)	2,071,281.00
Deduction:	N/A	District Share (50%)	2,071,281.00
		Total Project Costs	\$4,142,562.00

PROJECT FINANCIING

	Fund Code	Proposition	
<u>State Share (50%)</u> This Project	951-600	51	\$2,071,281.00
<u>District Share (50%)</u> Cash Contribution			2,071,281.00
State Loan Total Project Cost			\$4,142,562.00

Funding Source(s): Proposition 51 Bonds/2016-Nov.

Pursuant to the Board's action on March 11, 2009, this application is presented for unfunded approval and placement on the Unfunded List (Lack of AB 55 Loans). This approval does not constitute a guarantee or commitment of future State funding.

Pursuant to School Facility Program Regulation Section 1859.90.4, the applicant is required to submit a signed Grant Agreement for the project prior to or concurrent with a request for the release of funds.

Pursuant to School Facility Program Regulation Section 1859.199, the State portion of any and all project savings realized from the funding of a Career Technical Education Facilities Program project must be returned to the State.

The Applicant shall ensure that it is in compliance with all applicable laws, regulations and certifications it made on the program forms.

The Applicant is responsible for ensuring that the project is compliant with Prevailing Wage Monitoring and/or Labor Compliance Program requirements at the time construction contracts are executed and/or construction commenced.

The Applicant has requested a Reservation of Funds. Pursuant to School Facility Program Regulation Section 1859.197, the Applicant is required to submit the California Department of Education plan approval and the Division of the State Architect approved plans and specifications to the Office of Public School Construction within 12 months of receiving an Apportionment. If this requirement is not met, the Apportionment will be rescinded without further Board action.

This CTEFP project application is included in the DSA-approved plans and specifications with SFP New Construction application number 50/66944-00-007. Pursuant to SFP Regulation Sections 1859.193 and 1859.193.1, if the New Construction project is funded in the future, an adjustment for funding provided under this application must be made.

Application No:	59/69310-00-005	Site Name:	Righetti (Ernest) High/CTE Center
County:	Santa Barbara	Industry Sector:	Agriculture and Natural Resources
Applicant:	Santa Maria Joint Union High	Pathway(s):	Agriscience

PROJECT DATA		GRANT DATA	
Type of Project:	Modernization	Eligible Project Costs (50%)	
Reservation of Funds:	Yes	Construction:	\$653,676.00
Loan Requested:	No	Equipment:	87,985.00
Qualifying SFP Project:	n/a	Site Development:	0.00
Number of CTE Classrooms:	2	SFP Deduction:	0.00
SFP Classroom Allowance		Total State Share (50%)	741,661.00
Deduction:	n/a	District Share (50%)	741,661.00
		Total Project Costs	\$1,483,322.00

PROJECT FINANCIING

	Fund Code	Proposition	
<u>State Share (50%)</u> This Project	951-600	51	\$741,661.00
-	331-000	51	φ/+1,001.00
<u>District Share (50%)</u>			
Cash Contribution			741,661.00
State Loan			0.00
Total Project Cost		—	\$1,483,322.00

Funding Source(s): Proposition 51 Bonds/2016-Nov.

Pursuant to the Board's action on March 11, 2009, this application is presented for unfunded approval and placement on the Unfunded List (Lack of AB 55 Loans). This approval does not constitute a guarantee or commitment of future State funding.

Pursuant to School Facility Program Regulation Section 1859.90.4, the applicant is required to submit a signed Grant Agreement for the project prior to or concurrent with a request for the release of funds.

Pursuant to School Facility Program Regulation Section 1859.199, the State portion of any and all project savings realized from the funding of a Career Technical Education Facilities Program project must be returned to the State.

The Applicant shall ensure that it is in compliance with all applicable laws, regulations and certifications it made on the program forms.

The Applicant is responsible for ensuring that the project is compliant with Prevailing Wage Monitoring and/or Labor Compliance Program requirements at the time construction contracts are executed and/or construction commenced.

Application No:	55/64733-00-031	Site Name:	Sherman Oaks Center for Enriched
County:	Los Angeles		Studies
Applicant:	Los Angeles Unified	Industry Sector:	Engineering and Architecture
		Pathway:	Engineering Design

PROJECT DATA

<u>GRANT DATA</u>

Type of Project:	New Construction	Eligible Project Costs (50%)	
Reservation of Funds:	Yes	Construction:	\$1,081,570.00
Loan Requested:	No	Equipment:	27,802.00
Qualifying SFP Project:	N/A	Site Development:	345,303.00
Number of CTE Classrooms:	1	SFP Deduction:	0.00
SFP Classroom Allowance		Total State Share (50%)	1,454,675.00
Deduction:	N/A	District Share (50%)	1,454,675.00
		Total Project Costs	\$2,909,350.00

PROJECT FINANCIING

	Fund Code	Proposition	
<u>State Share (50%)</u> This Project	951-600	51	\$1,454,675.00
<u>District Share (50%)</u> Cash Contribution			1,454,675.00
State Loan Total Project Cost		—	\$2,909,350.00

Funding Source(s): Proposition 51 Bonds/2016-Nov.

Pursuant to the Board's action on March 11, 2009, this application is presented for unfunded approval and placement on the Unfunded List (Lack of AB 55 Loans). This approval does not constitute a guarantee or commitment of future State funding.

Pursuant to School Facility Program Regulation Section 1859.90.4, the applicant is required to submit a signed Grant Agreement for the project prior to or concurrent with a request for the release of funds.

Pursuant to School Facility Program Regulation Section 1859.199, the State portion of any and all project savings realized from the funding of a Career Technical Education Facilities Program project must be returned to the State.

The Applicant shall ensure that it is in compliance with all applicable laws, regulations and certifications it made on the program forms.

The Applicant is responsible for ensuring that the project is compliant with Prevailing Wage Monitoring and/or Labor Compliance Program requirements at the time construction contracts are executed and/or construction commenced.

Application No:	59/62687-00-009	Industry Sector:	Building and Construction Trades
County:	Humboldt	Pathway(s):	Cabinetry, Millwork, and
Applicant:	Northern Humboldt Union High		Woodworking
Site Name:	Arcata High		
			GRANT DATA

PROJECT DATA		<u>GRANT DATA</u>	
Type of Project:	Modernization	Eligible Project Costs (50%)	
Reservation of Funds:	Yes	Construction:	\$146,515.00
Loan Requested:	No	Equipment:	39,777.00
Qualifying SFP Project:	N/A	Site Development:	0.00
Number of CTE Classrooms:	1	Project Assistance:	4,061.00
SFP Classroom Allowance		Total State Share (50%)	190,353.00
Deduction:	N/A	District Share (50%)	190,353.00
		Total Project Costs	\$380,706.00

PROJECT FINANCIING

	Fund Code	Proposition	
<u>State Share (50%)</u> This Project	951-600	51	\$190,353.00
<u>District Share (50%)</u> Cash Contribution State Loan			190,353.00
Total Project Cost		_	\$380,706.00

Funding Source(s): Proposition 51 Bonds/2016-Nov.

Pursuant to the Board's action on March 11, 2009, this application is presented for unfunded approval and placement on the Unfunded List (Lack of AB 55 Loans). This approval does not constitute a guarantee or commitment of future State funding.

Pursuant to School Facility Program Regulation Section 1859.90.4, the applicant is required to submit a signed Grant Agreement for the project prior to or concurrent with a request for the release of funds.

Pursuant to School Facility Program Regulation Section 1859.199, the State portion of any and all project savings realized from the funding of a Career Technical Education Facilities Program project must be returned to the State.

The Applicant shall ensure that it is in compliance with all applicable laws, regulations and certifications it made on the program forms.

The Applicant is responsible for ensuring that the project is compliant with Prevailing Wage Monitoring and/or Labor Compliance Program requirements at the time construction contracts are executed and/or construction commenced.

Application No:	55/64352-00-008	Site Name:	Hawthorne High School
County:	Los Angeles	Industry Sector:	Arts, Media, and Entertainment
Applicant:	Centinela Valley Union High	Pathway(s):	Production and Managerial Arts

PROJECT DAT	Γ <u>Α</u>	<u>GRANT DATA</u>	
Type of Project:	New Construction	Eligible Project Costs (50%)	
Reservation of Funds:	Yes	Construction:	\$3,000,000.00
Loan Requested:	No	Equipment:	0.00
Qualifying SFP Project:	N/A	Site Development:	0.00
Number of CTE Classrooms:	2	SFP Deduction:	0.00
SFP Classroom Allowance		Total State Share (50%)	3,000,000.00
Deduction:	N/A	District Share (50%)	3,000,000.00
		Total Project Costs	\$6,000,000.00

PROJECT FINANCIING

	Fund Code	Proposition	
<u>State Share (50%)</u> This Project	951-600	51	\$3,000,000.00
District Share (50%) Cash Contribution			3,000,000.00
State Loan Total Project Cost		—	\$6,000,000.00

Funding Source(s): Proposition 51 Bonds/2016-Nov.

Pursuant to the Board's action on March 11, 2009, this application is presented for unfunded approval and placement on the Unfunded List (Lack of AB 55 Loans). This approval does not constitute a guarantee or commitment of future State funding.

Pursuant to School Facility Program Regulation Section 1859.90.4, the applicant is required to submit a signed Grant Agreement for the project prior to or concurrent with a request for the release of funds.

Pursuant to School Facility Program Regulation Section 1859.199, the State portion of any and all project savings realized from the funding of a Career Technical Education Facilities Program project must be returned to the State.

The Applicant shall ensure that it is in compliance with all applicable laws, regulations and certifications it made on the program forms.

The Applicant is responsible for ensuring that the project is compliant with Prevailing Wage Monitoring and/or Labor Compliance Program requirements at the time construction contracts are executed and/or construction commenced.

Application No:	55/63925-00-004	Site Name:	Sierra Pacific High
County:	Kings	Industry Sector:	Agriculture and Natural Resources
Applicant:	Hanford Joint Union High	Pathway:	Animal Science

PROJECT DAT	<u>A</u>	<u>GRANT DATA</u>	
Type of Project:	New Construction	Eligible Project Costs (50%)	
Reservation of Funds:	Yes	Construction:	\$1,093,803.00
Loan Requested:	No	Equipment:	24,350.00
Qualifying SFP Project:	N/A	Site Development:	176,775.00
Number of CTE Classrooms:	N/A	SFP Deduction:	0.00
SFP Classroom Allowance		Total State Share (50%)	1,294,928.00
Deduction:	N/A	District Share (50%)	1,294,928.00
		Total Project Costs	\$2,589,856.00

PROJECT FINANCIING

	Fund Code	Proposition	
<u>State Share (50%)</u> This Project	951-600	51	\$1,294,928.00
<u>District Share (50%)</u> Cash Contribution State Loan			1,294,928.00
Total Project Cost			\$2,589,856.00

Funding Source(s): Proposition 51 Bonds/2016-Nov.

Pursuant to the Board's action on March 11, 2009, this application is presented for unfunded approval and placement on the Unfunded List (Lack of AB 55 Loans). This approval does not constitute a guarantee or commitment of future State funding.

Pursuant to School Facility Program Regulation Section 1859.90.4, the applicant is required to submit a signed Grant Agreement for the project prior to or concurrent with a request for the release of funds.

Pursuant to School Facility Program Regulation Section 1859.199, the State portion of any and all project savings realized from the funding of a Career Technical Education Facilities Program project must be returned to the State.

The Applicant shall ensure that it is in compliance with all applicable laws, regulations and certifications it made on the program forms.

The Applicant is responsible for ensuring that the project is compliant with Prevailing Wage Monitoring and/or Labor Compliance Program requirements at the time construction contracts are executed and/or construction commenced.

Application No:	55/61614-00-002	Industry Sector:	Agriculture and Natural Resources
County:	Colusa	Pathway(s):	Animal Science; Agricultural
Applicant:	Pierce Joint Unified		Mechanics; Ornamental Horticulture
Site Name:	Pierce High		
	-		

PROJECT DATA

<u>GRANT DATA</u>

Type of Project:	New Construction	Eligible Project Costs (50%)	
Reservation of Funds:	Yes	Construction:	\$1,146,966.00
Loan Requested:	No	Equipment:	0.00
Qualifying SFP Project:	N/A	Site Development:	174,146.00
Number of CTE Classrooms:	2	Project Assistance	7,615.00
SFP Classroom Allowance		SFP Deduction:	0.00
Deduction:	N/A	Total State Share (50%)	1,328,727.00
		District Share (50%)	1,328,727.00
		Total Project Costs	\$2,657,454.00

PROJECT FINANCIING

	Fund Code	Proposition	
<u>State Share (50%)</u> This Project	951-600	51	\$1,328,727,.00
<u>District Share (50%)</u> Cash Contribution State Loan			1,328,727.00
Total Project Cost		_	\$2,657,454.00

Funding Source(s): Proposition 51 Bonds/2016-Nov.

Pursuant to the Board's action on March 11, 2009, this application is presented for unfunded approval and placement on the Unfunded List (Lack of AB 55 Loans). This approval does not constitute a guarantee or commitment of future State funding.

Pursuant to School Facility Program Regulation Section 1859.90.4, the applicant is required to submit a signed Grant Agreement for the project prior to or concurrent with a request for the release of funds.

Pursuant to School Facility Program Regulation Section 1859.199, the State portion of any and all project savings realized from the funding of a Career Technical Education Facilities Program project must be returned to the State.

The Applicant shall ensure that it is in compliance with all applicable laws, regulations and certifications it made on the program forms.

The Applicant is responsible for ensuring that the project is compliant with Prevailing Wage Monitoring and/or Labor Compliance Program requirements at the time construction contracts are executed and/or construction commenced.

Application No:	59/66092-00-004	Site Name:	Marina High
County:	Monterey	Industry Sector	: Hospitality, Tourism, and Recreation
Applicant:	Monterey Peninsula Unified	Pathway:	Food Service and Hospitality

PROJECT DATA		<u>GRANT DATA</u>	
Type of Project:	Modernization	Eligible Project Costs (50%)	
Reservation of Funds:	Yes	Construction:	\$1,317,055.00
Loan Requested:	No	Equipment:	623.00
Qualifying SFP Project:	N/A	Site Development:	0.00
Number of CTE Classrooms:	2	SFP Deduction:	0.00
SFP Classroom Allowance		Total State Share (50%)	1,317,678.00
Deduction:	N/A	District Share (50%)	1,317,678.00
		Total Project Costs	\$2,635,356.00

PROJECT FINANCIING

	Fund Code	Proposition	
<u>State Share (50%)</u> This Project	951-600	51	\$1,317,678.00
<u>District Share (50%)</u> Cash Contribution State Loan			1,317,678.00
Total Project Cost		-	\$2,635,356.00

Funding Source(s): Proposition 51 Bonds/2016-Nov.

Pursuant to the Board's action on March 11, 2009, this application is presented for unfunded approval and placement on the Unfunded List (Lack of AB 55 Loans). This approval does not constitute a guarantee or commitment of future State funding.

Pursuant to School Facility Program Regulation Section 1859.90.4, the applicant is required to submit a signed Grant Agreement for the project prior to or concurrent with a request for the release of funds.

Pursuant to School Facility Program Regulation Section 1859.199, the State portion of any and all project savings realized from the funding of a Career Technical Education Facilities Program project must be returned to the State.

The Applicant shall ensure that it is in compliance with all applicable laws, regulations and certifications it made on the program forms.

The Applicant is responsible for ensuring that the project is compliant with Prevailing Wage Monitoring and/or Labor Compliance Program requirements at the time construction contracts are executed and/or construction commenced.

GRANT DATA

APPLICANT DATA

Application No:	55/67215-00-002	Industry Sector:	Manufacturing and Product
County:	Riverside		Development
Applicant:	Riverside Unified	Pathway(s):	Product Innovation and Design
Site Name:	Riverside STEM Academy		

PROJECT DA		GRANT DATA	7
Type of Project:	New Construction	Eligible Project Costs (50%)	
Reservation of Funds:	Yes	Construction:	\$1,913,326.00
Loan Requested:	No	Equipment:	670,096.00
Qualifying SFP Project:	n/a	Site Development:	416,578.00
Number of CTE Classrooms:	4	SFP Deduction:	0.00
SFP Classroom Allowance		Total State Share (50%)	3,000,000.00
Deduction:	n/a	District Share (50%)	3,000,000.00
		Total Project Costs	\$6,000,000.00

PROJECT FINANCIING

	Fund Code	Proposition	
<u>State Share (50%)</u> This Project	951-600	51	\$3,000,000.00
<u>District Share (50%)</u> Cash Contribution State Loan			3,000,000.00
Total Project Cost		_	\$6,000,000.00

Funding Source(s): Proposition 51 Bonds/2016-Nov.

DDO IFOT DATA

Pursuant to the Board's action on March 11, 2009, this application is presented for unfunded approval and placement on the Unfunded List (Lack of AB 55 Loans). This approval does not constitute a guarantee or commitment of future State funding.

Pursuant to School Facility Program Regulation Section 1859.90.4, the applicant is required to submit a signed Grant Agreement for the project prior to or concurrent with a request for the release of funds.

Pursuant to School Facility Program Regulation Section 1859.199, the State portion of any and all project savings realized from the funding of a Career Technical Education Facilities Program project must be returned to the State.

The Applicant shall ensure that it is in compliance with all applicable laws, regulations and certifications it made on the program forms.

The Applicant is responsible for ensuring that the project is compliant with Prevailing Wage Monitoring and/or Labor Compliance Program requirements at the time construction contracts are executed and/or construction commenced.

The Applicant has requested a Reservation of Funds. Pursuant to School Facility Program Regulation Section 1859.197, the Applicant is required to submit the California Department of Education plan approval and the Division of the State Architect approved plans and specifications to the Office of Public School Construction within 12 months of receiving an Apportionment. If this requirement is not met, the Apportionment will be rescinded without further Board action.

Application No:	59/65730-00-001	Site Name:	Le Grand High
County:	Merced	Industry Sector:	Agriculture and Natural Resources
Applicant:	Le Grand Union High	Pathway(s):	Agricultural Mechanics

PROJECT DATA	<u>N</u>	<u>GRANT DATA</u>	
Type of Project:	Modernization	Eligible Project Costs (50%)	
Reservation of Funds:	Yes	Construction:	\$863,920.00
Loan Requested:	Yes	Equipment:	74,381.00
Qualifying SFP Project:	N/A	Site Development:	0.00
Number of CTE Classrooms:	1	Project Assistance:	4,061.00
SFP Classroom Allowance		Total State Share (50%)	942,362.00
Deduction:	N/A	District Share (50%)	942,362.00
		Total Project Costs	\$1,884,724.00

PROJECT FINANCIING

	Fund Code	Proposition	
<u>State Share (50%)</u> This Project	951-600	51	\$942,362.00
<u>District Share (50%)</u> Cash Contribution			4,061.00
State Loan	951-605	51	938,301.00
Total Project Cost	501-000		\$1,884,724.00

Funding Source(s): Proposition 51 Bonds/2016-Nov.

Pursuant to the Board's action on March 11, 2009, this application is presented for unfunded approval and placement on the Unfunded List (Lack of AB 55 Loans). This approval does not constitute a guarantee or commitment of future State funding.

Pursuant to School Facility Program Regulation Section 1859.90.4, the applicant is required to submit a signed Grant Agreement for the project prior to or concurrent with a request for the release of funds.

Pursuant to School Facility Program Regulation Section 1859.199, the State portion of any and all project savings realized from the funding of a Career Technical Education Facilities Program project must be returned to the State.

The Applicant shall ensure that it is in compliance with all applicable laws, regulations and certifications it made on the program forms.

The Applicant is responsible for ensuring that the project is compliant with Prevailing Wage Monitoring and/or Labor Compliance Program requirements at the time construction contracts are executed and/or construction commenced.

The Applicant has requested a Reservation of Funds. Pursuant to School Facility Program Regulation Section 1859.197, the Applicant is required to submit the California Department of Education plan approval and the Division of the State Architect approved plans and specifications to the Office of Public School Construction within 12 months of receiving an Apportionment. If this requirement is not met, the Apportionment will be rescinded without further Board action.

Pursuant to School Facility Program Regulation Section 1859.194, the Applicant has requested a loan to supplement the Applicant's required matching share. The loan agreement shall include interest set at the same rate as charged by the Pooled Money Investment Board as of the date of Apportionment.

The Applicant is required to submit a complete and executed loan agreement within 30 days of the date that the Office of Public School Construction provides the loan agreement to the Applicant.

STATE ALLOCATION BOARD APPROVAL ***

Application No:	59/61697-00-003	Industry Sector:	Manufacturing and Product
County:	Contra Costa		Development
Applicant: Site Name:	John Swett Unified John Swett High	Pathway(s):	Machining & Forming Technologies; Welding & Materials Joining; Product Innovation & Design

PROJECT DATA

GRANT DATA

Type of Project:	Modernization	Eligible Project Costs (50%)	
Reservation of Funds:	Yes	Construction:	\$790,530.00
Loan Requested:	No	Equipment:	0.00
Qualifying SFP Project:	N/A	Site Development:	0.00
Number of CTE Classrooms:	3	Project Assistance:	4,061.00
SFP Classroom Allowance		SFP Deduction:	0.00
Deduction:	N/A	Total State Share (50%)	794,591.00
		District Share (50%)	794,591.00
		Total Project Costs	\$1,589,182.00

PROJECT FINANCIING

	Fund Code	Proposition	
<u>State Share (50%)</u> This Project	951-600	51	\$794,591.00
<u>District Share (50%)</u> Cash Contribution State Loan			794,591.00
Total Project Cost		-	\$1,589,182.00

Funding Source(s): Proposition 51 Bonds/2016-Nov.

Pursuant to the Board's action on March 11, 2009, this application is presented for unfunded approval and placement on the Unfunded List (Lack of AB 55 Loans). This approval does not constitute a guarantee or commitment of future State funding.

Pursuant to School Facility Program Regulation Section 1859.90.4, the applicant is required to submit a signed Grant Agreement for the project prior to or concurrent with a request for the release of funds.

Pursuant to School Facility Program Regulation Section 1859.199, the State portion of any and all project savings realized from the funding of a Career Technical Education Facilities Program project must be returned to the State.

The Applicant shall ensure that it is in compliance with all applicable laws, regulations and certifications it made on the program forms.

The Applicant is responsible for ensuring that the project is compliant with Prevailing Wage Monitoring and/or Labor Compliance Program requirements at the time construction contracts are executed and/or construction commenced.

Application No: County: Applicant: Site Name:	59/68338-00-032 San Diego San Diego Unified Hoover Senior Hi	b	Industry Sector: Pathway(s):	Information Communic Technologies Software and Systems	
	PROJECT DATA			GRANT DATA	
Type of Project: Reservation of F		Modernization	Eligible Project C Construction:	<u>osts (50%)</u>	\$481 447 00

Reservation of Funds:	Yes	Construction:	\$481,447.00
Loan Requested:	No	Equipment:	0.00
Qualifying SFP Project:	N/A	Site Development:	0.00
Number of CTE Classrooms:	1	SFP Deduction:	0.00
SFP Classroom Allowance		Total State Share (50%)	481,447.00
Deduction:	N/A	District Share (50%)	481,447.00
		Total Project Costs	\$962,894.00

PROJECT FINANCIING

	Fund Code	Proposition	
<u>State Share (50%)</u> This Project	951-600	51	\$481,447.00
<u>District Share (50%)</u> Cash Contribution State Loan			481,447.00
Total Project Cost		_	\$962,894.00

Funding Source(s): Proposition 51 Bonds/2016-Nov.

Pursuant to the Board's action on March 11, 2009, this application is presented for unfunded approval and placement on the Unfunded List (Lack of AB 55 Loans). This approval does not constitute a guarantee or commitment of future State funding.

Pursuant to School Facility Program Regulation Section 1859.90.4, the applicant is required to submit a signed Grant Agreement for the project prior to or concurrent with a request for the release of funds.

Pursuant to School Facility Program Regulation Section 1859.199, the State portion of any and all project savings realized from the funding of a Career Technical Education Facilities Program project must be returned to the State.

The Applicant shall ensure that it is in compliance with all applicable laws, regulations and certifications it made on the program forms.

The Applicant is responsible for ensuring that the project is compliant with Prevailing Wage Monitoring and/or Labor Compliance Program requirements at the time construction contracts are executed and/or construction commenced.

Application No:	55/73361-00-001	Site Name:	Tomales High
County:	Marin	Industry Sector:	Agriculture and Natural Resources
Applicant:	Shoreline Unified	Pathway(s):	Agricultural Mechanics; Agriscience

PROJECT DAT	Δ	<u>GRANT DATA</u>	
Type of Project:	New Construction	Eligible Project Costs (50%)	
Reservation of Funds:	Yes	Construction:	\$2,493,277.00
Loan Requested:	No	Equipment:	198,733.00
Qualifying SFP Project:	N/A	Site Development:	304,842.00
Number of CTE Classrooms:	5	SFP Deduction:	0.00
SFP Classroom Allowance		Total State Share (50%)	2,996,852.00
Deduction:	N/A	District Share (50%)	2,996,852.00
		Total Project Costs	\$5,993,704.00

PROJECT FINANCIING

	Fund Code	Proposition	
<u>State Share (50%)</u> This Project	951-600	51	\$2,996,852.00
<u>District Share (50%)</u> Cash Contribution			2,996,852.00
State Loan Total Project Cost			\$5,993,704.00

Funding Source(s): Proposition 51 Bonds/2016-Nov.

Pursuant to the Board's action on March 11, 2009, this application is presented for unfunded approval and placement on the Unfunded List (Lack of AB 55 Loans). This approval does not constitute a guarantee or commitment of future State funding.

Pursuant to School Facility Program Regulation Section 1859.90.4, the applicant is required to submit a signed Grant Agreement for the project prior to or concurrent with a request for the release of funds.

Pursuant to School Facility Program Regulation Section 1859.199, the State portion of any and all project savings realized from the funding of a Career Technical Education Facilities Program project must be returned to the State.

The Applicant shall ensure that it is in compliance with all applicable laws, regulations and certifications it made on the program forms.

The Applicant is responsible for ensuring that the project is compliant with Prevailing Wage Monitoring and/or Labor Compliance Program requirements at the time construction contracts are executed and/or construction commenced.

GRANT DATA

APPLICANT DATA

Application No:	55/75325-00-003	Industry Sector:	Building and Construction Trades
County:	Tulare	Pathway(s):	Residential and Commercial
Applicant:	Farmersville Unified		Construction
Site Name:	Farmersville Senior High		

TROUEUT DA			
Type of Project:	New Construction	Eligible Project Costs (50%)	
Reservation of Funds:	Yes	Construction:	\$1,586,163.00
Loan Requested:	No	Equipment:	52,900.00
Qualifying SFP Project:	N/A	Site Development:	0.00
Number of CTE Classrooms:	4	SFP Deduction:	0.00
SFP Classroom Allowance		Total State Share (50%)	1,639,063.00
Deduction:	N/A	District Share (50%)	1,639,063.00
		Total Project Costs	\$3,278,126.00

PROJECT FINANCIING

	Fund Code	Proposition	
<u>State Share (50%)</u> This Project	951-600	51	\$1,639,063.00
<u>District Share (50%)</u> Cash Contribution State Loan			1,639,063.00
Total Project Cost			\$3,278,126.00

Funding Source(s): Proposition 51 Bonds/2016-Nov.

PROJECT DATA

Pursuant to the Board's action on March 11, 2009, this application is presented for unfunded approval and placement on the Unfunded List (Lack of AB 55 Loans). This approval does not constitute a guarantee or commitment of future State funding.

Pursuant to School Facility Program Regulation Section 1859.90.4, the applicant is required to submit a signed Grant Agreement for the project prior to or concurrent with a request for the release of funds.

Pursuant to School Facility Program Regulation Section 1859.199, the State portion of any and all project savings realized from the funding of a Career Technical Education Facilities Program project must be returned to the State.

The Applicant shall ensure that it is in compliance with all applicable laws, regulations and certifications it made on the program forms.

The Applicant is responsible for ensuring that the project is compliant with Prevailing Wage Monitoring and/or Labor Compliance Program requirements at the time construction contracts are executed and/or construction commenced.

The Applicant has requested a Reservation of Funds. Pursuant to School Facility Program Regulation Section 1859.197, the Applicant is required to submit the California Department of Education plan approval and the Division of the State Architect (DSA) approved plans and specifications to the Office of Public School Construction within 12 months of receiving an Apportionment. If this requirement is not met, the Apportionment will be rescinded without further Board action.

This CTEFP project application is included in the DSA-approved plans and specifications with SFP New Construction application number 50/75325-00-008. Pursuant to SFP Regulation Sections 1859.193 and 1859.193.1, if the New Construction project is funded in the future, an adjustment for funding provided under this application must be made.

Application No:	59/69310-00-008	Site Name:	Santa Maria High
County:	Santa Barbara	Industry Sector:	Agriculture and Natural Resources
Applicant:	Santa Maria Joint Union High	Pathway(s):	Agricultural Mechanics

PROJECT DATA		<u>GRANT DATA</u>	
Type of Project:	Modernization	Eligible Project Costs (50%)	
Reservation of Funds:	Yes	Construction:	\$1,146,951.00
Loan Requested:	No	Equipment:	240,325.00
Qualifying SFP Project:	n/a	Site Development:	0.00
Number of CTE Classrooms:	2	SFP Deduction:	0.00
SFP Classroom Allowance		Total State Share (50%)	1,387,276.00
Deduction:	n/a	District Share (50%)	1,387,276.00
		Total Project Costs	\$2,774,552.00

PROJECT FINANCIING

	Fund Code	Proposition	
<u>State Share (50%)</u> This Project	951-600	51	\$1,387,276.00
<u>District Share (50%)</u> Cash Contribution State Loan			1,387,276.00
Total Project Cost		_	\$2,774,552.00

Funding Source(s): Proposition 51 Bonds/2016-Nov.

Pursuant to the Board's action on March 11, 2009, this application is presented for unfunded approval and placement on the Unfunded List (Lack of AB 55 Loans). This approval does not constitute a guarantee or commitment of future State funding.

Pursuant to School Facility Program Regulation Section 1859.90.4, the applicant is required to submit a signed Grant Agreement for the project prior to or concurrent with a request for the release of funds.

Pursuant to School Facility Program Regulation Section 1859.199, the State portion of any and all project savings realized from the funding of a Career Technical Education Facilities Program project must be returned to the State.

The Applicant shall ensure that it is in compliance with all applicable laws, regulations and certifications it made on the program forms.

The Applicant is responsible for ensuring that the project is compliant with Prevailing Wage Monitoring and/or Labor Compliance Program requirements at the time construction contracts are executed and/or construction commenced.

Application No:	55/62901-00-001	Site Name:	Hoopa Valley High
County:	Humboldt	Industry Sector:	Building and Construction Trades
Applicant:	Klamath-Trinity Joint Unified	Pathway:	Cabinetry, Millwork, and Woodworking

PROJECT DATA

GRANT DATA

Type of Project:	New Construction	Eligible Project Costs (50%)	
Reservation of Funds:	Yes	Construction:	\$2,441,251.00
Loan Requested:	No	Equipment:	129,735.00
Qualifying SFP Project:	N/A	Site Development:	421,399.00
Number of CTE Classrooms:	1	Project Assistance	7,615.00
SFP Classroom Allowance		SFP Deduction:	0.00
Deduction:	N/A	Total State Share (50%)	3,000,000.00
		District Share (50%)	3,000,000.00
		Total Project Costs	\$6,000,000.00

PROJECT FINANCIING

	Fund Code	Proposition	
<u>State Share (50%)</u> This Project	951-600	51	\$3,000,000.00
<u>District Share (50%)</u> Cash Contribution State Loan			3,000,000.00
Total Project Cost		-	\$6,000,000.00

Funding Source(s): Proposition 51 Bonds/2016-Nov.

Pursuant to the Board's action on March 11, 2009, this application is presented for unfunded approval and placement on the Unfunded List (Lack of AB 55 Loans). This approval does not constitute a guarantee or commitment of future State funding.

Pursuant to School Facility Program Regulation Section 1859.90.4, the applicant is required to submit a signed Grant Agreement for the project prior to or concurrent with a request for the release of funds.

Pursuant to School Facility Program Regulation Section 1859.199, the State portion of any and all project savings realized from the funding of a Career Technical Education Facilities Program project must be returned to the State.

The Applicant shall ensure that it is in compliance with all applicable laws, regulations and certifications it made on the program forms.

The Applicant is responsible for ensuring that the project is compliant with Prevailing Wage Monitoring and/or Labor Compliance Program requirements at the time construction contracts are executed and/or construction commenced.

Application No:	59/64519-00-008	Site Name:	Mountain View High
County:	Los Angeles	Industry Sector:	Engineering and Architecture
Applicant:	El Monte Union High	Pathway(s):	Engineering, Architectural Design

PROJECT DATA		<u>GRANT DATA</u>	
Type of Project:	Modernization	Eligible Project Costs (50%)	
Reservation of Funds:	Yes	Construction:	\$1,281,781.00
Loan Requested:	No	Equipment:	120,893.00
Qualifying SFP Project:	N/A	Site Development:	0.00
Number of CTE Classrooms:	1	SFP Deduction:	0.00
SFP Classroom Allowance		Total State Share (50%)	1,402,674.00
Deduction:	N/A	District Share (50%)	1,402,674.00
		Total Project Costs	\$2,805,348.00

PROJECT FINANCIING

	Fund Code	Proposition	
<u>State Share (50%)</u> This Project	951-600	51	\$1,402,674.00
<u>District Share (50%)</u> Cash Contribution State Loan			1,402,674.00
Total Project Cost		_	\$2,805,348.00

Funding Source(s): Proposition 51 Bonds/2016-Nov.

Pursuant to the Board's action on March 11, 2009, this application is presented for unfunded approval and placement on the Unfunded List (Lack of AB 55 Loans). This approval does not constitute a guarantee or commitment of future State funding.

Pursuant to School Facility Program Regulation Section 1859.90.4, the applicant is required to submit a signed Grant Agreement for the project prior to or concurrent with a request for the release of funds.

Pursuant to School Facility Program Regulation Section 1859.199, the State portion of any and all project savings realized from the funding of a Career Technical Education Facilities Program project must be returned to the State.

The Applicant shall ensure that it is in compliance with all applicable laws, regulations and certifications it made on the program forms.

The Applicant is responsible for ensuring that the project is compliant with Prevailing Wage Monitoring and/or Labor Compliance Program requirements at the time construction contracts are executed and/or construction commenced.

Application No:	55/67876-00-004	Site Name:	San Gorgonio High
County:	San Bernardino	Industry Sector:	Hospitality, Tourism and Recreation
Applicant:	San Bernardino City Unified	Pathway:	Food Service and Hospitality

PROJECT DAT	<u>ГА</u>	<u>GRANT DATA</u>	
Type of Project:	New Construction	Eligible Project Costs (50%)	
Reservation of Funds:	Yes	Construction:	\$1,582,151.00
Loan Requested:	No	Equipment:	890,361.00
Qualifying SFP Project:	N/A	Site Development:	527,488.00
Number of CTE Classrooms:	3	SFP Deduction:	0.00
SFP Classroom Allowance		Total State Share (50%)	3,000,000.00
Deduction:	N/A	District Share (50%)	3,000,000.00
		Total Project Costs	\$6,000,000.00

PROJECT FINANCIING

	Fund Code	Proposition	
<u>State Share (50%)</u> This Project	951-600	51	\$3,000,000.00
<u>District Share (50%)</u> Cash Contribution State Loan			3,000,000.00
Total Project Cost		_	\$6,000,000.00

Funding Source(s): Proposition 51 Bonds/2016-Nov.

Pursuant to the Board's action on March 11, 2009, this application is presented for unfunded approval and placement on the Unfunded List (Lack of AB 55 Loans). This approval does not constitute a guarantee or commitment of future State funding.

Pursuant to School Facility Program Regulation Section 1859.90.4, the applicant is required to submit a signed Grant Agreement for the project prior to or concurrent with a request for the release of funds.

Pursuant to School Facility Program Regulation Section 1859.199, the State portion of any and all project savings realized from the funding of a Career Technical Education Facilities Program project must be returned to the State.

The Applicant shall ensure that it is in compliance with all applicable laws, regulations and certifications it made on the program forms.

The Applicant is responsible for ensuring that the project is compliant with Prevailing Wage Monitoring and/or Labor Compliance Program requirements at the time construction contracts are executed and/or construction commenced.

Application No:	59/68809-00-012	Site Name:	Morro Bay High
County:	San Luis Obispo	Industry Sector:	Manufacturing and Product
Applicant:	San Luis Coastal Unified		Development
		Pathway:	Product Innovation and Design; Welding and Materials Joining

PROJECT DATA

GRANT DATA

Type of Project:	Modernization	Eligible Project Costs (50%)	
Reservation of Funds:	Yes	Construction:	\$1,080,124.00
Loan Requested:	No	Equipment:	96,934.00
Qualifying SFP Project:	N/A	Site Development:	0.00
Number of CTE Classrooms:	2	SFP Deduction:	0.00
SFP Classroom Allowance		Total State Share (50%)	1,177,058.00
Deduction:	N/A	District Share (50%)	1,177,058.00
		Total Project Costs	\$2,354,116.00

PROJECT FINANCIING

	Fund Code	Proposition	
<u>State Share (50%)</u> This Project	951-600	51	\$1,177,058.00
<u>District Share (50%)</u> Cash Contribution State Loan			1,177,058.00
Total Project Cost		-	\$2,354,116.00

Funding Source(s): Proposition 51 Bonds/2016-Nov.

Pursuant to the Board's action on March 11, 2009, this application is presented for unfunded approval and placement on the Unfunded List (Lack of AB 55 Loans). This approval does not constitute a guarantee or commitment of future State funding.

Pursuant to School Facility Program Regulation Section 1859.90.4, the applicant is required to submit a signed Grant Agreement for the project prior to or concurrent with a request for the release of funds.

Pursuant to School Facility Program Regulation Section 1859.199, the State portion of any and all project savings realized from the funding of a Career Technical Education Facilities Program project must be returned to the State.

The Applicant shall ensure that it is in compliance with all applicable laws, regulations and certifications it made on the program forms.

The Applicant is responsible for ensuring that the project is compliant with Prevailing Wage Monitoring and/or Labor Compliance Program requirements at the time construction contracts are executed and/or construction commenced.

Application No:	59/69310-00-006	Site Name:	Righetti (Ernest) High/CTE Center
County:	Santa Barbara	Industry Sector:	Agriculture and Natural Resources
Applicant:	Santa Maria Joint Union High	Pathway(s):	Agricultural Mechanics

PROJECT DATA		<u>GRANT DATA</u>	
Type of Project:	Modernization	Eligible Project Costs (50%)	
Reservation of Funds:	Yes	Construction:	\$1,126,886.00
Loan Requested:	No	Equipment:	373,114.00
Qualifying SFP Project:	n/a	Site Development:	0.00
Number of CTE Classrooms:	2	SFP Deduction:	0.00
SFP Classroom Allowance		Total State Share (50%)	1,500,000.00
Deduction:	n/a	District Share (50%)	1,500,000.00
		Total Project Costs	\$3,000,000.00

PROJECT FINANCIING

	Fund Code	Proposition	
<u>State Share (50%)</u> This Project	951-600	51	\$1,500,000.00
<u>District Share (50%)</u> Cash Contribution State Loan			1,500,000.00
Total Project Cost		—	\$3,000,000.00

Funding Source(s): Proposition 51 Bonds/2016-Nov.

Pursuant to the Board's action on March 11, 2009, this application is presented for unfunded approval and placement on the Unfunded List (Lack of AB 55 Loans). This approval does not constitute a guarantee or commitment of future State funding.

Pursuant to School Facility Program Regulation Section 1859.90.4, the applicant is required to submit a signed Grant Agreement for the project prior to or concurrent with a request for the release of funds.

Pursuant to School Facility Program Regulation Section 1859.199, the State portion of any and all project savings realized from the funding of a Career Technical Education Facilities Program project must be returned to the State.

The Applicant shall ensure that it is in compliance with all applicable laws, regulations and certifications it made on the program forms.

The Applicant is responsible for ensuring that the project is compliant with Prevailing Wage Monitoring and/or Labor Compliance Program requirements at the time construction contracts are executed and/or construction commenced.

Application No:	59/68338-00-035	Site Name:	Clairemont Senior High
County:	San Diego	Industry Sector:	Health Science and Medical Technology
Applicant:	San Diego Unified	Pathway(s):	Biotechnology, Patient Care

PROJECT DATA	<u>4</u>	<u>GRANT DATA</u>	
Type of Project:	Modernization	Eligible Project Costs (50%)	
Reservation of Funds:	Yes	Construction:	\$ 1,368,031.00
Loan Requested:	No	Equipment:	80,219.00
Qualifying SFP Project:	N/A	Site Development:	0.00
Number of CTE Classrooms:	2	SFP Deduction:	0.00
SFP Classroom Allowance		Total State Share (50%)	1,448,250.00
Deduction:	N/A	District Share (50%)	1,448,250.00
		Total Project Costs	\$ 2,896,500.00

PROJECT FINANCIING

	Fund Code	Proposition	
<u>State Share (50%)</u> This Project	951-600	51	\$ 1,448,250.00
<u>District Share (50%)</u> Cash Contribution			1,448,250.00
State Loan Total Project Cost			\$ 2,896,500.00

Funding Source(s): Proposition 51 Bonds/2016-Nov.

Pursuant to the Board's action on March 11, 2009, this application is presented for unfunded approval and placement on the Unfunded List (Lack of AB 55 Loans). This approval does not constitute a guarantee or commitment of future State funding.

Pursuant to School Facility Program Regulation Section 1859.90.4, the applicant is required to submit a signed Grant Agreement for the project prior to or concurrent with a request for the release of funds.

Pursuant to School Facility Program Regulation Section 1859.199, the State portion of any and all project savings realized from the funding of a Career Technical Education Facilities Program project must be returned to the State.

The Applicant shall ensure that it is in compliance with all applicable laws, regulations and certifications it made on the program forms.

The Applicant is responsible for ensuring that the project is compliant with Prevailing Wage Monitoring and/or Labor Compliance Program requirements at the time construction contracts are executed and/or construction commenced.

Application No:	59/62687-00-010	Site Name:	Arcata High
County:	Humboldt	Industry Sector:	Hospitality, Tourism, and Recreation
Applicant:	Northern Humboldt Union High	Pathway(s):	Food Service and Hospitality

PROJECT DATA		GRANT DATA	
Type of Project:	Modernization	Eligible Project Costs (50%)	
Reservation of Funds:	Yes	Construction:	\$31,024.00
Loan Requested:	No	Equipment:	16,038.00
Qualifying SFP Project:	N/A	Site Development:	0.00
Number of CTE Classrooms:	1	Project Assistance:	4,061.00
SFP Classroom Allowance		Total State Share (50%)	51,123.00
Deduction:	N/A	District Share (50%)	51,123.00
		Total Project Costs	\$102,246.00

PROJECT FINANCIING

	Fund Code	Proposition	
<u>State Share (50%)</u> This Project	951-600	51	\$51,123.00
<u>District Share (50%)</u> Cash Contribution State Loan			51,123.00
Total Project Cost			\$102,246.00

Funding Source(s): Proposition 51 Bonds/2016-Nov.

Pursuant to the Board's action on March 11, 2009, this application is presented for unfunded approval and placement on the Unfunded List (Lack of AB 55 Loans). This approval does not constitute a guarantee or commitment of future State funding.

Pursuant to School Facility Program Regulation Section 1859.90.4, the applicant is required to submit a signed Grant Agreement for the project prior to or concurrent with a request for the release of funds.

Pursuant to School Facility Program Regulation Section 1859.199, the State portion of any and all project savings realized from the funding of a Career Technical Education Facilities Program project must be returned to the State.

The Applicant shall ensure that it is in compliance with all applicable laws, regulations and certifications it made on the program forms.

The Applicant is responsible for ensuring that the project is compliant with Prevailing Wage Monitoring and/or Labor Compliance Program requirements at the time construction contracts are executed and/or construction commenced.

Application No:	55/76869-00-008	Site Name:	Da Vinci Science
County:	Los Angeles	Industry Sector:	Health Science and Medical
Applicant:	Wiseburn Unified		Technology
		Pathway:	Patient Care

PROJECT DATA

GRANT DATA

Type of Project:	New Construction	Eligible Project Costs (50%)	
Reservation of Funds:	Yes	Construction:	\$247,916.00
Loan Requested:	No	Equipment:	247,830.00
Qualifying SFP Project:	N/A	Site Development:	0.00
Number of CTE Classrooms:	3	SFP Deduction:	0.00
SFP Classroom Allowance		Total State Share (50%)	495,746.00
Deduction:	N/A	District Share (50%)	495,746.00
		Total Project Costs	\$991,492.00

PROJECT FINANCIING

	Fund Code	Proposition	
<u>State Share (50%)</u> This Project	951-600	51	\$495,746.00
<u>District Share (50%)</u> Cash Contribution			495,746.00
State Loan Total Project Cost			\$991,492.00

Funding Source(s): Proposition 51 Bonds/2016-Nov.

Pursuant to the Board's action on March 11, 2009, this application is presented for unfunded approval and placement on the Unfunded List (Lack of AB 55 Loans). This approval does not constitute a guarantee or commitment of future State funding.

Pursuant to School Facility Program Regulation Section 1859.90.4, the applicant is required to submit a signed Grant Agreement for the project prior to or concurrent with a request for the release of funds.

Pursuant to School Facility Program Regulation Section 1859.199, the State portion of any and all project savings realized from the funding of a Career Technical Education Facilities Program project must be returned to the State.

The Applicant shall ensure that it is in compliance with all applicable laws, regulations and certifications it made on the program forms.

The Applicant is responsible for ensuring that the project is compliant with Prevailing Wage Monitoring and/or Labor Compliance Program requirements at the time construction contracts are executed and/or construction commenced.

Application No:	59/71175-00-002	Site Name:	Fred C. Beyer High
County:	Stanislaus	Industry Sector:	Public Services
Applicant:	Modesto City High	Pathway(s):	Public Safety

PROJECT DATA		GRANT DATA	
Type of Project:	Modernization	Eligible Project Costs (50%)	
Reservation of Funds:	Yes	Construction:	\$287,106.00
Loan Requested:	No	Equipment:	0.00
Qualifying SFP Project:	N/A	Site Development:	0.00
Number of CTE Classrooms:	3	SFP Deduction:	0.00
SFP Classroom Allowance		Total State Share (50%)	287,106.00
Deduction:	N/A	District Share (50%)	287,106.00
		Total Project Costs	\$574,212.00

PROJECT FINANCIING

	Fund Code	Proposition	
<u>State Share (50%)</u> This Project	951-600	51	\$287,106.00
<u>District Share (50%)</u> Cash Contribution State Loan			287,106.00
Total Project Cost			\$574,212.00

Funding Source(s): Proposition 51 Bonds/2016-Nov.

Pursuant to the Board's action on March 11, 2009, this application is presented for unfunded approval and placement on the Unfunded List (Lack of AB 55 Loans). This approval does not constitute a guarantee or commitment of future State funding.

Pursuant to School Facility Program Regulation Section 1859.90.4, the applicant is required to submit a signed Grant Agreement for the project prior to or concurrent with a request for the release of funds.

Pursuant to School Facility Program Regulation Section 1859.199, the State portion of any and all project savings realized from the funding of a Career Technical Education Facilities Program project must be returned to the State.

The Applicant shall ensure that it is in compliance with all applicable laws, regulations and certifications it made on the program forms.

The Applicant is responsible for ensuring that the project is compliant with Prevailing Wage Monitoring and/or Labor Compliance Program requirements at the time construction contracts are executed and/or construction commenced.

Application No:	55/66985-00-003	Site Name:	Banning High
County:	Riverside	Industry Sector:	Arts, Media, and Entertainment
Applicant:	Banning Unified	Pathway(s):	Performing Arts

GRANT DATA

Type of Project:	New Construction	Eligible Project Costs (50%)	
Reservation of Funds:	Yes	Construction:	\$3,000,000.00
Loan Requested:	No	Equipment:	0.00
Qualifying SFP Project:	N/A	Site Development:	0.00
Number of CTE Classrooms:	1	SFP Deduction:	0.00
SFP Classroom Allowance		Total State Share (50%)	3,000,000.00
Deduction:	N/A	District Share (50%)	3,000,000.00
		Total Project Costs	\$6,000,000.00

PROJECT FINANCIING

	Fund Code	Proposition	
<u>State Share (50%)</u> This Project	951-600	51	\$3,000,000.00
District Share (50%) Cash Contribution			3,000,000.00
State Loan Total Project Cost			\$6,000,000.00

Funding Source(s): Proposition 51 Bonds/2016-Nov.

PROJECT DATA

Pursuant to the Board's action on March 11, 2009, this application is presented for unfunded approval and placement on the Unfunded List (Lack of AB 55 Loans). This approval does not constitute a guarantee or commitment of future State funding.

Pursuant to School Facility Program Regulation Section 1859.90.4, the applicant is required to submit a signed Grant Agreement for the project prior to or concurrent with a request for the release of funds.

Pursuant to School Facility Program Regulation Section 1859.199, the State portion of any and all project savings realized from the funding of a Career Technical Education Facilities Program project must be returned to the State.

The Applicant shall ensure that it is in compliance with all applicable laws, regulations and certifications it made on the program forms.

The Applicant is responsible for ensuring that the project is compliant with Prevailing Wage Monitoring and/or Labor Compliance Program requirements at the time construction contracts are executed and/or construction commenced.

Application No:	55/69310-00-006	Site Name:	Righetti High/CTE Center
County:	Santa Barbara	Industry Sector	: Hospitality, Tourism, and Recreation
Applicant:	Santa Maria Joint Union High	Pathway(s):	Food Service and Hospitality

PROJECT DAT	ΓΑ	<u>GRANT DATA</u>	
Type of Project:	New Construction	Eligible Project Costs (50%)	
Reservation of Funds:	Yes	Construction:	\$1,142,257.00
Loan Requested:	No	Equipment:	322,194.00
Qualifying SFP Project:	50/69310-00-008	Site Development:	0.00
Number of CTE Classrooms:	2	SFP Deduction:	(389,760.00)
SFP Classroom Allowance		Total State Share (50%)	1,074,691.00
Deduction:	\$389,760.00	District Share (50%)	1,074,691.00
		Total Project Costs	\$2,149,382.00

PROJECT FINANCIING

	Fund Code	Proposition	
<u>State Share (50%)</u> This Project	951-600	51	\$1,074,691.00
<u>District Share (50%)</u> Cash Contribution State Loan			1,074,691.00
Total Project Cost		—	\$2,149,382.00

Funding Source(s): Proposition 51 Bonds/2016-Nov.

Pursuant to the Board's action on March 11, 2009, this application is presented for unfunded approval and placement on the Unfunded List (Lack of AB 55 Loans). This approval does not constitute a guarantee or commitment of future State funding.

Pursuant to School Facility Program Regulation Section 1859.90.4, the applicant is required to submit a signed Grant Agreement for the project prior to or concurrent with a request for the release of funds.

Pursuant to School Facility Program Regulation Section 1859.199, the State portion of any and all project savings realized from the funding of a Career Technical Education Facilities Program project must be returned to the State.

The Applicant shall ensure that it is in compliance with all applicable laws, regulations and certifications it made on the program forms.

The Applicant is responsible for ensuring that the project is compliant with Prevailing Wage Monitoring and/or Labor Compliance Program requirements at the time construction contracts are executed and/or construction commenced.

The Applicant has requested a Reservation of Funds. Pursuant to School Facility Program Regulation Section 1859.197, the Applicant is required to submit the California Department of Education plan approval and the Division of the State Architect approved plans and specifications to the Office of Public School Construction within 12 months of receiving an Apportionment. If this requirement is not met, the Apportionment will be rescinded without further Board action.

Pursuant to SFP Regulation Sections 1859.193 and 1859.193.1, the District has combined this application with a qualifying SFP application. If the SFP project apportionment is rescinded, this apportionment must also be rescinded.

Application No:	59/68338-00-025	Site Name:	San Diego Science and Technology
County:	San Diego	Industry Sector:	Engineering and Architecture
Applicant:	San Diego Unified	Pathway(s):	Engineering Technology

PROJECT DAT	<u>A</u>	<u>GRANT DATA</u>	
Type of Project:	Modernization	Eligible Project Costs (50%)	
Reservation of Funds:	Yes	Construction:	\$ 1,279,153.00
Loan Requested:	No	Equipment:	70,275.00
Qualifying SFP Project:	N/A	Site Development:	0.00
Number of CTE Classrooms:	1	SFP Deduction:	0.00
SFP Classroom Allowance		Total State Share (50%)	1,349,428.00
Deduction:	N/A	District Share (50%)	1,349,428.00
		Total Project Costs	\$ 2,698,856.00

PROJECT FINANCIING

	Fund Code	Proposition	
<u>State Share (50%)</u> This Project	951-600	51	\$ 1,349,428.00
<u>District Share (50%)</u> Cash Contribution State Loan			1,349,428.00
Total Project Cost		_	\$ 2,698,856.00

Funding Source(s): Proposition 51 Bonds/2016-Nov.

Pursuant to the Board's action on March 11, 2009, this application is presented for unfunded approval and placement on the Unfunded List (Lack of AB 55 Loans). This approval does not constitute a guarantee or commitment of future State funding.

Pursuant to School Facility Program Regulation Section 1859.90.4, the applicant is required to submit a signed Grant Agreement for the project prior to or concurrent with a request for the release of funds.

Pursuant to School Facility Program Regulation Section 1859.199, the State portion of any and all project savings realized from the funding of a Career Technical Education Facilities Program project must be returned to the State.

The Applicant shall ensure that it is in compliance with all applicable laws, regulations and certifications it made on the program forms.

The Applicant is responsible for ensuring that the project is compliant with Prevailing Wage Monitoring and/or Labor Compliance Program requirements at the time construction contracts are executed and/or construction commenced.

Application No:	55/75572-00-002	Site Name:	Waterford High
County:	Stanislaus	Industry Sector:	Agriculture and Natural Resources
Applicant:	Waterford Unified	Pathway:	Agriscience

PROJECT DA	ΓΑ	GRANT DATA	
Type of Project:	New Construction	Eligible Project Costs (50%)	
Reservation of Funds:	Yes	Construction:	\$44,224.00
Loan Requested:	No	Equipment:	44,212.00
Qualifying SFP Project:	N/A	Site Development:	78,263.00
Number of CTE Classrooms:	1	SFP Deduction:	0.00
SFP Classroom Allowance		Total State Share (50%)	166,699.00
Deduction:	N/A	District Share (50%)	166,699.00
		Total Project Costs	\$333,398.00

PROJECT FINANCIING

	Fund Code	Proposition	
<u>State Share (50%)</u> This Project	951-600	51	\$166,699.00
<u>District Share (50%)</u> Cash Contribution State Loan			166,699.00
Total Project Cost			\$333,398.00

Funding Source(s): Proposition 51 Bonds/2016-Nov.

Pursuant to the Board's action on March 11, 2009, this application is presented for unfunded approval and placement on the Unfunded List (Lack of AB 55 Loans). This approval does not constitute a guarantee or commitment of future State funding.

Pursuant to School Facility Program Regulation Section 1859.90.4, the applicant is required to submit a signed Grant Agreement for the project prior to or concurrent with a request for the release of funds.

Pursuant to School Facility Program Regulation Section 1859.199, the State portion of any and all project savings realized from the funding of a Career Technical Education Facilities Program project must be returned to the State.

The Applicant shall ensure that it is in compliance with all applicable laws, regulations and certifications it made on the program forms.

The Applicant is responsible for ensuring that the project is compliant with Prevailing Wage Monitoring and/or Labor Compliance Program requirements at the time construction contracts are executed and/or construction commenced.

APPLICANT DATA

Application No:	59/66092-00-005	Site Name:	Marina High
County:	Monterey	Industry Sector:	Health Science and Medical
Applicant:	Monterey Peninsula Unified		Technology
	-	Pathway:	Patient Care

PROJECT DATA		<u>GRANT DATA</u>	
Type of Project:	Modernization	Eligible Project Costs (50%)	
Reservation of Funds:	Yes	Construction:	\$775,407.00
Loan Requested:	No	Equipment:	39,303.00
Qualifying SFP Project:	N/A	Site Development:	0.00
Number of CTE Classrooms:	1	SFP Deduction:	0.00
SFP Classroom Allowance		Total State Share (50%)	814,710.00
Deduction:	N/A	District Share (50%)	814,710.00
		Total Project Costs	\$1,629,420.00

PROJECT FINANCIING

	Fund Code	Proposition	
<u>State Share (50%)</u> This Project	951-600	51	\$814,710.00
<u>District Share (50%)</u> Cash Contribution State Loan			814,710.00
Total Project Cost			\$1,629,420.00

Funding Source(s): Proposition 51 Bonds/2016-Nov.

Pursuant to the Board's action on March 11, 2009, this application is presented for unfunded approval and placement on the Unfunded List (Lack of AB 55 Loans). This approval does not constitute a guarantee or commitment of future State funding.

Pursuant to School Facility Program Regulation Section 1859.90.4, the applicant is required to submit a signed Grant Agreement for the project prior to or concurrent with a request for the release of funds.

Pursuant to School Facility Program Regulation Section 1859.199, the State portion of any and all project savings realized from the funding of a Career Technical Education Facilities Program project must be returned to the State.

The Applicant shall ensure that it is in compliance with all applicable laws, regulations and certifications it made on the program forms.

The Applicant is responsible for ensuring that the project is compliant with Prevailing Wage Monitoring and/or Labor Compliance Program requirements at the time construction contracts are executed and/or construction commenced.

Application No:	55/69468-00-002	Industry Sector:	Business and Finance
County:	Santa Clara	Pathway(s):	Business Management, Financial
Applicant:	Fremont Union High		Services, International Business
Site Name:	Homestead High		
	-		

PROJECT DATA

<u>GRANT DATA</u>

Type of Project:	New Construction	Eligible Project Costs (50%)	
Reservation of Funds:	Yes	Construction:	\$2,545,959.00
Loan Requested:	No	Equipment:	64,624.00
Qualifying SFP Project:	N/A	Site Development:	0.00
Number of CTE Classrooms:	4	SFP Deduction:	0.00
SFP Classroom Allowance		Total State Share (50%)	2,610,583.00
Deduction:	N/A	District Share (50%)	2,610,583.00
		Total Project Costs	\$5,221,166.00

PROJECT FINANCIING

	Fund Code	Proposition	
<u>State Share (50%)</u> This Project	951-600	51	\$2,610,583.00
<u>District Share (50%)</u> Cash Contribution State Loan			2,610,583.00
Total Project Cost			\$5,221,166.00

Funding Source(s): Proposition 51 Bonds/2016-Nov.

Pursuant to the Board's action on March 11, 2009, this application is presented for unfunded approval and placement on the Unfunded List (Lack of AB 55 Loans). This approval does not constitute a guarantee or commitment of future State funding.

Pursuant to School Facility Program Regulation Section 1859.90.4, the applicant is required to submit a signed Grant Agreement for the project prior to or concurrent with a request for the release of funds.

Pursuant to School Facility Program Regulation Section 1859.199, the State portion of any and all project savings realized from the funding of a Career Technical Education Facilities Program project must be returned to the State.

The Applicant shall ensure that it is in compliance with all applicable laws, regulations and certifications it made on the program forms.

The Applicant is responsible for ensuring that the project is compliant with Prevailing Wage Monitoring and/or Labor Compliance Program requirements at the time construction contracts are executed and/or construction commenced.

Application No:	55/61820-00-001	Site Name:	Del Norte High
County:	Del Norte	Industry Sector:	Building and Construction Trades
Applicant:	Del Norte County Unified	Pathway:	Residential and Commercial Construction; Cabinetry, Millwork, and Woodworking

PROJECT DATA

GRANT DATA

Type of Project:	New Construction	Eligible Project Costs (50%)	
Reservation of Funds:	Yes	Construction:	\$479,520.00
Loan Requested:	No	Equipment:	2,500.00
Qualifying SFP Project:	58/61820-00-008	Site Development:	28,116.00
Number of CTE Classrooms:	3	SFP Deduction:	0.00
SFP Classroom Allowance		Total State Share (50%)	510,136.00
Deduction:	\$0.00	District Share (50%)	510,136.00
		Total Project Costs	\$1,020,272.00

PROJECT FINANCIING

	Fund Code	Proposition	
<u>State Share (50%)</u> This Project	951-600	51	\$510,136.00
<u>District Share (50%)</u> Cash Contribution State Loan			510,136.00
Total Project Cost			\$1,020,272.00

Funding Source(s): Proposition 51 Bonds/2016-Nov.

Pursuant to the Board's action on March 11, 2009, this application is presented for unfunded approval and placement on the Unfunded List (Lack of AB 55 Loans). This approval does not constitute a guarantee or commitment of future State funding.

Pursuant to School Facility Program Regulation Section 1859.90.4, the applicant is required to submit a signed Grant Agreement for the project prior to or concurrent with a request for the release of funds.

Pursuant to School Facility Program Regulation Section 1859.199, the State portion of any and all project savings realized from the funding of a Career Technical Education Facilities Program project must be returned to the State.

The Applicant shall ensure that it is in compliance with all applicable laws, regulations and certifications it made on the program forms.

The Applicant is responsible for ensuring that the project is compliant with Prevailing Wage Monitoring and/or Labor Compliance Program requirements at the time construction contracts are executed and/or construction commenced.

Application No:	55/65094-00-005	Site Name:	West Covina High
County:	Los Angeles	Industry Sector:	Arts, Media, and Entertainment
Applicant:	West Covina Unified	Pathway(s):	Performing Arts

<u>GRANT DATA</u>

Type of Project:	New Construction	Eligible Project Costs (50%)	
Reservation of Funds:	Yes	Construction:	\$3,000,000.00
Loan Requested:	No	Equipment:	0.00
Qualifying SFP Project:	n/a	Site Development:	0.00
Number of CTE Classrooms:	4	SFP Deduction:	0.00
SFP Classroom Allowance		Total State Share (50%)	3,000,000.00
Deduction:	n/a	District Share (50%)	3,000,000.00
		Total Project Costs	\$6,000,000.00

PROJECT FINANCIING

	Fund Code	Proposition	
<u>State Share (50%)</u> This Project	951-600	51	\$3,000,000.00
<u>District Share (50%)</u> Cash Contribution			\$3,000,000.00
State Loan			0.00
Total Project Cost			\$6,000,000.00

Funding Source(s): Proposition 51 Bonds/2016-Nov.

PROJECT DATA

Pursuant to the Board's action on March 11, 2009, this application is presented for unfunded approval and placement on the Unfunded List (Lack of AB 55 Loans). This approval does not constitute a guarantee or commitment of future State funding.

Pursuant to School Facility Program Regulation Section 1859.90.4, the applicant is required to submit a signed Grant Agreement for the project prior to or concurrent with a request for the release of funds.

Pursuant to School Facility Program Regulation Section 1859.199, the State portion of any and all project savings realized from the funding of a Career Technical Education Facilities Program project must be returned to the State.

The Applicant shall ensure that it is in compliance with all applicable laws, regulations and certifications it made on the program forms.

The Applicant is responsible for ensuring that the project is compliant with Prevailing Wage Monitoring and/or Labor Compliance Program requirements at the time construction contracts are executed and/or construction commenced.

Application No:	55/71175-00-005	Industry Sector:	Health Science and Medical
County:	Stanislaus		Technology
Applicant: Site Name:	Modesto City High Grace M. Davis High	Pathway(s):	Patient Care

PROJECT DATA

<u>GRANT DATA</u>

Type of Project:	New Construction	Eligible Project Costs (50%)	
Reservation of Funds:	Yes	Construction:	\$1,209,033.00
Loan Requested:	No	Equipment:	0.00
Qualifying SFP Project:	N/A	Site Development:	292,500.00
Number of CTE Classrooms:	4	SFP Deduction:	0.00
SFP Classroom Allowance		Total State Share (50%)	1,501,533.00
Deduction:	N/A	District Share (50%)	1,501,533.00
		Total Project Costs	\$3,003,066.00

PROJECT FINANCIING

	Fund Code	Proposition	
<u>State Share (50%)</u> This Project	951-600	51	\$1,501,533.00
<u>District Share (50%)</u> Cash Contribution			1,501,533.00
State Loan			1,001,000.00
Total Project Cost			\$3,003,066.00

Funding Source(s): Proposition 51 Bonds/2016-Nov.

Pursuant to the Board's action on March 11, 2009, this application is presented for unfunded approval and placement on the Unfunded List (Lack of AB 55 Loans). This approval does not constitute a guarantee or commitment of future State funding.

Pursuant to School Facility Program Regulation Section 1859.90.4, the applicant is required to submit a signed Grant Agreement for the project prior to or concurrent with a request for the release of funds.

Pursuant to School Facility Program Regulation Section 1859.199, the State portion of any and all project savings realized from the funding of a Career Technical Education Facilities Program project must be returned to the State.

The Applicant shall ensure that it is in compliance with all applicable laws, regulations and certifications it made on the program forms.

The Applicant is responsible for ensuring that the project is compliant with Prevailing Wage Monitoring and/or Labor Compliance Program requirements at the time construction contracts are executed and/or construction commenced.

GRANT DATA

APPLICANT DATA

Application No:	55/73932-00-001	Industry Sector:	Agriculture and Natural Resources
County:	Kings	Pathway(s):	Plant and Soil Science, Agricultural
Applicant:	Reef-Sunset Unified		Mechanics and Agriscience
Site Name:	Avenal High		

TROULOT DA		<u> </u>	
Type of Project:	New Construction	Eligible Project Costs (50%)	
Reservation of Funds:	Yes	Construction:	\$2,441,808.00
Loan Requested:	No	Equipment:	74,428.00
Qualifying SFP Project:	N/A	Site Development:	483,764.00
Number of CTE Classrooms:	6	SFP Deduction:	0.00
SFP Classroom Allowance		Total State Share (50%)	3,000,000.00
Deduction:	N/A	District Share (50%)	3,000,000.00
		Total Project Costs	\$6,000,000.00

PROJECT FINANCIING

	Fund Code	Proposition	
<u>State Share (50%)</u> This Project	951-600	51	\$3,000,000.00
<u>District Share (50%)</u> Cash Contribution State Loan			3,000,000.00
Total Project Cost		_	\$6,000,000.00

Funding Source(s): Proposition 51 Bonds/2016-Nov.

PROJECT DATA

Pursuant to the Board's action on March 11, 2009, this application is presented for unfunded approval and placement on the Unfunded List (Lack of AB 55 Loans). This approval does not constitute a guarantee or commitment of future State funding.

Pursuant to School Facility Program Regulation Section 1859.90.4, the applicant is required to submit a signed Grant Agreement for the project prior to or concurrent with a request for the release of funds.

Pursuant to School Facility Program Regulation Section 1859.199, the State portion of any and all project savings realized from the funding of a Career Technical Education Facilities Program project must be returned to the State.

The Applicant shall ensure that it is in compliance with all applicable laws, regulations and certifications it made on the program forms.

The Applicant is responsible for ensuring that the project is compliant with Prevailing Wage Monitoring and/or Labor Compliance Program requirements at the time construction contracts are executed and/or construction commenced.

Application No:	55/68759-00-005	Site Name:	Arroyo Grande High
County:	San Luis Obispo	Industry Sector	: Hospitality, Tourism, and Recreation
Applicant:	Lucia Mar Unified	Pathway:	Hospitality, Tourism, and Recreation

PROJECT DATA		<u>GRANT DATA</u>	
Type of Project:	New Construction	Eligible Project Costs (50%)	
Reservation of Funds:	Yes	Construction:	\$1,395,708.00
Loan Requested:	No	Equipment:	17,658.00
Qualifying SFP Project:	N/A	Site Development:	343,596.00
Number of CTE Classrooms:	1	SFP Deduction:	0.00
SFP Classroom Allowance		Total State Share (50%)	1,756,962.00
Deduction:	N/A	District Share (50%)	1,756,962.00
		Total Project Costs	\$3,513,924.00

PROJECT FINANCIING

	Fund Code	Proposition	
<u>State Share (50%)</u> This Project	951-600	51	\$1,756,962.00
<u>District Share (50%)</u> Cash Contribution State Loan			1,756,962.00
Total Project Cost		_	\$3,513,924.00

Funding Source(s): Proposition 51 Bonds/2016-Nov.

Pursuant to the Board's action on March 11, 2009, this application is presented for unfunded approval and placement on the Unfunded List (Lack of AB 55 Loans). This approval does not constitute a guarantee or commitment of future State funding.

Pursuant to School Facility Program Regulation Section 1859.90.4, the applicant is required to submit a signed Grant Agreement for the project prior to or concurrent with a request for the release of funds.

Pursuant to School Facility Program Regulation Section 1859.199, the State portion of any and all project savings realized from the funding of a Career Technical Education Facilities Program project must be returned to the State.

The Applicant shall ensure that it is in compliance with all applicable laws, regulations and certifications it made on the program forms.

The Applicant is responsible for ensuring that the project is compliant with Prevailing Wage Monitoring and/or Labor Compliance Program requirements at the time construction contracts are executed and/or construction commenced.

Application No:	59/75085-00-007	Site Name:	Rocklin High
County:	Placer	Industry Sector:	Manufacturing and Product
Applicant:	Rocklin Unified		Development
		Pathway:	Product Innovation and Design

PROJECT DATA		<u>GRANT DATA</u>	
Type of Project:	Modernization	Eligible Project Costs (50%)	
Reservation of Funds:	Yes	Construction:	\$934,989.00
Loan Requested:	No	Equipment:	539,847.00
Qualifying SFP Project:	N/A	Site Development:	0.00
Number of CTE Classrooms:	2	SFP Deduction:	0.00
SFP Classroom Allowance		Total State Share (50%)	1,474,836.00
Deduction:	N/A	District Share (50%)	1,474,836.00
		Total Project Costs	\$2,949,672.00

PROJECT FINANCIING

	Fund Code	Proposition	
<u>State Share (50%)</u> This Project	951-600	51	\$1,474,836.00
<u>District Share (50%)</u> Cash Contribution State Loan			1,474,836.00
Total Project Cost		_	\$2,949,672.00

Funding Source(s): Proposition 51 Bonds/2016-Nov.

Pursuant to the Board's action on March 11, 2009, this application is presented for unfunded approval and placement on the Unfunded List (Lack of AB 55 Loans). This approval does not constitute a guarantee or commitment of future State funding.

Pursuant to School Facility Program Regulation Section 1859.90.4, the applicant is required to submit a signed Grant Agreement for the project prior to or concurrent with a request for the release of funds.

Pursuant to School Facility Program Regulation Section 1859.199, the State portion of any and all project savings realized from the funding of a Career Technical Education Facilities Program project must be returned to the State.

The Applicant shall ensure that it is in compliance with all applicable laws, regulations and certifications it made on the program forms.

The Applicant is responsible for ensuring that the project is compliant with Prevailing Wage Monitoring and/or Labor Compliance Program requirements at the time construction contracts are executed and/or construction commenced.

Application No:	55/62430-00-001	Site Name:	Selma High
County:	Fresno	Industry Sector:	Manufacturing and Product
Applicant:	Selma Unified		Development
		Pathway:	Product Innovation and Design

PROJECT DATA

<u>GRANT DATA</u>

Type of Project:	New Construction	Eligible Project Costs (50%)	
Reservation of Funds:	Yes	Construction:	\$1,937,751.00
Loan Requested:	No	Equipment:	159,873.00
Qualifying SFP Project:	N/A	Site Development:	372,084.00
Number of CTE Classrooms:	1	SFP Deduction:	0.00
SFP Classroom Allowance		Total State Share (50%)	2,469,708.00
Deduction:	N/A	District Share (50%)	2,469,708.00
		Total Project Costs	\$4,939,416.00

PROJECT FINANCIING

	Fund Code	Proposition	
<u>State Share (50%)</u> This Project	951-600	51	\$2,469,708.00
<u>District Share (50%)</u> Cash Contribution			2,469,708.00
State Loan Total Project Cost		_	\$4,939,416.00

Funding Source(s): Proposition 51 Bonds/2016-Nov.

Pursuant to the Board's action on March 11, 2009, this application is presented for unfunded approval and placement on the Unfunded List (Lack of AB 55 Loans). This approval does not constitute a guarantee or commitment of future State funding.

Pursuant to School Facility Program Regulation Section 1859.90.4, the applicant is required to submit a signed Grant Agreement for the project prior to or concurrent with a request for the release of funds.

Pursuant to School Facility Program Regulation Section 1859.199, the State portion of any and all project savings realized from the funding of a Career Technical Education Facilities Program project must be returned to the State.

The Applicant shall ensure that it is in compliance with all applicable laws, regulations and certifications it made on the program forms.

The Applicant is responsible for ensuring that the project is compliant with Prevailing Wage Monitoring and/or Labor Compliance Program requirements at the time construction contracts are executed and/or construction commenced.

Application No:	55/64733-00-032	Site Name:	Sherman Oaks Center for Enriched
County:	Los Angeles		Studies
Applicant:	Los Angeles Unified	Industry Sector:	Hospitality, Tourism, and Recreation
	-	Pathway:	Food Service and Hospitality

PROJECT DATA

<u>GRANT DATA</u>

Type of Project:	New Construction	Eligible Project Costs (50%)	
Reservation of Funds:	Yes	Construction:	\$1,214,443.00
Loan Requested:	No	Equipment:	0.00
Qualifying SFP Project:	N/A	Site Development:	387,725.00
Number of CTE Classrooms:	2	SFP Deduction:	0.00
SFP Classroom Allowance		Total State Share (50%)	1,602,168.00
Deduction:	N/A	District Share (50%)	1,602,168.00
		Total Project Costs	\$3,204,336.00

PROJECT FINANCIING

	Fund Code	Proposition	
<u>State Share (50%)</u> This Project	951-600	51	\$1,602,168.00
<u>District Share (50%)</u> Cash Contribution State Loan			1,602,168.00
Total Project Cost			\$3,204,336.00

Funding Source(s): Proposition 51 Bonds/2016-Nov.

Pursuant to the Board's action on March 11, 2009, this application is presented for unfunded approval and placement on the Unfunded List (Lack of AB 55 Loans). This approval does not constitute a guarantee or commitment of future State funding.

Pursuant to School Facility Program Regulation Section 1859.90.4, the applicant is required to submit a signed Grant Agreement for the project prior to or concurrent with a request for the release of funds.

Pursuant to School Facility Program Regulation Section 1859.199, the State portion of any and all project savings realized from the funding of a Career Technical Education Facilities Program project must be returned to the State.

The Applicant shall ensure that it is in compliance with all applicable laws, regulations and certifications it made on the program forms.

The Applicant is responsible for ensuring that the project is compliant with Prevailing Wage Monitoring and/or Labor Compliance Program requirements at the time construction contracts are executed and/or construction commenced.

Application No:	59/67447-00-005	Site Name:	Del Campo High
County:	Sacramento	Industry Sector:	Arts, Media, and Entertainment
Applicant:	San Juan Unified	Pathway(s):	Production and Managerial Arts

PROJECT DATA		<u>GRANT DATA</u>	
Type of Project:	Modernization	Eligible Project Costs (50%)	
Reservation of Funds:	Yes	Construction:	\$1,007,537.00
Loan Requested:	No	Equipment:	66,296.00
Qualifying SFP Project:	N/A	Site Development:	0.00
Number of CTE Classrooms:	1	SFP Deduction:	0.00
SFP Classroom Allowance		Total State Share (50%)	1,073,833.00
Deduction:	N/A	District Share (50%)	1,073,833.00
		Total Project Costs	\$2,147,666.00

PROJECT FINANCIING

	Fund Code	Proposition	
<u>State Share (50%)</u> This Project	951-600	51	\$1,073,833.00
<u>District Share (50%)</u> Cash Contribution			1,073,833.00
State Loan Total Project Cost			\$2,147,666.00

Funding Source(s): Proposition 51 Bonds/2016-Nov.

Pursuant to the Board's action on March 11, 2009, this application is presented for unfunded approval and placement on the Unfunded List (Lack of AB 55 Loans). This approval does not constitute a guarantee or commitment of future State funding.

Pursuant to School Facility Program Regulation Section 1859.90.4, the applicant is required to submit a signed Grant Agreement for the project prior to or concurrent with a request for the release of funds.

Pursuant to School Facility Program Regulation Section 1859.199, the State portion of any and all project savings realized from the funding of a Career Technical Education Facilities Program project must be returned to the State.

The Applicant shall ensure that it is in compliance with all applicable laws, regulations and certifications it made on the program forms.

The Applicant is responsible for ensuring that the project is compliant with Prevailing Wage Monitoring and/or Labor Compliance Program requirements at the time construction contracts are executed and/or construction commenced.

GRANT DATA

APPLICANT DATA

Application No:	59/62687-00-011	Industry Sector:	Building and Construction Trades
County:	Humboldt	Pathway(s):	Cabinetry, Millwork, and
Applicant:	Northern Humboldt Union High		Woodworking
Site Name:	McKinleyville High		

PROJECT DATA		<u>GRANT DATA</u>	
Type of Project:	Modernization	Eligible Project Costs (50%)	
Reservation of Funds:	Yes	Construction:	\$135,540.00
Loan Requested:	No	Equipment:	43,000.00
Qualifying SFP Project:	N/A	Site Development:	0.00
Number of CTE Classrooms:	1	Project Assistance:	4,061.00
SFP Classroom Allowance		Total State Share (50%)	182,601.00
Deduction:	N/A	District Share (50%)	182,601.00
		Total Project Costs	\$365,202.00

PROJECT FINANCIING

	Fund Code	Proposition	
<u>State Share (50%)</u> This Project	951-600	51	\$182,601.00
<u>District Share (50%)</u> Cash Contribution State Loan			182,601.00
Total Project Cost			\$365,202.00

Funding Source(s): Proposition 51 Bonds/2016-Nov.

Pursuant to the Board's action on March 11, 2009, this application is presented for unfunded approval and placement on the Unfunded List (Lack of AB 55 Loans). This approval does not constitute a guarantee or commitment of future State funding.

Pursuant to School Facility Program Regulation Section 1859.90.4, the applicant is required to submit a signed Grant Agreement for the project prior to or concurrent with a request for the release of funds.

Pursuant to School Facility Program Regulation Section 1859.199, the State portion of any and all project savings realized from the funding of a Career Technical Education Facilities Program project must be returned to the State.

The Applicant shall ensure that it is in compliance with all applicable laws, regulations and certifications it made on the program forms.

The Applicant is responsible for ensuring that the project is compliant with Prevailing Wage Monitoring and/or Labor Compliance Program requirements at the time construction contracts are executed and/or construction commenced.

Application No: County: Applicant: Site Name:	55/64725-05-00 Los Angeles Long Beach Un Browning High	ified		Industry Sector: Pathway(s):	Hospitality, Touris Food Service and Hospitality, Touris	
	PROJECT DAT	<u>A</u>			<u>GRANT DATA</u>	
Type of Project:		New Co	onstruction	Eligible Project C	<u>osts (50%)</u>	
Reservation of F	⁻ unds:	v	Yes	Construction:		\$2,154,935.00
Loan Requested	d:		No	Equipment:		202,582.00
Qualifying SFP	Project:	50/647	25-05-002	Site Developmen	t:	0.00
Number of CTE Classrooms:			8	SFP Deduction:		(1,559,040.00)
SFP Classroom	Allowance			Total State Share	e (50%)	798,477.00
Deduction:		1,559	9,040.00	District Share (50	0%)	798,477.00
				Total Project Cos	sts	\$1,596,954.00
			PROJECT FI	NANCIING		
		d Code	Proposition			
<u>State Share (50</u> This Project		1-600	51	\$798,477.00		
<u>District Share (</u> Cash Contribut State Loan				798,477.00		

\$1,596,954.00

Funding Source(s): Proposition 51 Bonds/2016-Nov.

Total Project Cost

Pursuant to the Board's action on March 11, 2009, this application is presented for unfunded approval and placement on the Unfunded List (Lack of AB 55 Loans). This approval does not constitute a guarantee or commitment of future State funding.

Pursuant to School Facility Program Regulation Section 1859.90.4, the applicant is required to submit a signed Grant Agreement for the project prior to or concurrent with a request for the release of funds.

Pursuant to School Facility Program Regulation Section 1859.199, the State portion of any and all project savings realized from the funding of a Career Technical Education Facilities Program project must be returned to the State.

The Applicant shall ensure that it is in compliance with all applicable laws, regulations and certifications it made on the program forms.

The Applicant is responsible for ensuring that the project is compliant with Prevailing Wage Monitoring and/or Labor Compliance Program requirements at the time construction contracts are executed and/or construction commenced.

The Applicant has requested a Reservation of Funds. Pursuant to School Facility Program Regulation Section 1859.197, the Applicant is required to submit the California Department of Education plan approval and the Division of the State Architect approved plans and specifications to the Office of Public School Construction within 12 months of receiving an Apportionment. If this requirement is not met, the Apportionment will be rescinded without further Board action.

Pursuant to SFP Regulation Sections 1859.193 and 1859.193.1, the District has combined this application with a qualifying SFP application. If the SFP project apportionment is rescinded, this apportionment must also be rescinded.

Application No:	55/67124-00-006	Site Name:	Vista Del Lago High
County:	Riverside	Industry Sector:	Public Services
Applicant:	Moreno Valley Unified	Pathway:	Emergency Response

PROJECT DAT	<u> </u>	<u>GRANT DATA</u>	
Type of Project:	New Construction	Eligible Project Costs (50%)	
Reservation of Funds:	Yes	Construction:	\$2,891,705.00
Loan Requested:	No	Equipment:	66,254.00
Qualifying SFP Project:	N/A	Site Development:	0.00
Number of CTE Classrooms:	3	SFP Deduction:	0.00
SFP Classroom Allowance		Total State Share (50%)	2,957,959.00
Deduction:	N/A	District Share (50%)	2,957,959.00
		Total Project Costs	\$5,915,918.00

PROJECT FINANCIING

	Fund Code	Proposition	
<u>State Share (50%)</u> This Project	951-600	51	\$2,957,959.00
<u>District Share (50%)</u> Cash Contribution State Loan			2,957,959.00
Total Project Cost		_	\$5,915,918.00

Funding Source(s): Proposition 51 Bonds/2016-Nov.

Pursuant to the Board's action on March 11, 2009, this application is presented for unfunded approval and placement on the Unfunded List (Lack of AB 55 Loans). This approval does not constitute a guarantee or commitment of future State funding.

Pursuant to School Facility Program Regulation Section 1859.90.4, the applicant is required to submit a signed Grant Agreement for the project prior to or concurrent with a request for the release of funds.

Pursuant to School Facility Program Regulation Section 1859.199, the State portion of any and all project savings realized from the funding of a Career Technical Education Facilities Program project must be returned to the State.

The Applicant shall ensure that it is in compliance with all applicable laws, regulations and certifications it made on the program forms.

The Applicant is responsible for ensuring that the project is compliant with Prevailing Wage Monitoring and/or Labor Compliance Program requirements at the time construction contracts are executed and/or construction commenced.

APPLICANT DATA

Application No:	55/72686-00-004	Site Name:	Esparto High
County:	Yolo	Industry Sector:	Agriculture and Natural Resources
Applicant:	Esparto Unified	Pathway(s):	Agricultural Mechanics

PROJECT DA	<u>ГА</u>	<u>GRANT DATA</u>	
Type of Project:	New Construction	Eligible Project Costs (50%)	
Reservation of Funds:	Yes	Construction:	\$ 874,727.00
Loan Requested:	No	Equipment:	127,257.00
Qualifying SFP Project:	N/A	Site Development:	215,625.00
Number of CTE Classrooms:	1	Project Assistance:	7,615.00
SFP Classroom Allowance		SFP Deduction:	0.00
Deduction:	N/A	Total State Share (50%)	1,225,224.00
		District Share (50%)	1,225,224.00
		Total Project Costs	\$ 2,450,448.00

PROJECT FINANCIING

	Fund Code	Proposition	
<u>State Share (50%)</u> This Project	951-600	51	\$ 1,225,224.00
<u>District Share (50%)</u> Cash Contribution State Loan			1,225,224.00
Total Project Cost			\$ 2,450,448.00

Funding Source(s): Proposition 51 Bonds/2016-Nov.

Pursuant to the Board's action on March 11, 2009, this application is presented for unfunded approval and placement on the Unfunded List (Lack of AB 55 Loans). This approval does not constitute a guarantee or commitment of future State funding.

Pursuant to School Facility Program Regulation Section 1859.90.4, the applicant is required to submit a signed Grant Agreement for the project prior to or concurrent with a request for the release of funds.

Pursuant to School Facility Program Regulation Section 1859.199, the State portion of any and all project savings realized from the funding of a Career Technical Education Facilities Program project must be returned to the State.

The Applicant shall ensure that it is in compliance with all applicable laws, regulations and certifications it made on the program forms.

The Applicant is responsible for ensuring that the project is compliant with Prevailing Wage Monitoring and/or Labor Compliance Program requirements at the time construction contracts are executed and/or construction commenced.

Application No:	55/61796-02-003	Site Name:	El Cerrito Senior High
County:	Contra Costa	Industry Sector:	Arts, Media, and Entertainment
Applicant:	West Contra Costa Unified	Pathway:	Design, Visual, and Media Arts

PROJECT DA	<u>TA</u>	<u>GRANT DATA</u>	
Type of Project:	New Construction	Eligible Project Costs (50%)	
Reservation of Funds:	Yes	Construction:	\$602,875.00
Loan Requested:	No	Equipment:	0.00
Qualifying SFP Project:	N/A	Site Development:	50,167.00
Number of CTE Classrooms:	2	SFP Deduction:	0.00
SFP Classroom Allowance		Total State Share (50%)	653,042.00
Deduction: N/A		District Share (50%)	653,042.00
		Total Project Costs	\$1,306,084.00

PROJECT FINANCIING

	Fund Code	Proposition	
<u>State Share (50%)</u> This Project	951-600	51	\$653,042.00
<u>District Share (50%)</u> Cash Contribution State Loan			653,042.00
Total Project Cost		_	\$1,306,084.00

Funding Source(s): Proposition 51 Bonds/2016-Nov.

Pursuant to the Board's action on March 11, 2009, this application is presented for unfunded approval and placement on the Unfunded List (Lack of AB 55 Loans). This approval does not constitute a guarantee or commitment of future State funding.

Pursuant to School Facility Program Regulation Section 1859.90.4, the applicant is required to submit a signed Grant Agreement for the project prior to or concurrent with a request for the release of funds.

Pursuant to School Facility Program Regulation Section 1859.199, the State portion of any and all project savings realized from the funding of a Career Technical Education Facilities Program project must be returned to the State.

The Applicant shall ensure that it is in compliance with all applicable laws, regulations and certifications it made on the program forms.

The Applicant is responsible for ensuring that the project is compliant with Prevailing Wage Monitoring and/or Labor Compliance Program requirements at the time construction contracts are executed and/or construction commenced.

GRANT DATA

APPLICANT DATA

Application No:	59/69310-00-007	Industry Sector:	Transportation
County:	Santa Barbara	Pathway(s):	System Diagnostics, Service, and
Applicant:	Santa Maria Joint Union High		Repair
Site Name:	Santa Maria High		

I NOULOI DAIA			
Type of Project:	Modernization	Eligible Project Costs (50%)	
Reservation of Funds:	Yes	Construction:	\$1,110,483.00
Loan Requested:	No	Equipment:	182,782.00
Qualifying SFP Project:	n/a	Site Development:	0.00
Number of CTE Classrooms:	2	SFP Deduction:	0.00
SFP Classroom Allowance		Total State Share (50%)	1,293,265.00
Deduction:	n/a	District Share (50%)	1,293,265.00
		Total Project Costs	\$2,586,530.00

PROJECT FINANCIING

	Fund Code	Proposition	
<u>State Share (50%)</u> This Project	951-600	51	\$1,293,265.00
<u>District Share (50%)</u> Cash Contribution			1,293,265.00
State Loan			0.00
Total Project Cost			\$2,586,530.00

Funding Source(s): Proposition 51 Bonds/2016-Nov.

PROJECT DATA

Pursuant to the Board's action on March 11, 2009, this application is presented for unfunded approval and placement on the Unfunded List (Lack of AB 55 Loans). This approval does not constitute a guarantee or commitment of future State funding.

Pursuant to School Facility Program Regulation Section 1859.90.4, the applicant is required to submit a signed Grant Agreement for the project prior to or concurrent with a request for the release of funds.

Pursuant to School Facility Program Regulation Section 1859.199, the State portion of any and all project savings realized from the funding of a Career Technical Education Facilities Program project must be returned to the State.

The Applicant shall ensure that it is in compliance with all applicable laws, regulations and certifications it made on the program forms.

The Applicant is responsible for ensuring that the project is compliant with Prevailing Wage Monitoring and/or Labor Compliance Program requirements at the time construction contracts are executed and/or construction commenced.

Application No:	55/64014-00-002	Site Name:	Kelseyville High
County:	Lake	Industry Sector	: Agriculture and Natural Resources
Applicant:	Kelseyville Unified	Pathway:	Agricultural Mechanics; Agriscience; Ornamental Horticulture

PROJECT DATA

GRANT DATA

Type of Project:	New Construction	Eligible Project Costs (50%)	
Reservation of Funds:	Yes	Construction:	\$2,710,281.00
Loan Requested:	No	Equipment:	289,719.00
Qualifying SFP Project:	N/A	Site Development:	0.00
Number of CTE Classrooms:	4	SFP Deduction:	0.00
SFP Classroom Allowance		Total State Share (50%)	3,000,000.00
Deduction:	N/A	District Share (50%)	3,000,000.00
		Total Project Costs	\$6,000,000.00

PROJECT FINANCIING

	Fund Code	Proposition	
<u>State Share (50%)</u> This Project	951-600	51	\$3,000,000.00
<u>District Share (50%)</u> Cash Contribution			3,000,000.00
State Loan Total Project Cost		—	\$6,000,000.00

Funding Source(s): Proposition 51 Bonds/2016-Nov.

Pursuant to the Board's action on March 11, 2009, this application is presented for unfunded approval and placement on the Unfunded List (Lack of AB 55 Loans). This approval does not constitute a guarantee or commitment of future State funding.

Pursuant to School Facility Program Regulation Section 1859.90.4, the applicant is required to submit a signed Grant Agreement for the project prior to or concurrent with a request for the release of funds.

Pursuant to School Facility Program Regulation Section 1859.199, the State portion of any and all project savings realized from the funding of a Career Technical Education Facilities Program project must be returned to the State.

The Applicant shall ensure that it is in compliance with all applicable laws, regulations and certifications it made on the program forms.

The Applicant is responsible for ensuring that the project is compliant with Prevailing Wage Monitoring and/or Labor Compliance Program requirements at the time construction contracts are executed and/or construction commenced.

Application No:	55/69583-00-003	Site Name:	Ann Sobrato High
County:	Santa Clara	Industry Sector:	Agriculture and Natural Resources
Applicant:	Morgan Hill Unified	Pathway(s):	Agricultural Mechanics

PROJECT DA	ΓΑ	<u>GRANT DATA</u>	
Type of Project:	New Construction	Eligible Project Costs (50%)	
Reservation of Funds:	Yes	Construction:	\$2,811,878.00
Loan Requested:	No	Equipment:	188,122.00
Qualifying SFP Project:	N/A	Site Development:	0.00
Number of CTE Classrooms:	3	SFP Deduction:	0.00
SFP Classroom Allowance		Total State Share (50%)	3,000,000.00
Deduction:	N/A	District Share (50%)	3,000,000.00
		Total Project Costs	\$6,000,000.00

PROJECT FINANCIING

	Fund Code	Proposition	
<u>State Share (50%)</u> This Project	951-600	51	\$3,000,000.00
District Share (50%) Cash Contribution			3,000,000.00
State Loan Total Project Cost			\$6,000,000.00

Funding Source(s): Proposition 51 Bonds/2016-Nov.

Pursuant to the Board's action on March 11, 2009, this application is presented for unfunded approval and placement on the Unfunded List (Lack of AB 55 Loans). This approval does not constitute a guarantee or commitment of future State funding.

Pursuant to School Facility Program Regulation Section 1859.90.4, the applicant is required to submit a signed Grant Agreement for the project prior to or concurrent with a request for the release of funds.

Pursuant to School Facility Program Regulation Section 1859.199, the State portion of any and all project savings realized from the funding of a Career Technical Education Facilities Program project must be returned to the State.

The Applicant shall ensure that it is in compliance with all applicable laws, regulations and certifications it made on the program forms.

The Applicant is responsible for ensuring that the project is compliant with Prevailing Wage Monitoring and/or Labor Compliance Program requirements at the time construction contracts are executed and/or construction commenced.

Application No:	55/71175-00-006	Site Name:	Modesto High
County:	Stanislaus	Industry Sector:	Agriculture and Natural Resources
Applicant:	Modesto City High	Pathway(s):	Agriscience Ornamental Horticulture

PROJECT DA	<u>ГА</u>	GRANT DATA	
Type of Project:	New Construction	Eligible Project Costs (50%)	
Reservation of Funds:	Yes	Construction:	\$834,804.00
Loan Requested:	No	Equipment:	34,647.00
Qualifying SFP Project:	N/A	Site Development:	294,680.00
Number of CTE Classrooms:	2	SFP Deduction:	0.00
SFP Classroom Allowance		Total State Share (50%)	1,164,131.00
Deduction:	N/A	District Share (50%)	1,164,131.00
		Total Project Costs	\$2,328,262.00

PROJECT FINANCIING

	Fund Code	Proposition	
<u>State Share (50%)</u> This Project	951-600	51	\$1,164,131.00
<u>District Share (50%)</u> Cash Contribution State Loan			1,164,131.00
Total Project Cost			\$2,328,262.00

Funding Source(s): Proposition 51 Bonds/2016-Nov.

Pursuant to the Board's action on March 11, 2009, this application is presented for unfunded approval and placement on the Unfunded List (Lack of AB 55 Loans). This approval does not constitute a guarantee or commitment of future State funding.

Pursuant to School Facility Program Regulation Section 1859.90.4, the applicant is required to submit a signed Grant Agreement for the project prior to or concurrent with a request for the release of funds.

Pursuant to School Facility Program Regulation Section 1859.199, the State portion of any and all project savings realized from the funding of a Career Technical Education Facilities Program project must be returned to the State.

The Applicant shall ensure that it is in compliance with all applicable laws, regulations and certifications it made on the program forms.

The Applicant is responsible for ensuring that the project is compliant with Prevailing Wage Monitoring and/or Labor Compliance Program requirements at the time construction contracts are executed and/or construction commenced.

Application No:	55/63529-00-020	Site Name:	Arvin High
County:	Kern	Industry Sector:	Agriculture and Natural Resources
Applicant:	Kern High	Pathway(s):	Agriscience, Animal Science

PROJECT DATA		GRANT DATA	
Type of Project:	New Construction	Eligible Project Costs (50%)	
Reservation of Funds:	Yes	Construction:	\$1,968,499.00
Loan Requested:	No	Equipment:	0.00
Qualifying SFP Project:	N/A	Site Development:	112,500.00
Number of CTE Classrooms:	N/A	SFP Deduction:	0.00
SFP Classroom Allowance		Total State Share (50%)	2,080,999.00
Deduction:	N/A	District Share (50%)	2,080,999.00
		Total Project Costs	\$4,161,998.00

PROJECT FINANCIING

	Fund Code	Proposition	
<u>State Share (50%)</u> This Project	951-600	51	\$2,080,999.00
District Share (50%) Cash Contribution			2,080,999.00
State Loan Total Project Cost		—	\$4,161,998.00

Funding Source(s): Proposition 51 Bonds/2016-Nov.

Pursuant to the Board's action on March 11, 2009, this application is presented for unfunded approval and placement on the Unfunded List (Lack of AB 55 Loans). This approval does not constitute a guarantee or commitment of future State funding.

Pursuant to School Facility Program Regulation Section 1859.90.4, the applicant is required to submit a signed Grant Agreement for the project prior to or concurrent with a request for the release of funds.

Pursuant to School Facility Program Regulation Section 1859.199, the State portion of any and all project savings realized from the funding of a Career Technical Education Facilities Program project must be returned to the State.

The Applicant shall ensure that it is in compliance with all applicable laws, regulations and certifications it made on the program forms.

The Applicant is responsible for ensuring that the project is compliant with Prevailing Wage Monitoring and/or Labor Compliance Program requirements at the time construction contracts are executed and/or construction commenced.

Application No:	55/67124-00-005	Site Name:	Vista Del Lago High
County:	Riverside	Industry Sector:	Health Science and Medical
Applicant:	Moreno Valley Unified		Technology
	•	Pathway:	Patient Care

PROJECT DATA

<u>GRANT DATA</u>

Type of Project:	New Construction	<u>Eligible Project Costs (50%)</u>	
Reservation of Funds:	Yes	Construction:	\$2,600,000.00
Loan Requested:	No	Equipment:	200,000.00
Qualifying SFP Project:	N/A	Site Development:	0.00
Number of CTE Classrooms:	3	SFP Deduction:	0.00
SFP Classroom Allowance		Total State Share (50%)	2,800,000.00
Deduction:	N/A	District Share (50%)	2,800,000.00
		Total Project Costs	\$5,600,000.00

PROJECT FINANCIING

	Fund Code	Proposition	
<u>State Share (50%)</u> This Project	951-600	51	\$2,800,000.00
<u>District Share (50%)</u> Cash Contribution			2,800,000.00
State Loan Total Project Cost			\$5,600,000.00

Funding Source(s): Proposition 51 Bonds/2016-Nov.

Pursuant to the Board's action on March 11, 2009, this application is presented for unfunded approval and placement on the Unfunded List (Lack of AB 55 Loans). This approval does not constitute a guarantee or commitment of future State funding.

Pursuant to School Facility Program Regulation Section 1859.90.4, the applicant is required to submit a signed Grant Agreement for the project prior to or concurrent with a request for the release of funds.

Pursuant to School Facility Program Regulation Section 1859.199, the State portion of any and all project savings realized from the funding of a Career Technical Education Facilities Program project must be returned to the State.

The Applicant shall ensure that it is in compliance with all applicable laws, regulations and certifications it made on the program forms.

The Applicant is responsible for ensuring that the project is compliant with Prevailing Wage Monitoring and/or Labor Compliance Program requirements at the time construction contracts are executed and/or construction commenced.

Application No:	59/61259-00-004	Site Name:	Fremont High
County:	Alameda	Industry Sector:	Arts, Media, and Entertainment
Applicant:	Oakland Unified	Pathway(s):	Production and Managerial Arts

PROJECT DATA		<u>GRANT DATA</u>	
Type of Project:	Modernization	Eligible Project Costs (50%)	
Reservation of Funds:	Yes	Construction:	\$1,497,530.00
Loan Requested:	No	Equipment:	2,470.00
Qualifying SFP Project:	N/A	Site Development:	0.00
Number of CTE Classrooms:	2	SFP Deduction:	0.00
SFP Classroom Allowance		Total State Share (50%)	1,500,000.00
Deduction:	N/A	District Share (50%)	1,500,000.00
		Total Project Costs	\$3,000,000.00

PROJECT FINANCIING

	Fund Code	Proposition	
<u>State Share (50%)</u> This Project	951-600	51	\$1,500,000.00
<u>District Share (50%)</u> Cash Contribution State Loan			1,500,000.00
Total Project Cost		—	\$3,000,000.00

Funding Source(s): Proposition 51 Bonds/2016-Nov.

Pursuant to the Board's action on March 11, 2009, this application is presented for unfunded approval and placement on the Unfunded List (Lack of AB 55 Loans). This approval does not constitute a guarantee or commitment of future State funding.

Pursuant to School Facility Program Regulation Section 1859.90.4, the applicant is required to submit a signed Grant Agreement for the project prior to or concurrent with a request for the release of funds.

Pursuant to School Facility Program Regulation Section 1859.199, the State portion of any and all project savings realized from the funding of a Career Technical Education Facilities Program project must be returned to the State.

The Applicant shall ensure that it is in compliance with all applicable laws, regulations and certifications it made on the program forms.

The Applicant is responsible for ensuring that the project is compliant with Prevailing Wage Monitoring and/or Labor Compliance Program requirements at the time construction contracts are executed and/or construction commenced.

Application No:	55/72686-00-002	Site Name:	Esparto High
County:	Yolo	Industry Sector:	Arts, Media, and Entertainment
Applicant:	Esparto Unified	Pathway(s):	Design, Visual, and Media Arts

PROJECT DA	TA	GRANT DATA	i
Type of Project:	New Construction	Eligible Project Costs (50%)	
Reservation of Funds:	Yes	Construction:	\$ 991,713.00
Loan Requested:	No	Equipment:	31,450.00
Qualifying SFP Project:	N/A	Site Development:	108,294.00
Number of CTE Classrooms:	1	Project Assistance:	7,615.00
SFP Classroom Allowance		SFP Deduction:	0.00
Deduction:	N/A	Total State Share (50%)	1,139,072.00
		District Share (50%)	1,139,072.00
		Total Project Costs	\$ 2,278,144.00

PROJECT FINANCIING

	Fund Code	Proposition	
<u>State Share (50%)</u> This Project	951-600	51	\$ 1,139,072.00
<u>District Share (50%)</u> Cash Contribution State Loan			1,139,072.00
Total Project Cost			\$ 2,278,144.00

Funding Source(s): Proposition 51 Bonds/2016-Nov.

Pursuant to the Board's action on March 11, 2009, this application is presented for unfunded approval and placement on the Unfunded List (Lack of AB 55 Loans). This approval does not constitute a guarantee or commitment of future State funding.

Pursuant to School Facility Program Regulation Section 1859.90.4, the applicant is required to submit a signed Grant Agreement for the project prior to or concurrent with a request for the release of funds.

Pursuant to School Facility Program Regulation Section 1859.199, the State portion of any and all project savings realized from the funding of a Career Technical Education Facilities Program project must be returned to the State.

The Applicant shall ensure that it is in compliance with all applicable laws, regulations and certifications it made on the program forms.

The Applicant is responsible for ensuring that the project is compliant with Prevailing Wage Monitoring and/or Labor Compliance Program requirements at the time construction contracts are executed and/or construction commenced.

The Applicant has requested a Reservation of Funds. Pursuant to School Facility Program Regulation Section 1859.197, the Applicant is required to submit the California Department of Education plan approval and the Division of the State Architect approved plans and specifications to the Office of Public School Construction within 12 months of receiving an Apportionment. If this requirement is not met, the Apportionment will be rescinded without further Board action.

Application No:	59/67124-00-001	Site Name:	March Mountain (Cont.)
County:	Riverside	Industry Sector:	Fashion and Interior Design
Applicant:	Moreno Valley Unified	Pathway:	Personal Services

PROJECT DATA		<u>GRANT DATA</u>	
Type of Project:	Modernization	Eligible Project Costs (50%)	
Reservation of Funds:	Yes	Construction:	\$411,311.00
Loan Requested:	No	Equipment:	13,153.00
Qualifying SFP Project:	N/A	Site Development:	0.00
Number of CTE Classrooms:	2	SFP Deduction:	0.00
SFP Classroom Allowance		Total State Share (50%)	424,464.00
Deduction:	N/A	District Share (50%)	424,464.00
		Total Project Costs	\$848,928.00

PROJECT FINANCIING

	Fund Code	Proposition	
<u>State Share (50%)</u> This Project	951-600	51	\$424,464.00
<u>District Share (50%)</u> Cash Contribution			424,464.00
State Loan Total Project Cost		_	\$848,928.00

Funding Source(s): Proposition 51 Bonds/2016-Nov.

Pursuant to the Board's action on March 11, 2009, this application is presented for unfunded approval and placement on the Unfunded List (Lack of AB 55 Loans). This approval does not constitute a guarantee or commitment of future State funding.

Pursuant to School Facility Program Regulation Section 1859.90.4, the applicant is required to submit a signed Grant Agreement for the project prior to or concurrent with a request for the release of funds.

Pursuant to School Facility Program Regulation Section 1859.199, the State portion of any and all project savings realized from the funding of a Career Technical Education Facilities Program project must be returned to the State.

The Applicant shall ensure that it is in compliance with all applicable laws, regulations and certifications it made on the program forms.

The Applicant is responsible for ensuring that the project is compliant with Prevailing Wage Monitoring and/or Labor Compliance Program requirements at the time construction contracts are executed and/or construction commenced.

APPLICANT DATA

Application No:	59/68338-08-001	Site Name:	Serra Senior High
County:	San Diego	Industry Sector:	Engineering and Architecture
Applicant:	San Diego Unified	Pathway(s):	Engineering Technology

PROJECT DAT	4	<u>GRANT DATA</u>	
Type of Project:	Modernization	Eligible Project Costs (50%)	
Reservation of Funds:	Yes	Construction:	\$1,113,722.00
Loan Requested:	No	Equipment:	102,969.00
Qualifying SFP Project:	N/A	Site Development:	0.00
Number of CTE Classrooms:	1	SFP Deduction:	0.00
SFP Classroom Allowance		Total State Share (50%)	1,216,691.00
Deduction:	N/A	District Share (50%)	1,216,691.00
		Total Project Costs	\$2,433,382.00

PROJECT FINANCIING

	Fund Code	Proposition	
<u>State Share (50%)</u> This Project	951-600	51	\$1,216,691.00
District Share (50%)			
Cash Contribution			1,216,691.00
State Loan			0.00
Total Project Cost		_	\$2,433,382.00

Funding Source(s): Proposition 51 Bonds/2016-Nov.

Pursuant to the Board's action on March 11, 2009, this application is presented for unfunded approval and placement on the Unfunded List (Lack of AB 55 Loans). This approval does not constitute a guarantee or commitment of future State funding.

Pursuant to School Facility Program Regulation Section 1859.90.4, the applicant is required to submit a signed Grant Agreement for the project prior to or concurrent with a request for the release of funds.

Pursuant to School Facility Program Regulation Section 1859.199, the State portion of any and all project savings realized from the funding of a Career Technical Education Facilities Program project must be returned to the State.

The Applicant shall ensure that it is in compliance with all applicable laws, regulations and certifications it made on the program forms.

The Applicant is responsible for ensuring that the project is compliant with Prevailing Wage Monitoring and/or Labor Compliance Program requirements at the time construction contracts are executed and/or construction commenced.

Application No:	55/66944-00-008	Site Name:	Truckee High School
County:	Placer	Industry Sector:	Manufacturing and Product
Applicant:	Tahoe-Truckee Unified		Development
		Pathway(s):	Product Innovation and Design

<u>PROJECT DATA</u>

<u>GRANT DATA</u>

Type of Project:	New Construction	Eligible Project Costs (50%)	
Reservation of Funds:	Yes	Construction:	\$903,481.00
Loan Requested:	No	Equipment:	23,014.00
Qualifying SFP Project:	N/A	Site Development:	387,982.00
Number of CTE Classrooms:	2	SFP Deduction:	0.00
SFP Classroom Allowance		Total State Share (50%)	1,314,477.00
Deduction:	N/A	District Share (50%)	1,314,477.00
		Total Project Costs	\$2,628,954.00

PROJECT FINANCIING

	Fund Code	Proposition	
<u>State Share (50%)</u> This Project	951-600	51	\$1,314,477.00
<u>District Share (50%)</u> Cash Contribution State Loan			1,314,477.00
Total Project Cost		—	\$2,628,954.00

Funding Source(s): Proposition 51 Bonds/2016-Nov.

Pursuant to the Board's action on March 11, 2009, this application is presented for unfunded approval and placement on the Unfunded List (Lack of AB 55 Loans). This approval does not constitute a guarantee or commitment of future State funding.

Pursuant to School Facility Program Regulation Section 1859.90.4, the applicant is required to submit a signed Grant Agreement for the project prior to or concurrent with a request for the release of funds.

Pursuant to School Facility Program Regulation Section 1859.199, the State portion of any and all project savings realized from the funding of a Career Technical Education Facilities Program project must be returned to the State.

The Applicant shall ensure that it is in compliance with all applicable laws, regulations and certifications it made on the program forms.

The Applicant is responsible for ensuring that the project is compliant with Prevailing Wage Monitoring and/or Labor Compliance Program requirements at the time construction contracts are executed and/or construction commenced.

The Applicant has requested a Reservation of Funds. Pursuant to School Facility Program Regulation Section 1859.197, the Applicant is required to submit the California Department of Education plan approval and the Division of the State Architect approved plans and specifications to the Office of Public School Construction within 12 months of receiving an Apportionment. If this requirement is not met, the Apportionment will be rescinded without further Board action.

This CTEFP project application is included in the DSA-approved plans and specifications with SFP New Construction application number 50/66944-00-007. Pursuant to SFP Regulation Sections 1859.193 and 1859.193.1, if the New Construction project is funded in the future, an adjustment for funding provided under this application must be made.

Application No:	55/61150-00-002	Site Name:	Castro Valley High
County:	Alameda	Industry Sector	Hospitality, Tourism, and Recreation
Applicant:	Castro Valley Unified	Pathway:	Food Service and Hospitality

PROJECT DAT	<u>[A]</u>	<u>GRANT DATA</u>	
Type of Project:	New Construction	Eligible Project Costs (50%)	
Reservation of Funds:	Yes	Construction:	\$1,417,444.00
Loan Requested:	No	Equipment:	291,154.00
Qualifying SFP Project:	N/A	Site Development:	44,523.00
Number of CTE Classrooms:	2	SFP Deduction:	0.00
SFP Classroom Allowance		Total State Share (50%)	1,753,121.00
Deduction:	N/A	District Share (50%)	1,753,121.00
		Total Project Costs	\$3,506,242.00

PROJECT FINANCIING

	Fund Code	Proposition	
<u>State Share (50%)</u> This Project	951-600	51	\$1,753,121.00
<u>District Share (50%)</u> Cash Contribution State Loan			1,753,121.00
Total Project Cost			\$3,506,242.00

Funding Source(s): Proposition 51 Bonds/2016-Nov.

Pursuant to the Board's action on March 11, 2009, this application is presented for unfunded approval and placement on the Unfunded List (Lack of AB 55 Loans). This approval does not constitute a guarantee or commitment of future State funding.

Pursuant to School Facility Program Regulation Section 1859.90.4, the applicant is required to submit a signed Grant Agreement for the project prior to or concurrent with a request for the release of funds.

Pursuant to School Facility Program Regulation Section 1859.199, the State portion of any and all project savings realized from the funding of a Career Technical Education Facilities Program project must be returned to the State.

The Applicant shall ensure that it is in compliance with all applicable laws, regulations and certifications it made on the program forms.

The Applicant is responsible for ensuring that the project is compliant with Prevailing Wage Monitoring and/or Labor Compliance Program requirements at the time construction contracts are executed and/or construction commenced.

Application No:	55/61630-00-001	Industry Sector:	Health Science and Medical
County:	Contra Costa		Technology
Applicant:	Acalanes Union High	Pathway(s):	Patient Care
Site Name:	Las Lomas High		

|--|

<u>GRANT DATA</u>

Type of Project:	New Construction	Eligible Project Costs (50%)	
Reservation of Funds:	Yes	Construction:	\$1,410,621.00
Loan Requested:	No	Equipment:	150,410.00
Qualifying SFP Project:	N/A	Site Development:	54,211.00
Number of CTE Classrooms:	1	SFP Deduction:	0.00
SFP Classroom Allowance		Total State Share (50%)	1,615,242.00
Deduction:	N/A	District Share (50%)	1,615,242.00
		Total Project Costs	\$3,230,484.00

PROJECT FINANCIING

	Fund Code	Proposition	
<u>State Share (50%)</u> This Project	951-600	51	\$1,615,242.00
<u>District Share (50%)</u> Cash Contribution State Loan			1,615,242.00
Total Project Cost			\$3,230,484.00

Funding Source(s): Proposition 51 Bonds/2016-Nov.

Pursuant to the Board's action on March 11, 2009, this application is presented for unfunded approval and placement on the Unfunded List (Lack of AB 55 Loans). This approval does not constitute a guarantee or commitment of future State funding.

Pursuant to School Facility Program Regulation Section 1859.90.4, the applicant is required to submit a signed Grant Agreement for the project prior to or concurrent with a request for the release of funds.

Pursuant to School Facility Program Regulation Section 1859.199, the State portion of any and all project savings realized from the funding of a Career Technical Education Facilities Program project must be returned to the State.

The Applicant shall ensure that it is in compliance with all applicable laws, regulations and certifications it made on the program forms.

The Applicant is responsible for ensuring that the project is compliant with Prevailing Wage Monitoring and/or Labor Compliance Program requirements at the time construction contracts are executed and/or construction commenced.

Application No:	55/72686-00-003	Site Name:	Esparto High
County:	Yolo	Industry Sector:	Hospitality, Tourism, and Recreation
Applicant:	Esparto Unified	Pathway(s):	Food Service and Hospitality

PROJECT DA	TA	<u>GRANT DATA</u>	
Type of Project:	New Construction	Eligible Project Costs (50%)	
Reservation of Funds:	Yes	Construction:	\$ 969,110.00
Loan Requested:	No	Equipment:	41,023.00
Qualifying SFP Project:	N/A	Site Development:	208,000.00
Number of CTE Classrooms:	1	Project Assistance:	7,615.00
SFP Classroom Allowance		SFP Deduction:	0.00
Deduction:	N/A	Total State Share (50%)	1,225,748.00
		District Share (50%)	1,225,748.00
		Total Project Costs	\$ 2,451,496.00

PROJECT FINANCIING

	Fund Code	Proposition	
<u>State Share (50%)</u> This Project	951-600	51	\$ 1,225,748.00
<u>District Share (50%)</u> Cash Contribution State Loan			1,225,748.00
Total Project Cost		—	\$ 2,451,496.00

Funding Source(s): Proposition 51 Bonds/2016-Nov.

Pursuant to the Board's action on March 11, 2009, this application is presented for unfunded approval and placement on the Unfunded List (Lack of AB 55 Loans). This approval does not constitute a guarantee or commitment of future State funding.

Pursuant to School Facility Program Regulation Section 1859.90.4, the applicant is required to submit a signed Grant Agreement for the project prior to or concurrent with a request for the release of funds.

Pursuant to School Facility Program Regulation Section 1859.199, the State portion of any and all project savings realized from the funding of a Career Technical Education Facilities Program project must be returned to the State.

The Applicant shall ensure that it is in compliance with all applicable laws, regulations and certifications it made on the program forms.

The Applicant is responsible for ensuring that the project is compliant with Prevailing Wage Monitoring and/or Labor Compliance Program requirements at the time construction contracts are executed and/or construction commenced.

Application No: County: Applicant: Site Name:	55/73437-00-006 Los Angeles Compton Unified Compton High		Industry Sector: Pathway(s):	Information and Communication Technologies Software and Systems Development
	PROJECT DATA		Fligible Dreiget (GRANT DATA
Type of Project:	: I	New Construction	Eligible Project C	
Reservation of I	Funds:	Yes	Construction:	\$556,894.00
Loan Requested	d:	No	Equipment:	67,158.00
Qualifying SFP		N/A	Site Developmen	t: 0.00
Number of CTE	•	1	SFP Deduction:	0.00
SFP Classroom	Allowance		Total State Share	e (50%) 624,052.00
Deduction:		N/A	District Share (50	0%) 624,052.00
			Total Project Cos	sts \$1,248,104.00
PROJECT FINANCIING Fund Code Proposition				
<u>State Share (50</u> This Project	<u>951-</u>	-600 51	\$624,052.00	
District Share (<u>(50%)</u>			

Cash Contribution624,052.00State Loan\$1,248,104.00Total Project Cost\$1,248,104.00

Funding Source(s): Proposition 51 Bonds/2016-Nov.

Pursuant to the Board's action on March 11, 2009, this application is presented for unfunded approval and placement on the Unfunded List (Lack of AB 55 Loans). This approval does not constitute a guarantee or commitment of future State funding.

Pursuant to School Facility Program Regulation Section 1859.90.4, the applicant is required to submit a signed Grant Agreement for the project prior to or concurrent with a request for the release of funds.

Pursuant to School Facility Program Regulation Section 1859.199, the State portion of any and all project savings realized from the funding of a Career Technical Education Facilities Program project must be returned to the State.

The Applicant shall ensure that it is in compliance with all applicable laws, regulations and certifications it made on the program forms.

The Applicant is responsible for ensuring that the project is compliant with Prevailing Wage Monitoring and/or Labor Compliance Program requirements at the time construction contracts are executed and/or construction commenced.

Application No:	59/68346-00-002	Site Name:	La Costa Canyon High
County:	San Diego	Industry Sector	: Hospitality, Tourism, and Recreation
Applicant:	San Dieguito Union High	Pathway(s):	Food Service and Hospitality

PROJECT DATA		GRANT DATA	
Type of Project:	Modernization	Eligible Project Costs (50%)	
Reservation of Funds:	Yes	Construction:	\$643,097.00
Loan Requested:	No	Equipment:	30,763.00
Qualifying SFP Project:	N/A	Site Development:	0.00
Number of CTE Classrooms:	1	Total State Share (50%)	673,860.00
SFP Classroom Allowance		District Share (50%)	673,860.00
Deduction:	N/A	Total Project Costs	\$1,347,720.00

PROJECT FINANCIING

	Fund Code	Proposition	
<u>State Share (50%)</u> This Project	951-600	51	\$673,860.00
<u>District Share (50%)</u> Cash Contribution			673,860.00
State Loan			0.00
Total Project Cost			\$1,347,720.00

Funding Source(s): Proposition 51 Bonds/2016-Nov.

Pursuant to the Board's action on March 11, 2009, this application is presented for unfunded approval and placement on the Unfunded List (Lack of AB 55 Loans). This approval does not constitute a guarantee or commitment of future State funding.

Pursuant to School Facility Program Regulation Section 1859.90.4, the applicant is required to submit a signed Grant Agreement for the project prior to or concurrent with a request for the release of funds.

Pursuant to School Facility Program Regulation Section 1859.199, the State portion of any and all project savings realized from the funding of a Career Technical Education Facilities Program project must be returned to the State.

The Applicant shall ensure that it is in compliance with all applicable laws, regulations and certifications it made on the program forms.

The Applicant is responsible for ensuring that the project is compliant with Prevailing Wage Monitoring and/or Labor Compliance Program requirements at the time construction contracts are executed and/or construction commenced.

Application No:	59/75234-00-003	Site Name:	Tranquillity High
County:	Fresno	Industry Sector:	Agriculture and Natural Resources
Applicant:	Golden Plains Unified	Pathway(s):	Agricultural Mechanics; Animal Science

PROJECT DATA

<u>GRANT DATA</u>

Type of Project:	Modernization	Eligible Project Costs (50%)	
Reservation of Funds:	Yes	Construction:	\$1,399,000.00
Loan Requested:	No	Equipment:	101,000.00
Qualifying SFP Project:	N/A	Site Development:	0.00
Number of CTE Classrooms:	3	SFP Deduction:	0.00
SFP Classroom Allowance		Total State Share (50%)	1,500,000.00
Deduction:	N/A	District Share (50%)	1,500,000.00
		Total Project Costs	\$3,000,000.00

PROJECT FINANCIING

	Fund Code	Proposition	
<u>State Share (50%)</u> This Project	951-600	51	\$1,500,000.00
<u>District Share (50%)</u> Cash Contribution State Loan			1,500,000.00
Total Project Cost			\$3,000,000.00

Funding Source(s): Proposition 51 Bonds/2016-Nov.

Pursuant to the Board's action on March 11, 2009, this application is presented for unfunded approval and placement on the Unfunded List (Lack of AB 55 Loans). This approval does not constitute a guarantee or commitment of future State funding.

Pursuant to School Facility Program Regulation Section 1859.90.4, the applicant is required to submit a signed Grant Agreement for the project prior to or concurrent with a request for the release of funds.

Pursuant to School Facility Program Regulation Section 1859.199, the State portion of any and all project savings realized from the funding of a Career Technical Education Facilities Program project must be returned to the State.

The Applicant shall ensure that it is in compliance with all applicable laws, regulations and certifications it made on the program forms.

The Applicant is responsible for ensuring that the project is compliant with Prevailing Wage Monitoring and/or Labor Compliance Program requirements at the time construction contracts are executed and/or construction commenced.

Application No:	55/76869-00-007	Site Name:	Da Vinci Communications High
County:	Los Angeles	Industry Sector:	Marketing, Sales, and Services
Applicant:	Wiseburn Unified	Pathway:	Marketing

PROJECT DAT	<u>A</u>	<u>GRANT DATA</u>	
Type of Project:	New Construction	Eligible Project Costs (50%)	
Reservation of Funds:	Yes	Construction:	\$83,649.00
Loan Requested:	No	Equipment:	25,232.00
Qualifying SFP Project:	N/A	Site Development:	0.00
Number of CTE Classrooms:	1	SFP Deduction:	0.00
SFP Classroom Allowance		Total State Share (50%)	108,881.00
Deduction:	N/A	District Share (50%)	108,881.00
		Total Project Costs	\$217,762.00

PROJECT FINANCIING

	Fund Code	Proposition	
<u>State Share (50%)</u> This Project	951-600	51	\$108,881.00
<u>District Share (50%)</u> Cash Contribution State Loan			108,881.00
Total Project Cost			\$217,762.00

Funding Source(s): Proposition 51 Bonds/2016-Nov.

Pursuant to the Board's action on March 11, 2009, this application is presented for unfunded approval and placement on the Unfunded List (Lack of AB 55 Loans). This approval does not constitute a guarantee or commitment of future State funding.

Pursuant to School Facility Program Regulation Section 1859.90.4, the applicant is required to submit a signed Grant Agreement for the project prior to or concurrent with a request for the release of funds.

Pursuant to School Facility Program Regulation Section 1859.199, the State portion of any and all project savings realized from the funding of a Career Technical Education Facilities Program project must be returned to the State.

The Applicant shall ensure that it is in compliance with all applicable laws, regulations and certifications it made on the program forms.

The Applicant is responsible for ensuring that the project is compliant with Prevailing Wage Monitoring and/or Labor Compliance Program requirements at the time construction contracts are executed and/or construction commenced.

Application No:	59/68338-00-029	Site Name:	Mira Mesa Senior High
County:	San Diego	Industry Sector:	Engineering and Architecture
Applicant:	San Diego Unified	Pathway(s):	Engineering Technology

PROJECT DATA	<u>\</u>	<u>GRANT DATA</u>	
Type of Project:	Modernization	Eligible Project Costs (50%)	
Reservation of Funds:	Yes	Construction:	\$953,877.00
Loan Requested:	No	Equipment:	81,103.00
Qualifying SFP Project:	N/A	Site Development:	0.00
Number of CTE Classrooms:	1	SFP Deduction:	0.00
SFP Classroom Allowance		Total State Share (50%)	1,034,980.00
Deduction:	N/A	District Share (50%)	1,034,980.00
		Total Project Costs	\$2,069,960.00

PROJECT FINANCIING

	Fund Code	Proposition	
State Share (50%)		-	
This Project	951-600	51	\$1,034,980.00
District Share (50%)			
Cash Contribution			1,034,980.00
Total Project Cost			\$2,069,960.00

Funding Source(s): Proposition 51 Bonds/2016-Nov.

Pursuant to the Board's action on March 11, 2009, this application is presented for unfunded approval and placement on the Unfunded List (Lack of AB 55 Loans). This approval does not constitute a guarantee or commitment of future State funding.

Pursuant to School Facility Program Regulation Section 1859.90.4, the applicant is required to submit a signed Grant Agreement for the project prior to or concurrent with a request for the release of funds.

Pursuant to School Facility Program Regulation Section 1859.199, the State portion of any and all project savings realized from the funding of a Career Technical Education Facilities Program project must be returned to the State.

The Applicant shall ensure that it is in compliance with all applicable laws, regulations and certifications it made on the program forms.

The Applicant is responsible for ensuring that the project is compliant with Prevailing Wage Monitoring and/or Labor Compliance Program requirements at the time construction contracts are executed and/or construction commenced.

Application No: County: Applicant: Site Name:	55/62364-00-001 Fresno Parlier Unified Parlier High	Industry Sector: Pathway(s):	Health Science and Medical Technology Patient Care
	PROJECT DATA		<u>GRANT DATA</u>

Type of Project:	New Construction	Eligible Project Costs (50%)	
Reservation of Funds:	Yes	Construction:	\$1,327,653.00
Loan Requested:	No	Equipment:	67,412.00
Qualifying SFP Project:	N/A	Site Development:	200,320.00
Number of CTE Classrooms:	2	SFP Deduction:	0.00
SFP Classroom Allowance		Total State Share (50%)	1,595,385.00
Deduction:	N/A	District Share (50%)	1,595,385.00
		Total Project Costs	\$3,190,770.00

PROJECT FINANCIING

	Fund Code	Proposition	
<u>State Share (50%)</u> This Project	951-600	51	\$1,595,385.00
<u>District Share (50%)</u> Cash Contribution State Loan			1,595,385.00
Total Project Cost			\$3,190,770.00

Funding Source(s): Proposition 51 Bonds/2016-Nov.

Pursuant to the Board's action on March 11, 2009, this application is presented for unfunded approval and placement on the Unfunded List (Lack of AB 55 Loans). This approval does not constitute a guarantee or commitment of future State funding.

Pursuant to School Facility Program Regulation Section 1859.90.4, the applicant is required to submit a signed Grant Agreement for the project prior to or concurrent with a request for the release of funds.

Pursuant to School Facility Program Regulation Section 1859.199, the State portion of any and all project savings realized from the funding of a Career Technical Education Facilities Program project must be returned to the State.

The Applicant shall ensure that it is in compliance with all applicable laws, regulations and certifications it made on the program forms.

The Applicant is responsible for ensuring that the project is compliant with Prevailing Wage Monitoring and/or Labor Compliance Program requirements at the time construction contracts are executed and/or construction commenced.

Application No:	55/76869-00-006	Site Name:	Da Vinci Communications High
County:	Los Angeles	Industry Sector:	Information and Communication
Applicant:	Wiseburn Unified		Technologies
		Pathway:	Software and Systems Development

PROJECT DATA

<u>GRANT DATA</u>

Type of Project:	New Construction	Eligible Project Costs (50%)	
Reservation of Funds:	Yes	Construction:	\$103,132.00
Loan Requested:	No	Equipment:	50,001.00
Qualifying SFP Project:	N/A	Site Development:	0.00
Number of CTE Classrooms:	1	SFP Deduction:	0.00
SFP Classroom Allowance		Total State Share (50%)	153,133.00
Deduction:	N/A	District Share (50%)	153,133.00
		Total Project Costs	\$306,266.00

PROJECT FINANCIING

	Fund Code	Proposition	
<u>State Share (50%)</u> This Project	951-600	51	\$153,133.00
<u>District Share (50%)</u> Cash Contribution			153,133.00
State Loan Total Project Cost			\$306,266.00

Funding Source(s): Proposition 51 Bonds/2016-Nov.

Pursuant to the Board's action on March 11, 2009, this application is presented for unfunded approval and placement on the Unfunded List (Lack of AB 55 Loans). This approval does not constitute a guarantee or commitment of future State funding.

Pursuant to School Facility Program Regulation Section 1859.90.4, the applicant is required to submit a signed Grant Agreement for the project prior to or concurrent with a request for the release of funds.

Pursuant to School Facility Program Regulation Section 1859.199, the State portion of any and all project savings realized from the funding of a Career Technical Education Facilities Program project must be returned to the State.

The Applicant shall ensure that it is in compliance with all applicable laws, regulations and certifications it made on the program forms.

The Applicant is responsible for ensuring that the project is compliant with Prevailing Wage Monitoring and/or Labor Compliance Program requirements at the time construction contracts are executed and/or construction commenced.

Application No:	55/75523-00-006	Site Name:	Monache High
County:	Tulare	Industry Sector:	Agriculture and Natural Resources
Applicant:	Porterville Unified	Pathway(s):	Agricultural Mechanics

PROJECT DAT	A	<u>GRANT DATA</u>	
Type of Project:	New Construction	Eligible Project Costs (50%)	
Reservation of Funds:	Yes	Construction:	\$2,510,465.00
Loan Requested:	No	Equipment:	189,563.00
Qualifying SFP Project:	N/A	Site Development:	299,972.00
Number of CTE Classrooms:	3	SFP Deduction:	0.00
SFP Classroom Allowance		Total State Share (50%)	3,000,000.00
Deduction:	N/A	District Share (50%)	3,000,000.00
		Total Project Costs	\$6,000,000.00

PROJECT FINANCIING

	Fund Code	Proposition	
<u>State Share (50%)</u> This Project	951-600	51	\$3,000,000.00
<u>District Share (50%)</u> Cash Contribution State Loan			3,000,000.00
Total Project Cost		—	\$6,000,000.00

Funding Source(s): Proposition 51 Bonds/2016-Nov.

Pursuant to the Board's action on March 11, 2009, this application is presented for unfunded approval and placement on the Unfunded List (Lack of AB 55 Loans). This approval does not constitute a guarantee or commitment of future State funding.

Pursuant to School Facility Program Regulation Section 1859.90.4, the applicant is required to submit a signed Grant Agreement for the project prior to or concurrent with a request for the release of funds.

Pursuant to School Facility Program Regulation Section 1859.199, the State portion of any and all project savings realized from the funding of a Career Technical Education Facilities Program project must be returned to the State.

The Applicant shall ensure that it is in compliance with all applicable laws, regulations and certifications it made on the program forms.

The Applicant is responsible for ensuring that the project is compliant with Prevailing Wage Monitoring and/or Labor Compliance Program requirements at the time construction contracts are executed and/or construction commenced.

Application No:	55/10116-00-001	Site Name:	William Finch
County:	Glenn	Industry Sector:	Arts, Media, and Entertainment
Applicant:	Glenn County Office of Education	Pathway(s):	Design, Visual, and Media Arts

PROJECT DAT	A	<u>GRANT DATA</u>	
Type of Project:	New Construction	Eligible Project Costs (50%)	
Reservation of Funds:	Yes	Construction:	\$900,794.00
Loan Requested:	No	Equipment:	0.00
Qualifying SFP Project:	N/A	Site Development:	172,669.00
Number of CTE Classrooms:	2	SFP Deduction:	0.00
SFP Classroom Allowance		Total State Share (50%)	1,073,463.00
Deduction:	N/A	District Share (50%)	1,073,463.00
		Total Project Costs	\$2,146,926.00

PROJECT FINANCIING

	Fund Code	Proposition	
<u>State Share (50%)</u> This Project	951-600	51	\$1,073,463.00
District Share (50%)			
Cash Contribution			1,073,463.00
State Loan			0.00
Total Project Cost		_	\$2,146,926.00

Funding Source(s): Proposition 51 Bonds/2016-Nov.

Pursuant to the Board's action on March 11, 2009, this application is presented for unfunded approval and placement on the Unfunded List (Lack of AB 55 Loans). This approval does not constitute a guarantee or commitment of future State funding.

Pursuant to School Facility Program Regulation Section 1859.90.4, the applicant is required to submit a signed Grant Agreement for the project prior to or concurrent with a request for the release of funds.

Pursuant to School Facility Program Regulation Section 1859.199, the State portion of any and all project savings realized from the funding of a Career Technical Education Facilities Program project must be returned to the State.

The Applicant shall ensure that it is in compliance with all applicable laws, regulations and certifications it made on the program forms.

The Applicant is responsible for ensuring that the project is compliant with Prevailing Wage Monitoring and/or Labor Compliance Program requirements at the time construction contracts are executed and/or construction commenced.

GRANT DATA

APPLICANT DATA

Application No:	55/68452-00-006	Industry Sector:	Building and Construction
County:	San Diego	Pathway(s):	Residential and Commercial
Applicant:	Vista Unified		Construction
Site Name:	Rancho Buena Vista High		

FROJECT DA			
Type of Project:	New Construction	Eligible Project Costs (50%)	
Reservation of Funds:	Yes	Construction:	\$1,339,592.00
Loan Requested:	No	Equipment:	35,322.00
Qualifying SFP Project:	N/A	Site Development:	0.00
Number of CTE Classrooms:	2	SFP Deduction:	0.00
SFP Classroom Allowance		Total State Share (50%)	1,374,914.00
Deduction:	N/A	District Share (50%)	1,374,914.00
		Total Project Costs	\$2,749,828.00

PROJECT FINANCIING

	Fund Code	Proposition	
<u>State Share (50%)</u> This Project	951-600	51	\$1,374,914.00
<u>District Share (50%)</u> Cash Contribution State Loan			1,374,914.00
Total Project Cost		_	\$2,749,828.00

Funding Source(s): Proposition 51 Bonds/2016-Nov.

PROJECT DATA

Pursuant to the Board's action on March 11, 2009, this application is presented for unfunded approval and placement on the Unfunded List (Lack of AB 55 Loans). This approval does not constitute a guarantee or commitment of future State funding.

Pursuant to School Facility Program Regulation Section 1859.90.4, the applicant is required to submit a signed Grant Agreement for the project prior to or concurrent with a request for the release of funds.

Pursuant to School Facility Program Regulation Section 1859.199, the State portion of any and all project savings realized from the funding of a Career Technical Education Facilities Program project must be returned to the State.

The Applicant shall ensure that it is in compliance with all applicable laws, regulations and certifications it made on the program forms.

The Applicant is responsible for ensuring that the project is compliant with Prevailing Wage Monitoring and/or Labor Compliance Program requirements at the time construction contracts are executed and/or construction commenced.

Application No:	59/68346-00-003	Site Name:	Torrey Pines High
County:	San Diego	Industry Sector:	Engineering and Architecture
Applicant:	San Dieguito Union High	Pathway(s):	Engineering Design

PROJECT DATA		GRANT DATA		
Type of Project:	Modernization	Eligible Project Costs (50%)		
Reservation of Funds:	Yes	Construction:	\$953,955.00	
Loan Requested:	No	Equipment:	113,880.00	
Qualifying SFP Project:	N/A	Site Development:	0.00	
Number of CTE Classrooms:	1	Total State Share (50%)	1,067,835.00	
SFP Classroom Allowance		District Share (50%)	1,067,835.00	
Deduction:	N/A	Total Project Costs	\$2,135,670.00	

PROJECT FINANCIING

	Fund Code	Proposition	
<u>State Share (50%)</u> This Project	951-600	51	\$1,067,835.00
District Share (50%) Cash Contribution State Loan		_	1,067,835.00 0.00
Total Project Cost			\$2,135,670.00

Funding Source(s): Proposition 51 Bonds/2016-Nov.

Pursuant to the Board's action on March 11, 2009, this application is presented for unfunded approval and placement on the Unfunded List (Lack of AB 55 Loans). This approval does not constitute a guarantee or commitment of future State funding.

Pursuant to School Facility Program Regulation Section 1859.90.4, the applicant is required to submit a signed Grant Agreement for the project prior to or concurrent with a request for the release of funds.

Pursuant to School Facility Program Regulation Section 1859.199, the State portion of any and all project savings realized from the funding of a Career Technical Education Facilities Program project must be returned to the State.

The Applicant shall ensure that it is in compliance with all applicable laws, regulations and certifications it made on the program forms.

The Applicant is responsible for ensuring that the project is compliant with Prevailing Wage Monitoring and/or Labor Compliance Program requirements at the time construction contracts are executed and/or construction commenced.

Application No:	55/70706-00-001	Site Name:	Geyserville New Tech Academy
County:	Sonoma	Industry Sector:	Agriculture and Natural Resources
Applicant:	Geyserville Unified	Pathway(s):	Agricultural Mechanics, Agriscience

PROJECT DA	<u>ГА</u>	<u>GRANT DATA</u>	
Type of Project:	New Construction	Eligible Project Costs (50%)	
Reservation of Funds:	Yes	Construction:	\$ 1,286,361.00
Loan Requested:	No	Equipment:	217,970.00
Qualifying SFP Project:	N/A	Site Development:	494,094.00
Number of CTE Classrooms:	3	Project Assistance:	7,615.00
SFP Classroom Allowance		SFP Deduction:	0.00
Deduction:	N/A	Total State Share (50%)	2,006,040.00
		District Share (50%)	2,006,040.00
		Total Project Costs	\$ 4,012,080.00

PROJECT FINANCIING

	Fund Code	Proposition	
<u>State Share (50%)</u> This Project	951-600	51	\$ 2,006,040.00
District Share (50%) Cash Contribution			2,006,040.00
State Loan Total Project Cost		-	\$ 4,012,080.00

Funding Source(s): Proposition 51 Bonds/2016-Nov.

Pursuant to the Board's action on March 11, 2009, this application is presented for unfunded approval and placement on the Unfunded List (Lack of AB 55 Loans). This approval does not constitute a guarantee or commitment of future State funding.

Pursuant to School Facility Program Regulation Section 1859.90.4, the applicant is required to submit a signed Grant Agreement for the project prior to or concurrent with a request for the release of funds.

Pursuant to School Facility Program Regulation Section 1859.199, the State portion of any and all project savings realized from the funding of a Career Technical Education Facilities Program project must be returned to the State.

The Applicant shall ensure that it is in compliance with all applicable laws, regulations and certifications it made on the program forms.

The Applicant is responsible for ensuring that the project is compliant with Prevailing Wage Monitoring and/or Labor Compliance Program requirements at the time construction contracts are executed and/or construction commenced.

Application No:	55/64774-00-001	Site Name:	Marco Antonio Firebaugh High
County:	Los Angeles	Industry Sector:	Health Science & Medical Tech
Applicant:	Lynwood Unified	Pathway(s):	Patient Care

PROJECT DA	<u>ГА</u>	GRANT DATA	
Type of Project:	New Construction	Eligible Project Costs (50%)	
Reservation of Funds:	Yes	Construction:	\$345,527.00
Loan Requested:	No	Equipment:	114,134.00
Qualifying SFP Project:	N/A	Site Development:	140,339.00
Number of CTE Classrooms:	1	SFP Deduction:	0.00
SFP Classroom Allowance		Total State Share (50%)	600,000.00
Deduction:	N/A	District Share (50%)	600,000.00
		Total Project Costs	\$1,200,000.00

PROJECT FINANCIING

	Fund Code	Proposition	
<u>State Share (50%)</u> This Project	951-600	51	\$600,000.00
District Share (50%) Cash Contribution			600,000.00
State Loan Total Project Cost		—	\$1,200,000.00

Funding Source(s): Proposition 51 Bonds/2016-Nov.

Pursuant to the Board's action on March 11, 2009, this application is presented for unfunded approval and placement on the Unfunded List (Lack of AB 55 Loans). This approval does not constitute a guarantee or commitment of future State funding.

Pursuant to School Facility Program Regulation Section 1859.90.4, the applicant is required to submit a signed Grant Agreement for the project prior to or concurrent with a request for the release of funds.

Pursuant to School Facility Program Regulation Section 1859.199, the State portion of any and all project savings realized from the funding of a Career Technical Education Facilities Program project must be returned to the State.

The Applicant shall ensure that it is in compliance with all applicable laws, regulations and certifications it made on the program forms.

The Applicant is responsible for ensuring that the project is compliant with Prevailing Wage Monitoring and/or Labor Compliance Program requirements at the time construction contracts are executed and/or construction commenced.

Application No:	59/68338-00-024	Site Name:	Serra Senior High
County:	San Diego	Industry Sector:	Arts, Media, and Entertainment
Applicant:	San Diego Unified	Pathway(s):	Design, Visual, and Media Arts

PROJECT DATA	<u>N</u>	<u>GRANT DATA</u>	
Type of Project:	Modernization	Eligible Project Costs (50%)	
Reservation of Funds:	Yes	Construction:	\$1,085,765.00
Loan Requested:	No	Equipment:	84,296.00
Qualifying SFP Project:	N/A	Site Development:	0.00
Number of CTE Classrooms:	1	SFP Deduction:	0.00
SFP Classroom Allowance		Total State Share (50%)	1,170,061.00
Deduction:	N/A	District Share (50%)	1,170,061.00
		Total Project Costs	\$2,340,122.00

PROJECT FINANCIING

	Fund Code	Proposition	
<u>State Share (50%)</u> This Project	951-600	51	\$1,170,061.00
<u>District Share (50%)</u> Cash Contribution			1,170,061.00
State Loan			0.00
Total Project Cost		—	\$2,340,122.00

Funding Source(s): Proposition 51 Bonds/2016-Nov.

Pursuant to the Board's action on March 11, 2009, this application is presented for unfunded approval and placement on the Unfunded List (Lack of AB 55 Loans). This approval does not constitute a guarantee or commitment of future State funding.

Pursuant to School Facility Program Regulation Section 1859.90.4, the applicant is required to submit a signed Grant Agreement for the project prior to or concurrent with a request for the release of funds.

Pursuant to School Facility Program Regulation Section 1859.199, the State portion of any and all project savings realized from the funding of a Career Technical Education Facilities Program project must be returned to the State.

The Applicant shall ensure that it is in compliance with all applicable laws, regulations and certifications it made on the program forms.

The Applicant is responsible for ensuring that the project is compliant with Prevailing Wage Monitoring and/or Labor Compliance Program requirements at the time construction contracts are executed and/or construction commenced.

Application No:	59/61820-00-002	Site Name:	Del Norte High
County:	Del Norte	Industry Sector:	Manufacturing and Product
Applicant:	Del Norte County Unified		Development
		Pathway:	Welding and Materials Joining

<u>GRANT DATA</u>

Modernization	Eligible Project Costs (50%)	
Yes	Construction:	\$183,311.00
No	Equipment:	0.00
58/61820-00-008	Site Development:	0.00
2	SFP Deduction:	0.00
	Total State Share (50%)	183,311.00
N/A	District Share (50%)	183,311.00
	Total Project Costs	\$366,622.00
	Yes No 58/61820-00-008 2	YesConstruction:NoEquipment:58/61820-00-008Site Development:2SFP Deduction:Total State Share (50%)District Share (50%)

PROJECT FINANCIING

	Fund Code	Proposition	
<u>State Share (50%)</u> This Project	951-600	51	\$183,311.00
<u>District Share (50%)</u> Cash Contribution State Loan			183,311.00
Total Project Cost		—	\$366,622.00

Funding Source(s): Proposition 51 Bonds/2016-Nov.

PROJECT DATA

Pursuant to the Board's action on March 11, 2009, this application is presented for unfunded approval and placement on the Unfunded List (Lack of AB 55 Loans). This approval does not constitute a guarantee or commitment of future State funding.

Pursuant to School Facility Program Regulation Section 1859.90.4, the applicant is required to submit a signed Grant Agreement for the project prior to or concurrent with a request for the release of funds.

Pursuant to School Facility Program Regulation Section 1859.199, the State portion of any and all project savings realized from the funding of a Career Technical Education Facilities Program project must be returned to the State.

The Applicant shall ensure that it is in compliance with all applicable laws, regulations and certifications it made on the program forms.

The Applicant is responsible for ensuring that the project is compliant with Prevailing Wage Monitoring and/or Labor Compliance Program requirements at the time construction contracts are executed and/or construction commenced.

The Applicant has requested a Reservation of Funds. Pursuant to School Facility Program Regulation Section 1859.197, the Applicant is required to submit the California Department of Education plan approval and the Division of the State Architect approved plans and specifications to the Office of Public School Construction within 12 months of receiving an Apportionment. If this requirement is not met, the Apportionment will be rescinded without further Board action.

Pursuant to SFP Regulation Sections 1859.193 and 1859.193.1, the District has combined this application with a qualifying SFP application. If the SFP project apportionment is rescinded, this apportionment must also be rescinded.

Application No:	55/68452-00-005	Industry Sector:	Manufacturing and Product
County:	San Diego		Development
Applicant:	Vista Unified	Pathway(s):	Machining and Forming
Site Name:	Rancho Buena Vista High		Technologies

PROJECT DATA

<u>GRANT DATA</u>

Type of Project:	New Construction	<u>Eligible Project Costs (50%)</u>	
Reservation of Funds:	Yes	Construction:	\$1,339,592.00
Loan Requested:	No	Equipment:	35,322.00
Qualifying SFP Project:	N/A	Site Development:	0.00
Number of CTE Classrooms:	2	SFP Deduction:	0.00
SFP Classroom Allowance		Total State Share (50%)	1,374,914.00
Deduction:	N/A	District Share (50%)	1,374,914.00
		Total Project Costs	\$2,749,828.00

PROJECT FINANCIING

	Fund Code	Proposition	
<u>State Share (50%)</u> This Project	951-600	51	\$1,374,914.00
<u>District Share (50%)</u> Cash Contribution			1,374,914.00
State Loan Total Project Cost		—	\$2,749,828.00

Funding Source(s): Proposition 51 Bonds/2016-Nov.

Pursuant to the Board's action on March 11, 2009, this application is presented for unfunded approval and placement on the Unfunded List (Lack of AB 55 Loans). This approval does not constitute a guarantee or commitment of future State funding.

Pursuant to School Facility Program Regulation Section 1859.90.4, the applicant is required to submit a signed Grant Agreement for the project prior to or concurrent with a request for the release of funds.

Pursuant to School Facility Program Regulation Section 1859.199, the State portion of any and all project savings realized from the funding of a Career Technical Education Facilities Program project must be returned to the State.

The Applicant shall ensure that it is in compliance with all applicable laws, regulations and certifications it made on the program forms.

The Applicant is responsible for ensuring that the project is compliant with Prevailing Wage Monitoring and/or Labor Compliance Program requirements at the time construction contracts are executed and/or construction commenced.

GRANT DATA

APPLICANT DATA

Application No:	59/68338-00-033	Industry Sector:	Health Science and Medical
County:	San Diego		Technology
Applicant:	San Diego Unified	Pathway(s):	Patient Care
Site Name:	Hoover Senior High		

	2		
Type of Project:	Modernization	Eligible Project Costs (50%)	
Reservation of Funds:	Yes	Construction:	\$902,685.00
Loan Requested:	No	Equipment:	59,577.00
Qualifying SFP Project:	N/A	Site Development:	0.00
Number of CTE Classrooms:	1	SFP Deduction:	0.00
SFP Classroom Allowance		Total State Share (50%)	962,262.00
Deduction:	N/A	District Share (50%)	962,262.00
		Total Project Costs	\$1,924,524.00

PROJECT FINANCIING

	Fund Code	Proposition	
<u>State Share (50%)</u> This Project	951-600	51	\$ 962,262.00
District Share (50%)			
Cash Contribution			962,262.00
State Loan			0.00
Total Project Cost			\$1,924,524.00

Funding Source(s): Proposition 51 Bonds/2016-Nov.

PROJECT DATA

Pursuant to the Board's action on March 11, 2009, this application is presented for unfunded approval and placement on the Unfunded List (Lack of AB 55 Loans). This approval does not constitute a guarantee or commitment of future State funding.

Pursuant to School Facility Program Regulation Section 1859.90.4, the applicant is required to submit a signed Grant Agreement for the project prior to or concurrent with a request for the release of funds.

Pursuant to School Facility Program Regulation Section 1859.199, the State portion of any and all project savings realized from the funding of a Career Technical Education Facilities Program project must be returned to the State.

The Applicant shall ensure that it is in compliance with all applicable laws, regulations and certifications it made on the program forms.

The Applicant is responsible for ensuring that the project is compliant with Prevailing Wage Monitoring and/or Labor Compliance Program requirements at the time construction contracts are executed and/or construction commenced.

Application No:	55/75523-00-007	Site Name:	Strathmore High
County:	Tulare	Industry Sector:	Agriculture and Natural Resources
Applicant:	Porterville Unified	Pathway:	Plant and Soil Science

PROJECT DAT	<u>ГА</u>	<u>GRANT DATA</u>	
Type of Project:	New Construction	Eligible Project Costs (50%)	
Reservation of Funds:	Yes	Construction:	\$2,890,808.00
Loan Requested:	No	Equipment:	54,977.00
Qualifying SFP Project:	N/A	Site Development:	54,215.00
Number of CTE Classrooms:	8	SFP Deduction:	0.00
SFP Classroom Allowance		Total State Share (50%)	3,000,000.00
Deduction:	N/A	District Share (50%)	3,000,000.00
		Total Project Costs	\$6,000,000.00

PROJECT FINANCIING

	Fund Code	Proposition	
<u>State Share (50%)</u> This Project	951-600	51	\$3,000,000.00
<u>District Share (50%)</u> Cash Contribution State Loan			3,000,000.00
Total Project Cost			\$6,000,000.00

Funding Source(s): Proposition 51 Bonds/2016-Nov.

Pursuant to the Board's action on March 11, 2009, this application is presented for unfunded approval and placement on the Unfunded List (Lack of AB 55 Loans). This approval does not constitute a guarantee or commitment of future State funding.

Pursuant to School Facility Program Regulation Section 1859.90.4, the applicant is required to submit a signed Grant Agreement for the project prior to or concurrent with a request for the release of funds.

Pursuant to School Facility Program Regulation Section 1859.199, the State portion of any and all project savings realized from the funding of a Career Technical Education Facilities Program project must be returned to the State.

The Applicant shall ensure that it is in compliance with all applicable laws, regulations and certifications it made on the program forms.

The Applicant is responsible for ensuring that the project is compliant with Prevailing Wage Monitoring and/or Labor Compliance Program requirements at the time construction contracts are executed and/or construction commenced.

Application No:	55/61796-01-005	Site Name:	De Anza Senior High
County:	Contra Costa	Industry Sector:	Public Services
Applicant:	West Contra Costa Unified	Pathway(s):	Legal Practices

GRANT DATA

Type of Project:	New Construction	Eligible Project Costs (50%)	
Reservation of Funds:	Yes	Construction:	\$976,905.00
Loan Requested:	No	Equipment:	0.00
Qualifying SFP Project:	N/A	Site Development:	371,529.00
Number of CTE Classrooms:	2	SFP Deduction:	0.00
SFP Classroom Allowance		Total State Share (50%)	1,348,434.00
Deduction:	N/A	District Share (50%)	1,348,434.00
		Total Project Costs	\$2,696,868.00

PROJECT FINANCIING

	Fund Code	Proposition	
<u>State Share (50%)</u> This Project	951-600	51	\$1,348,434.00
District Share (50%) Cash Contribution			1,348,434.00
State Loan Total Project Cost			\$2,696,868.00

Funding Source(s): Proposition 51 Bonds/2016-Nov.

PROJECT DATA

Pursuant to the Board's action on March 11, 2009, this application is presented for unfunded approval and placement on the Unfunded List (Lack of AB 55 Loans). This approval does not constitute a guarantee or commitment of future State funding.

Pursuant to School Facility Program Regulation Section 1859.90.4, the applicant is required to submit a signed Grant Agreement for the project prior to or concurrent with a request for the release of funds.

Pursuant to School Facility Program Regulation Section 1859.199, the State portion of any and all project savings realized from the funding of a Career Technical Education Facilities Program project must be returned to the State.

The Applicant shall ensure that it is in compliance with all applicable laws, regulations and certifications it made on the program forms.

The Applicant is responsible for ensuring that the project is compliant with Prevailing Wage Monitoring and/or Labor Compliance Program requirements at the time construction contracts are executed and/or construction commenced.

Application No:	59/68478-27-001	Site Name:	Marshall (Thurgood) Academic High
County:	San Francisco	Industry Sector	: Hospitality, Tourism, and Recreation
Applicant:	San Francisco Unified	Pathway(s):	Food Service and Hospitality

PROJECT DATA		<u>GRANT DATA</u>	
Type of Project:	Modernization	Eligible Project Costs (50%)	
Reservation of Funds:	Yes	Construction:	\$1,063,393.00
Loan Requested:	No	Equipment:	183,148.00
Qualifying SFP Project:	n/a	Site Development:	0.00
Number of CTE Classrooms:	1	SFP Deduction:	0.00
SFP Classroom Allowance		Total State Share (50%)	1,246,541.00
Deduction:	n/a	District Share (50%)	1,246,541.00
		Total Project Costs	\$2,493,082.00

PROJECT FINANCIING

	Fund Code	Proposition	
<u>State Share (50%)</u> This Project	951-600	51	\$1,246,541.00
<u>District Share (50%)</u> Cash Contribution			1,246,541.00
State Loan			0.00
Total Project Cost			\$2,493,082.00

Funding Source(s): Proposition 51 Bonds/2016-Nov.

Pursuant to the Board's action on March 11, 2009, this application is presented for unfunded approval and placement on the Unfunded List (Lack of AB 55 Loans). This approval does not constitute a guarantee or commitment of future State funding.

Pursuant to School Facility Program Regulation Section 1859.90.4, the applicant is required to submit a signed Grant Agreement for the project prior to or concurrent with a request for the release of funds.

Pursuant to School Facility Program Regulation Section 1859.199, the State portion of any and all project savings realized from the funding of a Career Technical Education Facilities Program project must be returned to the State.

The Applicant shall ensure that it is in compliance with all applicable laws, regulations and certifications it made on the program forms.

The Applicant is responsible for ensuring that the project is compliant with Prevailing Wage Monitoring and/or Labor Compliance Program requirements at the time construction contracts are executed and/or construction commenced.

Application No:	55/65136-00-003	Site Name:	Castaic High
County:	Los Angeles	Industry Sector:	Arts, Media, and Entertainment
Applicant:	William S. Hart Union High	Pathway(s):	Production and Managerial Arts

PROJECT DAT	<u>ГА</u>	<u>GRANT DATA</u>	
Type of Project:	New Construction	Eligible Project Costs (50%)	
Reservation of Funds:	Yes	Construction:	\$532,351.00
Loan Requested:	No	Equipment:	318,872.00
Qualifying SFP Project:	50/65136-00-012	Site Development:	0.00
Number of CTE Classrooms:	2	SFP Deduction:	(389,760.00)
SFP Classroom Allowance		Total State Share (50%)	461,463.00
Deduction:	\$389,760.00	District Share (50%)	461,463.00
		Total Project Costs	\$922,926.00

PROJECT FINANCIING

	Fund Code	Proposition	
<u>State Share (50%)</u> This Project	951-600	51	\$461,463.00
District Share (50%)			
Cash Contribution			461,463.00
State Loan			0.00
Total Project Cost		-	\$922,926.00

Funding Source(s): Proposition 51 Bonds/2016-Nov.

Pursuant to the Board's action on March 11, 2009, this application is presented for unfunded approval and placement on the Unfunded List (Lack of AB 55 Loans). This approval does not constitute a guarantee or commitment of future State funding.

Pursuant to School Facility Program Regulation Section 1859.90.4, the applicant is required to submit a signed Grant Agreement for the project prior to or concurrent with a request for the release of funds.

Pursuant to School Facility Program Regulation Section 1859.199, the State portion of any and all project savings realized from the funding of a Career Technical Education Facilities Program project must be returned to the State.

The Applicant shall ensure that it is in compliance with all applicable laws, regulations and certifications it made on the program forms.

The Applicant is responsible for ensuring that the project is compliant with Prevailing Wage Monitoring and/or Labor Compliance Program requirements at the time construction contracts are executed and/or construction commenced.

The Applicant has requested a Reservation of Funds. Pursuant to School Facility Program Regulation Section 1859.197, the Applicant is required to submit the California Department of Education plan approval and the Division of the State Architect approved plans and specifications to the Office of Public School Construction within 12 months of receiving an Apportionment. If this requirement is not met, the Apportionment will be rescinded without further Board action.

Pursuant to SFP Regulation Sections 1859.193 and 1859.193.1, the District has combined this application with a qualifying SFP application. If the SFP project apportionment is rescinded, this apportionment must also be rescinded.

Application No:	55/73924-00-002	Industry Sector:	Information and Communication
County:	Orange		Technologies
Applicant:	Los Alamitos Unified	Pathway(s):	Information Support and Services;
Site Name:	Los Alamitos High		Software and Systems Development

PROJECT DATA

<u>GRANT DATA</u>

Type of Project:	New Construction	Eligible Project Costs (50%)	
Reservation of Funds:	Yes	Construction:	\$929,410.00
Loan Requested:	No	Equipment:	137,601.00
Qualifying SFP Project:	n/a	Site Development:	105,548.00
Number of CTE Classrooms:	2	SFP Deduction:	0.00
SFP Classroom Allowance		Total State Share (50%)	1,172,559.00
Deduction:	n/a	District Share (50%)	1,172,559.00
		Total Project Costs	\$2,345,118.00

PROJECT FINANCIING

	Fund Code	Proposition	
<u>State Share (50%)</u> This Project	951-600	51	\$1,172,559.00
<u>District Share (50%)</u> Cash Contribution State Loan Total Project Cost		_	1,172,559.00 0.00 \$2,345,118.00

Funding Source(s): Proposition 51 Bonds/2016-Nov.

Pursuant to the Board's action on March 11, 2009, this application is presented for unfunded approval and placement on the Unfunded List (Lack of AB 55 Loans). This approval does not constitute a guarantee or commitment of future State funding.

Pursuant to School Facility Program Regulation Section 1859.90.4, the applicant is required to submit a signed Grant Agreement for the project prior to or concurrent with a request for the release of funds.

Pursuant to School Facility Program Regulation Section 1859.199, the State portion of any and all project savings realized from the funding of a Career Technical Education Facilities Program project must be returned to the State.

The Applicant shall ensure that it is in compliance with all applicable laws, regulations and certifications it made on the program forms.

The Applicant is responsible for ensuring that the project is compliant with Prevailing Wage Monitoring and/or Labor Compliance Program requirements at the time construction contracts are executed and/or construction commenced.

Application No:	55/75101-00-008	Site Name:	Foothill High
County:	Alameda	Industry Sector:	Health Science and Medical
Applicant:	Pleasanton Unified		Technology
		Pathway(s):	Patient Care

PROJECT DATA

<u>GRANT DATA</u>

Type of Project:	New Construction	Eligible Project Costs (50%)	
Reservation of Funds:	Yes	Construction:	\$2,800,251.00
Loan Requested:	No	Equipment:	0.00
Qualifying SFP Project:	N/A	Site Development:	199,749.00
Number of CTE Classrooms:	2	SFP Deduction:	0.00
SFP Classroom Allowance		Total State Share (50%)	3,000,000.00
Deduction:	N/A	District Share (50%)	3,000,000.00
		Total Project Costs	\$6,000,000.00

PROJECT FINANCIING

	Fund Code	Proposition	
<u>State Share (50%)</u> This Project	951-600	51	\$3,000,000.00
<u>District Share (50%)</u> Cash Contribution			3,000,000.00
State Loan Total Project Cost		_	\$6,000,000.00

Funding Source(s): Proposition 51 Bonds/2016-Nov.

Pursuant to the Board's action on March 11, 2009, this application is presented for unfunded approval and placement on the Unfunded List (Lack of AB 55 Loans). This approval does not constitute a guarantee or commitment of future State funding.

Pursuant to School Facility Program Regulation Section 1859.90.4, the applicant is required to submit a signed Grant Agreement for the project prior to or concurrent with a request for the release of funds.

Pursuant to School Facility Program Regulation Section 1859.199, the State portion of any and all project savings realized from the funding of a Career Technical Education Facilities Program project must be returned to the State.

The Applicant shall ensure that it is in compliance with all applicable laws, regulations and certifications it made on the program forms.

The Applicant is responsible for ensuring that the project is compliant with Prevailing Wage Monitoring and/or Labor Compliance Program requirements at the time construction contracts are executed and/or construction commenced.

Application No:	55/66944-00-009	Site Name:	Sierra Continuation High
County:	Placer	Industry Sector:	Public Services
Applicant:	Tahoe-Truckee Unified	Pathway(s):	Emergency Response

PROJECT DA	<u>ГА</u>	GRANT DATA	
Type of Project:	New Construction	Eligible Project Costs (50%)	
Reservation of Funds:	Yes	Construction:	\$196,473.00
Loan Requested:	No	Equipment:	18,750.00
Qualifying SFP Project:	N/A	Site Development:	45,312.00
Number of CTE Classrooms:	2	SFP Deduction:	0.00
SFP Classroom Allowance		Total State Share (50%)	260,535.00
Deduction:	N/A	District Share (50%)	260,535.00
		Total Project Costs	\$521,070.00

PROJECT FINANCIING

	Fund Code	Proposition	
<u>State Share (50%)</u> This Project	951-600	51	\$260,535.00
<u>District Share (50%)</u> Cash Contribution State Loan			260,535.00
Total Project Cost		_	\$521,070.00

Funding Source(s): Proposition 51 Bonds/2016-Nov.

Pursuant to the Board's action on March 11, 2009, this application is presented for unfunded approval and placement on the Unfunded List (Lack of AB 55 Loans). This approval does not constitute a guarantee or commitment of future State funding.

Pursuant to School Facility Program Regulation Section 1859.90.4, the applicant is required to submit a signed Grant Agreement for the project prior to or concurrent with a request for the release of funds.

Pursuant to School Facility Program Regulation Section 1859.199, the State portion of any and all project savings realized from the funding of a Career Technical Education Facilities Program project must be returned to the State.

The Applicant shall ensure that it is in compliance with all applicable laws, regulations and certifications it made on the program forms.

The Applicant is responsible for ensuring that the project is compliant with Prevailing Wage Monitoring and/or Labor Compliance Program requirements at the time construction contracts are executed and/or construction commenced.

Application No: County: Applicant: Site Name:	55/73973-00-003 Sacramento Center Joint Unified Center High	Industry Sector: Pathway(s):	Information and Communication Technologies Software and Systems Development
	PROJECT DATA		GRANT DATA

Type of Project:	New Construction	Eligible Project Costs (50%)	
Reservation of Funds:	Yes	Construction:	\$1,245,328.00
Loan Requested:	No	Equipment:	16,451.00
Qualifying SFP Project:	N/A	Site Development:	108,750.00
Number of CTE Classrooms:	1	SFP Deduction:	0.00
SFP Classroom Allowance		Total State Share (50%)	1,370,529.00
Deduction:	N/A	District Share (50%)	1,370,529.00
		Total Project Costs	\$2,741,058.00

PROJECT FINANCIING

	Fund Code	Proposition	
<u>State Share (50%)</u> This Project	951-600	51	\$1,370,529.00
<u>District Share (50%)</u> Cash Contribution State Loan			1,370,529.00
Total Project Cost		_	\$2,741,058.00

Funding Source(s): Proposition 51 Bonds/2016-Nov.

Pursuant to the Board's action on March 11, 2009, this application is presented for unfunded approval and placement on the Unfunded List (Lack of AB 55 Loans). This approval does not constitute a guarantee or commitment of future State funding.

Pursuant to School Facility Program Regulation Section 1859.90.4, the applicant is required to submit a signed Grant Agreement for the project prior to or concurrent with a request for the release of funds.

Pursuant to School Facility Program Regulation Section 1859.199, the State portion of any and all project savings realized from the funding of a Career Technical Education Facilities Program project must be returned to the State.

The Applicant shall ensure that it is in compliance with all applicable laws, regulations and certifications it made on the program forms.

The Applicant is responsible for ensuring that the project is compliant with Prevailing Wage Monitoring and/or Labor Compliance Program requirements at the time construction contracts are executed and/or construction commenced.

EMERGENCY POWERS OF THE EXECUTIVE OFFICER DURING STATES OF EMERGENCY

PURPOSE

To present the State Allocation Board (Board) with recommendations to extend and approve an amendment to previously approved emergency regulations to allow the Executive Officer of the State Allocation Board and the Office of Public School Construction (OPSC), with notification to the Board and only during the time period of the emergency proclaimed by the Governor of the State of California, to temporarily extend any deadline set forth in regulations adopted by the Board or in other rules and procedures set by the Board and/or OPSC for all programs administered by the Board.

DESCRIPTION

Executive Order N-25-20, issued on March 4, 2020, proclaimed a State of Emergency exists in California as a result of the threat of COVID-19 that added challenges for school districts that desire to submit program funding applications and meet funding requirements associated with approaching deadlines for school construction projects funded by the Board.

At the Board's March 25, 2020 Emergency Meeting, the Board adopted emergency regulations that allowed the Executive Officer Emergency Powers to temporarily extend any deadline set by the Board and/or OPSC to School Districts.

When the Executive Officer acted to do so, the Board and stakeholders were provided with notification. The regulation is only valid during the time frame of the emergency declared by the Governor on March 4, 2020 and was scheduled to be repealed after 180 days, unless subsequently acted upon by the Board.

This item seeks Board approval to broaden the Executive Officer Emergency Powers to all declared States of Emergency and removes the sunset date for the regulations.

<u>AUTHORITY</u>

See Attachment A.

STAFF ANALYSIS/STATEMENTS

Since the enactment of the Emergency Powers Regulations, staff have extended key filing deadlines and granted a number of extensions due to the state of emergency from the threat of COVID-19 and the continued impacts to school districts throughout the state.

STAFF ANALYSIS/STATEMENTS (cont.)

To date, Staff has taken the following actions:

- The deadline for Career Technical Education Facilities Program application submittals that was scheduled for April 6, 2020 was extended to June 30, 2020.
- The deadline to submit Priority Funding Participation Requests was extended from June 11, 2020 to August 28, 2020.
- Additionally, as of September 20, 2020, Staff has received 305 extension requests from school districts. The following is a summary of the of the requests received and their current status.
 - 150 large school districts
 - o 87 medium school districts
 - 65 small school districts
- Request Status
 - Approved 291
 - \circ Pending 10
 - \circ Denied 4

Now, the recent wildfires have demonstrated an additional and ongoing need for the Emergency Powers of the Executive Officer to be expanded beyond the COVID-19 pandemic. Staff is presenting the attached regulatory amendments to provide the Executive Officer the same emergency powers granted for COVID-19 for any State of Emergency declared by the Governor.

As the needs are identified, the Executive Officer will exercise the powers granted pursuant to the Regulation. The Executive Officer shall inform the Board and members of the public of actions taken. Information regarding any such changes will also be posted on the relevant section of OPSC's website.

CONCLUSION

Staff is presenting a Regulation to allow the Executive Officer of the Board and OPSC to provide relief to school districts by temporarily extending deadlines to certain program requirements and regulations. Adoption of the Regulation will allow the Board and OPSC to relieve some of the strain school districts are encountering as a result of COVID-19 or any other State of Emergency, and will prevent any unintended consequences of school construction funding being at risk solely as a result of school districts needing to focus their efforts in other emergency areas that may need to take priority at this time.

RECOMMENDATIONS

- 1. Adopt the proposed Regulation as shown on Attachment B.
- 2. Authorize the Executive Officer to file the proposed Regulation with the Office of Administrative Law on an emergency basis and make the Regulation permanent.

ATTACHMENT A

AUTHORITY

Education Code (EC) Section 17070.35 states in part:

(a) In addition to all other powers and duties as are granted to the board by this chapter, other statutes, or the California Constitution, the board shall do all of the following:

(1) Adopt rules and regulations, pursuant to the rulemaking provisions of the Administrative Procedure Act, Chapter 3.5 (commencing with Section 11340) of Part 1 of Division 3 of Title 2 of the Government Code, for the administration of this chapter....

EC Section 17375(g) states that "The State Allocation Board may adopt regulations to implement this section. Any regulations adopted pursuant to this section may be adopted as emergency regulations in accordance with the Administrative Procedure Act (Chapter 3.5 (commencing with Section 11340) of Part 1 of Division 3 of the Title 2 of the Government Code). The adoption of these regulations shall be deemed to be an emergency and necessary for the immediate preservation of the public peace, health and safety, or general welfare."

Government Code Section 15503 states that, "Whenever the board is required to make allocations or apportionments under this part, it shall prescribe rules and regulations for the administration of, and not inconsistent with, the act making the appropriation of funds to be allocated or apportioned. The board shall require the procedure, forms, and the submission of any information it may deem necessary or appropriate.

Unless otherwise provided in the appropriation act, the board may require that applications for allocations or apportionments be submitted to it for approval."

ATTACHMENT B

Article 2, Section 1580, of Subgroup 2, of Group 1, of Subchapter 4, of Chapter 3, of Division 2, of Title 2 of the California Code of Regulations is added to read:

§ 1580. Executive Officer's Emergency Powers.

The Executive Officer of the State Allocation Board and the Office of Public School Construction is directed to take all appropriate actions to provide relief to school districts and maintain equitable participation in the programs administered by the Board during the periods of emergency proclaimed by the Governor of the State of California on March 4, 2020. Such actions may include the extension, for an appropriate period of time to be determined by the Executive Officer, of any deadline set forth in regulations adopted by the Board or in other rules and procedures set by the Board and/or the Office of Public School Construction. Upon exercising the powers granted pursuant to this section, the Executive Officer shall inform the Board and members of the action taken. In no case shall a deadline extension alter approved project funding amounts or shall the Executive Officer of the State Allocation Board and the Office of Public School Construction use the authority granted by this section solely to alter prospective grant amounts.

This regulation is repealed effective 180 days from its adoption, subject to subsequent action by the Board.

Note: Authority cited: Sections 17070.35 and 17375, Education Code; Government Code Section 15503.

Reference: Proclamation of State of Emergency, Mar. 4, 2020; Executive Order N-25-20. Sections 17070.35 and 17375, Education Code; Government Code Section 15503.

(Rev. 1)

REPORT TO THE EXECUTIVE OFFICER State Allocation Board Meeting, September 30, 2020

USE OF SURPLUS SCHOOL PROPERTY PROCEEDS

PURPOSE OF REPORT

To present to the State Allocation Board proposed regulations implementing Education Code Section 17463.7 provisions into the existing Use of Surplus School Property Site Sale Proceeds regulations.

DESCRIPTION

Senate Bill 98 (SB) 98 (Chapter 24, Statutes of 2020: Education Finance: Education Omnibus Budget Trailer Bill) was chaptered on June 29, 2020. As stated in the bill, SB 98 provides schools with the resources and flexibilities necessary to provide quality public education during the COVID-19 pandemic. SB 820 (Chapter 110, Section 8, Statutes of 2020: Education Finance: Education Omnibus Budget Trailer Bill) was chaptered on September 18, 2020 and adds clarifying changes and flexibility to the School Facility Program (SFP).

Existing law authorizes school district governing boards to sell, or lease for a term not exceeding 99 years, any real property belonging to the school district. Additionally, existing law specifies the conduct of these sales and leases, and the purposes for which funds derived from these transactions may be used.

SB 98, as amended by SB 820, adds Education Code (EC) Section 17463.7, until July 1, 2024, to expand the purposes for which funds from those transactions may be used by authorizing a school district to deposit the proceeds from the sale or lease of surplus real property, together with any personal property located on the property, purchased with nonstate funds, into the general fund of the school district and to use the proceeds for any one-time general fund purpose, as provided.

EC Section 17463.7 requires a school district to submit a certification to the State Allocation Board (Board) before it exercises the authority granted in the section; therefore, this item requests the Board's approval of regulatory amendments to administer this EC section.

<u>AUTHORITY</u>

See Attachment A.

(Rev. 1) SAB 09-30-2020 Page Two

BACKGROUND

EC Section 17462 authorizes school districts to deposit the proceeds from the sale or lease of surplus real property, together with any personal property located on the property, into the general fund of the school district and to use the proceeds for any one-time general fund purpose, as provided. These sales are governed by the Board's regulations on Attachment B.

EC Section 17463.7 previously existed in statutes from July 28, 2009 until January 1, 2016 when it was repealed. The statute authorized the use of surplus real estate sale proceeds for one-time general fund purposes as long as the costs were not related to a school district's ongoing operations. The school district was required to present a plan to its local governing board regarding the one-time expenditures and explain why these expenditures would not result in ongoing fiscal obligations for the school district. A summary of the former and current statutes follows.

Former Statute

Under the prior EC Section 17463.7, school districts were ineligible for hardship funding under the State School Deferred Maintenance Program for a period of five years after the proceeds were deposited into the general fund. In addition, a school district's School Facility Program (SFP) facility and financial hardship assistance was reduced by an amount equal to that of a school district's one-time expenditure(s). A school district was required to certify the following:

- that it has no major deferred maintenance needs;
- that the site sale does not violate local bond restrictions; and
- that the real property is not suitable to meet projected school construction needs for the next ten years.

Additionally, the statute required the Office of Public School Construction (OPSC) to submit an interim and a final report to the Board and the budget, education policy, and fiscal committees of the Legislature that identified the school districts exercised the authority granted by the section, the amount of proceeds involved, and the purposes for which those proceeds were used. OPSC published the reports in January 2011 and November 2014.

Current Statute

The current EC Section 17463.7 authorizes a school district to deposit the proceeds from the sale or lease of surplus real property, together with any personal property located on the property, purchased with nonstate funds, into the general fund of the school district and to use the proceeds for any one-time general fund purpose.

(Rev. 1) SAB 08-26-2020 Page Three

BACKGROUND (cont.)

In addition, a school district's SFP financial hardship funding assistance will be reduced by an amount equal to that of a school district's one-time expenditure(s). A school district is required to certify the following:

- that the site sale does not violate local bond restrictions; and
- that the real property is not suitable to meet projected school construction needs for the next ten years.

The current statute also requires the OPSC to submit an interim and a final report to the Board and the budget, education policy, and fiscal committees of the Legislature that identifies the school districts that have exercised the authority granted by this section, the amount of proceeds involved, and the purposes for which those proceeds were used. These are due June 1, 2022 and January 1, 2026, respectively.

In addition to the newly enacted EC Section 17463.7, existing EC Section 17462 also provides districts with options for the use of proceeds from the sale or lease of surplus sites. Below is a side-by-side comparison of the major differences between the two existing statutes governing the use of surplus site sale proceeds deposited into a school district's General Fund.

	EC Section 17462	EC Section 17463.7
Source of Site Funding	Site can be purchased with state and/or local funds.	Site must have been purchased with nonstate funds.
School Facility Program Funding	 Prohibited from participating in the SFP for five years. Unable to apply for Facility Hardship and Financial Hardship funding. 	 Not prohibited from participating in the SFP. Unable to apply for Financial Hardship grant funding.
Use of Funding	One-time Expenditures	One-time Expenditures
School Board Resolution Requirements	 No anticipated need for additional sites or construction for 10 years. No major deferred maintenance requirements. The sale does not violate local bond act provisions. 	 The site is not suitable to meet projected school construction needs for 10 years. The sale does not violate local bond act provisions.

(Rev. 1) SAB 08-26-2020 Page Four

STAFF ANALYSIS/STATEMENTS

Program Participation

In order to make use of the provisions in EC 17463.7 a district must take certain actions. Staff has updated OPSC's website with the following procedures to administer the program:

Prior to transferring site sale proceeds into their general fund account, school districts must submit the following documents to the Board for their request to be processed:

- 1. A letter to the Executive Officer of the State Allocation Board and the OPSC requesting authorization, pursuant to EC Section 17463.7, from the Board to transfer site sale proceeds into the school district's general fund account for a one-time general fund purpose.
- 2. A school board resolution stating the following:
 - The school district has presented a plan to the local school board at a public meeting detailing the source and intended use of the surplus property proceeds and describing why the expenditure will not result in ongoing fiscal obligations for the district.
 - The school district certifies to the Board that:
 - The sale of the property does not violate the provisions of any local bond act.
 - The real property is not suitable to meet projected school construction needs for the next ten years.
 - The property sold was purchased with nonstate funds.
 - The proceeds of the sale will be used for a one-time general fund purpose.
 - The school district acknowledges that the Board will reduce any state financial hardship funding received by the district equal to the amount of the sale of surplus real property used for a one-time expenditure.
- 3. A copy of the original site purchase agreement that delineates the original purchase price, the number of acres on the site, and the sources of funds used to purchase the site.
- 4. Documentation of the number of acres being sold from the site.

The school district's request must be presented to the State Allocation Board for approval prior to the funds being transferred by the school district. EC Section 17463.7(g) provides that the proceeds from the sale or lease of surplus property that were initiated before June 30, 2024 may also be deposited in accordance with the statute.

STAFF ANALYSIS/STATEMENTS (cont.)

Regulatory Changes

The statutory requirements for the process outlined above are reasonably clear and thus do not require many regulation changes to implement. However, Staff recommends the proposed regulatory amendments on Attachment B to enable the Board to administer the new program according to the requirement in statute that the use of the funds must be for one-time purposes. The following are key definitions already in regulation to administer EC Section 17462:

"One-time Expenditures" means costs paid by the general funds of a school district that are nonrecurring in nature and do not commit the school district to incur costs in the future and are exclusive of Ongoing Expenditures.

"Ongoing Expenditures" means costs paid by the general or special funds of a school district in support of employee salaries, benefits and other costs that are associated with ongoing and sustained operations and services except, if approved by the State Allocation Board, a single and one-time payment toward reducing a district's existing unfunded liability for postemployment benefits other than pensions will be considered a one-time expenditure and not an ongoing expenditure if the following conditions are also met: (1) the unfunded liability was incurred prior to January 1, 2007, (2) the unfunded liability has been determined using actuarial measurement methods as defined in Governmental Accounting Standards Board Statement 45, and (3) the payment is consistent with any plan made by the district according to Assembly Bill 1802, Chapter 79, Section 43(a)(6)(A), Statutes of 2006 (Committee on Budget), as amended by Senate Bill 1131, Chapter 371, Statutes of 2006 (Committee on Budget and Fiscal Review), or a similar plan adopted by the district's governing board."

The regulatory amendments would apply these definitions for districts that opt to exercise the flexibility provided by EC Section 17463.7 as well.

Conclusion

Staff is presenting the proposed regulatory amendments on Attachment B for approval. Approving the proposed regulations will enable the Board to administer the program according to the requirements.

RECOMMENDATIONS

- 1. Adopt the regulatory amendments as shown on Attachments B.
- 2. Authorize the Executive Officer to file the proposed regulations with the Office of Administrative Law on an emergency basis and make the regulations permanent.

The State Allocation Board approved this Item on September 30, 2020.

ATTACHMENT A

Education Code Section 17463.7

(as of September 18, 2020)

(a) Notwithstanding any other law, a school district may deposit the proceeds from the sale or lease of surplus real property, together with any personal property located on the property, purchased with nonstate funds, into the general fund of the school district and may use the proceeds for any one-time general fund purpose. If the purchase of the property was made using the proceeds of a local general obligation bond or revenue derived from developer fees, the amount of the proceeds of the transaction that may be deposited into the general fund of the school district may not exceed the percentage computed by the difference between the purchase price of the property and the proceeds from the transaction, divided by the amount of the school means either of the following, as appropriate:

(1) The amount realized from the sale of property after reasonable expenses related to the sale.

(2) For a transaction that does not result in a lump-sum payment of the proceeds of the transaction, the proceeds of the transaction shall be calculated as the net present value of the future cashflow generated by the transaction.

(b) The State Allocation Board shall reduce an apportionment of hardship assistance awarded to the particular school district pursuant to Article 8 (commencing with Section 17075.10), except an apportionment of hardship assistance awarded pursuant to paragraph (2) of subdivision (b) of Section 17075.10, by an amount equal to the amount of the sale of surplus real property used for a one-time expenditure of the school district pursuant to this section.

(c) Before a school district exercises the authority granted pursuant to this section, the governing board of the school district shall first submit to the State Allocation Board documents certifying both of the following:

(1) The sale of real property pursuant to this section does not violate the provisions of a local bond act.

(2) The real property is not suitable to meet projected school construction needs for the next 10 years.

(d) Before the school district exercises the authority granted pursuant to this section, the governing board of the school district shall adopt a plan at a public meeting for expending onetime resources pursuant to this section. The plan shall identify the source and the intended use of the surplus property proceeds and describe the reasons why the expenditure will not result in ongoing fiscal obligations for the school district.

(e) (1) Except for the sale or lease of surplus real property that has previously operated, or was constructed to be operated, as an early childhood education facility or a school for elementary and secondary instruction, the governing board of a school district shall not be required to appoint a district advisory committee pursuant to Article 1.5 (commencing with Section 17387).

(2) It is the intent of the Legislature to allow a school district to meet the requirements to offer surplus properties set forth in the Education and Government Codes by making an offer simultaneously to all applicable entities.

(f) The Office of Public School Construction shall submit an interim and a final report to the State Allocation Board and the budget, education policy, and fiscal committees of the Legislature that identifies the school districts that have exercised the authority granted by this section, the

ATTACHMENT A

amount of proceeds involved, and the purposes for which those proceeds were used. The interim report shall be submitted by June 1, 2022, and the final report shall be submitted by January 1, 2026.

(g) For any transaction for the sale or lease of surplus property a school district initiates pursuant to this section before June 30, 2024, the proceeds from the sale or lease transaction that are received after June 30, 2024, shall be considered proceeds that can be deposited in accordance with this section.

(h) Subdivisions (a) to (e), inclusive, shall become inoperative on July 1, 2024, subdivision (f) shall become inoperative on January 15, 2026, and this section as of January 1, 2027, is repealed.

(Added by Stats. 2020, Ch. 24, Sec. 14. (SB 98) Effective June 29, 2020. Amended by Stats. 2020, Ch. 110, Sec. 8 (SB 820) Effective September 18, 2020. Repealed as of January 1, 2027, by its own provisions.)

ATTACHMENT B

Title 2. Administration Division 2. Financial Operations Chapter 3. Department of General Services Subchapter 4. Office of Public School Construction Group 1. State Allocation Board Subgroup 3.5. Regulations Relating to Surplus School Property; Use of Proceeds; Return of Moneys from a State School Facilities Fund Program

Section 1700. Definitions.

For the purpose of the provisions of Education Code Sections 17462, and 17462.3, and <u>17463.7</u>, the terms set forth below shall have the following meanings:

"Apportionment" means a reservation of funds for the purpose of the purchase of real property, modernization of real property, or construction of improvements on real property, that is approved by the Board for a school district, county office of education or Charter School.

"Board" means the State Allocation Board as established by Section 15490 of the Government Code.

"Charter School" shall mean a school as established in California pursuant to Education Code Section 47600, et seq.

"District Representative" means a member of the a school district, county office of education or Charter School staff or other agent authorized on behalf of the school district, county office of education or Charter School to serve as the "District Representative" to execute and file forms with the Board on behalf of the school district, county office of education, or Charter School and/or act as a liaison between the Board and the school district, county office of education or Charter School.

"Form SAB 308" means the *Return of Real Property Sale Proceeds Notification,* Form SAB 308 (New 06/14), which is incorporated by reference.

"Office of Public School Construction (OPSC)" means the State office within the Department of General Services that assists the Board as necessary on behalf of the Director.

"One-time Expenditures" means costs paid by the general funds of a school district that are nonrecurring in nature and do not commit the school district to incur costs in the future, and are exclusive of Ongoing Expenditures.

"Ongoing Expenditures" means costs paid by the general or special funds of a school district in support of employee salaries, benefits and other costs that are associated with ongoing and sustained operations and services except, if approved by the State Allocation Board, a single and one-time payment toward reducing a district's existing unfunded liability for postemployment benefits other than pensions will be considered a one-time expenditure and not an ongoing expenditure if the following conditions are also met: (1) the unfunded liability was incurred prior to

January 1, 2007, (2) the unfunded liability has been determined using actuarial measurement methods as defined in Governmental Accounting Standards Board Statement 45, and (3) the payment is consistent with any plan made by the district according to Assembly Bill 1802, Chapter 79, Section 43(a)(6)(A), Statutes of 2006

ATTACHMENT B

(Committee on Budget), as amended by Senate Bill 1131, Chapter 371, Statutes of 2006 (Committee on Budget and Fiscal Review), or a similar plan adopted by the district's governing board.

"Portable Facility" means a building of one or more stories that is designed and constructed to be relocatable and transportable over public streets, and with respect to a single story portable building, is designed and constructed for relocation without the separation of the roof or floor from the building and when measured at the most exterior walls, has a floor area not in excess of 2,000 square feet.

Note: Authority cited: Sections 17462, and 17462.3 and 17463.7, Education Code, Section 15490, Government Code.

Reference: Sections 17462, 17462.3, <u>17463.7</u> and 17463.8, Education Code.

ATTACHMENT B

Section 1701. 10-Year Time Period

For the purpose of the provisions of Education Code Section 17462.3(a)(3) and (b):

(a) Moneys shall be considered received on the date the Board approved an Apportionment.

(b) The real property is considered sold on the date of the title transfer.

(c) Sale of real property shall include real property transferred through condemnation proceedings.

(d) Sale of a Portable Facility that does not include the land to which it is affixed is not subject to Education Code

Section 17462.3.

Note: Authority cited: Section 17462.3, Education Code.

Reference: Section 17462.3, Education Code.

Section 1702. Reporting Requirements and Return of Funds

- (a) Any school district, county office of education, or Charter School that sells real property and is subject to the provisions of Education Code Section 17462.3(a) is required to submit a completed Form SAB 308 to the OPSC within 90 calendar days of the sale of the real property, as outlined in Section 1701(b).
- (b) When calculating the portion of the real property sold pursuant to EC Section 17463.2(c), the gross acreage/square footage of the school site as well as square footage of building area shall be considered for the purpose of determining the proportionate percentage of funding to be returned.
- (c) When the Board makes a finding that the school district, county office of education, or Charter School, is subject to the provisions of Education Code Section 17462.3, the school district, county office of education, or Charter School must return the moneys to the Board within 90 calendar days of the Board's finding.

Note: Authority cited: Section 17462.3, Education Code.

Reference: Section 17462.3, Education Code.

TENTATIVE WORKLOAD

October 2020

ACTION ITEMS

REPORTS, DISCUSSION and INFORMATION ITEMS Standard Information Items

> FINANCIAL REPORTS Status of Fund Releases Status of Funds

TENTATIVE WORKLOAD

December 2020

<u>ACTION ITEMS</u> Proposed Regulatory Amendments to the Charter School Facilities Program

> REPORTS, DISCUSSION and INFORMATION ITEMS Standard Information Items

> > FINANCIAL REPORTS Status of Fund Releases Status of Funds

TENTATIVE WORKLOAD

January 2021

ACTION ITEMS Annual Adjustment to School Facility Program Grants

REPORTS, DISCUSSION and INFORMATION ITEMS Standard Information Items

> FINANCIAL REPORTS Status of Fund Releases Status of Funds

APPEALS Received as of August 31, 2020

<u>Appeal</u> <u>Received</u> <u>Date</u>	<u>District/County</u>	<u>Tentative</u> SAB Date*	<u>Description</u>
10/17/17	San Bernardino City USD/San Bernardino	TBD	District requests OPSC to accept \$870,618 in expenditures for three SFP modernization projects.
5/11/18	Lennox SD/Los Angeles	TBD	District disagrees with OPSC's audit findings to return \$5 million in site acquisition funding for a completed project.
6/13/18	Los Angeles Unified School District/Los Angeles	TBD	District requests the ability to recategorize \$265,778.95 as Hazardous Waste Removal Costs.
2/25/2020- 3/2/2020	Los Angeles Unified School District/Los Angeles	10/2020	District requests to receive 50-year-old building funding based on date of application processing as opposed to application received date.
6/26/20	Mountain Valley USD/Trinity	10/2020	District requests more square footage than allowed by OPSC for a facility hardship project.
8/26/20	Farmersville USD/Tulare	1/2021	District requests funding for a new construction project that does not meet the 50% financial hardship pupil grant requirement.

*Please note: Tentative SAB Date is not a guaranteed meeting date and may be subject to change.

STATE ALLOCATION BOARD MEETING DATES

The State Allocation Board (SAB) meeting dates for the 2020 calendar year are as follows:

Board Date	Type of Meeting
October 28, 2020*	Monthly (Consent/Appeals/Action)
December 2020*	Monthly (Consent/Appeals/Action)

*The projected dates and time will be determined upon the discussion with the Vice-Chair and Chair based on workload.

The SAB meets in different rooms within the State Capitol at 4:00 p.m. when the State Legislature is in session and at 2:00 p.m. when the State Legislature is out on recess. Due to scheduling changes within the Legislature, some of the SAB meetings may be canceled or changed with short notice.

INFORMATION ITEM

SCHOOL FACILITY PROGRAM NEW CONSTRUCTION AND MODERNIZATION UNFUNDED LIST (as of August 26, 2020)

The New Construction and Modernization projects on this list have received an "unfunded" approval by the State Allocation Board (SAB). Note than an "unfunded" approval does not guarantee a future apportionment by the SAB.

Published monthly in the SAB Agenda.

This report is also located on the OPSC Website

County	School District	Application Number	Program	Approval	Received Date	SAB Unfunded Approval	Apportionment	Loan	State Share	Total Apportionment	Cumulative Amount	Submitted Certification Letter May 2020	Grant Agreement Received as of 08/31/2020
TULARE	PIXLEY UNION ELEMENTARY	58/72041-00-001	Rehabilitation	G	11/16/2018	12/24/2019	203,460.00	0.00	305,190.00	508,650.00	508,650.00	Yes	Yes
BUTTE		58/61424-00-001	Rehabilitation	G	7/8/2019	2/26/2020	0.00	0.00	288,194.00	288,194.00	796,844.00	Yes	Yes
SACRAMENTO SISKIYOU	GALT JOINT UNION ELEMENTARY YREKA UNION HIGH	58/67348-00-002 58/70516-00-001	Rehabilitation	G	9/30/2019 10/3/2019	4/22/2020 4/22/2020	0.00	0.00	2,103,477.00 571,369.00	2,103,477.00 571,369.00	2,900,321.00 3,471,690.00	Yes	Yes
LOS ANGELES	LANCASTER ELEMENTARY	58/64667-00-002	Rehabilitation-Seismic	G	10/25/2019	4/22/2020	0.00	0.00	1,937,132.00	1,937,132.00	5,408,822.00	Yes	Yes
DEL NORTE	DEL NORTE COUNTY UNIFIED	58/61820-00-004	Rehabilitation	G	1/15/2020	4/22/2020	0.00	0.00	211,139.00	211,139.00	5,619,961.00	Yes	Yes
DEL NORTE	DEL NORTE COUNTY UNIFIED	58/61820-00-008	Rehabilitation	G	1/15/2020	5/27/2020	0.00	0.00	906,934.00	906,934.00	6,526,895.00	Yes	No
LASSEN	RICHMOND ELEMENTARY	58/64170-00-001	Rehabilitation	G	1/15/2020	5/27/2020	0.00	0.00	38,056.00	38,056.00	6,564,951.00	Yes	Yes
LOS ANGELES	SANTA MONICA-MALIBU UNIFIED	51/64980-00-001	Facility Hardship-Seismic	G	1/30/2020	6/24/2020	0.00	0.00	3,393,535.24	3,393,535.24	9,958,486.24	Yes	No
DEL NORTE	DEL NORTE COUNTY UNIFIED	58/61820-00-006	Rehabilitation	G	4/8/2020	6/24/2020	0.00	0.00	105,030.00	105,030.00	10,063,516.24	Yes	No
ALAMEDA	ALBANY UNIFIED	58/61127-00-001	Rehabilitation	G	4/10/2020	6/24/2020	0.00	0.00	1,160,605.00	1,160,605.00	11,224,121.24	Yes	No
KINGS	ISLAND UNION ELEMENTARY	58/63933-00-001	Rehabilitation	G	4/17/2020	6/24/2020	0.00	0.00	44,185.00	44,185.00	11,268,306.24	Yes	Yes
CONTRA COSTA MONTEREY	JOHN SWETT UNIFIED GREENFIELD UNION ELEMENTARY	51/61697-00-001 58/66035-00-004	Facility Hardship-Seismic Rehabilitation	G	1/16/2020 2/7/2020	8/26/2020 8/26/2020	0.00 49,412.00	0.00	6,450,518.00 74,119.00	6,450,518.00 123,531.00	17,718,824.24 17,842,355.24	Yes	No No
MONTEREY	GREENFIELD UNION ELEMENTARY	58/66035-00-004	Rehabilitation	D	2/7/2020	8/26/2020	9,989.00	0.00	14,983.00	24,972.00	17,867,327.24	Yes	No
SACRAMENTO	GALT JOINT UNION HIGH	58/67355-00-001	Rehabilitation	G	2/13/2020	8/26/2020	1,342,625.00	0.00	2,013,938.00	3,356,563.00	21,223,890.24	Yes	No
MONTEREY	GREENFIELD UNION ELEMENTARY	58/66035-00-001	Rehabilitation	G	4/7/2020	8/26/2020	210,128.70	0.00	315,193.05	525,321.75	21,749,211.99	Yes	No
MONTEREY	GREENFIELD UNION ELEMENTARY	58/66035-00-003	Rehabilitation	G	4/7/2020	8/26/2020	96,959.40	0.00	148,458.10	245,417.50	21,994,629.49	Yes	No
TRINITY	BURNT RANCH ELEMENTARY	58/71662-00-001	Rehabilitation	D	5/15/2020	8/26/2020	2,164.00	0.00	20,068.00	22,232.00	22,016,861.49	Yes	No
ORANGE	FULLERTON JOINT UNION HIGH	51/66514-00-001	Facility Hardship-Seismic	G	5/20/2020	8/26/2020	0.00	0.00	6,382,820.00	6,382,820.00	28,399,681.49	Yes	No
SOLANO	BENICIA UNIFIED	58/70524-00-002	Rehabilitation	G	5/29/2020	8/26/2020	0.00	0.00	173,291.00	173,291.00	28,572,972.49	Yes	No
HUMBOLDT		51/63024-00-001	Facility Hardship	D	6/4/2020	8/26/2020	723,513.20	0.00	734,977.20	1,458,490.40	30,031,462.89	Yes	No
MERCED		58/65631-00-002	Rehabilitation	G	6/17/2020	8/26/2020	0.00	0.00	206,146.00	206,146.00	30,237,608.89	Yes	No
ALAMEDA ALAMEDA	OAKLAND UNIFIED OAKLAND UNIFIED	54/61259-09-010 54/61259-09-011	Charter Charter	D	6/5/2017 6/5/2017	1/24/2018 1/24/2018	0.00	200,206.10 2,150,284.80	200,206.10 2,150,284.80	400,412.20 4,300,569.60	30,638,021.09 34,938,590.69	No No	No No
ALAMEDA	OAKLAND UNIFIED	54/61259-09-011	Charter	D	6/5/2017	2/28/2018	0.00	1,136,442.50	1,136,442.50	2,272,885.00	37,211,475.69	Yes	No
SANTA CLARA	ALUM ROCK UNION ELEMENTARY	54/69369-00-003	Charter	D	5/30/2014	6/19/2018	0.00	25,675.55	25,675.55	51,351.10	37,262,826,79	No	No
ALAMEDA	SAN LORENZO UNIFIED	54/61309-00-003	Charter	D	6/5/2017	12/11/2018	0.00	845,455.40	845,455.40	1,690,910.80	38,953,737.59	No	No
ALAMEDA	OAKLAND UNIFIED	54/61259-12-005	Charter	D	5/26/2017	1/22/2019	0.00	185,933.00	185,933.00	371,866.00	39,325,603.59	Yes	Yes
ALAMEDA	OAKLAND UNIFIED	54/61259-12-006	Charter	D	5/26/2017	1/22/2019	0.00	189,067.00	189,067.00	378,134.00	39,703,737.59	Yes	Yes
SAN BERNARDINO	SAN BERNARDINO CITY UNIFIED	54/67876-00-004	Charter	D	6/5/2017	1/22/2019	0.00	229,399.00	229,399.00	458,798.00	40,162,535.59	No	No
TULARE	DINUBA UNIFIED	55/75531-00-002	Career Tech New Construction	G	2/21/2018	1/22/2019	0.00	2,533,756.00	2,280,380.40	4,814,136.40	44,976,671.99	Yes	Yes
TULARE	DINUBA UNIFIED	55/75531-00-003	Career Tech New Construction	G	2/21/2018	1/22/2019	0.00	1,627,923.00	1,465,130.70	3,093,053.70	48,069,725.69	Yes	Yes
SACRAMENTO	SACRAMENTO CITY UNIFIED	54/67439-00-008	Charter	S D	6/5/2017	5/2/2019 7/23/2019	0.00	212,228.00	212,228.00	424,456.00	48,494,181.69	No	Yes
ALAMEDA ALAMEDA	OAKLAND UNIFIED OAKLAND UNIFIED	54/61259-00-006 54/61259-09-006	Charter Charter	D	6/5/2017 6/5/2017	7/23/2019	0.00	1,093,590.50 237,707.30	1,093,590.50 237,707.30	2,187,181.00 475,414.60	50,681,362.69 51,156,777.29	Yes	No Yes
ALAMEDA	OAKLAND UNIFIED	54/61259-09-007	Charter	D	6/5/2017	7/23/2019	0.00	512,292.70	512,292.70	1,024,585.40	52,181,362.69	Yes	Yes
ALAMEDA	OAKLAND UNIFIED	54/61259-13-005	Charter	D	6/5/2017	7/23/2019	0.00	69,635.80	69,635.80	139,271.60	52,320,634.29	Yes	No
ALAMEDA	OAKLAND UNIFIED	54/61259-13-006	Charter	D	6/5/2017	7/23/2019	0.00	337,475.40	337,475.40	674,950.80	52,995,585.09	Yes	No
SANTA CLARA	EAST SIDE UNION HIGH	54/69427-00-005	Charter	D	6/5/2017	7/23/2019	0.00	1,552,568.80	1,552,568.80	3,105,137.60	56,100,722.69	No	Yes
SANTA CLARA	EAST SIDE UNION HIGH	54/69427-00-006	Charter	D	6/5/2017	7/23/2019	0.00	27,429.70	27,429.70	54,859.40	56,155,582.09	No	Yes
SOLANO	SOLANO COUNTY OFFICE OF EDUCATION	50/10488-00-032	New Construction	G	2/14/2013	8/28/2019	2,823,939.00	0.00	2,823,939.00	5,647,878.00	61,803,460.09	Yes	No
SOLANO	SOLANO COUNTY OFFICE OF EDUCATION	57/10488-00-027	Modernization	G	2/14/2013	8/28/2019	487,884.00	0.00	731,826.00	1,219,710.00	63,023,170.09	Yes	No
KINGS GLENN	ISLAND UNION ELEMENTARY CAPAY JOINT UNION ELEMENTARY	50/63933-00-001 57/62554-00-002	New Construction Modernization	G	4/24/2014 3/27/2015	8/28/2019 12/24/2019	4,390,017.50 727,145.00	0.00	4,390,017.50	8,780,035.00	71,803,205.09 73,673,049.09	Yes Yes	Yes No
LOS ANGELES	LOS ANGELES UNIFIED	50/64733-00-139	New Construction	1	10/31/2007	1/22/2020	0.00	0.00	858,754.75	858,754.75	74,531,803.84	N/A	N/A
LOS ANGELES	LOS ANGELES UNIFIED	56/64733-00-018	Overcrowding Relief Grant	L	7/30/2013	1/22/2020	0.00	0.00	83,148.58	83,148.58	74,614,952.42	N/A	N/A
LOS ANGELES	LOS ANGELES UNIFIED	53/64733-00-705	Critically Overcrowded Schools	L	10/31/2007	2/26/2020	0.00	0.00	10,180,663.00	10,180,663.00	84,795,615.42	N/A	N/A
LOS ANGELES	LONG BEACH UNIFIED	50/64725-05-002	New Construction	G	12/12/2016	2/26/2020	0.00	0.00	20,997,373.09	20,997,373.09	105,792,988.51	Yes	No
RIVERSIDE	MORENO VALLEY UNIFIED	57/67124-00-009	Modernization	G	12/23/2016	2/26/2020	0.00	0.00	1,737,057.00	1,737,057.00	107,530,045.51	Yes	No
RIVERSIDE	MORENO VALLEY UNIFIED	57/67124-00-010	Modernization	G	12/23/2016	2/26/2020	0.00	0.00	1,867,307.00	1,867,307.00	109,397,352.51	Yes	Yes
RIVERSIDE	ALVORD UNIFIED	57/66977-00-016	Modernization	G	12/28/2016	2/26/2020	0.00	0.00	940,836.00	940,836.00	110,338,188.51	Yes	Yes
RIVERSIDE	ALVORD UNIFIED	57/66977-00-017	Modernization	G	12/28/2016	2/26/2020	0.00	0.00	2,614,229.00	2,614,229.00	112,952,417.51	Yes	Yes
RIVERSIDE LOS ANGELES	ALVORD UNIFIED WILLIAM S. HART UNION HIGH	57/66977-00-018 50/65136-00-012	Modernization	G	12/28/2016 12/29/2016	2/26/2020 2/26/2020	0.00	0.00	1,486,760.00 70,335,753.00	1,486,760.00 70,335,753.00	114,439,177.51 184,774,930.51	Yes	Yes
RIVERSIDE	JURUPA UNIFIED	57/67090-00-009	New Construction Modernization	G	12/29/2016	2/26/2020	0.00	0.00	796,628.00	796,628.00	185,571,558.51	Yes	Yes
MONTEREY	GREENFIELD UNION ELEMENTARY	50/66035-00-002	New Construction	D	1/6/2017	2/26/2020	1,867,650.00	0.00	1,867,650.00	3,735,300.00	189,306,858.51	Yes	Yes
SACRAMENTO	FOLSOM-CORDOVA UNIFIED	50/67330-21-009	New Construction	G	1/6/2017	2/26/2020	0.00	0.00	6,364,408.00	6,364,408.00	195,671,266.51	Yes	Yes
SACRAMENTO	FOLSOM-CORDOVA UNIFIED	57/67330-00-009	Modernization	G	1/6/2017	2/26/2020	0.00	0.00	2,128,198.00	2,128,198.00	197,799,464.51	Yes	Yes
TULARE	WOODVILLE ELEMENTARY	57/72298-00-002	Modernization	D	1/6/2017	2/26/2020	128,727.00	0.00	194,855.00	323,582.00	198,123,046.51	Yes	Yes
LOS ANGELES	LANCASTER ELEMENTARY	57/64667-00-008	Modernization	G	1/11/2017	2/26/2020	0.00	0.00	1,410,424.00	1,410,424.00	199,533,470.51	Yes	Yes
SAN BENITO	HOLLISTER ELEMENTARY	57/67470-00-001	Modernization	G	1/11/2017	2/26/2020	0.00	0.00	1,098,116.00	1,098,116.00	200,631,586.51	Yes	No
LOS ANGELES	TORRANCE UNIFIED	57/65060-00-036	Modernization	G	1/12/2017	2/26/2020	0.00	0.00	2,560,255.00	2,560,255.00		Yes	Yes
SACRAMENTO	NATOMAS UNIFIED	50/75283-00-017	New Construction	G	1/13/2017	2/26/2020	0.00	0.00	19,737,385.00	19,737,385.00		Yes	Yes
SACRAMENTO	NATOMAS UNIFIED	50/75283-00-017	New Construction	G	1/13/2017	3/25/2020	0.00	0.00	22,949.00	22,949.00		Yes	Yes
KINGS MERCED	CORCORAN JOINT UNIFIED MERCED CITY ELEMENTARY	57/63891-00-011 57/65771-00-013	Modernization Modernization	G	1/13/2017 1/17/2017	2/26/2020 2/26/2020	0.00	0.00	1,866,765.00 711,749.00	1,866,765.00 711,749.00		Yes Yes	Yes No
MERCED	MERCED CITY ELEMENTARY MERCED CITY ELEMENTARY	57/65771-00-013	Modernization	G	1/17/2017	2/26/2020	0.00	0.00	1.550.354.00	1,550,354.00		Yes	No
SONOMA	RINCON VALLEY UNION ELEMENTARY	57/70896-00-009	Modernization	G	1/17/2017	2/26/2020	0.00	0.00	1,358,683.00	1,358,683.00		Yes	Yes
SONOMA	RINCON VALLEY UNION ELEMENTARY	57/70896-00-010	Modernization	G	1/17/2017	2/26/2020	0.00	0.00	401,851.00	401,851.00		Yes	Yes
SAN BERNARDINO	COLTON JOINT UNIFIED	57/67686-00-024	Modernization	G	1/18/2017	2/26/2020	0.00	0.00	2,473,962.00	2,473,962.00		Yes	Yes
RIVERSIDE	PERRIS UNION HIGH	50/67207-00-010	New Construction	G	1/19/2017	2/26/2020	0.00	0.00	58,780,018.06	58,780,018.06		Yes	Yes
SANTA CRUZ	PACIFIC ELEMENTARY	50/69781-00-001	New Construction	D	1/20/2017	2/26/2020	76,837.00	0.00	124,510.00	201,347.00		Yes	Yes
SANTA CRUZ	PACIFIC ELEMENTARY	50/69781-00-002	New Construction	D	1/20/2017	2/26/2020	64,745.00	0.00	64,745.00	129,490.00		Yes	Yes
SANTA CRUZ	PACIFIC ELEMENTARY	57/69781-00-001	Modernization	D	1/20/2017	2/26/2020	47,410.00	0.00	71,115.00		290,544,919.57	Yes	Yes
LOS ANGELES	WESTSIDE UNION ELEMENTARY	57/65102-00-004	Modernization	G	1/24/2017	2/26/2020	0.00	0.00	2,493,429.00	2,493,429.00		Yes	No
BUTTE	GRIDLEY UNIFIED	57/75507-00-002	Modernization	G	1/24/2017	2/26/2020	0.00	0.00	891,653.00	891,653.00		Yes	Yes
BUTTE	GRIDLEY UNIFIED	57/75507-00-003 57/75507-00-004	Modernization Modernization	G	1/24/2017 1/24/2017	2/26/2020 2/26/2020	0.00	0.00	1,419,282.00 984,391.00	1,419,282.00	295,349,283.57 296,333,674.57	Yes Yes	Yes
DOTTE		31113301-00-004	WOUGHIZAUOT	0	1/24/2017	212012020	0.00	0.00	504,551.00	304,331.00	230,333,014.37	105	316

County	School District	Application Number	Program	Approval	Received Date	SAB Unfunded Approval	Financial Hardship Apportionment	Loan	State Share	Total Apportionment	Cumulative Amount	Submitted Certification Letter May 2020	Grant Agreement Received as of 08/31/2020
BUTTE	GRIDLEY UNIFIED	57/75507-00-005	Modernization	G	1/24/2017	2/26/2020	0.00	0.00	1,431,859.00	1,431,859.00	297,765,533.57	Yes	Yes
EL DORADO	POLLOCK PINES ELEMENTARY	57/61960-00-001	Modernization	G	1/25/2017	2/26/2020	0.00	0.00	1,257,283.00	1,257,283.00	299,022,816.57	Yes	Yes
EL DORADO	POLLOCK PINES ELEMENTARY	57/61960-00-002	Modernization	G	1/25/2017	2/26/2020	0.00	0.00	2,006,370.00	2,006,370.00	301,029,186.57	Yes	Yes
SAN LUIS OBISPO		57/68700-00-004	Modernization	G	1/25/2017	2/26/2020	0.00	0.00	4,040,367.00	4,040,367.00	305,069,553.57	Yes	No
KERN TULARE	ARVIN UNION ELEMENTARY VISALIA UNIFIED	50/63313-00-003 50/72256-00-030	New Construction	G	1/26/2017 1/26/2017	2/26/2020 2/26/2020	0.00	0.00	963,728.00 12,259,214.00	963,728.00 12,259,214.00	306,033,281.57 318,292,495.57	Yes Yes	Yes Yes
KERN	ARVIN UNION ELEMENTARY	57/63313-00-001	Modernization	G	1/26/2017	2/26/2020	0.00	0.00	12,259,214.00	1,760,932.00	318,292,495.57 320,053,427.57	Yes	Yes
TULARE	PIXLEY UNION ELEMENTARY	57/72041-00-001	Modernization	G	1/26/2017	2/26/2020	1,098,784.71	0.00	3,993,547.00	5,092,331.71	325,145,759.28	Yes	No
SAN LUIS OBISPO	ATASCADERO UNIFIED	57/68700-00-005	Modernization	G	2/1/2017	2/26/2020	0.00	0.00	3,128,986.00	3,128,986.00	328,274,745.28	Yes	No
SACRAMENTO	NATOMAS UNIFIED	50/75283-00-018	New Construction	G	2/3/2017	2/26/2020	0.00	0.00	3,534,843.00	3,534,843.00	331,809,588.28	Yes	Yes
SACRAMENTO	NATOMAS UNIFIED	50/75283-00-019	New Construction	G	2/3/2017	2/26/2020	0.00	0.00	571,141.00	571,141.00	332,380,729.28	Yes	Yes
RIVERSIDE	JURUPA UNIFIED	57/67090-00-010	Modernization	G	2/3/2017	2/26/2020	0.00	0.00	2,877,439.00	2,877,439.00	335,258,168.28	Yes	Yes
LOS ANGELES	POMONA UNIFIED	50/64907-03-002	New Construction	G	2/6/2017	2/26/2020	0.00	0.00	2,292,446.00	2,292,446.00	337,550,614.28	Yes	Yes
KINGS	CORCORAN JOINT UNIFIED	50/63891-00-002	New Construction	G	2/7/2017	2/26/2020	0.00	0.00	1,476,706.00	1,476,706.00	339,027,320.28	Yes	Yes
KINGS	CORCORAN JOINT UNIFIED	57/63891-00-012	Modernization	G	2/7/2017	2/26/2020	0.00	0.00	2,039,649.00	2,039,649.00	341,066,969.28	Yes	Yes
SAN DIEGO	GROSSMONT UNION HIGH	57/68130-00-026	Modernization	G	2/7/2017	2/26/2020	0.00	0.00	651,832.00	651,832.00	341,718,801.28	Yes	No
SAN JOAQUIN	STOCKTON UNIFIED	50/68676-04-002	New Construction	G	2/9/2017	2/26/2020	0.00	0.00	423,334.00	423,334.00	342,142,135.28	Yes	No
PLACER	TAHOE-TRUCKEE UNIFIED	57/66944-00-013	Modernization	G	2/13/2017	2/26/2020	0.00	0.00	1,202,180.00	1,202,180.00	343,344,315.28	Yes	Yes
LOS ANGELES	AZUSA UNIFIED	57/64279-00-019	Modernization	G	2/15/2017	2/26/2020	0.00	0.00	2,528,215.00	2,528,215.00	345,872,530.28	Yes	Yes
ALAMEDA	ALAMEDA CITY UNIFIED	57/61119-00-023	Modernization	G	2/23/2017	2/26/2020	0.00	0.00	1,889,023.00	1,889,023.00	347,761,553.28	Yes	Yes
TULARE	SEQUOIA UNION ELEMENTARY	50/72116-00-002	New Construction	D	2/24/2017	2/26/2020	331,515.50	0.00	477,638.50	809,154.00	348,570,707.28	Yes	No
TULARE	SEQUOIA UNION ELEMENTARY	57/72116-00-002	Modernization	D	2/24/2017	2/26/2020	126,192.00	0.00	189,289.00	315,481.00	348,886,188.28	Yes	No
RIVERSIDE	JURUPA UNIFIED	57/67090-00-011	Modernization	G	2/27/2017	2/26/2020	0.00	0.00	1,788,844.00	1,788,844.00	350,675,032.28	Yes	Yes
SACRAMENTO HUMBOLDT	SAN JUAN UNIFIED SOUTHERN HUMBOLDT JOINT UNIFIED	57/67447-00-062 57/63040-00-001	Modernization Modernization	G	2/27/2017 3/3/2017	2/26/2020 2/26/2020	0.00	0.00	734,218.00 2,931,570.00	734,218.00 2,931,570.00	351,409,250.28 354,340,820.28	Yes Yes	Yes Yes
SAN LUIS OBISPO	ATASCADERO UNIFIED	57/68700-00-006		G	3/3/2017	2/26/2020	0.00	0.00	5,780,306.00	5,780,306.00	360,121,126.28	Yes	No
RIVERSIDE	DESERT SANDS UNIFIED	57/67058-00-019	Modernization Modernization	G	3/6/2017	2/26/2020	0.00	0.00	2.414.571.00	2,414,571.00	362.535.697.28	Yes	Yes
RIVERSIDE	DESERT SANDS UNIFIED	57/67058-00-019	Modernization	G	3/6/2017	3/25/2020	0.00	0.00	32,182.00	32,182.00	362,567,879.28	Yes	No
RIVERSIDE	JURUPA UNIFIED	50/67090-00-012	New Construction	G	3/7/2017	2/26/2020	0.00	0.00	16,774,581.96	16.774.581.96	379,342,461.24	Yes	Yes
KERN	SIERRA SANDS UNIFIED	57/73742-00-009	Modernization	G	3/7/2017	2/26/2020	0.00	0.00	9.076.396.00	9,076,396.00	388,418,857.24	Yes	No
LOS ANGELES	WILLIAM S. HART UNION HIGH	50/65136-00-013	New Construction	G	3/10/2017	2/26/2020	0.00	0.00	1,257,701.00	1,257,701.00	389,676,558.24	Yes	Yes
CONTRA COSTA	SAN RAMON VALLEY UNIFIED	57/61804-00-026	Modernization	G	3/13/2017	2/26/2020	0.00	0.00	563,089.00	563,089.00	390,239,647.24	Yes	Yes
CONTRA COSTA	SAN RAMON VALLEY UNIFIED	57/61804-00-027	Modernization	G	3/13/2017	2/26/2020	0.00	0.00	869,213.00	869,213.00	391,108,860.24	Yes	Yes
KERN	SIERRA SANDS UNIFIED	57/73742-00-010	Modernization	G	3/13/2017	2/26/2020	0.00	0.00	5,415,992.00	5,415,992.00	396,524,852.24	Yes	No
LOS ANGELES	AZUSA UNIFIED	57/64279-00-020	Modernization	G	3/15/2017	2/26/2020	0.00	0.00	3,757,764.00	3,757,764.00	400,282,616.24	Yes	No
CONTRA COSTA	SAN RAMON VALLEY UNIFIED	57/61804-00-028	Modernization	G	3/16/2017	2/26/2020	0.00	0.00	901,663.00	901,663.00	401,184,279.24	Yes	Yes
CONTRA COSTA	SAN RAMON VALLEY UNIFIED	57/61804-00-029	Modernization	G	3/16/2017	2/26/2020	0.00	0.00	750,785.00	750,785.00	401,935,064.24	Yes	Yes
TULARE	DINUBA UNIFIED	57/75531-00-013	Modernization	D	3/16/2017	2/26/2020	459,550.00	0.00	689,325.00	1,148,875.00	403,083,939.24	Yes	No
TULARE	DINUBA UNIFIED	57/75531-00-014	Modernization	D	3/16/2017	2/26/2020	142,230.00	0.00	213,345.00	355,575.00	403,439,514.24	Yes	No
TULARE	DINUBA UNIFIED CAPISTRANO UNIFIED	57/75531-00-015 50/66464-00-022	Modernization New Construction	G	3/16/2017 3/22/2017	2/26/2020 2/26/2020	74,935.00	0.00	112,403.00 35,611,874.19	187,338.00 35,611,874.19	403,626,852.24 439,238,726.43	Yes	No Yes
LOS ANGELES	TORRANCE UNIFIED	57/65060-00-037	Modernization	G	3/22/2017	2/26/2020	0.00	0.00	1,556,390.00	1,556,390.00	440,795,116.43	Yes	No
SAN BERNARDINO	CENTRAL ELEMENTARY	57/67645-00-006	Modernization	G	3/28/2017	2/26/2020	0.00	0.00	784,031.00	784,031.00	441,579,147.43	Yes	Yes
SAN BERNARDINO	CENTRAL ELEMENTARY	57/67645-00-007	Modernization	G	3/28/2017	2/26/2020	0.00	0.00	914,702.00	914,702.00	442,493,849,43	Yes	Yes
FRESNO	CLOVIS UNIFIED	57/62117-00-055	Modernization	G	4/4/2017	2/26/2020	0.00	0.00	3,460,134.00	3,460,134.00	445,953,983.43	Yes	Yes
SACRAMENTO	TWIN RIVERS UNIFIED	57/76505-00-042	Modernization	G	4/5/2017	2/26/2020	0.00	0.00	873,831.00	873,831.00	446,827,814.43	Yes	No
SACRAMENTO	TWIN RIVERS UNIFIED	57/76505-00-044	Modernization	G	4/5/2017	2/26/2020	0.00	0.00	745,480.00	745,480.00	447,573,294.43	Yes	No
MENDOCINO	POTTER VALLEY COMMUNITY UNIFIED	57/73866-00-001	Modernization	G	4/7/2017	2/26/2020	0.00	0.00	1,496,185.00	1,496,185.00	449,069,479.43	Yes	No
SANTA CRUZ	SCOTTS VALLEY UNIFIED	50/75432-00-001	New Construction	G	4/20/2017	2/26/2020	0.00	0.00	4,838,912.00	4,838,912.00	453,908,391.43	Yes	Yes
SANTA CRUZ	SCOTTS VALLEY UNIFIED	50/75432-00-001	New Construction	G	4/20/2017	3/25/2020	0.00	0.00	195,035.00	195,035.00	454,103,426.43	Yes	Yes
SANTA CRUZ	SCOTTS VALLEY UNIFIED	57/75432-00-002	Modernization	G	4/20/2017	2/26/2020	0.00	0.00	4,406,112.00	4,406,112.00	458,509,538.43	Yes	Yes
LOS ANGELES	DOWNEY UNIFIED	50/64451-00-014	New Construction	G	4/21/2017	2/26/2020	0.00	0.00	1,203,834.00	1,203,834.00	459,713,372.43	Yes	No
SACRAMENTO	ELK GROVE UNIFIED	50/67314-00-047	New Construction	G	4/24/2017	2/26/2020	0.00	0.00	14,913,975.00	14,913,975.00	474,627,347.43	Yes	Yes
SAN BERNARDINO		57/67645-00-008	Modernization	G	4/24/2017	2/26/2020	0.00	0.00	771,076.00	771,076.00	475,398,423.43	Yes	No
SAN DIEGO	CHULA VISTA ELEMENTARY	50/68023-04-001	New Construction	G	4/26/2017	2/26/2020	0.00	0.00	19,958,160.00	19,958,160.00	495,356,583.43	Yes	No
ORANGE SAN FRANCISCO	FULLERTON JOINT UNION HIGH SAN FRANCISCO UNIFIED	57/66514-00-016 57/68478-00-060	Modernization Modernization	G	4/26/2017 4/26/2017	2/26/2020 2/26/2020	0.00	0.00	2,501,201.00	2,501,201.00 1,849,363.00	497,857,784.43 499,707,147.43	Yes Yes	Yes
SAN BENITO	SAN BENITO HIGH	57/67538-00-004	Modernization	G	4/27/2017	2/26/2020	0.00	0.00	798,469.32	798,469.32	500.505.616.75	Yes	No
BUTTE	CHICO UNIFIED	54/61424-00-006	Charter	D	5/30/2017	2/26/2020	0.00	352,786.60	352,786.60	705,573.20	501,211,189.95	Yes	No
BUTTE	CHICO UNIFIED	54/61424-00-007	Charter	D	5/30/2017	2/26/2020	0.00	509,377.20	509,377.20	1,018,754.40	502,229,944.35	Yes	No
LOS ANGELES	LOS ANGELES UNIFIED	54/64733-00-102	Charter	S	6/1/2017	3/23/2020	0.00	7,441,670.00	7,441,670.00	14,883,340.00	517.113.284.35	No	No
SAN BENITO	HOLLISTER ELEMENTARY	57/67470-00-002	Modernization	G	1/11/2017	3/25/2020	0.00	0.00	1,093,079.00	1,093,079.00	518,206,363.35	Yes	Yes
SAN MATEO	SAN CARLOS ELEMENTARY	57/69021-00-011	Modernization	G	2/1/2017	3/25/2020	0.00	0.00	4,630,726.00	4,630,726.00	522,837,089.35	Yes	No
SACRAMENTO	SAN JUAN UNIFIED	57/67447-00-061	Modernization	G	2/3/2017	3/25/2020	0.00	0.00	615,909.00	615,909.00	523,452,998.35	Yes	Yes
SAN JOAQUIN	TRACY JOINT UNIFIED	57/75499-00-011	Modernization	G	2/14/2017	3/25/2020	0.00	0.00	2,645,276.00	2,645,276.00	526,098,274.35	Yes	Yes
LOS ANGELES	DOWNEY UNIFIED	57/64451-00-029	Modernization	G	3/23/2017	3/25/2020	0.00	0.00	3,449,978.00	3,449,978.00	529,548,252.35	Yes	No
SACRAMENTO	TWIN RIVERS UNIFIED	57/76505-00-043	Modernization	G	4/5/2017	3/25/2020	0.00	0.00	833,401.00	833,401.00	530,381,653.35	Yes	No
SAN BENITO	SAN BENITO HIGH	57/67538-00-002	Modernization	G	4/27/2017	3/25/2020	0.00	0.00	1,031,453.00		531,413,106.35	Yes	No
SAN BENITO	SAN BENITO HIGH	57/67538-00-003	Modernization	G	4/27/2017	3/25/2020	0.00	0.00	3,778,111.00	3,778,111.00	535,191,217.35	Yes	No
SAN BERNARDINO	SNOWLINE JOINT UNIFIED	57/73957-00-001	Modernization	D	5/1/2017	3/25/2020	230,185.00	0.00	345,277.00	575,462.00	535,766,679.35	Yes	No
SAN BERNARDINO	SNOWLINE JOINT UNIFIED	57/73957-00-002	Modernization	D	5/1/2017	3/25/2020	0.00	0.00	1,754,749.00	1,754,749.00		Yes	No
SAN BERNARDINO SAN BERNARDINO	SNOWLINE JOINT UNIFIED	57/73957-00-003	Modernization	D	5/1/2017	3/25/2020	405,564.00	0.00	608,345.00 141,804.00	1,013,909.00		Yes	No
SAN BERNARDINO	SNOWLINE JOINT UNIFIED SNOWLINE JOINT UNIFIED	57/73957-00-004 57/73957-00-005	Modernization Modernization	D	5/1/2017 5/1/2017	3/25/2020 3/25/2020	94,536.00 233,805.00	0.00	437,644.00	236,340.00	538,771,677.35	Yes Yes	No No
SAN BERNARDINO	SNOWLINE JOINT UNIFIED	57/73957-00-005	Modernization	D	5/1/2017	3/25/2020	148,916.00	0.00	223,374.00	372,290.00		Yes	No
SAN BERNARDINO	SNOWLINE JOINT UNIFIED	57/73957-00-007	Modernization	D	5/1/2017	3/25/2020	192,959.00	0.00	289,438.00	482,397.00		Yes	No
SAN BERNARDINO	SNOWLINE JOINT UNIFIED	57/73957-00-008	Modernization	D	5/1/2017	3/25/2020	385,306.00	0.00	577,960.00	963,266.00	541,261,079.35	Yes	Yes
SAN JOAQUIN	ESCALON UNIFIED	57/68502-00-003	Modernization	G	5/4/2017	3/25/2020	0.00	0.00	173,688.00	173,688.00		Yes	Yes
ORANGE	CAPISTRANO UNIFIED	50/66464-00-023	New Construction	G	5/5/2017	3/25/2020	0.00	0.00	8,177,246.00		549,612,013.35	Yes	No
							· · · · •		. ,				317

199199199Mat. Constraint60.40070.0000.000.000.0000.00000 <th< th=""><th>County</th><th>School District</th><th>Application Number</th><th>Program</th><th>Approval</th><th>Received Date</th><th>SAB Unfunded Approval</th><th>Financial Hardship Apportionment</th><th>Loan</th><th>State Share</th><th>Total Apportionment</th><th>Cumulative Amount</th><th>Submitted Certification Letter May 2020</th><th>Grant Agreement Received as of 08/31/2020</th></th<>	County	School District	Application Number	Program	Approval	Received Date	SAB Unfunded Approval	Financial Hardship Apportionment	Loan	State Share	Total Apportionment	Cumulative Amount	Submitted Certification Letter May 2020	Grant Agreement Received as of 08/31/2020
AddMatcherMatcherCMatcherCMatcher<														
IAPControlC														
SPM 														
InternationAnd Added in profileAdded					-									
MADIAGEMADADESMADESMADESCCARDESPARCECADDRES														
CONDUCTORMINDADI ALCONTRACTORMODELLA DECAMPACECMODELLA DECAMPACEMODELLA DECAMPACE					-									
Di Abelle Jordene Jor					G	5/26/2017	3/25/2020	0.00	0.00		834,346.00		Yes	No
Did Addial Did Addial (Dif PL) Did Addia (Dif PL) <thdid (dif="" addia="" pl)<="" th=""> Did Addia (Dif)</thdid>				Modernization										No
Cis AbbillCis Abbill					-						1 - 1	. ,		
DCA MAGELLY DEPADCPUTATION OF TATURE OF A LANDOW AND ADDRESS														
ConstrainedConstrain														
D3. AVDALE. D3. AVDALE. D47.03.04PE D47.04PE D47.04PE <thd47.04pe< th=""> D47.04PE <thd47.04pe< th=""></thd47.04pe<></thd47.04pe<>					-									
MALDRAM MALDRAMMALDRAM MALDRAMGMOUNTMOU														
Schwart Schwart Spectra Schwart														
LACESACESMAG MURTE (FORMELY ACESMALE 5)More and an analysisMore and an analysis				Modernization	G			0.00						
CHARLAND CHARLANDD CHARLANDD CHARLANDD CHARLANDD CHARLANDD CHARLANDD CHARLANDD CHARLANDD CHARLANDD CHARLANDD CHARLANDD CHARLANDD CHARLANDD CHARLANDD CHARLANDD <td>PLACER</td> <td></td> <td></td> <td></td> <td>G</td> <td></td> <td></td> <td></td> <td></td> <td></td> <td></td> <td></td> <td></td> <td>Yes</td>	PLACER				G									Yes
Lick ANDER Lick ANDER INFE ^T Disk ANDER INFE ^T Disk ANDER INFE ^T Disk ANDE Disk ANDE <thdisk ande<="" th=""> <thdisk ande<="" th=""> <thd< td=""><td></td><td>ACKERMAN CHARTER (FORMERLY ACKERMAN E.S.)</td><td></td><td>Modernization</td><td>G</td><td>6/16/2017</td><td>3/25/2020</td><td></td><td></td><td>1,985,491.00</td><td>1,985,491.00</td><td>606,296,748.93</td><td>Yes</td><td>Yes</td></thd<></thdisk></thdisk>		ACKERMAN CHARTER (FORMERLY ACKERMAN E.S.)		Modernization	G	6/16/2017	3/25/2020			1,985,491.00	1,985,491.00	606,296,748.93	Yes	Yes
Link Lark Link Lark Link Lark Link Lark 														
IXEN IXENCE IXENCE <td></td>														
Direction <td></td>														
INTERDED JARDA JARDA SATURADO JALLANDO JALLAN														
CONTRACTOMANA SAUCAULEY LUMPIEDDiffer AL 2013ANA SAUCAULEY LUMPIEDDiffer AL 2013Differ AL 2013 <thdiffer 2013<="" al="" th=""></thdiffer>														
IMPENAL INFERMPENAL INFER														
CALLAGPHECE JONUPEDPHECE JONUPEDSequencing077007420000.01.001.00.40409.00.00409.00 </td <td></td>														
InfficitorCurrier UPEDStrike LubbarStrike Lu					G									
IMPERAND SPANUP CLUENTARY SPANUP CLUENTARY SPANUP CLUENTARY	RIVERSIDE	JURUPA UNIFIED	50/67090-00-013	New Construction	G	7/12/2017	4/22/2020	0.00	0.00	2,661,690.00	2,661,690.00	641,862,664.93	Yes	No
ORNAGE I. AHABRA CUPY LELEMENTARY Systems-base Modernation C PT/707 42/200 C.00 27.156.800 Systems-base Yee Yee Yee <td></td> <td></td> <td></td> <td></td> <td></td> <td></td> <td></td> <td></td> <td></td> <td>1</td> <td></td> <td></td> <td></td> <td></td>										1				
SMAL JAMUM LabCol LumPic D SMEMBA On 16 Meternation G P171071 422000 B00 B0.0 B13.377.8 P171070 P170071														
SML JOALM LRCOMMUNED SM2888-00-17 Modernation Co. PMC 2000 PMC 2000 PMC 2000 PMC 2000					-									
SACRAMENT SACRAMENT COUNTY OFFIC OF EDUCATION WITE ADD (000 H170 OFFIC OF EDUCATION WITE ADD (000 H170 OFFIC OFFIC ADD (000 H170 OFFIC ADD (000 H170 F170 H170 H170 H170 H170 H170 H170 H170 H												. , . ,		
MEEPAAL CRNTRAL UND/ HIGH STRATT 5-0-00 Medemation G 7250171 422000 G0 G0 SDR4.468.00 SDR4.468.00 <t< td=""><td></td><td></td><td></td><td></td><td></td><td></td><td></td><td></td><td></td><td></td><td></td><td></td><td></td><td></td></t<>														
LOB ANDELES LOB ANDELES INFED STR6171 Mage Des JBZ 2100 JBZ 2100 FRADE SADE Yes No MARIN MARSINL-CONTRACTINACIONA STR510170 Yes Yes No ALAMED DUBA LINFED STR501700 Yes No <														
VENTURANSMAIT A RULA LUNFEDSTR088-0.002MedicationG7280-01742202000.000.00728.0417728.04170.567.14.0857.77MedicationMedicationLOB A MURELSTR080-0500-01STR080-0500-01STR080-0500-01STR080-0500-00STR080-00STR080-00-00STR0800-00-00STR0800-00-00STR0800-00-00STR0800-00-00STR0800-00-00STR0800-00-00STR0800-00-00STR0800-00-00STR0800-00-00STR0800-00-00STR0800-00-00STR0800-00-00STR0800-00-00STR0800-00-00STR0800-00-00STR0800-00-00STR080														
ALMEDA DURLINAFED Strong of the structure Strong of the structure<		LARKSPUR-CORTE MADERA			G					985,069.00				
LGS AMACELLIS TORRANCE UNIFED STR8580.0042 Modernation G 772021 0.00 0.00 97245.00 858.01 858.01 No NMCREDC PRIACUL VINIFED STR8580.0020 Noc demandem 6 120017 4220200 0.00 0.01 97.057.00 658.18.00.00 748.00 <td>VENTURA</td> <td>SANTA PAULA UNIFIED</td> <td>57/76828-00-002</td> <td>Modernization</td> <td>G</td> <td>7/26/2017</td> <td>4/22/2020</td> <td>0.00</td> <td>0.00</td> <td>720,141.00</td> <td>720,141.00</td> <td>655,771,716.93</td> <td>Yes</td> <td>No</td>	VENTURA	SANTA PAULA UNIFIED	57/76828-00-002	Modernization	G	7/26/2017	4/22/2020	0.00	0.00	720,141.00	720,141.00	655,771,716.93	Yes	No
Inverse TEMECLAL VALLEY UNFERD 077192.000 Mode Mode 777192.000 0.00 Mode 0.00 0.00														
SMN DECO POM/M VINEED S08288.00.022 New Construction G P17207 P22020 D0.0 D0.04 P167100 P06487 P173000 P173000 P173000 P173000 P173000 P173000 P173000 P173000 P1730000 P173000 P1730000 P1730000 P1730000 P1730000 P1730000 P1730000 P17300000 P17300000 P17300000 P17300000 P173000000 P1730000000 P173000000000000000000000000000000000000														
RIVERSDE RIVERSDE UNIFIED 506721-60-023 New Construction G 872207 4222020 0.00 107.521.00 107.521.00 697.024.00 697.023.00 97.02 677.020.00 677.														
RNEERSDE NNEEDBE NNEEDBE NNEEDBE NNEEDBE NNE NNE NNE KERN FALM 975352-00-011 Modernization 6 72/2020 0.00 0.00 27.9220.00 89.03.971.03.9 Yes No RNEERSDE FALM 975352-00-011 Modernization 6 776207 52.72203 0.00 0.00 2.438.147.00 438.047.01 87.820.344.83 Yes No NAMERINACTION 0.737532-00.01 Modernization 6 776207 52.72203 0.00 0.00 2.439.147.00 74.440.078.33 Yes No LOS ANGELES TORMACE LINFED 978473-00.423 Modernization 6 7722071 5272020 0.00 0.00 4.830.147.00 74.740.293.93 Yes No LOS ANGELES TORMACE LINFED 978600-00-03 Modernization 6 722071 5272020 0.00 0.00 90.01.00 70.927.93.93 Yes No LOS ANGELES TORMACE LINFED 978600-00-04.1 M														
KERN KERN WIGH 9788329-00-11 Modernization G 971207 9277200 0.00 0.00 2.07718700 0.7130.08733 Yes No SAN BERNARDNO CHAFFEY JONT UNCN HIGH 977652-00.00 Modernization G 7120217 5277202 0.00 0.00 3.5434840 0.54481.00 75820.4433.01 Yes No SAN BERNARDNO CHAFFEY JONT UNCN HIGH 977652-00.00 Modernization G 772027 52772020 0.00 0.08 1582.2480.01 5262.2480.01 Yes No LOS ANGELES LOS ANGELES UNFED 9776520.00-00 Modernization G 772020 0.00 0.00 4,853.07.00 770.283.863 Yes No LOS ANGELES TORRANCE UNFED 9776500.00-00 Modernization G 772020 0.00 0.00 77.620.00 77.028.363.30 Yes No LOS ANGELES TORRANCE UNFED 9776500.00-00 Modernization G 772020 0.00 0.00 77.620.00 77.028.363.30 <td< td=""><td></td><td></td><td></td><td></td><td>-</td><td></td><td></td><td></td><td></td><td></td><td></td><td></td><td></td><td></td></td<>					-									
RIVERSDE PAUL SPRINGS UNIFED 506/173-00-014 New Construction G 77/2007 527/2020 0.00 0.00 4.459,147.00 67/352,044.33 Yes No SAN BERNARDNO CHAFFEY JOINT UNION HIGH 57/8753-00-05 Modernization G 71/12/017 527/2020 0.00 0.00 15.043,440 67/33.420.873 Yes No SAN BERNARDNO CHAFFEY JOINT UNION HIGH 57/8753-00-05 Modernization G 71/12/017 527/2020 0.00 0.00 72.67/820 <td></td>														
SAN BERNARDNO CHAFEY JOINT UNON HIGH 577622-004 Modernzation G 71/22017 527/202 0.00 3.504.384.00 678.324.428.93 Yes No VENTURA OXARD ELEMENTARY 507233-00.013 New Construction G 7718/2017 527/202 0.00 0.00 7.267.952.00 7267.952.00														
VENUTAM OXAMARD ELEMENTARY 507/253-00-013 New Construction G 719/2017 527/2020 0.00 0.00 7,267/552.00 70.474/528.35 Yes Ne LOS ANGELES TORRANCE UNIFIED 57/8575.06-23 Modernization G 7/22017 527/2020 0.00 0.00 950/11.00 950/11.00 7/22.83.857.859 Yes No LOS ANGELES TORRANCE UNIFIED 57/8500-00-038 Modernization G 7/22.07 0.00 0.00 950/11.00 950/11.00 7/162.03	SAN BERNARDINO			Modernization	G	7/12/2017		0.00						No
LOS ANGELES INFED 578/4733-06-23 Modernzation G 725/2017 527/2020 0.00 4.583.027.00 749.273.683.3 Yes No LOS ANGELES TORRANCE UNIFED 5785060-00-38 Modernzation G 7282017 527/2020 0.00 0.00 388.350.0 388.350.0 710.597.313.3 Yes No LOS ANGELES TORRANCE UNIFED 5785060-00-40 Modernzation G 7282017 527/2020 0.00 0.00 377.620.0 710.672.313.3 Yes No LOS ANGELES TORRANCE UNIFED 5785060-00-41 Modernzation G 7282017 527/2020 0.00 0.00 686.154.00 711.666.154.33 Yes No LOS ANGELES TORRANCE UNIFED 5785060-00-41 Modernzation G 82/2017 527/2020 0.00 0.00 686.154.00 71.657.03.00 71.657.03.00 71.657.03.00 71.657.03.00 71.657.03.00 71.657.03.00 71.657.03.00 71.657.03.00 71.657.03.00 71.657.03.00 71.657.03.00 71.657	SAN BERNARDINO	CHAFFEY JOINT UNION HIGH	57/67652-00-005	Modernization	G	7/14/2017	5/27/2020	0.00	0.00	18,082,249.00	18,082,249.00	697,406,677.93	Yes	No
LOS ANGELES TORRANCE UNIFED 5765060-00-038 Modemization G 7282017 52772020 0.00 990,710.00 790,386.93 Yes No LOS ANGELES TORRANCE UNIFED 5765060-00-040 Modemization G 7282017 52772020 0.00 0.00 376,380.00 716,397.00 716,378.00 <				New Construction										
LOS ANGELES TORRANCE UNIFIED 57/65060-0-04 Modernization G 7/28/2017 52/7/2020 0.00 0.00 388,395.00 798,302 70,00 77.63000 77.6300 77.6														
LOS ANGELES TORRANCE UNIFIED 57/65060-00-04 Modernization G 77/8200 0.00 0.07 77/8200.00 71/627.2811.33 Yes No LOS ANGELES TORRANCE UNIFIED 57/65060-00-043 Modernization G 77/8200.00 0.00 666,154.00 666,154.00 667,100 71/627.2811.33 Yes No LOS ANGELES TORRANCE UNIFIED 57/65060-00-044 Modernization G 87/217 527/2020 0.00 0.00 666,154.00 668,154.00 71/820.00 71/820.00 71/820.80 <t< td=""><td></td><td></td><td></td><td></td><td></td><td></td><td></td><td></td><td></td><td></td><td></td><td></td><td></td><td></td></t<>														
LOS ANGELES TORRANCE LUNIFIED 5756060-00-041 Modernization G 728/2017 52772020 0.00 0.00 806,800 710,979,899.31 Yes No LOS ANGELES TORRANCE LUNIFIED 5756060-00-044 Modernization G 731,2702.01 0.00 0.00 886,750.00 781,522.00 713,522.00 713,522.00 713,522.00 713,522.00 713,706.416.93.33 Yes No CANAGE IRVINE UNIFIED 5075693-00-012 New Construction 6 87/2017 52772020 0.00 0.00 18,974.810.0 718,92.873.33 Yes No ALAMEDA DUBLIN UNIFIED 5075693-00-012 New Construction 6 87/2017 52772020 0.00 0.00 18,974.810.0 714,974.958.33 Yes No LOS ANGELES ULLIAMS NART UNIFIED 5067530-00-014 New Construction 6 81/2017 52772020 0.00 0.00 6,346.577.00 734,91.785.93 Yes No ALAMEDA HURRETA VALLEY UNIFIED 5067520-00-010 N														
LOS ANGELLES TORRANCE UNIFIED 57/65060-00-04 Modernization G 707/201 52/72020 0.00 0.00 686, 154.00 714, 666, 143, 93 Yes No ORANCE INVINE UNIFIED 507/36500-00.01 New Construction G 8/2017 52/72020 0.00 0.00 18, 974, 861.00 138, 92.00 712, 552, 893.3 Yes No ALAMEDA DUBLIN UNIFIED 507/369, 00-012 New Construction G 8/70017 52/72202 0.00 0.00 18, 974, 867.00 738, 258, 554.93 Yes Yes Yes ALAMEDA DUBLIN UNIFIED 5075930-0.012 New Construction G 8/70017 52/72200 0.00 0.00 2.429, 217.00 738, 258, 54.93 Yes No COS ANGELES VILLINFED 50/7520-0.00.24 New Construction G 8/102017 52/72200					-									
LOS ANGELES TORRANCE LINIFED 57/85060-00-044 Modemization G 8/2/2017 52/2/2020 0.00 0.00 1885/750.00 712/562/83.33 Yes No CRANCE INIFED 50/73650-00-031 New Construction G 8/2/017 52/2/2020 0.00 0.00 116/52.300 713/52.300 713/50.416.393 Yes Yes ALAMEDA DUBLIN UNIFIED 50/75033-00-012 New Construction G 8/7/2017 5/2/2020 0.00 0.00 15/3/571.00 73/2.657.4571.30 Yes Yes LOS ANGELES WILLIAMS HART UNION HIGH 50/616136-00-014 New Construction G 8/7/2017 5/2/2020 0.00 0.00 2.467.247.00 74/4/861.30 Yes No SAN BERNARDINO HESPERIA UNIFIED 50/7504/4-0-035 New Construction G 8/1/2017 5/2/2020 0.00 0.00 6.45.242.00 74/4/85.33 Yes No ALAMEDA MERRINE VILIFIED 50/61176-0-009 New Construction G 8/1/2017 5/2/2020 <td></td>														
ORANGE INVINE UNIFIED 507/3850-00-031 New Construction G 8/2/017 5/27/202 0.00 0.00 1,153.423.00 1/13.763.00					-									
ALAMEDA DUBLIN UNIFIED 507/593-00-012 New Construction G 87/2017 62/4/2020 0.00 0.00 5,74,977.00 73,825,854.33 Yes Yes LOS ANGELES WILLIAMS, HART UNIOH HIGH 50/65044-00-035 New Construction G 8/10/2017 5/27/2020 0.00 0.00 461,242.	ORANGE	IRVINE UNIFIED	50/73650-00-031	New Construction	G	8/3/2017	5/27/2020	0.00	0.00	1,153,523.00	1,153,523.00	713,706,416.93	Yes	No
LOS ANGELES WILLIAM 5. HART UNION HIGH 50/65136-00-014 New Construction G 8/9/2017 5/27/2020 0.00 0.00 2,429,212.00 740,685,066.93 Yes No SAN BERNARDINO HESPERIA UNIFIED 50/7504-00-024 New Construction G 8/10/2017 5/27/2020 0.00 0.00 461,242.00 741,417,755.3 Yes No ALAMEDA FREMONT UNIFIED 50/61176-00-010 New Construction G 8/17/2017 5/27/2020 0.00 0.00 3,005,997.00 730,497,782.93 Yes No ALAMEDA FREMONT UNIFIED 50/61176-00-010 New Construction G 8/17/2017 5/27/2020 0.00 0.00 3,005,997.00 730,497,782.93 Yes No ALAMEDA RAMEDA CITY UNIFIED 50/61179-00-010 New Construction G 8/17/2017 5/27/2020 0.00 0.00 3,039,840.00 736,852,968.93 Yes Yes Nes IMPERIAL MCCABE UNION ELEMENTARY 50/6318-0-00-04 New Construction G 8/12/2				New Construction										
SAN BERNARDINO HESPERIAL NUMFIED 50/75044-00-035 New Construction G 8/10/2017 52/7/2020 0.00 0.00 461/24.200 741/146/308.93 Yes No RIVERSIDE MURRIETA VALLEY UNIFIED 50/7504-00-024 New Construction G 8/11/2017 52/7/2020 0.00 0.00 6,345,477.00 747,491,785.93 Yes No ALAMEDA FREMONT UNIFIED 50/61176-00-009 New Construction G 8/11/2017 52/7/2020 0.00 0.00 3,005,997.00 3,005,997.00 750,497,782.93 Yes No ALAMEDA FREMONT UNIFIED 50/61176-00-010 New Construction G 8/11/2017 52/7/2020 0.00 0.00 3,015,342.00 735,151,24.93 Yes Ne ALAMEDA ALAMEDA ILVINFIED 50/61176-00-010 New Construction G 8/18/2017 52/7/2020 0.00 0.00 292,373.00 766,829,503 Yes Ne IMPERIAL MCCABE UNIFIED 50/6709.0-00.14 New Construction G<					-									
RIVERSIDE MURRIETA VALLEY UNIFIED 5075200-00-024 New Construction G 8/11/2017 5/27/2020 0.00 0.00 6.345.477.00 6.345.477.00 747.491.785.93 Yes No ALAMEDA FREMONT UNIFIED 506/1176-00-010 New Construction G 8/17/2017 5/27/2020 0.00 0.00 3.005.997.00 750.497.782.39 Yes No ALAMEDA FREMONT UNIFIED 506/1176-00-010 New Construction G 8/17/2017 5/27/2020 0.00 0.00 3.015.342.00 750.497.782.39 Yes No ALAMEDA ALAMEDA CITY UNIFIED 506/119-01-002 New Construction G 8/18/2017 5/27/2020 0.00 0.00 786.829.00 756.852.958.93 Yes Yes Yes IMPERIAL MCCABE UNION ELEMENTARY 506/3190-00-00 Modernization G 8/21/2017 527/2020 0.00 0.00 2,922.373.00 766.82.989.93 Yes No ORANGE IRVIPA UNIFIED 506/709-00.014 New Construction G														
ALAMEDA FREMONT UNIFIED 50/61176-00-00 New Construction G 8/17/2017 5/27/2020 0.00 0.00 3,005,997.00 750,497,782.93 Yes No ALAMEDA FREMONT UNIFIED 50/61176-00-10 New Construction G 8/17/2017 5/27/2020 0.00 0.00 3,005,997.00 3,015,342.00 753,513,24.93 Yes No ALAMEDA ALAMEDA CITVUNIFIED 50/61176-00-10 New Construction G 8/17/2017 5/27/2020 0.00 0.00 3,015,342.00 753,513,24.93 Yes No ALAMEDA MCAMEDA CITVUNIFIED 50/61180-00-04 New Construction G 8/18/2017 5/27/2020 0.00 0.00 786,829.00 756,639,787.93 Yes No RIVER SIDE JURUPA UNIFIED 50/67090-00-014 New Construction G 8/21/2017 5/27/2020 0.00 0.00 3,318,162.00 766,829.03 Yes No ORANGE IRVINE UNIFIED 57/76560-0-042 Modernization G 8/23/2017 5/27/2020<														
ALAMEDA FREMONT UNIFIED 50/61176-00-010 New Construction G 8/17/2017 5/27/2020 0.00 0.01 3,015,342.00 3,015,342.00 753,513,124.93 Yes No ALAMEDA ALAMEDA CITY UNIFIED 50/61170-01-02 New Construction G 8/18/2017 5/27/2020 0.00 0.00 3,308,34.00 758,529,698.93 Yes Yes MIPERIAL MCCABE UNIONE ELEMENTARY 50/63180-00-004 New Construction G 8/18/2017 5/27/2020 0.00 0.00 2,922,373.00 768,529.07 763,580,160.93 Yes Yes RIVERSIDE JURUPA UNIFIED 57/7589-00-00.31 Modernization G 8/21/2017 5/27/2020 0.00 0.00 3,318,162.00 763,880,32.93 Yes No ORANGE IRVINE UNIFIED 57/73650-00-022 Modernization G 8/23/2017 5/27/2020 0.00 0.00 527,914.00 527,914.00 55,905,905.01 N/A ORANGE IRVINE UNIFIED 57/73650-00-023 Modernization G														
ALAMEDA ALAMEDA CITY UNIFIED 50/61119-01-002 New Construction G 8/18/2017 5/27/2020 0.00 0.00 3,339,834.00 756,852,958.93 Yes Yes IMPERIAL MCCABE UNION ELEMENTARY 50/6310-00-004 New Construction G 8/18/2017 5/27/2020 0.00 0.00 786,829.00 76,652,958.93 Yes Yes FRESNO CARUTHERS UNIFIED 57/75598-00-003 Modernization G 8/21/2017 5/27/2020 0.00 0.00 2,922,373.00 2,923,93 Yes No ORANGE IRVINE UNIFIED 57/76350-00-022 <t< td=""><td></td><td></td><td></td><td></td><td>-</td><td></td><td></td><td></td><td></td><td></td><td></td><td></td><td></td><td></td></t<>					-									
IMPERIAL MCCABE UNION ELEMENTARY 50/63180-00-004 New Construction G 8/18/2017 5/27/2020 0.00 0.00 786,829.00 787,639,787.93 Yes Yes FRESNO CARUTHERS UNIFIED 57/7559-00-003 Modernization G 8/21/2017 5/27/2020 0.00 0.00 2,922,373.00 720,539,787.93 Yes No RIVERSIDE JURPA UNIFIED 50/6709-00-014 New Construction G 8/21/2017 5/27/2020 0.00 0.00 3,318,162.00 <td< td=""><td></td><td></td><td></td><td></td><td></td><td></td><td></td><td></td><td></td><td></td><td></td><td></td><td></td><td></td></td<>														
FRESNO CARUTHERS UNIFIED 57/7589-00-003 Modernization G 8/21/217 5/27/2020 0.00 0.00 2,922,373.00 7605,880,160.93 Yes No RIVERSIDE JURUPA UNIFIED 50/6709-00-014 New Construction G 8/23/2017 5/27/2020 0.00 0.00 3,318,162.00 7605,880,162.03 Yes No ORANGE IRVINE UNIFIED 57/7360-00-022 Modernization G 8/23/2017 5/27/2020 0.00 0.00 527,914.00 527,914.00 764,408,328.93 Yes No ORANGE IRVINE UNIFIED 57/73650-00-023 Modernization G 8/23/2017 5/27/2020 0.00 0.00 784,679.00 764,408,328.93 Yes No LOS ANGELES UNIFIED 56/64733-000-0023 Modernization G 8/23/2017 6/24/2020 0.00 0.00 1.676,841.7 157,636.00 764,408,328.93 Yes No SACRAMENTO TWIN RIVERS UNIFIED 57/76505-00-069 Modernization G 6/21/2017 6/24/2020 <td></td>														
ORANGE IRVINE UNIFIED 577/3650-00-022 Modernization G 8/23/2017 5/27/2020 0.00 0.00 527,914.00 764,6192.93.93 Yes No ORANGE IRVINE UNIFIED 57/73650-00-023 Modernization G 8/23/2017 5/27/2020 0.00 0.00 784,679.00 784,679.00 764,6192.915.93 Yes No LOS ANGELES LOS ANGELES UNIFIED 56/64733-00-009 Overcrowing Relief Grant L 7/28/2011 6/24/2020 0.00 0.00 157,634.17 765,550.50.0 N/A N/A SACRAMENTO TWIN RIVERS UNIFIED 57/76505-00-047 Modernization G 6/21/2017 6/24/2020 0.00 0.00 1,050,006.00 766,70,38,52.01 Yes No SACRAMENTO TWIN RIVERS UNIFIED 57/76505-00-069 Modernization G 8/2/2017 6/24/2020 0.00 0.00 1,050,006.00 766,70,38,52.10 Yes No MADERA CHAWANAKE UNIFIED 57/64733-00-625 Modernization G 8/8/2017 <t< td=""><td></td><td></td><td></td><td></td><td></td><td></td><td></td><td></td><td></td><td></td><td></td><td></td><td></td><td></td></t<>														
ORANGE IRVINE UNIFIED 57/73650-00-023 Modernization G 8/23/2017 5/27/2020 0.00 784,679.00 784,679.00 785,192,915.93 Yes No LOS ANGELES LOS ANGELES UNIFIED 5/6/4733-00-009 Overcrowing Relief Grant L 7/28/2011 6/24/2020 0.00 0.00 157,634.17 755,34.17 755,36.00.01 N/A N/A SACRAMENTO TWIN RIVERS UNIFIED 57/76505-00-047 Modernization G 6/21/2017 6/24/2020 0.00 0.00 1,050,006.00 765,192,915.93 Yes No SACRAMENTO TWIN RIVERS UNIFIED 57/76505-00-047 Modernization G 6/21/2017 6/24/2020 0.00 0.00 1,050,006.00 767,138,256.10 Yes No SACRAMENTO TWIN RIVERS UNIFIED 57/76506-00-002 Modernization G 8/2/2017 6/24/2020 0.00 0.00 12,030,816.00 779,169,028.10 Yes No LOS ANGELES LOS ANGELES LOS ANGELES UNIFIED 57/64733-00-627 Modernization		JURUPA UNIFIED	50/67090-00-014				5/27/2020			3,318,162.00			Yes	
LOS ANGELES LOS ANGELES UNIFIED 56/64733-00-009 Overcrowding Relief Grant L 7/28/2011 6/24/2020 0.00 157,634.17 157,634.17 765,350,550.10 N/A N/A SACRAMENTO TWIN RIVERS UNIFIED 57/76505-00-047 Modernization G 6/21/2017 6/24/2020 0.00 0.00 1,050,006.00 766,703,8212 Yes No SACRAMENTO TWIN RIVERS UNIFIED 57/76505-00-069 Modernization G 6/21/2017 6/24/2020 0.00 0.00 1,050,006.00 766,703,8212 Yes No SACRAMENTO TWIN RIVERS UNIFIED 50/75606-00-002 New Construction G 8/2/2017 6/24/2020 0.00 0.00 12,03,816.00 72,085.00 79,169,028.10 Yes No LOS ANGELES LOS ANGELES UNIFIED 57/64733-00-627 Modernization G 8/8/2017 6/24/2020 0.00 0.00 2,087,988.00 78,85,00,10 Yes No LOS ANGELES LOS ANGELES UNIFIED 57/64733-00-627 Modernization G														
SACRAMENTO TWIN RIVERS UNIFIED 57/76505-00-047 Modernization G 6/21/2017 6/24/2020 0.00 1,050,006.00 766,400,556.10 Yes No SACRAMENTO TWIN RIVERS UNIFIED 57/76505-00-069 Modernization G 6/21/2017 6/24/2020 0.00 0.00 1,050,006.00 766,400,556.10 Yes No MADERA CHAWANAKE UNIFIED 57/76506-00-002 New Construction G 8/2/2017 6/2/4/2020 0.00 0.00 1,203,016.00 77,19,80,228.10 Yes No LOS ANGELES LOS ANGELES UNIFIED 57/64733-00-625 Modernization G 8/8/2017 6/2/4/2020 0.00 0.00 2,087,988.00 781,87,016.10 Yes No LOS ANGELES LOS ANGELES UNIFIED 57/64733-00-627 Modernization G 8/8/2017 6/24/2020 0.00 0.00 3,348,503.00 784,675,716.10 Yes No LOS ANGELES LOS ANGELES UNIFIED 57/64733-00-628 Modernization G 8/8/2017 6/24/2020 0.00<														
SACRAMENTO TWIN RIVERS UNIFIED 57/76505-00-069 Modernization G 6/21/2017 6/24/2020 0.00 737,656.00 767,138,212.10 Yes No MADERA CHAWXANAKEE UNIFIED 507/6506-00-002 New Construction G 8/2/2017 6/2/2/2020 0.00 0.00 12,030,816.00 779,198,212.10 Yes No LOS ANGELES LOS ANGELES UNIFIED 57/64733-00-625 Modernization G 8/8/2017 6/2/2/2020 0.00 0.00 12,030,816.00 779,192,0716.10 Yes No LOS ANGELES LOS ANGELES UNIFIED 57/64733-00-627 Modernization G 8/8/2017 6/2/2/202 0.00 0.00 3,344,503.00 734,656.00 746,405,716.10 Yes No LOS ANGELES LOS ANGELES UNIFIED 57/64733-00-627 Modernization G 8/8/2017 6/2/2/202 0.00 0.00 3,344,503.00 736,179,100 Yes No LOS ANGELES LOS ANGELES UNIFIED 57/64733-00-628 Modernization G 8/8/2017 6/2/														
MADERA CHAWANAKEE UNIFIED 5075606-00-002 New Construction G 8/2/2017 6/24/2020 0.00 12,030,816.00 779,169,028.10 Yes No LOS ANGELES LOS ANGELES UNIFIED 57/64733-00-627 Modernization G 8/8/2017 6/24/2020 0.00 0.00 2,087,988.00 781,267,016.10 Yes No LOS ANGELES LOS ANGELES UNIFIED 57/64733-00-627 Modernization G 8/8/2017 6/24/2020 0.00 0.00 3,348,503.00 3,48,050,19.10 Yes No LOS ANGELES LOS ANGELES UNIFIED 57/64733-00-628 Modernization G 8/8/2017 6/24/2020 0.00 0.00 3,348,503.00 3,48,050,19.10 Yes No LOS ANGELES LOS ANGELES UNIFIED 57/64733-00-628 Modernization G 8/8/2017 6/24/2020 0.00 0.00 1,573,791.00 766,179,510.10 Yes No														
LOS ANGELES UNIFIED 57/64733-00-625 Modernization G 8/8/2017 6/24/2020 0.00 2.087,988.00 781,257,016.10 Yes No LOS ANGELES LOS ANGELES UNIFIED 57/64733-00-627 Modernization G 8/8/2017 6/24/2020 0.00 0.00 3,348,503.00 781,257,016.10 Yes No LOS ANGELES LOS ANGELES UNIFIED 57/64733-00-627 Modernization G 8/8/2017 6/24/2020 0.00 0.00 3,348,503.00 781,257,016.10 Yes No LOS ANGELES LOS ANGELES UNIFIED 57/64733-00-628 Modernization G 8/8/2017 6/24/2020 0.00 0.00 1,573,791.00 786,179,310.10 Yes No														
LOS ANGELES LOS ANGELES UNIFIED 57/64733-00-627 Modernization G 8/8/2017 6/24/2020 0.00 0.00 3,348,503.00 784,605,519.10 Yes No LOS ANGELES LOS ANGELES UNIFIED 57/64733-00-628 Modernization G 8/8/2017 6/24/2020 0.00 0.00 1,573,791.00 786,605,519.10 Yes No														
LOS ANGELES LOS ANGELES UNIFIED 57/64733-00-628 Modernization G 8/8/2017 6/24/2020 0.00 0.00 1,573,791.00 1,573,791.00 786,179,310.10 Yes No														
LOS ANGELES LOS ANGELES UNIFIED 57/64733-20-022 Modernization G 8/8/2017 6/24/2020 0.00 0.00 930.379.00 787.109.689.10 Yes No														
	LOS ANGELES	LOS ANGELES UNIFIED	57/64733-20-022	Modernization	G	8/8/2017	6/24/2020			930,379.00				No

County	School District	Application Number	Program	Approval	Received Date	SAB Unfunded Approval	Financial Hardship Apportionment	Loan	State Share	Total Apportionment	Cumulative Amount	Submitted Certification Letter May 2020	Grant Agreement Received as of 08/31/2020
TULARE	PORTERVILLE UNIFIED	50/75523-00-009	New Construction	G	8/11/2017	6/24/2020	0.00	0.00	2,992,014.00	2,992,014.00	790,101,703.10	Yes	No
LOS ANGELES	AZUSA UNIFIED PORTERVILLE UNIFIED	57/64279-00-021	Modernization	G	8/11/2017	6/24/2020	0.00	0.00	2,168,183.00	2,168,183.00	792,269,886.10 799,185,836,10	Yes	No
TULARE TULARE	PORTERVILLE UNIFIED	57/75523-00-015 57/75523-00-016	Modernization	G	8/11/2017 8/11/2017	6/24/2020 6/24/2020	0.00	0.00	6,915,950.00 3,469,961.00	6,915,950.00 3,469,961.00	802,655,797.10	Yes Yes	No
SONOMA	RINCON VALLEY UNION ELEMENTARY	57/70896-00-011	Modernization Modernization	G	8/14/2017	6/24/2020	0.00	0.00	1.830.317.00	1,830,317.00	804,486,114.10	Yes	No
FRESNO	SANGER UNIFIED	50/62414-00-019	New Construction	G	8/15/2017	6/24/2020	0.00	0.00	573,594.00	573,594.00	805,059,708.10	Yes	No
FRESNO	SANGER UNIFIED	50/62414-00-021	New Construction	G	8/15/2017	6/24/2020	0.00	0.00	93,460.00	93,460.00	805,153,168.10	Yes	No
KERN	BAKERSFIELD CITY ELEMENTARY	50/63321-00-031	New Construction	G	8/15/2017	6/24/2020	0.00	0.00	1,647,344.00	1,647,344.00	806,800,512.10	Yes	No
SACRAMENTO	NATOMAS UNIFIED	50/75283-00-020	New Construction	G	8/15/2017	6/24/2020	0.00	0.00	3,360,845.00	3,360,845.00	810,161,357.10	Yes	No
CONTRA COSTA	MARTINEZ UNIFIED	50/61739-00-003	New Construction	G	8/16/2017	6/24/2020	0.00	0.00	3,024,304.00	3,024,304.00	813,185,661.10	Yes	No
ORANGE	IRVINE UNIFIED	57/73650-00-021	Modernization	G	8/23/2017	6/24/2020	0.00	0.00	625,105.00	625,105.00	813,810,766.10	Yes	No
TULARE	CUTLER-OROSI JOINT UNIFIED	50/71860-00-006	New Construction	G	8/24/2017	6/24/2020	0.00	0.00	2,879,012.00	2,879,012.00	816,689,778.10	Yes	No
ORANGE	IRVINE UNIFIED	50/73650-00-032	New Construction	G	8/24/2017	6/24/2020	0.00	0.00	398,771.00	398,771.00	817,088,549.10	Yes	No
FRESNO	WASHINGTON UNIFIED	57/76778-00-004	Modernization	G	8/29/2017	6/24/2020	0.00	0.00	799,711.00	799,711.00	817,888,260.10	Yes	No
SACRAMENTO	SACRAMENTO CITY UNIFIED	50/67439-00-004	New Construction	G	8/30/2017	6/24/2020	0.00	0.00	1,875,959.00	1,875,959.00	819,764,219.10	Yes	No
SACRAMENTO	SACRAMENTO CITY UNIFIED	57/67439-00-075	Modernization	G	8/30/2017	6/24/2020	0.00	0.00	43,333.00	43,333.00	819,807,552.10	Yes	No
LOS ANGELES	TORRANCE UNIFIED	57/65060-00-045	Modernization	G	9/1/2017	6/24/2020	0.00	0.00	3,737,773.00	3,737,773.00	823,545,325.10	Yes	No
ORANGE	IRVINE UNIFIED	50/73650-00-033	New Construction	G	9/6/2017	6/24/2020	0.00	0.00	42,947,948.00	42,947,948.00	866,493,273.10	Yes	No
SAN DIEGO	SWEETWATER UNION HIGH	57/68411-00-044	Modernization	G	9/8/2017	6/24/2020	0.00	0.00	1,872,443.00	1,872,443.00	868,365,716.10	Yes	No
SAN DIEGO KERN	SWEETWATER UNION HIGH BAKERSFIELD CITY ELEMENTARY	57/68411-00-048 50/63321-00-032	Modernization New Construction	G	9/8/2017 9/14/2017	6/24/2020 6/24/2020	0.00	0.00	2,370,936.00 2,886,303.00	2,370,936.00 2,886,303.00	870,736,652.10 873,622,955.10	Yes Yes	No No
KERN	BAKERSFIELD CITY ELEMENTARY BAKERSFIELD CITY ELEMENTARY	50/63321-00-032	New Construction	G	9/14/2017 9/15/2017	6/24/2020	0.00	0.00	1,671,224.00	2,886,303.00	875,294,179.10	Yes	No
LOS ANGELES	BURBANK UNIFIED	50/64337-00-003	New Construction	G	9/21/2017	6/24/2020	0.00	0.00	706,454.00	706,454.00	876,000,633.10	Yes	No
SAN BERNARDINO	VICTOR ELEMENTARY	57/67918-00-007	Modernization	G	9/25/2017	6/24/2020	0.00	0.00	989,036.00	989,036.00	876,989,669.10	Yes	No
KERN	MAPLE ELEMENTARY	50/63610-00-001	New Construction	G	6/11/2020	6/24/2020	295,459.00	0.00	295,459.00	590,918.00	877,580,587.10	Yes	No
SAN DIEGO	DEHESA	50/68049-00-001	New Construction	G	8/31/2015	8/26/2020	0.00	0.00	1,653,281.00	1,653,281.00	879,233,868.10	Yes	No
TULARE	PORTERVILLE UNIFIED	50/75523-00-007	New Construction	G	3/29/2016	8/26/2020	0.00	0.00	4,489,335.00	4,489,335.00	883,723,203.10	Yes	No
SUTTER	BRITTAN ELEMENTARY	50/71357-00-002	New Construction	G	5/5/2017	8/26/2020	1,263,640.00	0.00	1,263,640.00	2,527,280.00	886,250,483.10	Yes	No
ALAMEDA	OAKLAND UNIFIED	54/61259-00-006	Charter	D	6/5/2017	8/26/2020	0.00	24,010.20	24,010.20	48,020.40	886,298,503.50	Yes	No
LOS ANGELES	LOS ANGELES UNIFIED	57/64733-00-612	Modernization	G	6/20/2017	8/26/2020	0.00	0.00	2,912,661.00	2,912,661.00	889,211,164.50	Yes	No
LOS ANGELES	LOS ANGELES UNIFIED	57/64733-00-613	Modernization	G	6/20/2017	8/26/2020	0.00	0.00	2,400,270.00	2,400,270.00	891,611,434.50	Yes	No
LOS ANGELES	LOS ANGELES UNIFIED	57/64733-00-614 57/64733-00-615	Modernization Modernization	G	6/20/2017	8/26/2020	0.00	0.00	2,124,139.00 2,952.855.00	2,124,139.00	893,735,573.50	Yes	No
LOS ANGELES LOS ANGELES	LOS ANGELES UNIFIED	57/64733-00-616	Modernization	G	6/20/2017 6/20/2017	8/26/2020 8/26/2020	0.00	0.00	2,952,855.00	2,952,855.00	896,688,428.50 898,456,064.50	Yes Yes	No No
SACRAMENTO	TWIN RIVERS UNIFIED	57/76505-00-048	Modernization	G	6/21/2017	8/26/2020	0.00	0.00	916,916.00	916.916.00	899.372.980.50	Yes	No
LOS ANGELES	LOS ANGELES UNIFIED	57/64733-00-617	Modernization	G	7/6/2017	8/26/2020	0.00	0.00	1,885,627.00	1,885,627.00	901.258.607.50	Yes	No
LOS ANGELES	LOS ANGELES UNIFIED	57/64733-00-618	Modernization	G	7/6/2017	8/26/2020	0.00	0.00	3.445.943.00	3,445,943.00	904,704,550.50	Yes	No
LOS ANGELES	LOS ANGELES UNIFIED	57/64733-00-619	Modernization	G	7/6/2017	8/26/2020	0.00	0.00	3,681,908.00	3,681,908.00	908,386,458.50	Yes	No
LOS ANGELES	LOS ANGELES UNIFIED	57/64733-00-621	Modernization	G	7/18/2017	8/26/2020	0.00	0.00	1,869,832.00	1,869,832.00	910,256,290.50	Yes	No
LOS ANGELES	LOS ANGELES UNIFIED	57/64733-39-008	Modernization	G	7/18/2017	8/26/2020	0.00	0.00	1,824,697.00	1,824,697.00	912,080,987.50	Yes	No
LOS ANGELES	LOS ANGELES UNIFIED	57/64733-20-019	Modernization	G	7/25/2017	8/26/2020	0.00	0.00	1,141,195.00	1,141,195.00	913,222,182.50	Yes	No
SACRAMENTO	TWIN RIVERS UNIFIED	57/76505-00-050	Modernization	G	7/28/2017	8/26/2020	0.00	0.00	1,116,158.00	1,116,158.00	914,338,340.50	Yes	No
SAN MATEO	SEQUOIA UNION HIGH	57/69062-00-037	Modernization	G	8/3/2017	8/26/2020	0.00	0.00	681,014.00	681,014.00	915,019,354.50	Yes	No
RIVERSIDE TULARE	CORONA-NORCO UNIFIED PORTERVILLE UNIFIED	50/67033-05-001 50/75523-00-008	New Construction	G	8/8/2017 8/11/2017	8/26/2020 8/26/2020	0.00	0.00	1,131,065.00 1,411,275.00	1,131,065.00	916,150,419.50 917,561,694.50	Yes Yes	No No
PLACER	WESTERN PLACER UNIFIED	50/66951-00-009	New Construction New Construction	G	8/14/2017	8/26/2020	0.00	0.00	3,097,171.00	3,097,171.00	920,658,865.50	Yes	No
MARIN	LARKSPUR-CORTE MADERA	57/65367-00-007	Modernization	G	8/14/2017	8/26/2020	0.00	0.00	846,713.00	846.713.00	921,505,578.50	Yes	No
FRESNO	SANGER UNIFIED	50/62414-00-020	New Construction	G	8/15/2017	8/26/2020	0.00	0.00	935,286.00	935,286.00	922,440,864.50	Yes	No
SAN DIEGO	ESCONDIDO UNION ELEMENTARY	50/68098-00-007	New Construction	G	8/15/2017	8/26/2020	0.00	0.00	3,610,216.00	3,610,216.00	926,051,080.50	Yes	No
SAN DIEGO	ESCONDIDO UNION ELEMENTARY	50/68098-00-008	New Construction	G	8/16/2017	8/26/2020	0.00	0.00	1,455,429.00	1,455,429.00	927,506,509.50	Yes	No
LOS ANGELES	LOS ANGELES UNIFIED	57/64733-00-629	Modernization	G	8/16/2017	8/26/2020	0.00	0.00	3,021,556.00	3,021,556.00	930,528,065.50	Yes	No
LOS ANGELES	LOS ANGELES UNIFIED	57/64733-73-005	Modernization	G	8/16/2017	8/26/2020	0.00	0.00	5,326,797.00	5,326,797.00	935,854,862.50	Yes	No
SAN DIEGO	ESCONDIDO UNION ELEMENTARY	57/68098-00-013	Modernization	G	8/16/2017	8/26/2020	0.00	0.00	1,149,405.00	1,149,405.00	937,004,267.50	Yes	No
PLACER	PLACER UNION HIGH	50/66894-01-001	New Construction	G	8/24/2017	8/26/2020	0.00	0.00	15,069,150.00	15,069,150.00	952,073,417.50	Yes	No
MERCED	MERCED CITY ELEMENTARY	50/65771-00-022	New Construction	G	8/25/2017	8/26/2020	0.00	0.00	1,345,754.00	1,345,754.00	953,419,171.50	Yes	No
LOS ANGELES		57/64733-00-630	Modernization	G	8/30/2017	8/26/2020	0.00	0.00	1,930,397.00	1,930,397.00	955,349,568.50	Yes	No
SONOMA GLENN	RINCON VALLEY UNION ELEMENTARY CAPAY JOINT UNION ELEMENTARY	57/70896-00-012 50/62554-00-001	Modernization	G	8/31/2017	8/26/2020	0.00	0.00	727,997.00	727,997.00	956,077,565.50	Yes	
MONTEREY	NORTH MONTEREY COUNTY UNIFIED	57/73825-00-010	New Construction Modernization	G	9/1/2017 9/7/2017	8/26/2020 8/26/2020	1,771,424.00	0.00	1,807,023.00 3,878,002.00	3,578,447.00	959,656,012.50 963,534,014.50	Yes Yes	No No
SAN DIEGO	SWEETWATER UNION HIGH	57/68411-00-043	Modernization	G	9/8/2017	8/26/2020	0.00	0.00	3,902,789.00	3,902,789.00	967,436,803.50	Yes	No
SAN DIEGO	SWEETWATER UNION HIGH	57/68411-00-045	Modernization	G	9/8/2017	8/26/2020	0.00	0.00	3,518,567.00	3,518,567.00	970.955.370.50	Yes	No
SAN DIEGO	SWEETWATER UNION HIGH	57/68411-00-046	Modernization	G	9/8/2017	8/26/2020	0.00	0.00	1,629,539.00	1.629.539.00	972,584,909.50	Yes	No
SAN DIEGO	SWEETWATER UNION HIGH	57/68411-00-047	Modernization	G	9/8/2017	8/26/2020	0.00	0.00	1,981,832.00	1,981,832.00	974,566,741.50	Yes	No
SACRAMENTO	TWIN RIVERS UNIFIED	57/76505-00-052	Modernization	G	9/8/2017	8/26/2020	0.00	0.00	623,963.00	623,963.00	975,190,704.50	Yes	No
SACRAMENTO	TWIN RIVERS UNIFIED	57/76505-00-054	Modernization	G	9/8/2017	8/26/2020	0.00	0.00	1,796,253.00	1,796,253.00	976,986,957.50		No
LOS ANGELES	LOS ANGELES UNIFIED	57/64733-00-633	Modernization	G	9/13/2017	8/26/2020	0.00	0.00	674,911.00	674,911.00			No
LOS ANGELES	LOS ANGELES UNIFIED	57/64733-10-003	Modernization	G	9/13/2017	8/26/2020	0.00	0.00	843,256.00	843,256.00	978,505,124.50	Yes	No
SAN DIEGO	ESCONDIDO UNION ELEMENTARY	57/68098-00-014	Modernization	G	9/14/2017	8/26/2020	0.00	0.00	3,293,647.00	3,293,647.00			No
MERCED		50/65862-00-002	New Construction	G	9/15/2017	8/26/2020	0.00	0.00	4,723,287.00	4,723,287.00	986,522,058.50	Yes	No
MERCED		57/65862-00-002	Modernization	G	9/15/2017	8/26/2020	0.00	0.00	2,822,424.00	2,822,424.00	989,344,482.50		No
IMPERIAL LOS ANGELES	HEBER ELEMENTARY LOS ANGELES UNIFIED	50/63131-00-007 57/64733-00-634	New Construction Modernization	G	9/18/2017 9/20/2017	8/26/2020 8/26/2020	0.00	0.00	3,016,170.00 1,080,890.00	3,016,170.00	992,360,652.50 993,441,542.50		No
ORANGE	NEWPORT-MESA UNIFIED	57/66597-00-042	Modernization	G	9/20/2017	8/26/2020	0.00	0.00	365,891.00	365,891.00	993,807,433.50	Yes	No
SAN BERNARDINO	VICTOR ELEMENTARY	57/67918-00-006	Modernization	G	9/25/2017	8/26/2020	0.00	0.00	956,083.00	956,083.00			No
SISKIYOU	YREKA UNION HIGH	57/70516-00-003	Modernization	G	9/25/2017	8/26/2020	0.00	0.00	831,342.00	831,342.00	995,594,858.50	Yes	No
LOS ANGELES	SAUGUS UNION ELEMENTARY	50/64998-00-019	New Construction	G	9/27/2017	8/26/2020	0.00	0.00	3,562,714.00	3,562,714.00	999,157,572.50		No
RIVERSIDE	PERRIS ELEMENTARY	54/67199-00-002	Charter	G	12/19/2019	8/26/2020	0.00	0.00	801,843.20	801,843.20	999,959,415.70	Yes	No
BUTTE	CHICO UNIFIED	54/61424-00-005	Charter	G	3/30/2020	8/26/2020	0.00	373,464.00	373,464.00		1,000,706,343.70	Yes	No
						Total	\$20,954,997.01	\$21,868,378.55	\$957,882,968.14	\$1,000,706,343.70			210

County	School District	Application Number	Program	Approval	Received Date	SAB Unfunded Approval	Financial Hardship Apportionment	Loan	State Share	Total Apportionment	Cumulative Amount	Submitted Certification Letter May 2020	Grant Agreement Received as of 08/31/2020
--------	-----------------	-----------------------	---------	----------	---------------	--------------------------	-------------------------------------	------	-------------	------------------------	----------------------	---	---

*This Unfunded List (Lack of AB 55 Loans) includes \$34.7 million for 19 projects for Charter School Facilities Program Preliminary Apportionments for Design and Site Funding.

INFORMATION ITEM

SCHOOL FACILITY PROGRAM OFFICE OF PUBLIC SCHOOL CONSTRUCTION FUNDING WORKLOAD LISTING (Applications Received Through August 31, 2020)

The New Construction and Modernization projects on this list represent completed applications awaiting the Office of Public School Construction (OPSC) processing and scheduling to the State Allocation Board.

This list includes future workload that is identified as:

- Pending reflects workload that has been processed by OPSC but awaiting further information/documentation from the district.
- Reviewing reflects currently being processed by OPSC.

Pursuant to SFP Regulation Section 1859.95.1, this list also includes applications that were received, but not reviewed by OPSC. This list is presented to the State Allocation Board for acknowledgement.

This list is also available on the <u>OPSC Website</u> and is updated on the first and third Fridays of each month.

District	County	Site Name	Application Number	OPSC Date Received	Estimated State Grant (a)	Financial Hardship (b)	Notification Occurred**
Sequoia Union High	San Mateo	Redwood High	50/69062-01-014	08/03/17	\$ 2,218,255		10/2/2010
Alisal Union	Monterey	Fremont Elementary	50/65961-00-011	08/10/17	\$ 7,231,447	\$-	10/2/2019
Old Adobe Union Elementary	Sonoma	Loma Vista Immersion Academy	50/70847-00-003	08/15/17	\$ 1,363,324	\$ -	10/2/2019
Placer Union High	Placer	Del Oro High	50/66894-00-006	08/24/17	\$ 14,245,259	\$ -	11/1/2019
Palo Verde Union Elementary	Tulare	Palo Verde Elementary	50/72033-00-004	09/01/17	\$ 61,069	\$ 61,069	11/1/2019
Raymond-Knowles Union Elementary	Madera	Raymond-Knowles Elementary	50/65276-00-001	09/19/17	\$ 197,883		11/1/2019
Banta Elementary	San Joaquin	Banta Elementary	50/68486-00-003	09/29/17	\$ 196,978	\$ 196,978	11/1/2019
Antelope Elementary	Tehama	Antelope Elementary	50/71472-00-001	10/06/17	\$ 38,695	\$ -	1/6/2020
Antelope Elementary	Tehama	Antelope Elementary	50/71472-00-002	10/06/17	\$ 38,695	\$ -	1/6/2020
Antelope Elementary	Tehama	Antelope Elementary	50/71472-00-003	10/06/17	\$ 38,695	\$ -	1/6/2020
Milpitas Unified	Santa Clara	Mabel Mattos Elementary	50/73387-00-001	10/12/17	\$ 16,845,997	\$ -	1/6/2020
Firebaugh-Las Deltas Joint Unified	Fresno	Arthur E. Mills Intermediate	50/73809-00-005	10/12/17	\$ 397,254		
Panama-Buena Vista Union	Kern	Dolores S. Whitley Elementary	50/63362-00-041	10/16/17	\$ 12,071,259		1
Lancaster Elementary	Los Angeles	Linda Verde Elementary	50/64667-00-011	10/17/17	\$ 1,115,805		1/6/2020
Greenfield Union Elementary	Monterey	Apple Avenue Elementary	50/66035-00-002	10/19/17	\$ 9,381,712		1/6/2020
Central Unified	Fresno	Hahn Phan Tilley	50/73965-00-019	10/23/17	\$ 11,679,644		1/6/2020
Hollister Elementary	San Benito	Santana Ranch Elementary TK-8	50/67470-00-003	10/26/17	\$ 2,061,901		1/6/2020
Fremont Unified	Alameda		50/61176-00-011	10/31/17	\$ 32,667,294		1/6/2020
		Lila Bringhurst Elementary	50/67538-00-002	10/31/17			
San Benito High San Marcos Unified	San Benito San Diego	San Benito High Alvin M Dunn Elementary	50/67538-00-002	10/31/17	\$ 5,002,975 \$ 8,926,096		1/6/2020
				10/31/17	-,,		
Dinuba Unified	Tulare	New High	50/75531-00-006		\$ 1,195,768		1/6/2020
Wiseburn Unified	Los Angeles	Wiseburn High	50/76869-00-001	10/31/17	\$ 963,069		1/6/2020
San Marcos Unified	San Diego	Alvin M Dunn Elementary	50/73791-00-017	11/03/17	\$ 433,316		2/26/2020
Oxnard Elementary	Ventura	Thurgood Marshall Elementary	50/72538-00-014	11/13/17	\$ 4,113,728		2/26/2020
Lammersville Joint Unified	San Joaquin	Mountain House High	50/76760-00-008	11/29/17	\$ 4,515,588		2/26/2020
Millville Elementary	Shasta	Millville Elementary	50/70052-00-002	12/04/17	\$ 387,910		2/26/2020
Hollister Elementary	San Benito	Sunnyslope Elementary	50/67470-00-004	12/07/17	\$ 5,060,372		2/26/2020
Wasco Union Elementary	Kern	Teresa Burke Elementary	50/63842-00-004	12/11/17	\$ 926,805	\$ -	2/26/2020
Ceres Unified	Stanislaus	Central Valley High	50/71043-00-034	12/14/17	\$ 2,348,896	\$ -	2/26/2020
Beaumont Unified	Riverside	Starlight Elementary	50/66993-00-019	12/19/17	\$ 13,448,499		2/26/2020
Kerman Unified	Fresno	Kerman High	50/73999-00-009	12/19/17	\$ 8,430,953	\$ -	2/26/2020
Santa Maria Joint Union High	Santa Barbara	Ernest Righetti High	50/69310-00-007	12/21/17	\$ 16,425,817	\$ -	3/4/2020
Irvine Unified	Orange	Stone Creek Elementary	50/73650-00-034	12/26/17	\$ 681,602	\$ -	3/4/2020
Fremont Unified	Alameda	American High	50/61176-00-012	01/02/18	\$ 8,941,241	\$ -	3/4/2020
Merced City Elementary	Merced	Franklin Elementary	50/65771-00-023	01/04/18	\$ 1,254,719		3/4/2020
Butteville Union Elementary	Siskiyou	Butteville Elementary	50/70201-00-002	01/08/18	\$ 794,536	\$ -	3/4/2020
Menifee Union Elementary	Riverside	Elementary #14	50/67116-00-015	01/10/18	\$ 13,764,919		
Rio Elementary	Ventura	Rio Steam K-8	50/72561-00-006	01/12/18	\$ 12,743,164		
Redondo Beach Unified	Los Angeles	Redondo Union High	50/75341-00-001	01/16/18	\$ 2,646,278		
San Ramon Valley Unified	Contra Costa	Stone Valley Middle	50/61804-00-042	01/17/18	\$ 2,259,928		3/4/2020
Monson-Sultana Joint Union Elementary	Tulare	Monson-Sultana Elementary	50/72009-00-002	01/22/18	\$ 189,699		3/4/2020
Escondido Union	San Diego	Central Elementary	50/68098-00-002	01/23/18	\$ 3,704,661		3/4/2020
Fairfield-Suisun Unified	Solano	Public Safety Academy	50/70540-00-027	01/25/18	\$ 3,704,001		
Irvine Unified							3/4/2020
	Orange	Creekside High	50/73650-00-035	01/25/18	\$ 1,579,717		
Irvine Unified	Orange	Sierra Vista Middle	50/73650-00-036	01/25/18	\$ 1,572,100		3/4/2020
Irvine Unified	Orange	South Lake Middle	50/73650-00-037	01/25/18	\$ 870,227		3/4/2020
Southern Kern Unified	Kern	Hamilton Elementary	50/63776-00-002	02/13/18	\$ 11,736,558		4/2/2020
West Park Elementary	Fresno	West Park Elementary	50/62539-00-001	02/15/18	\$ 528,065		4/2/2020
Beaumont Unified	Riverside	Beaumont Senior High	50/66993-00-020	02/20/18	\$ 965,901		4/2/2020
Carpinteria Unified	Santa Barbara	Carpinteria Family	50/69146-00-002	02/27/18	\$ 1,382,615		
Carpinteria Unified	Santa Barbara	Canalino Elementary	50/69146-00-003	02/27/18	\$ 1,252,982		
Irvine Unified	Orange	Eastshore Elementary	50/73650-00-038	03/02/18	\$ 835,854		4/2/2020
Irvine Unified	Orange	Venado Middle	50/73650-00-039	03/02/18	\$ 2,231,969		
Corona-Norco Unified	Riverside	John Adams Elementary	50/67033-00-041	03/06/18	\$ 3,086,390	\$-	4/2/2020
Roseville Joint Union High	Placer	New High School #6	50/66928-00-008	03/12/18	\$ 26,629,500	\$ -	
Tulare City	Tulare	Alpine Vista Elementary	50/72231-00-005	03/13/18	\$ 3,969,972	\$ -	
Gerber Union Elementary	Tehama	Gerber Elementary	50/71548-00-001	03/15/18	\$ 468,016		
Newman-Crows Landing Unified	Stanislaus	Hurd Barrington Elementary	50/73601-00-005	03/16/18	\$ 578,350		
Snowline Joint Unified	San Bernardino		50/73957-00-016	03/19/18	\$ 1,850,720		1

District	County	Site Name	Application Number	OPSC Date Received	Estimated State Grant (a)	Financial Hardship (b)	Notification Occurred**
Snowline Joint Unified	San Bernardino	New Elementary	50/73957-00-017	03/19/18	\$ 84,062	\$ 84,062	
Snowline Joint Unified	San Bernardino	New Elementary	50/73957-00-018	03/19/18	\$ 84,062	\$ 84,062	
San Jacinto Unified	Riverside	New Middle School	50/67249-00-017	03/21/18	\$ 25,322,444		
Irvine Unified	Orange	Loma Ridge Elementary	50/73650-00-040	03/21/18	\$ 33,872,655	\$ -	
Guadalupe Union Elementary	Santa Barbara	New Middle	50/69203-00-001	03/22/18	\$ 9,470,146	\$ 9,470,146	
Livingston Union	Merced	Campus Park Elementary	50/65748-00-003	03/28/18	\$ 2,247,743	\$ -	
Livingston Union	Merced	Selma Herndon Elementary	50/65748-00-004	03/28/18	\$ 1,101,192	\$ -	
Livingston Union	Merced	Yamato Colony Elementary	50/65748-00-005	03/28/18	\$ 774,268	\$ -	
Victor Elementary	San Bernardino	Elementary School #20	50/67918-00-011	03/30/18	\$ 10,935,579	\$ -	
Madera Unified	Madera	Matilda Torres High	50/65243-00-011	04/03/18	\$ 36,161,659	\$-	
San Jose Unified	Santa Clara	San Jose High	50/69666-00-001	04/06/18	\$ 471,583	\$ -	
Corona-Norco Unified	Riverside	Lincoln Alternative Elementary	50/67033-00-042	04/10/18	\$ 1,641,187	\$-	
Irvine Unified	Orange	Rancho San Joaquin Middle	50/73650-00-041	04/11/18	\$ 1,108,967	\$ -	
Coalinga-Huron Unified	Fresno	Huron Elementary	50/62125-00-005	04/13/18	\$ 3,166,987	\$-	
Coalinga-Huron Unified	Fresno	Henry F Bishop Elementary	50/62125-00-006	04/13/18	\$ 2,601,786	\$-	
Coalinga-Huron Unified	Fresno	Nell Dawson Elementary	50/62125-00-007	04/13/18	\$ 3,397,140	\$-	
Coalinga-Huron Unified	Fresno	Huron Middle	50/62125-00-008	04/13/18	\$ 3,304,410	\$-	
Santa Maria Joint Union High	Santa Barbara	Ag Ed & Career Tech Center	50/69310-00-008	04/17/18	\$ 4,547,024	\$-	
San Marcos Unified	San Diego	San Marcos Middle	50/73791-00-018	04/17/18	\$ 9,500,378	\$-	
Clay Joint Elementary	Fresno	Clay Elementary	50/62109-00-003	04/19/18	\$ 1,422,476	\$ 1,422,476	
Buckeye Union Elementary	El Dorado	Charter Montessori Valley View Campus	50/61838-00-008	04/23/18	\$ 2,289,961	\$ -	
Oxnard	Ventura	Elm Street Elementary	50/72538-00-015	04/30/18	\$ 8,595,811	\$-	
Oakley Union Elementary	Contra Costa	Summer Lake Elementary	50/61762-00-011	05/03/18	\$ 11,345,343	\$ 11,345,343	
Centinela Valley Union High	Los Angeles	Lawndale High	50/64352-00-006	05/04/18	\$ 5,840,880	\$ -	
Sutter Union High	Sutter	Sutter High	50/71449-00-003	05/08/18	\$ 6,127,663	\$ 6,127,663	
Sanger Unified	Fresno	Sanger Educational Complex	50/62414-00-022	05/11/18	\$ 24,284,563	\$-	
Wasco Union Elementary	Kern	Palm Avenue Elementary	50/63842-00-005	05/21/18	\$ 1,363,433	\$ 1,363,433	
Visalia Unified	Tulare	Denton Elementary	50/72256-00-031	05/21/18	\$ 9,966,124	\$ -	
Jurupa Unified	Riverside	Glen Avon Elementary	50/67090-00-015	05/22/18	\$ 914,157	\$-	
San Dieguito Union High	San Diego	Pacific Trails Middle	50/68346-00-005	05/29/18	\$ 6,239,976	\$ -	
Bakersfield City	Kern	Noble Elementary	50/63321-00-034	05/31/18	\$ 1,584,750	\$ -	
Konocti Unified	Lake	Lower Lake High	50/64022-00-001	05/31/18	\$ 478,657	\$ -	
Kern High	Kern	Independence High	50/63529-00-010	06/05/18	\$ 9,406,276	\$ -	
Caruthers Unified	Fresno	Caruthers Elementary	50/75598-00-001	06/05/18	\$ 1,702,182	\$ -	
Brea-Olinda Unified	Orange	Olinda Elementary	50/66449-00-002	06/08/18	\$ 867,837	\$-	
Woodland Joint Unified	Yolo	Spring Lake Elementary	50/72710-00-006	06/08/18	\$ 4,633,025		
Corona-Norco Unified	Riverside	Norco Elementary	50/67033-00-043	06/12/18	\$ 1,937,594	\$-	
Riverdale Joint Unified	Fresno	Riverdale Elementary	50/75408-00-002	06/14/18	\$ 1,719,374	\$-	
Fairfield-Suisun Unified	Solano	Grange Middle	50/70540-00-028	06/18/18	\$ 2,732,268		
Walnut Valley Unified	Los Angeles	Quail Summit Elementary	50/73460-00-010	06/20/18	\$ 324,226		
Lemoore Union High	Kings	Lemoore High	50/63982-00-002	06/22/18	\$ 1,221,650		
Tulare Joint Union High	Tulare	Tulare Western High	50/72249-00-003	06/22/18	\$ 602,300		
San Marcos Unified	San Diego	La Costa Meadows Elementary	50/73791-00-019	06/25/18	\$ 1,622,639		
San Marcos Unified	San Diego	La Costa Meadows Elementary	50/73791-00-020	06/25/18	\$ 981,918		
Dinuba Unified	Tulare	New High	50/75531-00-006	06/27/18	\$ 48,607,132		
Bakersfield City	Kern	Leo G Pauly Elementary	50/63321-00-035	06/28/18	\$ 1,464,460		
Bakersfield City	Kern	Leo G Pauly Elementary	50/63321-00-036	06/28/18	\$ 1,692,826		
Western Placer Unified	Placer	Glen Edwards Middle	50/66951-00-010	06/29/18	\$ 4,168,288	· · · · · · · · · · · · · · · · · · ·	
Fowler Unified	Fresno	Fowler High	50/62158-00-002	07/05/18	\$ 1,662,406		
Guadalupe Union Elementary	Santa Barbara	Kermit McKenzie Junior High	50/69203-00-002	07/06/18	\$ 1,692,026		
Irvine Unified	Orange	Cypress Village Elementary	50/73650-00-042	07/06/18	\$ 1,394,110		
Irvine Unified	Orange	Woodbridge High	50/73650-00-043	07/06/18	\$ 3,041,419		
Bakersfield City	Kern	Hort Elementary	50/63321-00-037	07/10/18	\$ 2,574,301		
Bakersfield City	Kern	Bessie E Owens Intermediate	50/63321-00-038	07/12/18	\$ 1,416,427		
Bakersfield City	Kern	Evergreen Elementary	50/63321-00-039	07/13/18	\$ 1,381,396		
Merced City Elementary	Merced	Rudolph Rivera Elementary	50/65771-00-024	07/13/18	\$ 744,286		
Imperial County Office of Education	Imperial	La Paloma Elementary	50/10132-01-005	07/16/18	\$ 117,011		
Imperial County Office of Education	Imperial	Cross Elementary	50/10132-02-002	07/16/18	\$ 234,022		
Imperial County Office of Education	Imperial	Calexico High	50/10132-03-006	07/16/18	\$ 234,022	\$ 234,022	

District	County	Site Name	Application Number	OPSC Date Received	Estimated State Grant (a)	Financial Hardship (b)	Notification Occurred**
Imperial County Office of Education	Imperial	La Victoria Elementary	50/10132-03-007	07/16/18	\$ 351,032	\$ 351,032	
Imperial County Office of Education	Imperial	De Anza 9th Grade Academy	50/10132-03-008	07/16/18	\$ 351,032		
Fairfield-Suisun Unified	Solano	Fairview Elementary	50/70540-00-029	07/16/18	\$ 2,577,077		
Liberty Elementary	Tulare	Liberty Elementary	50/71985-00-004	07/16/18	\$ 3,015,213		
Gustine Unified	Merced	Gustine High	50/73619-00-006	07/16/18	\$ 2,092,598		
Hanford Elementary	Kings	Martin Luther King Jr Elementary	50/63917-00-004	07/19/18	\$ 2,798,162		
Sequoia Union High	San Mateo	TIDE Academy	50/69062-01-009	07/19/18	\$ 17,996,168		
Oxnard	Ventura	Emilie Ritchen Elementary	50/72538-00-016	07/19/18	\$ 808,227		
Oxnard	Ventura	Norman R Brekke Elementary	50/72538-00-017	07/19/18	\$ 645,848		
Oxnard	Ventura	Christa McAuliffe Elementary	50/72538-00-018	07/19/18	\$ 863,865		
Gustine Unified	Merced	Romero Elementary	50/73619-00-007	07/26/18	\$ 1,420,047		
Ripon Unified	San Joaquin	Colony Oak Elementary	50/68650-00-007	07/27/18	\$ 8,081,016		
Oxnard	Ventura	Lemonwood Elementary	50/72538-00-019	07/27/18	\$ 1,937,447		
Oxnard	Ventura	Elm Street Elementary	50/72538-00-020	07/27/18	\$ 832,824		
Oxnard	Ventura	Thurgood Marshall Elementary	50/72538-00-021	07/27/18	\$ 957,376		
Oxnard	Ventura	McKinna Elementary	50/72538-00-022	07/27/18	\$ 10,247,550		
Oxnard	Ventura	McKinna Elementary	50/72538-00-023	07/27/18		\$ -	
Kern High	Kern	Frontier High	50/63529-00-011	07/30/18	\$ 4,390,293		
Oxnard	Ventura	Ramona Elementary	50/72538-00-024	07/30/18	\$ 660,882		
Irvine Unified	Orange	Springbrook Elementary	50/73650-00-024	07/30/18	\$ 1,626,156		
Konocti Unified	Lake	Lower Lake Elementary	50/64022-00-002	08/06/18	\$ 350,352		
Redlands Unified		Mission Elementary	50/67843-00-009	08/06/18	\$ 532,726		
Clovis Unified	Fresno	Reagan Elementary	50/62117-00-022	08/07/18	\$ 332,720		
Clovis Unified		Reyburn Intermediate	50/62117-00-022	08/07/18	\$ 440,947		
Clovis Unified	Fresno Fresno	James S Fugman Elementary	50/62117-00-023	08/07/18	\$ 254,782		
Atwater Elementary	Merced		50/65631-00-005	08/07/18	- / -		
Tustin Unified		Peggy Heller Elementary			\$ 2,312,887 \$ 1,447,625		
	Orange	Robert Heideman Elementary	50/73643-00-022	08/07/18			
Los Banos Unified	Merced	Pacheco High	50/65755-00-011	08/08/18	\$ 1,492,303		
Southern Kern Unified	Kern	Tropico Middle	50/63776-00-004	08/09/18	\$ 11,870,062		
Los Banos Unified	Merced	Volta Elementary	50/65755-00-012	08/09/18	\$ 1,076,430		
Pajaro Valley Unified	Santa Cruz	Aptos Junior High	50/69799-00-009	08/09/18	\$ 2,254,552		
Pajaro Valley Unified	Santa Cruz	Valencia Elementary	50/69799-00-010	08/09/18	\$ 1,457,285		
Chico Unified	Butte	Neal Dow Elementary	50/61424-00-007	08/10/18	\$ 1,589,066		
Chico Unified	Butte	Marigold Elementary	50/61424-00-008	08/10/18	\$ 656,036		
Chico Unified	Butte	Loma Vista	50/61424-00-009	08/10/18	\$ 667,338		
Chico Unified	Butte	Shasta Elementary	50/61424-00-010	08/10/18	\$ 1,691,974		
Albany City Unified	Alameda	Albany Middle	50/61127-00-003	08/13/18	\$ 4,492,118		
Bakersfield City	Kern	New Elementary	50/63321-00-040	08/15/18	\$ 14,612,348		
Roberts Ferry Union Elementary	Stanislaus	Roberts Ferry Union Elementary	50/71233-00-002	08/15/18	\$ 537,066		
Monson-Sultana Joint Union Elementary	Tulare	Monson-Sultana Elementary	50/72009-00-003	08/15/18	\$ 1,324,540		
Willows Unified	Glenn	Murdock Elementary	50/62661-00-001	08/17/18	\$ 1,303,978		
Centinela Valley Union High	Los Angeles	Hawthorne High	50/64352-00-007	08/17/18	\$ 1,122,890		
Anaheim Union High	Orange	Dale Junior High	50/66431-05-002	08/17/18	\$ 2,491,096		
Anaheim Union High	Orange	Oxford Academy	50/66431-05-003	08/17/18	\$ 1,470,799		
Corona-Norco Unified	Riverside	Dr Bernice Jameson Todd Academy	50/67033-00-044	08/17/18	\$ 5,996,385		
Templeton Unified	San Luis Obispo		50/68841-00-002	08/17/18	\$ 3,406,620		
Gustine Unified	Merced	Gustine Middle	50/73619-00-008	08/17/18	\$ 1,458,100	\$ 1,458,100	
Gustine Unified	Merced	Gustine Elementary	50/73619-00-009	08/17/18	\$ 1,433,571		
Irvine Unified	Orange	Canyon View Elementary	50/73650-00-045	08/17/18	\$ 932,595		
Yuba County Office of Education	Yuba	Virginia School	50/10587-00-004	08/22/18	\$ 613,950		
Yuba County Office of Education	Yuba	Virginia School	50/10587-00-005	08/22/18	\$ 382,468		
Corona-Norco Unified	Riverside	Rondo Elementary	50/67033-00-045	08/22/18	\$ 16,832,543	\$ -	
San Dieguito Union High	San Diego	San Dieguito High Academy	50/68346-00-006***	08/23/18	\$ 6,836,372	\$-	
Rocklin Unified	Placer	Elementary #12	50/75085-00-014***	08/23/18	\$ 16,135,519		
San Carlos Elementary	San Mateo	San Carlos Charter Learning Center	50/69021-00-001***	08/24/18	\$ 5,939,528		
Irvine Unified	Orange	Meadow Park Elementary	50/73650-00-046***	08/24/18	\$ 1,149,109		
Irvine Unified		Brywood Elementary	50/73650-00-047***	08/24/18	\$ 1,094,082		
	Placer	Riego Creek Elementary	50/66910-00-015***	08/29/18	\$ 13,101,726		
Roseville City Elementary	Placer						

District	County	Site Name	Application Number	OPSC Date Received	Estimated State Grant (a)	Financial Hardship (b)	Notification Occurred**
Tahoe-Truckee Unified	Placer	Tahoe Truckee High	50/66944-00-007***	08/29/18	\$ 7,839,397	\$-	
Tahoe-Truckee Unified	Placer	Donner Trail Elementary	50/66944-00-008***	08/29/18	\$ 564,411	\$ -	
Los Angeles Unified	Los Angeles	Castlebay Lane Elementary	50/64733-00-144***	08/30/18	\$ 2,539,262	\$ -	
Los Angeles Unified	Los Angeles	Latona Avenue Elementary	50/64733-00-145***	08/30/18	\$ 2,758,524	\$ -	
Los Angeles Unified	Los Angeles	Porter Ranch Community	50/64733-00-146***	08/30/18	\$ 3,054,672	\$ -	
Los Angeles Unified	Los Angeles	Normont Elementary	50/64733-00-147***	08/30/18	\$ 2,467,384	\$ -	
Los Angeles Unified	Los Angeles	Multnomah Street Elementary	50/64733-34-001***	08/30/18	\$ 2,490,317	\$ -	
Galt Joint Union High	Sacramento	Galt High	50/67355-00-006***	09/04/18	\$ 2,262,821	\$ -	
Los Angeles Unified	Los Angeles	Berendo Middle	50/64733-00-148***	09/05/18	\$ 2,756,321	\$ -	
Sacramento County Office of Education	Sacramento	New Community School	50/10348-00-004***	09/06/18	\$ 675,200	\$ 675,200	
Robla Elementary	Sacramento	Main Avenue Elementary	50/67421-00-001***	09/06/18	\$ 2,737,939	\$ -	
Robla Elementary	Sacramento	Main Avenue Elementary	50/67421-00-002***	09/06/18	\$ 1,707,611	\$ -	
Jacoby Creek Elementary	Humboldt	Jacoby Creek	50/62893-00-001***	09/07/18	\$ 347,010	\$ 347,010	
Tulare Joint Union High	Tulare	Tulare Union High	50/72249-00-004***	09/07/18	\$ 3,358,975	\$ -	
Stockton Unified	San Joaquin	Kennedy Elementary	50/68676-01-003***	09/10/18	\$ 6,750,094	\$ -	
Sanger Unified	Fresno	Ronald W Reagan Elementary	50/62414-00-023***	09/12/18	\$ 429,395	\$ -	
Brawley Elementary	Imperial	La Paloma	50/63073-00-002***	09/12/18	\$ 12,914,632	\$ -	
Los Angeles Unified	Los Angeles	Porter Ranch Community	50/64733-00-149***	09/12/18	\$ 3,478,337	\$ -	
Los Angeles Unified	Los Angeles	Crenshaw Senior High	51/64733-00-004*	09/17/18	\$ 3,570,460	\$ -	
Mountain Valley Unified	Trinity	Hayfork Elementary	51/75028-00-004	06/26/20	\$ 1,877,937	\$ 1,877,937	
West Contra Costa Unified	Contra Costa	Caliber - Beta	54/61796-04-001	07/23/20	\$ 7,398,725	\$ -	
West Contra Costa Unified	Contra Costa	Caliber - Beta	54/61796-04-002	07/23/20	\$ 5,597,342	\$-	
Napa Valley Unified	Napa	Napa Junction Elementary	51/66266-00-002	08/19/20	\$ 9,126,143	\$ -	

Summary of New Construction Funding	Tota	l (in Dollars)
Estimated State Grant (Column F)	\$	906,105,800
Financial Hardship (Column G)	\$	146,692,610
Total of Estimated State Grant and		
Financial Hardship	\$	1,052,798,410

	Estin	nated State		
New Construction Funding	Gran	t	Fina	ancial Hardship
Funding Sub-totals	\$	878,535,193	\$	144,814,673
Facility Hardship - Non-Seismic	\$	11,004,080	\$	1,877,937
Funding Total			\$	1,036,231,883
Facility Hardship - Seismic	\$	3,570,460	\$	-
Charter Schools	\$	12,996,067	\$	-

(a) Represents estimated state share of project including excessive cost grants. Amounts shown have not been reviewed by OPSC for compliance with all School Facility Program requirements.

(b) Represents estimated financial hardship. Amounts shown have not been reviewed by OPSC for compliance with all School Facility Program requirements.

*Facility Hardship project requesting Seismic Mitigation Program funding.

** School districts have been notified that the Office of Public School Construction will begin processing the district's application in the near future.

*** These applications exceed the available bond authority. The applications were submitted prior to OPSC's notification to school districts to submit a school board resolution with the application.

District	County	Site Name	Application Number	OPSC Date Received	Estimated State Grant (a)	Financial Hardship (b)	Notification Occurred**
Newcastle Elementary	Placer	Newcastle Elementary	57/66852-00-002	02/07/17	\$ 80,508	\$ 53,672	6/11/2019
Los Angeles Unified	Los Angeles	Belmont Senior High	57/64733-11-013	06/06/17	\$ 1,992,944	\$ -	8/6/2019
Los Angeles Unified	Los Angeles	Loreto Street Elementary	57/64733-00-604	06/12/17	\$ 969,228	\$ -	8/6/2019
Los Angeles Unified	Los Angeles	West Vernon Avenue Elementary	57/64733-00-605	06/12/17	\$ 3,129,659	\$ -	8/6/2019
Los Angeles Unified	Los Angeles	Alphonso B Perez Special Education Center	57/64733-00-606	06/12/17	\$ 2,182,080	\$ -	8/6/2019
Los Angeles Unified	Los Angeles	Loren Miller Elementary	57/64733-00-607	06/12/17	\$ 2,062,559	\$ -	8/6/2019
Los Angeles Unified	Los Angeles	Marvin Elementary	57/64733-00-608	06/12/17	\$ 1,761,910	\$ -	8/6/2019
Los Angeles Unified	Los Angeles	Fairfax Senior High	57/64733-00-609	06/12/17	\$ 2,391,709	\$ -	8/6/2019
Los Angeles Unified	Los Angeles	Robert Louis Stevenson Middle	57/64733-05-017	06/20/17	\$ 1,225,590	\$ -	8/6/2019
Twin Rivers Unified	Sacramento	D. W. Babcock Elementary	57/76505-00-068	06/21/17	\$ 12,100	\$-	9/4/2019
Los Angeles Unified	Los Angeles	Hoover Street Elementary	57/64733-00-620	07/18/17	\$ 2,493,434		9/4/2019
Los Angeles Unified	Los Angeles	El Sereno Middle	57/64733-34-016	07/18/17	\$ 467,371		9/4/2019
Los Angeles Unified	Los Angeles	White Point Elementary	57/64733-00-624	08/01/17	\$ 1,863,739		9/4/2019
Burbank Unified	Los Angeles	Thomas Jefferson Elementary	57/64337-00-018	08/22/17	\$ 138,270		10/2/2019
Central Union Elementary	Kings	Akers Elementary	57/63883-00-001	09/01/17	\$ 434,796		11/1/2019
Palo Verde Union Elementary	Tulare	Palo Verde Elementary	57/72033-00-002	09/01/17	\$ 30,247		11/1/2019
Los Angeles Unified	Los Angeles	Robert Frost Middle	57/64733-00-632	09/13/17	\$ 5,038,547	\$ -	11/1/2019
Burbank Unified	Los Angeles	Bret Harte Elementary	57/64337-00-019	09/21/17	\$ 138,270	\$-	11/1/2019
Los Angeles Unified	Los Angeles	Emelita Street Elementary	57/64733-00-635	10/11/17	\$ 1,075,775	\$-	1/6/2020
Escondido Union	San Diego	Orange Glen Elementary	57/68098-00-015	10/12/17	\$ 2,211,945	\$ -	1/6/2020
Firebaugh-Las Deltas Joint Unified	Fresno	Arthur E. Mills Intermediate	57/73809-00-005	10/12/17	\$ 937,217	\$-	1/6/2020
Los Angeles Unified	Los Angeles	Palms Middle	57/64733-00-636	10/17/17	\$ 3,047,951	\$ -	1/6/2020
Southern Humboldt Joint Unified	Humboldt	Redway Elementary	57/63040-00-002	10/18/17	\$ 1,701,739	\$ -	1/6/2020
Los Angeles Unified	Los Angeles	Broadous Elementary	57/64733-00-637	10/25/17	\$ 713,401	\$ -	1/6/2020
Anaheim Union High	Orange	Anaheim High	57/66431-00-016	10/25/17	\$ 6,422,590	\$ -	1/6/2020
Anaheim Union High	Orange	Cypress High	57/66431-00-017	10/25/17	\$ 3,942,420	\$ -	1/6/2020
Downey Unified	Los Angeles	Rio Hondo Elementary	57/64451-00-030	10/27/17	\$ 1,879,657	\$ -	1/6/2020
Gridley Unified	Butte	Sycamore Middle	57/75507-00-001	10/28/17	\$ 669,187	\$ -	6/11/2019
San Marcos Unified	San Diego	Alvin M. Dunn Elementary	57/73791-00-006	10/31/17	\$ 749,808	\$ -	1/6/2020
Los Angeles Unified	Los Angeles	Olive Vista Middle	57/64733-00-638	11/01/17	\$ 6,669,152	\$ -	2/26/2020
San Benito High	San Benito	San Benito High	57/67538-00-006	11/03/17	\$ 11,291,330	\$ -	2/26/2020
San Marcos Unified	San Diego	Alvin M. Dunn Elementary	57/73791-00-007	11/03/17	\$ 2,716,054	\$ -	2/26/2020
Jurupa Unified	Riverside	Mission Bell Elementary	57/67090-00-013	11/09/17	\$ 1,435,563	\$ -	2/26/2020
Chaffey Joint Union High	San Bernardino	Chaffey High	57/67652-00-006	11/09/17	\$ 21,161,925	\$ -	2/26/2020
Armona Union Elementary	Kings	Armona Elementary	57/63875-00-002	11/13/17	\$ 366,389	\$ 244,260	2/26/2020
Romoland Elementary	Riverside	Romoland Elementary	57/67231-00-002	11/14/17	\$ 2,021,328	\$ -	2/26/2020
Visalia Unified	Tulare	Mineral King Elementary	57/72256-00-022	11/16/17	\$ 4,085,803	\$ -	2/26/2020
Muroc Joint Unified	Kern	Bailey Avenue Elementary	57/63685-00-009	11/22/17	\$ 348,035	\$ 232,023	2/26/2020
Elk Grove Unified	Sacramento	Franklin High	57/67314-00-020	11/28/17	\$ 1,131,367	\$ -	2/26/2020
San Jacinto Unified	Riverside	San Jacinto High	57/67249-00-008	11/29/17	\$ 2,089,406	\$ -	2/26/2020
Corona-Norco Unified	Riverside	Centennial High	57/67033-00-017	11/30/17	\$ 1,344,548	\$ -	2/26/2020
Fullerton Joint Union High	Orange	Fullerton Union High	57/66514-00-018	12/01/17	\$ 981,045	\$ -	2/26/2020
Millville Elementary	Shasta	Millville Elementary	57/70052-00-003	12/04/17	\$ 678,155	\$ 452,103	2/26/2020
Los Angeles Unified	Los Angeles	La Salle Avenue Elementary	57/64733-00-639	12/05/17	\$ 3,367,284	\$ -	2/26/2020
Elk Grove Unified	Sacramento	Laguna Creek High	57/67314-00-021	12/05/17	\$ 3,491,746	\$ -	2/26/2020
Buena Park Elementary	Orange	Buena Park Junior High	57/66456-00-008	12/07/17	\$ 2,068,018	\$ -	2/26/2020
Buena Park Elementary	Orange	Carl E. Gilbert Elementary	57/66456-00-009	12/07/17	\$ 1,114,370	\$ -	2/26/2020
Buena Park Elementary	Orange	James A. Whitaker Elementary	57/66456-00-010	12/07/17	\$ 1,570,372	\$ -	2/26/2020
Buena Park Elementary	Orange	Charles G. Emery Elementary	57/66456-00-011	12/07/17	\$ 997,188	\$ -	2/26/2020
Buena Park Elementary	Orange	Mabel L. Pendleton Elementary	57/66456-00-012	12/07/17	\$ 1,104,993	\$ -	2/26/2020
Centralia Elementary	Orange	Centralia Elementary	57/66472-00-010	12/07/17	\$ 1,644,013	\$ -	2/26/2020
San Bernardino City Unified	San Bernardino	Muscoy Elementary	57/67876-00-106	12/07/17	\$ 509,155	\$ -	2/26/2020
San Ysidro Elementary	San Diego	Smythe Elementary	57/68379-00-002	12/07/17	\$ 3,108,949	\$ -	2/26/2020
San Ysidro Elementary	San Diego	La Mirada Elementary	57/68379-00-003	12/07/17	\$ 2,652,962		2/26/2020
Santa Ynez Valley Union High	Santa Barbara	Santa Ynez Valley Union High	57/69328-00-001	12/07/17	\$ 9,557,589		2/26/2020
Buena Park Elementary	Orange	Arthur F. Corey Elementary	57/66456-00-013	12/15/17	\$ 1,132,892		2/26/2020
Buena Park Elementary	Orange	Gordon H. Beatty Elementary	57/66456-00-014	12/15/17	\$ 1,300,307		2/26/2020
Trinity Alps Unified	Trinity	Trinity High	57/76513-00-001	12/15/17	\$ 3,719,508		2/26/2020
Downey Unified	Los Angeles	Gauldin Elementary	57/64451-00-031	12/18/17	\$ 1,809,488		2/26/2020
San Marino Unified	Los Angeles	Huntington Middle	57/64964-00-008	12/20/17	\$ 2,431,828		3/4/2020
San Manno Unilled							
Del Mar Union Elementary	San Diego	Carmel Del Mar Elementary	57/68056-00-004	12/22/17	\$ 2,376,647	\$ -	3/4/2020

District	County	Site Name	Application Number	OPSC Date Received	Estimated State Grant (a)	Financial Hardship (b)	Notification Occurred**
Irvine Unified	Orange	Stone Creek Elementary	57/73650-00-024	12/26/17	\$ 1,411,210	\$-	3/4/2020
Havward Unified	Alameda	Hayward High	57/61192-00-003	12/28/17	\$ 9,871,566		3/4/2020
Hayward Unified	Alameda	Tennyson High	57/61192-00-004	12/28/17	\$ 2,954,628		3/4/2020
Hayward Unified	Alameda	Mt Eden High	57/61192-00-005	12/28/17	\$ 10,564,457		3/4/2020
Clovis Unified	Fresno	Buchanan High	57/62117-00-056	01/02/18	\$ 10,402,026		3/4/2020
Cypress Elementary	Orange	Margaret Landell Elementary	57/66480-00-006	01/02/18	\$ 988,220		3/4/2020
Elk Grove Unified	Sacramento	Valley High	57/67314-00-022	01/04/18	\$ 1,570,493		3/4/2020
Jurupa Unified	Riverside	Rubidoux High	57/67090-00-014	01/08/18	\$ 5,548,044		3/4/2020
Buellton Union Elementary	Santa Barbara	Jonata Middle	57/69138-00-002	01/08/18	\$ 1,405,957		3/4/2020
Butteville Union Elementary	Siskiyou	Butteville Elementary	57/70201-00-002	01/08/18	\$ 93,592		3/4/2020
William S. Hart Union High	Los Angeles	Placerita Junior High	57/65136-00-010	01/16/18	\$ 1,492,386		3/4/2020
Alhambra Unified	Los Angeles	Repetto Elementary	57/75713-00-028	01/16/18	\$ 2,931,994		3/4/2020
Alhambra Unified	Los Angeles	Monterey Highlands Elementary	57/75713-00-029	01/16/18	\$ 1,706,453		3/4/2020
San Ramon Valley Unified	Contra Costa	Stone Valley Middle	57/61804-00-032	01/17/18	\$ 4,133,251		3/4/2020
Monson-Sultana Joint Union Elementary	Tulare	Monson-Sultana Elementary	57/72009-00-002	01/22/18	\$ 118,375		3/4/2020
Elk Grove Unified	Sacramento	Sierra-Enterprise Elementary	57/67314-00-023	01/24/18	\$ 1,549,084	1 .7.	3/4/2020
Merced City Elementary	Merced	Luther Burbank Elementary	57/65771-00-015	01/25/18	\$ 1,852,259		3/4/2020
Elk Grove Unified	Sacramento	Florin High	57/67314-00-024	01/25/18	. , ,		3/4/2020
Irvine Unified	Orange	Irvine High	57/73650-00-025	01/25/18	\$ 5,258,009 \$ 3,874,257		3/4/2020
Irvine Unified		University High	57/73650-00-025	01/25/18	\$ 3,874,257 \$ 654,092		3/4/2020
Los Angeles Unified	Orange	George Washington Carver Middle	57/64733-00-640	01/25/18	\$ 654,092 \$ 4,864,058		3/4/2020
	Los Angeles		57/64733-00-641		• .,•••,••••		4/2/2020
Los Angeles Unified	Los Angeles	Harrison Street Elementary		02/12/18	· · · · · · · · · · · · · · · · · · ·		
Los Angeles Unified	Los Angeles	First Street Elementary	57/64733-00-642	02/12/18	\$ 2,634,671		4/2/2020
Los Angeles Unified	Los Angeles	Main Street Elementary	57/64733-00-643	02/12/18	\$ 8,234,489		4/2/2020
San Diego Unified	San Diego	University City High	57/68338-00-230	02/13/18	\$ 12,621,539		4/2/2020
Temecula Valley Unified	Riverside	Temecula Middle	57/75192-00-009	02/13/18	\$ 5,317,887		4/2/2020
Atwater Elementary	Merced	Mitchell Intermediate	57/65631-00-007	02/15/18	\$ 5,526,380		4/2/2020
Atwater Elementary	Merced	Bellevue Elementary	57/65631-00-008	02/15/18	\$ 467,043		4/2/2020
Grossmont Union High	San Diego	Granite Hills High	57/68130-00-027	02/15/18	\$ 619,301		4/2/2020
Twin Rivers Unified	Sacramento	Warren A Allison Elementary	57/76505-00-055	02/16/18	\$ 644,619		4/2/2020
Twin Rivers Unified	Sacramento	Westside Elementary	57/76505-00-056	02/16/18	\$ 1,170,571		4/2/2020
Los Angeles Unified	Los Angeles	Nobel Junior Magnet Center	57/64733-00-644	02/20/18	\$ 2,641,139		4/2/2020
Los Angeles Unified	Los Angeles	Wilmington Middle	57/64733-00-645	02/20/18	\$ 1,404,708		4/2/2020
Los Angeles Unified	Los Angeles	Albion Street Elementary	57/64733-00-647	02/20/18	\$ 2,199,699	\$-	4/2/2020
Los Angeles Unified	Los Angeles	Edwin Markham Middle	57/64733-00-648	02/20/18	\$ 2,487,925		4/2/2020
Los Angeles Unified	Los Angeles	Florence Nightingale Middle	57/64733-08-007	02/20/18	\$ 2,028,913	\$ -	4/2/2020
Los Angeles Unified	Los Angeles	Haddon Avenue Elementary	57/64733-28-017	02/20/18	\$ 536,406		4/2/2020
Los Angeles Unified	Los Angeles	Glenn Hammond Curtiss Middle	57/64733-32-023	02/20/18	\$ 930,225	\$ -	4/2/2020
Los Angeles Unified	Los Angeles	Jordan High School Magnet	57/64733-68-008	02/20/18	\$ 2,284,577	\$-	4/2/2020
Twin Rivers Unified	Sacramento	Rio Linda High	57/76505-00-057	02/20/18	\$ 1,687,709	\$-	4/2/2020
Kentfield Elementary	Marin	Adaline E Kent Middle	57/65334-00-003	02/26/18	\$ 1,206,043	\$-	4/2/2020
Los Angeles Unified	Los Angeles	Robert F Kennedy Elementary	57/64733-00-649	02/27/18	\$ 526,280	\$ -	4/2/2020
Los Angeles Unified	Los Angeles	Sixty-Eighth Street Elementary	57/64733-00-650	02/27/18	\$ 1,012,789	\$ -	4/2/2020
Los Angeles Unified	Los Angeles	Ulysses S Grant Senior High	57/64733-00-651	02/27/18	\$ 2,313,254	\$ -	4/2/2020
Los Angeles Unified	Los Angeles	Bell Senior High	57/64733-00-652	02/27/18	\$ 2,904,452	\$ -	4/2/2020
San Ramon Valley Unified	Contra Costa	California High	57/61804-00-033	03/01/18	\$ 920,156	\$ -	4/2/2020
Irvine Unified	Orange	Eastshore Elementary	57/73650-00-027	03/02/18	\$ 694,305	\$ -	4/2/2020
Irvine Unified	Orange	Springbrook Elementary	57/73650-00-028	03/02/18	\$ 3,097,577		4/2/2020
Irvine Unified	Orange	Westpark Elementary	57/73650-00-029	03/02/18	\$ 3,415,758		4/2/2020
Los Angeles Unified	Los Angeles	Rowan Avenue Elementary	57/64733-00-653	03/07/18	\$ 3,054,459		4/2/2020
Los Angeles Unified	Los Angeles	Kester Avenue Elementary	57/64733-00-654	03/07/18	\$ 837,340		4/2/2020
Los Angeles Unified	Los Angeles	Chandler Elementary School	57/64733-00-655	03/07/18	\$ 552,849		4/2/2020
Los Angeles Unified	Los Angeles	Locke High School	57/64733-00-656	03/07/18	\$ 2,788,345		4/2/2020
Los Angeles Unified	Los Angeles	Eagle Rock High	57/64733-00-657	03/07/18	\$ 5,881,556		4/2/2020
Los Angeles Unified	Los Angeles	Woodrow Wilson Senior High	57/64733-00-658	03/07/18	\$ 3,778,899		4/2/2020
Los Angeles Unified	Los Angeles	John F Kennedy High	57/64733-00-659	03/07/18	\$ 1,186,141		4/2/2020
Los Angeles Unified	Los Angeles	John Marshall Senior High	57/64733-12-010	03/07/18	\$ 2,007,360	\$ - \$	4/2/2020
Los Angeles Unified	Los Angeles	Western Avenue Elementary	57/64733-25-011	03/07/18	\$ 2,007,360 \$ 3,032,859		4/2/2020
Los Angeles Unified	Los Angeles	Gault Street Elementary	57/64733-37-007	03/07/18	\$ 370,632		4/2/2020
				03/07/18			4/2/2020
Los Angeles Unified	Los Angeles	Bonita Street Elementary	57/64733-54-026		\$ 572,611		4/2/2020
South San Francisco Unified	San Mateo	Monte Verde Elementary	57/69070-00-016	03/09/18	\$ 983,845 \$ 042,252		
Delano Union Elementary	Kern	Del Vista Elementary	57/63404-00-003	03/13/18	\$ 3,013,353	\$ 2,008,902	

District	County	Site Name	Application Number	OPSC Date Received	Estimated State Grant (a)	Financial Hardship (b)	Notification Occurred**
Dinuba Unified	Tulare	Roosevelt Elementary	57/75531-00-011	03/13/18	\$ 1,548,789	\$ 1,032,526	
Los Angeles Unified	Los Angeles	McKinley Avenue Elementary	57/64733-00-660	03/14/18	\$ 348,676		
Los Angeles Unified	Los Angeles	Taft (William Howard) High	57/64733-00-661	03/14/18	\$ 721,067	\$ -	
Los Angeles Unified	Los Angeles	Benjamin Franklin Senior High	57/64733-00-662	03/14/18	\$ 797,799	\$ -	
Los Angeles Unified	Los Angeles	Hollywood Senior High	57/64733-00-663	03/14/18	\$ 6,482,058	\$ -	
Los Angeles Unified	Los Angeles	Reseda Elementary	57/64733-00-664	03/14/18	\$ 1,482,368	\$ -	
Los Angeles Unified	Los Angeles	James Monroe High	57/64733-00-665	03/14/18	\$ 2,292,973	\$ -	
Los Angeles Unified	Los Angeles	South Gate Middle	57/64733-16-012	03/14/18	\$ 1,154,193	\$-	
Los Angeles Unified	Los Angeles	Van Nuys Senior High	57/64733-27-010	03/14/18	\$ 6,339,910	\$-	
Los Angeles Unified	Los Angeles	Grover Cleveland High	57/64733-41-007	03/14/18	\$ 4,262,185	\$-	
Los Angeles Unified	Los Angeles	Pacific Boulevard	57/64733-74-002	03/14/18	\$ 747,956	\$-	
Gerber Union Elementary	Tehama	Gerber Elementary	57/71548-00-002	03/15/18		\$ 77,959	
Twin Rivers Unified	Sacramento	Madison Elementary	57/76505-00-058	03/15/18	\$ 1,189,769		
Temecula Valley Unified	Riverside	Paloma Elementary	57/75192-00-010	03/20/18	\$ 1,520,714		
Temecula Valley Unified	Riverside	Red Hawk Elementary	57/75192-00-011	03/20/18		\$	
Temecula Valley Unified	Riverside	Pauba Valley Elementary	57/75192-00-012	03/20/18	\$ 1,520,714	\$ -	
Long Beach Unified	Los Angeles	Roosevelt Elementary	57/64725-05-001	03/21/18		\$ -	
Los Angeles Unified	Los Angeles	Belmont Senior High	57/64733-00-666	03/21/18	\$ 2,606,931	\$-	
Los Angeles Unified	Los Angeles	Balboa Gifted/High Ability Magnet Elementary	57/64733-00-667	03/21/18	\$ 784,830	\$ -	
Los Angeles Unified	Los Angeles	Millikan Middle	57/64733-00-668	03/21/18	\$ 956,714	\$ -	
Los Angeles Unified	Los Angeles	Lull Special Education	57/64733-00-669	03/21/18		\$-	
Los Angeles Unified	Los Angeles	52nd Street Elementary	57/64733-00-670	03/21/18	\$ 2,152,602	\$ -	
Mother Lode Union Elementary	El Dorado	Indian Creek Elementary	57/61929-00-005	03/22/18	\$ 2,336,628	\$-	
Waugh Elementary	Sonoma	Meadow Elementary	57/70995-00-001	03/22/18		\$-	
Benicia Unified	Solano	Joe Henderson Elementary	57/70524-00-010	03/23/18	\$ 724,721	\$ -	
Benicia Unified	Solano	Benicia Middle	57/70524-00-011	03/26/18	\$ 830,584	\$ -	
Benicia Unified	Solano	Matthew Turner Elementary	57/70524-00-012	03/26/18	\$ 787,575	\$ -	
Los Angeles Unified	Los Angeles	El Camino Real High	57/64733-44-006	03/28/18	\$ 1,071,828	\$ -	
Livingston Union	Merced	Campus Park Elementary	57/65748-00-003	03/28/18	\$ 1,398,819	\$ -	
Livingston Union	Merced	Selma Herndon Elementary	57/65748-00-004	03/28/18	\$ 1,233,166	\$ -	
Livingston Union	Merced	Yamato Colony Elementary	57/65748-00-005	03/28/18	\$ 2,686,921	\$ -	
Cutler-Orosi Joint Unified	Tulare	Palm Elementary	57/71860-00-010	03/28/18	\$ 1,020,048	\$ -	
Cutler-Orosi Joint Unified	Tulare	Golden Valley Elementary	57/71860-00-011	03/28/18	\$ 3,172,443	\$ -	
Cutler-Orosi Joint Unified	Tulare	El Monte Middle	57/71860-00-012	03/28/18	\$ 1,744,081	\$ -	
Dublin Unified	Alameda	Dublin High	57/75093-00-010	03/28/18	\$ 9,246,629	\$ -	
Temple City Unified	Los Angeles	Longden Elementary	57/65052-00-012	03/30/18	\$ 4,207,743	\$ -	
Alvord Unified	Riverside	Valley View Elementary	57/66977-00-019	03/30/18	\$ 1,134,030	\$ -	
Santa Ynez Valley Union High	Santa Barbara	Santa Ynez Valley Union High	57/69328-00-002	03/30/18	\$ 9,690,985	\$ -	
Delano Union Elementary	Kern	Albany Park Elementary	57/63404-00-004	04/02/18	\$ 2,143,037	\$ 1,428,691	
Delano Union Elementary	Kern	Nueva Vista Language Academy	57/63404-00-005	04/02/18	\$ 2,479,934	\$ 1,653,289	
Standard Elementary	Kern	Standard Middle	57/63792-00-002	04/02/18	\$ 6,160,251	\$ -	
Buckeye Union Elementary	El Dorado	Blue Oak Elementary	57/61838-00-008	04/03/18	\$ 2,975,476	\$ -	
Los Angeles Unified	Los Angeles	Venice Senior High	57/64733-00-671	04/04/18	\$ 7,404,266	\$ -	
Los Angeles Unified	Los Angeles	San Fernando Middle	57/64733-28-016	04/04/18		\$-	
Benicia Unified	Solano	Mary Farmar Elementary	57/70524-00-013	04/05/18	\$ 728,292	\$	
Benicia Unified	Solano	Robert Semple Elementary	57/70524-00-014	04/05/18	\$ 728,292	\$-	
Los Angeles Unified	Los Angeles	Los Angeles Center for Enriched Studies	57/64733-00-672	04/11/18	\$ 3,988,704	\$ -	
San Bernardino City Unified	San Bernardino	San Andreas High	57/67876-00-107	04/11/18	\$ 646,695	\$ -	
Irvine Unified	Orange	Rancho San Joaquin Middle	57/73650-00-030	04/11/18	\$ 543,617		
Mujroc Joint Unified	Kern	Bailey Avenue Elementary	57/63685-00-009	04/12/18	\$ 3,160,473	\$ 2,106,982	
Coalinga-Huron Unified	Fresno	Huron Elementary	57/62125-00-008	04/13/18	\$ 3,663,751	\$ -	
Davis Joint Unified	Yolo	Davis Senior High	57/72678-00-014	04/13/18	\$ 1,399,278	\$-	
Benicia Unified	Solano	Benicia High	57/70524-00-015	04/16/18		\$-	
Fullerton Joint Union High	Orange	Sunny Hills High	57/66514-00-019	04/17/18	\$ 98,846		
Fullerton Joint Union High	Orange	Troy High	57/66514-00-020	04/17/18		\$-	
Los Angeles Unified	Los Angeles	Chatsworth High	57/64733-00-673	04/18/18	, , , , , , , , , , , , , , , , , , , ,	\$-	
Los Angeles Unified	Los Angeles	Lorena Street Elementary	57/64733-00-674	04/18/18	\$ 1,037,103	\$-	
Los Angeles Unified	Los Angeles	Banning (Phineas) Senior High	57/64733-32-024	04/18/18	\$ 1,041,187	\$-	
Clay Joint Elementary	Fresno	Clay Elementary	57/62109-00-003	04/19/18		\$-	
Elk Grove Unified	Sacramento	Elk Grove Elementary	57/67314-00-025	04/23/18	\$ 1,016,091	\$-	
Tahoe-Truckee Unified	Placer	Glenshire Elementary	57/66944-00-014	04/24/18	\$ 837,536		
Sacramento City Unified	Sacramento	C K McClatchy High	57/67439-00-076	04/24/18	\$ 2,545,153	^	

District	County	Site Name	Application Number	OPSC Date Received	Estimated State Grant (a)	Financial Hardship (b)	Notification Occurred**
South San Francisco Unified	San Mateo	South San Francisco High	57/69070-00-017	04/24/18	\$ 746,113	\$ -	
Cupertino Union	Santa Clara	Cupertino Middle	57/69419-00-026	04/24/18	\$ 3,096,480	\$ -	
Cupertino Union	Santa Clara	Manuel De Vargas Elementary	57/69419-00-027	04/24/18	\$ 632,641	\$ -	
Cupertino Union	Santa Clara	Montclaire Elementary	57/69419-00-028	04/24/18	\$ 647,975	\$ -	
Golden Plains Unified	Fresno	Tranquillity High	57/75234-00-005	04/24/18	\$ 1,386,105	\$ -	
Los Angeles Unified	Los Angeles	Verdugo Hills Senior High	57/64733-00-675	04/25/18	\$ 2,416,917	\$ -	
Los Angeles Unified	Los Angeles	Gridley Street Elementary	57/64733-00-676	04/25/18	\$ 1,095,306	\$ -	
Los Angeles Unified	Los Angeles	Sylmar Senior High	57/64733-00-677	04/25/18	\$ 866,850	\$-	
Los Angeles Unified	Los Angeles	Taft (William Howard) Senior High	57/64733-00-678	04/25/18	\$ 1,124,582	\$-	
Los Angeles Unified	Los Angeles	Reseda Elementary	57/64733-00-679	04/25/18	\$ 685,352	\$-	
Los Angeles Unified	Los Angeles	Coldwater Canyon Elementary	57/64733-00-680	04/25/18	\$ 3,245,312	\$ -	
Los Angeles Unified	Los Angeles	Thomas Jefferson Senior High	57/64733-13-010	04/25/18		\$	
Los Angeles Unified	Los Angeles	Carson Senior High	57/64733-54-027	04/25/18	\$ 6,125,746		
Lakeport Unified	Lake	Clear Lake High	57/64030-00-008	04/26/18	\$ 784,683		
Black Butte Union Elementary	Shasta	Black Butte Elementary	57/69880-00-003	05/01/18		\$	
Los Angeles Unified	Los Angeles	Annalee Avenue Elementary	57/64733-00-681	05/02/18	\$ 668,195		
Los Angeles Unified	Los Angeles	Alexander Hamilton Senior High	57/64733-00-682	05/02/18	\$ 1,207,579	\$ -	
Los Angeles Unified	Los Angeles	Walter Reed Middle	57/64733-00-683	05/02/18		\$-	
Los Angeles Unified	Los Angeles	Downtown Business High	57/64733-00-684	05/02/18		\$-	
Los Angeles Unified	Los Angeles	Joseph Le Conte Middle	57/64733-00-685	05/02/18	\$ 609,079	\$ -	
Las Virgenes Unified	Los Angeles	Lupin Hill Elementary	57/64683-00-010	05/03/18		\$-	
Centinela Valley Union High	Los Angeles	Lawndale High	57/64352-00-007	05/04/18	\$ 1,666,540	\$ -	
Golden Plains Unified	Fresno	Helm Elementary	57/75234-00-006	05/04/18	\$ 273,216	\$ -	
South San Francisco Unified	San Mateo	Spruce Elementary	57/69070-00-018	05/07/18	\$ 963,293	\$ -	
South San Francisco Unified	San Mateo	Ponderosa Elementary	57/69070-00-019	05/07/18	\$ 667,709	\$ -	
Cupertino Union	Santa Clara	Nelson S Dilworth Elementary	57/69419-00-029	05/07/18	\$ 510,003	\$ -	
Soquel Union Elementary	Santa Cruz	Soquel Elementary	57/69849-00-006	05/07/18	\$ 227,584	\$ -	
Soquel Union Elementary	Santa Cruz	Santa Cruz Gardens Elementary	57/69849-00-007	05/07/18	\$ 45,993	\$ -	
Soquel Union Elementary	Santa Cruz	Main Street Elementary	57/69849-00-008	05/07/18	\$ 484,424	\$ -	
Kelseyville Unified	Lake	Kelseyville High	57/64014-00-002	05/08/18	\$ 3,235,923	\$ -	
Visalia Unified	Tulare	Goshen Elementary	57/72256-00-023	05/08/18	\$ 1,637,692	\$ -	
Visalia Unified	Tulare	Mt Whitney High	57/72256-00-024	05/08/18	\$ 1,606,243	\$ -	
Visalia Unified	Tulare	Redwood High	57/72256-00-025	05/08/18	\$ 673,562	\$ -	
Visalia Unified	Tulare	Royal Oaks Elementary	57/72256-00-026	05/08/18	\$ 859,384	\$ -	
Norwalk-La Mirada Unified	Los Angeles	Julia B Morrison Elementary	57/64840-00-030	05/10/18	\$ 178,787	\$ -	
Oxnard	Ventura	Harrington Elementary	57/72538-00-027	05/10/18	\$ 584,890	\$ -	
Irvine Unified	Orange	Brywood Elementary	57/73650-00-031	05/10/18	\$ 2,870,668	\$ -	
Hollister	San Benito	Rancho San Justo	57/67470-00-003	05/11/18	\$ 1,567,920	\$ -	
Willows Unified	Glenn	Willows High	57/62661-00-005	05/15/18	\$ 2,842,688	\$ -	
Los Angeles Unified	Los Angeles	Logan Street Elementary	57/64733-00-686	05/15/18	\$ 656,134	\$ -	
Los Angeles Unified	Los Angeles	Humphreys Avenue Elementary	57/64733-00-687	05/15/18	\$ 6,897,346	\$ -	
Los Angeles Unified	Los Angeles	Audubon Middle	57/64733-00-688	05/15/18	\$ 3,835,933	\$ -	
Los Angeles Unified	Los Angeles	Francisco Bravo Medical Magnet High	57/64733-00-689	05/15/18	\$ 1,895,608	\$ -	
Los Angeles Unified	Los Angeles	Loyola Village Elementary	57/64733-00-690	05/15/18	\$ 561,038	\$ -	
Los Angeles Unified	Los Angeles	Theodore Roosevelt Senior High	57/64733-05-018	05/15/18	\$ 2,530,954	\$ -	
Barstow Unified	San Bernardino	Skyline North Elementary	57/67611-00-002	05/16/18	\$ 2,775,233	\$ -	
Twin Rivers Unified	Sacramento	Pacific Career and Technology High	57/76505-00-059	05/16/18	\$ 2,455,163	\$ -	
Twin Rivers Unified	Sacramento	Hazel Strauch Elementary	57/76505-00-060	05/16/18	\$ 1,475,739	\$ -	
Twin Rivers Unified	Sacramento	Sierra View Elementary	57/76505-00-061	05/16/18	\$ 662,000	\$-	
Twin Rivers Unified	Sacramento	Pioneer Elementary	57/76505-00-062	05/16/18	\$ 1,116,763	\$ -	
Twin Rivers Unified	Sacramento	Kohler Elementary	57/76505-00-063	05/16/18		\$ -	
Coalinga-Huron Unified	Fresno	Sunset Elementary	57/62125-00-009	05/17/18		\$ -	
Coalinga-Huron Unified	Fresno	Henry F Bishop Elementary	57/62125-00-010	05/17/18	\$ 654,137	\$ -	
Hollister	San Benito	Gabilan Hills	57/67470-00-004	05/17/18	\$ 896,187		
Gravenstein Union Elementary	Sonoma	Gravenstein Elementary	57/70714-00-003	05/17/18	\$ 2,144,261	\$ -	
Wasco Union Elementary	Kern	Palm Avenue Elementary	57/63842-00-004	05/21/18	\$ 949,748		
Elk Grove Unified	Sacramento	Union House Elementary	57/67314-00-026	05/21/18	\$ 1,603,056	\$ -	
Tustin Unified	Orange	Robert Heideman Elementary	57/73643-00-022	05/21/18	\$ 2,913,416		
Konocti Unified	Lake	Konocti Education Center	57/64022-00-012	05/22/18	\$ 872,113		
Los Angeles Unified	Los Angeles	Charles Maclay Middle	57/64733-00-691	05/22/18	\$ 2,688,503		
	Los Angeles	Forty-Ninth Street Elementary	57/64733-00-692	05/22/18	\$ 551,314		İ
Los Angeles Unified	LUS Angeles		01/04/05-00-052	00/22/10	ψ		

District	County	Site Name	Application Number	OPSC Date Received	Estimated State Grant (a)	Financial Hardship (b)	Notification Occurred**
Los Angeles Unified	Los Angeles	Los Angeles High	57/64733-00-694	05/22/18	\$ 3,975,731	\$-	
Los Angeles Unified	Los Angeles	Garden Grove Elementary	57/64733-00-695	05/22/18	\$ 711,536	\$ -	
Round Valley Unified	Mendocino	Round Valley High	57/65607-00-001	05/22/18	\$ 1,003,579	\$ -	
Round Valley Unified	Mendocino	Round Valley Elementary	57/65607-00-002	05/22/18	\$ 1,554,144	\$ -	
Jurupa Unified	Riverside	Glen Avon Elementary	57/67090-00-015	05/22/18	\$ 3,271,033	\$ -	
Grossmont Union High	San Diego	Valhalla High	57/68130-12-001	05/22/18	\$ 424,477	\$ -	
San Dieguito Union High	San Diego	Torrey Pines High	57/68346-00-007		\$ 13,663,077	\$ -	
Morgan Hill Unified	Santa Clara	Paradise Valley Engineering Academy	57/69583-00-012	05/22/18	\$ 2,318,970	\$ -	
Morgan Hill Unified	Santa Clara	Paradise Valley Engineering Academy	57/69583-00-013	05/22/18	\$ 614,091	\$ -	
Oxnard	Ventura	Lemonwood Elementary	57/72538-00-028	05/24/18	\$ 818,846	\$ -	
Elk Grove Unified	Sacramento	John Reith Elementary	57/67314-00-027		\$ 2,635,486	\$ -	
Los Angeles Unified	Los Angeles	Emerson (Ralph Waldo) Junior M	57/64733-00-696		\$ 1,002,746	\$ -	
Los Angeles Unified	Los Angeles	Johnnie Cochran, Jr, Middle	57/64733-00-697	05/29/18	\$ 2,116,017	\$ -	
Los Angeles Unified	Los Angeles	North Hollywood Senior High	57/64733-22-014	05/29/18	\$ 3,567,845		
West Covina Unified	Los Angeles	West Covina High	57/65094-00-014		\$ 4,443,279	\$ -	
San Juan Unified	Sacramento	Fair Oaks Elementary	57/67447-00-063	05/30/18	\$ 1,347,587	\$ -	
Hollister	San Benito	R O Hardin Elementary	57/67470-00-005	05/30/18	\$ 4,306,262	\$ -	
Atascadero Unified	San Luis Obispo	Santa Margarita Elementary	57/68700-00-007		\$ 2,043,520		
Santa Ana Unified	Orange	Washington Elementary	57/66670-00-053	05/31/18	\$ 4,236,001		
Cambrian	Santa Clara	Ida Price Middle	57/69385-00-014	06/04/18	\$ 2,259,551	\$ -	
Cambrian	Santa Clara	Steindorf STEAM K-8 Magnet	57/69385-00-015	06/04/18	\$ 2,739,367	\$ -	
Cambrian	Santa Clara	Bagby Elementary	57/69385-00-016	06/04/18	\$ 410,783	\$ -	
Cambrian	Santa Clara	Farnham Elementary	57/69385-00-017	06/04/18	\$ 874,369	\$ -	
Cambrian	Santa Clara	Fammatre Elementary	57/69385-00-018	06/04/18	\$ 884,080	\$ -	
Dublin Unified	Alameda	Murray Elementary	57/75093-00-011		\$ 2,238,407		
Clovis Unified	Fresno	Lincoln Elementary	57/62117-00-057	06/06/18	\$ 616,620		
Dublin Unified	Alameda	Wells Middle	57/75093-00-012		\$ 1,048,020		
Dublin Unified	Alameda	Wells Middle	57/75093-00-013	06/06/18	\$ 1,870,401		
Dublin Unified	Alameda	Dublin Elementary	57/75093-00-014	06/06/18	\$ 2,924,401		
Galt Joint Union High	Sacramento	Galt High	57/67355-00-002	06/08/18	\$ 4,162,983		
San Bernardino City Unified	San Bernardino	San Bernardino High	57/67876-00-108		\$ 2,511,541		
Los Angeles Unified	Los Angeles	Cienega Elementary	57/64733-00-698		\$ 1,370,920		
Los Angeles Unified	Los Angeles	Canoga Park Senior High	57/64733-00-699		\$ 4,964,944		
Los Angeles Unified	Los Angeles	Harrison Street Elementary	57/64733-00-700	06/13/18	\$ 1,024,516		
Riverdale Joint Unified	Fresno	Riverdale Elementary	57/75408-00-006		\$ 690,356		
Tracy Joint Unified	San Joaquin	Central Elementary	57/75499-00-012	06/14/18	\$ 2,987,345		
Solana Beach Elementary	San Diego	Solana Highlands Elementary	57/68387-00-003		\$ 2,573,516		
Barstow Unified	San Bernardino	Barstow Fine Arts Academy (formerly Barstow Intermediate)	57/67611-00-003	06/18/18	\$ 4,053,288		
Pleasant View Elementary	Tulare	Pleasant View Elementary	57/72058-00-002	06/18/18	\$ 1,278,676		
Twin Rivers Unified	Sacramento	Harmon Johnson Elementary	57/76505-00-064	06/19/18	\$ 4,102,973		
Centralia Elementary	Orange	George B Miller Elementary	57/66472-00-011	06/22/18	\$ 332,218		
Centralia Elementary	Orange	Raymond Temple Elementary	57/66472-00-012	06/22/18	\$ 687,831		
Grossmont Union High	San Diego	El Cajon Valley High	57/68130-00-028	06/22/18	\$ 3,143,831		
Sweetwater Union High	San Diego	Bonita Vista Middle	57/68411-00-049	06/25/18	\$ 1,419,295		
San Marcos Unified	San Diego	La Costa Meadows Elementary	57/73791-00-008		\$ 4,494,708		
Colton Joint Unified	San Bernardino	Michael D'Arcy Elementary	57/67686-00-025	06/26/18	\$ 607,820		
San Ramon Valley Unified	Contra Costa	California High	57/61804-00-034		\$ 3,194,794		
Clovis Unified	Fresno	Alta Sierra Intermediate	57/62117-00-058	06/28/18	\$ 4,357,733		
Santa Ana Unified	Orange	Garfield Elementary	57/66670-00-054	06/28/18	\$ 3,245,002		
Grossmont Union High	San Diego	West Hills High	57/68130-00-029		\$ 5,245,002 \$ 6,613,614		
Rescue Union Elementary	El Dorado	Lake Forest Elementary	57/61978-00-004		\$ 1,988,626		
Western Placer Unified	Placer	Glen Edwards Middle	57/66951-00-003	06/29/18	\$ 1,988,020 \$ 5,187,814		
Wright Elementary	Sonoma	J X Wilson Elementary	57/71035-00-003		\$ 5,167,614 \$ 290,190		
Hydesville Elementary	Humboldt	Hydesville Elementary	57/62885-00-002	07/06/18	\$ 259,295		
Elk Grove Unified	Sacramento	Samuel Jackman Middle	57/67314-00-028		\$ 3,294,373		
Elk Grove Unified	Sacramento	Eddy Middle School	57/67314-00-028	07/09/18	\$ 3,294,373 \$ 4,124,718		
Elk Grove Unified			57/67314-00-029				
Elk Grove Unified	Sacramento Sacramento	David Reese Elementary Jackson Elementary	57/67314-00-030		\$ 1,585,986 \$ 1,792,428	Ψ	
Elk Grove Unified	Sacramento	Florin Elementary	57/67314-00-031	07/10/18	\$ 1,792,428 \$ 2,821,509		
				07/10/18			
Los Angeles Unified	Los Angeles	Dodson Middle School	57/64733-20-020		\$ 2,394,270 \$ 2,00,007		
Muroc Joint Unified	Kern	Boron Junior-Senior High	57/63685-00-010		\$ 3,108,287 \$ 500,205		
Del Norte County Unified	Del Norte	Joe Hamilton Elementary	57/61820-00-007	07/13/18	\$ 500,295	φ -	

Impair Device Device Ten Construction Device Ten Construction Sector Lange Ten Consten Construction Sector Lange Ten Const	District	County	Site Name	Application Number	OPSC Date Received	Estimated State Grant (a)	Financial Hardship (b)	Notification Occurred**
EX. Core During Solution Filter High Solution Solution <td>Golden Plains Unified</td> <td>Fresno</td> <td>San Joaquin Elementary</td> <td>57/75234-00-007</td> <td>07/13/18</td> <td>\$ 3,776,997</td> <td>\$-</td> <td></td>	Golden Plains Unified	Fresno	San Joaquin Elementary	57/75234-00-007	07/13/18	\$ 3,776,997	\$-	
Salak Salak Jisan Juang Salak Jisan Jisan Juang Salak Jisan Juang Salak Jisan Juang Salak Jisan Juang Salak Jisan Jisan Jisan Juang Salak Jisan Jisan Juang Salak Jisan Jis	Imperial County Office of Education	Imperial						
Salak Salak Jisan Juang Salak Jisan Jisan Juang Salak Jisan Juang Salak Jisan Juang Salak Jisan Juang Salak Jisan Jisan Jisan Juang Salak Jisan Jisan Juang Salak Jisan Jis	Elk Grove Unified	Sacramento	Florin High	57/67314-00-033	07/16/18	\$ 6,021,182	\$ -	
NormaliesIs a AngeneIs a AngeneIs a Made Machan JustSTMMMES-DUARTUP 1798S1.0000 101.0	Solana Beach Elementary	San Diego	Skyline Elementary	57/68387-00-004		\$ 591,537		
contract within Senarty (map) Masch (acad, Middia Symbols-South		Fresno				\$ 513,079	\$ -	
a brank Breaches Unifiel Son Mater Son Mater<		Los Angeles						
Begasia Union light Sew Mole Sewata index Moles Optimization of the set of the s		Orange	Masuda (Kazuo) Middle				\$-	
Smaller, Moley Beneraty, Smaller, Moley Beneraty			La Honda Elementary					
Frankin Michael Determining Senta Came Writering Enging Exementary 9798480.00-94 9717918 8 777488 8 . Concrea Unified Lo Angeles Serra Vata Andro 1 (Springer Came) 776918 0.00011 0.772118 8 100								
Transce Unifed Les Argets Edward 1. Schweiner Midde S78500-00-021 8 655,164 8 Souch Var Elementary Orange Var Elementary S78618-00-021 0.772/18 8 100,100 1 <								
Dotan WeetSmortLay Orange MestmortLay STR6813-0.0-11 Or2014 S 148.414 S - Material Architecture Str6813-0.0-11 Or2014 S D23.50 S - Material Architecture Str6813-0.0-11 Or27418 S D23.50 S - Material Architecture Str801 Str801 S D23.50 S - Strand Status Unified Strand								
Nitan S. Ind Uson Yeign Dar Agene Server Viel Algene Synthesis Add Use Algene								
Fielder Charge La Habes High 576854 0.0421 0772418 \$ 0440105 \$. Carling Construction Carling Construction 57789700.0028 0772418 \$ 24202.703 \$ - Carling Construction Carling Construction 5778970.0028 0772418 \$ 24202.703 \$ - Description Carling Construction Carling Construction 5778970.0027 0772418 \$ 700328 \$ - Novake A Marka Unified Can Angelo Carling Construction 5778970.0027 0772418 \$ 700328 \$ - - Carling Construction Carling Construction 5778970.0020 0772418 \$ 700328 \$ - - - Carling Construction Carling Construction 5778580.0030 0772718 \$ 444797 \$ - - Carling Construction Construction Construction 5778580.0030 0772718 \$ 4 - - Carui Cons								
Macadem Unified San Jong Macadem Pign 576750-0003 0772418 \$ 1,34,3600 \$ - Francel-Sciaus Unified Galma Granive Elementary 5777550-000-70 0772418 \$ 1,24,3500 \$ - Granive Elementary S777550-00-70 0772418 \$ 1,24,377 \$ - Strate Sciaus Unified Can Applie Granive Elementary 5777550-0073 \$ 1,23,378 \$ - Strate Sciaus Unified Can Applie Garden Sciaus Unified Con Applie Strate Sciaus Unified Strate Sciaus Unifi								
startles.Subur Unified Solaro Fairware Subur Unified Solaro Solaro Solaro Data Lunida Alamona Subur Unified Alamona Subur Unified Solaro Solaro Solaro Data Lunida Alamona Subur Unified Alamona Subur Unified Solaro Solaro Solaro Solaro Data Lunida Data Elementary Solaro Solaro Solaro Solaro Solaro Corvo Unified Orange Metto El Elementary Solaro Solaro Solaro Solaro Solaro Corvo Unified Orange Metto El Elementary Solaro								
Farded Solar Unified Solar Orange Mode STORE ADD (2014) Store 1.246.177 S S Sonak LA Manda Unifed Can Appende Matter STORE ADD (2017) S TORE ADD (2017) S TORE ADD (2017) Sonak LA Manda Unifed Can Appende Matter HE Hermeny STORE ADD (2017) S TORE ADD (2017) S TORE ADD (2017) Sacked Grow Unifed Orange Mether I HE Hermeny STORES20.0028 OT220118 S ADD (2017) S ADD	_							
Dubin Unifad Amanda Dubin Elementary 977/416 8 1.04,477 8 0 Norwaki-La Manda Unifad Los Angabe Gardenti Elementary 577/48480-00.33 077/2618 8 179.28 8 - Norwaki-La Manda Unifad Construction Gardenti Elementary 577/48480-00.33 077/2618 8 179.28 8 - Schern Struction Construction Struction 577/48480-00.33 077/2618 8 749.28 < Schern Struction Construction Struction 577/28380-00.50 077/2718 8 744,470 8 - Oracat Elementary Ventura Elementary Struction 777/28380-00.50 077/2718 8 744,470 8 - Oracat Elementary Ventura Montana Elementary Struction 777/28380-000 077/2718 8 744,473 8 - Oracat Elementary Struction Struction Struction Struction Struction Struction Struction Struction								
Nurwik La Marda Unified Lork Angele Anter Huchmon Mode 9778/18 8 793.38 8 1 Stander Grow Unified Orage Mentor Hull Ementary 5768252-00.69 072618 8 28.91 8 - Stander Grow Unified Orage C. Volket Elementary 5768522-00.69 072618 8 28.91 8 - Stander Grow Unified Orage C. Volket Elementary 5768522-00.69 077218 8 678749 8 - Stander Grow Unified Orage C. Volket Elementary 5778592-0000 077718 8 6476719 8 4467019 - - Stander Elementary Verbara Modora Elementary 5775390-0000 0773118 5 5.616.149 5 - - Verbara Modora Elementary 5775390-0000 073118 5 5.616.149 5 - - Verbara Modora Elementary 57767830-000 073118 5 5.616.149 5 - -								
Norwalk-La Mirada Unified Orage Orachel Elementary S768522-00.08 O7/26/18 S 197,868 S - Garden Grow Unified Orage C Voletat Elementary S768522-00.08 O7/26/18 S 7961/10 S - Garden Grow Unified Orage C Voletat Elementary S768522-00.08 O7/26/18 S 7961/10 S - Orace Orace Unified Orage Orace Elementary S 776359-00.00 07/27/18 S 7661/10 S - Orace Orace Unified Sonora Headsburg Unified Sonora Headsburg Unified Sonora Son	-							
Sarden Grow Unlied Orange Menon E Hill Elementary 5768522-00.08 07726/18 \$ 228,917 \$ - Sarden Grow Unlied Orange C V Volter Elementary 5768522-00.08 07726/18 \$ 6794.110 \$ - Sarden Grow Unlied Orange Elementary 5772553.00.08 07726/18 \$ 404.810 \$ - Sarden Grow Unlied Sorona Elementary 5777553.00.000 0770718 \$ 404.810 \$ - - Headsburg Unlind Sorona Headsburg Unlind 777553.00.000 0770718 \$ 5.661.648 \$ - Headsburg Unlind Sorona Headsburg Unlind 777573.000.000 0770118 \$ 5.661.244 \$ - Barlson Unlind High Sorona Headsburg Unlind 577673.000.000 077118 \$ 5.661.244 \$ - Sardaner Grow Unlind Las Argeles Unlind Las Argeles Unlind Sorona Headsburg Unlind 5776735.000.000 077118 \$								
Garden Grow Unfield Orange C Volatile Elementary S766522.00.088 O7720/18 \$ 697.428 \$ - Dxard Elementary Vertura Elm Street Elementary S776532.00.029 O772718 \$ 40.4791 \$ - Dxard Elementary Vertura Elm Street Elementary S777538.00.029 O772718 \$ 40.4791 \$ - Named Elementary Vertura Molfuns Elementary S777538.00.029 O772116 \$ 40.4791 \$ - Named Elementary Vertura Sm Berarding Elementary S777538.00.029 O772116 \$ 2.675.248 \$ - Nationas Unified Das Angeles Unified Das Angeles Unified S.777538.00.029 O773116 \$ 2.665.258 \$ - Nathem Union High Orange John F Kennedy Hgh S764813.00.019 O800118 \$ 1.637.785 \$ - Nathem Union High Orange John F Kennedy Hgh S764814.00.019 O80218 \$ 1.637.7865 \$ <t< td=""><td>-</td><td></td><td></td><td></td><td></td><td></td><td></td><td></td></t<>	-							
Garden Cove Unified Ornge Hertage Elementary 97.06622.00.089 07720718 \$ 79.110 \$. Doward Elementary Vertara Michinea Elementary 5772638.00.030 0772718 \$ 44.07 \$. Doward Elementary Vertara Michinea Elementary 5772538.00.030 0772718 \$ 46.07.912 \$. Healdsburg Unified Sorona Healdsburg High 577558.00.030 0772118 \$ 6.5.64.188 \$. Healdsburg Unified Sorona Healdsburg High 5777538.00.030 0772118 \$ 6.5.64.188 \$. Healdsburg High Sorona Healdsburg High 5776733.00.702 0080118 \$ 4.64.94.91 \$.								
Dranet Elementary Verture Bestreet Elementary 77/2388-00.20 07/2718 \$ 404.670 \$ 40.67.012 Headisburg Unified Sonoma Headisburg Unified \$ 777538-00.203 0772718 \$ 4047.012 \$ 40.7 Headisburg Unified Sonoma Headisburg Unified \$ 777530-00.004 0773018 \$ 2.675.689 \$ 4 \$ 4 Gardow Unified Sonoma Headisburg Unified \$ 776761-00.004 0773018 \$ 5.641.93 \$ 4								
Oranar Elementary Ventra Meditory Junior High 5772538-00.003 0773018 \$ 4.49.101 \$. Headsburg Unified Sonoma Headsburg Unified \$773508.00.003 0773018 \$ 5.573.588 \$ - Headsburg Unified Sonoma Meadsburg High 5775508.00.004 0773018 \$ 5.641.244 \$ - National Sonoma Meadsburg Unified Sonoma Meadsburg Unified 57757380.00.004 0773118 \$ 2.6631294 \$ - National Unified Sonoma Meadsburg Unified 57775738.00.005 0773118 \$ 2.6631294 \$ - - National Unified Los Angeles Unified More Elementary 5776533.00.001 0790118 \$ 1.693.792 \$ - Anational Unified Los Angeles John F Kennedy High 5776631.00.011 0.800218 \$ 9.898.148 \$ - Koncoll Unified Los Angeles Los Angeles More Medito 5766431-00.012 8 0.877.855 \$ -								
Heakibbug Unified Sonoma Heakibbug Unified 5775300-0004 07730/18 \$ 2,75388 \$ Bardstor Unified Sam Bernardino Bardstor Unified Sam Bernardino Sartstor Unified \$ 5,546,148 \$ Bardstor Unified Bardstor Unified Bardstor Unified Sartstor Unified \$ 5,646,148 \$ Los Angeles Unified Los Angeles Chiffed Los Angeles Chiffed Los Angeles Chiffed Sartstor Unified \$ 4,444.04 \$ Los Angeles Unified Los Angeles Chiffed Los Angeles Chiffed Sartstor Unified \$ 1,433.027 \$ Stantam Unified Los Angeles Anter Chiffed Sartstor Unified Sartstor Unified Sartstor Unified \$ 1,433.027 \$ 5 1,433.027 \$ \$ 1,433.027 \$ S 1,433.027 \$ \$ 1,433.027 \$ <								
Heaktsburg hunded Sonoma Heaktsburg hunder 7775300-0004 07/30/18 \$ 5.641,44 \$ Nationas Lufined Sana mentio Bartsow under the mentary 5776238-0005 07/31/18 \$ 2.663,525 \$ - Nationas Lufined Los Angeles Martine Martine Hunder 5776238-0005 07/31/18 \$ 2.663,525 \$ - Los Angeles Unified Los Angeles Martine Martine Hunder 5776238-00070 06801/18 \$ 1.633,622 - - Natherin Union High Orange John F Konnedy High 5776631-0019 06802/18 \$ 1.633,622 - - Natherin Union High Orange John F Konnedy High 5776631-0019 06802/18 \$ 1.633,622 - - - Noncota Unified Los Angeles Anter Emeratry 5776631-0019 06802/18 \$ 2.613,613 \$ - - Noncota Unified Los Angeles Marcine Emeratry 5776631-0019 06802/16 \$ 2.613,613			· · ·					
Barstow Uninef San Bernardim Barstow Junice High 67/767140-004 07/71/18 \$ 5,061,294 \$ - Los Angeles Unified Los Angeles Wahnt Park Elementary 57/6473-30-070 08/01/18 \$ 454,404 \$ - Los Angeles Unified Los Angeles Farkars Ston-701 08/01/18 \$ 1,533,622 \$ - Sanabem Union High Orange John F Kennedy High 57/6431-00-018 08/02/18 \$ 1,942,573 \$ - Exater Unified Takare Wison Middle 57/6431-00-018 08/02/18 \$ 988,418 \$ - Concoll Unified Los Angeles Los Middle 57/64037-00-032 08/07/18 \$ 1,877,858 - - Penoma Unified Los Angeles Vator Elementary 57/64037-00-032 08/07/18 \$ 1,877,858 - - - Newcasite Elementary Korot Elementary 57/64037-00-032 08/07/18 \$ 4,842,142 \$ - - - <td></td> <td></td> <td></td> <td></td> <td></td> <td></td> <td></td> <td></td>								
Natoma buffield Searamento Jefferson Elementary 577/282-00-005 07/31/18 \$ 2663525 \$ - Los Angeles Unfield Los Angeles Fairfas Senior High 5764733-00-702 08/01/18 \$ 1.160.178 \$ - Anahem Unnon High Orarge John F Kennedy High 5766431-00-018 08/02/18 \$ 1.835622 \$ - Anahem Unnon High Orarge John F Kennedy High 5766431-00-018 08/02/18 \$ 1.842,387 \$ - Anahem Unnon High Orarge John F Kennedy High 577/6835-00-001 08/02/18 \$ 1.842,387 \$ - Pormona Unfied Los Angeles Lower Lake Elementary 577/6835-00020 08/07/18 \$ 1.677,895 \$ - Pormona Unfied Los Angeles Washington Elementary 577/6895-00.002 08/07/18 \$ 4.420,891 \$ - Portosa Linfied Los Angeles Nato Middle 577/61450-00.005 0.80/07/18 \$ 4.432,891 \$								
Los Angeles Unified Los Angeles Wainut Park Elementary 67/4733-00-701 08/01/18 \$ 464.404 \$. Anahem Union High Orange John F Kennedy High 57/64733-00-702 08/01/18 \$ 1,1533,622 \$. Anahem Union High Orange John F Kennedy High 57/66431-00-018 08/02/18 \$ 1,1333,622 \$. Kanetim Union High Orange John F Kennedy High 57/66431-00-018 08/02/18 \$ 0.881,818 \$. Koncoll Unified Los Angeles Mainting T Kennedy High 57/64207-00-032 0.800/18 \$ 0.818,183 \$. Pomona Unified Los Angeles Maintign Elementary 57/64207-00-032 0.800/18 \$ 0.42,183 \$. Neucasite Elementary Los Angeles Nater Middle 57/64207-00-02 0.800/18 \$ 4.321,829 \$. Neucasite Elementary Los Angeles Nater Middle 57/6420-0007 0.800/18 \$ 4.321,829								
Los Angeles Unified Los Angeles Fairfax Senior High 6776473-00-702 0.001/18 \$ 1.100.778 \$ - Anahem Union High Orange John F Kennedy High 57766431-00-018 0.0802718 \$ 1.942.377 \$ - Scherter Unified Taide Wison Middle 57766367-00-011 0.0802718 \$ 1.942.377 \$ - Koncot Unified Lake Low Take Elementary 57764307-00-0032 0.080718 \$ 1.677.895 \$ - Pomona Unified Los Angeles Washington Elementary 57764307-00-0023 0.080718 \$ 1.677.895 \$ - Pomona Unified Los Angeles Washington Elementary 57764350-0002 0.080718 \$ 4.422.1021 \$ - Saddleback Valley Unified Angeles Los Angeles Mather Dexter Middle 5776143-00-0016 0.080718 \$ 4.432.1221 \$ - Saddleback Valley Unified Alama John Miz Elementary 5776142-400-0016 0.080718 \$ 2.038.000								
Anahem Union High Orange John F Kennedy High 97768431-00-018 0 8002/18 \$ 1,533,822 \$. Anahem Union High Orange John F Kennedy High 5776835-00-010 0802/18 \$.0802,18								
Anahem Union High Orange John F. Konnedy High 57/66431-00-019 08/02/18 \$1.942.357 \$. Konedt Lufiefd Lake Lower Lake Elementary 57/64022-00-013 0.8/02/18 \$9.88.148 \$. Pomona Unified Los Angeles Kontel Elementary 57/6407-00-032 0.8/02/18 \$1.877.885 \$. Pomona Unified Los Angeles Washington Elementary 57/6407-00-032 0.8/07/18 \$1.677.885 \$. Vencasile Elementary Los Angeles Nater Elementary 57/6452-00-002 0.8/07/18 \$4.492.201 \$. Vencasile Elementary Los Angeles Nater Middle 57/6453-00-003 0.8/07/18 \$4.492.018 \$. Vencasile Unified Orange Potter Hildle 57/6474-00-018 0.8/07/18 \$4.492.018 \$. Settlebus Viell Nameda John Muir Elementary 57/6142-00-008 0.8/07/18 \$2.058.050 \$. Dico Unified Bute Marigota Elementary 57/6142-00-00								
Exter Unified Tuaré Wison Middle S 988,148 \$ - Pernona Unified Lake Lower Lake Elementary 57/64027.00-032 0.800/618 \$ 2.61.613 \$ - Pernona Unified Los Angeles Alcott Elementary 57/64027.00-032 0.800/618 \$ 5.83.195 \$ - Newcastle Elementary Placer Newcastle Elementary 57/66972.00-002 0.800/718 \$ 1.67.7885 \$ - Newcastle Elementary Los Angeles Watter Dexter Middle 57/66130.00-002 0.800/718 \$ 4.231.829 \$ - Non Noter Los Angeles Watter Dexter Middle 57/6136.00-0.00 0.800/818 \$ 4.231.829 \$ - Onco Unified John Mutt Elementary 57/6134.00-0.016 0.800/18 \$ 2.436.105 \$ - Onco Unified Bute Nantos Elementary 57/61424.00-0.00 0.800/18 \$ 2.436.821 \$ - Onco Unified Bute Lo						//-		
Koncol Unified Lake Lower Lake Elementary 57/6402-00-013 08/06/18 \$ 2.618.613 \$ - Permona Unified Los Angeles Maott Elementary 57/6407-00-033 08/07/18 \$ 1.677.895 \$ - Permona Unified Los Angeles Washington Elementary 57/64975-00-032 08/07/18 \$ 1.677.895 \$ - Nexastile Elementary Los Angeles Los Nietos Middle 57/64758-00-005 08/08/18 \$ 4.492.891 \$ - Los Angeles Los Nietos Middle 57/64758-00-005 08/08/18 \$ 4.492.891 \$ - Addleback Valley Unified Orange Portola Hills Elementary 57/61424-00-007 08/08/18 \$ 4.492.891 \$ - Berkely Unified Alameda John Muir Elementary 57/61424-00-007 08/10/18 \$ 2.594.312 \$ - Chico Unified Bute Margid Elementary 57/61424-00-007 08/10/18 \$ 2.153.264 - Chico Unified Bute Margid Elementary 57/61424-00-007 08/10/18								
Permona Unified Los Angeles Alcott Elementary 57/64007-00-32 08/00/18 \$ 1632,195 \$ - Permona Unified Los Angeles Washington Elementary 57/66852-00-002 08/07/18 \$ 1677,895 - Vexexastie Elementary Los Angeles Los Netos Middle 57/66852-00-002 08/07/18 \$ 1677,892,091 \$ - Vexexastie Elementary Los Angeles Los Netos Middle 57/66852-00-002 08/07/18 \$ 4,492,891 \$ - Saddleback Valley Unified Cas Angeles Los Netos Middle 57/76352-00-040 08/08/18 \$ 4,432,161 \$ - Saddleback Valley Unified Alameda John Muir Elementary 57/761424-00-001 08/08/18 \$ 2,594,312 \$ - Chico Unified Butte Neargotte Elementary 57/61424-00-007 08/10/18 \$ 2,885,715 \$ - Chico Unified Butte Loma Vista 57/61424-00-008 08/10/18 \$ 2,835,627 \$ - Chico Unified B								
Pornona Unified Los Angeles Washington Elementary 67/64907-00-033 08/07/18 \$ 1.677.895 \$. Newcastle Elementary Los Angeles Los Nietos Middle 57/64852-00-005 08/07/18 \$ 766.513 \$ 504.042 Nhitter City Elementary Los Angeles Walter F Dexter Middle 57/64758-00-005 08/07/18 \$ 4.492.891 \$ - Saddleback Valley Unified Orange Portola Hills Elementary 57/76143-00-016 08/08/18 \$ 4.4321.829 \$ - Choco Unified Alameda John Muir Elementary 57/76143-00-006 08/07/18 \$ 2.038.050 \$ - Choco Unified Butte Margide Elementary 57/61424-00-006 08/07/18 \$ 2.038.050 \$ - Choco Unified Butte Shasta Elementary 57/61424-00-009 08/10/18 \$ 2.038.050 \$ - Choco Unified Butte Shasta Elementary 57/61424-00-009 08/10/18 \$ 1.05.050	-					//		
Newcasite Elementary Placer Newcasite Elementary Cos Angeles Los Nicos Midde 57/66852-00-002 08/07/18 \$ 7756.513 \$ 504.342 Los Nicos Elementary Los Angeles Los Nicos Midde 57/66150-00-014 08/08/18 \$ 4.422.81 \$ - Saddleback Valley Unified Orange Portola Hills Elementary 57/73635-00-040 08/08/18 \$ 4.432.1629 \$ - Saddleback Valley Unified Alameda John Muir Elementary 57/76143-00-018 \$ 0.498.112 \$ - Chico Unified Butte Narigo Elementary 57/61424-00-006 08/10/18 \$ 2.038.050 \$ - Chico Unified Butte Lona Vista 57/61424-00-007 08/10/18 \$ 2.466.622 \$ - Chico Unified Butte Lona Vista 57/61424-00-002 08/10/18 \$ 196.3304 \$ - Chico Unified Butte Lona Vista 57/61424-00-002 08/10/18 \$ 196.3304 \$ - Chico Unified Butte Chan Antonio Elementary 57/61474-00-002 08/10/18 \$ 3.053.627 \$ -								
Los Natos Elementary Los Natos Midde 57/64768-00-005 08/08/18 \$ 4.492.81 \$ - Whitier City Elementary Los Angeles Walter F Dexter Middle 57/6510-00-014 08/08/18 \$ 4.321.829 \$ - Sadieback Valley Unified Orange Portola Hills Elementary 57/76135-00-04 08/08/18 \$ 4.432.161 \$ - Berkeley Unified Alameda John Muir Elementary 57/61143-00-018 08/09/18 \$ 2.594.312 \$ - Chico Unified Butte Neal Dow Elementary 57/61424-00-007 08/10/18 \$ 2.685.715 \$ - Chico Unified Butte Margold Elementary 57/61424-00-007 08/10/18 \$ 2.466.82 \$ - Chico Unified Butte Shasta Elementary 57/61424-00-009 08/10/18 \$ 2.133.364 \$ - Chico Unified Butte Shasta Elementary 57/61424-00-000 08/11/18 \$ 306.305.827 \$ - Chico Unified Butte Shasta Elementary 57/61424-00-000 08/14/18 \$ 306.305.827 \$ - Chico Unified Butte<								
Whitter City Elementary Los Angeles Watter F Dexter Middle 5776511-00-014 08/08/18 \$ 4.321.820 \$ - Gaddleback Valley Unified Alameda John Muit Elementary 57773635-00-040 08/08/18 \$ 4.434,161 \$ - Berkeley Unified Alameda John Muit Elementary 57761143-00-018 08/08/18 \$ 4.259,4312 \$ - Chico Unified Butte Neal Dow Elementary 57761424-00-006 08/10/18 \$ 2.598,1715 \$ - Chico Unified Butte Loma Vista 57761424-00-008 08/10/18 \$ 2.858,715 \$ - San Antonio Unine Elementary Strofe167-00-002 08/10/18 \$ 2.133,864 \$ - Fuitvale Elementary Kern Discovery Elementary 57763479-00-003 08/14/18 \$ 9.83,048 \$ - Fuitvale Elementary Kern Ouailwood Elementary 57763479-00-005 08/14/18 \$ 9.84,44 \$ - Fu								
Saddleback Valley Unified Orage Portola Hills Elementary 57/76135-00-040 08/06/18 \$ 4,443,161 \$. . Berkeley Unified Alameda John Muir Elementary 57/61143-00-018 08/09/18 \$ 2,594,312 \$. . Chico Unified Butte Neal Dow Elementary 57/61424-00-007 08/10/18 \$ 2,036,00 \$. . Chico Unified Butte Loma Vista 57/61424-00-008 08/10/18 \$ 2,466,622 \$. . Chico Unified Butte Shasta Elementary 57/61424-00-009 08/10/18 \$ 2,133,364 \$. . San Antonio Elementary Montery San Antonio Elementary 57/61424-00-009 08/10/18 \$ 196,390 \$. . Futurale Elementary Kern Discovery Elementary 57/61424-00-003 08/13/18 \$ 196,390 \$. . Futurale Elementary Kern Discovery Elementary 57/63479-00-003 08/14/18 \$ 944,020 \$. . Futurale Elementary Kern Future Junion Flementary								
Berkeley Unified Alameda John Muir Elementary 57/61142-00-018 08/00/18 \$ 2,594,312 \$ - Chico Unified Butte Marigoid Elementary 57/61424-00-000 08/10/18 \$ 2,038,050 \$ - Chico Unified Butte Marigoid Elementary 57/61424-00-007 08/10/18 \$ 2,038,050 \$ - Chico Unified Butte Loma Vista 57/61424-00-008 08/10/18 \$ 246,682 \$ - Chico Unified Butte Stata Elementary 57/61424-00-009 08/10/18 \$ 196,390 \$ - San Antonio Elementary Monterey San Antonio Elementary 57/6147-00-002 08/13/18 \$ 196,390 \$ - Fuitvale Elementary Kern Discovery Elementary 57/6147-00-002 08/14/18 \$ 08,944 \$ - Fuitvale Elementary Kern Discovery Elementary 57/63479-00-004 08/14/18 \$ 08,944 \$ -								
Chico Unified Bute Neal Dow Elementary 57/61424-00-006 08/10/18 \$ 2,038,050 \$ - Chico Unified Bute Margold Elementary 57/61424-00-007 08/10/18 \$ 2,658,715 \$ - Chico Unified Bute Lora Vista 57/61424-00-009 08/10/18 \$ 2,46,862 \$ - Chico Unified Bute Shasta Elementary 57/61424-00-009 08/10/18 \$ 2,45,871 \$ - San Antonio Union Elementary Monterey San Antonio Elementary 57/61424-00-009 08/13/18 \$ 196,90 \$ - Fruitvale Elementary Kern Discovery Elementary 57/63479-00-003 08/14/18 \$ 98,944 \$ - Fruitvale Elementary Kern Qualiwood Elementary 57/63479-00-004 08/14/18 \$ 98,944 \$ - Roberts Ferry Union Elementary Kern Fuitvale Junior High 57/763479-00-005 08/14/18 \$ 82,073,95 - Nillows Unified Glenn Wildrey (Joseph Pomeroy) High 58/6473,30-00-004 08/15/18 \$ 82,073,95 - Willows Unified<								
Chico Unified Butte Loma Vista 57/61424-00-008 08/10/18 \$ 246,682 \$ - Chico Unified Butte Shasta Elementary 57/61424-00-009 08/10/18 \$ 2,133,364 \$ - San Antonio Union Elementary Montery San Antonio Elementary 57/61617-00-002 08/13/18 \$ 196,390 \$ - Fruitvale Elementary Kern Discovery Elementary 57/63479-00-003 08/14/18 \$ 98,944 \$ - Fruitvale Elementary Kern Qualiwood Elementary 57/63479-00-004 08/14/18 \$ 98,944 \$ - Roberts Ferry Union Elementary Kern Fruitvale Elementary 57/71233-00-002 08/15/18 \$ 53,085 \$ 35,390 Los Angeles Unified Los Angeles Willows Unified Servery Union Elementary \$ 57/63473-00-004 08/15/18 \$ 825,597 \$ - Willows Unified Glenn Willows Unified Servery Union Elementary \$ 57/62661-00-007 08/17/18 \$ 827,973 \$ - Willows Unified Glenn Murdock Elementary \$ 57/62661-00-007 08/17/18	Chico Unified							
Chico Unified Butte Loma Vista 57/81424-00-008 08/10/18 \$ 246,682 \$ - Chico Unified Butte Shasta Elementary 57/81424-00-009 08/10/18 \$ 2,133,364 \$ - San Antonio Union Elementary Montery San Antonio Elementary 57/86147-00-002 08/13/18 \$ 196,390 \$ - Fruitvale Elementary Kern Discovery Elementary 57/83479-00-003 08/14/18 \$ 98,944 \$ - Fruitvale Elementary Kern Fruitvale Unior High 57/63479-00-004 08/14/18 \$ 98,944 \$ - Roberts Ferry Union Elementary Kern Fruitvale Elementary 57/71233-00-002 08/14/18 \$ 98,944 \$ - Roberts Ferry Union Elementary Stanislaus Roberts Ferry Union Elementary 57/71233-00-002 08/15/18 \$ 53,085 \$ 35,390 Los Angeles Unified Glenn Willows Unified Stanislaus Roberts Ferry Union Elementary \$ 57/6261-00-007 08/17/18 \$ 825,597 \$ - Willows Unified Glenn Murdock Elementary \$ 57/62661-00-007 08/17	Chico Unified	Butte						
San Antonio Union ElementaryMontereySan Antonio Elementary57/66167-00-00208/13/18\$196,390\$-Fruitvale ElementaryKernDiscovery Elementary57/63479-00-00308/14/18\$3,053,627\$-Fruitvale ElementaryKernQuailwood Elementary57/63479-00-00408/14/18\$98,944\$-Fruitvale ElementaryKernFruitvale Junior High57/63479-00-00508/14/18\$94,4020\$-Roberts Ferry Union ElementaryStanislausRoberts Ferry Union Elementary57/71233-00-00208/15/18\$53,085\$35,390Los AngelesWidney (Joseph Pomeroy) High58/64733-00-004*08/15/18\$825,597\$-Willows UnifiedGlennWillows Internediate57/62661-00-00608/17/18\$\$68/37-Willows UnifiedOrangeGeorge Washington Carver Elementary57/62661-00-00708/17/18\$2,972,873\$-Irvine UnifiedOrangeCanyon View Elementary57/73650-00-03208/17/18\$1,671,074\$-Hughson UnifiedStanislausEmilie J Ross Middle57/75549-00-00408/17/18\$422,593\$-Hughson UnifiedStanislausEmilie J Ross Middle57/75549-00-00408/17/18\$422,593\$-Hughson UnifiedStanislausHughson Elementary57/63883-00-00108/2/18\$3,604,760\$2,	Chico Unified	Butte		57/61424-00-008	08/10/18			
Fruitvale Elementary Kern Discovery Elementary 57/63479-00-003 08/14/18 \$ 3,053,627 \$ - Fruitvale Elementary Kern Quailwood Elementary 57/63479-00-004 08/14/18 \$ 98,944 \$ - Fruitvale Elementary Kern Fruitvale Junior High 57/63479-00-005 08/14/18 \$ 98,944 \$ - Roberts Ferry Union Elementary Kern Fruitvale Junion Elementary 57/71323-00-002 08/14/18 \$ 944,020 \$ - Roberts Ferry Union Elementary Stanislaus Roberts Ferry Union Elementary 57/71233-00-002 08/15/18 \$ 30,85 \$ 35,390 Los Angeles Unified Los Angeles Willows Intermediate 57/762661-00-006 08/17/18 \$ 2,003,968 - Willows Unified Glenn Murdock Elementary 57/762661-00-007 08/17/18 \$ 2,003,968 - Invine Unified Orange Canyon View Elementary 57/762661-00-0055 08/17/18 \$ 1,671,074 - Hughson Unified Stanislaus Emilie J Ross Middle 57/7549-00-004<	Chico Unified	Butte	Shasta Elementary	57/61424-00-009	08/10/18	\$ 2,133,364	\$ -	
Fruitvale ElementaryKernQuallwood Elementary57/63479-00-00408/14/18\$99,944\$-Fruitvale ElementaryKernFruitvale Junior High57/63479-00-00508/14/18\$944,020\$-Roberts Ferry Union ElementaryStanislausRoberts Ferry Union Elementary57/71233-00-00208/15/18\$53,085\$35,390Los AngelesWidney (Joseph Pomeroy) High58/64733-00-004*08/15/18\$825,597\$-Willows UnifiedGlennWillows Intermediate57/62661-00-00608/17/18\$825,597\$-Willows UnifiedGlennMurdock Elementary57/62661-00-00708/17/18\$2,003,968\$-Santa Ana UnifiedOrangeGeorge Washington Carver Elementary57/66670-00-05508/17/18\$2,972,873\$-Hughson UnifiedOrangeCanyon View Elementary57/7549-00-00408/17/18\$1,671,074\$-Hughson UnifiedStanislausEmilie J Ross Middle57/7549-00-00408/17/18\$422,593\$-Hughson UnifiedStanislausHughson Elementary57/7549-00-00508/17/18\$3,604,760\$2,403,173Central Union ElementaryKingsR J Neutra Elementary57/763883-00-00208/22/18\$3,604,760\$2,403,173Central Union ElementaryKingsR J Neutra Elementary57/63883-00-00208/22/18\$3,34,924 <t< td=""><td>San Antonio Union Elementary</td><td>Monterey</td><td>San Antonio Elementary</td><td>57/66167-00-002</td><td>08/13/18</td><td>\$ 196,390</td><td>\$ -</td><td></td></t<>	San Antonio Union Elementary	Monterey	San Antonio Elementary	57/66167-00-002	08/13/18	\$ 196,390	\$ -	
Fruitvale ElementaryKernFruitvale Junior High57/63479-00-00508/14/18\$ 944,020\$ -Roberts Ferry Union ElementaryStanislausRoberts Ferry Union Elementary57/71233-00-00208/15/18\$ 53,085\$ 35,390Los AngelesWidney (Joseph Pomeroy) High58/64733-00-004*08/15/18\$ 825,597\$ -Willows UnifiedGlennWillows Intermediate57/62661-00-00608/17/18\$ 2,003,968\$ -Willows UnifiedGlennMurdock Elementary57/62661-00-00708/17/18\$ 2,003,968\$ -Santa Ana UnifiedOrangeGeorge Washington Carver Elementary57/66670-00-05508/17/18\$ 2,972,873\$ -Irvine UnifiedOrangeCanyon View Elementary57/73650-00-03208/17/18\$ 1,671,074\$ -Hughson UnifiedStanislausEmilie J Ross Middle57/7549-00-00408/17/18\$ 422,593\$ -Hughson UnifiedStanislausHughson Elementary57/7549-00-00508/17/18\$ 1,813,478\$ -Hughson UnifiedKingsAkers Elementary57/7549-00-00508/17/18\$ 3,604,760\$ 2,403,173Central Union ElementaryKingsR J Neutra Elementary57/6383-00-00208/22/18\$ 334,924\$ 223,283	Fruitvale Elementary	Kern	Discovery Elementary	57/63479-00-003	08/14/18	\$ 3,053,627	\$ -	
Roberts Ferry Union ElementaryStanislausRoberts Ferry Union Elementary57/71233-00-00208/15/18\$53,085\$35,390Los Angeles UnifiedLos AngelesWildowy (Joseph Pomeroy) High58/64733-00-004*08/15/18\$825,597\$-Willows UnifiedGlennWillows Intermediate57/62661-00-00608/17/18\$2,003,986\$-Willows UnifiedGlennMurdock Elementary57/62661-00-00708/17/18\$2,003,986\$-Santa Ana UnifiedOrangeGeorge Washington Carver Elementary57/66670-00-05508/17/18\$2,972,873\$-Invine UnifiedOrangeCanyon View Elementary57/73650-00-03208/17/18\$1,671,074\$-Hughson UnifiedStanislausEmilie J Ross Middle57/7549-00-00408/17/18\$422,593\$-Hughson UnifiedStanislausHughson Elementary57/7549-00-00508/17/18\$431,478\$-Central Union ElementaryKingsAkers Elementary57/6383-00-00108/22/18\$3,604,760\$2,403,173Central Union ElementaryKingsR J Neutra Elementary57/6383-00-00208/22/18\$334,924\$223,283	Fruitvale Elementary	Kern	Quailwood Elementary	57/63479-00-004	08/14/18	\$ 98,944	\$ -	
Roberts Ferry Union ElementaryStanislausRoberts Ferry Union Elementary57/71233-00-00208/15/18\$53,085\$35,390Los Angeles UnifiedLos AngelesWildowy (Joseph Pomeroy) High58/64733-00-004*08/15/18\$825,597\$-Willows UnifiedGlennWillows Intermediate57/62661-00-00608/17/18\$2,003,986\$-Willows UnifiedGlennMurdock Elementary57/62661-00-00708/17/18\$2,003,986\$-Santa Ana UnifiedOrangeGeorge Washington Carver Elementary57/66670-00-05508/17/18\$2,972,873\$-Invine UnifiedOrangeCanyon View Elementary57/73650-00-03208/17/18\$1,671,074\$-Hughson UnifiedStanislausEmilie J Ross Middle57/7549-00-00408/17/18\$422,593\$-Hughson UnifiedStanislausHughson Elementary57/7549-00-00508/17/18\$431,478\$-Central Union ElementaryKingsAkers Elementary57/6383-00-00108/22/18\$3,604,760\$2,403,173Central Union ElementaryKingsR J Neutra Elementary57/6383-00-00208/22/18\$334,924\$223,283	Fruitvale Elementary	Kern		57/63479-00-005	08/14/18		\$ -	
Willows UnifiedGlennWillows Intermediate57/62661-00-00608/17/18\$587,603\$-Willows UnifiedGlennMurdock Elementary57/62661-00-00708/17/18\$2,003,968\$-Santa Ana UnifiedOrangeGeorge Washington Carver Elementary57/6667-00-0.05508/17/18\$2,972,873\$-Irvine UnifiedOrangeCanyon View Elementary57/73650-00-03208/17/18\$1,671,074\$-Hughson UnifiedStanislausEmilie J Ross Middle57/7549-00-00408/17/18\$1,813,478\$-Hughson UnifiedStanislausHughson Elementary57/7549-00-00508/17/18\$1,813,478\$-Central Union ElementaryKingsAkers Elementary57/63883-00-00108/22/18\$3,604,760\$2,403,173Central Union ElementaryKingsR J Neutra Elementary57/63883-00-00208/22/18\$334,924\$223,283	Roberts Ferry Union Elementary	Stanislaus			08/15/18			
Willows Unified Glenn Murdock Elementary 57/62661-00-007 08/17/18 \$ 2,003,968 \$ - Santa Ana Unified Orange George Washington Carver Elementary 57/66670-00-055 08/17/18 \$ 2,972,873 \$ - Irvine Unified Orange Canyon View Elementary 57/73650-00-032 08/17/18 \$ 1,671,074 \$ - Hughson Unified Stanislaus Emilie J Ross Middle 57/7549-00-004 08/17/18 \$ 422,593 \$ - Hughson Unified Stanislaus Hughson Elementary 57/7549-00-004 08/17/18 \$ 1,813,478 \$ - Central Union Elementary Kings Akers Elementary 57/75383-00-001 08/22/18 \$ 3,604,700 \$ 2,403,173 Central Union Elementary Kings R J Neutra Elementary 57/6383-00-002 08/22/18 \$ 334,924 \$ 223,283		Los Angeles	Widney (Joseph Pomeroy) High	58/64733-00-004*	08/15/18	\$ 825,597	\$ -	
Santa Ana Unified Orange George Washington Carver Elementary 57/66670-00-055 08/17/18 \$ 2,972,873 \$ - Invine Unified Orange Canyon View Elementary 57/73650-00-032 08/17/18 \$ 1,671,074 \$ - Hughson Unified Stanislaus Emilie J Ross Middle 57/75549-00-004 08/17/18 \$ 422,593 \$ - Hughson Unified Stanislaus Hughson Elementary 57/75549-00-005 08/17/18 \$ 422,593 \$ - Central Union Elementary Kings Akers Elementary 57/75549-00-005 08/17/18 \$ 3,604,760 \$ 2,403,173 Central Union Elementary Kings R J Neutra Elementary 57/6383-00-002 08/22/18 \$ 334,924 \$ 223,283	Willows Unified							
Invine Unified Orange Canyon View Elementary 57/73650-00-032 08/17/18 \$ 1,671,074 \$ - - Hughson Unified Stanislaus Emilie J Ross Middle 57/75549-00-004 08/17/18 \$ 422,593 \$ - - Hughson Unified Stanislaus Hughson Elementary 57/75549-00-005 08/17/18 \$ 422,593 \$ - - Central Union Elementary Stanislaus Hughson Elementary 57/75549-00-005 08/17/18 \$ 1,813,478 \$ - - Central Union Elementary Kings Akers Elementary 57/63883-00-001 08/22/18 \$ 3,604,760 \$ 2,403,173 Central Union Elementary Kings R J Neutra Elementary 57/63883-00-002 08/22/18 \$ 334,924 \$ 223,283	Willows Unified							
Hughson Unified Stanislaus Emilie J Ross Middle 57/75549-00-004 08/17/18 \$ 422,593 \$ - Hughson Unified Stanislaus Hughson Elementary 57/75549-00-005 08/17/18 \$ 1,813,478 \$ - Central Union Elementary Kings Akers Elementary 57/63883-00-001 08/22/18 \$ 3,604,760 \$ 2,403,173 Central Union Elementary Kings R J Neutra Elementary 57/63883-00-002 08/22/18 \$ 334,924 \$ 223,283	_		<u> </u>					
Hughson Unified Stanislaus Hughson Elementary 57/75549-00-005 08/17/18 \$ 1,813,478 \$ - Central Union Elementary Kings Akers Elementary 57/63883-00-001 08/22/18 \$ 3,604,760 \$ 2,403,173 Central Union Elementary Kings R J Neutra Elementary 57/63883-00-002 08/22/18 \$ 334,924 \$ 223,283								
Central Union Elementary Kings Akers Elementary 57/63883-00-001 08/22/18 \$ 3,604,760 \$ 2,403,173 Central Union Elementary Kings R J Neutra Elementary 57/63883-00-002 08/22/18 \$ 334,924 \$ 223,283								
Central Union Elementary Kings R J Neutra Elementary 57/63883-00-002 08/22/18 \$ 334,924 \$ 223,283								
Central Union Elementary Kings Central Elementary 57/63883-00-003 08/22/18 \$ 210,870 \$ 140,580	Central Union Elementary							
	Central Union Elementary	Kings	Central Elementary	57/63883-00-003	08/22/18	\$ 210,870	\$ 140,580	

Cartral Linon: Elementary Kings Startford Elementary 5776338-00-004 098/2/18 \$ 2.04.820 \$ 1.03.38 Ballico-Cressey: Elementary Merced Ballico-Cressey: Elementary Merced Ballico-Cressey: Elementary 57763840-0.000 098/2/18 \$ 1.407.140 \$ 97.1431 Ballico-Cressey: Elementary Merced Cressey: Elementary O'ringe Repair Linon 57765540-0.002 092/2/18 \$ 7.875640 \$ 97.2336 \$ 97.2336 \$ 97.2336 \$ 97.2336 \$ 97.2336 \$ 97.2336 \$ 97.2336 \$ 97.2336 \$ 97.2336 \$ 97.2336 97.2336 \$ 97.2336 \$ 97.2336 \$ 97.2336 \$ 97.2336 \$ 97.2336 \$ 97.2336 \$ 97.2336 97.2336 97.2336 97.2336 97.2336 97.2336 97.2336 97.2336 97.2336 97.2336 97.2336 97.2336 97.2336 97.2336 97.2336 97.2336	
San Diego Lubinion High San Diego Label, Academy 57/6834-00-008 08/23/18 \$ 5.28.0.08 \$ - Ballioc-Cressey Elementary Microd Ballioc Cressey Elementary 57/66649-00-001 0.89/24/18 \$ 77.65 \$ 5.50.661 Ballioc-Cressey Elementary Orace Verseey Elementary 57/66649-00-001 0.89/24/18 \$ 77.86 \$ 5.50.661 Lahoe Tuxtee Unified Piecer Krigs Beach Elementary 57/66844-00-18 0.89/24/18 \$ 1.33.468 \$ - Linne Unified Diace Marine Village Middle 57/76584-00-015 0.89/21/18 \$ 3.57/7.877 \$ - Nevada Joint Union High Nevada Union High 57/66357-00-012 0.89/31/16 \$ 2.89/84 \$ - Nevada Joint Union High Nevada Union High 57/7655-00-0012 0.89/31/16 \$ 2.89/84 \$ - Ala Lonna Elementary San Elementary San Elementary 57/7655-00-001 0.99/07/18 \$ 2.89/84 \$ - <tr< td=""><td></td></tr<>	
Ballico Censesy Elementary Marced Callio Censesy Elementary 57/65649-0.002 0.89/4/18 \$ 1.40/7, 1/63 971, 4/31 Huningtion Beach City Elementary Orange Raph E Hawes Elementary 57/66530-0.019 0.89/2/18 \$ 78, 281 \$ 5. Tunne Unified Orange Raph E Hawes Elementary 57/66530-0.019 0.89/2/18 \$ 2.266, 1/2 \$ - Lake Elementary Clinen Lake Elementary 57/7686-0.002 0.89/018 \$ 198, 1/3 133, 4568 \$ - Rescue Union Elementary Elementary Str/7886-0.002 0.89/018 \$ 198, 1/3 133, 3/7 Rescue Union Elementary Elementary Str/7886-0.002 0.89/018 \$ 9.69/018 \$ 1.00, 7/8 \$ - Rescue Union High Norace Sum Union High Str/78975-0.0003 0.99/01/18 \$ 2.100, 1/2 - - Ala Lona Elementary Str Str/78975-0.0003 0.99/01/18 \$ 2.100, 1/2 - -	
Huntington Besich City Elementary Orange Raph E Hawes Elementary 578653-00-019 08/24/18 \$ 878.806 \$. Trube-Trucke Unfield Orange Keadow Park Elementary 5776550-00-033 08/29/18 \$ 1,334.508 \$. Lake Elementary Glem Lake Elementary 5776550-00-003 08/29/18 \$ 1,934.508 \$. Rescue Union Elementary El Dorado Marina Vilage Middle 5776557-00-012 08/31/18 \$ 1,017.738 \$. Navada Jont Union High Navada Jont Union High Navada Jont Union High Navada Jont Union High 6/76857-00-012 08/31/18 \$ 1,017.738 \$. Navada Jont Union High Navada Jont Union High Navada Jont Union High 6/76857-00-012 08/03/18 \$ 2,009,044 \$.	
Tahos-Puckee Unified Pincer Kings Beach Elementary 67/66044-00-015 08/29/18 \$ 1,334,668 \$. Lake Elementary Glen Lake Elementary 67/2809-0.0023 08/30/18 \$ 1.99,111 \$ 1.333,074 Nevada Jont Union High Nevada Nilogu Middle 57/61975-00-002 08/30/18 \$ 1.99,111 \$ 1.333,074 Nevada Jont Union High Nevada Ninon High Nevada Union High 57/61555-00.012 08/31/18 \$ 0.80,91/18 \$	
Invine Unified Orange Maadow Park Elementary 97/73650-00-03 09/29/18 \$ 2.528,142 \$ - Rescue Union Elementary El Dorado Marina Village Middle 57/162950-0002 08/30/18 \$ 19.30/14 \$ 13.30/14 Nexada Joint Union High Nevada Bear River High 57/66357-00-011 08/31/18 \$ 17.0785 \$ - Gald Joint Union High Nevada Marka Marka 57/76355 0.03/31/18 \$ 2.688,884 \$ - Gald Joint Union High Sarcenotic Gald Joint Union High Sarcenotic \$ -	
Lake Elementary Elorado Lake Elementary 577632596-00-005 08/3018 \$199.611 \$133.074 Nevada Joint Union High Nevada Beer River High 57766357-00-005 08/31718 \$1701.785 \$ Nevada Joint Union High Nevada Beer River High 57766357-00-012 08/31718 \$2.088.884 \$ \$ Gait Joint Union High Nevada Revada Joint Union High \$2.088.884 \$	
Rescue Union Elementary El Dorado Marina Vilage Middle 57/6137-00-005 068/31/18 \$3.517.807 \$ Nevada Joint Union High Nevada Union High \$7/66357-00-011 068/31/18 \$2.688.984 \$ Gald Joint Union High Scaremento Galt High \$7/67353-00-031 09/04/18 \$2.688.984 \$ Gald Joint Union High Orage Dal Junor High \$7/67353-00-033 09/04/18 \$2.289.944 \$ Anaberim Union High Orage Dal Junor High \$7/67359-00-020 09/05/18 \$2.269.0494 \$ Alta Loma Elementary San Bernardino Bernardino Bernardino Scarementary \$7/67595-00-020 09/05/18 \$2.269.0494 \$ \$ Cantral Union High Imperial Southwest High \$7/67595-00-020 09/05/18 \$1.617.899 \$ \$ Cantral Union High Imperial Southwest High \$7/67695-00-020 09/06/18 \$1.887,658 \$ \$ Cantral Union High Saratamento Markanueruneruneruneruneruneruneruneruneruner	
Nevada Joint Union High Nevada Bear River High 57/68357-00-012 00/81/18 \$ 1,70,785 \$ - Gait Joint Union High Nevada Joint Union High 57/67355-00-012 00/81/18 \$ 2,688,944 \$ - Gait Joint Union High Sacramento Gait High 57/6735-00-003 00/90/418 \$ 2,288,944 - Gait Joint Union High Freeno Tranullity Elementary 57/7635-00-007 09/00/18 \$ 2,269,444 - Atla Loma Elementary San Bernardin Deer Campon Elementary 57/6759-50-008 09/00/18 \$ 2,877,659 \$ - Robal Elementary San Gramento Main Avenue Elementary 57/6759-50-002 09/00/18 \$ 1,849,608 - - Gampbell Union High Impedial Sacramento Vineland Elementary 57/6780-50-005 09/00/18 \$ 1,849,608 - - Jacoby Creek Elementary Humboldt Jacoby Creek Elementary 57/6805-00-006 09/07/18 \$ 2,84,32 \$ - <td></td>	
Nevada Nevada Nevada Nevada Nevada Seramento 57/68357-00-012 08/01/16 \$ 2.688,984 \$ - Gald ont Union High Saramento Tranquilly Elementary 57/75234-00-008 09/04/16 \$ 242.319 \$ - Anaheim Union High Orange Dale Junior High 57/75234-00-008 09/04/16 \$ 240.408 \$ - Atla Loma Elementary San Bernardino Deer Caryon Elementary 57/75795-00-008 09/05/18 \$ 2.877.659 \$ - Catals Loma Elementary Santa Scamento Main Avenue Elementary 57/75795-00-008 09/05/18 \$ 1.867.769 \$ - Cable Elementary Santa Clara Branham High 57/769/17-00-050 09/06/18 \$ 1.867.769 \$ - Cable Scenametory Main Avenue Elementary 57/769/07-00-065 09/07/18 \$ 2.867.769 \$ - Cavids Unified Santa Clara Brankard 57/769/07-00-065 09/07/18 \$	
Calt Junion High Secramento Calt High 57/67355-00-003 0.90/4/18 \$ 6.409.302 \$ - Anabein Union High Orange Dale Junor High 57/763540-0008 0.90/4/18 \$ 22.919 \$ Anabein Union High Orange Dale Junor High 57/765421-00-020 0.90/5/18 \$ 2.600.4041 \$ Alta Loma Elementary San Bernardino Deer Caryon Elementary 57/765756-00.007 0.90/5/18 \$ 2.877.659 \$ - Central Union High Imperial Southwesh High 57/76576-00.004 0.90/6/18 \$ 1.349,068 \$ - Calt Jonin High Sactamento Main Avenue Elementary 57/767421-00-002 0.90/6/18 \$ 1.349,068 \$ - Carabpell Union High Sactamento Wineland Elementary 57/76505-00.062 0.90/7/18 \$ 1.949,068 \$ - Carabpell Union High Sactamento Wineland Elementary 57/76505-00.066 0.90/7/18 \$ 1.949,068 \$ - Carabpell Union High Sactamento Vineland Elementary 57/7	
Golden Plains Unified Fresho Tranquility Elementary 577/8234-00-008 0900/18 \$ 292.319 \$ - Anaheim Unnon High Orange Dale Junior High 577/8234-00-007 09005/18 \$ 2.100.488 \$ - Atta Lona Elementary San Bernardino Deer Caryon Elementary 577/8234-00-004 09005/18 \$ 2.877.659 \$ - Central Union High Imperial Southwest High 577/8315-00-004 09007/18 \$ 1.877.659 \$ - Canabell Union High Sarta Cara Branham High 577/8315-00-004 09007/18 \$ 1.886.758 \$ - Canaby Creek Kelsenatary S77/82430-00-022 09007/18 \$ 2.867.421 \$ 150.955 Twin Rivers Unified Sacamento Vineland Elementary S77/8040-0042 09007/18 \$ 2.163.297 \$ - Colory Oak Elementary S77/80450-0045 09017/18 \$ 2.163.297 \$ - Colory Oak Elementary S77/80470	
Anahemi Union High Orange Date Junior High 57/86431-00-020 09/05/18 \$ 2,10,488 \$ Alta Looma Elementary San Bernardino Deer Carryon Elementary 57/87595-00-007 09/05/18 \$ 2,807,469 \$ Central Union High Imperial Southwest High 57/87121-00-002 09/06/18 \$ 1,817,899 \$ Robia Elementary Sacramento Main Avenue Elementary 57/67421-00-002 09/06/18 \$ 1,849,608 \$ Campo Elementary Sacramento Main Avenue Elementary 57/67421-00-002 09/06/18 \$ 1,849,608 \$ Carabjell Union High Santa Ciraa Brantami High 57/67421-00-002 09/07/18 \$ 2,826,432 \$ 150,955 Colvis Unified Fresno Liberty Elementary 57/768283-00-002 09/07/18 \$ 2,826,432 \$ - Ripon Unified Fresno Liberty Elementary 57/76805-00-005 09/07/18 \$ 2,462,491 \$ - Ripon Unified San Jacaguin Colory Orat Elementary 57/768043-00-002 09/12/18 \$ 919,	
Alta Loma Elementary San Bemardino Hermosa Elementary 57/87595-00-007 09/05/18 \$ 2.877.659 \$ Alta Loma Elementary San Bemardino Deer Canyon Elementary 57/87595-00-008 09/05/18 \$ 1.877.859 \$ - Central Union High Imperial Southwest High 57/87421-00-002 09/06/18 \$ 1.349,608 \$ - Campbel Union High Santa Clara Branham High 57/87421-00-002 09/06/18 \$ 1.366,758 \$ - Jacoby Creek Elementary Humboldt Jacoby Creek Ilementary 57/76050-00-065 09/07/18 \$ 2.826,432 \$ 150,955 Twin Rivers Unified Saramento Uneand Elementary 57/76050-00-065 09/07/18 \$ 2.462,491 \$ - Clovis Unified San Joaquin Colony Odd Elementary 57/76807-00-020 09/10/18 \$ 2.462,491 \$ - South San Francisco Unified San Joaquin Colony Unified San Joaquin Colony Unified \$ -	
Alta Loma Elementary San Bernardino Deer Canyon Elementary 57/67595-00-008 09/05/18 \$ 2,877,659 \$ - Central Union High Imperial Southwest High 57/67321-00-002 09/06/18 \$ 1,517,899 \$ - Campbell Union High Sararametio Main Avenue Elementary 57/07321-00-002 09/06/18 \$ 1,436,008 \$ - Cambell Union High Sarata Clara Branham High 57/07320-0022 09/07/18 \$ 2.82,422 \$ 150.955 Twin Rivers Unified Sacaramento Liberty Elementary 57/76505-00-065 09/07/18 \$ 2.93,427 \$ - Ripon Unified Fresno Liberty Elementary 57/6217-00-059 09/10/18 \$ 2.492,491 \$ - South San Francisco Unified San Mateo Westborough Middle 57/66437-00-020 09/12/18 \$ 3.673,572 \$ - Anaheim Union High Orage Sararana High 57/66437-00-022 09/13/18 \$ 3.673,572 <td></td>	
Central Union High Imperial Southwest High 57/63115-00-004 09/06/18 \$ 1.517.899 \$ - Campbell Union High Sardametho Nan Avenue Elementary 57/6421-00-002 09/06/18 \$ 1.940.800 \$ - Campbell Union High Sardametho Nan Avenue Elementary 57/6283-00-002 09/07/18 \$ 1.886,758 \$ - Calcoty Creek Elementary Sindos Concell \$ 7/76263-00-002 09/07/18 \$ 226,452 \$ 1.50,955 Calcoty Creek Elementary Sindos Concell \$ 7/76263-00-002 09/10/18 \$ 226,742 \$ - Calcoty Unified Sardametho Vineland Elementary \$ 7/762117-00-059 09/10/18 \$ 2462,491 \$ - Calcoty Unified S and acquit Calcoty Unified \$ 2462,491 \$ - Calcoty Unified S and acquit Calcoty Unified \$ 2462,491 \$ - Calcoty Unified S and acquit Calcoty Unified S and acquit S and acquit S 3673,572 \$ - Calcoty Unified Alameda Berkeley Uni	
Robia Elementary Saramento Main Avenue Elementary 57/67421-00-002 09/06/18 \$ 1.389.678 - Campbell Union High Santa Clara Branham High 57/62893-00-002 09/06/18 \$ 1.886.758 - Jacoby Creek Elementary Humbold Jacoby Creek 57/76295-00-065 09/07/18 \$ 226,432 \$ 150,955 Twin Rivers Unified Saramento Vineland Elementary 57/76295-00-065 09/07/18 \$ 287,077 \$ - Clovis Unified Sara Jacaguin Colony Oak Elementary 57/76295-00-004 09/07/18 \$ 2,482,491 \$ - Ripon Unified San Mateo Westborough Middle 57/680450-0004 09/10/18 \$ 3,64,757 \$ - Gilroy Unified Sana Clara Gilroy High 57/66431-00-029 09/12/18 \$ 919.990 \$ - Anaheim Union High Orange Savanna High 57/66431-00-022 09/13/18 \$ 3,673,572 \$ - <t< td=""><td></td></t<>	
Campbell Union High Santa Clara Branham High 57/69401-00-022 09/06/18 \$ 1.886,758 \$	
Jacoby Creek Ementary Humbold Jacoby Creek 57/62893-00-002 09/07/18 \$ 226,432 \$ 150,955 Twin Rivers Unified Sacramento Vineland Elementary 57/76505-00-065 09/07/18 \$ 987,407 \$ - Clovis Unified Fresno Liberty Elementary 57/66117-00-059 09/10/18 \$ 2,193,297 \$ - Ripon Unified San Jacquin Colony Oak Elementary 57/68070-0020 09/12/18 \$ 304,412 \$ - Gilroy Unified San Mate Westborough Midele 57/68070-0020 09/12/18 \$ 919,980 \$ - Gairoy Unified Santa Clara Giroy High 57/6844-00-016 09/13/18 \$ 352,572 \$ - Taboe-Truckee Unified Placer Donner Trait Elementary 57/6844-00-016 09/13/18 \$ 376,572 \$ - Berkeley Unified Alameda Befreston Elementary 57/64337-00-021 09/14/18 \$ 17,680,064 \$ - Burbank Unified Los Angeles Georage Washington Elementary 57/64337-00	
Twin Rivers Unified Sacramento Vineland Elementary 57/76505-00-065 09/07/18 \$ 987,407 \$ - Clovis Unified Fresno Liberty Elementary 57/82117-00-059 09/10/18 \$ 2,193,297 \$ - South San Francisco Unified San Mateo Westborough Middle 57/69070-00-020 09/12/18 \$ 304,412 \$ - South San Francisco Unified Sant Mateo Westborough Middle 57/69070-00-020 09/12/18 \$ 304,212 \$ - Anaheim Union High Orange Savanna High 57/6944-00-009 09/12/18 \$ 3,673,572 \$ - Anaheim Union High Orange Savanna High 57/61443-00-019 09/14/18 \$ 3,673,572 \$ - Berkeley Unified Alameda Berkeley High 57/6143-00-019 09/14/18 \$ 3,673,572 \$ - Burbank Unified Los Angeles Theodore Roosevelt Elementary 57/6143-00-019 09/14/18 \$ 41,012 \$ - Burbank Unified Los Angeles Theodore Roosevelt Elementary 57/6143-00-022 09/14/18 \$ 1,282,669 \$ - <t< td=""><td></td></t<>	
Clovis Unified Fresno Liberty Elementary 57/62117-00-059 00/10/18 \$ 2,193,297 \$ - Ripon Unified San Joaquin Colony Oak Elementary 57/68650-00-004 09/10/18 \$ 2,462,491 \$ - Gilroy Unified San Mateo Westborough Middle 57/69070-00-20 09/12/18 \$ 304,412 \$ - Gilroy Unified Santa Clara Gilroy High 57/69443-00-009 09/12/18 \$ 3,673,572 \$ - Anaheim Union High Orange Savanna High 57/69444-00-016 09/13/18 \$ 3,673,572 \$ - Berkeley Unified Placer Donner Trail Elementary 57/6143-00-022 09/14/18 \$ 17,680,064 \$ - Burbank Unified Los Angeles George Vashington Elementary 57/6143-00-022 09/14/18 \$ 1,869,317 \$ - Gutory Unified Los Angeles Theodore Roosevelt Elementary 57/6143-00-022 09/14/18 \$ 1,869,317 \$ - Gutory Unified Los Angeles Theodore Roosevelt Element	
Ripon Unified San Joaquin Colony Oak Elementary 57/68650-00-004 09/10/18 \$ 2,462,491 \$. South San Francisco Unified San Mateo Westborough Middle 57/69484-00-012 09/12/18 \$ 304,412 \$. Anaheim Union High Orange Savanna High 57/69484-00-016 09/12/18 \$ 3,673,572 \$. Tahoe-Truckee Unified Placer Donner Trail Elementary 57/69484-00-016 09/13/18 \$ 3,673,572 \$. Berkeley Unified Alameda Berkeley High 57/61143-00-022 09/14/18 \$ 17,6804 \$. Burbank Unified Los Angeles George Washington Elementary 57/61143-00-020 09/14/18 \$ 441,012 \$. Burbank Unified Los Angeles Theodore Roosevelt Elementary 57/61437-00-021 09/14/18 \$ 1,282,680 \$. Castro Valley Unified Alameda Caryon Middle 57/6137-00-022 09/14/18 \$ 1,389,317 \$. Coton Joint Unified San Bernardino <t< td=""><td></td></t<>	
South San Francisco Unified San Mateo Westborough Middle 57/69070-00-20 09/12/18 \$ 304,412 \$ - Gilroy Unified Santa Clara Gilroy High 57/69484-00-009 09/12/18 \$ 919,980 \$ - Anaheim Union High Orange Savanan High 57/66481-00-022 09/13/18 \$ 367,572 \$ - Tahoe-Truckee Unified Placer Donner Trail Elementary 57/66481-00-022 09/13/18 \$ 326,254 \$ - Berkeley Unified Alameda Berkeley High 57/6143-00-019 09/14/18 \$ 17,680,064 - Burbank Unified Los Angeles George Washington Elementary 57/64337-00-021 09/14/18 \$ 1,680,604 - Burbank Unified Los Angeles Theodore Roosevelt Elementary 57/64337-00-022 09/14/18 \$ 1,880,605 - - Castro Valley Unified Alameda Canyon Middle 57/67686-00-026 09/17/18 \$ 1,389,317 - -	
Gilroy Unified Santa Clara Gilroy High 57/69484-00-009 09/12/18 \$ 919,980 \$ - Anaheim Union High Orange Savanna High 57/66941-00-022 09/13/18 \$ 3.673,572 \$ - Tahoe-Truckee Unified Placer Donner Trail Elementary 57/66944-00-016 09/13/18 \$ 3.673,572 \$ - Berkeley Unified Alameda Berkeley High 57/6143-00-019 09/14/18 \$ 17,680,064 \$ - Berkeley Unified Alameda Berkeley High 57/614337-00-020 09/14/18 \$ 841,012 \$ - Burback Unified Los Angeles George Washington Elementary 57/61337-00-022 09/14/18 \$ 1,282,669 \$ - Castro Valley Unified Alameda Caryon Middle 57/61337-00-022 09/14/18 \$ 1,389,317 \$ - Colton Joint Unified San Bernardino Colton Middle 57/6150-00-025 09/17/18 \$ 1,384,725 <	
Anaheim Union High Orange Savanna High 57/66431-00-022 09/13/18 \$ 3,673,572 \$ - Tahoe-Truckee Unified Placer Donner Trail Elementary 57/66944-00-016 09/13/18 \$ 326,254 \$ - Berkeley Unified Alameda Berkeley High 57/61143-00-019 09/14/18 \$ 17,680,064 \$ - Burbank Unified Alameda Jefferson Elementary 57/61143-00-020 09/14/18 \$ 841,012 \$ - Burbank Unified Los Angeles George Washington Elementary 57/64337-00-021 09/14/18 \$ 1,282,669 \$ - Burbank Unified Los Angeles Theodore Roosevelt Elementary 57/64337-00-022 09/14/18 \$ 1,282,669 \$ - Castro Valley Unified Alameda Canyon Middle 57/67/67886-00-0126 09/17/18 \$ 1,282,669 \$ - Colton Joint Unified San Bernardino Colton Joint Middle 57/67886-00-026 09/17/18 \$ 1,394,725 \$ - Franklin-McKinley Elementary Kings River Lleme	
Tahoe-Truckee Unified Placer Donner Trai Elementary 57/66944-00-016 09/13/18 \$ 326,254 \$ - Berkeley Unified Alameda Berkeley High 57/61143-00-019 09/14/18 \$ 17,680,064 \$ - Berkeley Unified Alameda Jefferson Elementary 57/61143-00-020 09/14/18 \$ 17,680,064 \$ - Burbank Unified Los Angeles George Washington Elementary 57/61337-00-022 09/14/18 \$ 1,282,669 \$ - Burbank Unified Los Angeles Theodore Roosevelt Elementary 57/64337-00-022 09/14/18 \$ 1,282,669 \$ - Castro Valley Unified Alameda Caryon Middle 57/6150-00-025 09/17/18 \$ 1,369,317 \$ - Cotton Joint Unified San Bernardino Coton Middle 57/69450-00-013 09/17/18 \$ 1,394,725 \$ - Franklin-McKinley Elementary Sacaramento Union House Elementary 57/67314-00-034 09/18/18 \$ 1,394,725 \$ - Kings River Union Elementary T	
Berkeley Unified Alameda Berkeley High 57/61143-00-019 09/14/18 \$ 17,680,064 \$ - Berkeley Unified Alameda Jefferson Elementary 57/61143-00-020 09/14/18 \$ 841,012 \$ - Burbank Unified Los Angeles George Washington Elementary 57/61337-00-021 09/14/18 \$ 0565,643 \$ - Burbank Unified Los Angeles Theodore Roosevelt Elementary 57/61337-00-022 09/14/18 \$ 1,282,669 \$ - Castro Valley Unified Alameda Canyon Middle 57/61337-00-022 09/17/18 \$ 1,386,317 \$ - Colton Joint Unified San Bernardino Colton Middle 57/61366-00-026 09/17/18 \$ 1,394,725 \$ - Franklin-McKinley Elementary Santa Clara G W Hellyer Elementary 57/62513-00-002 09/18/18 \$ 1,334,725 \$ - Washington Colony Elementary Fresno Washington Colony Elementary 57/71369-00-002 09/18/18 \$ 1,338,228 \$ - Kings River Union Elementary Tulare Kings River Elementary 57/71969-00-002 09/18/18 \$	
Berkeley UnifiedAlamedaJefferson Elementary57/61143-00-02009/14/18\$841,012\$-Burbank UnifiedLos AngelesGeorge Washington Elementary57/64337-00-02109/14/18\$565,643\$-Burbank UnifiedLos AngelesTheodore Roosevelt Elementary57/64337-00-02209/14/18\$1,282,669\$-Castro Valley UnifiedAlamedaCanyon Middle57/61150-00-02509/17/18\$1,389,317\$-Colton Joint UnifiedSan BernardinoColton Middle57/67686-00-02609/17/18\$2,585,057\$-Franklin-McKinley ElementarySanta ClaraG W Hellyer Elementary57/63450-00-01309/17/18\$1,394,725\$-Washington Colony ElementaryFresnoWashington Colony Elementary57/67314-00-03409/18/18\$1,394,725\$-Elk Grove UnifiedSacramentoUnion House Elementary57/67314-00-03409/18/18\$1,394,725\$-Kings River Union ElementaryTulareKings River Elementary57/71969-00-00209/18/18\$1,338,228\$128,122Anaheim Union HighOrangeOxford Academy57/66431-00-02309/19/18\$1,282,699\$-Twin Rivers UnifiedSacramentoFrederick Joyce Elementary57/10587-00-06609/19/18\$3,874,280\$-Twin Rivers UnifiedSacramentoFrederick Joyce Elementary57/10587-0	
Burbank UnifiedLos AngelesGeorge Washington Elementary57/64337-00-02109/14/18\$565,643\$-Burbank UnifiedLos AngelesTheodore Roosevelt Elementary57/64337-00-02209/14/18\$1,282,669\$-Castro Valley UnifiedAlamedaCanyon Middle57/61150-00-02509/17/18\$1,369,317\$-Colton Joint UnifiedSan BernardinoColton Middle57/67686-00-02609/17/18\$2,585,057\$-Franklin-McKinley ElementarySanta ClaraG W Hellyer Elementary57/69450-00-01309/17/18\$1,394,725\$-Washington Colony ElementaryFresnoWashington Colony Elementary57/62513-00-00209/18/18\$169,187\$112,791Elk Grove UnifiedSacramentoUnion House Elementary57/76314-00-03409/18/18\$1,338,228\$-Kings River Union ElementaryTulareKings River Elementary57/76431-00-02209/18/18\$192,184\$128,122Anaheim Union HighOrangeOxford Academy57/6431-00-02309/19/18\$2,216,299\$-Twin Rivers UnifiedSacramentoFrederick Joyce Elementary57/76505-00-06609/19/18\$3,874,280\$-Twin Rivers UnifiedSacramentoFrederick Joyce Elementary57/10587-00-00309/20/18\$3,874,280\$-Twin Rivers UnifiedSacramentoFrederick Joyce Elementary <td></td>	
Burbank Unified Los Angeles Theodore Roosevelt Elementary 57/64337-00-022 09/14/18 \$ 1,282,669 \$ - Castro Valley Unified Alameda Canyon Middle 57/61150-00-025 09/17/18 \$ 1,369,317 \$ - Colton Joint Unified San Bernardino Colton Middle 57/67168-00-026 09/17/18 \$ 2,585,057 \$ - Franklin-McKinley Elementary Santa Clara G W Hellyer Elementary 57/69450-00-13 09/17/18 \$ 1,394,725 \$ - Washington Colony Elementary Fresno Washington Colony Elementary 57/67314-00-034 09/18/18 \$ 169,187 \$ 112,791 Elk Grove Unified Sacramento Union House Elementary 57/71969-00-002 09/18/18 \$ 1,338,228 \$ - Kings River Union Elementary Tulare Kings River Elementary 57/71969-00-002 09/18/18 \$ 192,184 \$ 128,122 Anaheim Union High Orange Oxford Academy 57/76505-00-066 09/19/18 \$ 3,874,280 \$ - Twin Rivers Unified Sacramento Frederick Joyce Elementary 57/10587-00-003 09/20/18<	
Castro Valley Unified Alameda Canyon Middle 57/61150-00-25 09/17/18 \$ 1,369,317 \$ - Cotton Joint Unified San Bernardino Cotton Joint Unified San Bernardino Cotton Joint Unified \$ 2,585,057 \$ - - Franklin-McKinley Elementary Santa Clara G W Hellyer Elementary 57/67886-00-026 09/17/18 \$ 1,394,725 \$ - - Washington Colony Elementary Fresno Washington Colony Elementary 57/62513-00-002 09/18/18 \$ 1,69,817 \$ 112,791 Elk Grove Unified Sacramento Union House Elementary 57/67314-00-034 09/18/18 \$ 1,338,228 \$ - - Kings River Union Elementary Tulare Kings River Elementary 57/71969-00-002 09/18/18 \$ 192,184 \$ 128,122 Anaheim Union High Orange Oxford Academy 57/61631-00-023 09/19/18 \$ 2,216,299 \$ - Twin Rivers Unified Sacramento Frederick Joyce Elementary 57/71969-00-003 09/19/18 \$ 3,874,280 \$ - Twin Rivers Unified Sacramento Frederick	
Colton Joint Unified San Bernardino Colton Middle 57/67686-00-026 09/17/18 \$ 2,585,057 \$ - Franklin-McKinley Elementary Santa Clara G W Hellyer Elementary 57/67686-00-026 09/17/18 \$ 1,394,725 \$ - Washington Colony Elementary Fresno Washington Colony Elementary 57/67314-00-032 09/17/18 \$ 169,187 \$ 112,791 Elk Grove Unified Sacramento Union House Elementary 57/67314-00-034 09/18/18 \$ 1,338,228 \$ - Kings River Union Elementary Tulare Kings River Elementary 57/71969-00-002 09/18/18 \$ 192,184 \$ 128,122 Anaheim Union High Orange Oxford Academy 57/766431-00-023 09/19/18 \$ 2,216,299 \$ - Twin Rivers Unified Sacramento Frederick Joyce Elementary 57/766431-00-023 09/19/18 \$ 3,874,280 \$ - Twin Rivers Unified Sacramento Frederick Joyce Elementary 57/710587-00-003 09/20/18 \$ 3,874,280 \$ - Twin Rivers Unified Sacramento Frederick Joyce Elementary 57/10587-00-003	
Franklin-McKinley Elementary Santa Clara G W Hellyer Elementary 57/69450-00-013 09/17/18 \$ 1,394,725 \$ - Washington Colony Elementary Fresno Washington Colony Elementary 57/62513-00-002 09/18/18 \$ 169,187 \$ 112,791 Elk Grove Unified Sacramento Union House Elementary 57/67314-00-034 09/18/18 \$ 1,338,228 \$ - Kings River Union Elementary Tulare Kings River Elementary 57/71969-00-002 09/18/18 \$ 192,184 \$ 128,122 Anaheim Union High Orange Oxford Academy 57/66331-00-023 09/19/18 \$ 2,216,299 \$ - Twin Rivers Unified Sacramento Frederick Joyce Elementary 57/10587-00-066 09/19/18 \$ 367,576 \$ 245,051 Yuba County Office of Education Yuba Goldfield School (Sdl) 57/1399-00-002 09/21/18 \$ 1,003,548 \$ -	
Washington Colony Elementary Fresno Washington Colony Elementary 57/62513-00-002 09/18/18 \$ 169,187 \$ 112,791 Elk Grove Unified Sacramento Union House Elementary 57/67314-00-034 09/18/18 \$ 1,338,228 \$ - - Kings River Union Elementary Tulare Kings River Elementary 57/71969-00-002 09/18/18 \$ 192,184 \$ 128,122 Anaheim Union High Orange Oxford Academy 57/766431-00-033 09/19/18 \$ 2,216,299 \$ - Twin Rivers Unified Sacramento Frederick Joyce Elementary 57/76505-00-066 09/19/18 \$ 3,874,280 \$ - Yuba County Office of Education Yuba Goldfield School (Sdl) 57/10587-00-003 09/20/18 \$ 3,67,576 \$ 245,051 Live Oak Unified Sutter Live Oak Middle 57/71399-00-002 09/21/18 \$ 1,003,548 \$ - -	
Elk Grove Unified Sacramento Union House Elementary 57/67314-00-034 09/18/18 \$ 1,338,228 \$ - Kings River Union Elementary Tulare Kings River Elementary 57/71969-00-002 09/18/18 \$ 192,184 \$ 128,122 Anaheim Union High Orange Oxford Academy 57/6431-00-023 09/19/18 \$ 2,216,299 \$ - Twin Rivers Unified Sacramento Frederick Joyce Elementary 57/76505-00-066 09/19/18 \$ 3,874,280 \$ - Yuba Couldy Office of Education Yuba Goldfield School (Sdl) 57/71399-00-003 09/20/18 \$ 3,67,576 \$ 245,051 Live Oak Unified Sutter Live Oak Middle 57/71399-00-002 09/21/18 \$ 1,003,548 \$ -	
Kings River Union Elementary Tulare Kings River Elementary 57/71969-00-002 09/18/18 \$ 192,184 \$ 128,122 Anaheim Union High Orange Oxford Academy 57/66431-00-023 09/19/18 \$ 2,216,299 \$ - Twin Rivers Unified Sacrameto Frederick Joyce Elementary 57/76505-00-066 09/19/18 \$ 3,874,280 \$ - Yuba County Office of Education Yuba Goldfield School (Sdl) 57/10587-00-003 09/20/18 \$ 3,677,676 \$ 245,051 Live Oak Unified Sutter Live Oak Middle 57/71399-00-002 09/21/18 \$ 1,003,548 \$ -	
Anaheim Union High Orange Oxford Academy 57/66431-00-023 09/19/18 \$ 2,216,299 \$ - Twin Rivers Unified Sacramento Frederick Joyce Elementary 57/76505-00-066 09/19/18 \$ 3,874,280 \$ - Yuba County Office of Education Yuba Goldfield School (Sdl) 57/10587-00-003 09/20/18 \$ 367,576 \$ 245,051 Live Oak Unified Sutter Live Oak Middle 57/71399-00-002 09/21/18 \$ 1,003,548 \$ -	
Twin Rivers Unified Sacramento Frederick Joyce Elementary 57/76505-00-066 09/19/18 \$ 3,874,280 \$ - Yuba County Office of Education Yuba Goldfield School (Sdl) 57/10587-00-003 09/20/18 \$ 367,576 \$ 245,051 Live Oak Unified Sutter Live Oak Middle 57/71399-00-002 09/21/18 \$ 1,003,548 \$ -	
Yuba County Office of Education Yuba Goldfield School (Sdl) 57/10587-00-003 09/20/18 \$ 367,576 \$ 245,051 Live Oak Unified Sutter Live Oak Middle 57/71399-00-002 09/21/18 \$ 1,003,548 \$ -	
Live Oak Unified Sutter Live Oak Middle 57/71399-00-002 09/21/18 \$ 1,003,548 \$ -	
Live Oak Unified Sutter Luther Elementary 57/71399-00-003 09/21/18 \$ 610,682 \$ -	
Clear Creek Elementary Nevada Clear Creek Elementary 57/66324-00-002 09/24/18 \$ 39,656 \$ 26,437	
Anaheim Elementary Orange Marshall (John) Elementary 57/66423-00-032 09/24/18 \$ 8,260,797 \$ -	
Berkeley Unified Alameda Willard Middle 57/61143-00-021 09/25/18 \$ 1,854,825 \$ -	
Monroe Elementary Fresno Monroe Elementary 57/62323-00-001 09/25/18 \$ 153,017 \$ 102,011	
Lakeport Unified Lake Terrace Middle 57/64030-00-009 09/25/18 \$ 1,743,589 \$ -	
Fairfield-Suisun Unified Solano Dan O Root Elementary 57/70540-00-020 09/25/18 \$ 3,261,347 \$ -	
Riverside Unified Riverside Polytechnic High 57/67215-00-035 09/26/18 \$ 3,692,426 \$ -	
Pomona Unified Los Angeles Diamond Point Elementary 57/64907-00-034 09/27/18 \$ 468,070 \$ -	
Pomona Unified Los Angeles Montvue Elementary 57/64907-00-035 09/27/18 \$ 472,591 \$ -	
Folsom-Cordova Unified Sacramento Oak Chan Elementary 57/67330-21-006 09/28/18 \$ 2,362,326 \$ -	
Ripon Unified San Joaquin Weston Elementary 57/68650-00-005 09/28/18 \$ 2,288,270 \$ -	
Roseville Joint Union High Placer Oakmont High 57/66928-00-004 10/01/18 \$ 2,152,365 \$ -	
San Ramon Valley Unified Contra Costa Montevideo Elementary 57/61804-00-035 10/02/18 \$ 2,858,942 \$ -	
Norwalk-La Mirada Unified Los Angeles Norwalk High 57/64840-00-034 10/03/18 \$ 1,726,535 \$ -	
San Ramon Valley Unified Contra Costa Green Valley Elementary 57/61804-00-036 10/04/18 \$ 3,312,817 \$ -	
Grossmont Union High San Diego Grossmont High 57/68130-00-030 10/05/18 \$ 3,110,103 \$ -	
Grossmont Union High San Diego Helix High 57/68130-00-031 10/08/18 \$ 3,895,700 \$ -	
Alameda Unified Alameda Edison Elementary 57/61119-00-020 10/09/18 \$ 974,685 \$ -	
San Ramon Valley Unified Contra Costa Golden View Elementary 57/61804-00-037 10/09/18 \$ 3,191,788 \$ -	
Westside Elementary Fresno Westside Elementary 57/62547-00-001 10/09/18 \$ 160,144 \$ 106,763	

District	County	Site Name	Application Number	OPSC Date Received	Estimated State Grant (a)	Financial Hardship (b)	Notification Occurred**
Compton Unified	Los Angeles	Centennial High	57/73437-01-042	10/10/18	\$ 855,992	\$ -	
Compton Unified	Los Angeles	Dominguez High	57/73437-01-043	10/10/18	\$ 1,833,817		
San Ramon Valley Unified	Contra Costa	Rancho Romero Elementary	57/61804-00-038	10/12/18	\$ 659,074	\$ -	
Alvina Elementary	Fresno	Alvina Elementary Charter	57/61994-00-001	10/12/18	\$ 125,412	\$ 83,608	
Grossmont Union High	San Diego	Granite Hills High	57/68130-00-032	10/12/18	\$ 1,031,181	\$ -	
San Marcos Unified	San Diego	San Marcos Middle	57/73791-00-009	10/15/18	\$ 2,917,239	\$-	
Alview-Dairyland Union Elementary	Madera	Alview Elementary	57/65177-00-003	10/16/18	\$ 126,175	\$ 84,116	
Alview-Dairyland Union Elementary	Madera	Dairyland Elementary	57/65177-00-004	10/16/18	\$ 137,620	\$ 91,747	
San Diego Unified	San Diego	Logan K-8	57/68338-00-231	10/16/18	\$ 2,655,019	\$-	
Nevada Joint Union High	Nevada	Bear River High	57/66357-00-013		\$ 894,488		
Nevada Joint Union High	Nevada	Bear River High	57/66357-00-014		\$ 1,538,138		
Anaheim Union High	Orange	Polaris High (Alternative)	57/66431-00-024	10/17/18	\$ 3,621,798		1
Visalia Unified	Tulare	Ivanhoe Elementary	57/72256-00-027	10/17/18	\$ 2,980,599		
Visalia Unified	Tulare	Washington Elementary	57/72256-00-028	10/17/18	\$ 1,855,395		1
Visalia Unified	Tulare	Crowley Elementary	57/72256-00-029	10/17/18	\$ 3,280,063		
Contra Costa County Office of Education	Contra Costa	Liberty High	57/10074-00-004	10/18/18	\$ 160,969		
Chicago Park Elementary	Nevada	Chicago Park Elementary	57/66316-00-002	10/18/18	\$ 21,527		
Chicago Park Elementary	Nevada	Chicago Park Community Charter	57/66316-00-003	10/18/18	\$ 42,717		1
Rescue Union Elementary	El Dorado	Green Valley Elementary	57/61978-00-006	10/22/18	\$ 2,690,494		
Alta Loma Elementary	San Bernardino	Vineyard Junior High	57/67595-00-009	10/22/18	\$ 3,973,736		
Alta Loma Elementary	San Bernardino	Victoria Groves Elementary	57/67595-00-010	10/23/18	\$ 2,716,628		
Long Beach Unified	Los Angeles	Webster Elementary	57/64725-00-022	10/24/18	\$ 4,070,543		
Davis Joint Unified	Yolo	Cesar Chavez Elementary	57/72678-00-015	10/24/18	\$ 1,251,636		
Lafayette Elementary	Contra Costa	M H Stanley Middle	57/61713-00-005	10/25/18	\$ 3,057,118		
Lafayette Elementary	Contra Costa	Lafayette Elementary	57/61713-00-006		\$ 201,590		
Lafayette Elementary	Contra Costa	Happy Valley Elementary	57/61713-00-007	10/25/18	\$ 802,496		1
Long Beach Unified	Los Angeles	Mann Elementary	57/64725-00-023		\$ 1,187,052		
Long Beach Unified	Los Angeles	Lindsey Academy	57/64725-00-024	10/25/18	\$ 2,263,506		1
Long Beach Unified	Los Angeles	Garfield Elementary	57/64725-00-025	10/25/18	\$ 2,719,384		
Long Beach Unified	Los Angeles	Stephens Middle	57/64725-00-026	10/25/18	\$ 3,365,831		
Long Beach Unified	Los Angeles	Rogers Middle	57/64725-00-027		\$ 1,501,644		
Long Beach Unified	Los Angeles	Lowell Elementary	57/64725-00-028	10/25/18	\$ 6,454,309		
Long Beach Unified	Los Angeles	Kettering Elementary	57/64725-00-029	10/25/18	\$ 2,974,945		
Long Beach Unified	Los Angeles	Jefferson Leadership Academies	57/64725-00-030	10/25/18	\$ 10,307,408		
Long Beach Unified	Los Angeles	McKinley Elementary	57/64725-00-031	10/25/18	\$ 4,860,576		
Napa Valley Unified	Napa	River Charter	57/66266-00-031	10/25/18	\$ 725,438		
Cupertino Union	Santa Clara	John F Kennedy Middle	57/69419-00-030		\$ 1,171,653		
Sylvan Union Elementary	Stanislaus	Orchard Elementary	57/71290-00-009	10/26/18	\$ 2,920,825		
Sylvan Union Elementary	Stanislaus	Sylvan Elementary	57/71290-00-010	10/26/18	\$ 2,914,989		
Castro Valley Unified	Alameda	Castro Valley High	57/61150-00-026	10/29/18	\$ 2,534,802		
Dixie Elementary	Marin	Dixie Elementary	57/65318-00-005	10/29/18	\$ 1,046,163		
Dixie Elementary	Marin	Mary E Silveira Elementary	57/65318-00-006	10/29/18	\$ 1,672,947		
Dixie Elementary	Marin	Vallecito Elementary	57/65318-00-007	10/29/18	\$ 2,100,176		
Grossmont Union High	San Diego	Monte Vista High	57/68130-00-033	10/29/18	\$ 182,570		
Monterey Peninsula Unified	Monterey	Central Coast High	57/66092-00-027		\$ 753,791		
Orange Unified	Orange	Orange High	57/66621-00-054	10/30/18	\$ 4,111,981		
Tahoe-Truckee Unified	Placer	Truckee Elementary	57/66944-00-017	10/30/18	\$ 2,843,377		
South San Francisco Unified	San Mateo	Junipero Serra Elementary	57/69070-00-021	10/30/18	\$ 719,036		
Coalinga-Huron Unified	Fresno	Coalinga High	57/62125-00-011	10/31/18	\$ 2,081,923		
Central Union High	Imperial	Central Union High	57/63115-00-005	10/31/18	\$ 7,303,418		
McSwain Union Elementary	Merced	McSwain Elementary	57/65763-00-004	10/31/18	\$ 1,413,052		
San Juan Unified	Sacramento	Dyer-Kelly Elementary	57/67447-00-064	10/31/18	\$ 941,416		
San Juan Unified	Sacramento	Greer Elementary	57/67447-00-065	10/31/18	\$ 731,760		
San Ramon Valley Unified	Contra Costa	Vista Grande Elementary	57/61804-00-039	11/01/18	\$ 650,568		
Centralia Elementary	Orange	Buena Terra Elementary	57/66472-00-013	11/02/18	\$ 102,941		
Corcoran Joint Unified	Kings	Corcoran High	57/63891-00-013	11/05/18	\$ 1,150,070		
Long Beach Unified	Los Angeles	Lakewood High	57/64725-00-032	11/06/18	\$ 2,119,315		
Long Beach Unified	Los Angeles	Riley Elementary	57/64725-00-033	11/06/18	\$ 5,656,656		
Long Beach Unified	Los Angeles	MacArthur Elementary	57/64725-00-034	11/06/18	\$ 4,787,307		
Caruthers Unified						\$ -	
	Fresno	Caruthers Elementary	57/75598-00-004	11/06/18	\$ 4,296,680		
Clovis Unified Clovis Unified	Fresno Fresno Fresno	Caruthers Elementary Clovis East High Revburn Intermediate	57/75598-00-004 57/62117-00-060 57/62117-00-061		\$ 4,296,080 \$ 4,150,531 \$ 2,134,400	\$ -	

District	County	Site Name	Application Number	OPSC Date Received	Estimated State Grant (a)	Financial Hardship (b)	Notification Occurred**
Carpinteria Unified	Santa Barbara	Carpinteria Senior High	57/69146-00-005	11/08/18	\$ 2,701,648	\$-	
Carpinteria Unified	Santa Barbara	Carpinteria Senior High	57/69146-00-006	11/08/18		\$ -	
Fairfield-Suisun Unified	Solano	E Ruth Sheldon Academy of Innovative Learning	57/70540-00-021	11/08/18	\$ 2,257,059	\$ -	
Jurupa Unified	Riverside	West Riverside Elementary	57/67090-00-016	11/09/18		\$-	
Val Verde Unified	Riverside	Rancho Verde High	57/75242-00-003	11/09/18	\$ 12,507,420		
Galt Joint Union Elementary	Sacramento	Valley Oaks Elementary	57/67348-00-002	11/13/18	\$ 3,144,369		
Mountain View Whisman	Santa Clara	Gabriela Mistral Elementary	57/69591-00-005	11/13/18	\$ 2,919,174		
Centralia Elementary	Orange	Danbrook Elementary	57/66472-00-014	11/14/18	\$ 193,776		
Santa Ana Unified	Orange	Valley High	57/66670-00-056	11/14/18		\$-	
Western Placer Unified	Placer	Lincoln High	57/66951-00-004	11/14/18	\$ 5,731,319		
San Rafael City High	Marin	San Rafael High	57/65466-00-005	11/16/18		\$	
Chino Valley Unified	San Bernardino	Oak Ridge Elementary	57/67678-00-024	11/16/18		\$-	
Chino Valley Unified	San Bernardino	Gerald F Litel Elementary	57/67678-00-025	11/16/18	\$ 2,769,885		
Chino Valley Unified	San Bernardino	Howard Cattle Elementary	57/67678-00-026	11/16/18		\$ -	
Carpinteria Unified	Santa Barbara	Carpinteria Junior High	57/69146-00-007	11/16/18		\$-	
Cutler-Orosi Joint Unified	Tulare	Cutler Elementary	57/71860-00-013	11/19/18			
Twin Rivers Unified	Sacramento	Creative Connections Arts Academy	57/76505-00-067	11/19/18		\$	
Long Beach Unified	Los Angeles	Cleveland Elementary	57/64725-00-035	11/20/18		\$-	
Long Beach Unified	Los Angeles	Longfellow Elementary	57/64725-00-036	11/20/18		\$	
Carpinteria Unified	Santa Barbara	Aliso Elementary	57/69146-00-008	11/20/18	\$ 491,094		
Ramona City Unified	San Diego	James Dukes Elementary	57/68304-00-005	11/26/18	\$ 347,419		
Ramona City Unified	San Diego	Barnett Elementary	57/68304-00-006	11/26/18	\$ 347,419		
Ramona City Unified	San Diego	Olive Peirce Middle	57/68304-00-007	11/26/18	\$ 653,129		
Ramona City Unified	San Diego	Mt Woodson Elementary	57/68304-00-008	11/26/18		\$ 258,420	
Lucia Mar Unified	San Luis Obispo	Arroyo Grande High	57/68759-00-013	11/27/18		\$-	
West Contra Costa Unified	Contra Costa	Helms Middle	57/61796-00-052	11/28/18	\$ 4,133,414		
William S. Hart Union High	Los Angeles	William S Hart High	57/65136-00-012	11/29/18	\$ 6,141,672	\$-	
Carpinteria Unified	Santa Barbara	Canalino Elementary	57/69146-00-009	11/29/18		\$-	
Ocean View	Ventura	Ocean View Junior High	57/72512-00-005	11/29/18	\$ 1,787,081		
Charter Oak Unified	Los Angeles	Willow Elementary	57/64378-00-012	11/30/18	\$ 903,779		
San Juan Unified	Sacramento	Ottomon Way Elementary	57/67447-00-066	12/03/18		\$-	
San Juan Unified	Sacramento	Carriage Drive Elementary	57/67447-00-067	12/03/18		\$-	
San Juan Unified	Sacramento	Twin Lakes Elementary	57/67447-00-068	12/03/18	· · · · · · ·	\$	
Big Springs Union Elementary	Siskiyou	Big Springs Elementary	57/70185-00-002	12/03/18		\$ 391,703	
Inglewood Unified	Los Angeles	Monroe (Albert F) Magnet Middle School	57/64634-00-003	12/04/18	\$ 2,832,675		
San Rafael City High	Marin	Terra Linda High	57/65466-00-006	12/04/18	\$ 2,142,720		
Kings Canyon Joint Unified	Fresno	Jefferson Elementary	57/62265-00-025	12/05/18		\$-	
Kings Canyon Joint Unified	Fresno	Dunlap Elementary	57/62265-00-026	12/05/18		\$ -	
Lafayette Elementary	Contra Costa	Springhill Elementary	57/61713-00-008	12/06/18		\$-	
Chino Valley Unified	San Bernardino	Ruben S Ayala High	57/67678-00-027	12/06/18			
Los Angeles Unified	Los Angeles	Reseda High	57/64733-39-009	12/10/18		\$-	
Los Angeles Unified	Los Angeles	Wilshire Crest Elementary	57/64733-31-008	12/11/18	· · · · · ·		
Newport-Mesa Unified	Orange	Mariners Elementary	57/66597-00-043	12/12/18		\$ -	
Alta Loma Elementary	San Bernardino	Floyd M Stork Elementary	57/67595-00-011	12/12/18	\$ 3,041,428	\$ -	
Alta Loma Elementary	San Bernardino	Jasper Elementary	57/67595-00-012	12/12/18		\$ -	
San Francisco Unified	San Francisco	Wells (Ida B) High	57/68478-63-005	12/13/18		\$ -	
Konocti Unified	Lake	Konocti Education Center	57/64022-00-014	12/17/18	\$ 666,518		
Los Angeles Unified	Los Angeles	Lassen Elementary	57/64733-00-703	12/17/18		\$ -	
Monterey Peninsula Unified	Monterey	Seaside High	57/66092-00-028	12/17/18		\$-	
East Side Union High	Santa Clara	James Lick High	57/69427-00-036	12/17/18	\$ 204,961		
Santa Monica-Malibu Unified	Los Angeles	Franklin Elementary	57/64980-00-016	12/18/18	\$ 604,818		
Campbell Union High	Santa Clara	Westmont High	57/69401-00-023	12/18/18	\$ 441,170		
Santa Monica-Malibu Unified	Los Angeles	Webster Elementary	57/64980-00-017	12/19/18	\$ 146,832		
Santa Monica-Malibu Unified	Los Angeles	Roosevelt Elementary	57/64980-00-018	12/19/18			
Santa Monica-Malibu Unified	Los Angeles	McKinley Elementary	57/64980-00-019	12/19/18		\$-	
Tahoe-Truckee Unified	Placer	Tahoe Lake Elementary	57/66944-00-018	12/19/18	\$ 742,372		
Solvang Elementary	Santa Barbara	Solvang Elementary	57/69336-00-003	12/20/18		\$ -	
Ontario-Montclair	San Bernardino	Euclid Elementary	57/67819-00-031	12/21/18		\$-	
Ontario-Montclair	San Bernardino	Lehigh Elementary	57/67819-00-032	12/21/18		\$-	
Ontario-Montclair	San Bernardino	Central Language Academy	57/67819-00-033	12/21/18	\$ 2,554,618		
Santa Barbara Unified	Santa Barbara	McKinley Elementary	57/76786-00-010	12/21/18		\$-	
Santa Barbara Unified	Santa Barbara	San Marcos Senior High	57/76786-00-011	12/21/18	\$ 1,017,157	\$-	

District	County	Site Name	Application Number	OPSC Date Received	Estimated State Grant (a)	Financial Hardship (b)	Notification Occurred**
Banning Unified	Riverside	Banning High	57/66985-00-006	12/24/18	\$ 7,016,067	\$ 4,677,378	
Liberty Union High	Contra Costa	Liberty High	57/61721-00-003	12/26/18	\$ 2,120,240	\$ -	
Los Angeles Unified	Los Angeles	Kenter Canyon Elementary	57/64733-47-011	12/26/18	\$ 2,840,465	\$ -	
Ontario-Montclair	San Bernardino	Vina Danks Middle	57/67819-00-034	12/26/18	\$ 296,984	\$ -	
Knights Ferry Elementary	Stanislaus	Knights Ferry Elementary	57/71142-00-001	12/26/18	\$ 103,460	\$ 68,973	
Orange Unified	Orange	El Modena High	57/66621-00-055	01/02/19		\$ -	
Orange Unified	Orange	Fletcher Elementary	57/66621-00-056	01/02/19	\$ 444,804		
Santa Barbara Unified	Santa Barbara	Harding University Partnership	57/76786-00-012	01/02/19	\$ 212,713		
Humboldt County Office of Education	Humboldt	Glen Paul	57/10124-00-001	01/03/19	\$ 138,966		
San Ramon Valley Unified	Contra Costa	John Baldwin Elementary	57/61804-00-040	01/07/19	\$ 136,084		
Alameda Unified	Alameda	Franklin Elementary	57/61119-00-021	01/09/19		\$ -	
Los Angeles Unified	Los Angeles	Pio Pico Middle	57/64733-00-704	01/09/19	,,	\$ -	
Los Angeles Unified	Los Angeles	President Avenue Elementary	57/64733-29-016	01/09/19		\$ -	
Alta Loma Elementary	San Bernardino	Alta Loma Junior High	57/67595-00-013	01/09/19	\$ 4,606,096	\$ -	
Ocean View	Ventura	Mar Vista Elementary	57/72512-00-006	01/10/19		\$ -	
Berkeley Unified	Alameda	Longfellow Arts and Technology Middle	57/61143-00-022	01/11/19	\$ 985,988	\$ -	
Fremont Unified	Alameda	Irvington High	57/61176-00-038	01/11/19		\$ -	
Fremont Unified	Alameda	Washington High	57/61176-00-039	01/11/19	\$ 351,297	\$-	
Fremont Unified	Alameda	Oliveira Elementary	57/61176-00-040	01/11/19		\$-	
Fremont Unified	Alameda	Patterson Elementary	57/61176-00-041	01/11/19	\$ 562,478		
Fremont Unified	Alameda	Parkmont Elementary	57/61176-00-042	01/11/19	\$ 730,776	\$-	
Santa Ana Unified	Orange	Century High	57/66670-00-057	01/11/19	\$ 12,511,940	\$ -	
Santa Ana Unified	Orange	Santa Ana High	57/66670-00-058	01/11/19	\$ 14,050,434	\$ -	
East Side Union High	Santa Clara	Mt Pleasant High	57/69427-00-037	01/11/19	\$ 677,533	\$ -	
Dixon Unified	Solano	Dixon High	57/70532-00-005	01/11/19	\$ 3,378,143	\$ -	
Ceres Unified	Stanislaus	Carroll Fowler Elementary	57/71043-00-015	01/11/19	\$ 2,643,935	\$ -	
Los Angeles Unified	Los Angeles	Menlo Avenue Elementary	57/64733-00-705	01/14/19	\$ 4,440,414	\$ -	
Los Angeles Unified	Los Angeles	Elizabeth Learning Center	57/64733-00-706	01/14/19	\$ 6,683,235	\$ -	
Los Angeles Unified	Los Angeles	Twenty-Eighth Street Elementary	57/64733-00-707	01/14/19	\$ 10,035,126	\$ -	
Los Angeles Unified	Los Angeles	Madison Elementary	57/64733-00-708	01/14/19	\$ 1,053,241	\$ -	
Los Angeles Unified	Los Angeles	Revere (Paul) Junior Midsite	57/64733-21-034	01/14/19	\$ 1,219,332	\$ -	
Lemoore Union High	Kings	Lemoore High	57/63982-00-004	01/15/19	\$ 1,004,112	\$ -	
Duarte Unified	Los Angeles	Royal Oaks STEAM Academy (K-8)	57/64469-00-012	01/15/19	\$ 1,258,856	\$ -	
South Whittier Elementary	Los Angeles	Lake Marie Elementary	57/65037-00-009	01/15/19		\$ -	
South Whittier Elementary	Los Angeles	Los Altos Elementary	57/65037-00-010	01/15/19		\$ -	
Galt Joint Union Elementary	Sacramento	River Oaks Elementary	57/67348-00-003	01/15/19	\$ 878,806	\$ -	
Wheatland Union High	Yuba	Wheatland Union High	57/72769-00-001	01/15/19	\$ 1,769,188	\$ -	
Capistrano Unified	Orange	Capistrano Valley High	57/66464-00-019	01/16/19		\$ -	
Lucia Mar Unified	San Luis Obispo	Grover Beach Elementary	57/68759-00-014	01/16/19	\$ 2,234,152	\$ -	
Lucia Mar Unified	San Luis Obispo	Harloe Elementary	57/68759-00-015	01/16/19		\$ -	
El Centro Elementary	Imperial	Harding Elementary	57/63123-00-015	01/18/19		\$ -	
South Pasadena Unified	Los Angeles	South Pasadena Senior High	57/65029-00-006	01/18/19		\$ -	
Chaffey Joint Union High	San Bernardino	Rancho Cucamonga High	57/67652-00-007	01/18/19	\$ 2,602,347		
Hope Elementary	Tulare	Hope Elementary	57/71944-00-002	01/18/19	1 7.5 7.5	\$ 75,757	
Capistrano Unified	Orange	Dana Hills High	57/66464-00-020	01/22/19	· · · · · · · · · · · · · · · · · · ·	\$ -	
Capistrano Unified	Orange	San Clemente High	57/66464-00-021	01/22/19		\$-	
Capistrano Unified	Orange	Tesoro High	57/66464-00-022	01/22/19	\$ 1,938,922		
Corona-Norco Unified	Riverside	John Adams Elementary	57/67033-00-018	01/22/19		\$ -	
Corona-Norco Unified	Riverside	Garretson Elementary	57/67033-00-019	01/22/19	\$ 1,169,780		
Corona-Norco Unified	Riverside	Lincoln Fundamental Elementary	57/67033-00-020	01/22/19	\$ 1,169,780		
Corona-Norco Unified	Riverside	Norco Elementary	57/67033-00-021	01/22/19	\$ 753,650	\$ -	
Temecula Valley Unified	Riverside	Rancho Vista High	57/75192-00-013	01/22/19		\$-	
Temecula Valley Unified	Riverside	Susan H Nelson	57/75192-00-014	01/22/19	\$ 1,040,845		
Pierce Joint Unified	Colusa	Arbuckle Elementary	57/61614-00-008	01/23/19	\$ 1,771,025		
Pajaro Valley Unified	Santa Cruz	H A Hyde Elementary	57/69799-00-025	01/23/19	\$ 1,856,309		
Ventura County Office of Education	Ventura	Dean Triggs School	57/10561-00-007	01/24/19		\$ 11,842	
Fremont Unified	Alameda	Steven Millard Elementary	57/61176-00-043	01/24/19	\$ 582,885		
Fremont Unified	Alameda	Mission San Jose Elementary	57/61176-00-044	01/24/19	· · · · · · · · · · · · · · · · · · ·	\$-	
Duarte Unified	Los Angeles	Beardslee Dual Language Immersion Academy (PK-8)	57/64469-00-013	01/24/19		\$ -	
Anaheim Elementary	Orange	Roosevelt (Theodore) Elementary	57/66423-00-033	01/24/19	\$ 6,206,326		
Chino Valley Unified	San Bernardino	Rolling Ridge Elementary	57/67678-00-028	01/24/19	\$ 3,126,978		
Chino Valley Unified	San Bernardino	Country Springs Elementary	57/67678-00-029	01/24/19	\$ 3,261,560		
	1-20.00.000		1 01.01.010.00.020	0.124/10	- 0,201,000		1

District	County	Site Name	Application Number	OPSC Date Received	Estimated State Grant (a)	Financial Hardship (b)	Notification Occurred**
Del Norte County Unified	Del Norte	Crescent Elk Middle	57/61820-00-008	01/25/19	\$ 1,243,880	\$-	
Lemoore Union High	Kings	Lemoore High	57/63982-00-005	01/25/19	\$ 1,410,412	\$ -	
Madera Unified	Madera	Madera South High	57/65243-00-007	01/25/19	\$ 4,674,702		
Kentfield Elementary	Marin	Anthony G Bacich Elementary	57/65334-00-004	01/25/19	\$ 1,263,559	\$ -	
Huntington Beach City Elementary	Orange	Ethel Dwyer Middle	57/66530-00-020	01/25/19	\$ 2,955,708	\$ -	
San Diego Unified	San Diego	Boone Elementary	57/68338-00-232	01/25/19	\$ 9,903	\$ -	
San Diego Unified	San Diego	Hickman Elementary	57/68338-00-233	01/25/19	\$ 1,434,996	\$ -	
San Diego Unified	San Diego	Penn Elementary	57/68338-00-234	01/25/19	\$ 1,578,960	\$ -	
San Diego Unified	San Diego	Spreckels Elementary	57/68338-00-235	01/25/19	\$ 821,988	\$ -	
San Diego Unified	San Diego	De Portola Middle	57/68338-00-236	01/25/19		\$ -	
San Diego Unified	San Diego	Bethune K-8	57/68338-00-237	01/25/19	\$ 3,189,468	\$ -	
San Diego Unified	San Diego	La Jolla High	57/68338-00-238	01/25/19	· /- /	\$ -	
San Diego Unified	San Diego	Riley	57/68338-00-239	01/25/19		\$ -	
San Diego Unified	San Diego	Emerson Bandini Elementary	57/68338-00-240	01/25/19		\$ -	
San Diego Unified	San Diego	Zamorano Elementary	57/68338-00-241	01/25/19		\$ -	
San Diego Unified	San Diego	Sandburg Elementary	57/68338-00-242	01/25/19	\$ 1,750,788	\$ -	
San Diego Unified	San Diego	Serra High	57/68338-00-243	01/25/19		\$ -	
San Diego Unified	San Diego	Mira Mesa High	57/68338-00-244	01/25/19	\$ 7,499,848	\$ -	
San Diego Unified	San Diego	Standley Middle	57/68338-00-245	01/25/19	\$ 1,655,344	\$ -	
San Diego Unified	San Diego	Pacific View (Lee) Elementary	57/68338-00-246	01/25/19	\$ 1,068,120	\$ -	
San Diego Unified	San Diego	Mira Mesa High	57/68338-00-247	01/25/19	\$ 1,864,990	\$ -	
San Diego Unified	San Diego	Morse High	57/68338-00-248	01/25/19	\$ 726,703	\$ -	
San Diego Unified	San Diego	Miramar Ranch Elementary	57/68338-00-249	01/25/19	\$ 766,260	\$ -	
San Diego Unified	San Diego	Franklin Elementary	57/68338-00-250	01/25/19	\$ 1,202,796	\$-	
San Diego Unified	San Diego	Vista Grande Elementary	57/68338-00-251	01/25/19	\$ 520,128	\$ -	
San Diego Unified	San Diego	De Portola Middle	57/68338-00-252	01/25/19	\$ 3,561,465	\$ -	
San Diego Unified	San Diego	Doyle Elementary	57/68338-00-253	01/25/19	\$ 445,824	\$ -	
San Diego Unified	San Diego	University City High	57/68338-00-254	01/25/19	\$ 2,778,192	\$ -	
San Diego Unified	San Diego	Iftin Charter	57/68338-00-255	01/25/19	\$ 2,674,944	\$ -	
Garden Grove Unified	Orange	Thomas Paine Elementary	57/66522-00-090	01/28/19	\$ 1,038,367	\$ -	
Sonora Elementary	Tuolumne	Sonora Elementary	57/72371-00-005	01/28/19	\$ 1,990,027	\$ -	
Duarte Unified	Los Angeles	Duarte High	57/64469-00-014	01/29/19	\$ 804,640	\$ -	
San Rafael City Elementary	Marin	Laurel Dell Elementary	57/65458-00-013	01/29/19		\$ -	
Fairfield-Suisun Unified	Solano	K I Jones Elementary	57/70540-00-022	01/29/19	\$ 3,272,209	\$ -	
Waukena Joint Union Elementary	Tulare	Waukena Joint Union Elementary	57/72264-00-001	01/29/19	\$ 170,358	\$ 113,572	
Rescue Union Elementary	El Dorado	Rescue Elementary	57/61978-00-007	01/30/19	\$ 1,130,547	\$ -	
Los Angeles Unified	Los Angeles	Ninety-Third Street Elementary	57/64733-00-709	01/30/19	\$ 3,491,576	\$ -	
Fremont Unified	Alameda	Harvey Green Elementary	57/61176-00-045	01/31/19		\$ -	
Fremont Unified	Alameda	Forest Park Elementary	57/61176-00-046	01/31/19	\$ 641,798	\$ -	
Fremont Unified	Alameda	J Haley Durham Elementary	57/61176-00-047	01/31/19	\$ 638,231	\$ -	
Fremont Unified	Alameda	Joshua Chadbourne Elementary	57/61176-00-048	01/31/19	\$ 829,945	\$ -	
Wasco Union High	Kern	Wasco High	57/63859-00-001	01/31/19		\$ -	
Brittan Elementary	Sutter	Brittan Elementary	57/71357-00-003	01/31/19	\$ 1,386,987	\$ 924,658	
Fremont Unified	Alameda	Warwick Elementary	57/61176-00-049	02/01/19	\$ 836,828	\$ -	
West Contra Costa Unified	Contra Costa	Crespi Junior High	57/61796-00-053	02/01/19	\$ 3,482,164	\$ -	
Edison Elementary	Kern	Orangewood Elementary	57/63438-00-003	02/01/19	\$ 412,895	\$ 275,263	
Edison Elementary	Kern	Edison Middle	57/63438-00-004	02/01/19	\$ 69,429	\$ 46,286	
Newport-Mesa Unified	Orange	College Park Elementary	57/66597-00-044	02/01/19	\$ 2,214,508	\$ -	
Newport-Mesa Unified	Orange	Pomona Elementary	57/66597-00-045	02/01/19		\$ -	
Santa Ana Unified	Orange	Martin Luther King Jr Elementary	57/66670-00-059	02/01/19	\$ 4,421,914	\$ -	
San Diego Unified	San Diego	Foster Elementary	57/68338-00-256	02/01/19	\$ 334,368	\$ -	
San Diego Unified	San Diego	Chesterton Elementary	57/68338-00-257	02/01/19		\$ -	
San Diego Unified	San Diego	Garfield Elementary	57/68338-00-258	02/01/19	\$ 2,509,653	\$ -	
San Diego Unified	San Diego	Bethune K-8	57/68338-00-259	02/01/19	\$ 3,189,468		
San Diego Unified	San Diego	Millennial Tech Middle	57/68338-00-260	02/01/19		\$ -	
San Diego Unified	San Diego	Mira Mesa High	57/68338-00-261	02/01/19	\$ 1,864,990	\$ -	
San Diego Unified	San Diego	Oak Park Elementary	57/68338-00-262	02/01/19	\$ 154,698	\$ -	
San Diego Unified	San Diego	Perry Elementary	57/68338-00-263	02/01/19		\$ -	
San Diego Unified	San Diego	Millennial Tech Middle	57/68338-00-264	02/01/19		\$ -	
San Diego Unified	San Diego	Holmes Elementary	57/68338-00-265	02/01/19		\$ -	
Livermore Valley Joint Unified	Alameda	Emma C Smith Elementary	57/61200-00-021	02/04/19	\$ 806,840		
Livermore Valley Joint Unified	Alameda	Sunset Elementary	57/61200-00-022	02/04/19	\$ 954,394		
,		. ,					

Juennes viales Juennes viage SPIRIDIA 0020 SPIRIDIA 00200 SPIRIDIA 00200 SPIRI	District	County	Site Name	Application Number	OPSC Date Received	Estimated State Grant (a)	Financial Hardship (b)	Notification Occurred**
Lemmer Value, Jose	Livermore Valley Joint Unified	Alameda	Livermore High	57/61200-00-023	02/04/19	\$ 6,138,167	\$-	
Internor value, just lumine Access Lan Ports Embrany SPR1100.00.00 GOM410 F. P. 191 B _ Learnors value, just lumine Avenues Lan Ports Embrany SPR1200.000 SDR140 S ALE S A Learnors value, just lumine Avenues Lan Value State SPR1200.000 SDR140 S ALE S A Learnors value, just lumine Avenues Lan Value State SPR1200.000 SDR140 S ALE A Learnors value, just lumine Avenues Lan Value State SPR1250.001 SDR140 S A SPR1250.001 SDR140 S A SPR1250.001 SDR140					02/04/19		\$ -	
Deamers Valley, Ort United Amenda Asterna Valley, Ort United Amenda Asterna Valley, Ort United Cons. Dimensional Valley, Ort Cons. Dimensi	Livermore Valley Joint Unified	Alameda	Junction K-8	57/61200-00-025	02/04/19	\$ 1,042,102	\$ -	
Literator Valley Jour Unified Aurocks Les R Once Denneity \$7761200.00.02 00.04170 \$ 1.05.0265 0 Literator Valley Jour Unified Les Argets Lithed Les Argets Lithed 1.06.0265 0.004170 \$ 1.076.027 \$ - Les Argets Lithed Les Argets Lithed Les Argets Lithed Les Argets Lithed \$ 3.072.127 \$ - Les Argets Lithed Les Argets Lithed Les Argets Lithed Les Argets Lithed 3.000.01 \$ 3.072.127 \$ - Les Argets Lithed Les Argets Lithed Les Argets Lithed 5.000.011 0.000.011 \$ 3.072.017 \$ - Les Argets Lithed Les Argets Lithed Sectors Market 5.000.011 \$ 3.000.011 \$ 3.000.011 \$ 3.000.011 \$ 3.000.011 \$ 3.000.011 \$ 3.000.011 \$ 3.000.011 \$ 3.000.011 \$ 3.000.011 \$ 3.000.011 \$ 3.000.011 \$ 3.000.011 \$ 3.000.011 <t< td=""><td>Livermore Valley Joint Unified</td><td>Alameda</td><td>Rancho Las Positas Elementary</td><td>57/61200-00-026</td><td></td><td>\$ 731,931</td><td>\$ -</td><td></td></t<>	Livermore Valley Joint Unified	Alameda	Rancho Las Positas Elementary	57/61200-00-026		\$ 731,931	\$ -	
Lemmer Valler, Jahr Unified Atamade Ata		Alameda	Jackson Avenue Elementary				\$-	
Line Ageies Unified Lan Ageies Name Constraints of the Ageies Name Ageies	Livermore Valley Joint Unified	Alameda	Leo R Croce Elementary	57/61200-00-028		\$ 1,635,895	\$-	
Ins. Augusto Los Augusto Samana Assume Demonitory SPA1733-0-112 COMUNITY SPA1733-0-112 COMUNITY SPA1733-0-112 SPA1733-0-113 SPA1733-0-	Livermore Valley Joint Unified	Alameda	Arroyo Seco Elementary				\$	
Inc. Acjuste Los. Apple Thiny-Sacon Steel USC Performing Arts STAP273.00-71 GOUVIN 5 Stap2777 S . Co. Applete Manual March Market Stap2787 S		Los Angeles	Alain Leroy Locke College Preparatory Academy				\$ -	
Car Agnetes Unified Los Angeles Bekeisen Madeia 5748733-07-02 0004119 5 539.85 5 Car Aggetes Unified Car Angeles Daminet Unified Car Aggetes 0004119 5								
Car Age Palaska Charler Elementary 57577373-0710 CO201479 \$ 665,388 \$. Restartario Cylindia Sam Barrandio Sam Barrandio Carlos Elementary CPR707-00-100 CO201479 \$ CARLOS CAR								
Bin Bernadter Offy Unified Same Bernadter Offy Unified <th< td=""><td></td><td></td><td></td><td></td><td></td><td></td><td>· · · · · · · · · · · · · · · · · · ·</td><td></td></th<>							· · · · · · · · · · · · · · · · · · ·	
Framet Unified Alameda Ton Mariney Elementary 5761176.00561 0205919 \$ 0619428 \$ - Les Argues Unifiéd Los Argues Unifiéd Los Argues Unifiéd S								
Freenot Unified Cash angles Unified Cosh Angles Unified <thcosh angles="" th="" unified<=""> Cosh Angles Unified</thcosh>								
Los Angeles Unified Use Angeles Chainsmit High 577433.00-713 0020519 \$ 7.469.405 \$. San Dego Unifed San Dego Terrastrat Exmentary 677683340-026 0200519 \$ 4208.312 \$ - San Dego Unifed San Dego Terrastrat Exmentary 677683340-026 0200519 \$ 677.723 \$ - San Dego Unifed San Dego Montary Exmentary 677673420-0022 0200519 \$ 676.727 \$ - San Juan Unifed Sanometor Dui Paso Manor Elementary 57767474-0000 0200519 \$ 676.727 \$ - Augest Unifed Sanometor Dui Paso Manor Elementary 57767474-0000 0200519 \$ 2776.417 \$ - Augest Unifed Aumeta Lanch Mode 57767430-0012 0200119 \$ 157.0111 \$ - - Bakerstorter Valanty Exmentary 57767430-0017 0201119 \$ 4.505.85 - - Canada Unifed Valant								
William S. Hart Linon High Los Angles William S. Hart Linon High Cons. Angles William S. Hart Lino High See Degree Cons. Mark Constraints Cons.								
San Dego Terrasata Elementary Stroke Q2005/19 \$ 9828,00 \$. Carden Gove Unlind Orange Brance Elementary 5768558.00.20 Q2001/9 \$ 51371 (47 4) - Carden Gove Unlind Orange Brance Elementary 5768558.00.014 Q2001/9 \$ 51371 (47 4) - San Jaak Unlind Secontrol De Plaak Absonce Elementary 576954.00.014 Q2001/9 \$ 5389.50 \$ - Annota Unlind Secontrol De Plaak Absonce Elementary 576954.00.014 Q2001/9 \$ 5389.50 \$ - Fourfain Valley Elementary Orange Plantin Medie 5769149.00.015 Q2001/9 \$ 3388.420 - - Fourfain Valley Elementary Orange Plantin Medie 5769149.00.015 Q2001/9 \$ 1.00.01.41 - - - - - - - - - - - - - - - - - - -						,,		
Lind Mulfield Single Magne Elementary 677682-00-016 60205'19 \$ 1.77,741 \$. Garden Corve Unified Orange Multiple Elementary 677682-20.002 60206'19 \$ 613132 \$. Garden Corve Unified State Corre Woodbary Elementary 677682-20.002 60206'19 \$ 613132 \$. Garden Corve Unified State Corre State C								
Garden Crove Unified Orange Bynel Elementary 5766522-00-081 0200F/9 \$ 613.322 \$ Sam Junified Storametrix Del Paso Marco Elementary 5776652-00-082 0200F/9 \$ 613.322 \$ Sam Junified Sand Law RH Bellow Models 5776652-00-082 0200F/9 \$ 613.322 \$ - Garden Grove Unified Sand Law RH Bellow Models 57769540-00-014 0200F/9 \$ 613.322 \$ - Fouriari Vallay Elementary Orange Ferrariari Vallay Elementary 57769540-00-016 0200F/9 \$ 27.704171 \$ 1000.711 \$ Barkaley Unified Alemada Washington Elementary 5776153-00-016 020F/9 \$ 27.704179 \$ 4.506.0 \$ Los Angeles Unified Los Angeles Notified Orange Markaley 5776135-00-017 027.1179 \$ 4.506.0 \$ \$ Los Angeles Unified Los Angeles Notified Orange Markaley 5776155-00-017 027.1179 \$ 4.506.0 \$ <								
Garden Corve Unified Orange Woodputy Elementary 5776474-00-08 CO2019 \$ 64.527 \$ > Morgan Hill Unified Start Chran Luncol Mode 5776474-00-08 CO2019 \$ 5.194.40 \$ Admeda Unified Alameda Luncol Mode 5776114-00-02 CO2019 \$ 5.996.633 \$ Fouriari Viskey Elementary Orange Plana (Ubah H) Elementary 5776114-00-02 CO2019 \$ 1.080.4011 \$ \$ Fouriari Viskey Elementary Orange Plana (Ubah H) Elementary 5776114-00-023 CO2119 \$ 1.680.4011 \$							· · · · · · · · · · · · · · · · · · ·	
San Junified Saramento Del Paco Marce Elementary 57/8744-20-069 2020619 \$ 3,163,448 \$ - Alameda Unified Sarad Carlo Levek I Bitron Midde 57/89845-00-014 2020619 \$ 5383,327 \$ - Alameda Unified Marreda Lincoh Midde 57/86440-00-013 2020619 \$ 5383,327 \$ - Contrain Vielley Elementary Orage Plavari (Middin I) Elementary 57/86420-00-017 0201119 \$ 4.80011 \$ - Elementary 57/87/35-00-017 0211119 \$ 4.80011 \$ - Elementary 57/87/35-00-017 0211119 \$ 4.80011 \$ - Elementary 57/87/35-00-017 0211119 \$ 4.80011 \$ - Elementary - Elementary 57/87/35-00-017 021119 \$ 4.80011 S - Elementary - Elementary - Elementary - Elementary - Elementary - Elementary -								
Morgan Hill Unified Santa Clara Lews H Britton Midde S789858-00-014 Q206819 \$ 5.968-663 \$ - Fourtian Vulny Elementary Orange Plavarn (Urbain H) Elementary S7786480-00-015 Q20819 \$ 1.060.441 \$ - Bernicely Vulned Reverside Val Elementary S7786480-00-015 Q20819 \$ 1.060.414 \$ - Bernicely Vulned Ammedia Washington Elementary S778143-00-025 Q201119 \$ 1.001.01 \$ - Bernicely Vulned Los Angeles Unified S - - Davis Joint Unified Los Angeles Unified Cons Angeles Unified S - - - - - - - - - - - - - - - - <td></td> <td></td> <td></td> <td></td> <td></td> <td></td> <td>Ŧ</td> <td></td>							Ŧ	
Alameda Unicon Mode 5761119.00.022 0208/19 \$ 338.27 \$ - Fourtia Valley Unified Riverside Vall Elementary 5766499-00-13 0208/19 \$ 1.080.941 \$ - Berkely Unified Alal Elementary 5776192-00-15 0208/19 \$ 2.704.172 \$ - Bakerside City Kern Voorhies Elementary 5776192-00-17 0211119 \$ 4.583.600 \$ - Bakerside City Kern Voorhies Elementary 5776373-00-17 0211119 \$ 4.583.600 \$ - Los Argeles Unified Los Argeles Unified Los Argeles Unified 0274719 \$ 583.076 \$ - Corring Union High Tehana Corring High 5777578-00-016 0271119 \$ 583.076 \$ 0.404.00 Davis Joint Unified Volo Noto County 577678-00-017 027119 \$ 516735 504.400 Davis Joint Unified Del Noto County Unified Del Noto County Unified S <td></td> <td></td> <td></td> <td></td> <td></td> <td></td> <td></td> <td></td>								
Fauntal Valley Elementary Orange Plavan (Urbain H) Elementary 57766498-00-13 0.20819 \$ 1.080.411 \$ Berkely Unified Alumeda Washington Elementary 57761143-00-233 0.0211119 \$ 1.601.011 \$ - Bakardiel Chy Km Voorhies Elementary 57761143-00-233 0.0211119 \$ 4.528,5061 \$ - Los Angeles Unified Los Argeles Northridge Middie 57764733-00-714 0.0211119 \$ 4.500,618 \$ - Los Angeles Unified Los Argeles Computer Community Charter 57764733-00-716 0.0211119 \$ 5.533,446 \$ - Davis Joint Unified Yoo North Davis Elementary 577678-00-016 0.021119 \$ 5.633,446 \$ - Davis Joint Unified Yoo North Davis Elementary 577678-00-016 0.021119 \$ 5.834,58 \$ 1.04,460 Davis Joint Unified Del Norte Bene Acary 577678-00-012 0.21119 \$ 1.83,435 12.83								
Ternecula Valley Unified Newside Vall Elementary 5777112:00-015 0.200179 \$ 2.704.612 \$ Bakersby Unified Karn Voorhes Elementary 5776132:00-017 0.211179 \$ 1.801.011 \$ Bakersby Unified Los Angeles Unified Los Angeles Unified Los Angeles Unified S.303.408 \$ \$ Los Angeles Unified Los Angeles Unified Los Angeles Unified Los Angeles Unified Cos Angeles Unified <td></td> <td></td> <td></td> <td></td> <td></td> <td></td> <td></td> <td></td>								
Berkeriger Alameda Washington Elementary 57/61332-00-071 62/11/19 \$ 1,001 011 \$ Los Angeles Unified Los Angeles Northridge Middle 57/64733-00-714 02/11/19 \$ 4,582.501 \$ Los Angeles Unified Los Angeles Community Charter 57/64733-00-716 02/11/19 \$ 4,582.501 \$ Los Angeles Unified Los Angeles Cammunity Charter 57/64733-00-716 02/11/19 \$ 539.096 \$ Los Angeles Unified Los Angeles Cammunity Charter 57/64733-00-716 02/11/19 \$ 539.096 \$ Corning Union High Tehama Cammunity Charter 57/76783-00-716 02/11/19 \$ 6.533.468 \$ Ore Nortic Currity Unified Void Wall Model S7/77878-00-001 02/12/19 \$								
Bakersfield Cky Kern Voorthie Elementary 67/6321-00-017 02111/19 \$ 4,528,500 \$ - Los Angeles Unfield Los Angeles Symar High 57/64733-00-715 02111/19 \$ 4,505,619 \$ - Los Angeles Unfield Los Angeles Comment Community Charter 57/64733-00-715 02111/19 \$ 4,505,619 \$ - Los Angeles Unfield Los Angeles John Mur Middle 57/6473-30-715 02111/19 \$ 2,652,764 \$ - Coming Unfield Teleman Coming Unfield 77/7567-60-016 02111/19 \$ 6,661,113 \$ - Davis Joint Unfield Yolo North Davis Elementary 57/7627-60-016 02111/19 \$ 16,67,358 \$ 104,400 Del Norte Courty Unfield Del Norte Pine Stown Elementary 57/7627-60-016 02111/19 \$ 15,67,358 \$ 104,400 Del Norte Courty Unfield Del Norte Pine Stown Elementary 57/7627-60-016 02111/19 \$ 15,651 Del Norte Ourty Unfield Del Norte Ourty Unfield Del Norte Ourty Unfield Del Norte Ourty Unfield								
Los Angeles Unified Los Angeles Minified Northridge Mode 57/84733-00-714 Q211119 \$ 3.303,489 \$ Los Angeles Unified Los Angeles Minified Los Angeles Unified Los Angeles Unified Status								
Los Angeles Unified Los Angeles Symmar High 57/84733-00-716 02/11/19 \$ 4.850,019 \$ Los Angeles Unified Los Angeles John Muir Middle 57/84733-00-716 02/11/19 \$ 5.853,448 \$ - Coming Union High Tehma Coming Union Unified Yole Natro Total State \$ - Davis Joint Unified Yole Natro Total State \$ - - Davis Joint Unified Del Norte Des Maxel Elementary \$77/858-00-017 02/11/19 \$ 98/348 104,460 Del Norte County Unified Del Norte Des Maxel Elementary \$7/81820-00-010 02/12/19 \$ 148,348 128,367 Del Norte County Unified Del Norte Mary Peacock Elementary \$7/81820-00-029 02/12/19 \$ 148,459 \$ - Del Norte County Unified Montery Pennisula Unified Mantery Pennisula Unified <td></td> <td></td> <td></td> <td></td> <td></td> <td></td> <td></td> <td></td>								
Los Angeles Unified Los Angeles Carpenter Community Charter 57/84733-00-716 02/11/19 \$ 539.095 \$ Los Angeles Unified Los Angeles Unified Coning High 57/84733-44-004 02/11/19 \$ 1.533.448 \$ Coming Union High Tehama Corning High 57/72678-00-016 02/11/19 \$ 1.633.448 \$ Davis Joint Unified Del Norte Die Grove Elementary 57/72678-00-017 02/11/19 \$ 158.735 \$ 0.44.90 Del Norte County Unified Del Norte Bes Sinswell Elementary 57/78182-00-010 02/11/19 \$ 158.735 \$ 0.44.90 Del Norte County Unified Del Norte Bes Maxwell Elementary 57/78182-00-011 02/12/19 \$ 1.04.880 \$ 128.957 Del Norte County Unified Del Norte Mortery Los Arboles Middle 57/76182-00-011 02/12/19 \$ 1.04.880 \$ - Grangele Unified Del Norte Mortery Los Arboles Middle 57/76176-00-052 02/12/19 \$ 1.04.880 \$ - Grangele Unified Terano Freeno High Torano Reading High 57/76176-00-0								
Los Angeles United Los Angeles United John Mur Middle S7/R4733-14-004 Q2/11/19 \$ 2.682.764 \$ - Davis Joint Unified Yalo North Davis Elementary 57/712676-00-16 Q2/11/19 \$ 163.33 \$ - Davis Joint Unified Valo Valor Oxe Elementary 57/712678-00-017 Q2/11/19 \$ 961.144 \$ - Del Norte County Unified Del Norte Bers Maxvel Elementary 57/71820-00-010 Q2/12/19 \$ 193.346 \$ 128.957 Del Norte County Unified Del Norte Mary Peacock Elementary 57/61820-00-010 Q2/12/19 \$ 128.436 \$ - Outer County Unified Del Norte Mary Peacock Elementary 57/61820-00-010 Q2/12/19 \$ 2.65.43 \$ - Etwanda Elementary Sam Bernardino Canne Elementary 57/61702-00-002 Q2/12/19 \$ 5.65.414 \$ - Red Bulf Johnt Union High Tehama Red Bulf High Tehama Soff.66.00.142 Q2/14/19 <td></td> <td></td> <td></td> <td></td> <td></td> <td></td> <td>· · · · · · · · · · · · · · · · · · ·</td> <td></td>							· · · · · · · · · · · · · · · · · · ·	
Coming Union High Tehama Coming High 577/1906-00-002 02/11/19 \$ 1.533.448 \$ - Davis Joint Unified Yolo North Davis Elementary 577/2878-00-017 02/11/19 \$ 6851.148 \$ - Del Note Courty Unified Del Note Del Note 577/2878-00-010 02/12/19 \$ 153,735 \$ 10.404 Del Note Courty Unified Del Note Bers Maxwell Elementary 577/8120-00-010 02/12/19 \$ 193,438 \$ 129,957 Del Note Courty Unified Del Note Montery Con Del Note Courty Unified 100,429,957 \$ 104,890 \$ - Eternate Courty Unified Montery Los Arboles Middle 577/8702-00.002 02/12/19 \$ 1,53,448 \$ - Eternation Infied Anameda Nise Elementary 577/8702-00.002 02/12/19 \$ 2,56,442 \$ - - Fresno Unified Fresno Infino Anameda Nise Elementary 577/82166-00.143 02/14/19 <							Ŧ	
Davis Joint Unified Yolo North Davis Elementary 5772878-00-016 02/11/19 \$ 666113 \$ - Davis Joint Unified Del Norte Del Norte County Unified Del Norte Strikt 2000-000 02/12/19 \$ 156.725 \$ 104.400 Del Norte County Unified Del Norte Bess Maxwell Elementary 5761820-00-010 02/12/19 \$ 156.725 \$ 104.400 Del Norte County Unified Del Norte Mary Peacock Elementary 5761820-00-011 02/12/19 \$ 248.274 \$ 165.516 Elwarda Elementary San Bernardino Caryn Elementary 57/16172-00-002 02/12/19 \$ 249.274 \$ - Fremor Unified Alameda Niles Elementary 57/16172-00-002 02/12/19 \$ 6.16.549 \$ - Fremor Unified Alameda Niles Elementary 57/16176-00-042 02/11/19 \$ 8.16.0549 \$ - Fremor Unified Freson Freson High 57/761763-00-003 02/11/19 \$ <td>5 -</td> <td></td> <td></td> <td></td> <td></td> <td></td> <td></td> <td></td>	5 -							
Davis Joint Unified Volo Valley Oak Elementary 577/2678-00-017 02/11/19 \$ 951,148 \$ - Del Note County Unified Del Note Bes Maxwell Elementary 57/61820-00-000 02/12/19 \$ 166,735 \$ 104,400 Del Note County Unified Del Note Bes Maxwell Elementary 57/61820-00-010 02/12/19 \$ 248,274 \$ 165,516 Del Note County Unified Montersy Los Arboles Middle 57/61820-00-020 02/12/19 \$ 1.04,880 \$ - Evenand Elementary San Berrardino Canny Elementary 57/6172-00-002 02/12/19 \$ 525,412 \$ - Fremon Unified Aiameda Niles Elementary 57/6178-00-052 02/13/19 \$ 61,60,549 \$ - Fresno Unified Fresno High 57/62186-00-142 02/14/19 \$ 417,227 \$ - Morterey Peninsula Unified Morterey Situati (Joseph W) Elementary 57/6208-00-30 02/14/19 \$ 417,227 \$ </td <td></td> <td></td> <td></td> <td></td> <td></td> <td></td> <td></td> <td></td>								
Del Notre County Unified Del Notre Pine Grave Elementary 57/61820-00-009 02/12/19 \$ 156,735 \$ 104.490 Del Notre County Unified Del Notre Montery Penisula Unified Del Notre Montery 57/61820-00-010 02/12/19 \$ 248.857 Del Notre County Unified Del Notre Montery Los Atoles Midle 57/61820-00-029 02/12/19 \$ 248.274 \$ 165.516 Montery Penisula Unified Montery Los Atoles Midle 57/61702-00-002 02/12/19 \$ 2,496.452 \$ - Elwarda Elementary San Bernardino Caryn Elementary 57/61702-00-002 02/12/19 \$ 2,496.452 \$ - Fremon Unified Alameda Niles Elementary 57/61702-00-002 02/13/19 \$ 8,160.549 \$ - Fresno Unified Fresno Irwin O Addicott Elementary 57/62/66-00-142 02/14/19 \$ 417.237 \$ - Monterey Penisula Unified Monterey Central Coast High 57/66092-00-031 02/14/19								
Del Norte County Unified Del Norte Bess Maxwell Elementary 57/61820-00-010 02/12/19 \$ 139,436 \$ 128,857 Del Norte county Unified Del Norte Mary Peacock Elementary 57/61820-00-011 02/12/19 \$ 248,274 \$ 166 Monterey Peninsula Unified Monterey Los Arboles Middle 57/67170-00-002 02/12/19 \$ 2,482,474 \$ 166 Eliwarda Elementary San Bernardino Gran Elementary 57/67176-00-062 02/12/19 \$ 2,554,452 \$ - Red Buff Joint Union High Tehama Red Buff High 57/71639-00-003 02/13/19 \$ 8,160,549 \$ - Fresson Unified Fresson Class High 57/62166-00-142 02/14/19 \$ 488,302 \$ - Monterey Peninsula Unified Monterey Central Coast High 57/66092-00-030 02/14/19 \$ 828,437 \$ - Redwood City Elementary San Mateo North Star Academy 57/66092-00-030 02/14/19 \$ 644,								
Del Norte County Unified Del Norte Many Peacock Elementary 57/61820-00-011 02/12/19 \$ 248,274 \$ 165,516 Monterey Peninsula Unified Monterey Los Arboles Middle 57/66022-00-029 02/12/19 \$ 2,596,422 \$ - Etwanda Elementary San Bernardino Caryn Elementary 57/67702-00-002 02/12/19 \$ 2,596,422 \$ - Fremon Unified Atameda Niles Elementary 57/61736-00-052 02/13/19 \$ 8,160,549 \$ - Fresno Unified Fresno Invin O Addicott Elementary 57/62166-00-142 02/14/19 \$ 889,302 \$ - Fresno Unified Fresno Inlyn Costal Elementary 57/66082-00-030 02/14/19 \$ 417,237 \$ - Monterey Peninsula Unified Monterey Central Coast High 57/66082-00-030 02/14/19 \$ 418,437 \$ - Redwood City Elementary Sant Maleo Nort Star Academy 57/66092-00-038 02/14/19 \$							+,	
Monterey Peninsula Unified Monterey Los Arboles Middle 57/66092-00-029 02/12/19 \$ 1,104,890 \$ - Etiwanda Elementary San Bernardino Caryn Elementary 57/61702-00-002 02/12/19 \$ 2,696,452 \$ - Red Buff Joint Union High Tehama Red Buff High 57/71639-00-003 02/13/19 \$ 8,160,549 \$ - Red Buff Joint Union High Tehama Red Buff High 57/71639-00-003 02/14/19 \$ 8,160,549 \$ - Fresno Unified Fresno Fresno High 57/762166-00-142 02/14/19 \$ 417,237 \$ - Monterey Peninsula Unified Monterey Coast High 57/66092-00-031 02/14/19 \$ 417,237 \$ - Redwood City Elementary San Mateo North Star Academy 57/66092-00-031 02/14/19 \$ 417,237 \$ - East Side Union High San Ataco North Star Academy 57/66092-00-031 02/14/19 \$ 417,237 \$ -								
Etiwanda Elementary San Bernardino Caryn Elementary 57/67702-00-002 02/12/19 \$ 2,565,452 \$ - Fremort Unified Alameda Niles Elementary 57/6176-00-052 02/13/19 \$ 525,412 \$ - Red Buff Joint Union High Tehama Red Buff Joint Union High \$7/6176-00-032 02/13/19 \$ 625,412 \$ - Fresso Unified Fresso Irwin O Addicott Elementary \$7/6176-00-032 02/14/19 \$ 417,237 \$ - Monterey Peninsula Unified Monterey Central Coast High \$7/66092-00-030 02/14/19 \$ 427,237 \$ - Redwood City Elementary San Mateo North Star Academy \$7/66092-00-030 02/14/19 \$ 828,437 \$ - Redwood City Elementary San Mateo North Star Academy \$7/6092-00-030 02/14/19 \$ 1048,606 \$ - Brawky Elementary Imperial Brader Avorth Junior High \$7/63073-00-005 02/14/19 \$ 269,394 \$ 172,929 Brawky Elementary Imperial Brader								
Fremont Unified Alameda Niles Elementary 67/61176-00-052 02/13/19 \$ 525.412 \$ - Red Bluff Joint Union High Tehama Red Bluff High 57/71639-00-003 02/13/19 \$ 8,160,549 \$ - Fresso Unified Fresso Inion O Addicott Elementary 57/62166-00-142 02/14/19 \$ 417,237 \$ - Monterey Peninsula Unified Monterey Certral Coast High 57/68092-00-030 02/14/19 \$ 417,237 \$ - Monterey Peninsula Unified Monterey Stilwell (Joseph W) Elementary 57/68092-00-030 02/14/19 \$ 828,437 \$ - Redwood City Elementary Santa Actaar Foothil High 57/68092-00-030 02/14/19 \$ 048,4806 \$ - Brawky Elementary Imperial Batera Worth Junior High 57/63073-00-004 02/14/19 \$ 0591,616 \$ 394,410 Brawky Elementary Imperial Batera Worth Junior High 57/63073-00-005 02/15/19 \$ 051,610<								
Red Bluff Joint Union High Tehama Red Bluff Joint Union High Fresno							· · · · · · · · · · · · · · · · · · ·	
Fresno Invin O Addicott Elementary 57/62166-00-142 02/14/19 \$ 889.302 \$ - Fresno Unified Fresno Fresno High 57/62166-00-143 02/14/19 \$ 417,237 \$ - Monterey Peninsula Unified Monterey Central Coast High 57/62082-00-030 02/14/19 \$ 828.437 \$ - Monterey Peninsula Unified Monterey Silwell (Joseph W) Elementary 57/66092-00-031 02/14/19 \$ 828.437 \$ - Redwood City Elementary San Mateo North Star Academy 57/66092-00-031 02/14/19 \$ 10,48.606 \$ - East Side Union High Santa Clara Foothill High 57/6307.300-004 02/14/19 \$ 10,48.606 \$ - Brawley Elementary Imperial Barbara Worth Junior High 57/6307.300-004 02/14/19 \$ 10,48.606 \$ - Brawley Elementary Imperial Myon D Witter Elementary 57/6307.300-006 02/15/19 \$ 107,415 \$ 71,610 Brawley Elementary Imperial Myon D Witter Elementary								
Fresno Unified Fresno Fresno High 57/62166-00-143 02/14/19 \$ 417,237 \$ - Monterey Peninsula Unified Monterey Central Coast High 57/66092-00-030 02/14/19 \$ 187,663 \$ - Redwood City Elementary San Mateo North Star Academy 57/66092-00-038 02/14/19 \$ 828,437 \$ - East Side Union High Santa Clara Foothil High Santa Clara Foothil High 57/63073-00-004 02/14/19 \$ 104,06,06 \$ - Brawley Elementary Imperial Barbara Worth Junior High 57/63073-00-004 02/14/19 \$ 104,06,06 \$ - Brawley Elementary Imperial Miguel Hidalgo Elementary 57/63073-00-006 02/15/19 \$ 07,415 \$ 71,610 Brawley Elementary Imperial Myon D Wittre Elementary 57/63073-00-007 02/15/19 \$ 02,137 \$ 215,450 Brawley Elementary Imperial Myon D Wittre Elementary 57/63073-00-008<								
Monterey Peninsula Unified Monterey Central Coast High 57/66092-00-030 02/14/19 \$ 157,663 \$ - Monterey Peninsula Unified Monterey Stilvell (Joseph W) Elementary 57/66092-00-031 02/14/19 \$ 828,437 \$ - Redwood City Elementary San Mateo North Star Academy 57/66092-00-036 02/14/19 \$ 694,190 \$ - East Side Union High Santa Clara Foothill High 57/63073-00-004 02/14/19 \$ 10,446,606 \$ - Brawley Elementary Imperial Brbara Worth Junior High 57/63073-00-005 02/15/19 \$ 591,616 \$ 394,410 Brawley Elementary Imperial Phil D Swing Elementary 57/63073-00-005 02/15/19 \$ 107,415 \$ 71,610 Brawley Elementary Imperial Myon D Witter Elementary 57/63073-00-008 02/15/19 \$ 323,175 \$ 215,450 Brawley Elementary Imperial JW Oakley Elementary 57/63073-00-008 02/15/19								
Monterey Peninsula Unified Montery Stilwell (Joseph W) Elementary 57/66082-00-031 02/14/19 \$ 828,437 \$ - Redwood City Elementary San Mateo North Star Academy 57/6905-00-006 02/14/19 \$ 694,190 \$ - Brawley Elementary Imperial Barbara Worth Junior High 57/63073-00-004 02/14/19 \$ 1048,606 \$ - Brawley Elementary Imperial Barbara Worth Junior High 57/63073-00-005 02/15/19 \$ 259,394 \$ 172,929 Brawley Elementary Imperial Mguel Hidalgo Elementary 57/63073-00-006 02/15/19 \$ 323,175 \$ 215,450 Brawley Elementary Imperial Myron D Witter Elementary 57/63073-00-008 02/15/19 \$ 323,175 \$ 215,450 Brawley Elementary Imperial JW Oakley Elementary 57/63073-00-008 02/15/19 \$ 621,043 \$ - San Bernardino North Park Elementary 57/67876-00-110 02/15/19 \$								
Redwood City ElementarySan MateoNorth Star Academy57/69005-00-00602/14/19\$694,190\$-East Side Union HighSanta ClaraFoothill High57/69427-00-03802/14/19\$1,048,606\$-Brawley ElementaryImperialBarbara Worth Junior High57/63073-00-00402/15/19\$591,616\$394,410Brawley ElementaryImperialMiguel Hidalgo Elementary57/63073-00-00502/15/19\$259,394\$172,929Brawley ElementaryImperialPhil D Swing Elementary57/63073-00-00602/15/19\$107,415\$71,610Brawley ElementaryImperialMyron D Witter Elementary57/63073-00-00602/15/19\$323,175\$215,450Brawley ElementaryImperialJ W Oakley Elementary57/63073-00-00802/15/19\$738,805\$492,537Napa Valley UnifiedNapaEl Centro Elementary57/68078-00-010802/15/19\$1,263,683\$-Davis Joint UnifiedSan BernardinoNorth Park Elementary57/67876-00-11002/15/19\$1,513,033Davis Joint UnifiedDel NorteMountain Elementary57/61820-00-01602/15/19\$1,513,033Del Norte County UnifiedDel NorteMountain Elementary57/61820-00-01302/19/19\$81,194\$54,130Del Norte County UnifiedDel NorteRedwood Elementary57/61820-00-013 <td></td> <td></td> <td></td> <td></td> <td></td> <td></td> <td>· · · · · · · · · · · · · · · · · · ·</td> <td></td>							· · · · · · · · · · · · · · · · · · ·	
East Side Union High Santa Clara Foothill High 57/69427-00-038 02/14/19 \$ 1,048,606 \$ - Brawley Elementary Imperial Barbara Worth Junior High 57/63073-00-004 02/15/19 \$ 591,616 \$ 394,410 Brawley Elementary Imperial Miguel Hidalgo Elementary 57/63073-00-005 02/15/19 \$ 259,394 \$ 172,929 Brawley Elementary Imperial Myron D Witter Elementary 57/63073-00-006 02/15/19 \$ 323,175 \$ 215,450 Brawley Elementary Imperial Myron D Witter Elementary 57/63073-00-008 02/15/19 \$ 738,805 \$ 492,537 Brawley Elementary Imperial J W Oakley Elementary 57/6266-00-032 02/15/19 \$ 621,034 \$ - San Bernardino City Unified Napa El Centro Elementary 57/6266-00-032 02/15/19 \$ 1,513,033 \$ - Davis Joint Unified Yolo Oliver Wendell Holmes Junior High 57/72678-00-0110 02/15/19<								
Brawley ElementaryImperialBarbara Worth Junior High57/63073-00-00402/15/19\$591,616\$394,410Brawley ElementaryImperialMiguel Hidajo Elementary57/63073-00-00502/15/19\$259,394\$172,929Brawley ElementaryImperialPhil D Swing Elementary57/63073-00-00602/15/19\$172,929Brawley ElementaryImperialMyron D Witter Elementary57/63073-00-00702/15/19\$323,175\$215,450Brawley ElementaryImperialJ W Oakley Elementary57/63073-00-00802/15/19\$738,805\$492,537Napa Valley UnifiedNapaEl Centro Elementary57/63073-00-01802/15/19\$621,034\$-Davis Joint UnifiedSan BernardinoNorth Park Elementary57/76876-00-11002/15/19\$1,263,683\$-Temecula Valley UnifiedRiversideJames L Day Middle57/75182-00-01602/15/19\$3,086,295\$-Del NorteMountain Elementary57/61820-00-01202/19/19\$81,194\$54,130Del NorteDel NorteRedwood Elementary57/61820-00-01302/19/19\$132,303\$8,802Del NorteDel NorteSmith River Elementary57/61820-00-01402/19/19\$132,303\$8,802Del NorteDel NorteSmith River Elementary57/61820-00-01402/19/19\$132,303\$8,802								
Brawley Elementary Imperial Miguel Hidalgo Elementary 57/63073-00-005 02/15/19 \$ 259,394 \$ 172,929 Brawley Elementary Imperial Phil D Swing Elementary 57/63073-00-006 02/15/19 \$ 107,415 \$ 71,610 Brawley Elementary Imperial Myron D Witter Elementary 57/63073-00-007 02/15/19 \$ 323,175 \$ 215,450 Brawley Elementary Imperial J W Oakley Elementary 57/63073-00-008 02/15/19 \$ 738,805 \$ 492,537 Napa Valley Unified Napa El Centro Elementary 57/6266-00-032 02/15/19 \$ 621,034 \$ - Davis Joint Unified San Bernardino North Park Elementary 57/67876-00-110 02/15/19 \$ 1,513,033 \$ - Temecula Valley Unified Riverside James L Day Middle 57/72678-00-018 02/15/19 \$ 1,513,033 \$ - Del Norte County Unified Del Norte Moundant Elementary 57/6182-00-012 02/15/19 \$ 3,086,295 \$ - Del Norte County Unified Del Norte Moundant Elementary 57/6182-00-012 02/19/19						,,		
Brawley Elementary Imperial Phil D Swing Elementary 57/63073-00-006 02/15/19 \$ 107,415 \$ 71,610 Brawley Elementary Imperial Myron D Witter Elementary 57/63073-00-007 02/15/19 \$ 323,175 \$ 215,450 Brawley Elementary Imperial J W Oakley Elementary 57/63073-00-008 02/15/19 \$ 738,805 \$ 492,537 Napa Valley Unified Napa El Centro Elementary 57/66266-00-032 02/15/19 \$ 621,034 \$ - San Bernardino North Park Elementary 57/67876-00-110 02/15/19 \$ 1,513,033 \$ - Davis Joint Unified Yolo Oliver Wendell Holmes Junior High 57/72678-00-018 02/15/19 \$ 1,513,033 \$ - Del Norte County Unified Del Norte Moundoud Elementary 57/61820-00-012 02/15/19 \$ 3,086,295 \$ - Del Norte County Unified Del Norte Moundoud Elementary 57/61820-00-012 02/19/19 \$ 31,								
Brawley Elementary Imperial Myron D Witter Elementary 57/63073-00-007 02/15/19 \$ 323,175 \$ 215,450 Brawley Elementary Imperial J W Oakley Elementary 57/63073-00-008 02/15/19 \$ 738,805 \$ 492,537 Napa Valley Unified Napa El Centro Elementary 57/63073-00-008 02/15/19 \$ 621,034 \$ - San Bernardino City Unified San Bernardino North Park Elementary 57/67876-00-110 02/15/19 \$ 1,263,683 \$ - Davis Joint Unified Yoo Oliver Wendell Holmes Junior High 57/72678-00-018 02/15/19 \$ 3,086,295 \$ - Temecula Valley Unified Del Norte Moundai Elementary 57/6182-00-012 02/15/19 \$ 3,086,295 \$ - Del Norte County Unified Del Norte Mentary 57/6182-00-012 02/19/19 \$ 81,194 \$ 54,130 Del Norte County Unified Del Norte Retwood Elementary 57/6182-00-013 02/19/19 \$ 132,303 \$ 88,020 Del Norte County Unified Del Norte Smith River Elementary 57/61820-00-014 02/19/19								
Brawley Elementary Imperial J W Oakley Elementary 57/63073-00-008 02/15/19 \$ 738,805 \$ 492,537 Napa Valley Unified Napa El Centro Elementary 57/6266-00-032 02/15/19 \$ 621,034 \$ - San Bernardino City Unified San Bernardino North Park Elementary 57/67876-00-110 02/15/19 \$ 1,263,683 \$ - Davis Joint Unified Yolo Oliver Wendell Holmes Junior High 57/72678-00-018 02/15/19 \$ 1,513,033 \$ - Temecula Valley Unified Riverside James L Day Middle 57/75192-00-016 02/15/19 \$ 3,086,295 \$ - Del Norte County Unified Del Norte Moutain Elementary 57/61820-00-012 02/19/19 \$ 81,194 \$ 54,130 Del Norte County Unified Del Norte Redwood Elementary 57/61820-00-013 02/19/19 \$ 132,303 \$ 88,202 Del Norte County Unified Del Norte Smith River Elementary 57/61820-00-014 02/19/19 \$ 132,303 \$ 88,202 Del Norte County Unified Del Norte Smith River Elementary 57/61820-00-014 0								
Napa Valley Unified Napa El Centro Elementary 57/66266-00-032 02/15/19 \$ 621,034 \$ - San Bernardino City Unified San Bernardino North Park Elementary 57/67876-00-110 02/15/19 \$ 1,263,683 \$ - Davis Joint Unified Yolo Oliver Wendell Holmes Junior High 57/72678-00-018 02/15/19 \$ 1,513,033 \$ - Temecula Valley Unified Riverside James L Day Middle 57/75192-00-016 02/15/19 \$ 3,086,295 \$ - Del Norte County Unified Del Norte Mountain Elementary 57/61820-00-012 02/19/19 \$ 81,194 \$ 54,130 Del Norte County Unified Del Norte Redwood Elementary 57/61820-00-013 02/19/19 \$ 132,303 \$ 88,202 Del Norte County Unified Del Norte Smith River Elementary 57/61820-00-013 02/19/19 \$ 132,303 \$ 87,0620 Del Norte County Unified Del Norte Smith River Elementary 57/61820-00-014								
San Bernardino City Unified San Bernardino North Park Elementary 57/67876-00-110 02/15/19 1,263,683 \$ - Davis Joint Unified Yolo Oliver Wendell Holmes Junior High 57/72678-00-018 02/15/19 \$ 1,513,033 \$ - Temecula Valley Unified Riverside James L Day Middle 57/75192-00-016 02/15/19 \$ 3,086,295 \$ - Del Norte County Unified Del Norte Mountan Elementary 57/61820-00-012 02/19/19 \$ 81,194 \$ 54,130 Del Norte County Unified Del Norte Redwood Elementary 57/61820-00-013 02/19/19 \$ 132,303 \$ 88,202 Del Norte County Unified Del Norte Smith River Elementary 57/61820-00-014 02/19/19 \$ 132,303 \$ 88,202 Del Norte County Unified Del Norte Smith River Elementary 57/61820-00-014 02/19/19 \$ 105,575 \$ 7,600 Centinela Valley Union High Los Angeles Hawthorne High 57/64352-00-008 0								
Davis Joint Unified Yolo Oliver Wendell Holmes Junior High 57/72678-00-018 02/15/19 \$ 1,513,033 \$ - - Temecula Valley Unified Riverside James L Day Middle 57/75192-00-016 02/15/19 \$ 3,086,295 \$ - - Del Norte County Unified Del Norte Mountain Elementary 57/6182-00-012 02/19/19 \$ 81,194 \$ 54,130 Del Norte County Unified Del Norte Redwood Elementary 57/61820-00-013 02/19/19 \$ 132,303 \$ 88,202 Del Norte County Unified Del Norte Smith River Elementary 57/61820-00-014 02/19/19 \$ 00,575 \$ 70,650 Del Norte County Unified Del Norte Bel Norte Smith River Elementary 57/61820-00-014 02/19/19 \$ 00,575 \$ 70,650 Centinela Valley Union High Los Angeles Hawthorne High 57/64352-00-008 02/19/19 \$ 900,114 \$ -								
Temecula Valley Unified Riverside James L Day Middle 57/75192-00-016 02/15/19 \$ 3,086,295 \$ - Del Norte County Unified Del Norte Mountain Elementary 57/61820-00-012 02/19/19 \$ 81,194 \$ 54,130 Del Norte County Unified Del Norte Redwood Elementary 57/61820-00-013 02/19/19 \$ 132,303 \$ 88,202 Del Norte County Unified Del Norte Smith River Elementary 57/61820-00-014 02/19/19 \$ 105,975 \$ 70,632 Del Norte Smith River Elementary 57/61820-00-014 02/19/19 \$ 105,975 \$ 70,632 Centinela Valley Union High Los Angeles Hawthorne High 57/64352-00-008 02/19/19 \$ 900,114 \$ -								
Del Norte County Unified Del Norte Mountain Elementary 57/61820-00-012 02/19/19 \$ 81,194 \$ 54,130 Del Norte County Unified Del Norte Redwood Elementary 57/61820-00-013 02/19/19 \$ 132,303 \$ 88,202 Del Norte County Unified Del Norte Smith River Elementary 57/61820-00-014 02/19/19 \$ 105,975 \$ 70,650 Centinela Valley Union High Los Angeles Hawthorne High 57/64352-00-008 02/19/19 \$ 900,114 \$ -	Temecula Valley Unified	Riverside	<u> </u>		02/15/19		\$ -	
Del Norte Del Norte Redwood Elementary 57/61820-00-013 02/19/19 \$ 132,303 \$ 88,202 Del Norte County Unified Del Norte Smith River Elementary 57/61820-00-014 02/19/19 \$ 105,975 \$ 70,650 Centinela Valley Union High Los Angeles Hawthorne High 57/64352-00-008 02/19/19 \$ 900,114 \$ -								
Del Norte Del Norte Smith River Elementary 57/61820-00-014 02/19/19 \$ 105,975 \$ 70,650 Centinela Valley Union High Los Angeles Hawthorne High 57/64352-00-008 02/19/19 \$ 900,114 \$ -								
Centinela Valley Union High Los Angeles Hawthorne High 57/64352-00-008 02/19/19 \$ 900,114 \$ -			· · · · · · · · · · · · · · · · · · ·					
					02/19/19			
100 million 100 million - 100 μαι θαυτοι Ειθποικαι 01/0440 1-00-002 02/13/13 ψ 2,440,320 ψ - 1	Downey Unified	Los Angeles	Rio San Gabriel Elementary	57/64451-00-032	02/19/19	\$ 2,440,923		

District	County	Site Name	Application Number	OPSC Date Received	Estimated State Grant (a)	Financial Hardship (b)	Notification Occurred**
Los Angeles Unified	Los Angeles	Corona Avenue Elementary	57/64733-00-717	02/19/19	\$ 8,172,218	\$-	
Los Angeles Unified	Los Angeles	Manchester Avenue Elementary	57/64733-00-718	02/19/19	\$ 853,629	\$ -	
Moreno Valley Unified	Riverside	Landmark Middle	57/67124-00-011	02/19/19	\$ 6,394,314	\$ -	
Atascadero Unified	San Luis Obispo	Creston Elementary	57/68700-00-009	02/19/19	\$ 609,289	\$-	
Dublin Unified	Alameda	Frederiksen Elementary	57/75093-00-016	02/19/19	\$ 532,488	\$-	
West Park Elementary	Fresno	West Park Elementary	57/62539-00-001	02/20/19	\$ 2,451,741		
Wasco Union High	Kern	Westside High (Continuation)	57/63859-00-002	02/20/19	\$ 4,563,812	\$-	
Fountain Valley Elementary	Orange	Cox (James H) Elementary	57/66498-00-014	02/20/19	\$ 410,145		
Fountain Valley Elementary	Orange	Oka (Isojiro) Elementary	57/66498-00-015	02/20/19	\$ 684,338		
Ocean View	Orange	College View Elementary	57/66613-00-024	02/20/19	\$ 137,761		
South San Francisco Unified	San Mateo	Alta Loma Middle	57/69070-00-022	02/20/19	\$ 480,530		
Montecito Union Elementary	Santa Barbara	Montecito Union	57/69252-00-001	02/20/19	\$ 3,465,601		
Rosemead Elementary	Los Angeles	Emma W Shuey Elementary	57/64931-00-013	02/21/19	\$ 2,236,172		
Rosemead Elementary	Los Angeles	Encinita Elementary	57/64931-00-014	02/21/19	\$ 2,744,406		
San Rafael City Elementary	Marin	James B Davidson Middle	57/65458-00-014	02/21/19	\$ 2,375,446		
Castro Valley Unified	Alameda	Castro Valley High	57/61150-00-027	02/22/19	\$ 4,392,880		
Los Angeles Unified	Los Angeles	Christopher Columbus Middle	57/64733-00-719	02/22/19	\$ 5,588,324		
Los Angeles Unified	Los Angeles	Phineas Banning Senior High	57/64733-00-720	02/22/19	\$ 5,499,604		
Westminster Elementary	Orange	DeMille Elementary	57/66746-00-019	02/22/19	\$ 1,006,950		
San Diego Unified	San Diego	Pacific Beach Middle	57/68338-00-267	02/22/19	\$ 3,742,898		
San Diego Unified	San Diego	Longfellow K-8	57/68338-00-268	02/22/19	\$ 3,593,476		
Los Angeles Unified	Los Angeles	San Pedro Senior High	57/64733-20-021	02/25/19	\$ 1,985,912		
Los Angeles Unified	Los Angeles	University High	57/64733-21-035	02/25/19	\$ 14,715,719		
Garden Grove Unified	Orange	Brookhurst Elementary	57/66522-00-093	02/25/19	\$ 856,739		
Roseville Joint Union High	Placer	Roseville High	57/66928-00-005	02/25/19	\$ 9,190,283		
Barstow Unified	San Bernardino	Montara Elementary	57/67611-00-005	02/25/19	\$ 492,636		
San Rafael City Elementary	Marin	San Pedro Elementary	57/65458-00-015	02/26/19	\$ 1,342,919		
Chula Vista Elementary	San Diego	Harborside Elementary	57/68023-00-018	02/26/19	\$ 1,727,012		
Chula Vista Elementary	San Diego	Sunnyside Elementary	57/68023-00-019	02/26/19	\$ 1,603,654		
Grossmont Union High	San Diego	Mount Miguel High	57/68130-00-034	02/26/19	\$ 171,453		
San Ramon Valley Unified	Contra Costa	San Ramon Valley High	57/61804-00-042	02/27/19	\$ 1,466,180		
Newport-Mesa Unified	Orange	Newport Heights Elementary	57/66597-00-046	02/27/19	\$ 1,357,631		
Riverside Unified	Riverside	Highgrove Elementary	57/67215-00-036	02/27/19	\$ 2,343,802		
Ceres Unified	Stanislaus	Caswell Elementary	57/71043-00-016	02/27/19	\$ 806,252		
Reef-Sunset Unified	Kings	Reef Sunset Middle	57/73932-00-010	02/27/19	\$ 1,683,520		
Castro Valley Unified	Alameda	Palomares Elementary	57/61150-00-028	02/28/19	\$ 219,553		
San Ramon Valley Unified	Contra Costa	California High	57/61804-00-041	02/28/19	\$ 1,593,117		
Sanger Unified	Fresno	Washington Academic Middle	57/62414-00-018	02/28/19	\$ 1,338,565		
Los Angeles Unified	Los Angeles	Crenshaw Senior High	57/64733-00-721	02/28/19	\$ 13,126,327		
Los Angeles Unified	Los Angeles	San Fernando Senior High	57/64733-73-006	02/28/19	\$ 1,028,847		
Mountain View Elementary	Los Angeles	Baker Elementary	57/64816-00-001	02/28/19	\$ 6,818,888		
Mountain View Elementary	Los Angeles	Willard F Payne Elementary	57/64816-00-002	02/28/19	\$ 2,822,355		
Mountain View Elementary	Los Angeles	Parkview Elementary	57/64816-00-003	02/28/19	\$ 3,924,977		
Mountain View Elementary	Los Angeles	Maxson Elementary	57/64816-00-004	02/28/19	\$ 4,447,828		
Mountain View Elementary	Los Angeles	Alfred S Madrid Middle	57/64816-00-005	02/28/19	\$ 2,991,065		
Mountain View Elementary	Los Angeles	Twin Lakes Elementary	57/64816-00-006	02/28/19	\$ 2,713,876		
Mountain View Elementary	Los Angeles	La Primaria Elementary	57/64816-00-007	02/28/19	\$ 1,803,109		
Mountain View Elementary	Los Angeles	Jerry Voorhis Elementary	57/64816-00-008	02/28/19	\$ 3,198,061		
Red Bluff Joint Union High	Tehama	Red Bluff High	57/71639-00-004	02/28/19	\$ 8,377,107		
Manhattan Beach Unified	Los Angeles	Mira Costa High	57/75333-00-007	02/28/19	\$ 2,548,471		
Los Angeles Unified	Los Angeles	Venice Senior High	58/64733-00-005*	02/07/20	\$ 720,104		
Greenfield Elementary	Monterey	Mary Chapa Academy	58/66035-00-002	04/08/20	\$ 211,584		
Fullerton Joint Union High	Orange	Fullerton High	58/66514-00-002	06/05/20	\$ 5,828,617		
Beverly Hills Unified	Los Angeles	Beverly Hills High	58/64311-00-005*	08/07/20	\$ 18,131,952		
Saint Helena Unified	Napa	Saint Helena High	58/66290-00-001	08/24/20	\$ 244,756		
Colton Joint Unified	San Bernardino	Colton High	58/67686-00-002	08/24/20	\$ 416,653		
Gustine Unified	Merced	Gustine Elementary	58/73619-00-001	08/26/20	\$ 570,479		
Gustine Unified	Merced	Gustine Elementary	58/73619-00-002	08/26/20	\$ 522,925		
Plumas Unified	Plumas	Quincy Elementary	58/66969-00-003	08/28/20	\$ 2,881,602		
Del Norte County Unified	Del Norte	Margaret Keating Elementary	58/61820-00-002	08/30/20	\$ 177,402		
Del Norte County Unified	Del Norte	Sunset High	58/61820-00-007	08/30/20	\$ 136,277	\$-	

District	County	Site Name	Арр	lication Number	OPS	C Date Received	Estimated State Grant (a)	Financial Hardship (b)	Notification Occurred**
		Summary of Modernization Funding	lota	l (in Dollars)	Į.				
		Estimated State Grant (Column F)	\$	1,783,859,882					
		Financial Hardship (Column G)	\$	36,918,858					
		Total of Estimated State Grant and Financial			[
		Hardship	\$	1,820,778,740					
			Estir	mated State					
		Modernization Funding	Grar	nt	Fina	ncial Hardship			
		Funding Sub-totals	\$	1,753,191,934	\$	36,838,528			
		Facility Hardship - Non-Seismic	\$	10,990,295	\$	80,330			
		Funding Total			\$	1,801,101,087			
		Facility Hardship - Seismic	\$	19,677,653	\$	-			
		· · · · ·							

(a) Represents estimated 60% state share of project including excessive cost grants. Sesimic Mitigation Program projects represents the estimated 50% state share of project. Amounts shown have not been reviewed by OPSC for compliance with all School Facility Program requirements.

(b) Represents estimated financial hardship. Amounts shown have not been reviewed by OPSC for compliance with all School Facility Program requirements.

*Facility Hardship project requesting Seismic Mitigation Program funding.

**School districts have been notified that the Office of Public School Construction will begin processing the district's application in the near future.

District	County	Site Name	Application Number	OPSC Date Received	Estimated State Grant (a)	Requested Loan Amount
West Contra Costa Unified	Contra Costa	De Anza Senior High	55/61796-01-003	09/06/2019	\$ 462,308	\$-
West Contra Costa Unified	Contra Costa	De Anza Senior High	55/61796-01-004	09/06/2019	\$ 1,223,970	\$ -
West Contra Costa Unified	Contra Costa	El Cerrito Senior High	55/61796-02-002	09/06/2019	\$ 1,037,417	\$ -
San Luis Coastal Unified	San Luis Obispo	San Luis Obispo High	59/68809-00-010	09/27/2019	\$ 1,500,000	\$ -
San Luis Coastal Unified	San Luis Obispo	Morro Bay High	59/68809-00-011	09/27/2019	\$ 1,500,000	\$ -
Sonoma Valley Unified	Sonoma	Sonoma Valley High	59/70953-00-003	10/11/2019	\$ 1,500,000	\$ -
Santa Barbara Unified	Santa Barbara	Dos Pueblos High	55/76786-00-004	11/18/2019	\$ 1,700,000	\$ -
Hacienda La Puente Unified	Los Angeles	Los Altos High	59/73445-00-003	11/21/2019	\$ 1,227,681	\$ -
Center Joint Unified	Sacramento	Center High	59/73973-00-004	12/06/2019	\$ 280,817	
Benicia Unified	Solano	Benicia High	55/70524-00-003	12/11/2019	\$ 2,783,347	
Siskiyou Union High	Siskiyou	Mt. Shasta High	59/70466-00-003	12/11/2019	\$ 488,795	\$ -
Los Alamitos Unified	Orange	Los Alamitos High	55/73924-00-002	12/17/2019	\$ 1,172,560	- -
Liberty Union High	Contra Costa	Heritage High	55/61721-00-002	12/20/2019	\$ 1,727,095	\$ -
West Covina Unified	Los Angeles	West Covina High	55/65094-00-005	01/14/2020	\$ 3.000.000	
West Covina Unified	Los Angeles	Edgewood High	55/65094-00-006	01/14/2020	\$ 3,000,000	Ť
Santa Ynez Valley Union High	Santa Barbara	Santa Ynez Valley Union High	55/69328-00-002	02/06/2020	\$ 3,000,000	
John Swett Unified	Contra Costa	John Swett High	59/61697-00-003	02/11/2020	\$ 790,530	
Mission Valley Rop	Alameda	Mission Valley Rocp	59/74021-00-002	02/11/2020	\$ 450,000	·
Davis Joint Unified	Yolo	Davis Senior High	55/72678-00-002	02/18/2020	\$ 3,000,000	\$ -
Davis Joint Unified	Yolo	Davis Senior High	55/72678-00-002	02/18/2020	\$ 3,000,000 \$ 1,683,299	
Davis Joint Unified	Yolo	Davis Senior High	59/72678-00-001	02/18/2020	\$ 1,500,000	\$ - \$ -
Mammoth Unified	Mono	<u> </u>	59/73692-00-001	02/18/2020	+ ,,	
Rocklin Unified		Mammoth High			\$ 1,500,000	
_	Placer	Whitney High	59/75085-00-006	02/18/2020 02/20/2020	\$ 1,500,000 \$ 510,136	\$
Del Norte County Unified	Del Norte	Del Norte High	55/61820-00-001		,	Ť
Del Norte County Unified	Del Norte	Del Norte High	59/61820-00-001	02/20/2020	\$ 177,987	\$
Del Norte County Unified	Del Norte	Del Norte High	59/61820-00-002	02/20/2020	\$ 211,336	\$-
Colton Joint Unified	San Bernardino	Colton High	55/67686-00-001	02/25/2020	\$ 2,820,444	\$-
Banning Unified	Riverside	Banning High	55/66985-00-003	02/27/2020	\$ 3,000,000	
Poway Unified	San Diego	Poway High	55/68296-00-008	02/27/2020	\$ 310,282	
San Luis Coastal Unified	San Luis Obispo		59/68809-00-012	03/02/2020	\$ 1,213,202	
San Luis Coastal Unified		San Luis Obispo High	55/68809-00-002	03/03/2020	\$ 3,000,000	\$ -
Grossmont Union High	San Diego	Mt. Miguel High	59/68130-00-005	03/03/2020	\$ 1,399,749	
San Luis Coastal Unified		Morro Bay High	59/68809-00-013	03/03/2020	\$ 1,437,258	\$ -
Davis Joint Unified	Yolo	Da Vinci Charter School	55/72678-00-004	03/04/2020	\$ 3,000,000	
Porterville Unified	Tulare	Monache High	55/75523-00-006	03/04/2020	\$ 3,000,000	
Hanford Joint Union High	Kings	Sierra Pacific High	55/63925-00-004	03/09/2020	\$ 1,294,928	
Tustin Unified	Orange	Beckman High	55/73643-00-003	03/09/2020	\$ 3,000,000	\$ -
Tustin Unified	Orange	Legacy Magnet Academy	55/73643-00-004	03/09/2020	\$ 3,000,000	
Acalanes Union High	Contra Costa	Las Lomas High	55/61630-00-001	03/10/2020	\$ 1,747,624	
Tahoe-Truckee Unified	Placer	Tahoe-Truckee High	55/66944-00-006	03/11/2020	\$ 1,672,180	
Tahoe-Truckee Unified	Placer	Truckee High School	55/66944-00-007	03/11/2020	\$ 1,956,821	
Tahoe-Truckee Unified	Placer	Truckee High School	55/66944-00-008	03/11/2020	\$ 1,477,954	
San Francisco Unified	San Francisco	Marshall (Thurgood) Academic H	59/68478-27-001	03/12/2020	\$ 1,246,541	
Alhambra Unified	Los Angeles	Mark Keppel High	55/75713-00-003	03/16/2020	\$ 2,201,792	
Fresno Unified	Fresno	Fresno High	55/62166-00-013	03/17/2020	\$ 1,888,000	
Fresno Unified	Fresno	Sunnyside High	55/62166-00-014	03/17/2020	\$ 3,000,000	
Fresno Unified	Fresno	Edison High	55/62166-00-015	03/17/2020	\$ 3,000,000	
Fresno Unified	Fresno	Edison High	55/62166-00-016	03/17/2020	\$ 1,698,775	
Fresno Unified	Fresno	Edison High	55/62166-00-017	03/17/2020	\$ 1,608,404	·
Palm Springs Unified	Riverside	Desert Hot Springs High	55/67173-00-003	03/17/2020	\$ 2,607,547	\$

District	County	Site Name	Application Number	OPSC Date Received	Estimated State Grant (a)	Requested Loan Amount
William S. Hart Union High	Los Angeles	Castaic High	55/65136-00-003	03/18/2020	\$ 461,463	\$-
Center Joint Unified	Sacramento	Center High	55/73973-00-001	03/18/2020	\$ 1,808,660	
Center Joint Unified	Sacramento	Center High	55/73973-00-002	03/18/2020	\$ 2,247,127	\$ -
Center Joint Unified	Sacramento	Center High	55/73973-00-003	03/18/2020	\$ 1,378,144	\$ -
Center Joint Unified	Sacramento	Center High	55/73973-00-004	03/18/2020	\$ 1,856,948	\$ -
Mountain Valley Unified	Trinity	Hayfork High	55/75028-00-002	03/18/2020	\$ 3,000,000	\$ -
Imperial Valley Rop	Imperial	Imperial Valley Rop	59/74401-00-001	03/19/2020	\$ 261,000	\$ -
Porterville Unified	Tulare	Strathmore High	55/75523-00-007	03/20/2020	\$ 3,000,000	\$ -
Klamath-Trinity Joint Unified	Humboldt	Hoopa Valley High	55/62901-00-001	03/23/2020	\$ 3,000,000	\$ -
Folsom-Cordova Unified	Sacramento	Folsom High	55/67330-21-006	03/23/2020	\$ 2,760,820	\$ -
Folsom-Cordova Unified	Sacramento	Folsom High (Old Location - Dnu)	55/67330-21-007	03/23/2020	\$ 3,000,000	\$ -
Northern Humboldt Union High	Humboldt	Arcata High	59/62687-00-007	03/23/2020	\$ 42,933	\$ -
Northern Humboldt Union High	Humboldt	Arcata High	59/62687-00-008	03/23/2020	\$ 1,394,648	\$ -
Downey Unified	Los Angeles	Warren High	55/64451-00-004	03/24/2020	\$ 3,000,000	
Downey Unified	Los Angeles	Warren High	55/64451-00-005	03/24/2020	\$ 3,000,000	\$ -
Downey Unified	Los Angeles	Warren High	55/64451-00-006	03/24/2020	\$ 3,000,000	\$ -
Castro Valley Unified	Alameda	Castro Valley High	55/61150-00-002	03/25/2020	\$ 1,946,644	\$ -
Manteca Unified	San Joaquin	East Union High	55/68593-03-001	03/25/2020	\$ 3.000.000	\$
Nevada Joint Union High	Nevada	Nevada Union High	59/66357-00-002	03/25/2020	\$ 1,163,704	7
Nevada Joint Union High	Nevada	Nevada Union High	59/66357-00-003	03/25/2020	\$ 1,500,000	•
El Monte Union High	Los Angeles	Mountain View High	59/64519-00-008	03/26/2020	\$ 1,406,755	\$ \$
San Juan Unified	Sacramento	Del Campo High	59/67447-00-004	03/26/2020	\$ 908,534	\$ \$
San Juan Unified	Sacramento	Del Campo High	59/67447-00-005	03/26/2020	\$ 1,078,930	\$ -
West Contra Costa Unified	Contra Costa	De Anza Senior High	55/61796-01-005	03/27/2020	\$ 1,348,434	3 - \$ -
West Contra Costa Unified	Contra Costa	El Cerrito Senior High	55/61796-02-003	03/27/2020	\$ 653,042	\$ -
West Contra Costa Unified	Contra Costa	v	55/61796-04-001	03/27/2020	\$ 2,003,776	\$ - \$ -
West Contra Costa Unified	Contra Costa	Pinole Valley High	55/61796-04-001	03/27/2020	\$ 2,003,778	*
West Contra Costa Unified	Contra Costa	Pinole Valley High	55/61796-04-002	03/27/2020		•
		Pinole Valley High		03/27/2020		
Kings Canyon Joint Unified	Fresno	Reedley High	55/62265-00-004		\$ 2,373,375 \$ 2,000,000	•
San Bernardino City Unified	San Bernardino	San Gorgonio High	55/67876-00-004	03/27/2020	\$ 3,000,000	
San Bernardino City Unified	San Bernardino	Pacific High	55/67876-00-005	03/27/2020	\$ 3,000,000	\$ -
Kings Canyon Joint Unified	Fresno	Reedley High	59/62265-00-003	03/27/2020	\$ 288,087	-
Kings Canyon Joint Unified	Fresno	Reedley High	59/62265-00-004	03/27/2020	\$ 429,338	\$ -
San Rafael City High	Marin	Terra Linda High	59/65466-00-002	03/27/2020	\$ 1,351,058	-
Parlier Unified	Fresno	Parlier High	55/62364-00-001	03/30/2020	\$ 1,497,769	\$ -
Centinela Valley Union High	Los Angeles	Hawthorne High	55/64352-00-007	03/30/2020	\$ 1,881,729	
Madera Unified			55/65243-00-008	03/30/2020	\$ 1,087,293	
Nevada Joint Union High	Nevada	Silver Springs Continuation High	55/66357-00-001	03/30/2020	\$ 1,182,648	\$
Geyserville Unified	Sonoma	Geyserville New Tech Academy	55/70706-00-001	03/30/2020	\$ 2,442,567	\$ -
Williams Unified	Colusa	Williams High	59/61622-00-002	03/30/2020	\$ 1,500,000	\$
Kings Canyon Joint Unified	Fresno	Reedley High	59/62265-00-005	03/30/2020	\$ 237,004	\$-
Santa Ana Unified	Orange	Valley High	55/66670-00-005	03/31/2020	\$ 3,000,000	\$
Santa Ana Unified	Orange	Segerstrom High	55/66670-00-006	03/31/2020	\$ 3,000,000	\$ -
Lodi Unified	San Joaquin	Bear Creek High	55/68585-00-003	03/31/2020	\$ 1,834,512	\$ -
Ripon Unified	San Joaquin	Ripon High	55/68650-00-001	03/31/2020	\$ 1,582,695	\$ -
Lucia Mar Unified	San Luis Obispo	Arroyo Grande High	55/68759-00-005	03/31/2020	\$ 1,756,962	\$ -
Lucia Mar Unified	San Luis Obispo	Nipomo High	55/68759-00-006	03/31/2020	\$ 613,177	\$ -
Lucia Mar Unified	San Luis Obispo	Arroyo Grande High	55/68759-00-007	03/31/2020	\$ 613,177	\$ -
Santa Ana Unified	Orange	Saddleback High	59/66670-00-008	03/31/2020	\$ 1,500,000	\$ -
Santa Ana Unified	Orange	Century High	59/66670-00-009	03/31/2020	\$ 1,347,478	\$ -
Atascadero Unified	San Luis Obispo	Atascadero High	59/68700-00-003	03/31/2020	\$ 919,970	\$ -

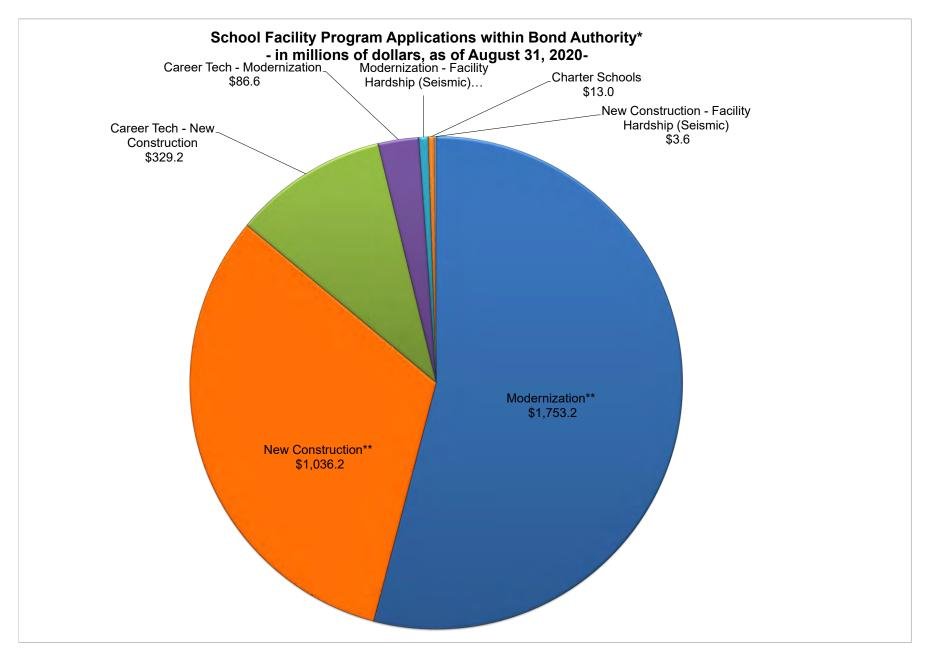
District	County	Site Name	Application Number	OPSC Date Received	Estimated State Grant (a)	Requested Loan Amount
Kern High	Kern	Arvin High	55/63529-00-020	04/01/2020	\$ 2,080,999	\$-
Corona-Norco Unified	Riverside	Eleanor Roosevelt High	55/67033-00-002	04/01/2020	\$ 1,833,277	
Corona-Norco Unified	Riverside	Roosevelt High	55/67033-00-003	04/01/2020	\$ 1,787,158	\$ -
Atascadero Unified	San Luis Obispo	Atascadero High	55/68700-00-002	04/01/2020	\$ 2,180,967	\$-
Atascadero Unified	San Luis Obispo	Atascadero High	55/68700-00-003	04/01/2020	\$ 532,386	\$ -
Modesto City High	Stanislaus	Grace M. Davis High	55/71175-00-005	04/01/2020	\$ 1,501,533	\$ -
Modesto City High	Stanislaus	Modesto High	55/71175-00-006	04/01/2020	\$ 1,164,130	\$ -
Kings Canyon Joint Unified	Fresno	Reedley High	59/62265-00-006	04/01/2020	\$ 1,243,278	\$ -
San Diego Unified	San Diego	La Jolla Senior High	59/68338-00-023	04/01/2020	\$ 744,868	
San Diego Unified	San Diego	Serra Senior High	59/68338-00-024	04/01/2020	\$ 1,329,613	\$ -
San Diego Unified	San Diego	San Diego Science And Technology	59/68338-00-025	04/01/2020	\$ 1,440,629	\$ -
San Diego Unified	San Diego	Mission Bay Senior High	59/68338-00-026	04/01/2020	\$ 1,500,000	\$ -
San Diego Unified	San Diego	Hoover Senior High	59/68338-00-027	04/01/2020	\$ 1,418,508	\$ -
San Diego Unified	San Diego	Lincoln High School	59/68338-00-028	04/01/2020	\$ 636,004	\$ -
San Diego Unified	San Diego	Mira Mesa Senior High	59/68338-00-029	04/01/2020	\$ 948,999	\$ -
San Diego Unified	San Diego	Lincoln High School	59/68338-00-030	04/01/2020	\$ 619,549	7
San Diego Unified	San Diego	University City High	59/68338-00-031	04/01/2020	\$ 1,500,000	
San Diego Unified	San Diego	Hoover Senior High	59/68338-00-032	04/01/2020	\$ 523,002	\$
San Diego Unified	San Diego	Hoover Senior High	59/68338-00-033	04/01/2020	\$ 1,027,130	
San Diego Unified	San Diego	Crawford Senior High	59/68338-00-034	04/01/2020	\$ 1,251,938	
	U	Clairemont Senior High	59/68338-00-035	04/01/2020	\$ 1,251,938	
San Diego Unified	San Diego	<u> </u>		1	* / / / / / / / / / / / / / / / / / / /	
San Diego Unified	San Diego	Kearny Sct	59/68338-00-036	04/01/2020	\$ 1,498,092	\$
San Diego Unified	San Diego	Serra Senior High	59/68338-08-001	04/01/2020	\$ 1,490,195	
Santa Cruz City High	Santa Cruz	Soquel High	59/69823-00-003	04/01/2020	\$ 372,071	·
Modesto City High	Stanislaus	Fred C. Beyer High	59/71175-00-002	04/01/2020	\$ 277,049	\$
Rowland Unified	Los Angeles	John A. Rowland High	59/73452-00-007	04/01/2020	\$ 510,800	\$-
Rowland Unified	Los Angeles	Nogales High	59/73452-00-008	04/01/2020	\$ 258,200	
Abc Unified	Los Angeles	Artesia High	55/64212-00-001	04/02/2020	\$ 2,673,655	\$ -
Torrance Unified	Los Angeles	North High	55/65060-00-007	04/02/2020	\$ 3,000,000	
Torrance Unified	Los Angeles	West High	55/65060-00-008	04/02/2020	\$ 3,000,000	\$ -
Moreno Valley Unified	Riverside	March Mountain (Cont.)	59/67124-00-001	04/02/2020	\$ 637,584	
Liberty Union High	Contra Costa	Freedom High	55/61721-00-003	04/03/2020	\$ 1,166,863	
Lynwood Unified	Los Angeles	Marco Antonio Firebaugh High	55/64774-00-001	04/03/2020	\$ 600,000	
Le Grand Union High	Merced	Le Grand High	55/65730-00-001	04/03/2020	\$ 4,027,111	\$ 2,009,748
Anaheim Union High	Orange	Magnolia High	55/66431-05-001	04/03/2020	\$ 1,316,065	\$ -
Moreno Valley Unified	Riverside	Moreno Valley High	55/67124-00-004	04/03/2020	\$ 1,858,410	\$-
Moreno Valley Unified	Riverside	Vista Del Lago High	55/67124-00-005	04/03/2020	\$ 2,800,000	\$ -
Moreno Valley Unified	Riverside	Vista Del Lago High	55/67124-00-006	04/03/2020	\$ 2,957,959	\$ -
Riverside Unified	Riverside	Riverside Stem Academy	55/67215-00-002	04/03/2020	\$ 3,000,000	\$ -
Elk Grove Unified	Sacramento	Elk Grove High	55/67314-00-013	04/03/2020	\$ 2,429,961	\$ -
Elk Grove Unified	Sacramento	Pleasant Grove High	55/67314-00-014	04/03/2020	\$ 935,792	\$ -
Santa Rosa High	Sonoma	Santa Rosa High	55/70920-00-004	04/03/2020	\$ 1,243,957	
Caruthers Unified	Fresno	Caruthers High	55/75598-00-002	04/03/2020	\$ 611,148	
Santa Barbara Unified	Santa Barbara	Santa Barbara Senior High	55/76786-00-005	04/03/2020	\$ 2,324,701	\$ -
Oakland Unified	Alameda	Fremont High	59/61259-00-004	04/03/2020	\$ 1,500,000	
Glendale Unified	Los Angeles	Hoover (Herbert) Senior High	59/64568-00-003	04/03/2020	\$ 303,570	
Lynwood Unified	Los Angeles	Lynwood Jr. High	59/64774-00-003	04/03/2020	\$ 675,000	\$ -
Le Grand Union High	Merced	Le Grand High	59/65730-00-001	04/03/2020	\$ 1,877,178	\$
Anaheim Union High	Orange	Katella High	59/66431-02-001	04/03/2020	\$ 1,178,380	
			59/67124-00-002	04/03/2020		
Moreno Valley Unified	Riverside	Moreno Valley High		1		
San Dieguito Union High	San Diego	La Costa Canyon High	59/68346-00-002	04/03/2020	\$ 858,291	φ -

District	County	Site Name	Application Number	OPSC Date Received	Estimated State Grant (a)	Requested Loan Amount
San Dieguito Union High	San Diego	Torrey Pines High	59/68346-00-003	04/03/2020	\$ 1,041,747	\$ -
Caruthers Unified	Fresno	Caruthers High	59/75598-00-001	04/03/2020	\$ 161,628	
Washington Unified	Fresno	Washington High	59/76778-00-002	04/03/2020	\$ 1,011,868	\$ 505,934
Glenn County Office Of Education	Glenn	Orland Community	55/10116-00-001	04/06/2020	\$ 880,923	\$ -
Imperial Unified	Imperial	Imperial High	55/63164-00-003	04/06/2020	\$ 3,000,000	\$ -
Imperial Unified	Imperial	Imperial High	55/63164-00-004	04/06/2020	\$ 2,309,680	\$ -
Centinela Valley Union High	Los Angeles	Hawthorne High	55/64352-00-008	04/06/2020	\$ 3,000,000	\$ -
Centinela Valley Union High	Los Angeles	Hawthorne High	55/64352-00-009	04/06/2020	\$ 1,393,286	\$ -
Palo Verde Unified	Riverside	Palo Verde High	55/67181-00-001	04/06/2020	\$ 3,000,000	\$ -
Esparto Unified	Yolo	Esparto High	55/72686-00-002	04/06/2020	\$ 1,140,821	\$ -
Esparto Unified	Yolo	Esparto High	55/72686-00-003	04/06/2020	\$ 1,225,747	\$ -
Esparto Unified	Yolo	Esparto High	55/72686-00-004	04/06/2020	\$ 1,225,224	\$ -
Mendota Unified	Fresno	Mendota High	55/75127-00-002	04/06/2020	\$ 297,972	\$ -
Jurupa Unified	Riverside	Rubidoux High	59/67090-00-005	04/06/2020	\$ 122,769	\$ -
Jurupa Unified	Riverside	Jurupa Valley High	59/67090-00-006	04/06/2020	\$ 62,830	\$ -
Jurupa Unified	Riverside	Jurupa Valley High	59/67090-00-007	04/06/2020	\$ 77,576	\$ -
Santa Paula Unified	Ventura	Santa Paula Union High	59/76828-00-002	04/06/2020	\$ 832,697	\$ -
Kelseyville Unified	Lake	Kelseyville High	55/64014-00-002	04/07/2020	\$ 3,000,000	\$ -
Siskiyou Union High	Siskiyou	Mt. Shasta High	55/70466-00-004	04/07/2020	\$ 257,615	
Natomas Unified	Sacramento	Natomas High	55/75283-00-001	04/07/2020	\$ 2,109,740	
Dinuba Unified	Tulare	Dinuba High	55/75531-00-006	04/07/2020	\$ 6,000,000	\$ 3,000,000
Dinuba Unified	Tulare	Dinuba High	55/75531-00-007	04/07/2020	\$ 6,000,000	\$ 3,000,000
Moreno Valley Unified	Riverside	Canyon Springs High	59/67124-00-003	04/07/2020	\$ 1,108,918	\$ -
Natomas Unified	Sacramento	Inderkum High	55/75283-00-002	04/08/2020	\$ 3,000,000	\$ \$
Selma Unified	Fresno	Selma High	55/62430-00-001	04/10/2020	\$ 3,000,000	\$ -
Selma Unified	Fresno	Selma High	55/62430-00-002	04/10/2020	, , ,	3 - \$ -
Selma Unified	Fresno	Selma High	55/62430-00-003	04/10/2020	\$ 3,000,000	\$
Morgan Hill Unified	Santa Clara	Ann Sobrato High	55/69583-00-003	04/10/2020	\$ 3,000,000	
Morgan Hill Unified	Santa Clara	Ann Sobrato High	55/69583-00-004	04/10/2020	\$ 3,000,000	
Anderson Union High	Shasta	Anderson High	55/69856-00-001	04/13/2020	\$ 5,000,000	
Sequoia Union High	San Mateo	Carlmont High	59/69062-00-002	04/15/2020	\$ 1,500,000	, -
Long Beach Unified		Jordan High	55/64725-00-009	04/17/2020	\$ 3,000,000	\$ - \$ -
San Bernardino City Unified	Los Angeles San Bernardino		59/67876-00-003	04/22/2020		•
		Indian Springs High		04/22/2020	• ,	*
Farmersville Unified Ventura Unified	Tulare	Farmersville High	55/75325-00-003 59/72652-00-001	05/06/2020	\$ 1,923,339	Ψ t
	Ventura	Ventura High			\$ 1,243,874 \$ 700,547	
Ventura Unified	Ventura	Ventura High	59/72652-00-002	05/06/2020	\$ 762,547	\$ - \$ -
Ventura Unified	Ventura	Ventura High	59/72652-00-003	05/06/2020	\$ 777,650 \$ 1,050,500	•
Ventura Unified	Ventura	Buena High	59/72652-00-004	05/06/2020	\$ 1,050,526	<u>-</u>
Monterey Peninsula Unified	Monterey	Marina High	59/66092-00-004	05/07/2020	\$ 1,317,678	\$ -
Monterey Peninsula Unified	Monterey	Marina High	59/66092-00-005	05/07/2020	\$ 814,710	
Pierce Joint Unified	Colusa	Pierce High	55/61614-00-002	05/29/2020	\$ 1,328,728	\$ -
Chico Unified	Butte	Pleasant Valley Senior High	55/61424-00-008	06/02/2020	\$ 731,544	
Chico Unified	Butte	Pleasant Valley Senior High	55/61424-00-010	06/02/2020	\$ 1,974,856	\$ -
Long Beach Unified	Los Angeles	Millikan Senior High	55/64725-05-004	06/02/2020	\$ -	\$ -
Chico Unified	Butte	Pleasant Valley Senior High	59/61424-00-012	06/02/2020	\$ 1,215,147	\$ -
Chico Unified	Butte	Pleasant Valley Senior High	59/61424-00-013	06/02/2020	\$ 1,500,000	
Long Beach Unified	Los Angeles	Browning High School	55/64725-05-003	06/04/2020	\$ 1,583,939	\$
Wheatland Union High	Yuba	Wheatland Union High	55/72769-00-002	06/04/2020	\$ 6,000,000	\$ 3,000,000
Chico Unified	Butte	Inspire School Of Arts And Sciences	55/61424-00-009	06/08/2020	\$ 919,079	\$
Firebaugh-Las Deltas Unified	Fresno	Firebaugh High	59/73809-00-004	06/11/2020	\$ 3,000,000	
Patterson Joint Unified	Stanislaus	Patterson High	55/71217-00-003	06/16/2020	\$ 2,999,965	\$ -

District	County	Site Name	Application Number	OPSC Date Received	Estimated State Grant (a)	Requested Loan Amount
Shoreline Unified	Marin	Tomales High	55/73361-00-001	06/16/2020	\$ 5,684,577	
Vista Unified	San Diego	Vista High	55/68452-00-004	06/22/2020	\$ 3,000,000	\$ -
Vista Unified	San Diego	Rancho Buena Vista High	55/68452-00-005	06/22/2020	\$ 1,374,914	\$ -
Vista Unified	San Diego	Rancho Buena Vista High	55/68452-00-006	06/22/2020	\$ 1,374,914	\$ -
Napa Valley Unified	Napa	Vintage High	55/66266-00-007	06/23/2020	\$ 3,000,000	\$ -
Napa Valley Unified	Napa	Vintage High	55/66266-00-008	06/23/2020	\$ 1,849,612	\$ -
Wiseburn Unified	Los Angeles	Da Vinci Science	55/76869-00-005	06/24/2020	\$ 1,193,841	\$ -
Wiseburn Unified	Los Angeles	Da Vinci Communications High	55/76869-00-006	06/24/2020	\$ 309,485	\$ -
Wiseburn Unified	Los Angeles	Da Vinci Communications High	55/76869-00-007	06/24/2020	\$ 110,835	\$ -
Wiseburn Unified	Los Angeles	Da Vinci Science	55/76869-00-008	06/24/2020	\$ 499,080	\$ -
Compton Unified	Los Angeles	Compton High	55/73437-00-004	06/25/2020	\$ 3,000,000	\$ -
Compton Unified	Los Angeles	Compton High	55/73437-00-005	06/25/2020	\$ 2,384,231	\$ -
Compton Unified	Los Angeles	Compton High	55/73437-00-006	06/25/2020	\$ 624,052	\$ -
Delhi Unified	Merced	Delhi High	55/75366-00-001	06/25/2020	\$ 3,000,000	\$ -
South Monterey County High	Monterey	King City High	55/66068-00-002	06/26/2020	\$ 3,000,000	
Pleasanton Unified	Alameda	Foothill High	55/75101-00-007	06/26/2020	\$ 3,000,000	
Pleasanton Unified	Alameda	Foothill High	55/75101-00-008	06/26/2020	\$ 3,000,000	
Sacramento City Unified	Sacramento	Rosemont High	55/67439-00-002	06/29/2020	\$ 1,250,000	\$ -
Santa Maria Joint Union High	Santa Barbara	Cte Center/ag Farm	55/69310-00-005	06/29/2020	\$ 1,466,944	\$ -
Santa Maria Joint Union High	Santa Barbara	Cte Center/ag Farm	55/69310-00-006	06/29/2020	\$ 1,074,691	- -
Santa Maria Joint Union High	Santa Barbara	Cte Center/ag Farm	55/69310-00-007	06/29/2020	\$ 1,149,639	\$ -
Campbell Union High	Santa Clara	Leigh High	55/69401-00-013	06/29/2020	\$ 4,795,778	\$ 2,397,889
Campbell Union High	Santa Clara	Westmont High	55/69401-00-014	06/29/2020	\$ 4,945,044	\$ 2,472,522
Campbell Union High	Santa Clara	Prospect High	55/69401-00-015	06/29/2020	\$ 4,910,313	\$ 2,455,157
Dixon Unified	Solano	Dixon High	55/70532-00-003	06/29/2020	\$ 1,126,440	, , ,
Waterford Unified	Stanislaus	Waterford High	55/75572-00-002	06/29/2020	\$ 166,699	÷ \$ -
Santa Maria Joint Union High	Santa Barbara	Righetti (Ernest) High	59/69310-00-005	06/29/2020	\$ 741,660	*
Santa Maria Joint Union High	Santa Barbara	Righetti (Ernest) High	59/69310-00-006	06/29/2020	\$ 1,500,000	÷ \$ -
Santa Maria Joint Union High	Santa Barbara	Santa Maria High	59/69310-00-007	06/29/2020	\$ 1,293,265	\$ -
Santa Maria Joint Union High	Santa Barbara	Santa Maria High	59/69310-00-008	06/29/2020	\$ 1,387,276	÷ \$ -
Los Angeles Unified	Los Angeles	Grant (Ulysses S.) Senior High	55/64733-00-029	06/30/2020	\$ 2,842,443	T
Los Angeles Unified	Los Angeles	Boyle Heights Stem High	55/64733-00-030	06/30/2020	\$ 2,068,338	÷ \$ -
Los Angeles Unified	Los Angeles	Sherman Oaks Center For Enriched Stud		06/30/2020	\$ 1,454,675	*
Los Angeles Unified	Los Angeles	Sherman Oaks Center For Enriched Stud		06/30/2020	\$ 1,602,168	\$ -
Simi Valley Unified	Ventura	Santa Susana High	55/72603-00-003	06/30/2020	\$ 3,000,000	
Dublin Unified	Alameda	Dublin High	55/75093-00-002	06/30/2020	\$ 265,505	\$ \$
Dublin Unified	Alameda	Dublin High	55/75093-00-003	06/30/2020	\$ 312,724	\$ -
Rocklin Unified	Placer	Rocklin High	59/75085-00-007	06/30/2020	\$ 1,500,000	\$ -
Val Verde Unified	Riverside	Rancho Verde High	59/75242-00-001	06/30/2020	\$ 224,132	·
Total				00,00,2020	\$ 415,783,014	

Summary of CTE Funding	Total	(in Dollars)
New Construction	\$	329,152,965
Modernization	\$	86,630,049
Total CTEFP	\$	415,783,014

* OPSC has not yet reviewed the total grant requested and the total number of projects may exceed available bond authority. Placement on this list does not confirm funding.



*The projects on this report only represents completed applications that are awaiting Office of Public School Construction (OPSC) processing and scheduling to the State Allocation Board. It does not reflect the OPSC's complete workload or guarantee the project is within available bond authority.

** Includes Facility Hardship Non-Seismic applications.

This list includes future workload that is identified as:

- Pending reflects workload that has been processed by OPSC but awaiting further information/documentation from the district.

- Reviewing reflects currently being processed by OPSC.

INFORMATION ITEM

FULL-DAY KINDERGARTEN FACILITIES GRANT PROGRAM (as of August 31, 2020)

The applications on this list represent Full-Day Kindergarten Facilities Grant Program projects in date order received through July 31, 2020. These applications have been received and are currently being reviewed by the Office of Public School Construction.

Published monthly in the SAB Agenda.

This report is also located on the OPSC Website

			OPSC Date			Financial	Estimated SAB
· · · · · · · · · · · · · · · · · · ·							Date
							TBD
							TBD
							TBD
	Neal Dow Elementary	II					TBD
							TBD
Butte		70/61424-00-012					TBD
Butte	Hooker Oak Elementary	70/61424-00-013		\$	1,251,446		TBD
Contra Costa	John Muir Elementary			\$			TBD
Contra Costa	Wilson Elementary	70/61796-00-001	5/29/2019	\$	1,251,446		TBD
Fresno	Marshall Elementary	70/62158-00-003	5/30/2019	\$	2,920,041	TBD	TBD
Fresno	Malaga Elementary	70/62158-00-004	5/30/2019	\$	834,298	TBD	TBD
Fresno	Addams Elementary	70/62166-00-006	5/9/2019	\$	834,298	TBD	TBD
Fresno	Del Mar Elementary	70/62166-00-007	5/9/2019			TBD	TBD
	,					TBD	TBD
	,						TBD
							TBD
							TBD
							TBD
							TBD
							TBD
							1
							TBD
							TBD
							TBD
							TBD
							TBD
							TBD
Imperial							TBD
Imperial				\$			TBD
Imperial	Harding Elementary	70/63123-00-006	5/15/2019	\$	834,298	TBD	TBD
Kern	Morningside Elementary	70/63404-00-006	5/9/2019	\$	834,298	TBD	TBD
Kern	Terrace Elementary	70/63404-00-007	5/9/2019	\$	417,149	TBD	TBD
Kern	Princeton Street Elementary	70/63404-00-008	5/9/2019	\$	417,149	TBD	TBD
Kern		70/63503-00-002	5/15/2019			TBD	TBD
						TBD	TBD
							TBD
							TBD
							TBD
							TBD
							TBD
							TBD
							TBD
							TBD
					, ,		TBD
							TBD
u							TBD
Kings	Kit Carson Elementary	70/63958-00-002	5/1/2019	\$	424,609	TBD	TBD
		70/64709-00-002					TBD
		70/64709-00-003		\$			TBD
Los Angeles		70/64709-00-004		\$			TBD
Los Angeles	Carver Elementary	70/64964-00-001	5/30/2019	\$	834,298	TBD	TBD
Los Angeles	Valentine Elementary	70/64964-00-002	5/30/2019	\$	834,298	TBD	TBD
Los Angeles	Pinetree Community	70/65045-00-010	5/9/2019	\$	2,085,744	TBD	TBD
		70/65045-00-011					TBD
							TBD
Los Angeles	Leona Cox Community	70/65045-00-013	5/9/2019	\$	1,251,446	TBD	тв 347
	Contra CostaContra CostaFresnoKernalKernKolgsLos AngelesLos Ange	Butte Emma Wilson Elementary Butte Marigold Elementary Butte Neal Dow Elementary Butte Neal Dow Elementary Butte Rosedale Elementary Butte Rosedale Elementary Butte Rosedale Elementary Contra Costa John Muir Elementary Contra Costa Wilson Elementary Fresno Marshall Elementary Fresno Malaga Elementary Fresno Del Mar Elementary Fresno Lone Star Elementary Fresno Lone Star Elementary Fresno Malison Elementary Fresno Malison Elementary Fresno Madison Elementary Fresno Cortra Rosevett Elementary Fresno Garfield Elementary Fresno Garfield Elementary Fresno Garfield Elementary Fresno	Butte Emma Wilson Elementary 70/61424-00-007 Butte Marigold Elementary 70/61424-00-008 Butte Neal Dow Elementary 70/61424-00-010 Butte Neal Dow Elementary 70/61424-00-011 Butte Reira View Elementary 70/61424-00-012 Butte Rosedale Elementary 70/61424-00-013 Contra Costa John Muir Elementary 70/61739-00-002 Contra Costa John Muir Elementary 70/62158-00-003 Fresno Marshall Elementary 70/62166-00-007 Fresno Del Mar Elementary 70/62166-00-007 Fresno Lone Star Elementary 70/62166-00-008 Fresno Lone Star Elementary 70/62414-00-006 Fresno Lonco Elementary 70/62414-00-006 Fresno Madison Elementary 70/62414-00-008 Fresno John Wash Elementary 70/62414-00-008 Fresno Andrew Jackson Elementary 70/62430-00-011 Fresno Theodore Roosevelt Elementary 70/62430-00-011 Fresno Indianola Elementary 70/63432-00-0	County Site Name Application Number Received Bute Memanus Elementary 706/124-00-007 5/30/2019 Butte Memanus Elementary 706/124-00-008 5/30/2019 Butte Nearous Elementary 706/124-00-010 5/30/2019 Butte Nearous Elementary 706/124-00-010 5/30/2019 Butte Rosedale Elementary 706/124-00-012 5/30/2019 Dotte Contra Costa John Muir Elementary 706/124-00-012 5/30/2019 Contra Costa Wilson Elementary 706/124-00-012 5/30/2019 Fresno Marahal Elementary 706/2158-00-004 5/9/2019 Fresno Marahal Elementary 706/2166-00-006 5/9/2019 Fresno Loco Bar Elementary 706/2166-00-006 5/9/2019 Fresno Lincoln Elementary 706/2166-00-006 5/9/2019 Fresno Lincoln Elementary 706/216-00-006 5/9/2019 Fresno Lincoln Elementary 706/214-00-006 5/9/2019 Fresno John Wash Elementary 706/2	County Site Name Application Number Received Butte Emma Wison Elementary 7061424-00-007 5/30/2019 \$ Butte Margod Elementary 7061424-00-010 5/30/2019 \$ Butte Neal Dow Elementary 7061424-00-011 5/30/2019 \$ Butte Readed Elementary 7061424-00-011 5/30/2019 \$ Butte Rosedale Elementary 7061424-00-011 5/30/2019 \$ Contra Costa John Muir Elementary 7061424-00-011 5/30/2019 \$ Contra Costa Wilson Elementary 70612165-00-001 5/30/2019 \$ Fresno Mataga Elementary 7062165-00-006 5/9/2019 \$ Fresno Del Mar Elementary 7062165-00-006 5/9/2019 \$ Fresno Lone Star Elementary 706216-00-008 5/9/2019 \$ Fresno Lone Star Elementary 7062414-00-008 5/2/20219 \$ Fresno Lone Star Elementary 7062414-00-008 5/2/2/2019 \$	County Site Name Application Number Received Grant (a) Butte Emma Wison Elementary 706/1424-00-008 5/30/2019 \$ 1251,446 Butte Marajot Elementary 706/1424-00-010 5/30/2019 \$ 1868,595 Butte Neal Dow Elementary 706/1424-00-010 5/30/2019 \$ 141,149 Butte Size Ow Elementary 706/1424-00-011 5/30/2019 \$ 1251,446 Butte Rosedale Elementary 706/1424-00-012 5/30/2019 \$ 1251,446 Contra Costa Uson Maria Elementary 706/1739-00-002 5/30/2019 \$ 2252,041 Fresno Marshall Elementary 706/1739-00-006 5/30/2019 \$ 2252,041 Fresno Marshall Elementary 706/2186-00-006 5/30/2019 \$ 1251,446 Fresno Marshall Elementary 706/2186-00-006 5/30/2019 \$ 1251,446 Fresno Lincoin Elementary 706/218-00-006 5/30/2019 \$ 1251,446 Fresno Lincoin Elementary 706/	County Site Name Application Number Received Grant (a) Hardship (b) Bute Memanus Elementary 7061424-00-007 \$5020219 \$1.568.556 TBD Bute Margod Elementary 7061424-00-008 \$5302019 \$1.568.556 TBD Bute Neal Dow Elementary 7061424-00-011 \$5302019 \$1.521.446 TBD Bute Siara View Elementary 7061424-00-012 \$5302019 \$1.521.446 TBD Bute Rosedale Elementary 7061424-00-013 \$302019 \$1.251.446 TBD Contra Costa John Mur Elementary 7061734-00-013 \$302019 \$1.251.446 TBD Contra Costa Marshall Elementary 7062156-00-001 \$2320.041 TBD Fresno Marshall Elementary 7062156-00-001 \$202019 \$1.251.446 TBD Fresno Marshall Elementary 7062156-00-001 \$202019 \$1.821.446 TBD Fresno Marshall Elementary 7062156-00-001 \$202019 \$1.843.288 TBD

				OPSC Date	Est	timated State	Financial	Estimated SAB
District	County	Site Name	Application Number	Received		Grant (a)	Hardship (b)	Date
Sulphur Springs Union	Los Angeles	Canyon Springs Community	70/65045-00-014	5/9/2019	\$	1,251,446	TBD	TBD
Sulphur Springs Union	Los Angeles	Mint Canyon Community	70/65045-00-015	5/9/2019	\$	1,251,446	TBD	TBD
Sulphur Springs Union	Los Angeles	Fair Oaks Ranch Community	70/65045-00-016	5/9/2019	\$	2,920,041	TBD	TBD
Sulphur Springs Union	Los Angeles	Golden Oak Community	70/65045-00-017	5/9/2019	\$	1,251,446	TBD	TBD
San Rafael City Schools	Marin	San Padro Elementary	70/65458-00-002	5/2/2019	\$	1,668,595	TBD	TBD
Alisal Union	Monterey	Cesar E. Chavez Elementary	70/65961-00-010	5/8/2019	\$	1,251,446	TBD	TBD
Alisal Union	Monterey	Creekside Elementary	70/65961-00-011	5/8/2019	\$	1,251,446	TBD	TBD
Alisal Union	Monterey	Virginia Rocca Barton Elementary	70/65961-00-012	5/8/2019	\$	1,251,446	TBD	TBD
Alisal Union	Monterey	Dr. Martin Luther King Jr Academy	70/65961-00-013	5/8/2019	\$	834,298	TBD	TBD
Alisal Union	Monterey	John E. Steinbeck Elementary	70/65961-00-014	5/8/2019	\$	834,298	TBD	TBD
Alisal Union	Monterey	Monte Bella Elementary	70/65961-00-015	5/8/2019	\$	417,149	TBD	TBD
Alisal Union	Monterey	Alisal Community	70/65961-00-016	5/8/2019	\$	417,149	TBD	TBD
Chualar Union Elementary	Monterey	Chualar Elementary	70/65995-00-001	5/28/2019	\$	841,758	TBD	TBD
Salinas City Elementary	Monterey	University Park Elementary	70/66142-00-001	5/22/2019	\$	2,085,744	TBD	TBD
Salinas City Elementary	Monterey	Henry F. Kammann Elementary	70/66142-00-002	5/22/2019	\$	1,668,595	TBD	TBD
Salinas City Elementary	Monterey	Los Padres Elementary	70/66142-00-003	5/22/2019	\$	1,668,595	TBD	TBD
Salinas City Elementary	Monterey	Mission Park Elementary	70/66142-00-004	5/22/2019	\$	1,668,595	TBD	TBD
Salinas City Elementary	Monterey	Monterey Park Elementary	70/66142-00-005	5/22/2019	\$	1,251,446	TBD	TBD
Centralia Elementary	Orange	Los Coyotes Elementary	70/66472-00-006	5/9/2019	\$	417,149	TBD	TBD
Centralia Elementary	Orange	Raymond Temple Elementary	70/66472-00-007	5/9/2019	\$	1,251,446	TBD	TBD
Centralia Elementary	Orange	George B. Miller Elementary	70/66472-00-007	5/9/2019	ب \$	417,149	TBD	TBD
Centralia Elementary		Dysinger Elementary	70/66472-00-008	5/9/2019	\$	417,149	TBD	TBD
· · · · ·	Orange						TBD	TBD
Centralia Elementary	Orange	San Marino Elementary	70/66472-00-010	5/9/2019	\$	417,149		1
Santa Ana Unified	Orange	George Washington Elementary	70/66670-00-015	5/1/2019	\$	2,502,893	TBD	TBD
Santa Ana Unified	Orange	Dr. Martin Luther King Jr Elementary	70/66670-00-016	5/1/2019	\$	417,149	TBD	TBD
Santa Ana Unified	Orange	Thomas A. Edison Elementary	70/66670-00-017	5/1/2019	\$	1,668,595	TBD	TBD
Santa Ana Unified	Orange	John Muir Fundamental Elementary	70/66670-00-018	5/1/2019	\$	834,298	TBD	TBD
Santa Ana Unified	Orange	Pio Pico Elementary	70/66670-00-019	5/1/2019	\$	834,298	TBD	TBD
Santa Ana Unified	Orange	Jim Thorpe Fundamental Elementary	70/66670-00-020	5/1/2019	\$	1,251,446	TBD	TBD
Santa Ana Unified	Orange	Walker Elementary	70/66670-00-021	5/1/2019	\$	417,149	TBD	TBD
Santa Ana Unified	Orange	James A. Garfield Elementary	70/66670-00-022	5/1/2019	\$	1,251,446	TBD	TBD
Santa Ana Unified	Orange	Greenville Fundamental Elementary	70/66670-00-023	5/1/2019	\$	1,668,595	TBD	TBD
Santa Ana Unified	Orange	Abraham Lincoln Elementary	70/66670-00-024	5/1/2019	\$	1,668,595	TBD	TBD
Santa Ana Unified	Orange	Monte Vista Elementary	70/66670-00-025	5/1/2019	\$	834,298	TBD	TBD
Santa Ana Unified	Orange	Theodore Roosevelt Elementary	70/66670-00-026	5/1/2019	\$	834,298	TBD	TBD
Santa Ana Unified	Orange	Sepulveda Elementary	70/66670-00-027	5/1/2019	\$	417,149	TBD	TBD
Santa Ana Unified	Orange	Woodrow Wilson Elementary	70/66670-00-028	5/1/2019	\$	834,298	TBD	TBD
Alvord Unified	Riverside	Valley View Elementary	70/66977-00-014	5/1/2019	\$	1,251,446	TBD	TBD
Alvord Unified	Riverside	Foothill Elementary	70/66977-00-015	5/1/2019	\$	1,251,446	TBD	TBD
Alvord Unified	Riverside	Mcauliffe Elementary	70/66977-00-016	5/1/2019	\$	1,668,595	TBD	TBD
Alvord Unified	Riverside	Promendade Elementary	70/66977-00-017	5/1/2019	\$	1,251,446	TBD	TBD
Alvord Unified	Riverside	Terrace Elementary	70/66977-00-018	5/1/2019	\$	1,668,595	TBD	TBD
Alvord Unified	Riverside	Orrenmaa Elementary	70/66977-00-019	5/1/2019	\$	834,298	TBD	TBD
Alvord Unified	Riverside	Myra Linn Elementary	70/66977-00-020	5/1/2019	\$	834,298	TBD	TBD
		Rosemary Kennedy Elementary	70/66977-00-020	5/1/2019		834,298	TBD	TBD
Alvord Unified	Riverside				\$			
Alvord Unified	Riverside	Arlanza Elementary	70/66977-00-022	5/1/2019	\$	834,298	TBD	TBD
Alvord Unified	Riverside	Collett Elementary	70/66977-00-023	5/1/2019	\$	1,251,446	TBD	TBD
Alvord Unified	Riverside	Lake Hills Elementary	70/66977-00-024	5/1/2019	\$	1,251,446	TBD	TBD
Alvord Unified	Riverside	La Granada Elementary	70/66977-00-025	5/1/2019	\$	1,251,446	TBD	TBD
Alvord Unified	Riverside	Twinhill Elementary	70/66977-00-026	5/1/2019	\$	834,298	TBD	TBD
Desert Sands Unified	Riverside	Kennedy Elementary	70/67058-00-001	5/23/2019	\$	620,850	TBD	TBD
Moreno Valley Unified	Riverside	Butterfield Elementary	70/67124-00-009	5/30/2019	\$	1,251,446	TBD	TBD
Moreno Valley Unified	Riverside	Honey Hollow Elementary	70/67124-00-010	5/30/2019	\$	1,251,446	TBD	TBD
Moreno Valley Unified	Riverside	North Ridge Elementary	70/67124-00-011	5/30/2019	\$	1,251,446	TBD	TBD
Moreno Valley Unified	Riverside	Ridge Crest Elementary	70/67124-00-012	5/30/2019	\$	834,298	TBD	™348

				OPSC Date	Est	imated State	Financial	Estimated SAB
District	County	Site Name	Application Number	Received		Grant (a)	Hardship (b)	Date
Moreno Valley Unified	Riverside	Seneca Elementary	70/67124-00-013	5/30/2019	\$	834,298	TBD	TBD
Moreno Valley Unified	Riverside	Serrano Elementary	70/67124-00-014	5/30/2019	\$	834,298	TBD	TBD
Moreno Valley Unified	Riverside	Bear Valley Elementary	70/67124-00-015	5/30/2019	\$	417,149	TBD	TBD
Moreno Valley Unified	Riverside	Cloverdale Elementary	70/67124-00-016	5/30/2019	\$	417,149	TBD	TBD
Moreno Valley Unified	Riverside	Creekside Elementary	70/67124-00-017	5/30/2019	\$	417,149	TBD	TBD
Moreno Valley Unified	Riverside	Hidden Springs Elementary	70/67124-00-018	5/30/2019	\$	417,149	TBD	TBD
Nuview Union	Riverside	Valley View Elementary	70/67157-00-001	5/24/2019	\$	841,758	TBD	TBD
Riverside Unified	Riverside	Highgrove Elementary	70/67215-00-001	5/14/2019	\$	1,361,219	TBD	TBD
Riverside Unified	Riverside	Jefferson Elementary	70/67215-00-002	5/14/2019	\$	1,668,595	TBD	TBD
Riverside Unified	Riverside	Madison Elementary	70/67215-00-003	5/15/2019	\$	2,085,744	TBD	TBD
Riverside Unified	Riverside	Longfellow Elementary	70/67215-00-004	5/14/2019	\$	2,085,744	TBD	TBD
Riverside Unified	Riverside	Monroe Elementary	70/67215-00-005	5/14/2019	\$	2,085,744	TBD	TBD
Riverside Unified	Riverside	Adams Elementary	70/67215-00-006	5/14/2019	\$	1,251,446	TBD	TBD
Riverside Unified	Riverside	Alcott Elementary	70/67215-00-007	5/14/2019	\$	834,298	TBD	TBD
Riverside Unified	Riverside	Fremont Elementary	70/67215-00-008	5/14/2019	\$	907,480	TBD	TBD
San Jacinto Unified	Riverside	San Jacinto Elementary	70/67249-00-001	5/24/2019	\$	1,668,595	TBD	TBD
San Jacinto Unified	Riverside	Edward Hyatt Elementary	70/67249-00-002	5/24/2019	\$	417,149	TBD	TBD
Robla Elementary	Sacramento	Bell Avenue Elementary	70/67421-00-002	5/9/2019	\$	841,758	TBD	TBD
		Glenwood Elementary		5/9/2019			TBD	TBD
Robla Elementary	Sacramento		70/67421-00-005		\$	1,258,906		
Robla Elementary	Sacramento	Taylor Street Elementary	70/67421-00-006	5/9/2019	\$	841,758	TBD	TBD
Hollister	San Benito	Calaveras Elementary	70/67470-00-005	5/30/2019	\$	1,668,595	TBD	TBD
Hollister	San Benito	Ro Hardin Elementary	70/67470-00-006	5/30/2019	\$	1,668,595	TBD	TBD
Hollister	San Benito	Gabilan Hills Elementary/Hdla	70/67470-00-007	5/30/2019	\$	2,085,744	TBD	TBD
Hollister	San Benito	Cerra Vista Elementary	70/67470-00-008	5/30/2019	\$	2,085,744	TBD	TBD
Colton Joint Unified	San Bernardino	Mckinley Elementary	70/67686-00-001	5/30/2019	\$	834,298	TBD	TBD
Colton Joint Unified	San Bernardino	Ruth Grimes Elementary	70/67686-00-002	5/30/2019	\$	1,251,446	TBD	TBD
Colton Joint Unified	San Bernardino	Wilson Elementary	70/67686-00-003	5/30/2019	\$	834,298	TBD	TBD
Colton Joint Unified	San Bernardino	Rogers Elementary	70/67686-00-004	5/30/2019	\$	834,298	TBD	TBD
Colton Joint Unified	San Bernardino	Crestmore Elementary	70/67686-00-005	5/30/2019	\$	417,149	TBD	TBD
Colton Joint Unified	San Bernardino	Zimmerman Elementary	70/67686-00-006	5/30/2019	\$	417,149	TBD	TBD
Cucamonga Elementary	San Bernardino	Cucamonga Elementary	70/67694-00-001	5/22/2019	\$	1,258,906	TBD	TBD
Fontana Unified	San Bernardino	Locust Elementary	70/67710-00-021	5/30/2019	\$	417,149	TBD	TBD
Fontana Unified	San Bernardino	Primrose Elementary	70/67710-00-022	5/30/2019	\$	834,298	TBD	TBD
Fontana Unified	San Bernardino	Dorothy Grant Elementary	70/67710-00-023	5/30/2019	\$	417,149	TBD	TBD
Fontana Unified	San Bernardino	Hemlock Elementary	70/67710-00-024	5/30/2019	\$	834,298	TBD	TBD
Fontana Unified	San Bernardino	Poplar Elementary	70/67710-00-025	5/30/2019	\$	834,298	TBD	TBD
Fontana Unified	San Bernardino	Sierra Lakes Elementary	70/67710-00-026	5/30/2019	\$	417,149	TBD	TBD
Fontana Unified	San Bernardino	Oleander Elementary	70/67710-00-027	5/30/2019	\$	1,668,595	TBD	TBD
Fontana Unified	San Bernardino	Porter Elementary	70/67710-00-028	5/30/2019	\$	1,251,446	TBD	TBD
Fontana Unified	San Bernardino	Beech Elementary	70/67710-00-029	5/30/2019	\$	834,298	TBD	TBD
Fontana Unified	San Bernardino	Palmetto Elementary	70/67710-00-029	5/30/2019	\$	1,251,446	TBD	TBD
							TBD	TBD
Fontana Unified	San Bernardino	Date Elementary	70/67710-00-031	5/30/2019	\$	1,251,446		
Fontana Unified	San Bernardino	Randall Pepper Elementary	70/67710-00-032	5/30/2019	\$	834,298	TBD	TBD
Fontana Unified	San Bernardino	Citrus Elementary	70/67710-00-033	5/30/2019	\$	834,298	TBD	TBD
Fontana Unified	San Bernardino	Cypress Elementary	70/67710-00-034	5/30/2019	\$	1,251,446	TBD	TBD
Fontana Unified	San Bernardino	Canyon Crest Elementary	70/67710-00-035	5/30/2019	\$	834,298	TBD	TBD
Fontana Unified	San Bernardino	Live Oak Elementary	70/67710-00-036	5/30/2019	\$	834,298	TBD	TBD
Fontana Unified	San Bernardino	West Randall Elementary	70/67710-00-037	5/30/2019	\$	417,149	TBD	TBD
Fontana Unified	San Bernardino	N. Tamarind Elementary	70/67710-00-038	5/30/2019	\$	417,149	TBD	TBD
Rialto Unified	San Bernardino	Lm Preston Elementary	70/67850-00-005	5/29/2019	\$	417,149	TBD	TBD
Rialto Unified	San Bernardino	Trapp Elementary	70/67850-00-006	5/29/2019	\$	417,149	TBD	TBD
Dehesa Elementary	San Diego	Dehesa Elementary	70/68049-00-002	5/15/2019	\$	841,758	TBD	TBD
Escondido Union Elementary	San Diego	Orange Glen Elementary	70/68098-00-001	5/22/2019	\$	1,251,446	TBD	TBD
Mountain Empire Unified	San Diego	Campo Elementary	70/68213-00-005	5/21/2019	\$	834,298	TBD	TBD
Mountain Empire Unified	San Diego	Clover Flat Elementary	70/68213-00-006	5/21/2019	\$	834,298	TBD	™349

				OPSC Date	Es	stimated State	Financial	Estimated SAB
District	County	Site Name	Application Number	Received		Grant (a)	Hardship (b)	Date
Mountain Empire Unified	San Diego	Potrero Elementary	70/68213-00-007	5/21/2019	\$	834,298	TBD	TBD
Mountain Empire Unified	San Diego	Descanso Elementary	70/68213-00-008	5/21/2019	\$	834,298	TBD	TBD
Santee Elementary	San Diego	Sycamore Canyon Elementary	70/68361-00-006	5/23/2019	\$	1,258,906	TBD	TBD
Santee Elementary	San Diego	Pride Academy	70/68361-00-007	5/23/2019	\$	1,258,906	TBD	TBD
Santee Elementary	San Diego	Carlton Hills Elementary	70/68361-00-008	5/23/2019	\$	1,258,906	TBD	TBD
Santee Elementary	San Diego	Cajon Park Elementary	70/68361-00-009	5/23/2019	\$	1,258,906	TBD	TBD
Lincoln Unified	San Joaquin	John R. Williams	70/68569-00-001	5/2/2019	\$	417,149	TBD	TBD
Lincoln Unified	San Joaquin	Brookside Elementary	70/68569-00-002	5/2/2019	\$	417,149	TBD	TBD
Lincoln Unified	San Joaquin	Don Riggio	70/68569-00-003	5/2/2019	\$	417,149	TBD	TBD
Lucia Mar Unified	San Luis Obispo	Dorthea Lange Elementary	70/68759-00-003	5/1/2019	\$	834,298	TBD	TBD
Lucia Mar Unified	San Luis Obispo	Dana Elementary	70/68759-00-004	5/1/2019	\$	834,298	TBD	TBD
Lucia Mar Unified	San Luis Obispo	Shell Beach Elementary	70/68759-00-005	5/29/2019	\$	834,298	TBD	TBD
College Elementary	Santa Barbara	College Elementary	70/69179-00-001	5/28/2019	\$	424,609	TBD	TBD
Lompoc Unified	Santa Barbara	Arthur Hapgood Elementary	70/69229-00-001	5/24/2019	\$	1,251,446	TBD	TBD
Lompoc Unified	Santa Barbara	La Canada Elementary	70/69229-00-002	5/24/2019	\$	1,251,446	TBD	TBD
Lompoc Unified	Santa Barbara	Miguelito Elementary	70/69229-00-003	5/24/2019	\$	1,251,446	TBD	TBD
Lompoc Unified	Santa Barbara	Leonora Fillmore Elementary	70/69229-00-004	5/24/2019	\$	834,298	TBD	TBD
Lompoc Unified	Santa Barbara	Buena Vista Elementary	70/69229-00-005	5/24/2019	\$	834,298	TBD	TBD
Lompoc Unified	Santa Barbara	Clarence Ruth Elementary	70/69229-00-006	5/24/2019	\$	834,298	TBD	TBD
Lompoc Unified	Santa Barbara	La Honda Elementary	70/69229-00-007	5/24/2019	\$	834,298	TBD	TBD
Lompoc Unified	Santa Barbara	Crestview Elementary	70/69229-00-008	5/24/2019	\$	834,298	TBD	TBD
Lompoc Unified	Santa Barbara	Los Berros Elementary	70/69229-00-009	5/24/2019	\$	834,298	TBD	TBD
Luther Burbank Elementary	Santa Clara	Luther Burbank Elementary	70/69542-00-002	5/9/2019	\$	1,258,906	TBD	TBD
Morgan Hill Unified	Santa Clara	Nordstrom Elementary	70/69583-00-004	5/30/2019	\$	2,085,744	TBD	TBD
Morgan Hill Unified	Santa Clara	Jackson Academy	70/69583-00-004	5/30/2019	\$	1,251,446	TBD	TBD
							TBD	TBD
Morgan Hill Unified	Santa Clara	San Martin/Gwinn Elementary	70/69583-00-006	5/30/2019	\$	1,251,446		
San Jose Unified	Santa Clara	Booksin Elementary	70/69666-00-001	5/7/2019	\$	1,668,595	TBD	TBD
San Jose Unified	Santa Clara	Los Alamitos Elementary	70/69666-00-002	5/7/2019	\$	1,251,446	TBD	TBD
Union Elementary	Santa Clara	Guadalupe Elementary	70/69708-00-001	5/30/2019	\$	834,298	TBD	TBD
Pajaro Valley Unified	Santa Cruz	Hall District Elementary	70/69799-00-001	5/30/2019	\$	1,251,446	TBD	TBD
Pajaro Valley Unified	Santa Cruz	Calabasas Elementary	70/69799-00-002	5/30/2019	\$	2,085,744	TBD	TBD
Pajaro Valley Unified	Santa Cruz	Amesti Elementary	70/69799-00-003	5/30/2019	\$	1,668,595	TBD	TBD
Pajaro Valley Unified	Santa Cruz	Starlight Elementary	70/69799-00-004	5/30/2019	\$	2,085,744	TBD	TBD
Pajaro Valley Unified	Santa Cruz	Freedom Elementary	70/69799-00-005	5/30/2019	\$	1,251,446	TBD	TBD
Pajaro Valley Unified	Santa Cruz	Ann Soldo Elementary	70/69799-00-006	5/30/2019	\$	834,298	TBD	TBD
Pajaro Valley Unified	Santa Cruz	H.A. Hyde Elementary	70/69799-00-007	5/30/2019	\$	1,251,446	TBD	TBD
Pajaro Valley Unified	Santa Cruz	Mar Vista Elementary	70/69799-00-008	5/30/2019	\$	834,298	TBD	TBD
Pajaro Valley Unified	Santa Cruz	Radcliff Elementary	70/69799-00-009	5/30/2019	\$	1,668,595	TBD	TBD
Pajaro Valley Unified	Santa Cruz	Mintie White Elementary	70/69799-00-010	5/30/2019	\$	2,085,744	TBD	TBD
Pajaro Valley Unified	Santa Cruz	T.S. Macquiddy Elementary	70/69799-00-011	5/30/2019	\$	1,251,446	TBD	TBD
Pajaro Valley Unified	Santa Cruz	Landmark Elementary	70/69799-00-012	5/30/2019	\$	1,251,446	TBD	TBD
Pajaro Valley Unified	Santa Cruz	Bradley Elementary	70/69799-00-013	5/30/2019	\$	1,251,446	TBD	TBD
Pajaro Valley Unified	Santa Cruz	Ohlone Elementary	70/69799-00-014	5/30/2019	\$	417,149	TBD	TBD
Pajaro Valley Unified	Santa Cruz	Valencia Elementary	70/69799-00-015	5/30/2019	\$	1,668,595	TBD	TBD
Pajaro Valley Unified	Santa Cruz	Rio Del Mar Elementary	70/69799-00-016	5/30/2019	\$	834,298	TBD	TBD
Pajaro Valley Unified	Santa Cruz	Alianza Charter	70/69799-00-017	5/30/2019	\$	1,668,595	TBD	TBD
Fairfield-Suisun Unified	Solano	Suisun Elementary	70/70540-00-003	5/2/2019	\$	834,298	TBD	TBD
Fairfield-Suisun Unified	Solano	David Weir Elementary	70/70540-00-004	5/2/2019	\$	417,149	TBD	TBD
Vacaville Unified	Solano	Edwin Markham Elementary	70/70573-00-002	5/2/2019	\$	2,085,744	TBD	TBD
Ceres Unified	Stanislaus	Sam Vaughn Elementary	70/71043-00-002	5/23/2019	\$	824,047	TBD	TBD
Cutler-Orosi Joint Unified	Tulare	Palm Elementary	70/71860-00-005	5/1/2019	\$	2,502,893	TBD	TBD
Lindsay Unified	Tulare	Jefferson Elementary	70/71993-00-007	5/9/2019	\$	834,298	TBD	TBD
Lindsay Unified	Tulare	Reagan Elementary	70/71993-00-007	5/9/2019	\$	834,298	TBD	TBD
Lindsay Unified	Tulare	Kennedy Elementary	70/71993-00-008	5/9/2019	\$	417,149	TBD	TBD
Sequoia Union Elementary	Tulare	Sequoia Elementary	70/72116-00-001				TBD	
Sequola Union Elementary			10/12110-00-001	5/20/2019	\$	841,758	עמו	

District	Country	Site Nome	Ampliantics Neural	OPSC Date	Es	timated State	Financial	Estimated SAB
District	County	Site Name	Application Number	Received	<u> </u>	Grant (a)	Hardship (b)	Date
Tulare City Elementary	Tulare	Roosevelt Elementary	70/72231-00-002	5/6/2019	\$	2,510,353	TBD	TBD
Visalia Unified	Tulare	Goshen Elementary	70/72256-00-002	5/13/2019	\$	1,676,055	TBD	TBD
Sonora Elementary	Toulumne	Sonora Elementary	70/72371-00-002	5/7/2019	\$	824,048	TBD	TBD
Oxnard Elementary	Ventura	Marina West Elementary	70/72538-00-005	5/9/2019	\$	2,085,744	TBD	TBD
Oxnard Elementary	Ventura	Rose Avenue Elementary	70/72538-00-006	5/9/2019	\$	1,668,595	TBD	TBD
Oxnard Elementary	Ventura	Ramona Elementary	70/72538-00-007	5/9/2019	\$	834,298	TBD	TBD
Oxnard Elementary	Ventura	Sierra Linda Elementary	70/72538-00-008	5/9/2019	\$	2,502,893	TBD	TBD
Reef-Sunset Unified	Kings	Tamarack Elementary	70/73932-00-002	5/20/2019	\$	1,668,595	TBD	TBD
Center Joint Unified	Sacramento	North Country Elementary	70/73973-00-006	5/9/2019	\$	1,251,446	TBD	TBD
Center Joint Unified	Sacramento	Arthur Dudley Elementary	70/73973-00-007	5/9/2019	\$	834,298	TBD	TBD
Center Joint Unified	Sacramento	Cyril Spinelli Elementary	70/73973-00-008	5/9/2019	\$	834,298	TBD	TBD
Lake Elsinore Unified	Riverside	Railroad Canyon Elementary	70/75176-00-001	5/22/2019	\$	1,648,095	TBD	TBD
Porterville Unified	Tulare	Santa Fe Elementary	70/75523-00-002	5/29/2019	\$	1,676,055	TBD	TBD
Santa Barbara Unified	Santa Barbara	Adams Elementary	70/76786-00-002	5/9/2019	\$	1,251,446	TBD	TBD
Santa Barbara Unified	Santa Barbara	Harding University Partnership	70/76786-00-003	5/9/2019	\$	1,251,446	TBD	TBD
Upper Lake Unified	Lake	Upper Lake Elementary	70/76976-00-002	5/9/2019	\$	1,258,906	TBD	TBD
Kelseyville Unified	Lake	Kelseyville Elementary	71/64014-00-002	5/23/2019	\$	806,528	TBD	TBD
Los Nietos Elementary	Los Angeles	Nelson Elementary	71/64758-00-002	5/29/2019	\$	359,828	TBD	TBD
Sulphur Springs Union	Los Angeles	Valley View Community	71/65045-00-001	5/9/2019	\$	711,700	TBD	TBD
Whittier City	Los Angeles	Phelan Elementary	71/65110-00-003	5/13/2019	\$	355,850	TBD	TBD
Whittier City	Los Angeles	Jackson Elementary	71/65110-00-004	5/13/2019	\$	242,393	TBD	TBD
Whittier City	Los Angeles	Mill Elementary	71/65110-00-005	5/13/2019	\$	121,196	TBD	TBD
Livingston Union	Merced	Campus Park Elementary	71/65748-00-001	5/30/2019	\$	359,828	TBD	TBD
Livingston Union	Merced	Selma Herndon Elementary	71/65748-00-002	5/30/2019	\$	893,603	TBD	TBD
Ocean View Elementary	Orange	Westmont Elementary	71/66613-00-001	5/13/2019	\$	177,925	TBD	TBD
Ocean View Elementary	Orange	College View Elementary	71/66613-00-002	5/13/2019	\$	177,925	TBD	TBD
Santa Ana Unified	Orange	Romero-Cruz Academy	71/66670-00-020	5/1/2019	\$	242,393	TBD	TBD
Santa Ana Unified	Orange	George Washington Carver Elementary	71/66670-00-021	5/1/2019	\$	242,393	TBD	TBD
Santa Ana Unified	Orange	Thomas Jefferson Elementary	71/66670-00-022	5/1/2019	\$	363,589	TBD	TBD
Santa Ana Unified	Orange	Andrew Jackson Elementary	71/66670-00-022	5/1/2019	\$	686,450	TBD	TBD
Santa Ana Unified		Martin R. Heninger Elementary	71/66670-00-023	5/1/2019	\$	363,589	TBD	TBD
Santa Ana Unified	Orange			5/1/2019			TBD	TBD
-	Orange	John Adams Elementary	71/66670-00-025		\$	242,393		
Santa Ana Unified	Orange	John Muir Fundamental Elementary	71/66670-00-026	5/1/2019	\$	363,589	TBD	TBD
Santa Ana Unified	Orange	Santiago Elementary	71/66670-00-027	5/1/2019	\$	533,775	TBD	TBD
Santa Ana Unified	Orange	John C. Fremont Elementary	71/66670-00-028	5/1/2019	\$	121,196	TBD	TBD
Santa Ana Unified	Orange	Heroes Elementary	71/66670-00-029	5/1/2019	\$	121,196	TBD	TBD
Santa Ana Unified	Orange	John F. Kennedy Elementary	71/66670-00-030	5/1/2019	\$	484,785	TBD	TBD
Santa Ana Unified	Orange	James Madison Elementary	71/66670-00-031	5/1/2019	\$	1,245,475	TBD	TBD
Santa Ana Unified	Orange	Glenn L. Martin Elementary	71/66670-00-032	5/1/2019	\$	484,785	TBD	TBD
Santa Ana Unified	Orange	William Howard Taft Elementary	71/66670-00-033	5/1/2019	\$	121,196	TBD	TBD
Santa Ana Unified	Orange	Wallace R. Davis Elementary	71/66670-00-034	5/1/2019	\$	355,850	TBD	TBD
Santa Ana Unified	Orange	Diamond Elementary	71/66670-00-035	5/1/2019	\$	355,850	TBD	TBD
Santa Ana Unified	Orange	Carl Harvey Elementary	71/66670-00-036	5/1/2019	\$	121,196	TBD	TBD
Santa Ana Unified	Orange	Herbert Hoover Elementary	71/66670-00-037	5/1/2019	\$	121,196	TBD	TBD
Santa Ana Unified	Orange	James Russell Elementary	71/66670-00-038	5/1/2019	\$	605,981	TBD	TBD
Santa Ana Unified	Orange	James Monroe Elementary	71/66670-00-039	5/1/2019	\$	121,196	TBD	TBD
Centralia Elementary	Orange	Danbrook Elementary	71/66742-00-002	5/9/2019	\$	711,700	TBD	TBD
Moreno Valley Unified	Riverside	Butterfield Elementary	71/67124-00-007	5/30/2019	\$	242,393	TBD	TBD
Moreno Valley Unified	Riverside	Bear Valley Elementary	71/67124-00-008	5/30/2019	\$	363,589	TBD	TBD
Moreno Valley Unified	Riverside	Cloverdale Elementary	71/67124-00-009	5/30/2019	\$	363,589	TBD	TBD
Moreno Valley Unified	Riverside	Creekside Elementary	71/67124-00-010	5/30/2019	\$	363,589	TBD	TBD
Moreno Valley Unified	Riverside	Hidden Springs Elementary	71/67124-00-011	5/30/2019	\$	242,393	TBD	TBD
Riverside Unified	Riverside	Harrison Elementary	71/67215-00-001	5/15/2019	\$	242,393	TBD	TBD
Riverside Unified	Riverside	Jackson Elementary	71/67215-00-001	5/14/2019	\$	242,393	TBD	TBD
Colton Joint Unified	San Bernardino	Crestmore Elementary	71/67686-00-002	5/30/2019	\$	533,775	TBD	1
	San Demarulno	Oresulture Elementary	11/07/060-00-001	5/30/2019	φ	555,775	עמו	*351

				OPSC Date	Estir	mated State	Financial	Estimated SAB
District	County	Site Name	Application Number	Received	G	irant (a)	Hardship (b)	Date
Colton Joint Unified	San Bernardino	Zimmerman Elementary	71/67686-00-002	5/30/2019	\$	533,775	TBD	TBD
Fontana Unified	San Bernardino	Locust Elementary	71/67710-00-012	5/30/2019	\$	242,393	TBD	TBD
Fontana Unified	San Bernardino	Primrose Elementary	71/67710-00-013	5/30/2019	\$	242,393	TBD	TBD
Fontana Unified	San Bernardino	Juniper Elementary	71/67710-00-014	5/30/2019	\$	355,850	TBD	TBD
Fontana Unified	San Bernardino	Tokay Elementary	71/67710-00-016	5/30/2019	\$	355,850	TBD	TBD
Fontana Unified	San Bernardino	Randall Pepper Elementary	71/67710-00-017	5/30/2019	\$	242,393	TBD	TBD
Fontana Unified	San Bernardino	South Tamarind Elementary	71/67710-00-018	5/30/2019	\$	533,775	TBD	TBD
Fontana Unified	San Bernardino	Chaparral Elementary	71/67710-00-019	5/30/2019	\$	121,196	TBD	TBD
Fontana Unified	San Bernardino	Shadow Hills Elementary	71/67710-00-020	5/30/2019	\$	121,196	TBD	TBD
Fontana Unified	San Bernardino	Maple Elementary	71/67710-00-021	5/30/2019	\$	533,775	TBD	TBD
Fontana Unified	San Bernardino	Almond Elementary	71/67710-00-022	5/30/2019	\$	121,196	TBD	TBD
Fontana Unified	San Bernardino	Oak Park Elementary	71/67710-00-015	5/30/2019	\$	121,196	TBD	TBD
Rialto Unified	San Bernardino	Lm Preston Elementary	71/67850-00-008	5/29/2019	\$	355,850	TBD	TBD
Rialto Unified	San Bernardino	Morgan Elementary	71/67850-00-009	5/29/2019	\$	363,589	TBD	TBD
Rialto Unified	San Bernardino	Morris Elementary	71/67850-00-010	5/29/2019	\$	242,393	TBD	TBD
Rialto Unified	San Bernardino	Dollahan Elementary	71/67850-00-011	5/29/2019	\$	242,393	TBD	TBD
Rialto Unified	San Bernardino	J.C. Boyd Elementary	71/67850-00-012	5/29/2019	\$	242,393	TBD	TBD
Rialto Unified	San Bernardino	Dunn Elementary	71/67850-00-013	5/29/2019	\$	121,196	TBD	TBD
Santee Elementary	San Diego	Hill Creek Elementary	71/68361-00-008	5/23/2019	\$	359,828	TBD	TBD
Banta Elementary	San Joaquin	Banta Elementary	71/68486-00-001	5/29/2019	\$	181,903	TBD	TBD
Banta Elementary	San Joaquin	Nextgeneration Steam Academy	71/68486-00-002	5/29/2019	\$	164,488	TBD	TBD
Lincoln Unified	San Joaquin	John R. Williams	71/68569-00-001	5/3/2019	\$	177,925	TBD	TBD
Lincoln Unified	San Joaquin	Tully C. Knoles	71/68569-00-002	5/2/2019	\$	121,196	TBD	TBD
Lincoln Unified	San Joaquin	Claudia Landeen	71/68569-00-003	5/2/2019	\$	242,393	TBD	TBD
Lincoln Unified	San Joaquin	Colonial Heights	71/68569-00-004	5/2/2019	\$	121,196	TBD	TBD
Lincoln Unified	San Joaquin	Mable Barron	71/68569-00-005	5/2/2019	\$	121,196	TBD	TBD
Morgan Hill Unified	Santa Clara	El Toro Elementary	71/69583-00-006	5/30/2019	\$	363,589	TBD	TBD
Morgan Hill Unified	Santa Clara	Los Paseos Elementary	71/69583-00-007	5/30/2019	\$	484,785	TBD	TBD
Morgan Hill Unified	Santa Clara	Paradise Valley Elementary	71/69583-00-008	5/30/2019	\$	242,393	TBD	TBD
Morgan Hill Unified	Santa Clara	Pa Walsh Elementary	71/69583-00-009	5/30/2019	\$	484,785	TBD	TBD
Morgan Hill Unified	Santa Clara	Barrett Elementary	71/69583-00-010	5/30/2019	\$	121,196	TBD	TBD
Strathmore Union Elementary	Tulare	Strathmore Elementary	71/72157-00-001	5/13/2019	\$	164,488	TBD	TBD
Sunnyside Union Elementary	Tulare	Sunnyside Elementary	71/72181-00-001	5/20/2019	\$	164,488	TBD	TBD
Compton Unified	Los Angeles	Martin Luther King Elementary	71/73437-00-001	5/29/2019	\$	363,589	TBD	TBD

Summary of Full-Day Kindergarten				
Facilities Grant Program	Total (in Dollars)			
New Construction	\$	273,322,097		
Retrofit	\$	23,782,903		
Full-Day Kindergarten Total	\$	297,105,000		

* Full-Day Kindergarten Facilities Grant Program applications received by OPSC for the May 2019 Filing Round. OPSC has not yet reviewed the total grant requested and the total number of projects may exceed available expenditure authority. Placement on this list does not confirm funding.

INFORMATION ITEM

SCHOOL FACILITY PROGRAM APPLICATIONS RECEIVED BEYOND BOND AUTHORITY LIST (as of August 31, 2020)

The applications on this list represent School Facility Program (SFP) New Construction and Modernization projects in date order received that were received on or after September 13, 2018 through August 31, 2020. These applications have been received, but not reviewed, by the Office of Public School Construction (OPSC). This list is presented to the State Allocation Board for acknowledgement, but not approval pursuant to SFP Regulation Section 1859.95.1.

Published monthly in the SAB Agenda.

This report is also on the <u>OPSC Website</u> at: www.dgs.ca.gov/opsc

				50-04 Date	Estimated State	Estimated Financial
District	County	Site Name	DSA Number	Received	Grant (a)	Hardship (b)
Imperial County Office of Education	Imperial	La Paloma Middle	04-116828	09/14/18	\$ 1,442,651	
Winters Joint Unified	Yolo	Winters High	02-115475	09/14/18	\$ 2,188,077	
Plaza Elementary	Glenn	Plaza Elementary	02-116764	09/18/18	\$ 2,672,913	
Gustine Unified	Merced	Gustine High	02-116135	09/19/18	\$ 4,814,849	
Corona-Norco Unified	Riverside	Roosevelt High	04-115480	09/21/18	\$ 15,085,368	
Round Valley Unified	Mendocino	Round Valley High	01-117277	09/24/18	\$ 2,353,745	
Live Oak Unified	Sutter	Live Oak Middle	02-116511	09/24/18	\$ 1,776,402	
Corona-Norco Unified	Riverside	Garretson Elementary	04-115277	10/01/18	\$ 3,682,897	
Lammersville Joint Unified	San Joaquin	Cordes Elementary	02-116707	10/04/18	\$ 14,117,100	
San Benito High	San Benito	San Benito High	01-117136	10/08/18	\$ 6,418,818	
Fairfield-Suisun Unified	Solano	E Ruth Sheldon Academy of Innovative Learning	02-116436	10/10/18	\$ 1,574,262	
Grossmont Union High	San Diego	Granite Hills High	04-116776	10/12/18	\$ 966,051	
El Centro Elementary	Imperial	Harding Elementary	04-117257	10/15/18	\$ 1,656,420	
Wasco Union Elementary	Kern	James A Forrest Elementary	03-117605	10/15/18	\$ 11,839,197	
Alview-Dairyland Union Elementary	Madera	Alview Elementary	Site/Design	10/16/18	\$ 122,877	
Alview-Dairyland Union Elementary	Madera	Dairyland Elementary	Site/Design	10/16/18	\$ 122,877	
Kings River Union Elementary	Tulare	Kings River Elementary	Site/Design	10/16/18	\$ 1,869,396	
Fremont Union High	Santa Clara	Homestead High	01-116560	10/23/18	\$ 3,185,692	
Fremont Unified	Alameda	G M Walters Junior High	01-115744	10/24/18	\$ 7,741,378	
Grossmont Union High	San Diego	El Capitan High	04-116979	10/25/18	\$ 2,379,500	
Corning Union High	Tehama	Corning High	02-116489	10/26/18	\$ 3,546,223	
Castro Valley Unified	Alameda	Castro Valley High	01-116720	10/29/18	\$ 1,380,830	
Castro Valley Unified	Alameda	Castro Valley High	01-116816	10/29/18	\$ 1,625,897	
Grossmont Union High	San Diego	Monte Vista High	04-116978	10/29/18	\$ 1,536,016	
West Park Elementary	Fresno	West Park Elementary	02-116848	10/30/18	\$ 3,948,406	
Campbell Union High	Santa Clara	Leigh High	01-117171	10/30/18	\$ 3,948,400	
Central Union High	Imperial	Central Union High	04-116825	10/31/18	\$ 11,738,874	
Pajaro Valley Unified	Santa Cruz	Pajaro Valley High	01-116514	10/31/18	\$ 1,905,424	
Fairfield-Suisun Unified	Solano	E Ruth Sheldon Academy of Innovative Learning	02-116436	10/31/18	\$ 1,903,424	
-	Fresno		02-116436	11/06/18	\$ 4,711,003	
Fresno County Office of Education		Selma High West Riverside Elementary				
Jurupa Unified	Riverside Tulare	Sunnyside Elementary	04-115786	11/09/18 11/14/18	\$ 4,338,436 \$ 4,562,914	
Sunnyside Union Elementary			Site/Design	11/14/18		
Santa Maria-Bonita	Santa Barbara	Measure T Elementary	03-118839		\$ 11,229,282	
Williams Unified	Colusa	Williams Elementary	Site/Design	11/19/18	\$ 867,525	
Williams Unified	Colusa	Williams High	Site/Design	11/19/18	\$ 1,429,051	
Pierce Joint Unified	Colusa	Arbuckle Elementary	02-116802	11/20/18	\$ 1,941,453	
Los Angeles Unified	Los Angeles	International Studies Learning Center	03-117730	11/26/18	\$ 8,212,769	
William S. Hart Union High	Los Angeles	William S Hart High	03-118530	11/29/18	\$ 9,813,917	
Oxnard	Ventura	Seabridge Elementary	03-118672	12/07/18	\$ 13,517,344	
Oxnard	Ventura	Seabridge Elementary	03-118672	12/07/18	\$ 786,556	
Porterville Unified	Tulare	Porterville Military Academy	02-115851	12/07/18	\$ 2,092,468	
Arvin Union	Kern	Bear Mountain Elementary	03-119081	12/14/18	\$ 3,118,320	
Meadows Union Elementary	Imperial	Meadows Elementary	04-116690	12/20/18	\$ 2,874,742	
Blochman Union Elementary	Santa Barbara	Benjamin Foxen Elementary	03-119221	12/21/18	\$ 1,308,316	
Sanger Unified	Fresno	Washington Academic Middle	02-117046	12/24/18	\$ 560,664	
Etiwanda Elementary	San Bernardino	John L Golden Elementary	04-116718	01/15/19	\$ 1,331,474	
Tulare Joint Union High	Tulare	Tulare Union High	02-116884	01/15/19	\$ 4,426,098	\$-

				50-04 Date	Estimated State	Estimated Financial
District	County	Site Name	DSA Number	Received	Grant (a)	Hardship (b)
Lemoore Union High	Kings	Lemoore High	02-116535	01/18/19	\$ 5,710,055	
South Pasadena Unified	Los Angeles	South Pasadena Senior High	03-117509	01/18/19	\$ 1,814,372	
South Pasadena Unified	Los Angeles	South Pasadena Senior High	03-118006	01/18/19	\$ 478,063	
Etiwanda Elementary	San Bernardino	David W Long Elementary	04-117113	01/18/19	\$ 1,296,904	
Hope Elementary	Tulare	Hope Elementary	Site/Design	01/18/19	\$ 885,316	
Kings Canyon Joint Unified	Fresno	Reedley Middle College High	02-115465	01/28/19	\$ 3,851,979	
Etiwanda Elementary	San Bernardino	Caryn Elementary	04-117369	02/12/19	\$ 1,366,064	
Hanford Elementary	Kings	Lincoln Elementary	02-117050	02/27/19	\$ 1,641,316	
Ceres Unified	Stanislaus	Caswell Elementary	02-116128	02/27/19	\$ 1,519,834	
Ceres Unified	Stanislaus	Caswell Elementary	02-116128	02/27/19	\$ 714,666	
Sanger Unified	Fresno	Sanger High	02-117029	03/12/19	\$ 453,990	
Huntington Beach City Elementary	Orange	Ethel Dwyer Middle	04-116716	03/13/19	\$ 1,602,035	
Elk Grove Unified	Sacramento	Pleasant Grove High	02-116618	03/14/19	\$ 1,089,046	
William S. Hart Union High	Los Angeles	Sierra Vista Junior High	03-117759	03/19/19	\$ 3,277,471	
Robla Elementary	Sacramento	Taylor Street Elementary	02-116689	03/19/19	\$ 1,493,548	
Sonora Elementary	Tuolumne	Sonora Elementary	02-114452	03/19/19	\$ 1,799,125	
Soquel Union Elementary	Santa Cruz	New Brighton Middle	01-117113	03/21/19	\$ 1,199,142	
Pittsburg Unified	Contra Costa	Parkside Elementary	01-117089	03/28/19	\$ 3,724,122	
Panama-Buena Vista Union	Kern	Panama Elementary	03-118288	04/02/19	\$ 8,150,119	
Soquel Union Elementary	Santa Cruz	Santa Cruz Gardens Elementary	01-117493	04/02/19	\$ 1,400,353	
Riverside Unified	Riverside	Harrison Elementary	04-117796	04/04/19	\$ 1,936,737	
Riverside Unified	Riverside	Jefferson Elementary	04-117816	04/05/19	\$ 2,518,888	
Capistrano Unified	Orange	Aliso Niguel High	04-117480	04/10/19	\$ 3,773,236	
Capistrano Unified	Orange	Newhart Middle	04-117479	04/10/19	\$ 4,318,962	
Riverside Unified	Riverside	Highgrove Elementary	04-117600	04/12/19	\$ 4,568,978	
Long Beach Unified	Los Angeles	Eunice Sato Academy of Math & Science	03-118586	04/15/19	\$ 8,094,645	
Riverside Unified	Riverside	Madison Elementary	04-117805	04/18/19	\$ 2,934,170	
Grossmont Union High	San Diego	Santana High	04-116449	04/19/19	\$ 2,172,279	
Walnut Valley Unified	Los Angeles	Collegewood Elementary	03-118931	04/24/19	\$ 4,680,284	
Freshwater Elementary	Humboldt	Freshwater Elementary	Site/Design	04/30/19	\$ 159,972	
Escalon Unified	San Joaquin	Dent Elementary	02-116870	05/03/19	\$ 4,671,640	
Fairfield-Suisun Unified	Solano	Suisun Valley Elementary	02-116558	05/08/19	\$ 1,308,175	
San Joaquin County Office of Education	San Joaquin	John J McFall Elementary	Site/Design	06/13/19	\$ 495,038	
Rocklin Unified	Placer	Rocklin High	02-117520	06/13/19	\$ 1,031,421	
Walnut Valley Unified	Los Angeles	Diamond Bar High	03-119137	06/14/19	\$ 1,923,950	
Piedmont City Unified	Alameda	Piedmont High	01-117533	06/18/19	\$ 7,223,659	
Porterville Unified	Tulare	Monache High	02-115643	06/25/19	\$ 7,475,880	
Stockton Unified	San Joaquin	Rio Calaveras Elementary	02-117206	06/26/19	\$ 1,481,638	
Yuba County Office of Education	Yuba	Virginia School @ Yuba College	02-117200	07/16/19	\$ 656,120	
Yuba County Office of Education	Yuba	Virginia School @ Yuba College	02-117118	07/16/19	\$ 239,918	
			02-117464	07/18/19		
Los Banos Unified Long Beach Unified	Merced Los Angeles	San Luis High Millikan High	03-118323	07/18/19	\$ 634,177 \$ 7,648,691	
Natomas Unified		Natomas High	02-116582	07/23/19		
	Sacramento	Madison Elementary		07/23/19	\$ 1,197,332 \$ 265,374	
Sanger Unified	Fresno		02-117601		\$ 365,374	
Fremont Unified	Alameda	John M Horner Junior High	01-116600	08/02/19 08/02/19	\$ 11,743,315 \$ 1,743,315	
Palm Springs Unified	Riverside	Desert Hot Springs High	04-117776 04-117464		\$ 1,237,991 \$ 1,558,228	
Palm Springs Unified	Riverside	Desert Hot Springs High	04-11/404	08/02/19	\$ 1,558,238	

				50-04 Date	Estimated State	Estimated Financial
District	County	Site Name	DSA Number	Received	Grant (a)	Hardship (b)
Los Banos Unified	Merced	Volta Elementary	02-117560	08/09/19	\$ 640,355	
Campbell Union High	Santa Clara	Branham High	01-117117	08/09/19	\$ 6,914,835	
Hesperia Unified	San Bernardino	Topaz Preparatory Academy	04-117777	08/09/19	\$ 685,886	
Sanger Unified	Fresno	John S Wash Elementary	02-117663	08/12/19	\$ 368,316	
Kern High	Kern	Vista Continuation High	03-119958	08/12/19	\$ 276,267	
Traver Joint Elementary	Tulare	Traver Elementary	Site/Design	08/14/19	\$ 419,767	
Kern County Office of Education	Kern	Aurora Program School	03-119202	08/16/19	\$ 5,391,482	
Clovis Unified	Fresno	Clovis East High	02-117406	08/16/19	\$ 493,373	
Clovis Unified	Fresno	Reagan Elementary	02-117413	08/16/19	\$ 191,459	
Clovis Unified	Fresno	James S Fugman Elementary	02-117412	08/16/19	\$ 230,687	
Clovis Unified	Fresno	Roger S Oraze Elementary	02-117414	08/16/19	\$ 387,058	
Ventura Unified	Ventura	Mound Elementary	03-119844	08/20/19	\$ 514,427	
Las Virgenes Unified	Los Angeles	Lupin Hill Elementary	03-119279	08/21/19	\$ 798,316	
Western Placer Unified	Placer	Twelve Bridges High	02-116896	08/22/19	\$ 36,763,875	
Fremont Unified	Alameda	Washington High	01-117422	08/27/19	\$ 4,885,235	
Elk Grove Unified	Sacramento	James Rutter Middle School	02-117160	08/28/19	\$ 3,141,303	
Riverside Unified	Riverside	Magnolia Elementary	04-117814	08/29/19	\$ 3,558,595	
Folsom Cordova Unified	Sacramento	Mangini Ranch Elementary	02-117008	09/04/19	\$ 11,069,618	
Western Placer Unified	Placer	Scott Leaman Elementary	02-117173	09/16/19	\$ 12,794,910	
Fountain Valley	Orange	Masuda Middle	04-118487	09/17/19	\$ 1,085,890	
Riverside Unified	Riverside	Adams Elementary	04-118175	09/19/19	\$ 2,440,522	
Ballico-Cressey Elementary	Merced	Ballico Elementary	02-116471	09/24/19	\$ 2,778,665	
Saugus Union Elementary	Los Angeles	Plum Canyon Elementary	03-119335	09/26/19	\$ 1,389,799	
Oxnard Elementary	Ventura	Rose Avenue Elementary	03-119284	10/11/19	\$ 10,743,903	
Poway Unified	San Diego	Oak Valley Middle	04-117958	10/16/19	\$ 3,018,181	
Rocklin Unified	Placer	Ruhkala Elementary	02-117477	10/17/19	\$ 3,108,505	
Lake Elsinore Unified	Riverside	Alberhill Elementary	04-117782	10/18/19	\$ 12,267,331	
North Cow Creek Elementary	Shasta	North Cow Creek Elementary	Site/Design	10/25/19	\$ 121,970	
El Centro Elementary	Imperial	De Anza Magnet	04-117804	10/30/19	\$ 2,800,536	
Maple Elementary	Kern	Maple Elementary	Site/Design	10/30/19	\$ 385,052	
Standard Elementary	Kern	Standard Elementary	03-119797	10/31/19	\$ 4,665,935	
Madera Unified	Madera	Concurrent Enrollment Middle	02-117204	10/31/19	\$ 4,134,537	
Tustin Unified	Orange	Legacy Magnet Academy	04-116856	11/07/19	\$ 31,899,239	
Riverside Unified	Riverside	Jackson Elementary	04-117815	11/15/19	\$ 3,059,678	
Chowchilla Elementary	Madera	Wilson Middle	02-116477	12/03/19	\$ 723,007	
Riverside Unified	Riverside	University Heights Middle	04-117674	12/06/19	\$ 2,699,011	
Dublin Unified	Alameda	Dublin High	01-117208	12/18/19	\$ 6,412,551	
Riverside Unified	Riverside	King (Martin Luther Jr.) High	04-117852	01/06/20	\$ 514,585	
Napa Valley Unified	Napa	River Charter	01-117207	01/10/20	\$ 4,042,028	
Corona-Norco Unified	Riverside	Jefferson Elementary	04-118005	01/15/20	\$ 4,797,972	\$ -
Murrieta Valley Unified	Riverside	Murrieta Mesa High	04-118451	01/24/20	\$ 5,113,657	
Fountain Valley Elementary	Orange	Fulton (Harry C) Middle	04-118883	02/14/20	\$ 1,061,790	
Natomas Unified	Sacramento	Paso Verde	02-117126	02/18/20	\$ 20,495,845	
Irvine Unified	Orange	Heritage Field K-8	04-118047	02/20/20	\$ 47,744,919	
Albany City Unified	Alameda	Albany High	01-117541	02/21/20	\$ 4,370,747	
Martinez Unified	Contra Costa	John Muir Elementary	01-118033	02/24/20	\$ 4,662,545	
Salinas Union High	Monterey	Dolores Huerta Middle	01-117098	03/02/20	\$ 21,431,900	
			01111000	00,02,20		Ф ОГО

				50-04 Date	Estimated State	Estimated Financial
District	County	Site Name	DSA Number	Received	Grant (a)	Hardship (b)
Stockton Unified	San Joaquin	Valentine Peyton Elementary	02-117686	03/26/20	\$ 1,508,086	\$ -
Mendota Unified	Fresno	Mendota Junior High	02-117492	04/13/20	\$ 1,338,852	\$ -
Mendota Unified	Fresno	Mendota High	02-117755	04/13/20	\$ 74,948	\$ -
Mendota Unified	Fresno	Mendota High	02-117755	04/13/20	\$ 74,948	\$-
Mendota Unified	Fresno	Mendota High	02-117755	04/13/20	\$ 74,948	\$-
Humboldt County Office of Education	Humboldt	Glen W Paul School for PH	Site/Design	04/21/20	\$ 251,906	\$ 251,906
Piedmont City Unified	Alameda	Piedmont High	02-117533	04/27/20	\$ 1,131,739	\$-
Chico Unified	Butte	Emma Wilson Elementary	02-117226	06/04/20	\$ 1,249,142	\$-
Anaheim Elementary	Orange	Sunkist Elementary	04-117365	06/05/20	\$ 1,656,567	\$-
Brentwood Union Elementary	Contra Costa	Edna Hill Middle	01-118117	06/22/20	\$ 3,049,013	\$ -
Western Placer Unified	Placer	Glen Edwards Middle	02-117099	06/22/20	\$ 4,044,855	\$-
Calexico Unified	Imperial	Calexico High	04-117965	07/01/20	\$ 14,875,281	\$-
Sacramento County Office of Education	Sacramento	Gerber Jr/Sr High	02-117923	07/13/20	\$ 675,200	\$ 4,088,732
Roseville City Elementary	Placer	WD-60 Elementary	02-117873	07/13/20	\$ 13,679,371	\$-
Tulare City	Tulare	Wilson Elementary	02-118021	07/17/20	\$ 1,065,892	\$ -
Menifee Union Elementary	Riverside	Harvest Hill STEAM Academy	04-117851	07/29/20	\$ 8,032,135	\$-
Stockton Unified	San Joaquin	Flora Arca Mata Elementary	02-117130	07/31/20	\$ 14,545,299	\$-
Clovis Unified	Fresno	Young Elementary	02-116820	08/05/20	\$ 13,566,990	\$-
Lucerne Elementary	Lake	Lucerne Elementary	01-117840	08/06/20	\$ 1,854,086	
Kern High	Kern	Vista West Continuation High	03-119975	08/07/20	\$ 1,361,899	\$ -
Menifee Union Elementary	Riverside	Menifee Valley Middle	04-118479	08/07/20	\$ 13,500,853	\$-
Kings Canyon Joint Unified	Fresno	Reedley High	02-117349	08/12/20	\$ 1,387,920	\$-
Sanger Unified	Fresno	Fairmont Elementary	02-118341	08/17/20	\$ 283,582	\$ -
Kern High	Kern	Stockdale High	03-119974	08/20/20	\$ 1,222,217	\$-
Kern High	Kern	Highland High	03-120842	08/20/20	\$ 1,015,239	\$ -
Alameda Unified	Alameda	Encinal Junior/Senior High	01-117611	08/26/20	\$ 3,465,835	\$-
Banta Elementary	San Joaquin	NextGeneration STEAM Academy	02-117674	08/27/20	\$ 3,873,152	\$-
Knights Ferry Elementary	Stanislaus	Knights Ferry Elementary	02-118085	08/28/20	\$ 830,572	\$ 830,572

Summary of Received-Exceeds for New Construction Funding	al (in Iars)
Subtotal of Estimated State Grant	
(Column F)	\$ 730,017,722
Subtotal of Estimated Financial Hardship	
(Column G)	\$ 68,917,627
Total of Estimated State Grant and	
Financial Hardship	\$ 798,935,350

				50-04 Date	Estimated State	Estimated Financial	
District	County	Site Name	DSA Number	Received	Grant (a)	Hardship (b)	
Moreno Valley Unified	Riverside	Moreno Valley High	04-114833	03/01/19	\$ 7,827,616	\$-	
Atascadero Unified	San Luis Obispo	Atascadero High	03-117825	03/01/19	\$ 7,108,925	\$-	
Los Angeles Unified	Los Angeles	One Hundred Thirty-Fifth Street Elementary	03-118219	03/04/19	\$ 2,209,982	\$-	
Garden Grove Unified	Orange	Excelsior Elementary	04-116422	03/04/19	\$ 422,067	\$-	
Franklin-McKinley Elementary	Santa Clara	Santee Elementary	01-117034	03/04/19	\$ 519,956	\$-	
Fresno Unified	Fresno	Slater Elementary	02-115550	03/05/19	\$ 5,193,147		
Stockton Unified	San Joaquin	Edison High	02-115414	03/06/19	\$ 944,567		
Temecula Valley Unified	Riverside	Vail Ranch Middle	04-117890	03/06/19	\$ 5,073,700	\$-	
Los Angeles Unified	Los Angeles	Thomas A Edison Middle	03-116609	03/07/19	\$ 9,317,708	\$-	
Garden Grove Unified	Orange	Genevieve M Crosby Elementary	04-116372	03/08/19	\$ 887,314		
Garden Grove Unified	Orange	Alamitos Intermediate	04-114039	03/08/19	\$ 319,123	\$ -	
Atascadero Unified	San Luis Obispo	Fine Arts Academy	03-117570	03/08/19	\$ 1,152,837	\$-	
Los Angeles Unified	Los Angeles	David Starr Jordan Senior High	03-118627	03/11/19	\$ 3,876,338		
Visalia Unified	Tulare	Redwood High	02-113431	03/13/19	\$ 1,463,385	\$-	
Reef-Sunset Unified	Kings	Kettleman City Elementary	02-116806	03/13/19	\$ 1,028,235	\$ 685,490	
Culver City Unified	Los Angeles	El Marino Elementary	03-117814	03/15/19	\$ 741,980		
Fountain Valley Elementary	Orange	Courreges (Roch) Elementary	04-116586	03/18/19	\$ 608,684		
Fountain Valley Elementary	Orange	Fulton (Harry C) Middle	04-117590	03/18/19	\$ 2,686,984	\$-	
Robla Elementary	Sacramento	Taylor Street Elementary	02-116689	03/19/19	\$ 2,097,086	\$-	
Moreno Valley Unified	Riverside	Sunnymead Middle	04-117813	03/20/19	\$ 6,321,857		
Sonora Elementary	Tuolumne	Sonora Elementary	02-114452	03/20/19	\$ 1,993,496		
Santa Paula Unified	Ventura	Isbell Middle	03-117726	03/20/19	\$ 5,947,976		
Williams Unified	Colusa	Williams Junior Senior High	Site/Design	03/21/19	\$ 3,405,269	\$ 2,270,179	
Novato Unified	Marin	San Jose Middle	01-117262	03/21/19	\$ 1,326,577		
Soquel Union Elementary	Santa Cruz	Capitola Elementary	01-117113	03/21/19	\$ 1,293,610		
Soquel Union Elementary	Santa Cruz	Capitola Elementary	01-117113	03/21/19	\$ 3,326,753		
Glendale Unified	Los Angeles	Crescenta Valley High	03-115497	03/22/19	\$ 4,988,862		
Pope Valley Union Elementary	Napa	Pope Valley Elementary	01-117294	03/22/19	\$ 322,239		
Fairfield-Suisun Unified	Solano	Suisun Valley Elementary	02-115701	03/25/19	\$ 2,430,878		
Azusa Unified	Los Angeles	Center Middle	03-118262	03/27/19	\$ 2,285,349		
Azusa Unified	Los Angeles	Charles H Lee Elementary	03-118035	03/27/19	\$ 6,076,635		
Pittsburg Unified	Contra Costa	Parkside Elementary	01-117089	03/28/19	\$ 2,120,250		
South Fork Union	Kern	South Fork Elementary	Site/Design	04/02/19	\$ 191,565		
Los Angeles Unified	Los Angeles	George K Porter Middle	03-114965	04/02/19	\$ 7,598,046		
Chowchilla Elementary	Madera	Merle L Fuller Elementary	02-116478	04/02/19	\$ 2,416,860		
Huntington Beach City Elementary	Orange	S A Moffett Elementary	04-116538	04/02/19	\$ 424,168		
Tahoe-Truckee Unified	Placer	Tahoe Truckee High	02-115331	04/02/19	\$ 3,467,947		
Soquel Union Elementary	Santa Cruz	Main Street Elementary	01-117139	04/02/19	\$ 2,095,486	\$	
Templeton Unified	San Luis Obispo	Templeton Elementary	03-117573	04/03/19	\$ 1,957,550		
Armona Union Elementary	Kings	Armona Elementary	02-117025	04/04/19	\$ 2,854,069		
Riverside Unified	Riverside	Harrison Elementary	04-117796	04/04/19	\$ 1,458,062		
Temecula Valley Unified	Riverside	Helen Hunt Jackson Elementary	04-117950	04/04/19	\$ 1,522,390		
Riverside Unified	Riverside	Jefferson Elementary	04-117816	04/05/19	\$ 1,110,222		
Fresno Unified	Fresno	Florence E Rata	02-116111	04/08/19	\$ 819,553		
Guerneville Elementary	Sonoma	Guerneville Elementary	01-117460	04/08/19	\$ 421,564		
Moreno Valley Unified	Riverside	Palm Middle	04-117812	04/09/19	\$ 6,732,139		
Downey Unified	Los Angeles	Downey High	03-118501	04/11/19	\$ 18,649,535		
Downey Unified	Los Angeles	Old River Elementary	03-118264	04/11/19	\$ 467,316	\$-	

				50-04 Date	Estimated State	Estimated Financial
District	County	Site Name	DSA Number	Received	Grant (a)	Hardship (b)
Downey Unified	Los Angeles	Unsworth (Edith) Elementary	03-118550	04/11/19	\$ 1,821,033	
Santa Paula Unified	Ventura	Blanchard Elementary	03-117337	04/12/19	\$ 647,211	\$ -
Fremont Unified	Alameda	Mission Valley Elementary	01-117258	04/15/19	\$ 1,367,183	
Riverside Unified	Riverside	Sunshine Special Education	04-117554	04/15/19	\$ 303,327	
Fremont Unified	Alameda	Oliveira Elementary	01-117218	04/16/19	\$ 2,381,856	\$ -
Kelseyville Unified	Lake	Kelseyville Elementary	01-11111	04/17/19	\$ 2,020,798	\$ 1,347,199
Azusa Unified	Los Angeles	Paramount Elementary	03-119621	04/17/19	\$ 2,097,086	\$ -
Riverside Unified	Riverside	Madison Elementary	04-117805	04/18/19	\$ 2,213,564	\$ -
Richgrove Elementary	Tulare	Richgrove Elementary	02-117127	04/18/19	\$ 1,293,545	
Moreno Valley Unified	Riverside	Seneca Elementary	04-117868	04/23/19	\$ 2,519,257	
Moreno Valley Unified	Riverside	Butterfield Elementary	04-117819	04/23/19	\$ 4,465,560	
Duarte Unified	Los Angeles	Maxwell Academy (PK-8)	03-118014	04/24/19	\$ 1,196,426	
Hermosa Beach City Elementary	Los Angeles	North Elementary	03-118625	04/24/19	\$ 2,762,013	
Grossmont Union High	San Diego	West Hills High	04-116370	04/24/19	\$ 1,903,755	
San Rafael City Elementary	Marin	Venetia Valley K-8	01-117438	04/25/19	\$ 880,542	
Capistrano Unified	Orange	Harold Ambuehl Elementary	04-118034	04/25/19	\$ 3,674,147	
Simi Valley Unified	Ventura	Royal High	03-117455	04/25/19	\$ 1,090,764	
Parlier Unified	Fresno	Mathew J Brletic Elementary	Site/Design	04/30/19	\$ 318,346	
Parlier Unified	Fresno	Cesar E Chavez Elementary	Site/Design	04/30/19	\$ 148,376	
Parlier Unified	Fresno	John C Martinez Elementary	Site/Design	04/30/19	\$ 341,334	
Parlier Unified	Fresno	Parlier High	Site/Design	04/30/19	\$ 366,567	
Parlier Unified	Fresno	Parlier Junior High	Site/Design	04/30/19	\$ 159,149	
Parlier Unified	Fresno	San Joaquin Valley High	Site/Design	04/30/19	\$ 70,419	
Santa Ana Unified	Orange	Wallace R Davis Elementary	04-117485	05/01/19	\$ 1,431,326	
Santa Ana Unified	Orange	Martin R Heninger Elementary	04-117486	05/01/19	\$ 1,709,223	
Orange Unified	Orange	Villa Park High	04-116788	05/02/19	\$ 14,189,194	
Cupertino Union	Santa Clara	William Faria Elementary	01-116964	05/02/19	\$ 2,277,380	
Cupertino Union	Santa Clara	Abraham Lincoln Elementary	01-117305	05/02/19	\$ 1,935,966	
Cupertino Union	Santa Clara	Dwight D Eisenhower Elementary	01-117338	05/02/19	\$ 982,152	
Cupertino Union	Santa Clara	Chester W Nimitz Elementary	01-117337	05/02/19	\$ 534,543	
Center Joint Unified	Sacramento	North Country Elementary	02-117134	05/02/19	\$ 3,124,267	
Ontario-Montclair	San Bernardino	Elderberry Elementary	04-116400	05/03/19	\$ 551,893	
Ontario-Montclair	San Bernardino	Corona Elementary	04-116266	05/03/19	\$ 568,368	
Escalon Unified	San Joaquin	Dent Elementary	02-116870	05/03/19	\$ 5,066,054	
Whittier City Elementary	Los Angeles	Wallen L Andrews Elementary	03-115641	05/06/19	\$ 2,226,525	
Ontario-Montclair	San Bernardino	Del Norte Elementary	04-116398	05/06/19	\$ 636,744	
Ontario-Montclair	San Bernardino	Vernon Middle	04-116474	05/06/19	\$ 307,389	
Templeton Unified	San Luis Obispo	Templeton High	03-118310	05/06/19	\$ 3,459,192	
Mesa Union Elementary	Ventura	Mesa Elementary	Site/Design	05/06/19	\$ 220,709	
Azusa Unified	Los Angeles	Henry Dalton Elementary	03-118729	05/07/19	\$ 629,912	
Mountain View Elementary	Los Angeles	Cogswell Elementary	03-119711	05/07/19	\$ 5,784,370	
Mountain View Elementary	Los Angeles	Monte Vista Elementary	03-119713	05/07/19	\$ 5,959,609	
Mountain View Elementary	Los Angeles	Charles T Kranz Intermediate	03-119702	05/07/19	\$ 7,017,104	
Mountain View Elementary	Los Angeles	Miramonte Elementary	03-119021	05/07/19	\$ 3,115,962	
Mountain View Elementary	Los Angeles	Miramonte Elementary	03-119684	05/07/19	\$ 2,793,804	
Riverside Unified	Riverside	Sierra Middle	04-117469	05/08/19	\$ 98,997	
Redding Elementary	Shasta	Manzanita Elementary	02-117223	05/08/19	\$ 705,100	
Grossmont Union High	San Diego	El Capitan High	04-117430	05/09/19	\$ 155,309	
	Carl Diego		04-117450	00/00/10	ψ 155,509	Ψ -

				50-04 Date	Estimated Sta	ate	Estimated Financia
District	County	Site Name	DSA Number	Received	Grant (a)		Hardship (b)
Templeton Unified	San Luis Obispo	Templeton High	03-116805	05/09/19	\$ 1,467	363	
Edison Elementary	Kern	Orangewood Elementary	03-113574	05/10/19		114	
Paramount Unified	Los Angeles	Lakewood Elementary	03-118687	05/15/19	\$ 2,643	486	\$
Folsom-Cordova Unified	Sacramento	Theodore Judah Elementary	02-117436	05/16/19	\$ 1,638		
Capistrano Unified	Orange	Palisades Elementary	04-118015	05/20/19	\$ 3,509	415	\$
Saddleback Valley Unified	Orange	Lake Forest Elementary	04-117699	05/20/19	\$ 4,906	308	\$
Coachella Valley Unified	Riverside	Palm View Elementary	04-117174	05/20/19	\$ 2,729	876	\$
El Tejon Unified	Kern	Frazier Park Elementary	Site/Design	05/20/19		941	\$ 156,62
El Tejon Unified	Kern	Frazier Mountain High	Site/Design	05/20/19	\$ 253	703	\$ 169,13
El Tejon Unified	Kern	El Tejon Elementary	Site/Design	05/20/19		246	
Island Union Elementary	Kings	Island Elementary	Site/Design	05/23/19	\$ 252		\$ 168,17
Downey Unified	Los Angeles	Lewis (Ed C) Elementary	03-117694	05/23/19	\$ 1,209		
Novato Unified	Marin	Loma Verde Elementary	01-118002	05/23/19	\$ 472		\$
Novato Unified	Marin	Lynwood Elementary	01-118003	05/23/19	\$ 1,184		
Folsom-Cordova Unified	Sacramento	Folsom Hills Elementary	02-117187	05/23/19	\$ 3,060		\$
Oxnard	Ventura	Christa McAuliffe Elementary	03-115302	05/29/19		762	
Greenfield Union Elementary	Monterey	Vista Verde Middle	Site/Design	05/31/19		974	
Greenfield Union Elementary	Monterey	Mary Chapa Academy	Site/Design	05/31/19		363	
Greenfield Union Elementary	Monterey	Oak Avenue Elementary	Site/Design	05/31/19			\$ 156,79
Capistrano Unified	Orange	Aliso Niguel High	04-117252	05/31/19	\$ 2,455		
Santa Ynez Valley Union High	Santa Barbara	Santa Ynez Valley Union High	03-119086	05/31/19	\$ 1,583		
Tustin Unified	Orange	C C Lambert Elementary	04-114722	05/31/19		209	
Tustin Unified	Orange	C E Utt Middle	04-117972	05/31/19	\$ 1,823		\$
Tustin Unified	Orange	Robert Heideman Elementary	04-115919	05/31/19		615	
Tustin Unified	Orange	Tustin High	04-114732	05/31/19	\$ 2,301		
Tustin Unified	Orange	Tustin High	04-113709	05/31/19	\$ 2,301		
Manhattan Beach Unified	Los Angeles	Pacific Elementary	03-119544	05/31/19	\$ 2,064		\$
Manhattan Beach Unified	Los Angeles	Mira Costa High	03-119547	05/31/19	\$ 1,769		
Placer Union High	Placer	Colfax High	02-117341	06/04/19	\$ 1,471		
Placer Union High	Placer	Placer High	02-117359	06/04/19	\$ 3,804		
Freshwater Elementary	Humboldt	Freshwater Elementary	01-118041	06/05/19			\$ 277,30
San Jose Unified	Santa Clara	Willow Glen Elementary	01-108097	06/05/19	\$ 1,651		
Irvine Unified	Orange	Lakeside Middle	04-116529	06/06/19	\$ 435		\$
Irvine Unified	Orange	Bonita Canyon Elementary	04-115833	06/06/19		715	
Irvine Unified	Orange	Greentree Elementary	04-115813	06/06/19		055	
John Swett Unified	Contra Costa	John Swett High	01-117014	06/11/19	\$ 3,398		
Newport-Mesa Unified	Orange	Harbor View Elementary	04-118010	06/12/19	\$ 2,603		
Newport-Mesa Unified	Orange	Maude B Davis Elementary	04-116609	06/12/19	\$ 1,087		
Santa Barbara Unified	Santa Barbara	Washington Elementary	03-118821	06/12/19		269	
Santa Barbara Unified	Santa Barbara	Cleveland Elementary	03-118822	06/12/19		420	
San Joaquin County Office of Education	San Joaquin	John J McFall Elementary	Site/Design	06/13/19		086	
Yuba County Office of Education	Yuba	Virginia School	02-117118	06/13/19		975	
Whittier City Elementary	Los Angeles	Orange Grove Elementary	03-105736	06/13/19	\$ 1,689		
Norris Elementary	Kern	Olive Drive Elementary	03-118389	06/14/19	\$ 2,343		
San Francisco Unified	San Francisco	Washington (George) High	01-117610	06/14/19	\$ 16,508		
Piedmont City Unified	Alameda	Piedmont High	01-117533	06/18/19	\$ 2,058		
San Jose Unified	Santa Clara	Peter Burnett Middle	01-115531	06/18/19	\$ 1,177		
San Jose Unified	Santa Clara	Willow Glen Middle	01-108624	06/18/19	\$ 1,256		
			01-100024	00/10/13	ψ 1,200	100	Ψ

						ted State	Estimated Financial		
District	County	Site Name	DSA Number	Received	Gra	nt (a)	Hards	ship (b)	
Santa Ana Unified	Orange	Walker Elementary	04-117489	06/19/19		2,465,677		-	
Santa Ana Unified	Orange	Cesar E Chavez High	04-117484	06/19/19		1,141,119	\$	-	
Santa Ana Unified	Orange	Pio Pico Elementary	04-117488	06/19/19		2,116,589		-	
Elk Grove Unified	Sacramento	Sheldon High	02-117205	06/19/19	\$	3,424,572	\$	-	
Newport-Mesa Unified	Orange	Estancia High	04-115751	06/21/19	\$	2,220,906	\$	-	
Newport-Mesa Unified	Orange	Heinz Kaiser Elementary	04-116993	06/21/19	\$	1,742,838	\$	-	
Tustin Unified	Orange	Foothill High	04-113765	06/24/19	\$	1,730,669	\$	-	
Yuba County Office of Education	Yuba	Anna Bell Karr	02-117468	06/25/19	\$	195,789	\$	130,526	
San Ramon Valley Unified	Contra Costa	Twin Creeks Elementary	01-114608	06/25/19	\$	716,811	\$	-	
Kings Canyon Joint Unified	Fresno	Great Western Elementary	02-116561	06/25/19	\$	2,240,181		-	
Whittier City Elementary	Los Angeles	Lou Henry Hoover Elementary	03-105735	06/26/19	\$	2,910,388	\$	-	
San Marcos Unified	San Diego	Alvin M Dunn Elementary	04-116805	06/26/19	\$	1,013,632	\$	-	
Garden Grove Unified	Orange	Faylane Elementary	04-113987	06/27/19	\$	337,455	\$	-	
Garden Grove Unified	Orange	Riverdale Elementary	04-116420	06/27/19	\$	715,239	\$	-	
Garden Grove Unified	Orange	Parkview Elementary	04-116276	06/27/19	\$	535,442	\$	-	
Garden Grove Unified	Orange	R F Hazard Elementary	04-115414	06/27/19	\$	138,941	\$	-	
Garden Grove Unified	Orange	Donald S Jordan Intermediate	04-114033	06/27/19	\$	257,453	\$	-	
Monterey Peninsula Unified	Monterey	Monterey High	01-117753	06/28/19	\$	1,847,583	\$	-	
Eureka City Schools	Humboldt	Lincoln Elementary	01-111362	06/28/19	\$	2,151,390	\$	-	
San Francisco Unified	San Francisco	Lafayette Elementary	01-117769	07/01/19		1,746,645		-	
San Ramon Valley Unified	Contra Costa	Sycamore Valley Elementary	01-117096	07/02/19	\$	3,098,753		-	
Davis Joint Unified	Yolo	Ralph Waldo Emerson Junior High	02-114292	07/03/19		1,957,608		-	
Santa Barbara Unified	Santa Barbara	Santa Barbara Junior High	03-118649	07/03/19	\$	5,836,750		-	
Pomona Unified	Los Angeles	Roosevelt Elementary	03-119226	07/11/19	\$	3,700,706		-	
Moreno Valley Unified	Riverside	Serrano Elementary	04-117854	07/11/19	\$	3,284,803	\$	2,189,869	
Moreno Valley Unified	Riverside	Hidden Springs Elementary	04-117846	07/11/19	\$	1,277,989	\$	851,993	
Moreno Valley Unified	Riverside	Hendrick Ranch Elementary	04-117881	07/11/19	\$	1,818,818	\$	1,212,545	
Moreno Valley Unified	Riverside	Cloverdale Elementary	04-117856	07/11/19	\$	3,815,272	\$	2,543,515	
Moreno Valley Unified	Riverside	Bear Valley Elementary	04-117898	07/11/19	\$	4,476,071		2,984,047	
Moreno Valley Unified	Riverside	Mountain View Middle	04-117823	07/11/19	\$	6,770,235		4,513,490	
Moreno Valley Unified	Riverside	Honey Hollow Elementary	04-117855	07/11/19	\$	3,141,216	\$	2,094,144	
Moreno Valley Unified	Riverside	Ridge Crest Elementary	04-117820	07/11/19	\$	2,695,299	\$	1,796,866	
Yuba County Office of Education	Yuba	Virginia School	02-117579	07/19/19	\$	843,714	\$	562,476	
Placer Union High	Placer	Del Oro High	02-117360	07/19/19	\$	3,939,831	\$	-	
Azusa Unified	Los Angeles	Charles H Lee Elementary	03-120002	07/22/19	\$	2,799,664	\$	-	
Azusa Unified	Los Angeles	Gladstone High	03-116754	07/22/19	\$	867,640	\$	-	
Galt Joint Union Elementary	Sacramento	Vernon E Greer Elementary	02-116669	07/22/19	\$	2,249,078		-	
Washington Unified	Yolo	Elkhorn Village Elementary	02-114393	07/23/19	\$	1,425,135	\$	-	
San Jose Unified	Santa Clara	Leland High	01-109290	07/26/19	\$	2,172,167	\$	-	
Montague Elementary	Siskiyou	Montague Elementary	Site/Design	07/26/19	\$	1,221,836	\$	814,557	
Tulare County Office of Education	Tulare	LB Hill Learning Cntr	02-117142	08/02/19	\$	1,360,110	\$	906,740	
Fremont Unified	Alameda	John M Horner Junior High	01-116600	08/02/19	\$	3,154,754		-	
San Francisco Unified	San Francisco	Milk (Harvey) Civil Rights Elementary	01-118065	08/05/19	\$	1,059,695		-	
Novato Unified	Marin	San Marin High	01-117833	08/07/19	\$	756,041		-	
Redwood City Elementary	San Mateo	John F Kennedy Middle	01-117968	08/08/19	\$	3,277,173		-	
Los Angeles Unified	Los Angeles	Audubon Middle	03-117732	08/09/19		2,245,921		-	
Los Angeles Unified	Los Angeles	Tenth Street Elementary	03-114945	08/09/19		2,319,140		-	
Roseville Joint Union High	Placer	Granite Bay High	02-117352	08/09/19	\$	2,784,623		-	

				50-04 Date	Estimated State	Estimated Financial
District	County	Site Name	DSA Number	Received	Grant (a)	Hardship (b)
Roseville Joint Union High	Placer	Oakmont High	02-117308	08/09/19	\$ 3,192,270	
Monson-Sultana Joint Union Elementary	Tulare	Monson-Sultana Elementary	02-117490	08/09/19	\$ 905,713	
Culver City Unified	Los Angeles	La Ballona Elementary	03-117972	08/12/19	\$ 448,287	
Novato Unified	Marin	Novato High	01-117947	08/12/19	\$ 1,432,028	\$ -
Corona-Norco Unified	Riverside	Norco Intermediate	04-117938	08/12/19	\$ 812,816	\$-
Stockton Unified	San Joaquin	Cleveland Elementary	02-116886	08/12/19	\$ 3,874,216	\$-
Moreno Valley Unified	Riverside	Canyon Springs High	04-117843	08/13/19	\$ 15,244,687	\$-
Orange Unified	Orange	Canyon High	04-117300	08/14/19	\$ 7,032,986	\$-
Kern High	Kern	Bakersfield High	03-118972	08/16/19	\$ 13,705,939	\$-
Tahoe-Truckee Unified	Placer	Sierra Expeditionary Learning	02-114939	08/16/19	\$ 1,146,384	\$-
Los Angeles Unified	Los Angeles	Sixty-Eight Street Elementary	03-118160	08/19/19	\$ 1,690,286	\$-
Whittier City Elementary	Los Angeles	Mill Elementary	03-106560	08/19/19	\$ 1,393,200	\$-
Grass Valley Elementary	Nevada	Grass Valley Charter	02-117269	08/19/19	\$ 2,556,209	\$-
Grass Valley Elementary	Nevada	Margaret G Scotten Elementary	02-117268	08/19/19	\$ 2,476,211	\$-
Los Nietos	Los Angeles	Aeolian Elementary	03-114092	08/23/19	\$ 2,812,991	\$-
Elk Grove Unified	Sacramento	Joseph Kerr Middle	02-117149	08/23/19	\$ 2,188,989	\$-
Lucia Mar Unified	San Luis Obispo	Oceano Elementary	03-118642	08/26/19	\$ 1,690,526	\$-
Lucia Mar Unified	San Luis Obispo	Mesa Middle	03-118807	08/26/19	\$ 2,934,810	\$-
Moraga Elementary	Contra Costa	Camino Pablo Elementary	01-117857	08/26/19	\$ 701,440	\$-
Le Grand Union	Merced	Le Grand Elementary	Site/Design	08/26/19	\$ 302,660	\$ 201,774
Colusa Unified	Colusa	Burchfield Primary	02-114561	08/28/19	\$ 1,147,073	\$-
Colusa Unified	Colusa	Colusa High	02-114560	08/28/19	\$ 1,178,921	\$-
Colusa Unified	Colusa	Egling Middle	02-114558	08/28/19	\$ 1,413,093	\$-
Saddleback Valley Unified	Orange	Rancho Santa Margarita	04-117874	08/29/19	\$ 6,019,974	\$-
Desert Sands Unified	Riverside	Indio Middle	04-117991	08/29/19	\$ 4,500,965	
Riverside Unified	Riverside	Magnolia Elementary	04-117814	08/29/19	\$ 670,308	\$-
Riverside Unified	Riverside	Fremont Elementary	04-117892	08/29/19	\$ 1,494,294	\$-
Azusa Unified	Los Angeles	Murray Elementary	03-118150	08/30/19	\$ 1,372,382	\$-
San Francisco Unified	San Francisco	Garfield Elementary	01-117815	08/30/19	\$ 1,805,257	\$-
Kern Union High	Kern	North High	03-114830	09/03/19	\$ 4,559,315	
Chicago Park Elementary	Nevada	Chicago Park Elementary	02-117469	09/04/19	\$ 242,080	\$ 161,387
Chicago Park Elementary	Nevada	Chicago Park Community Charter	02-117469	09/04/19	\$ 439,813	\$ 293,209
Bennett Valley Union Elementary	Sonoma	Yulupa Elementary	01-112640	09/12/19	\$ 264,042	
Hanford Elementary	Kings	Lincoln Elementary	02-117625	09/13/19	\$ 2,683,314	
Hanford Elementary	Kings	George Washington	02-117307	09/13/19	\$ 2,476,072	
Desert Sands Unified	Riverside	Kennedy Elementary	04-118249	09/16/19	\$ 402,918	
Newport-Mesa Unified	Orange	Wilson Elementary	04-116611	09/17/19	\$ 1,802,983	
San Jose Unified	Santa Clara	Willow Glen High	01-108611	09/17/19	\$ 2,212,543	
San Jose Unified	Santa Clara	Lincoln High	01-117168	09/17/19	\$ 2,538,379	
Moreno Valley Unified	Riverside	Vista Heights	04-117821	09/19/19	\$ 6,163,856	
Riverside Unified	Riverside	Adams Elementary	04-118175	09/19/19	\$ 1,012,227	\$-
Panama-Buena Vista Union	Kern	Panama Elementary	03-118288	09/26/19	\$ 3,301,060	
Saugus Union Elementary	Los Angeles	Plum Canyon Elementary	03-119335	09/26/19	\$ 1,233,580	
Etiwanda Elementary	San Bernardino	Windrows Elementary	04-116986	09/26/19	\$ 3,255,348	
Walnut Valley Unified	Los Angeles	Diamond Bar High	03-119136	09/30/19	\$ 13,519,632	
Center Joint Unified	Sacramento	Oak Hill Elementary	02-117135	09/30/19	\$ 3,641,528	
Moreno Valley Unified	Riverside	Badger Springs Middle	04-117899	10/08/19	\$ 5,234,589	
Alta Vista Elementary	Tulare	Alta Vista Elementary	02-117379	10/08/19	\$ 1,656,832	\$ 1,104,555

				50-04 Date	Estimated State	Estimated Financial
District	County	Site Name	DSA Number	Received	Grant (a)	Hardship (b)
Rockford Elementary	Tulare	Rockford Elementary	02-117409	10/08/19	\$ 442,844	
Wheatland Union High	Yuba	Wheatland Union High	02-117351	10/09/19	\$ 3,786,222	
Monterey Peninsula Unified	Monterey	George C Marshall Elementary	01-118121	10/11/19	\$ 691,138	
Monterey Peninsula Unified	Monterey	Highland Elementary	01-118108	10/11/19	\$ 550,516	
Monterey Peninsula Unified	Monterey	Monte Vista Elementary	01-118005	10/11/19	\$ 2,092,964	\$ -
Monterey Peninsula Unified	Monterey	Marina Vista Elementary	01-118107	10/14/19	\$ 754,887	\$-
Sacramento City Unified	Sacramento	American Legion High (Continuation)	02-116158	10/17/19	\$ 376,386	\$-
Sacramento City Unified	Sacramento	West Campus	02-115633	10/17/19	\$ 540,268	
Washington Unified	Yolo	Washington Middle College High	02-114394	10/17/19	\$ 1,243,180	\$-
Visalia Unified	Tulare	Golden West High	02-116479	10/18/19	\$ 11,715,960	\$ -
Whittier City Elementary	Los Angeles	Daniel Phelan Elementary	03-106561	10/23/19	\$ 1,769,640	
Whittier City Elementary	Los Angeles	Lydia Jackson Elementary	03-107193	10/23/19	\$ 1,434,996	
Whittier City Elementary	Los Angeles	West Whittier Elementary	03-107194	10/23/19	\$ 5,566,584	
Elk Grove Unified	Sacramento	Foulks Ranch Elementary	02-117399	10/24/19	\$ 2,043,360	
Monterey Peninsula Unified	Monterey	La Mesa Elementary	01-118004	10/25/19	\$ 260,145	
Monterey Peninsula Unified	Monterey	Foothill Elementary	01-118109	10/25/19	\$ 666,640	
Redwood City Elementary	San Mateo	Orion Alternative	01-117236	10/25/19	\$ 550,482	
North Cow Creek Elementary	Shasta	North Cow Creek Elementary	Site/Design	10/25/19	\$ 252,263	
Palmdale Elementary	Los Angeles	Dos Caminos Elementary	03-115845	10/30/19	\$ 906,607	
Glendale Unified	Los Angeles	College View	03-115058	10/31/19	\$ 1,313,607	
Mission Union Elementary	Monterey	Mission Elementary	01-118422	10/31/19	\$ 334,060	
Corcoran Joint Unified	Kings	John Muir Middle	02-116090	11/08/19	\$ 1,888,499	
Corcoran Joint Unified	Kings	Mark Twain Elementary	02-116065	11/08/19	\$ 1,668,660	
Riverside Unified	Riverside	University Heights Middle	04-117674	11/14/19	\$ 418,281	
Sylvan Union Elementary	Stanislaus	Elizabeth Ustach Middle	02-117460	11/18/19	\$ 5,174,338	
Plaza Elementary	Glenn	Plaza Elementary	02-117528	11/19/19	\$ 1,022,988	
Hanford Elementary	Kings	Lee Richmond Elementary	02-117535	11/19/19	\$ 1,533,537	
Hesperia Unified	San Bernardino	Joshua Circle Elementary	04-117025	11/19/19	\$ 2,061,850	
Hesperia Unified	San Bernardino	Sultana High	04-117026	11/19/19	\$ 2,040,420	
Whittier City Elementary	Los Angeles	Christian Sorensen Elementary	03-115379	11/20/19	\$ 3,126,055	
Centralia Elementary	Orange	San Marino Elementary	04-118111	11/21/19	\$ 532,907	
Oak Park Unified	Ventura	Brookside Elementary	03-119461	11/21/19	\$ 2,943,843	
Hanford Elementary	Kings	Roosevelt Elementary	02-117610	11/25/19	\$ 1,205,134	
Burton Elementary	Tulare	Oak Grove Elementary	02-117043	11/25/19	\$ 2,939,952	
Burton Elementary	Tulare	Burton Elementary	02-117097	11/25/19	\$ 1,776,355	
Burton Elementary	Tulare	Jim Maples Academy	02-117158	11/25/19	\$ 2,122,800	
Santa Paula Unified	Ventura	Barbara Webster Elementary	03-117697	11/25/19	\$ 1,791,587	
Waterford Unified	Stanislaus	Richard M Moon Primary	Site/Design	11/26/19	\$ 408,014	
Waterford Unified	Stanislaus	Lucille Whitehead Intermediate	Site/Design	11/26/19	\$ 95,434	
Waterford Unified	Stanislaus	Waterford Junior High	Site/Design	11/26/19	\$ 230,927	
Waterford Unified	Stanislaus	Sentinel High	Site/Design	11/26/19	\$ 16,399	
Moraga Elementary	Contra Costa	Donald L Rheem Elementary	01-117858	12/02/19	\$ 2,671,694	
Morongo Unified	San Bernardino	Yucca Valley High	04-118319	12/02/19	\$ 1,384,070	
Mountain View-Los Altos Union High	Santa Clara	Mountain View High	01-117904	12/02/19	\$ 3,835,811	
Los Alamitos Unified	Orange	Rossmoor Elementary	04-114736	12/02/19	\$ 626,198	
Los Nietos	Los Angeles	Ada S Nelson Elementary	03-114094	12/06/19	\$ 2,021,740	
Whittier City Elementary	Los Angeles	Katherine Edwards Middle	03-118600	12/18/19	\$ 6,543,024	
Riverside Unified	Riverside	Alcott Elementary	04-117959	12/19/19	\$ 0,543,024 \$ 1,013,094	
		Priodit Liomentaly	04-117339	12/13/13	φ 1,013,094	Ψ -

				50-04 Date	Esti	mated State	Estimated Financial
District	County	Site Name	DSA Number	Received		Grant (a)	Hardship (b)
Los Angeles Unified	Los Angeles	Ninety-Third Street Elementary	03-116755	12/20/19	\$	900,630	
Los Angeles Unified	Los Angeles	Foshay Learning Center	03-116888	12/20/19	\$	4,012,461	\$ -
Los Angeles Unified	Los Angeles	Venice Senior High	03-119154	12/20/19	\$	7,478,560	
San Rafael City High	Marin	San Rafael High	01-115533	12/20/19	\$	986,446	
Monterey Peninsula Unified	Monterey	Seaside Middle	01-118122	12/20/19	\$	2,011,747	\$-
Riverside Unified	Riverside	Longfellow Elementary	04-117960	12/26/19	\$	1,356,938	\$-
Rosemead Elementary	Los Angeles	Muscatel Middle	03-109178	01/06/20	\$	4,030,939	\$-
Little Lake City Elementary	Los Angeles	Lakeside Middle	03-115454	01/13/20	\$	4,543,695	\$ -
Corona-Norco Unified	Riverside	Jefferson Elementary	04-118005	01/15/20	\$	2,544,857	
Center Joint Unified	Sacramento	Center High	02-117487	01/16/20	\$	8,971,020	\$ 5,980,680
Woodlake Unified	Tulare	Woodlake Valley Middle	02-117237	01/16/20	\$		\$ -
Calexico Unified	Imperial	Calexico High	04-117794	01/21/20	\$	18,119,529	
Redwood City Elementary	San Mateo	Hawes Elementary	01-117951	01/21/20	\$	491,590	
Los Nietos	Los Angeles	Los Nietos Middle	03-116199	01/24/20	\$	569,446	
Rosemead Elementary	Los Angeles	Muscatel Middle	03-114328	01/24/20	\$	1,904,011	
Oak Park Unified	Ventura	Medea Creek Middle	03-119462	01/24/20	\$	5,746,358	
Monterey County Office of Education	Monterey	Bard Blades (TMR)	01-117689	01/27/20	\$	814,737	
San Lorenzo Unified	Alameda	Colonial Acres Elementary	01-116536	01/27/20	\$	1,022,207	
Los Angeles Unified	Los Angeles	Susan Miller Dorsey Senior High	03-117794	01/28/20	\$		\$-
Anaheim Union High	Orange	Western High	04-118221	01/28/20	\$	2,579,977	
East Side Union High	Santa Clara	William C Overfelt High	01-117865	01/28/20	\$	246,855	
Whittier City Elementary	Los Angeles	Longfellow Elementary	03-106559	01/29/20	\$	3,420,166	
Tulare City	Tulare	Roosevelt Elementary	02-114627	01/29/20	\$	2,470,914	
Central Union High	Imperial	Southwest High	04-118097	01/31/20	\$	1,349,208	
Las Virgenes Unified	Los Angeles	White Oak Elementary	03-101924	02/03/20	\$	1,351,367	
Garden Grove Unified	Orange	Morningside Elementary	04-115411	02/04/20	\$	273,783	
Walnut Valley Unified	Los Angeles	South Pointe Middle	03-118739	02/04/20	\$	950,894	\$-
Los Alamitos Unified	Orange	Jack L Weaver Elementary	04-116464	02/04/20	\$	355,161	
Castro Valley Unified	Alameda	Creekside Middle	01-117540	02/05/20	\$	1,165,308	
Long Beach Unified	Los Angeles	Alvarado Elementary	03-119262	02/06/20	\$	2,002,889	
Long Beach Unified	Los Angeles	Bixby Elementary	03-119200	02/06/20	\$	2,585,231	
Greenfield Union	Kern	Planz Elementary	Site/Design	02/07/20	\$	228,942	
Greenfield Union	Kern	Plantation Elementary	Site/Design	02/07/20	\$	172,273	
Greenfield Union	Kern	Leon H Ollivier Middle	Site/Design	02/07/20	\$	899,293	
Greenfield Union	Kern	Raffaello Palla Elementary	Site/Design	02/07/20	\$	698,160	
Greenfield Union	Kern	McKee Middle	Site/Design	02/07/20	\$	655,251	
Greenfield Union	Kern	W A Kendrick Elementary	Site/Design	02/07/20	\$	615,801	
Greenfield Union	Kern	Greenfield Middle	Site/Design	02/07/20	\$	234,649	
Greenfield Union	Kern	Fairview Elementary	Site/Design	02/07/20	\$	423,162	
Long Beach Unified	Los Angeles	Muir Elementary	03-119244	02/07/20	\$	7,924,918	
		Los Coyotes Elementary	04-118606	02/07/20	\$	125,931	
Fountain Valley Elementary	Orange Orange	Tamura (Hisamatsu) Elementary	04-117588	02/10/20	\$	1,476,090	
Fountain Valley Elementary	Orange	Newland (William T) Elementary	04-117591	02/10/20	۵ \$	2,318,769	
Del Norte County Unified	Del Norte	Mary Peacock Elementary	01-118086	02/10/20	\$	1,883,811	
Del Norte County Unified	Del Norte	Bess Maxwell Elementary	01-118085	02/11/20	\$	1,423,794	
Del Norte County Unified	Del Norte	Pine Grove Elementary	01-118087	02/11/20	\$	1,423,794	
Garden Grove Unified		Newhope Elementary	04-114093	02/11/20	_	432,606	
San Ramon Valley Unified	Orange	Rancho Romero Elementary			\$	3,143,938	
	Contra Costa	INANCIO NOMEIO Elementary	01-116911	02/13/20	\$	3,143,938	ψ -

				50-04 Date	Est	timated State	Estimated Financ	cial
District	County	Site Name	DSA Number	Received	_	Grant (a)	Hardship (b)	
San Ramon Valley Unified	Contra Costa	Vista Grande Elementary	01-116980	02/13/20	\$	2,013,096		-
Redwood City Elementary	San Mateo	Henry Ford Elementary	01-117900	02/18/20	\$	1,857,848	\$	-
Martinez Unified	Contra Costa	John Muir Elementary	01-118033	02/24/20	\$	863,677		-
Kelseyville Unified	Lake	Riviera Elementary	01-118093	02/24/20	\$	1,497,543	\$ 998,3	362
Kelseyville Unified	Lake	Mountain Vista Middle	01-117974	02/24/20	\$	2,445,681		-
Palo Alto Unified	Santa Clara	Palo Alto High	01-115352	02/24/20	\$	2,528,747	\$	-
Kelseyville Unified	Lake	Kelseyville Elementary	01-118115	02/26/20	\$	1,208,056	\$ 805,3	371
Chino Valley Unified	San Bernardino	Ruben S Ayala High	04-118029	02/27/20	\$	7,953,343		- 1
Moreno Valley Unified	Riverside	North Ridge Elementary	04-117822	02/28/20	\$	3,739,924		-
Cajon Valley Union	San Diego	Johnson Elementary	04-118531	02/28/20	\$	126,661		-
Downey Unified	Los Angeles	Stauffer (Mary R) Middle	03-119396	03/02/20	\$	1,326,775		-
Brentwood Union Elementary	Contra Costa	Edna Hill Middle	01-118117	03/03/20	\$	3,020,040		-
West Contra Costa Unified	Contra Costa	Wilson Elementary	01-117849	03/03/20	\$	3,844,145		-
Norwalk-La Mirada Unified	Los Angeles	La Mirada High	03-118224	03/03/20	\$	976,743		-
Long Beach Unified	Los Angeles	Madison Elementary	03-119241	03/04/20	\$	3,795,170		-
Carlsbad Unified	San Diego	Magnolia Elementary	04-118609	03/04/20	\$	881,515		-
Manhattan Beach Unified	Los Angeles	Opal Robinson Elementary	03-120170	03/04/20	\$	5,158,125		-
West Contra Costa Unified	Contra Costa	Richmond Unified Alter Ed	01-118099	03/05/20	\$	1,245,850		
San Francisco Unified	San Francisco	Sheridan Elementary	01-118281	03/05/20	\$	838,564	\$	-
Sunnyside Union Elementary	Tulare	Sunnyside Elementary	Site/Design	03/06/20	\$	234,947		631
Santee	San Diego	Pepper Drive Elementary	04-114604	03/09/20	\$	5,936,708		-
Happy Valley Elementary	Santa Cruz	Happy Valley Elementary	01-117408	03/10/20	\$	921,035		023
Little Lake City Elementary	Los Angeles	Lake Center Middle	03-115453	03/12/20	\$	5,032,565	\$	-
Little Lake City Elementary	Los Angeles	Lakeland Elementary	03-116782	03/13/20	\$	3,256,864		
Liberty Union High	Contra Costa	Liberty High	01-117742	03/16/20	\$	5,750,850		-
Los Angeles Unified	Los Angeles	Manhattan Place Elementary	03-117569	03/16/20	\$	2,228,899		
Manhattan Beach Unified	Los Angeles	Meadows Avenue Elementary	03-120169	03/16/20	\$	1,448,092	\$	-
Santee	San Diego	Sycamore Canyon Elementary	04-118743	03/17/20	\$	280,308		
Santee	San Diego	PRIDE Academy at Prospect Avenue	04-118742	03/18/20	\$		\$	-
Ontario-Montclair	San Bernardino	Central Language Academy	04-118489	03/19/20	\$	493,206		
Ontario-Montclair	San Bernardino	Euclid Elementary	04-118364	03/19/20	\$	493,206	\$	-
Santee	San Diego	Chet F Harritt Elementary	04-118693	03/19/20	\$	1,391,641		
Mountain View Elementary	Los Angeles	Cogswell Elementary	03-119020	03/24/20	\$	747,648		-
Downey Unified	Los Angeles	Doty Middle	03-119313	03/26/20	\$	6,509,783		<u> </u>
Anaheim Elementary	Orange	Sunkist Elementary	04-117365	03/31/20	\$	8,021,867	\$	-
Santa Monica-Malibu Unified	Los Angeles	Malibu High	03-117622	04/01/20	\$	238,260		_
Mountain View Elementary	Los Angeles	Jerry Voorhis Elementary	03-120499	04/08/20	\$	2,412,065		-
Dinuba Unified	Tulare	Dinuba High	02-117424	04/08/20	\$	4,090,672		115
Los Nietos	Los Angeles	Rancho Santa Gertrudes Elementary	03-112702	04/10/20	\$	1,783,452		-
Little Lake City Elementary	Los Angeles	Cresson Elementary	03-116783	04/15/20	\$	3,314,669		_
Little Lake City Elementary	Los Angeles	William W Orr Elementary	03-117725	04/15/20	\$	3,552,290		_
Little Lake City Elementary	Los Angeles	Paddison Elementary	03-117723	04/15/20	\$	2,602,126		_
Little Lake City Elementary	Los Angeles	Jersey Avenue Elementary	03-116781	04/15/20	\$	4,404,263		_
Little Lake City Elementary	Los Angeles	Lakeview Elementary	03-117724	04/15/20	\$	1,334,905		
Little Lake City Elementary	Los Angeles	Studebaker Elementary	03-116784	04/15/20	\$	6,104,596		_
Miller Creek (aka Dixie) Elementary	Marin	Miller Creek Middle	01-118118	04/20/20	\$	3,011,768		
Azusa Unified	Los Angeles	Azusa High	03-118750	04/23/20	\$	2,656,453		-
Piedmont City Unified	Alameda	Millennium High Alternative	01-117533	04/23/20	\$	1,143,058		-
	Alameua		01-117000	04/21/20	Ψ	1,143,030	Ψ	-

				50-04 Date	Estimated State	Estimated Financial
District	County	Site Name	DSA Number	Received	Grant (a)	Hardship (b)
Piedmont City Unified	Alameda	Piedmont Middle	01-117533	04/27/20	\$ 3,618,536	
Woodville Union Elementary	Tulare	Woodville Elementary	02-117653	04/27/20	\$ 1,384,262	\$ 922,841
Cupertino Union	Santa Clara	Louis E. Stocklmeir Elementary	01-117343	05/05/20	\$ 2,553,029	
Whittier City Elementary	Los Angeles	Lydia Jackson Elementary	03-118601	05/07/20	\$ 2,420,600	\$ -
Standard Elementary	Kern	Standard Elementary	03-119797	05/08/20	\$ 2,438,578	\$-
Santa Cruz City Elementary	Santa Cruz	Gault Elementary	01-116894	05/08/20	\$ 766,614	\$ 511,076
Benicia Unified	Solano	Benicia Middle	02-117036	05/13/20	\$ 3,201,689	\$-
Santa Cruz City Elementary	Santa Cruz	Westlake Elementary	01-118050	05/26/20	\$ 337,743	\$-
Santa Cruz City High	Santa Cruz	Mission Hill Middle	01-116900	05/26/20	\$ 963,477	\$-
Santa Cruz City High	Santa Cruz	Mission Hill Middle	01-118048	05/26/20	\$ 345,040	
Los Angeles Unified	Los Angeles	Haddon Avenue Elementary	03-111619	05/27/20	\$ 567,071	\$ -
Keyes Union	Stanislaus	Keyes Elementary	02-115079	05/28/20	\$ 977,602	
San Francisco Unified	San Francisco	Clarendon Alternative Elementary	01-117739	06/05/20	\$ 1,221,651	
San Jose Unified	Santa Clara	Pioneer High	01-117508	06/08/20	\$ 5,396,312	
Sutter Union High	Sutter	Butte View High	Site/Design	06/08/20	\$ 53,050	
Exeter Unified	Tulare	Lincoln Elementary	02-117498	06/08/20	\$ 3,223,827	
Mountain View Elementary	Los Angeles	Baker Elementary	03-119022	06/09/20	\$ 1,216,485	
Mountain View Elementary	Los Angeles	Maxson Elementary	03-119871	06/09/20	\$ 2,070,824	
Desert Sands Unified	Riverside	James Monroe Elementary	04-119005	06/12/20	\$ 3,505,912	
Happy Camp Union Elementary	Siskiyou	Happy Camp Elementary	Site/Design	06/12/20	\$ 151,321	
Santa Cruz City Elementary	Santa Cruz	Bay View Elementary	01-117916	06/18/20	\$ 2,335,181	
Santa Cruz City Elementary	Santa Cruz	De Laveaga Elementary	01-117910	06/18/20	\$ 684,116	
Sanger Unified	Fresno	Wilson Elementary	02-117576	06/19/20	\$ 2,240,838	
Culver City Unified	Los Angeles	Linwood E Howe Elementary	03-117985	06/19/20	\$ 1,144,606	
Moraga Elementary	Contra Costa	Joaquin Moraga Intermediate	01-118563	06/22/20	\$ 816,506	
Western Placer Unified	Placer	Glen Edwards Middle	02-117099	06/22/20	\$ 97,093	
Chino Valley Unified	San Bernardino	Robert O Townsend Junior High	04-117235	06/22/20	\$ 5,692,017	
Chino Valley Unified	San Bernardino	Canyon Hills Junior High	04-117236	06/22/20	\$ 5,297,919	
Castro Valley Unified	Alameda	Castro Valley High	01-118314	06/25/20	\$ 3,614,585	
Culver City Unified	Los Angeles	El Rincon Elementary	03-117113	06/29/20	\$ 3,014,303 \$ 822,716	
North Cow Creek Elementary	Shasta	North Cow Creek Elementary	04-118162	06/29/20	\$ 872,946	
Whittier City Elementary	Los Angeles	Lydia Jackson Elementary	03-118811	06/30/20	\$ 1,302,684	
Redwood City Elementary	San Mateo	Selby Lane Elementary	01-117936	07/01/20	\$ 2,416,873	
Rosemead Elementary	Los Angeles	Mildred B Janson Elementary	03-118778	07/14/20	\$ 2,320,503	
Tulare City	Tulare	Wilson Elementary	02-118021	07/17/20	\$ 1,329,829	
Folsom-Cordova Unified	Sacramento	Sutter Middle	02-117495	07/20/20	\$ 6,814,963	
Los Alamitos Unified	Orange	Francis Hopkinson Elementary	02-117495	07/20/20	\$ 0,814,903 \$ 1,331,170	
Rowland Unified	Los Angeles	Stanley G Oswalt Academy	03-119817	07/23/20	\$ 4,323,818	
Campbell Union High	Santa Clara			07/28/20		
		Prospect High	01-116954	07/28/20		
Campbell Union High	Santa Clara	Del Mar High	01-117321	0 = 10 0 10 0	\$ 101,568	
Campbell Union High	Santa Clara	Westmont High	01-117322	07/28/20	\$ 454,481	
Santa Ana Unified	Orange	Muir Elementary	04-117781	07/30/20	\$ 4,894,661	
Fountain Valley Elementary	Orange	Gisler (Robert) Elementary	04-118657	08/05/20	\$ 833,071	
Culver City Unified	Los Angeles	Culver City High	03-120611	08/06/20	\$ 231,309	
Oakland Unified	Alameda	Manzanita Elementary	01-108743	08/07/20	\$ 3,004,306	
Menifee Union Elementary	Riverside	Menifee Valley Middle	04-118180	08/07/20	\$ 5,664,890	
San Dieguito Union High	San Diego	Sunset High (Continuation)	04-117807	08/07/20	\$ 1,189,752	
Azusa Unified	Los Angeles	Slauson Intermediate	03-119968	08/10/20	\$ 736,951	\$ -

				50-04 Date	Estimated State	Estimated Financial
District	County	Site Name	DSA Number	Received	Grant (a)	Hardship (b)
Santa Barbara Unified	Santa Barbara	Santa Barbara Senior High	03-120342	08/10/20	\$ 37,749	\$-
Mountain View Elementary	Los Angeles	Willard F Payne Elementary	03-119019	08/17/20	\$ 920,247	\$-
Santa Paula Unified	Ventura	Thelma Bedell Elementary	03-119955	08/21/20	\$ 1,353,374	\$-
Morgan Hill Unified	Santa Clara	Nordstrom Elementary	01-118364	08/25/20	\$ 3,569,254	\$-
Plumas Unified	Plumas	Quincy Elementary	02-117321	08/28/20	\$ 2,502,911	\$-
Knights Ferry Elementary	Stanislaus	Knights Ferry Elementary	02-118085	08/28/20	\$ 965,899	\$-
Martinez Unified	Contra Costa	Alhambra Senior High	01-118152	08/31/20	\$ 2,013,416	\$-
Grossmont Union High	San Diego	Granite Hills High	04-118912	08/31/20	\$ 1,100,157	\$-

Summary of Received-Exceeds for					
Modernization Funding	Total (in Dollars)				
Subtotal of Estimated State Grant					
(Column F)	\$	1,012,077,157			
Subtotal of Estimated Financial Hardship					
(Column G)	\$	65,508,102			
Total of Estimated State Grant and					
Financial Hardship	\$	1,077,585,260			

INFORMATION ITEM

FACILITY HARDSHIP/REHABILITATION APPROVALS WITHOUT FUNDING

As of August 26, 2020

FACILITY HARDSHIP/REHABILITATION APPROVALS WITHOUT FUNDING

		As of	8/26/2020	State Allocation Board						
FACILITY HARDSHIP										
School District	County	Program	Application Number	School Site Name	SAB Approval Date	Funding Application Due Date		Estimated tate Grant		
Scotia Union Elementary	Humboldt	Facility Hardship	51/63024-00-001	Stanwood A. Murphy Elementary	8/26/2020	2/26/2022	\$	7,349,772	*	
Estimated Total Nood (State Share)										

Estimated Total Need (State Share) \$ 7,349,772

REHABILITATION

School District	County	Program	Application Number	School Site Name	SAB Approval Date	Funding Application Due Date		Estimated State Grant	
Lewiston Elementary	Trinity	Facility Hardship	58/71746-00-002	Lewiston Elementary	9/25/2019	3/25/2021	\$	502,314	
Greenfield Union Elementary	Monterey	Facility Hardship	58/66035-00-004	Mary Chapa Academy	8/26/202	2/26/2022	\$	823,537	
Greenfield Union Elementary	Monterey	Facility Hardship	58/66035-00-006	Mary Chapa Academy	8/26/2020	2/262022	\$	166,478	
Burnt Ranch Elementary	Trinity	Facility Hardship	58/71662-00-001	Burnt Ranch Elementary	8/26/2020	2/26/2022	\$	222,977	
		Estimated Total Need (State Share)			¢	1 715 204			

Estimated Total Need (State Share) \$ 1,715,306

\$ 9,065,078

*These projects have received approvals for design funding which are included in the Estimated State Grant amount.

Facility Hardship and Rehabilitation Estimated Total Need (State Share)

Section 1859.81. Financial Hardship.

Except for Joint-Use Projects and Career Technical Education Facilities Projects, a district is eligible for financial hardship to fund all or a portion of its matching share requirement after demonstrating the requirements of (a), (c), and (d) below: (a) The district is financially unable to provide all necessary matching funds for an eligible project. To determine this, an analysis shall be made of the district's financial records by the OPSC including data and records maintained by the CDE and the County Office of Education. The analysis shall consist of a review of the district's latest Independent Audit regarding funds available from all capital facility accounts, including, but not limited to, developer fees, funds generated from capital facility certificates of participation, federal grants, redevelopment funds, sale proceeds from surplus property, the appraised value of facilities approved for replacement pursuant to Section 1859.82, bond funds either encumbered, unencumbered or authorized but unsold, and savings from other SFP projects. All funds thus identified that have not been expended or encumbered by a contractual agreement for a specific capital outlay purpose prior to the initial request for financial hardship status shall be deemed available as a matching contribution.

After the initial request for financial hardship status is granted, no further encumbrances will be approved by the OPSC and all prospective revenue made available to the district's capital facility accounts shall be deemed available as matching contribution on the subsequent financial hardship review, with the exception of:

(1) Approved interim housing expenditures.

(2) Funding to pay for previously recognized multi-year encumbrances approved at the initial financial hardship approval.

(3) Funding that is transferred into a Special Reserve Fund and is used for the express purpose of the Federal Renovation Program when the amount expended out of that fund does not exceed the maximum Federal Renovation Grant amount.
(4) Funding that is transferred into a Special Reserve Fund and is used for the express purpose of the School Facilities Needs Assessment Grant Program or Emergency Repair Program when the amount expended out of that fund does not exceed the maximum grant amount apportioned.

(5) Funding that is transferred into a Special Reserve Fund and is used for the express purpose of the Career Technical Education Facilities Program when the amount expended out of that fund does not exceed the applicant's share of the maximum grant amount apportioned.

(6) Funding that is transferred into a Special Reserve Fund and used for the express purpose of the Overcrowding Relief Grant when the amount expended out of that fund does not exceed the amount of the site acquisition and design costs of the project and the district has submitted an approved Form SAB 50-11.

(7) Funding that is used for the express purpose of reimbursing the State a proportionate share of financial hardship received when there has been a transfer of a special education program and title to the facility. In addition, the funding was used within five years of the title transfer.

(8) Funding to pay for obtaining a structural report pursuant to Section 1859.82.2 for an approvable and funded seismic mitigation project.

(9) All other capital facility funding for a period of three years when no subsequent financial hardship request is made during this period, with the exception of the funding identified in (6). The three-year period begins with the date of the most recent financial hardship new construction or modernization adjusted grant funding apportionment.

When Overcrowding Relief Grant funding is set aside pursuant to (6) and the School District has not submitted, or the OPSC has not accepted, a Form SAB 50-04 for an Overcrowding Relief Grant within three years from the date of deposit into the Special Reserve Fund, or the School District has not met the requirements in Sections 1859.90 or 1859.105, remaining funds plus interest accrued at the Pooled Money Investment Board rate at that time period shall be deemed available as matching contribution on a subsequent financial hardship project or be captured through an audit adjustment pursuant to Section 1859.106.

The financial hardship analysis is subject to approval by the Board.

(b) From the funds deemed available as a matching contribution, the district may retain \$19,776 per classroom in each enrollment reporting period for the cost to provide interim housing for the currently unhoused pupils of the district. The amount shown shall be adjusted annually in the manner prescribed in Section 1859.71. The number of classrooms needed for interim housing for the currently unhoused pupils shall be the sum of the positive numbers determined in (b)(7) as follows:

(1) Determine the current enrollment of the district by grade level as shown on the latest Form SAB 50-01.

(2) Determine the New Construction Grants apportioned by grade level for all SFP projects and LPP funded under the provisions of Sections 1859.12 or 1859.13 where the district has submitted Form SAB 50-06 indicating that the project is 100 percent complete.

(3) Subtract (b)(2) from (b)(1).

(4) Determine the number of classrooms by grade level reported in Part 1, Line 8 on Form SAB 50-02.

(5) Multiply the classrooms determined in (b)(4) by 25 for K-6, 27 for 7-12, 13 for Non-Severe and 9 for Severe.

(6) Subtract the product determined in (b)(5) from the difference determined in (b)(3) by grade level.

(7) Divide the difference by grade level determined in (b)(6) by 25 for K-6, 27 for 7-

12, 13 for Non-Severe and 9 for Severe and round up to the nearest whole number.

From the funds deemed available as a matching contribution, the district may also retain \$19,776 per portable toilet unit in each reporting period for the cost to provide necessary interim toilet facilities for the currently unhoused pupils of the district. The amount shown shall be adjusted annually in the manner prescribed in Section 1859.71. The number of toilet facilities needed for interim housing shall be the sum of the positive numbers determined in (b)(7) divided by eight rounded up to the nearest whole number.

From the funds deemed available as a matching contribution, the district may also retain \$19,776 per classroom in each reporting period for the cost to provide necessary interim housing for the currently unhoused pupils displaced as a result of a SAB approved seismic mitigation project pursuant to Section 1859.82.2. The amount shown shall be adjusted annually in the manner prescribed in Section 1859.71. The number of classrooms needed for interim housing shall be the quotient of the displaced pupils by 25 for K-6, 27 for 7-12, 13 for Non-Severe and 9 for Severe and round up to the nearest whole number.

If the district's available funds, as determined by the OPSC analysis less costs for interim housing, is less than its matching share, the district will be deemed to have met the requirements of this Subsection.

(c) The district has made all reasonable efforts to fund its matching share of the project by demonstrating it is levying the developer fee justified under law or an alternative revenue source equal to or greater than the developer fee otherwise justified under law at the time of request for hardship and the district meets at least one of the following:

(1) The current outstanding bonded indebtedness of the district issued for the purpose of constructing school facilities in accordance with Education Code Section 17072.35 or 17074.25 as appropriate, at the time of request for financial hardship status, is at least 60 percent of the district's total bonding capacity. Outstanding bonded indebtedness includes that part of general obligation bonds, Mello-Roos Bonds, School Facility Improvement District Bonds and certificates of participation which the district is paying a debt service that was issued for capital outlay school facility purposes.

(2) The district had a successful registered voter bond election for at least the maximum amount allowed under Proposition 39 within the previous two years from the date of request for financial hardship status. The proceeds from the bond election that represent the maximum amount allowed under the provisions of Proposition 39 must be used to fund the district's matching share requirement for SFP project(s).

(3) It is a County Superintendent of Schools.

(4) The district's total bonding capacity at the time of the request for financial hardship status is \$5 million or less.

(5) Other evidence of reasonable effort as approved by the SAB.

If the district's request for financial hardship status is denied by the Board, the district may be deemed eligible for rental payments of \$2,000 per year per classroom under the Emergency School Classroom Law of 1979 for a two year period when relocatable classroom buildings are available and the district provides financial documentation that it is unable to afford the full rental amount and any other information satisfactory to the Board that the rental reduction is necessary. The number of classrooms eligible for the \$2,000 rental payments shall be the sum of the numbers determined in (c)(5)(B) as follows: (A) Determine the number of pupils by grade level that the district requested a New Construction Grant on the Form SAB 50-04 that were denied financial hardship status.

(B) Divide the number by grade level determined in (c)(5)(A) by 25 for K-6, 27 for 7-12, 13 for Non-Severe and 9 for Severe and round up to the nearest whole number.
(d) The district has not signed a contract for acquisition or construction of classrooms that replace existing facility(ies), which were included in the determination of the district's new construction eligibility pursuant to Education Code Section 17071.75, in a locally funded project during the five-year period immediately preceding the district's application for financial hardship assistance. This restriction may be lifted if the Board finds that unforeseen and extenuating circumstances existed that required the district to use local funds to replace the facility(ies).

(e) If the district meets the financial hardship requirements in this Section, the amount of financial hardship is equal to the district's matching share less funds deemed available in (a).

(1) Once a district has been notified by OPSC that it meets the requirements of financial hardship in this Section, the district may file Form SAB 50-04 under the

provisions of financial hardship anytime within a period of 180 calendar days from the date of the OPSC notification.

(2) If the district does not submit Form SAB 50-04 under the provisions of financial hardship within 180 calendar days of the OPSC notification of approval of financial hardship status, the district must re-qualify for financial hardship status under the provisions of this Section by submittal of a new request for financial hardship status.
(3) If the project(s) has been included on an unfunded list for more than 180 calendar days, a review of the district's funds pursuant to (a) will be made to determine if additional district funds are available to fund the district's matching share of the project(s).

Financial hardship approval status by the OPSC for a separate design and/or site apportionment does not apply to any subsequent funding for the project(s).

(f) If the district submits Form SAB 50-04 within 180 calendar days of the OPSC notification of approval of financial hardship and the project(s) has been included on the "Unfunded List (Lack of AB 55 Loans)" for more than 180 calendar days as a result of the State of California's inability to provide interim financing from the Pooled Money Investment Account (AB 55 loans), the Board may suspend the unfunded review requirement as defined in Regulation Section 1859.81(e). Projects added to any other unfunded list shall be subject to the review detailed in Regulation Section 1859.81(e). Regulation Section 1859.81(f) shall become inoperative July 1, 2011. (g) A project added to an unfunded list on or after July 1, 2011 will be subject to the review detailed in section (e)(3). For projects added to an unfunded list between February 25, 2009 and June 30, 2011, only the district's financial records on or after July 1, 2011 will be considered in calculating any adjustment to the district's matching share.

(h) On or after September 22, 2017, a district may submit a request for funding in advance of obtaining a determination of Financial Hardship.

(1) To be considered for Financial Hardship, the district must check the box on the Form SAB 50-04 requesting Financial Hardship pursuant to this subsection when submitting a request for funding.

(2) Prior to processing an application OPSC will notify the district in writing to submit the necessary documentation for a Financial Hardship analysis pursuant to (a), (b), (c) and (d). OPSC will not accept any documents for a Financial Hardship analysis in advance of the notification. Failure to submit the requested documentation within 60 calendar days of OPSC's notification will result in either a. or b.:

a. District may amend their Form SAB 50-04 to exclude the request for Financial Hardship determination.

b. OPSC will return the request for funding and related materials to the district.
 (3) Upon notification of Financial Hardship approval, any Form SAB 50-04 processed within 180 calendar days of the approval date will be included in the approval.

(4) For any Form SAB 50-04 processed more than 180 calendar days after the date of the Financial Hardship approval the district shall re-qualify for Financial Hardship status.

Note: Authority cited: Sections 17070.35, 17075.15, 17078.72 and 17592.73, Education Code.

Reference: Sections 17071.75, 17075.10, 17075.15, and 17079.20, Education Code.