# State Allocation Board Agenda



Lisa Silverman, Executive Officer Office of Public School Construction 707 Third Street West Sacramento, CA 95605

Public Meeting Wednesday, March 27, 2019 State Capitol, Room 113\* Sacramento, CA 95814 4:00 p.m.\*

General Information (916) 376-1771

For further information please contact your Project Manager.

\*Meeting room and time subject to change.

A copy of the 10-Day Notice can be found on the OPSC website.

# March 27, 2019 Agenda

<u>TAB</u>	<u>SUBJECT</u>	<u>PRESENTER</u>	<u>PAGE</u>
	Call Meeting to Order	Chair	
	Roll Call	Secretary	
	Table of Contents		i – ii
1	Alphabetical Listing		iii
2	Minutes of February 27, 2019		1 – 5
3	Executive Officer Statement		6
4	CONSENT AGENDA		
	SCHOOL FACILITY PROGRA	<u>AM</u>	
	Resolution Eligibility Establishments/Adjus Unfunded Approvals Amended Funding Approvals Closeouts	stments	7 8 - 14 15 - 24 25 - 26 27 - 31
	Facility Hardshin/Rehabilitation	Program	32 _ 30

NEXT MONTHLY STATE ALLOCATION BOARD MEETING - APRIL 24, 2019

# March 27, 2019 Agenda

<u>TAB</u>	SUBJECT	PAGE
5	FINANCIAL REPORTS	
	STATUS OF FUND RELEASES	40 – 41
	STATUS OF FUNDS	42 – 59
6	APPEALS	
	FARMERSVILLE UNIFIED/TULARE 50/75325-00-005  To present the District's request to retain the savings from a	60 – 85
	new construction project funded with Financial Hardship assistance for use on other high priority capital outlay needs within the District.	WITHDRAWN
	SAN BERNARDINO CITY UNIFIED/SAN BERNARDINO 56/67876-00-001	86 – 104
	To present the District's request to retain the savings from an Overcrowding Relief Grant Program project funded with Financial Hardship assistance for use on other high priority capital outlay needs within the District.	WITHDRAWN
7	REPORTS, DISCUSSION AND INFORMATION ITEMS	
	State Allocation Board Three-Month Projected Workload Dates for 2019 State Allocation Board Meetings School Facility Program Unfunded List (Lack of AB 55 Loans) School Facility Program Workload List (Regulation Section 1859.95) Full-Day Kindergarten Facilities Grant Program School Facility Program Acknowledged List (Regulation Section 1859.95.1 Facility Hardship/Rehabilitation Approvals Without Funding School Facility Program Financial Hardship Regulation Section 1859.81	105 – 106 107 108 – 112 113 – 158 159 – 164 165 – 167 168 – 169 170 – 173

# March 27, 2019

# Alphabetical Listing

School District	County	Category	Page No.
ALBANY UNIFIED	ALAMEDA	SFP - Modernization	Consent 10
ANAHEIM UNION HIGH	ORANGE	SFP - New Construction	Consent 32*
ARCOHE UNION ELEMENTARY	SACRAMENTO	SFP - Modernization	Consent 10
ATASCADERO UNIFIED	SAN LUIS OBISPO	SFP - Modernization	Consent 10
BAKERSFIELD CITY ELEMENTARY	KERN	SFP - Modernization	Consent 10
BUTTEVILLE UNION ELEMENTARY	SISKIYOU	SFP - New Construction	Consent 10
CENTRAL UNIFIED	FRESNO	SFP - New Construction	Consent 15*
CLOVIS UNIFIED	FRESNO	SFP - Modernization	Consent 15*
FARMERSVILLE UNIFIED	TULARE	SFP - Modernization	Consent 30
GUADALUPE UNION ELEMENTARY	SANTA BARBARA	SFP - New Construction	Consent 10
IRVINE UNIFIED	ORANGE	SFP - New Construction	Consent 15*
LAKE ELSINORE UNIFIED	RIVERSIDE	SFP - New Construction	Consent 27*
LOS ANGELES UNIFIED	LOS ANGELES	SFP - Charter Schools	Consent 29
MANZANITA ELEMENTARY	BUTTE	SFP - New Construction	Consent 10
MANZANITA ELEMENTARY	BUTTE	SFP - Modernization	Consent 15*
MCCABE UNION ELEMENTARY	IMPERIAL	SFP - New Construction	Consent 10
MILL VALLEY ELEMENTARY	MARIN	SFP - Modernization	Consent 15*
MONTEREY COUNTY OFFICE OF EDUCATION	MONTEREY	SFP - New Construction	Consent 15*
MOUNTAIN VALLEY UNIFIED	TRINITY	SFP - New Construction	Consent 25
PALO VERDE UNION ELEMENTARY	TULARE	SFP - New Construction	Consent 10
PIXLEY UNION ELEMENTARY	TULARE	SFP - Modernization	Consent 36*
PLACENTIA-YORBA LINDA UNIFIED	ORANGE	SFP - Modernization	Consent 10
POMONA UNIFIED	LOS ANGELES	SFP - Modernization	Consent 10
RAYMOND-KNOWLES UNION ELEMENTARY	MADERA	SFP - New Construction	Consent 10
SAN BERNARDINO CO, OFFICE OF ED.	SAN BERNARDINO	SFP - New Construction	Consent 28
SAN FRANCISCO UNIFIED	SAN FRANCISCO	SFP - Modernization	Consent 15*
SAN FRANCISCO UNIFIED	SAN FRANCISCO	SFP - Modernization	Consent 15*
SAN RAMON VALLEY UNIFIED	CONTRA COSTA	SFP - Modernization	Consent 10
TAFT CITY ELEMENTARY	KERN	SFP - Modernization	Consent8/10
TULARE COUNTY OFFICE OF EDUCATION	TULARE	SFP - Modernization	Consent 8
TULARE JOINT UNION HIGH	TULARE	SFP - Career Tech	Consent 31
VAL VERDE UNIFIED	RIVERSIDE	SFP - Career Tech	Consent 26

# **OPSC PROGRAM CODES**

# SCHOOL FACILITY PROGRAM (SFP)

- 50 NEW CONSTRUCTION
- 51 FACILITY HARDSHIP NEW CONSTRUCTION
- 52 SFP JOINT-USE
- 53 CRITICALLY OVERCROWDED SCHOOLS
- 54 CHARTER SCHOOL FACILITIES PROGRAM
- 55 CAREER TECH NEW CONSTRUCTION
- 56 OVERCROWDING RELIEF GRANT PROGRAM
- 57 MODERNIZATION
- 58 FACILITY HARDSHIP MODERNIZATION
- 59 CAREER TECH MODERNIZATION

# **OTHER PROGRAMS**

- 25 STATE RELOCATABLE CLASSROOM PROGRAM
- 34 AIR CONDITIONING AND/OR INSULATION PROGRAM
- 40 DEFERRED MAINTENANCE PROGRAM
- 61 EMERGENCY REPAIR PROGRAM
- 70 FULL-DAY KINDERGARTEN FACILITIES GRANT PROGRAM NEW CONSTRUCTION
- 71 FULL-DAY KINDERGARTEN FACILITIES GRANT PROGRAM RETROFIT

# MINUTES State Allocation Board February 27, 2019

Upon notice duly given, the meeting of the State Allocation Board (SAB) was held at the State Capitol, Room 2040, in Sacramento, California on February 27, 2019 at 4:00 p.m.

Members of the SAB present were as follows:

- Keely Bosler, Director, Department of Finance
- > Daniel Kim, Director, Department of General Services
- Juan Mireles, Director, School Facilities and Transportation Services Division, California Department of Education (CDE), designated representative for Tony Thurmond, Superintendent of Public Instruction
- > Cesar Diaz, appointee of Edmund G. Brown, Jr., Governor of the State of California
- > Senator Benjamin Allen
- Senator Richard Pan
- Senator Scott Wilk
- Assembly Member Adrin Nazarian
- Assembly Member Patrick O'Donnell
- Assembly Member James Gallagher

Representative of the SAB was as follows:

Lisa Silverman, Executive Officer

Representatives of the Department of General Services, Office of Public School Construction (OPSC), were as follows:

Lisa Silverman, Executive Officer Barbara Kampmeinert, Deputy Executive Officer

Representative of the Department of General Services, Office of Legal Services, was as follows:

Thomas Patton, Assistant Chief Counsel

With a quorum present, Ms. Bosler, Chair, called the meeting to order at 4:06 p.m. The Chair presented two SAB members with Resolutions; one to Jacqueline Wong-Hernandez, the former Chief Deputy, Policy, and designated representative of the Director of Department of Finance as Chair of the SAB, and one to Jeffrey McGuire, former Chief Deputy and designated representative for the Director of the Department of General Services. The Chair thanked both of them for their dedication and service to the SAB.

# **PRIOR MINUTES**

A motion was made to approve the January 23, 2019 SAB Minutes. The Chair called for a roll-call vote and the motion carried per the following votes:

MEMBER	AYE	NAY	ABSTAIN	ABSENT
Senator Allen	X			
Senator Pan	Х			
Senator Wilk	Х			
Assembly Member Nazarian	Х			
Assembly Member O'Donnell	Х			
Assembly Member Gallagher	Х			
Juan Mireles	Х			
Cesar Diaz (Governor's Appointee)	X			
Jeffrey McGuire	Х			
Keely Bosler	Х			
Total	10			

IVI	0	tı	0	n	:	
						Ca

Carried	X
Failed	

# **EXECUTIVE OFFICER'S STATEMENT**

The Executive Officer informed the SAB of the following:

# Applications Received Beyond Bond Authority

It was stated that OPSC anticipated receiving sufficient requests for Modernization funding by the end of February 2019. An email would be sent out notifying stakeholders that when this occurs, all incoming applications would be placed on the Application Received Beyond Bond Authority List and be required to submit a school board resolution pursuant to School Facility Program (SFP) Regulation Section 1859.95.1 as part of the application package.

# Full-Day Kindergarten Facilities Grant Program Filing Round

The first filing round for the Full-Day Kindergarten Facilities Grant Program closed on January 31, 2019. OPSC received 261 funding applications representing 70 school districts totaling \$324,344,897. The SAB designated \$37.5 million for qualifying school districts in this first filing round. OPSC has been processing the applications and anticipates presenting them to the SAB for approval by June 2019.

The second filing round opens May 1, 2019 and closes May 30, 2019; there will be \$60 million available to allocate to qualifying projects.

# Career Technical Education Facilities Program Update

The fifth Career Technical Education Facilities Program (CTEFP) funding cycle closed on February 15, 2019, which OPSC received 200 applications. OPSC anticipates presenting the qualifying projects to the SAB for approval in May 2019. After this cycle, there is \$250 million in Proposition 51 bond authority remaining to be allocated. OPSC is working with CDE to plan the next CTEFP funding cycle, which will be presented to the SAB in the future. In addition, OPSC is planning future public meetings to receive stakeholder input on a proposal to reinstate the funding order model based on service region for future CTEFP funding cycles.

# **Priority Funding Apportionments**

At its October 24, 2018 meeting, the SAB approved \$441.9 million in priority funding apportionments for 226 projects representing 105 school districts. Of the 226 projects that received apportionments, 158 were required to submit a *Fund Release Authorization*, (Form SAB 50-05), containing an original signature to OPSC by Tuesday, January 22, 2019. OPSC received 137 of the required 158 Forms SAB 50-05 for a total of \$293.6 million.

# Regulations Update

Regulations became effective on January 24, 2019 for the CTEFP. The regulatory amendments provided additional criteria for determining the ranking of funding applications for projects that have the same overall CDE grant application score and/or locale.

# **Next SAB Meeting**

The SAB and stakeholders were reminded that the next SAB meeting scheduled would be for Wednesday, March 27, 2019 at 4:00 p.m.

# **CONSENT ITEMS**

A motion was made to approve the Consent calendar as presented. The Chair called for a roll-call vote and the motion carried per the following votes:

MEMBER	AYE	NAY	ABSTAIN	ABSENT
Senator Allen	X			
Senator Pan	X			
Senator Wilk	X			
Assembly Member Nazarian	X			
Assembly Member O'Donnell	X			
Assembly Member Gallagher	X			
Juan Mireles	X			
Cesar Diaz (Governor's Appointee)	X			
Jeffrey McGuire	X			
Keely Bosler	X			
Total	10			

Motion:		
Carried	X	
Failed		

# **FINANCIAL REPORTS**

# Status of Fund Releases

The SAB accepted the Status of Fund Releases report as presented.

# Status of Funds

The SAB accepted the Status of Funds report as presented.

# **APPEAL ITEMS**

# Pleasant View Elementary/Tulare 50/72058-00-003

A motion was made to approve the District's request, which would have funded a new construction application submitted to the OPSC after the classrooms in the project were occupied using new construction eligibility at the time of application receipt. The Chair called for a roll-call vote and the motion failed per the following votes:

MEMBER	AYE	NAY	ABSTAIN	ABSENT
Senator Allen			Х	
Senator Pan			Х	
Senator Wilk	Х			
Assembly Member Nazarian			Х	
Assembly Member O'Donnell			Х	
Assembly Member Gallagher	X			
Juan Mireles			X	
Cesar Diaz (Governor's Appointee)			Х	
Jeffrey McGuire			X	
Keely Bosler			Х	
Total	2		8	

/lotion:		
Carried		
Failed	X	

Because the above motion failed and pursuant to the *Rules and Procedures of the State Allocation Board*, and absent a positive vote by six members of the SAB, staff's administrative action stood and the school district's appeal was considered closed.

# APPEAL ITEMS (cont.)

# Hayward Unified/Alameda 61/61192-00-0005

The SAB approved the District's request for an additional 12-month extension to complete the project funded under the Emergency Repair Program. The Chair called for a roll-call vote and the motion carried per the following votes:

MEMBER	AYE	NAY	ABSTAIN	ABSENT
Senator Allen	Х			
Senator Pan	Х			
Senator Wilk	X			
Assembly Member Nazarian	Х			
Assembly Member O'Donnell	Х			
Assembly Member Gallagher	Х			
Juan Mireles	Х			
Cesar Diaz (Governor's Appointee)	Х			
Jeffrey McGuire	Х			
Keely Bosler	Х			
Total	10			

RЛ	<b>^</b> ti	$\hat{}$	n	
IVI	oti	u		
		_		-

Carried	<u>X</u>
Failed	

# REPORTS, DISCUSSION, AND INFORMATION ITEMS

# **Emergency Response to Disasters**

The OPSC, California Office of Emergency Services and the Division of State Architect, along with CDE, provided a presentation relating to disasters and how the agencies managed the Camp Fire disaster.

The SAB acknowledged the following reports:

State Allocation Board Three-Month Projected Workload

State Allocation Board Meeting Dates for the 2019 Calendar Year

School Facility Program Unfunded List as of January 23, 2019

School Facility Program Workload List of Applications Received Through January 31, 2019

Full-Day Kindergarten Facilities Grant Program Workload List of Applications as of January 31, 2019

School Facility Program Applications Received Beyond Bond Authority List as of January 31, 2019

Facility Hardship/Rehabilitation Approvals Without Funding as of January 23, 2019

# <u>ADJOURNMENT</u>

Juan Sherma

There being no further business to come before the SAB, the Chair adjourned the meeting at 5:40 p.m.

# ATTACHMENT A Approved Consent Items on 2/27/2019

Program	Application Number	District	County
SFP - Charter	54/68023-00-002	CHULA VISTA ELEMENTARY	SAN DIEGO
SFP - Charter	54/75499-00-004	TRACY JOINT UNIFIED	SAN JOAQUIN
SFP - Charter	54/75499-00-003	TRACY JOINT UNIFIED	SAN JOAQUIN
SFP - Modernization	57/71811-00-000	ALTA VISTA ELEMENTARY	TULARE
SFP - Modernization	57/63073-00-000	BRAWLEY ELEMENTARY	IMPERIAL
SFP - Modernization	57/63073-00-000	BRAWLEY ELEMENTARY	IMPERIAL
SFP - Modernization	57/62117-00-000	CLOVIS UNIFIED	FRESNO
SFP - Modernization	57/62117-00-042	CLOVIS UNIFIED	FRESNO
SFP - Modernization	57/62117-00-045	CLOVIS UNIFIED	FRESNO
SFP - Modernization	57/62117-00-044	CLOVIS UNIFIED	FRESNO
SFP - Modernization	57/62117-00-043	CLOVIS UNIFIED	FRESNO
SFP - Modernization	57/67686-00-021	COLTON JOINT UNIFIED	SAN BERNARDINO
SFP - Modernization	57/67686-00-020	COLTON JOINT UNIFIED	SAN BERNARDINO
SFP - Modernization	57/67686-00-018	COLTON JOINT UNIFIED	SAN BERNARDINO
SFP - Modernization	57/67314-00-000	ELK GROVE UNIFIED	SACRAMENTO
SFP - Modernization	57/70722-00-000	GUERNEVILLE ELEMENTARY	SONOMA
SFP - Modernization	57/73569-00-000	OCEANSIDE CITY UNIFIED	SAN DIEGO
SFP - Modernization	57/72538-00-026	OXNARD ELEMENTARY	VENTURA
SFP - Modernization	57/71217-00-000	PATTERSON JOINT UNIFIED	STANISLAUS
SFP - Modernization	57/64907-00-000	POMONA UNIFIED	LOS ANGELES
SFP - Modernization	57/62380-00-001	RAISIN CITY ELEMENTARY	FRESNO
SFP - Modernization	57/68346-00-000	SAN DIEGUITO UNION HIGH	SAN DIEGO
SFP - Modernization	57/68478-00-051	SAN FRANCISCO UNIFIED	SAN FRANCISCO
SFP - Modernization	57/68478-26-005	SAN FRANCISCO UNIFIED	SAN FRANCISCO
SFP - Modernization	57/76786-00-007	SANTA BARBARA UNIFIED	SANTA BARBARA
SFP - Modernization	57/72603-00-033	SIMI VALLEY UNIFIED	VENTURA
SFP - Modernization	57/10488-00-024	SOLANO COUNTY OFFICE OF EDUCATION	SOLANO
SFP - Modernization	57/10561-00-000	VENTURA COUNTY OFFICE OF EDUCATION	VENTURA
SFP - Modernization	57/72256-00-021	VISALIA UNIFIED	TULARE
SFP - New Construction	50/66761-00-000	ACKERMAN ELEMENTARY	PLACER
SFP - New Construction	50/71803-00-000	ALPAUGH UNIFIED	TULARE
SFP - New Construction	50/73965-00-000	CENTRAL UNIFIED	FRESNO
SFP - New Construction	50/62117-00-020	CLOVIS UNIFIED	FRESNO
SFP - New Construction	50/73437-03-025	COMPTON UNIFIED	LOS ANGELES
SFP - New Construction	50/67033-00-024	CORONA-NORCO UNIFIED	RIVERSIDE
SFP - New Construction	50/75093-00-010	DUBLIN UNIFIED	ALAMEDA
SFP - New Construction	50/75093-00-000	DUBLIN UNIFIED	ALAMEDA
SFP - New Construction	50/67702-00-000	ETIWANDA ELEMENTARY	SAN BERNARDINO
SFP - New Construction	50/67702-00-014	ETIWANDA ELEMENTARY	SAN BERNARDINO
SFP - New Construction	50/71381-00-000	FRANKLIN ELEMENTARY	SUTTER
SFP - New Construction	50/73619-00-000	GUSTINE UNIFIED	MERCED
SFP - New Construction	50/71985-00-003	LIBERTY ELEMENTARY	TULARE
SFP - New Construction	50/65763-00-000	MCSWAIN UNION ELEMENTARY	MERCED
SFP - New Construction	51/75028-00-002	MOUNTAIN VALLEY UNIFIED	TRINITY
SFP - New Construction	50/66852-00-000	NEWCASTLE ELEMENTARY	PLACER
SFP - New Construction	50/64832-00-000	NEWHALL ELEMENTARY	LOS ANGELES
SFP - New Construction	50/64832-00-006	NEWHALL ELEMENTARY	LOS ANGELES
SFP - New Construction	50/64832-00-005	NEWHALL ELEMENTARY	LOS ANGELES
SFP - New Construction	50/72538-00-011	OXNARD ELEMENTARY	VENTURA
SFP - New Construction	50/72538-00-000	OXNARD ELEMENTARY	VENTURA
SFP - New Construction	50/62638-00-000	PLAZA ELEMENTARY	GLENN
SFP - New Construction	50/62638-00-002	PLAZA ELEMENTARY	GLENN SAN JOACHUN
SFP - New Construction	50/68650-00-006	RIPON UNIFIED	SAN JOAQUIN
SFP - New Construction	50/68650-00-000	RIPON UNIFIED	SAN JOAQUIN
SFP - New Construction	50/72256-00-028	VISALIA UNIFIED	TULARE
SFP - New Construction	50/62513-00-000	WASHINGTON COLONY ELEMENTARY	FRESNO
SFP - New Construction	50/62513-00-001	WASHINGTON COLONY ELEMENTARY	FRESNO
Unused Sites	92/61648-00-000	ANTIOCH UNIFIED	CONTRA COSTA

# EXECUTIVE OFFICER STATEMENT State Allocation Board Meeting, March 27, 2019

# **UPCOMING BOND SALE**

A General Obligation Bond sale is currently in progress. Staff anticipates receiving bond proceeds for the School Facilities Program (SFP) from this sale and will prepare Priority Funding Apportionments commensurate with the funds received for presentation to the State Allocation Board (Board) at the April 2019 meeting.

# STATUS OF APPLICATIONS RECEIVED BEYOND BOND AUTHORITY

In September 2018, the Office of Public School Construction (OPSC) had received requests for new construction funding that exceeded the available bond authority. As of February 28, 2019, OPSC received requests for modernization funding that exceed the available bond authority. Therefore, as of March 1, applications for modernization are also are being be placed on the Applications Beyond Bond Authority List. SFP Regulations require that all applications placed on this list must contain a school board resolution that includes several acknowledgements as outlined in SFP Regulation Section 1859.95.1.

The reports section of the Board's agenda includes the list of projects received through February 28, 2019, which is only new construction.

As of March 15th, OPSC received the following for the Applications Received Beyond Bond Authority List:

- New Construction 60 applications. Total Requested \$261,262,063
- Modernization 16 applications. Total Requested \$48,772,369

The next agenda will include a comprehensive list of modernization projects that have been placed on the Applications Received Beyond Bond Authority List that were received from March 1-31, 2019.

# NEW WEBSITE FORMAT & DATA DASHBOARD FEATURE

OPSC's website is redesigned to simplify viewing information and be accessibility compliant. All funding programs are now consolidated under the Services section and all online programs (e.g. Project Tracking Number and the Project Information Worksheet) can be found under the Resources section.

In order to promote transparency and accessibility of information, OPSC has also created a <u>Data Dashboard</u> to facilitate the identification of the distribution of SFP funding as a result of Proposition 1A (1998), Proposition 47 (2002), Proposition 55 (2004), Proposition 1D (2006), and Proposition 51 (2016). The six dashboards display the allocation of funding (updated weekly) by proposition, program, county, school district, school site, and/or legislative district based on user-defined filters.

Later this year, this data will be downloadable through the State of California's Open Data Portal. This feature will provide the public easy access to data and greater transparency. In addition, the public will have the ability to run reports to assist in program funding research.

# **NEXT STATE ALLOCATION BOARD MEETING**

The next meeting is scheduled for April 24, 2019 at 4:00 pm.

Resolution: 2019-03-03

# State of California State Allocation Board School Facility Program

This Resolution of the State Allocation Board (hereafter referred to as the "Board") is applicable to the appropriate sections of the Education Code and is described and filed in the office of the Executive Officer and will be made available to all interested parties as the Resolution pertains to the documents attached hereto. Said documents were acted upon by the Board at its meeting on March 27, 2019.

WHEREAS, the Board has previously approved or determined to be approvable a number of projects for construction or modernization eligibility of facilities for school districts and is making apportionments and/or unfunded approvals for the grant amounts for projects that meet the Board's criteria for the apportionment of grants pursuant to Education Code Sections 17072.10, 17078.52, 17078.70, 17079 or 17074.10 or Board Regulations 1859.81.1 or 1859.83;

WHEREAS, Treasury Regulations Section 1.150-2 require the State (on whose behalf the Board is acting) to declare its reasonable intent to provide grant funding to school districts, in accordance with Board policy and law, for costs of the projects with proceeds of State bonds;

# NOW THEREFORE, BE IT RESOLVED:

- 1. This Resolution is adopted by the Board for the purposes of establishing compliance with Treasury Regulations Section 1.150-2, and this Resolution does not bind the Board to make any additional apportionment, or bind the State to incur any indebtedness.
- 2. The Board anticipates that some or all of the school districts listed on the list of "Projects" referred to in this Resolution will pay certain capital expenditures in connection with some or all of the project costs prior to the issuance of bonds by the State to pay for the grants for the projects. The reimbursement of such costs is consistent with the State's budgetary and financial circumstances, and in accordance with Board policy, as no other funds or accounts of the State have been budgeted or are available to pay the costs of the projects on either a short-term or a long-term basis.
- 3. The Board, acting on behalf of the State, hereby declares that it is the State's official intent to use proceeds of general obligation bonds that may become available for such purpose, consistent with the requirements of law that are in effect at the time the funds are available, to provide grants in accordance with applicable laws and regulations.
- 4. This Resolution shall be continuously available for inspection by the general public during normal business hours at the offices of the Board at 707 3<sup>rd</sup> Street, West Sacramento, California, commencing within one week after the date of enactment of this Resolution.
- 5. Any eligibility determination does not constitute a commitment of future funding by the Board.

I, the undersigned, duly authorized as the Executive Officer of the State Allocation Board, do hereby certify the foregoing to be true and correct, and that this Resolution was adopted at a meeting of said Board on March 27, 2019 at Sacramento, California.

Lisa Silverman Executive Officer State Allocation Board

Juan Steermen

# REPORT OF THE EXECUTIVE OFFICER State Allocation Board Meeting, March 27, 2019

# SCHOOL FACILITY PROGRAM

# PURPOSE OF REPORT

To present the Districts' requests for School Facility Program (SFP) eligibility approval.

# <u>DESCRIPTION</u>

The school districts shown in the following sections have complied with State Allocation Board (Board) regulations regarding new construction or modernization eligibility determinations for the projects listed.

- 1. Approve the eligibility determinations for the districts/projects shown on the Attachment.
- 2. Provide that this approval of eligibility determination for the districts/projects listed does not constitute a commitment for future funding by the Board.
- 3. For purposes of any application for funding, provide that the district must comply with all requirements of law and regulations pertaining to the SFP.

SAB Meeting: March 27, 2019

# ELIGIBILITY APPROVALS MODERNIZATION

			Application Number	Justification Document		<u> </u>		Site <u>e Eligibility</u>	
<u>District</u>	School Name	<b>County</b>	<u>57/</u>	<u>Date</u>	<u>K-6</u>	<u>7-8</u>	9-12	Non Severe	<u>Severe</u>
Taft City Elementary	Jefferson Elementary	Kern	63800-00-000	09/23/2014	223	0	0	0	0
Tulare County Office of	L.B. Hill North (AKA LB Hill	Tulare	10546-00-000	01/22/2019	0	0	0	0	78
Education	South SDC)								

# REPORT OF THE EXECUTIVE OFFICER State Allocation Board Meeting, March 27, 2019

# SCHOOL FACILITY PROGRAM

# PURPOSE OF REPORT

To adjust the baseline eligibility for new construction and modernization projects under the Leroy F. Greene School Facilities Act of 1998.

# DESCRIPTION

The districts listed on Attachment A have received eligibility approval for new construction. There has been a change in their baseline in accordance with the California Code of Regulations relating to the Leroy F. Greene School Facilities Act of 1998, Section 1859.51.

The districts listed on Attachment B have received eligibility approval for modernization. There has been a change in their baseline in accordance with the California Code of Regulations relating to the Leroy F. Greene School Facilities Act of 1998, Section 1859.61.

- 1. Approve an adjustment to the new construction eligibility baseline determination as shown on Attachment A.
- 2. Approve an adjustment to the modernization eligibility baseline determination as shown on Attachment B.
- 3. Provide that this approval of adjusted eligibility determination does not constitute a commitment for future funding by the State Allocation Board.

# **KEY TO ADJUSTMENTS:**

### **NEW CONSTRUCTION ONLY:**

- (a) Reduced by the number of pupils provided grants in a new construction School Facility Program (SFP) project and by the number of pupils that received a Preliminary Apportionment pursuant to Section 1859.140 or a Preliminary Charter School Apportionment pursuant to Regulation Section 1859.162.2.
- (b) Reduced by the number of pupils housed, based on the loading standards pursuant to Ed. Code Section 17071.25(a)(2)(A), in a new construction LPP project funded under the provisions of the LPP pursuant to Regulation Section 1859.12 or 1859.13.
- (c) Reduced by the number of pupils housed in additional classrooms constructed or purchased based on the loading standards, pursuant to Ed. Code Section 17071.25(a)(2)(A), in a modernization SFP project.
- (d) Adjusted as a result of audit findings made pursuant to Regulation Sections 1859.90 and 1859.105.
- (e) Increased/decreased by changes in projected enrollment in subsequent enrollment reporting years, except as provided in (j) below.
- (f) Adjusted as a result of errors or omissions by the district or by the Office of Public School Construction (OPSC).
- (g) Adjusted as result of amendments to the SFP Regulations that affect the eligibility.
- (h) Increased by the number of pupils eligible for grants pursuant to Regulation Section 1859.82(a).
- (i) Reduced by the number of pupils housed in classrooms provided after the baseline eligibility was determined by the State Allocation Board, with 12 exceptions at Regulation Section 1859.51(i).
- (j) For Small School Districts, following a 3-year period after the district's eligibility was approved by the Board, decreased by any reduction in projected enrollment, and by any increase in pupils in the latest CDE operational grant report per Ed. Code Sec. 42268.
- (k) Adjusted for any changes in classroom inventory as a result of a reorganization election.
- (I) For classroom loading standards adopted by the Board for non-severely and severely disabled individuals with exceptional needs.
- (m) As directed by the SAB due to finding a Material Inaccuracy pursuant to Section 1859.104.1.
- Increased by the number of pupils that received a Preliminary Apportionment that was rescinded pursuant to Section 1859.148 or a Preliminary Charter School Apportionment that was rescinded pursuant to Section 1859.166.
- (o) Adjusted for operational grant changes as determined/provided by the California Department of Education.
- (p) For High School Attendance Area (HSAA) districts with Preliminary Apportionments within the 2002 or 2004 Critically Overcrowded School Facilities Account, adjusted in accordance with Regulation Section 1859.51(p)(1), (2), or (3).
- (q) Adjusted by the difference between the Alternative Enrollment Projection for the current enrollment reporting year and the projected enrollment determined pursuant to Section 1859.42 for the current enrollment reporting year, or by the eligibility remaining from this calculation that can no longer be utilized if the funds made available pursuant to EC Section 17071.75(a)(1)(A) have been exhausted.
- (r) Adjusted per Ed. Code Sec. 17071.75(b)(2) by the number of pupils housed, based on the loading standards per Ed. Code Sec. 17071.25(a)(2)(A), in any classroom(s) where title was relinquished to the School District receiving the transferred classrooms.

# **MODERNIZATION ONLY:**

- (a) Reduced by the number of pupils provided grants in a modernization SFP project or CSFP Rehabilitation project at the specific site.
- (b) Reduced by the number of pupils housed, based on the loading standard pursuant to EC Section 17071.25(a)(2), in a modernization LPP project funded under the LPP pursuant to Regulation Section 1859.14 and 1859.15.
- (c) Increased by changes in projected enrollment in subsequent enrollment reporting years.
- (d) (1) Increased for additional facilities not previously modernized with State funds, that become 25 years old, if permanent, or 20 years old, if portable or, (2) as a result of audit findings made pursuant to Regulation Sections 1859.90 and 1859.105.
- (e) Adjusted as a result of errors or omissions by the district or by the OPSC.
- (f) Adjusted as result of amendments to the Subgroup 5.5 Regulations that affect the eligibility.
- (g) For classroom loading standards adopted by the Board for non-severely and severely disabled individuals with exceptional needs.
- (h) As directed by the SAB due to finding a Material Inaccuracy pursuant to Regulation Section 1859.104.1.
- (i) Increased for facilities previously modernized with State funds, which qualify for an additional modernization apportionment pursuant to Regulation Section 1859.78.8.
- (j) Adjusted as a result of the Reconfiguration of an existing high school under the Small High School Program.
- (k) Decreased for facilities that were deemed eligible for modernization pursuant to Regulation Sections 1859.60 and 1859.61(d) and subsequently replaced, or will be replaced under a signed contract for construction or acquisition of facilities, in a project funded by the district without participation from the State.
- (I) Adjusted as a result of replaced eligible portables funded with the Overcrowding Relief Grant, per Ed. Code Section 17079 et seq.
- (m) Adjusted as a result of classrooms demolished and replaced pursuant to Regulation Section 1859.82.

# State Allocation Board Meeting, March 27, 2019

# ATTACHMENT A

District	Attendance Area	County	App. Number 50	Type of Adj.	K-6	7-8	9-12	Non- Severe	Severe
Butteville Union Elementary	Districtwide	Siskiyou	70201-00-000			_	_	_	
Current Baseline Eligibility					-24	6	0	0	0
Adjustment Per This Item				е	48	13	0	13	<u> </u>
Net Baseline Eligibility	5	0 . 5 .			24	19	0	13	5
Guadalupe Union Elementary	Districtwide	Santa Barbara	69203-00-000					_	
Current Baseline Eligibility					-1	0	0	5	0
Adjustment Per This Item				е	138	77	0	-13	11
Net Baseline Eligibility					137	77	0	-8	11
Manzanita Elementary	Districtwide	Butte	61499-00-000		_	_		_	_
Current Baseline Eligibility					0	0	0	0	0
Adjustment Per This Item				е	150	23	0	0	0
Net Baseline Eligibility					150	23	0	0	0
McCabe Union Elementary	Districtwide	Imperial	63180-00-000						
Current Baseline Eligibility					63	-3	0	-3	0
Adjustment Per This Item				е	313	23	0	_	0
Net Baseline Eligibility					376	20	0	122	0
Palo Verde Union Elementary	Districtwide	Tulare	72033-00-000						
Current Baseline Eligibility					0	0	0	0	0
Adjustment Per This Item				е	44	44	0	0	0
Net Baseline Eligibility					44	44	0	0	0
Raymond-Knowles Union Elementary	Districtwide	Madera	65276-00-000						
Current Baseline Eligibility					-13	2	0	0	0
Adjustment Per This Item				е	47	-2	0	0	0
Net Baseline Eligibility					34	0	0	0	0

# State Allocation Board Meeting, March 27, 2019

# ATTACHMENT B

District         School Name         County         57         Adj.         K-6         7-8         9-12           Albany Unified         Marin Elementary         Alameda         61127-00-000         190         0         0           Current Baseline Eligibility         c         24         0         0           Arcohe Union Elementary         Arcohe Elementary         Sacramento         67280-00-000         0         0         28         0           Current Baseline Eligibility         g         9         -43         0 </th <th>Severe         Severe           -34         -12           0         2           -34         -10           0         0           11         0           3         0           14         0           0         0</th>	Severe         Severe           -34         -12           0         2           -34         -10           0         0           11         0           3         0           14         0           0         0
Current Baseline Eligibility       190       0       0         Adjustment Per This Item       c       24       0       0         Net Baseline Eligibility       Arcohe Elementary       Sacramento       67280-00-000       Current Baseline Eligibility       0       28       0         Adjustment Per This Item       g       9       -43       0         Adjustment Per This Item       d1       68       21       0         Net Baseline Eligibility       77       6       0	0 2 -34 -10  0 0 11 0 3 0 14 0
Adjustment Per This Item       c       24       0       0         Net Baseline Eligibility       Arcohe Elementary       Sacramento       67280-00-000       Current Baseline Eligibility       0       28       0         Current Baseline Eligibility       g       9       -43       0         Adjustment Per This Item       d1       68       21       0         Net Baseline Eligibility       77       6       0	0 2 -34 -10  0 0 11 0 3 0 14 0
Net Baseline Eligibility         214         0         0           Arcohe Union Elementary         Arcohe Elementary         Sacramento         67280-00-000         0         28         0           Current Baseline Eligibility         0         28         0         0         28         0           Adjustment Per This Item         g         9         -43         0           Adjustment Per This Item         d1         68         21         0           Net Baseline Eligibility         77         6         0	-34 -10 0 0 11 0 3 0 14 0
Arcohe Union Elementary Arcohe Elementary Sacramento 67280-00-000  Current Baseline Eligibility 0 28 0  Adjustment Per This Item d1 68 21 0  Net Baseline Eligibility 77 6 0	0 0 11 0 3 0 14 0
Current Baseline Eligibility       0       28       0         Adjustment Per This Item       g       9       -43       0         Adjustment Per This Item       d1       68       21       0         Net Baseline Eligibility       77       6       0	11 0 3 0 14 0
Adjustment Per This Item       g       9       -43       0         Adjustment Per This Item       d1       68       21       0         Net Baseline Eligibility       77       6       0	11 0 3 0 14 0
Adjustment Per This Item         d1         68         21         0           Net Baseline Eligibility         77         6         0	3 0
Net Baseline Eligibility 77 6 0	14 0
Atanandan Haifind Can Danita Flamonton. Can Luis Obiana (0700 00 000	0 0
Atascadero Unified San Benito Elementary San Luis Obispo 68700-00-000	0 0
Current Baseline Eligibility 100 0 0	
Adjustment Per This Item d1 250 0 0	0 0
Net Baseline Eligibility  350 0 0	0 0
Bakersfield City Elementary Longfellow Elementary Kern 63321-00-000	40 0
Current Baseline Eligibility 225 0 0	10 0
Adjustment Per This Item         c         0         0         0           Net Baseline Eligibility         225         0         0	16 0 26 0
	26 0
	20 0
Current Baseline Eligibility 23 0 0	29 0
Adjustment Per This Item         c         12         0         0           Net Baseline Eligibility         35         0         0	3 0 32 0
Pomona Unified Alcott Elementary Los Angeles 64907-00-000	32 0
Current Baseline Eligibility Los Angeles 64907-00-000 127 0 0	8 2
	2 1
,	
Adjustment Per This Item       d1       19       0       0         Net Baseline Eligibility       279       0       0	0 0 10 3
	10 3
Pomona Unified Ganesha Senior High Los Angeles 64907-00-000  Current Baseline Eligibility 0 0 307	21 3
	0 0
Adjustment Per This Item e 0 0 3 Adjustment Per This Item d1 0 0 392	
Net Baseline Eligibility 0 0 702	-21 -3 0 0

# State Allocation Board Meeting, March 27, 2019

# **ATTACHMENT B**

District	OctobalNome	0	App. Number	Type of	W 0	7.0	0.40	Non-	0
District Pomona Unified	School Name Garey Senior High	Los Angeles	<b>57</b> 64907-00-000	Adj.	K-6	7-8	9-12	Severe	Severe
Current Baseline Eligibility	Garey Seriioi Fligii	Los Arigeles	04907-00-000		0	0	183	41	3
Adjustment Per This Item				d1	0	0	607	35	2
Net Baseline Eligibility				u i	0	0	790	76	5
Pomona Unified	Pomona Senior High	Los Angeles	64907-00-000					. 0	
Current Baseline Eligibility	r omona comor rugu	200 / ii igoloo	01007 00 000		0	0	0	0	0
Adjustment Per This Item				d1	0	0	297	13	9
Net Baseline Eligibility					0	0	297	13	9
San Ramon Valley Unified	Armstrong (Neil A.) Elementary	Contra Costa	61804-00-000						
Current Baseline Eligibility					141	0	0	0	0
Adjustment Per This Item				С	30	0	0	0	0
Net Baseline Eligibility					171	0	0	0	0
San Ramon Valley Unified	Bollinger Canyon Elementary	Contra Costa	61804-00-000						
Current Baseline Eligibility					279	0	0	0	0
Adjustment Per This Item				С	21	0	0	0	0
Net Baseline Eligibility					300	0	0	0	0
Taft City Elementary	Conley Elementary	Kern	63800-00-000						
Current Baseline Eligibility					50	0	0	0	0
Adjustment Per This Item				d1	234	0	0	0	0
Net Baseline Eligibility					284	0	0	0	0
Taft City Elementary	Jefferson Elementary	Kern	63800-00-000						
Current Baseline Eligibility					223	0	0	0	0
Adjustment Per This Item				С	6	0	0	0	0
Net Baseline Eligibility					229	0	0	0	0
Taft City Elementary	Lincoln Junior High	Kern	63800-00-000						
Current Baseline Eligibility					0	199	0	0	0
Adjustment Per This Item				g	0	-7	0	6	0
Adjustment Per This Item				d1	0	451	0	14	0
Adjustment Per This Item				С	0	8	0	8	8
Net Baseline Eligibility					0	651	0	28	8

# REPORT OF THE EXECUTIVE OFFICER State Allocation Board Meeting, March 27, 2019

# SCHOOL FACILITY PROGRAM UNFUNDED APPROVALS (Lack of AB 55 Loans)

# PURPOSE OF REPORT

To present to the State Allocation Board (Board) a list of School Facility Program (SFP) applications for unfunded approval.

# **DESCRIPTION**

At the January 2019 Board meeting, the Board elected to provide an increase adjustment of 5.45 percent to SFP projects for calendar year 2019. The projects listed on the Attachment reflect the Board's action of the adoption of the 5.45 percent increase based on the RS Means Construction Cost Index. In addition, the project applications represent SFP New Construction, Modernization, Charter School and Overcrowding Relief Grant projects in date order of a complete application being received by the Office of Public School Construction (OPSC).

# **AUTHORITY**

SFP Regulation Section 1859.2 defines an Unfunded List (Lack of AB 55 Loans) as an information list of unfunded projects that was created due to the State's inability to provide interim financing from the Pooled Money Investment Account (AB 55 loans) to fund school construction projects as declared in the Department of Finance Budget Letter #33 issued on December 18, 2008.

SFP Regulation Section 1859.95 states:

"When the Board has no funds to apportion ..., the Board will also accept and process applications for apportionment for purposes of developing an Unfunded List based on the date the application is ready for Apportionment, with the exception of New Construction funding applications that utilize eligibility generated by the Alternative Enrollment Projection.

An application for funding included on an Unfunded List is eligible for reimbursement subject to adjustments in the New Construction Grants amount pursuant to Section 1859.77."

# **BACKGROUND**

At the March 11, 2009 SAB meeting, the Board requested that Staff continue to process applications to the Board for unfunded approval, up to the bonding authority. The Attachment reflects applications being presented for unfunded approval, including SFP modernization and new construction projects in date order of a complete application being received by the OPSC. The list also includes health and safety facility hardship applications for funding that have been processed and are ready for approval regardless of received date. The unfunded approval of the applications as reflected on the Attachment does not constitute a guarantee of future funding.

- 1. Approve the SFP applications as presented on the Attachment.
- 2. Provide that these unfunded approvals do not constitute a guarantee of future funding.

# ATTACHMENT UNFUNDED APPROVALS (Lack of AB 55 Loans)

# State Allocation Board Meeting, March 27, 2019

County	District	School Site	Application Number	Received Date	Grant Amount
BUTTE	MANZANITA ELEMENTARY	MANZANITA ELEMENTARY	57/61499-00-001	10/21/2005	\$2,170,392.00
FRESNO	CENTRAL UNIFIED	NEW HIGH SCHOOL	50/73965-00-018	10/31/2014	\$41,273,291.00
MARIN	MILL VALLEY ELEMENTARY	TAMALPAIS VALLEY ELEMENTARY	57/65391-00-009	12/5/2014	\$1,727,462.00
FRESNO	CLOVIS UNIFIED	GETTYSBURG ELEMENTARY	57/62117-00-046	12/23/2014	\$3,207,308.00
SAN FRANCISCO	SAN FRANCISCO UNIFIED	ACADEMY OF ARTS AND SCIENCE	57/68478-00-052	12/23/2014	\$2,418,650.00
SAN FRANCISCO	SAN FRANCISCO UNIFIED	RUTH ASAWA (SOTA)	57/68478-00-053	12/23/2014	\$4,617,773.00
MONTEREY	MONTEREY COUNTY OFFICE OF EDUCATION	SALINAS COMMUNITY	50/10272-00-011	12/30/2014	\$7,727,903.00
ORANGE	IRVINE UNIFIED	PORTOLA HIGH	50/73650-00-021	1/8/2015	\$123,022,919.00

New Construction: \$172,024,113.00

Modernization: \$14,141,585.00

Total: \$186,165,698.00

### SCHOOL DISTRICT DATA

57/61499-00-001 **Application No:** 

**School District:** Manzanita Elementary County: Butte

**School Name:** Manzanita Elementary

$\overline{}$	$\sim$	FOT		T 4
PК	OJ	ECT	DA	IΑ

Type of Project:	Ele	ementary School	Application Filing Basis:		Site Specific
Pupils Assigned Under 50 Yrs:	K-6:	31	Pupils Assigned Over 50 Yrs:	K-6:	162
	7-8:	8		7-8:	42
	9-12:			9-12:	
Non-	-Severe:			Non-Severe:	
	Severe:			Savara.	

**Financial Hardship Requested:** Yes **Recommended Acres:** 8.9 **Alternative Education School: Existing Acres:** 15.86 No

ADJUSTED GRANT DATA		PROJECT	FINANCING
Modernization Grant - Under 50 Yrs	\$ 183,260.00	State Share	
Modernization Grant - Over 50 Yrs	1,331,832.00		
Project Assistance	3,978.00	This Project	\$ 1,601,216.00
Fire Detection Alarm	36,693.00	District Share	
Accessibility/Fire Code Req.	45,453.00	Cash Contribution	270,049.00
Total State Share (60%)	1,601,216.00	Financial Hardship	797,428.00
District Share (40%)	1,067,477.00	Total Project Cost	\$ 2,668,693.00
Total Project Cost	\$ 2,668,693.00		·

### HISTORY OF PROJECT COST AND APPORTIONMENT

	HISTORY O	- PROJECT CO	SI AND F	APPORTIONMENT		Unfunded
	Fund Code	Proposition		Previously Authorized	Authorized This Action	Approval This Action
State Share	oodo			Addionzed	Tillo Action	Tills Addion
Modernization/Additional Grant	051-570	51	\$	136,951.00		
Modernization/Additional Grant	951-570			\$	1,464,265.00 \$	1,464,265.00
District Share						
Cash Contribution					270,049.00	
Financial Hardship	051-570			91,301.00		
Financial Hardship	951-570	51			706,127.00	706,127.00
Total			\$	228,252.00 \$	2,440,441.00 \$	2,170,392.00

# Funding Source: Proposition 51 Bonds/2016-Nov.

Pursuant to the Board's action on March 11, 2009, this application has been approved and placed on the Unfunded List (Lack of AB 55 Loans). This approval does not constitute a guarantee or commitment of future State funding.

Amounts shown for financial hardship assistance are subject to adjustment as a result of a review of the District's financial records pursuant to Regulation Section 1859.81(a) at the time of apportionment.

The District shall ensure that it is in compliance with all applicable laws, regulations and certifications it made on the program forms.

Based on the Board's action on June 5, 2017, this project is subject to the Grant Agreement submittal pursuant to School Facility Program Regulation Section 1859.90.4.

The District is responsible for ensuring that the project is compliant with Prevailing Wage Monitoring and/or Labor Compliance Program requirements at the time construction contracts are executed and/or construction commenced.

The District qualifies for financial hardship pursuant to SFP Regulation Section 1859.81(c)(4). The District has demonstrated it is financially unable to provide all or a part of the matching funds and is levying the developer fees or equal alternative revenue source justified by law. The District's total bonding capacity (as of January 23, 2019) is \$5 million or less.

82,546,582.00 \$

67.818.00

527,178.00

4,042,030.00

2,374,691.00

360.365.00

36,354.00

**SAB Meeting:** March 27, 2019 SCHOOL DISTRICT DATA 50/73965-00-018 **Application No:** County: Fresno School District: **School Name:** Central Unified New High School **PROJECT DATA ADJUSTED GRANT DATA** Type of Project: High School **New Construction Grant** \$ 33,864,855.00 K-6: **Fire Detection Alarm** 7-8: Sprinkler System 1971 Multi-Level Constr. 76Crs. 9-12: Non-Severe: 39 **Service Site** Off-Site Severe: 18 **Application Filing Basis:** District Wide Utilities **Number of Classrooms:** 79 **Total State Share (50%)** 41,273,291.00 District Share (50%) **Master Acres:** 66.1 41,273,291.00 **Existing Acres:** 43.72 **Total Project Cost** 82,546,582.00 **Proposed Acres: Recommended Acres:** 53 Facility Hardship (a): No **Financial Hardship Requested:** No **Alternative Education School:** No Addition to Existing Site: Yes **Core Facilities:** Multi-Purpose/Kitchen, Gymnasium,

PROJECT FINANCING							
State Share							
This Project	\$	41,273,291.00					
District Share							
Cash Contribution		41,273,291.00					
Financial Hardship							
Total Project Cost	\$	82,546,582.00					

Library/Media Center, Administration, Toilet

						Unfunded
	Fund	Proposition	Previousl	y	Authorized	Approval
	Code		Authorize	d	This Action	This Action
State Share						
New Construction/Add. Grant	951-500	51	\$	\$	41,273,291.00 \$	41,273,291.00
District Share						
Cash Contribution					41 273 291 00	

HISTORY OF PROJECT COST AND APPORTIONMENT

# Funding Source: Proposition 51 Bonds/2016-Nov.

**Total** 

Pursuant to the Board's action on March 11, 2009, this application has been approved and placed on the Unfunded List (Lack of AB 55 Loans). This approval does not constitute a guarantee or commitment of future State funding.

The District shall ensure that it is in compliance with all applicable laws, regulations and certifications it made on the program forms.

Based on the Board's action on June 5, 2017, this project is subject to the Grant Agreement submittal pursuant to School Facility Program Regulation Section 1859.90.4.

Pursuant to Education Code Section 17072.25, valid Division of the State Architect approval must be obtained for the project prior to receiving an Apportionment. Otherwise, the project will receive an occurrence for non-participation pursuant to School Facility Program Regulation Section 1859.90.3.

Pursuant to Education Code Section 17070.50, valid California Department of Education approvals must be obtained for the project prior to receiving an Apportionment. Otherwise, the project will receive an occurrence for non-participation pursuant to School Facility Program Regulation Section 1859.90.3.

41,273,291.00

Marin

### SCHOOL DISTRICT DATA

57/65391-00-009 **Application No:** 

**School District:** Mill Valley Elementary **School Name:** 

Tamalpais Valley Elementary

# PROJECT DATA

Type of Project: Application Filing Basis: Elementary School Site Specific **Pupils Assigned Under 50 Yrs:** K-6: 129 **Pupils Assigned Over 50 Yrs:** K-6: 153 7-8: 7-8:

9-12-9-12: Non-Severe: Non-Severe:

County:

Severe: Severe:

**Financial Hardship Requested:** No **Recommended Acres:** 10.2 **Alternative Education School: Existing Acres:** 6.23 Nο

ADJUSTED GRANT D	ATA	PROJECT	FINANCING
dernization Grant - Under 50 Yrs	\$ 599,076.00	State Share	
rnization Grant - Over 50 Yrs	987,156.00		
Petection Alarm	42,582.00	This Project	\$
ssibility/Fire Code Req.	98,648.00	District Share	
State Share (60%)	1,727,462.00	Cash Contribution	
rict Share (40%)	1,151,641.00	Financial Hardship	_
al Project Cost	\$ 2,879,103.00	Total Project Cost	\$_

### HISTORY OF PROJECT COST AND APPORTIONMENT

	Fund Code	Proposition	1	Previously Authorized	Authorized This Action	Unfunded Approval This Action
State Share						
Modernization/Additional Grant	951-570	51	\$		\$ 1,727,462.00 \$	1,727,462.00
District Share						
Cash Contribution					1,151,641.00	
Total			\$		\$ 2,879,103.00 \$	1,727,462.00

# Funding Source: Proposition 51 Bonds/2016-Nov.

Pursuant to the Board's action on March 11, 2009, this application has been approved and placed on the Unfunded List (Lack of AB 55 Loans). This approval does not constitute a guarantee or commitment of future State funding.

The District shall ensure that it is in compliance with all applicable laws, regulations and certifications it made on the program forms.

Based on the Board's action on June 5, 2017, this project is subject to the Grant Agreement submittal pursuant to School Facility Program Regulation Section 1859.90.4.

The District is responsible for ensuring that the project is compliant with Prevailing Wage Monitoring and/or Labor Compliance Program requirements at the time construction contracts are executed and/or construction commenced.

Pursuant to Education Code Section 17070.50, valid California Department of Education approvals must be obtained for the project prior to receiving and Apportionment. Otherwise, the project will receive an occurrence for non-participation pursuant to School Facility Program Regulation Section 1859.90.3.

Pursuant to Education Code Section 17072.25, valid Division of the State Architect approval must be obtained for the project prior to receiving an Apportionment. Otherwise, the project will receive an occurrence for non-participation pursuant to School Facility Program Regulation Section 1859.90.3.

Site Specific

# SCHOOL DISTRICT DATA

County:

**Application Filing Basis:** 

**Application No:** 57/62117-00-046

School District: Clovis Unified

School Name: Gettysburg Elementary

Fresno

# PROJECT DATA

Type of Project: Elementary School

Pupils Assigned Under 50 Yrs: K-6: 650

7-8: 9-12:

9-12

Non-Severe: Severe:

Financial Hardship Requested: No Recommended Acres: 10.2

Alternative Education School: No Existing Acres: 14

ADJUSTED GRANT D	ATA		PROJECT FIN	NANCING
Modernization Grant - Under 50 Yrs	\$	3,018,600.00	State Share	
Fire Detection Alarm		98,150.00		
Accessibility/Fire Code Req.	_	90,558.00	This Project	\$
Total State Share (60%)		3,207,308.00	District Share	
District Share (40%)	_	2,138,205.00	Cash Contribution	
Total Project Cost	\$_	5,345,513.00	Financial Hardship	
	_		Total Project Cost	\$

HISTORY OF PROJECT COST AND APPORTIONMENT							
	Fund Code	Proposition		Previously Authorized		Authorized This Action	Unfunded Approval This Action
State Share Modernization/Additional Grant	951-570	51	\$		\$	3,207,308.00 \$	3,207,308.00
District Share Cash Contribution Total			\$		\$	2,138,205.00 <b>5,345,513.00</b> \$	3,207,308.00

# Funding Source: Proposition 51 Bonds/2016-Nov.

Pursuant to the Board's action on March 11, 2009, this application has been approved and placed on the Unfunded List (Lack of AB 55 Loans). This approval does not constitute a guarantee or commitment of future State funding.

The District shall ensure that it is in compliance with all applicable laws, regulations and certifications it made on the program forms.

The District is responsible for ensuring that the project is compliant with Prevailing Wage Monitoring and/or Labor Compliance Program requirements at the time construction contracts are executed and/or construction commenced.

Based on the Board's action on June 5, 2017, this project is subject to the Grant Agreement submittal pursuant to School Facility Program Regulation Section 1859.90.4.

# SCHOOL DISTRICT DATA

**Application No:** 57/68478-00-052

School District: San Francisco Unified

County: San Francisco

School Name: Academy Of Arts And Science

PROJECT DATA

Type of Project: High School Application Filing Basis: Site Specific

Pupils Assigned Under 50 Yrs: K-6:

7-8:

**9-12**: 357

Non-Severe:

Severe:

Financial Hardship Requested:NoRecommended Acres:20.9Alternative Education School:NoExisting Acres:18.8

ADJUSTED GRANT D	ATA		PROJECT	FINANCING
dernization Grant - Under 50 Yrs	\$	2,295,867.00	State Share	
Detection Alarm		53,907.00		
cessibility/Fire Code Req.	_	68,876.00	This Project	\$
tal State Share (60%)		2,418,650.00	District Share	
strict Share (40%)	_	1,612,433.00	Cash Contribution	
tal Project Cost	\$_	4,031,083.00	Financial Hardship	
	_		Total Project Cost	\$

	HISTORY OF PROJECT COST AND APPORTIONMENT						
	Fund Code	Proposition		Previously Authorized		Authorized This Action	Unfunded Approval This Action
State Share  Modernization/Additional Grant  District Share	951-570	51	\$		\$	2,418,650.00 \$	2,418,650.00
Cash Contribution Total			\$		\$	1,612,433.00 <b>4,031,083.00</b> \$	2,418,650.00

# Funding Source: Proposition 51 Bonds/2016-Nov.

Pursuant to the Board's action on March 11, 2009, this application has been approved and placed on the Unfunded List (Lack of AB 55 Loans). This approval does not constitute a guarantee or commitment of future State funding.

The District shall ensure that it is in compliance with all applicable laws, regulations and certifications it made on the program forms.

The District is responsible for ensuring that the project is compliant with Prevailing Wage Monitoring and/or Labor Compliance Program requirements at the time construction contracts are executed and/or construction commenced.

Based on the Board's action on June 5, 2017, this project is subject to the Grant Agreement submittal pursuant to School Facility Program Regulation Section 1859.90.4.

# SCHOOL DISTRICT DATA

Application No: 57/68478-00-053
School District: San Francisco Unified

County:San FranciscoSchool Name:Ruth Asawa (Sota)

# PROJECT DATA

Type of Project: High School Application Filing Basis: Site Specific

Pupils Assigned Under 50 Yrs: K-6:

7-8:

**9-12:** 589

Non-Severe: 24

Severe: 24

Financial Hardship Requested: No
Alternative Education School: No

Recommended Acres: 28.8 Existing Acres: 18.8

ADJUSTED GRANT DATA						
Modernization Grant - Under 50 Yrs	\$	4,380,779.00				
Fire Detection Alarm		105,571.00				
Accessibility/Fire Code Req.	_	131,423.00				
Total State Share (60%)		4,617,773.00				
District Share (40%)	_	3,078,515.00				
Total Project Cost	\$	7,696,288.00				

PROJECT	PROJECT FINANCING					
State Share						
This Project	\$	4,617,773.00				
District Share						
Cash Contribution		3,078,515.00				
Financial Hardship						
Total Project Cost	<u> </u>	7 696 288 00				

# HISTORY OF PROJECT COST AND APPORTIONMENT

	Fund Code	Proposition	1	Previously Authorized	Authorized This Action	Unfunded Approval This Action
State Share						
Modernization/Additional Grant	951-570	51	\$		\$ 4,617,773.00 \$	4,617,773.00
District Share						
Cash Contribution					3,078,515.00	
Total			\$		\$ 7,696,288.00 \$	4,617,773.00

# Funding Source: Proposition 51 Bonds/2016-Nov.

Pursuant to the Board's action on March 11, 2009, this application has been approved and placed on the Unfunded List (Lack of AB 55 Loans). This approval does not constitute a guarantee or commitment of future State funding.

The District shall ensure that it is in compliance with all applicable laws, regulations and certifications it made on the program forms.

Based on the Board's action on June 5, 2017, this project is subject to the Grant Agreement submittal pursuant to School Facility Program Regulation Section 1859.90.4.

The District is responsible for ensuring that the project is compliant with Prevailing Wage Monitoring and/or Labor Compliance Program requirements at the time construction contracts are executed and/or construction commenced.

SAB Meeting:	March 27, 2019
--------------	----------------

### SCHOOL DISTRICT DATA **Application No:** 50/10272-00-011 County: Monterey Monterey County Office Of Education **School District: School Name:** Salinas Community **PROJECT DATA ADJUSTED GRANT DATA** Type of Project: High School **New Construction Grant** 1,370,677.00 K-6: **Project Assistance** 7,460.00 7-8: 7 **Fire Detection Alarm** 2.714.00 9-12: 78 Sprinkler System 21,435.00 Non-Severe: 7Crs. Multi-Level Constr. 164,481.00 Site Acquisition Severe: 1,229,165.00 **Application Filing Basis:** District Wide **Service Site** 275.791.00 **Number of Classrooms:** Off-Site 7 8,697.00 **Master Acres:** 3.6 Utilities 19.269.00 **Existing Acres: General Site** 154,596.00 **Small Size Project Proposed Acres:** 1.97 54,827.00 **Recommended Acres:** 4.43 **New School Project** 1,489,639.00 Facility Hardship (a): No Total State Share (50%) 4,798,751.00 **Financial Hardship Requested:** Yes District Share (50%) 4,798,751.00 **Alternative Education School:** Yes **Total Project Cost** 9,597,502.00 Addition to Existing Site: No **Core Facilities:** Multi-Purpose/Kitchen,

PROJECT FINANCING					
State Share					
This Project	\$	4,798,751.00			
<b>District Share</b>					
Cash Contribution		344,598.00			
Financial Hardship		4,454,153.00			
Total Project Cost	\$	9,597,502.00			

Administration, Toliet

HISTORY OF PROJECT COST AND APPORTIONMENT									
	Fund Code	Proposition	Previously Authorized		•			Unfunded Approval This Action	
State Share									
New Construction/Add. Grant	057-500	1D	\$	367,800.00					
New Construction/Add. Grant	051-500	51		479,165.00					
New Construction/Add. Grant	951-500	51			\$	3,951,786.00	\$	ò	3,951,786.00
District Share									
Cash Contribution				168,929.00		175,669.00			
Financial Hardship	057-500	1D		367,800.00					
Financial Hardship	051-500	51		310,236.00					
Financial Hardship	951-500	51			_	3,776,117.00			3,776,117.00
Total			\$	1,693,930.00	\$_	7,903,572.00	\$	<u>-</u>	7,727,903.00

Funding Sources: Proposition 1D Bonds/2006-Nov.; Proposition 51 Bonds/2016-Nov.

Pursuant to the Board's action on March 11, 2009, this application has been approved and placed on the Unfunded List (Lack of AB 55 Loans). This approval does not constitue a guarantee or commitment of future State funding.

The District shall ensure that it is in compliance with all applicable laws, regulatoins and certifications it made on the program forms.

The District is responsible for ensuring that the project is compliant with Prevailing Wage Monitoring and/or Labor Compliance Program requirements at the time construction contracts are executed and/or construction commenced.

Based on the Board's action on June 5, 2017, this project is subject to the Grant Agreement submittal pursuant to School Facility Program Regulation Section 1859.90.4.

The District qualifies for financial hardship pursuant to SFP Regulation Section 1859.81(c)(3). The District qualifies as a County Superintendent of Schools and has demonstrated it is financially unable to provide all or a part of the matching funds.

# SCHOOL DISTRICT DATA

County:

**Application No:** 50/73650-00-021 **School District:** Irvine Unified

Jnified School Name: Portola High

Type of Project: High School

**PROJECT DATA** 

K-6: 7-8:

9-12:

2349

Non-Severe:

Severe: 18

Application Filing Basis: District Wide

Number of Classrooms: 89

Master Acres: 60.9

**Existing Acres:** 

Proposed Acres: 43.59

Recommended Acres: 55.3
Facility Hardship (a): No
Financial Hardship Requested: No

Alternative Education School: No
Addition to Existing Site: No

PROJECT FINANCING

State Share

This Project \$ 123,022,919.00

**District Share** 

**Cash Contribution** 123,022,919.00

Financial Hardship

Total Project Cost \$ 246,045,838.00

ADJUSTED GRANT DATA							
New Construction Grant	\$	39,175,767.00					
Fire Detection Alarm		78,615.00					
Sprinkler System		605,925.00					
Multi-Level Constr.	70Crs.	3,796,954.00					
Site Acquisition		73,445,945.00					
Service Site		3,366,293.00					
Off-Site		1,609.00					
Utilities		49,271.00					
General Site		2,502,540.00					
Total State Share (50%)		123,022,919.00					
District Share (50%)		123,022,919.00					
Total Project Cost	\$	246,045,838.00					

Orange

HISTORY OF PROJECT COST AND APPORTIONMENT							
Fund Proposition Previously Authorized Code Authorized This Action							Unfunded Approval This Action
State Share  New Construction/Add. Grant  District Share	951-500	51	\$	\$	123,022,919.00	\$	123,022,919.00
Cash Contribution Total			\$	\$	123,022,919.00 <b>246,045,838.00</b>	<b>\$</b> _	123,022,919.00

### Funding Source: Proposition 51 Bonds/2016-Nov.

Pursuant to the Board's action on March 11, 2009, this application has been approved and placed on the Unfunded List (Lack of AB 55 Loans). This approval does not constitute a guarantee or commitment of future State funding.

The District shall ensure that it is in compliance with all applicable laws, regulations and certifications it made on the program forms.

Based on the Board's action on June 5, 2017, this project is subject to the Grant Agreement submittal pursuant to School Facility Program Regulation Section 1859.90.4.

The District is responsible for ensuring that the project is compliant with Prevailing Wage Monitoring and/or Labor Compliance Program requirements at the time construction contracts are executed and/or construction commenced.

Trinity

SAB Meeting:	March 27, 2019			
Application No:	51/75028-00-002			
School District:	Mountain Valley U	nified		
	PROJECT DATA			
Type of Project:		High School		
.,,,,,	K-6:			
	7-8:			
	9-12:			
	Non-Severe:			
	Severe:			
Application Filing Basis: District Wide				
Number of Class				
Master Acres:				
Existing Acres:		32.7		
Proposed Acres:				
Recommended A	cres:	21.2		
Facility Hardship	(a):	Yes		
Financial Hardsh	ip Requested:	Yes		
Alternative Educ	ation School:	No		
Addition to Exist	ing Site:	Yes		
PF	ROJECT FINANCIN	G		
State Share				
This Project	\$	9,961,684.00		
District Share				
Cash Contribution	on	13,021.00		

yfork High								
ADJUSTED GRANT DATA								
\$	7,460.00							
	2,589,422.00							
	41,853.00							
	2,227,818.00							
1011 Sq. Ft.	362,949.00							
20338 Sq. Ft.	4,067,600.00							
ctor 15 % _	664,582.00							
%)	9,961,684.00							
_	9,961,684.00							
\$_	19,923,368.00							
	1011 Sq. Ft. 20338 Sq. Ft. tor 15 %_							

HISTORY OF PROJECT COST AND APPORTIONMENT						
	Fund Code	Proposition		Previously Authorized	Authorized This Action	State Apportionment This Action
State Share						
New Construction/Add. Grant	051-500	51	\$	9,961,684.00		
District Share						
Cash Contribution				\$	13,021.00	
Financial Hardship	051-500	51	_	9,961,684.00	(13,021.00) \$	(13,021.00)
Total			\$	19,923,368.00 \$	0.00 \$	(13,021.00)
			-			

SCHOOL DISTRICT DATA

County:

Funding Source: Proposition 51 Bonds/2016-Nov.

**Financial Hardship** 

**Total Project Cost** 

It is necessary to apply District Contribution of \$13,021 as determined by the Financial Hardship re-review of October 2018 to reduce the Financial Hardship amount.

The District is required to submit a valid Fund Release Authorization (Form SAB 50-05) within 18 months of the date of the apportionment; otherwise, the apportionment will be rescinded without further board action.

Provide that the State portion of any and all project savings realized from the funding of this Facility Hardship Program project must be returned to the State.

The District shall ensure that it is in compliance with all applicable laws, regulations and certifications it made on the program forms.

9,948,663.00

19,923,368.00

Based on the Board's action on June 5, 2017, this project is subject to the Grant Agreement submittal pursuant to School Facility Program Regulation Section 1859.90.4.

The District is responsible for ensuring that the project is compliant with Prevailing Wage Monitoring and/or Labor Compliance Program requirements at the time construction contracts are executed and/or construction commenced.

The District qualifies for financial hardship pursuant to SFP Regulation Section 1859.81(c)(4). The District has demonstrated it is financially unable to provide all or a part of the matching funds and is levying the developer fees or equal alternative revenue source justified by law. The District qualifies for financial hardship using "other evidence of reasonable effort as approved by the SAB" on May 23, 2018.

The project is being adjusted for the current year Construction Cost Index adjustment.

**GRANT DATA** 

SAB Meeting:

APPLICANT DATA

**Application No:** 55/75242-02-001 County: Riverside

Val Verde Unified Applicant:

Site Name: Orange Vista High

**Industry Sector:** Manufacturing and Product Development

Pathway: Product Innovation and Design

PROJECT DATA

Type of Project: **New Construction** Reservation of Funds: Υ Loan Requested: Ν **Qualifying SFP Project:** 50/75242-00-026 Number of CTE Classrooms: 4 SFP Classroom Allowance Deduction: n/a

March 27, 2019

Eligible Project Costs (50%) Construction:

Equipment: Site Development: SFP Deduction:

1.142.362.00 121,429.00

723,840.00 Total State Share (50%) 539.951.00 District Share (50%) 539,951.00 **Total Project Costs** 1,079,902.00 \$

\$

HISTORY	OF	PROJECT	COST	AND	APPORTIONMENT

	Fund Code	Proposition	Authorized this Previously Authorized Action			State Apportionment this Action		
State Share (50%)								
This Project	051-600	51	\$	481,639.00				
This Project	057-600	1D			\$	58,312.00	\$ 58,312.00	
District Share (50%)								
Cash Contribution				481,639.00		58,312.00		
Total Project Cost			\$	963,278.00	\$	116,624.00	\$ \$58,312.00	

# Funding Sources: Proposition 51 Bonds/2016-Nov.; Proposition 1D Bonds/2006-Nov.

This application is approved as a Reservation of Funds. Pursuant to School Facility Program Regulation Section 1859.197, the Applicant is required to submit the necessary California Department of Education plan approval and the Division of the State Architect approved plans and specifications to the Office of Public School Construction by October 23, 2019. If the required documents are not physically received by this date, the Apportionment shall be rescinded without further Board action.

Pursuant to the Board's action on October 24, 2018, the applicant must submit a valid, complete Fund Release Authorization (Form SAB 50-05) within 90 days of the Office of Public School Construction's receipt of the Division of the State Architect approved plans and specifications and the California Department of Education plan approval. The Form SAB 50-05 submittal must contain an original signature from an authorized District Representative and must be physically received by the Office of Public School Construction at 707 Third Street, West Sacramento, CA 95605 prior to the close of business on the 90th day.

Based on the Board's action on June 5, 2017, this project is subject to the Grant Agreement pursuant to School Facility Program Regulation Section 1859.90.4.

Pursuant to School Facility Program Regulation Section 1859.199, the State portion of any and all project savings realized from the funding of a Career Technical Education Facilities Program Project must be returned to the State.

The Applicant shall ensure that it is in compliance with all applicable laws, regulations and certifications it made on the program forms.

Errors and Omissions: Staff is recommending an increase to the previously approved Apportionment item dated October 24, 2018 for equipment item costs. With this adjustment the application maintains the Apportionment date noted above and the associated requirements.

SCHOOL DISTRICT DATA						
Application Number:	Riverside	School Name:	·			
PURPOSE OF REPORT						

To recommend accounting revisions to close out a completed project.

# DESCRIPTION

A review of expenditures reported by the District has been made and the revisions indicated are necessary to close out this completed project. The District incurred additional eligible expenditures per SFP Regulation Sections 1859.74 and 1859.106 and may receive additional Department of Toxic Substances Control (DTSC) funding in the amount of \$3,924.00. The District has concurred with these findings and is eligible for an additional apportionment of the State share in the amount of \$1,962.00.

# Detail of Final Cost & Financing

Budget Item	Currently Approved	Required Change	Revised Approval
SFP New Construction	\$ 3,125,416.00	\$ 0.00	\$ 3,125,416.00
SFP Multi Level Construction	328,032.00	0.00	328,032.00
SFP Service Site	529,276.00	0.00	529,276.00
SFP Offsite	119,309.00	0.00	119,309.00
SFP Utilities	88,070.00	0.00	88,070.00
SFP Site DTSC Fee	2,575.00	1,962.00	4,537.00
SFP Fire Detection/Alarm	3,773.00	0.00	3,773.00
SFP Labor Compliance Program	25,192.00	0.00	25,192.00
<b>Total State Apportionment</b>	\$ 4,221,643.00	\$ 1,962.00	\$ 4,223,605.00
Financing			
District Contribution	\$ 4,221,643.00	\$ 1,962.00	\$ 4,223,605.00
State (SFP)	4,221,643.00	1,962.00	4,223,605.00
Total Project Costs	\$ 8,443,286.00	\$ 3,924.00	\$ 8,447,210.00

- 1. Approve an increase of \$3,924.00 in the total project cost from \$8,443,286.00 to \$8,447,210.00.
- 2. Approve an increase of \$1,962.00 in the District Contribution from \$4,221,643.00 to \$4,223,605.00.
- 3. Approve an increase of \$1,962.00 in the State Apportionment [Bonds/2004-Mar.; 955-500] from \$4,221,643.00 to \$4,223,605.00.
- 4. Approve an unfunded approval in the amount of \$1,962.00.

# SCHOOL DISTRICT DATA

A 11 11 A1 1			O# (= )
Application Number:	50/10363-02-053	School District:San Bernardino Count	y Office of Education
County:	San Bernardino	School Name:	Chino High
Financial Hardship	Yes	Date of Financial Hardship status:	June 18, 2008
Qualifying Financial Hardship Criteri	a: SFP Regulation Section 1	1859.81(c)(3).	

# PURPOSE OF REPORT

To recommend accounting revisions to close out a completed project.

# DESCRIPTION

A review of expenditures reported by the District has been made and the revisions indicated are necessary to close out this completed project. This is a Financial Hardship project and has savings in the amount of \$30,060.33. SFP Regulation Section 1859.103 states that "the State's portion of any savings declared by the district or determined by the OPSC by audit must be used to reduce the SFP financial hardship grant of that project ... any interest earned on a financial hardship project not expended on eligible project expenditures will be treated as savings and will be used to reduce the SFP financial hardship grant for that project." The District has concurred with the findings and agrees to return the State funds in the amount of \$30,060.33.

# **Detail of Final Cost & Financing**

Budget Item	Currently App	roved	Requir	ed Change	Revise	ed Approval
SFP New Construction	\$ 457	,730.00	\$	(15,030.17)	\$	442,699.83
SFP Service Site	17	,465.00		0.00		17,465.00
SFP Utilities	6	,074.00		0.00		6,074.00
SFP Small School	54	,928.00		0.00		54,928.00
SFP Financial Hardship	545	,648.00		(15,030.16)		530,617.84
SFP Fire Detection/Alarm		858.00		0.00		858.00
SFP Labor Compliance Program	8	,593.00		0.00		8,593.00
Total State Apportionment	\$ <u>1,091</u>	,296.00	\$	(30,060.33)	\$_	1,061,235.67
Financing						
State (SFP)	\$ 545	,648.00	\$	(15,030.17)	\$	530,617.83
Financial Hardship (SFP)	545	,648.00		(15,030.16)	_	530,617.84
Total Project Costs	\$ <u>1,091</u>	,296.00	\$	(30,060.33)	\$_	1,061,235.67

- Approve a decrease of \$30,060.33 in the total project cost from \$1,091,296.00 to \$1,061,235.67.
- 2. Approve a decrease of \$15,030.17 in the State Apportionment [Bonds/2002-Nov.; 047-500] from \$545,648.00 to \$530.617.83.
- 3. Approve a decrease of \$15,030.16 in the Financial Hardship Contribution [Bonds/2002-Nov.; 047-500] from \$545,648.00 to \$530.617.84.
- 4. Require the District to return State funds in the amount of \$30,060.33.

	SCHOOL DISTRICT DATA				
Application Number:	54/64733-00-055	School District:			

Financial Hardship......No

# PURPOSE OF REPORT

To recommend accounting revisions to close out a completed project.

# DESCRIPTION

A review of expenditures reported by the Charter has been made and the revisions indicated are necessary to close out this completed project. This is a Charter School Facilities Program (CSFP) project and has savings in the amount of \$128,527.68. SFP Regulation Section 1859.169.1 states "Projects funded under the CSFP do not generate savings pursuant to Section 1859.103. In addition, State funds remaining at the completion of the project may not be used to satisfy the local matching share obligation. Remaining funds must be returned to the State." The Charter was over-funded for Department of Toxic Control (DTSC) funding in the amount of \$11,342.44. The Charter School has concurred with the findings and agrees to return the State funds in the amount of \$139,870.12.

# **Detail of Final Cost & Financing**

Budget Item	Currently	Approved	Requi	red Change	Revis	ed Approval
SFP New Construction	\$	3,682,820.00	\$	(64,263.84)	\$	3,618,556.16
SFP Multi Level Construction		441,938.00		0.00		441,938.00
SFP Site Acquisition		1,197,620.00		0.00		1,197,620.00
SFP Site Other		47,905.00		0.00		47,905.00
SFP Service Site		208,153.00		0.00		208,153.00
SFP General Site		282,756.00		0.00		282,756.00
SFP Offsite		17,188.00		0.00		17,188.00
SFP Utilities		11,271.00		0.00		11,271.00
SFP Urban Security		2,261,502.00		0.00		2,261,502.00
SFP Site DTSC Fee		12,425.00		(5,671.22)		6,753.78
SFP Fire Detection/Alarm		4,272.00		0.00		4,272.00
SFP Fire Sprinklers		61,588.00		0.00		61,588.00
SFP CSFA Lease Amount		7,703,860.18	_	(69,935.06)	_	7,633,925.12
Total State Apportionment	\$ <u>1</u>	5,933,298.18	\$_	(139,870.12)	\$_	15,793,428.06
Financing						
District Contribution	\$	525,577.82	\$	0.00	\$	525,577.82
CSFA Lease Amount		7,703,860.18		(69,935.06)		7,633,925.12
State (SFP)		8,229,438.00	_	(69,935.06)	_	8,159,502.94
Total Project Costs	\$ <u>1</u>	6,458,876.00	\$_	(139,870.12)	\$_	16,319,005.88

- 1. Approve a decrease of \$139,870.12 in the total project cost from \$16,458,876.00 to \$16,319,005.88.
- 2. Approve a decrease of \$69,935.06 in the CSFA Lease Amount [Bonds/2006-Nov.; 057-540] from \$7,703,860.18 to \$7,633,925.12.
- 3. Approve a decrease of \$69,935.06 in the State Apportionment [Bonds/2006-Nov.; 057-540] from \$8,229,438.00 to \$8,159,502.94.
- 4. Require the Charter School to return State funds in the amount of \$139,870.12.

# .57/75325-00-002 School District: Farmersville Unified

Qualifying Financial Hardship Criteria: SFP Regulation Section 1859.81(c)(1).

# PURPOSE OF REPORT

To recommend accounting revisions to close out a completed project.

# DESCRIPTION

A review of expenditures reported by the District has been made and the revisions indicated are necessary to close out this completed project. This is a Financial Hardship project and has savings in the amount of \$1,524.67. SFP Regulation Section 1859.103 states that "the State's portion of any savings declared by the district or determined by the OPSC by audit must be used to reduce the SFP financial hardship grant of that project ... any interest earned on a financial hardship project not expended on eligible project expenditures will be treated as savings and will be used to reduce the SFP financial hardship grant for that project." The District has concurred with the findings and agrees to return the State funds in the amount of \$1,524.67.

# **Detail of Final Cost & Financing**

Budget Item	Currently	Approved	Require	d Change	Revise	d Approval
SFP Modernization	\$	374,712.00	\$	(762.34)	\$	373,949.66
SFP Small School		44,965.00		0.00		44,965.00
SFP Financial Hardship		286,271.00		(762.33)		285,508.67
SFP Fire Detection/Alarm		8,658.00		0.00		8,658.00
SFP Prevailing Wage Monitoring		1,071.00		0.00		1,071.00
Total State Apportionment	\$	715,677.00	\$	(1,524.67)	\$	714,152.33
Financing						
State (SFP)	\$	429,406.00	\$	(762.34)	\$	428,643.66
Financial Hardship (SFP)	_	286,271.00		(762.33)		285,508.67
<b>Total Project Costs</b>	\$	715,677.00	\$	(1,524.67)	\$	714,152.33

- 1. Approve a decrease of \$1,524.67 in the total project cost from \$715,677.00 to \$714,152.33.
- 2. Approve a decrease of \$762.34 in the State Apportionment [Bonds/2006-Nov.; 057-570] from \$429,406.00 to \$428,643.66.
- 3. Approve a decrease of \$762.33 in the Financial Hardship Contribution [Bonds/2006-Nov.; 057-570] from \$286,271.00 to \$285,508.67.
- 4. Require the District to return State funds in the amount of \$1,524.67.

SCHOOL DISTRICT DATA						
Application Number:	59/72249-00-001	School District:	Tulare Joint Union High			
County:	Tulare	School Name:	Tulare Western High			
Financial Hardship			No			
PURPOSE OF REPORT						

To recommend accounting revisions to close out a completed project.

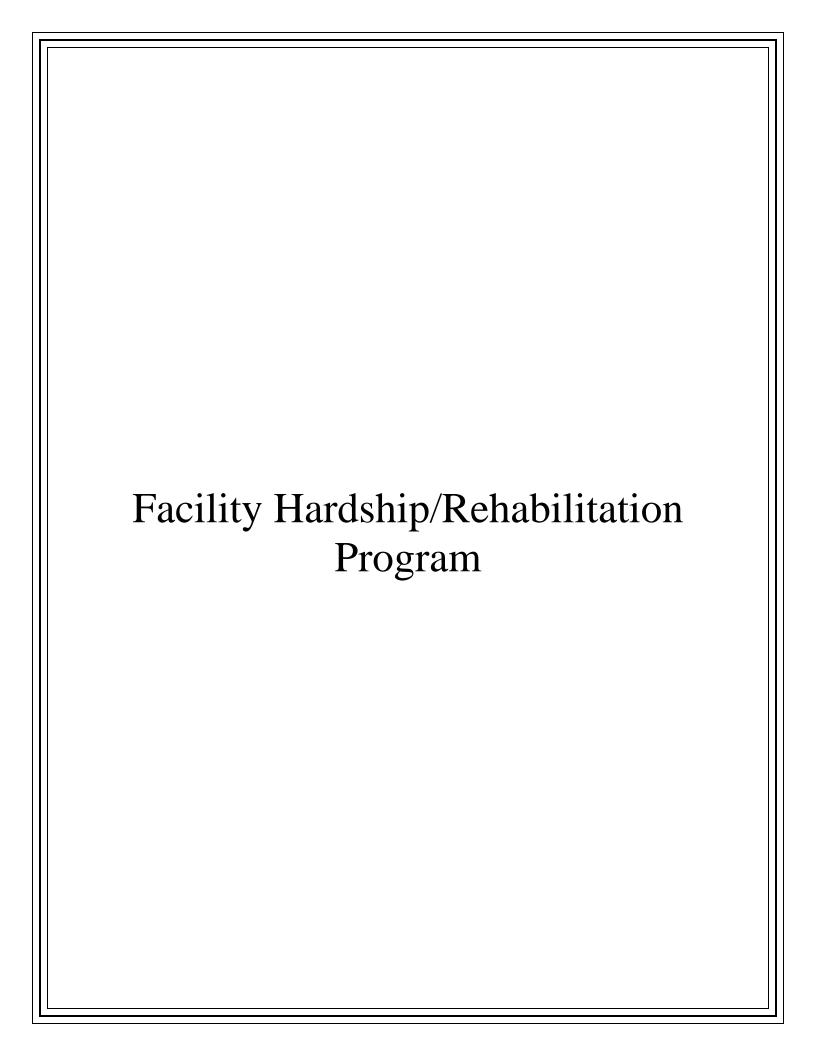
# **DESCRIPTION**

A review of expenditures reported by the District has been made and the revisions indicated are necessary to close out this completed project. This is a Career Technical Education Facilities Program project and has savings in the amount of \$45,122.32. SFP Regulation Section 1859.199 states "an applicant district may not retain savings realized by a Career Technical Education Facilities Project." The District has concurred with the findings and agrees to return the State funds in the amount of \$22,561.16.

# **Detail of Final Cost & Financing**

Budget Item	Currently	/ Approved	Requi	red Change	Revise	ed Approval
SFP CTE Equipment	\$	127,425.00	\$	(22,561.16)	\$	104,863.84
<b>Total State Apportionment</b>	\$ <u></u>	127,425.00	\$_	(22,561.16)	\$	104,863.84
Financing						
District Contribution	\$	127,425.00	\$	(22,561.16)	\$	104,863.84
State (SFP)		127,425.00		(22,561.16)		104,863.84
<b>Total Project Costs</b>	\$	254,850.00	\$	(45,122.32)	\$	209,727.68

- 1. Approve a decrease of \$45,122.32 in the total project cost from \$254,850.00 to \$209,727.68.
- 2. Approve a decrease of \$22,561.16 in the District Contribution from \$127,425.00 to \$104,863.84.
- 3. Approve a decrease of \$22,561.16 in the State Apportionment [Bonds/2006-Nov.; 057-600] from \$127,425.00 to \$104,863.84.
- 4. Require the District to return State funds in the amount of \$22,561.16.



# REPORT OF THE EXECUTIVE OFFICER State Allocation Board Meeting, March 27, 2019

	SCHOOL DIST	RICT DATA	
School District:	ANAHEIM UNION HIGH	County:	ORANGE COUNTY
Application Number:	51/66431-00-001	School Name:	ANAHEIM HIGH SCHOOL
Total District Enrollment:	30,729	Project Grade Level:	9-12
Financial Hardship:			NO

## **PURPOSE OF REPORT**

Type of Request State Allocation Board (Board) approval for placement on the Unfunded List (Lack

of AB 55 Loans) for a School Facility Program (SFP) Facility Hardship

replacement project.

Total Project Cost \$5,063,423.12

Cost to the State \$2,531,711.56

# **DESCRIPTION**

Description of Health and Safety Threat A report by KNA Structural Engineers, dated November 1, 2017, identified

structural problems of the Anaheim High School pool and boys' locker room. These structures were constructed from plans prepared in 1938 and the pool was condemned by the Health Department in 2007. A structural engineer and aquatics consultant assessed the site and determined the extent of rusting and deterioration of concrete is so severe that it is unrepairable posing a significant

imminent health and safety risk to students and staff.

Scope of Project The scope of this project consist of replacing the pool and the boys' locker room.

Status of School Site Construction contracts were awarded on August 16, 2018 and Notice to Proceed

was issued on August 31, 2018. Construction is currently scheduled to be

completed in August 2019.

#### **QUALIFYING CRITERIA**

Government/State Level Concurrence The Division of State Architect (DSA) provided written concurrence that supports

the industry specialists' findings and recommended work to mitigate the health

and safety threat.

Staff Supports the District's Request Yes

Site Visit Completed by Staff

Staff accepted detailed reports from qualified firms and photographs in lieu of a

site visit.

# <u>AUTHORITY</u>

See Attachment A.

# **RECOMMENDATION**

Approve the District's request for an unfunded approval to replace the pool and boys' locker room at Anaheim High School, pursuant to SFP Regulation Section 1859.82 as shown on Attachment B.

# ATTACHMENT A

#### AUTHORITY

Education Code (EC) Section 17075.10(a) states:

A school district may apply for hardship assistance in cases of extraordinary circumstances. Extraordinary circumstances may include, but are not limited to, the need to repair, reconstruct, or replace the most vulnerable school facilities that are identified as a Category 2 building, as defined in the report submitted pursuant to Section 17317, determined by the department to pose an unacceptable risk of injury to its occupants in the event of a seismic event.

SFP Regulation Section 1859.82 states, "A district is eligible for facility hardship funding to replace or construct new classrooms and related facilities if the district demonstrates there is an unmet need for pupil housing or the condition of the facilities, or the lack of facilities, is a threat to the health and safety of the pupils."

SFP Regulation Section 1859.82(a)(1) provides for Facility Hardship grant funding when:

The facilities are needed to ensure the health and safety of the pupils if the district can demonstrate to the satisfaction of the Board that the health and safety of the pupils is at risk. Factors to be considered by the Board shall include the close proximity to a major freeway, airport, electrical facility, high power transmission lines, dam, pipeline, industrial facility, adverse air quality emission or other health and safety risks, including structural deficiencies required by the DSA to be repaired, seismic mitigation of the Most Vulnerable Category 2 Buildings as verified by the DSA, traffic safety or because the pupils reside in remote areas of the district and transportation to existing facilities is not possible or poses a health and safety risk.

SFP Regulation Section 1859.82(a)(1)(A)(2) states in part, "If the total cost to remain in the classroom or related facility is greater than 50 percent of the Current Replacement Cost and the Application is for replacement facilities, the district may qualify for a grant for a new or replacement school or replacement facilities as a new construction project."

SFP Regulation Section 1859.82 states in part, "The modernization baseline eligibility provided n Section 1859.60 will be adjusted as a result of funding provided as a new construction project pursuant to (a) or (b) above."

**New Construction - Adjusted Grant Approval** 

SAB Meeting: March 27, 2019

## **SCHOOL DISTRICT DATA**

**Application No:** 51/66431-00-001 **School District:** Anaheim Union High

County: Orange School Name: Anaheim High

#### PROJECT DATA

Type of Project: High School

K-6: 7-8: 9-12:

Non-Severe: Severe:

Application Filing Basis: District Wide

**Number of Classrooms:** 

**Master Acres:** 

Existing Acres: 54.47

**Proposed Acres:** 

Recommended Acres:37.2Facility Hardship (a):YesFinancial Hardship Requested:NoAlternative Education School:NoAddition to Existing Site:No

#### **PROJECT FINANCING**

State Share

**This Project** \$ 2,531,711.56

**District Share** 

**Cash Contribution** 2,531,711.56

Financial Hardship

Total Project Cost \$ <u>5,063,423.12</u>

	_
Service Site	\$ 1,471,686.31
Utilities	568,025.25

**ADJUSTED GRANT DATA** 

Fac. Hardship Other 2460 Sq. Ft. 492,000.00

Total State Share (50%) 2,531,711.56

District Share (50%) 2,531,711.56

Total Project Cost \$ 5,063,423.12

# JECT COST AND APPORTIONMENT

	Fund Code	Proposition	Previously Authorized		Authorized This Action	Unfunded Approval This Action
State Share						
New Construction/Add. Grant	951-500	51	\$	\$	2,531,711.56	\$ 2,531,711.56
District Share						
Cash Contribution					2,531,711.56	
Total			\$	\$_	5,063,423.12	\$ 2,531,711.56

#### Funding Source: Proposition 51 Bonds/2006-Nov.

Pursuant to the Board's action on March 11, 2009, this application has been approved and placed on the Unfunded List.

This approval does not constitute a guarantee or commitment of future State funding.

The District shall ensure that it is in compliance with all applicable laws, regulations and certifications it made on the program forms.

The District is responsible for ensuring that the project is compliant with Prevailing Wage Monitoring and/or Labor Compliance Program requirements at the time construction contracts are executed and/or construction commenced.

Based on the Board's action on June 5, 2017, this project is subject to the Grant Agreement submittal pursuant to School Facility Program Regulation Section 1859.90.4.

# REPORT OF THE EXECUTIVE OFFICER State Allocation Board Meeting, March 27, 2019

SCHOOL DISTR	RICT DATA
School District:PIXLEY UNION ELEMENTARY	County:TULARE
Application Number:	School Name:PIXLEY ELEMENTARY
Total District Enrollment:1,072	Project Grade Level:K-12
Financial Hardship:	YES

The District qualifies for financial hardship pursuant to SFP Regulation Section 1859.81(c)(1). The District has demonstrated it is financially unable to provide all or a part of the matching funds and is levying the developer fees or equal alternative revenue source justified by law. The District's long term debt as a percentage of bonding capacity as of January 31, 2019 is greater than 60 percent.

## PURPOSE OF REPORT

Type of Reguest State Allocation Board (Board) approval for placement on the Unfunded List

(Lack of AB 55 Loans) for a School Facility Program (SFP) Facility Hardship

rehabilitation project.

Total Project Cost \$508,650.00

Cost to the State \$508,650.00

**DESCRIPTION** 

Description of Health and Safety Threat A report by Teter, LLP, dated July 24, 2018, identified the existence of structural

deficiencies on portions of the covered walkway located at the Pixley Elementary School site. Due to water infiltration, wood members were found to be in various stages of deterioration and several of the structural framing members were found to be severely damaged. As a result, their structural integrity is compromised and poses a health and safety threat to students and staff.

Scope of Project The scope of this project includes the removal and replacement of the covered

walkway.

Status of School Site The District has not signed construction contracts. It is anticipated that the work

will commence in the fall of 2019.

QUALIFYING CRITERIA

Government/State Level Concurrence The Division of State Architect (DSA) has provided written concurrence that

supports the industry specialist's findings and recommended work to mitigate the

health and safety threat.

Staff Supports the District's Request Yes

Site Visit Completed by Staff

Staff accepted detailed reports from an industry specialist and photographs in

lieu of a site visit.

# **AUTHORITY**

See Attachment A

# **RECOMMENDATIONS**

- 1. Approve the District's request for an unfunded approval to remove and replace the covered walkway at the Pixley Elementary School site, pursuant to the SFP Regulation Section 1859.83(e), as shown on Attachment B.
- 2. Provide that the State portion of any and all project savings realized from the funding of this rehabilitation project must be returned to the State.

## **AUTHORITY**

## ATTACHMENT A

## Education Code (EC) Section 17075.10(a) states:

A school district may apply for hardship assistance in cases of extraordinary circumstances. Extraordinary circumstances may include, but are not limited to, the need to repair, reconstruct, or replace the most vulnerable school facilities that are identified as a Category 2 building, as defined in the report submitted pursuant to Section 17317, determined by the department to pose an unacceptable risk of injury to its occupants in the event of a seismic event.

SFP Regulation Section 1859.82 states, "A district is eligible for facility hardship funding to repair, replace, or construct new classrooms and related facilities if the district demonstrates there is an unmet need for pupil housing or the condition of the facilities, or the lack of facilities, is a threat to the health and safety of the pupils."

## SFP Regulation Section 1859.82(a)(1) provides for Facility Hardship grant funding when:

The facilities are needed to ensure the health and safety of the pupils if the district can demonstrate to the satisfaction of the Board that the health and safety of the pupils is at risk. Factors to be considered by the Board shall include the close proximity to a major freeway, airport, electrical facility, high power transmission lines, dam, pipeline, industrial facility, adverse air quality emission or other health and safety risks, including structural deficiencies required by the DSA to be repaired, seismic mitigation of the Most Vulnerable Category 2 Buildings as verified by the DSA, traffic safety or because the pupils reside in remote areas of the district and transportation to existing facilities is not possible or poses a health and safety risk.

## SFP Regulation Section 1859.82(a)(1)(A)(1) states,

If the total cost to remain in the classroom or related facility is 50 percent or less than the Current Replacement Cost, the district may qualify for either grant below, as applicable:

- a. Modernization Excessive Cost Hardship Grant for Rehabilitation Costs pursuant to Section 1859.83(e), or
- b. A grant not to exceed 50 percent of the cost estimate that has been reviewed and approved by the OPSC and approved by the Board for seismic repair.

#### Regulation Section 1859.83(e) states:

Excessive Cost for rehabilitation of facilities the Board has determined are a health and safety risk to the pupils pursuant to Section 1859.82(a)(1) and the cost/benefit analysis to mitigate the problem and remain in the facility is less than 50 percent of the Current Replacement Cost of the facility. The cost/benefit analysis shall not include increased costs associated with high performance related costs or components, with the exception of those high performance components that were pre-existing in the classroom or related facility. If the district qualifies, the district is eligible for funding of Rehabilitation Costs as a modernization project. If the Approved Application is received on or before April 29, 2002, the grant amount provided is 80 percent of the amount of the cost estimate required in Section 1859.82(a)(1) that has been reviewed by the OPSC and approved by the Board. If the Approved Application is received after April 29, 2002, the grant amount provided is 60 percent of the amount of the cost estimate required in Section 1859.82(a)(1) that has been reviewed by the OPSC and approved by the Board. An additional grant may be provided for high performance incentive pursuant to Section 1859.77.4 provided that the high performance points attained are related to the scope of the Facility Hardship project. For any project funded in whole or in part from Proposition 47 or Proposition 55 for which the construction contract is awarded prior to January 1, 2012, the district may be eligible for the funding provided to initiate and enforce a LCP as prescribed in Section 1859.78.1(a). For any project for which the construction contract is awarded on January 1, 2012 through June 19, 2014, the grant may be adjusted in the manner prescribed in Section 1859.78.1(b) and subject to the limitations established in Section 1859.78.1(c).

Modernization - Adjusted Grant Approval

SAB Meeting: March 27, 2019

SCHOOL DISTRICT DATA

Application No: 58/72041-00-001 County: Tulare

School District: Pixley Union Elementary School Name: Pixley Elementary

PROJECT DATA

Type of Project: Elementary School Application Filing Basis: Site Specific

Pupils Assigned Under 50 Yrs: K-6:

7-8: 9-12:

Non-Severe: Severe:

Financial Hardship Requested: Yes
Alternative Education School: No

Recommended Acres: 13.7 Existing Acres: 19.48

ADJUSTED GRANT DATA									
Rehabilitation	\$	301,212.00							
Project Assistance	_	3,978.00							
Total State Share (60%)		305,190.00							
District Share (40%)	_	203,460.00							
Total Project Cost	\$_	508,650.00							

PROJECT FINANCING							
State Share							
This Project	\$	305,190.00					
District Share							
Cash Contribution							
Financial Hardship		203,460.00					
Total Project Cost	\$	508,650.00					

OJECT COST AND APPORTIONMENT						
	Fund Code	Proposition	n	Previously Authorized	Authorized This Action	Unfunded Approval This Action
State Share						
Modernization/Additional Grant	919-612	1A	\$		\$ 87,801.60 \$	87,801.60
Modernization/Additional Grant	919-617	1 <b>A</b>			178,686.90	178,686.90
Modernization/Additional Grant	947-571	47			38,701.50	38,701.50
District Share						
Cash Contribution						
Financial Hardship	919-612	1A			58,534.40	58,534.40
Financial Hardship	919-617	1 <b>A</b>			119,124.60	119,124.60
Financial Hardship	947-571	47			 25,801.00	25,801.00
Total			\$		\$ 508,650.00 \$	508,650.00

#### Funding Sources: Proposition 1A Bonds/1998-Nov.; Proposition 47 Bonds/2002-Nov.

Pursuant to the Board's action on March 11, 2009, this application has been approved and placed on the Unfunded List (Lack of AB 55 Loans). This approval does not constitute a guarantee or commitment of future State funding.

Amounts shown for financial hardship assistance are subject to adjustment as a result of a review of the District's financial records pursuant to Regulation Section 1859.81(a) at the time of apportionment.

The District shall ensure that it is in compliance with all applicable laws, regulations and certifications it made on the program forms.

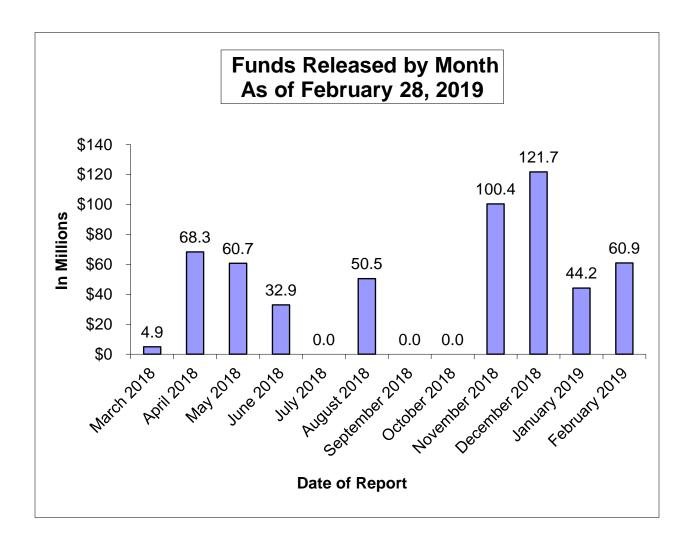
Based on the Board's action on June 5, 2017, this project is subject to the Grant Agreement submittal pursuant to School Facility Program Regulation Section 1859.90.4.

The District qualifies for financial hardship pursuant to SFP Regulation Section 1859.81(c)(1). The District has demonstrated it is financially unable to provide all or a part of the matching funds and is levying the developer fees or equal alternative revenue source justified by law. The District's long term debt as a percentage of bonding capacity as of January 31, 2019 is greater than 60 percent.

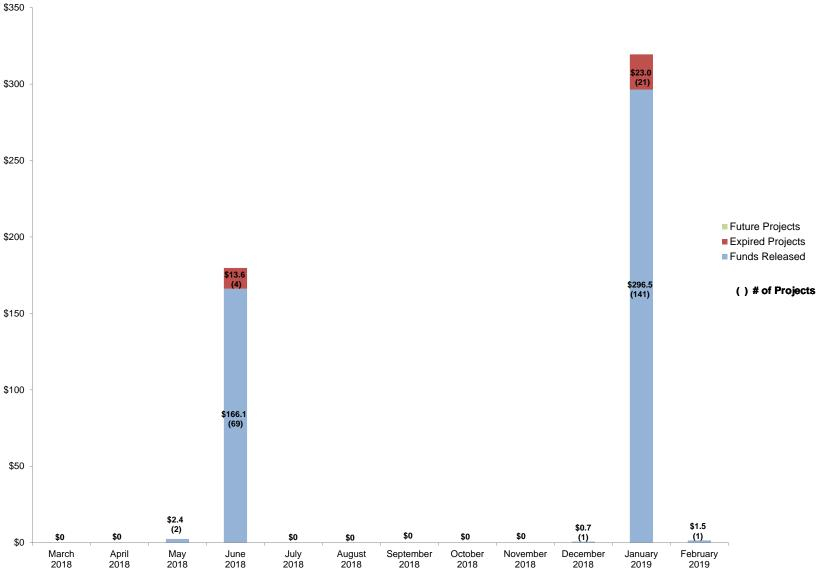
The District is responsible for ensuring that the project is compliant with Prevailing Wage Monitoring and/or Labor Compliance Program requirements at the time construction contracts are executed and/or construction commenced.

# REPORT OF THE EXECUTIVE OFFICER State Allocation Board Meeting, March 27, 2019

## **STATUS OF FUND RELEASES**



# Status of School Facility Program Apportionments Set to Expire due to Time Limit on Fund Release, as of February 27, 2019 SAB (in millions of dollars)



<sup>\*</sup>There is 1 project (55/68841-00-001) for \$1.2 million that was apportioned at the 10/24/2018 SAB; The TLOFR date is 04/25/2019

<sup>\*</sup>There are 3 projects (54/64733-00-101; 54/67439-00-008; 54/64733-00-102 ) for \$32.7 Million that were apportioned at the 10/24/2018 SAB, the TLOFR date is 05/02/2019

<sup>\*</sup>There are 5 projects (51/62901-00-006, 51/62901-00-010, 51/62901-00-012, 50/62901-00-013, and 51/62901-00-014) for \$23.7 million that were apportioned at the 12/6/2017 SAB; the TLOFR date is 6/6/2019.

<sup>\*</sup> There is 1 project (55/71639-00-001) for \$1.5 million that was apportioned at the 10/24/2018 SAB, The TLOFR date is 06/04/2019

<sup>\*</sup>There is 1 project (51/71662-00-001) for \$12.8 million that was apportioned at the 04/25/2018 SAB; the TLOFR date is 09/25/2019

<sup>\*</sup>There is 1 project (51/75028-00-001) for \$10.3 million that was apportioned at the 05/23/2018 SAB; the TLOFR date is 10/23/2019

<sup>\*</sup>There are 39 projects for \$77 million that were apportioned at the 10/24/2018 SAB; the TLOFR date is 10/24/2019

<sup>\*</sup>There is 1 project (51/63610-00-002 for \$2.4 million that was apportioned at the 08/15/2018 SAB; The TLOFR date is 02/15/2020 \*There are 2 projects (51/75028-00-001 and 51/75028-00-002) for \$19.2 million that were apportioned at the 1/23/2019 SAB; The TLOFR date is 07/23/2020

<sup>\*</sup> There is 1 project (51/75028-00-002) for \$.5 million that was apportioned at the 02/27/2019 SAB, The TLOFR date is 08/27/2020

These projects will be added to the TLOFR chart at a later date

# **SCHOOL FACILITY PROGRAM**

Available Funds (in Millions) As of March 27, 2019

Program	Original Bond Allocation	Remaining Bond Authority as of February 27, 2019	Estimated Approvals for March 27, 2019		(excludes Unfunded Approvals)	Accumulated Unfunded Approvals as of February 27, 2019	Estimated Unfunded Approvals for March 27, 2019	Special Items/PIF	Remaining Bond Authority as of March 27, 2019 (includes Unfunded Approvals)			
	Prop. 51 - \$7 Billion - November 2016											
New Construction	\$3,000.0	\$2,570.2			\$2,570.2	-\$165.3	-\$174.6		\$2,230.3			
Modernization	3,000.0	2,632.3			2,632.3	-124.6	-12.4		2,495.3			
Career Technical Education	500.0	390.3			390.3	-13.7			376.6			
Charter School	500.0	444.7			444.7	-437			7.7			
SUBTOTAL	\$7,000.0	\$6,037.5	\$0.0	\$0.0	\$6,037.5	<sup>A</sup> -\$740.6	-\$187.0	\$0.0	\$5,109.9			
	•								•			

			Prop. 1D	- \$7.3 Billion - No	ovember 2006				
New Construction	\$1,900.0	\$10.9			\$10.9	-\$7.6			\$3.3
Seismic Repair		4.2			4.2	-3.9			0.3
Modernization	3,300.0	11.3			11.3	-5.4			5.9 <sup>f</sup>
Career Technical Education	500.0	12.0			12.0				12.0 <sup>F</sup>
High Performance Schools	100.0	0.4			0.4				0.4
Overcrowding Relief	1,000.0	9.0			9.0				9.0
Charter School	500.0	151.2	\$0.1		151.3	-129.4			21.9
Joint Use	57.5 <sup>B</sup>	0.0			0.0				0.0
SUBTOTAL	\$7,357.5	\$199.0	\$0.1	\$0.0	\$199.1 <sup>A</sup>	-\$146.3	\$0.0	\$0.0	\$52.8

Prop. 55 - \$10 Billion - March 2004										
New Construction	\$4,965.8 <sup>c</sup>	\$3.5 <sup>D</sup>			\$3.5	-\$2.6			\$0.9	
Modernization	2,250.0	0.7			0.7				0.7	
Critically Overcrowded Schools	2,440.0	0.0			0.0				0.0	
Charter School	300.0	25.0			25.0	-20.2			4.8	
Joint Use	66.7 <sup>E</sup>	0.0			0.0				0.0	
SUBTOTAL	\$10,022.5	\$29.2	\$0.0	\$0.0	\$29.2 <sup>A</sup>	-\$22.8	\$0.0	\$0.0	\$6.4	
TOTAL PAGE 1	\$24,380.0	\$6,265.7	\$0.1	\$0.0	\$6,265.8	-\$909.7	-\$187.0	\$0.0	\$5,169.1	

- A Balance of bonding authority excludes unfunded approvals.
- B The original bond allocation of \$29 million augmented by \$21 million from Prior Bond Funds to Joint Use at the 06/27/07 SAB meeting and \$7.5 million at the 7/23/08 SAB meeting pursuant to Assembly Bill 127, Chapter 35, Statutes of 2006 (Perata/Nunez).
- C The original bond allocation of \$4,960,000,000 augmented by \$5,831,911 from Prior Bonds at the 10/6/2010 SAB meeting.
- D It includes the transfer of Critically Overcrowded School Facilities Program Funds to New Construction (transfers in Prop. 55 includes: \$268.8 million approved at the 1/25/2006 SAB meeting, \$318.3 million approved at the 9/23/2009 SAB meeting, \$225 million approved at the 8/4/2010 SAB meeting, \$211.7 million approved at the 12/15/2010 SAB meeting, \$30.4 million after the 3/20/2013 SAB meeting, and \$32,297 after the 3/26/2014 SAB meeting per SFP Regulation Sections 1859.154 (c)).
- E Original bond allocation of \$50,000,000 augmented by \$15,547,233 from the State School Building Aid Fund at the 2/28/2007 SAB meeting and by \$1,232,224 from Prior Bonds at the 10/6/2010 SAB meeting.
- F Total authority is not available at this time. There are outstanding accounts receivables of \$1,525 for Modernization and \$22,561 for CTE in Proposition 1D; \$255,319 for New Construction and \$99,799 for Charter in Proposition 55.

# **SCHOOL FACILITY PROGRAM**

Available Funds (in Millions) As of March 27, 2019

Program	Original Bond Allocation	Remaining Bond Authority as of February 27, 2019	Estimated Approvals for March 27, 2019	Special Items/PIF	Miscellaneous Adjustments for March 27, 2019		Accumulated Unfunded Approvals as of February 27, 2019	Estimated Unfunded Approvals for March 27, 2019	Special Items/PIF	Remaining Bond Authority as of March 27, 2019 (includes Unfunded Approvals)	
Prop. 47 - \$11.4 Billion - November 2002											
New Construction	\$6,250.0	\$2.7				\$2.7	-\$2.6			\$0.1 <sup>B</sup>	
Modernization	3,300.0	0.2				0.2		-\$0.1		0.1	
Critically Overcrowded Schools	1,700.0	0.0				0.0				0.0	
Charter School	100.0	5.0				5.0	-4.0			1.0	
Joint Use	50.0	0.0				0.0				0.0	
SUBTOTAL	\$11,400.0	\$7.9	\$0.0	\$0.0	\$0.0	\$7.9 <sup>A</sup>	-\$6.6	-\$0.1	\$0.0	\$1.2	

	Prop. 1A - \$6.7 Billion - November 1998										
New Construction	\$2,900.0	\$0.5				\$0.5				\$0.5	
Modernization	2,100.0	0.0				0.0				0.0	
Hardship	1,000.0	0.8				0.8		-\$0.4		0.4	
Class Size Reduction	700.0	0.0				0.0				0.0	
SUBTOTAL	\$6,700.0	\$1.3	\$0.0	\$0.0	\$0.0	\$1.3 <sup>A</sup>	\$0.0	-\$0.4	\$0.0	\$0.9	
TOTAL PAGE 2	\$18,100.0	\$9.2	\$0.0	\$0.0	\$0.0	\$9.2	-\$6.6	-\$0.5	\$0.0	\$2.1	
TOTAL FROM PAGE 1	\$24,380.0	\$6,265.7	\$0.1	\$0.0	\$0.0	\$6,265.8	-\$909.7	-\$187.0	\$0.0	\$5,169.1	
GRAND TOTAL	\$42,480.0	\$6,274.9	\$0.1	\$0.0	\$0.0	\$6,275.0	-\$916.3	-\$187.5	\$0.0	\$5,171.2	

# Full-Day Kindergarten Facilities Grant Program (FDKFGP)

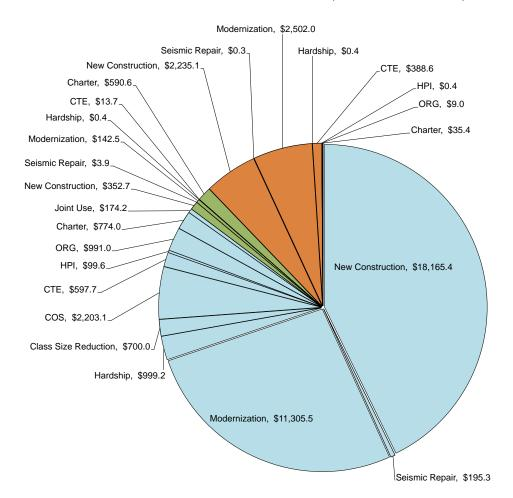
Program	Appropriation	Remaining Authority as of February 27, 2019	Estimated Approvals for March 27, 2019	Miscellaneous Adjustments for March 27, 2019	s Remaining Authority as of March 27, 2019				
		Chapter 32, St	atutes 2018 (AB 1808)						
Full-Day Kindergarten	\$100.0	\$97.5			\$97.5				
TOTAL	\$100.0	\$97.5	\$0.0	\$0.0	\$97.5				

A Balance of bonding authority excludes unfunded approvals.

B Total authority is not available at this time. There is outstanding account receivables of \$30,060 for New Construction in Proposition 47.

# Proposition 51,1D, 55, 47, and 1A Bond Authority - \$42.480 billion

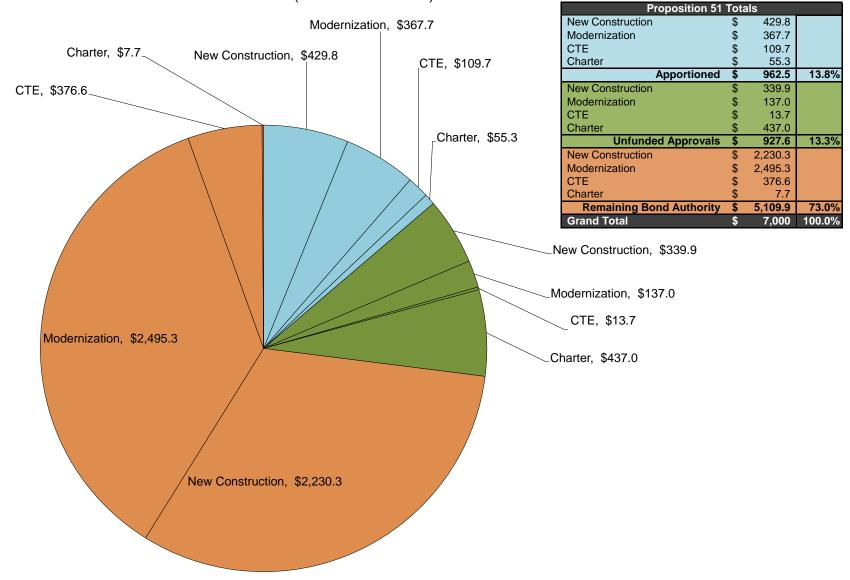
(in millions of dollars)



. •			
Proposition 51, 1D, 55, 47	, and	d 1A Totals	
New Construction*	\$	18,165.4	
Seismic Repair	\$	195.3	
Modernization	\$	11,305.5	
Hardship	\$	999.2	
Class Size Reduction	\$ \$ \$ \$ \$ \$ \$ \$ \$ \$	700.0	
COS	\$	2,203.1	
CTE	\$	597.7	
HPI	\$	99.6	
ORG	\$	991.0	
Charter	\$	774.0	
Joint Use	\$	174.2	
Apportioned	\$	36,205.0	85.2%
New Construction	\$	352.7	
Seismic Repair	\$	3.9	
Modernization	\$	142.5	
Hardship	\$	0.4	
Class Size Reduction	\$	-	
cos	\$	-	
CTE	\$ \$ \$ \$ \$ \$ \$ \$ \$	13.7	
HPI	\$	-	
ORG	\$	-	
Charter	\$	590.6	
Joint Use	\$	-	
Unfunded Approvals	\$	1,103.8	2.6%
New Construction	\$	2,235.1	
Seismic Repair	\$	0.3	
Modernization	\$	2,502.0	
Hardship	\$	0.4	
Class Size Reduction	\$	-	
COS	\$	-	
CTE	\$ \$ \$ \$	388.6	
HPI	\$	0.4	
ORG	\$	9.0	
Charter	\$	35.4	
Joint Use	\$	-	
Remaining Bond Authority	\$	5,171.2	12.2%
Grand Total	\$	42,480	100.0%

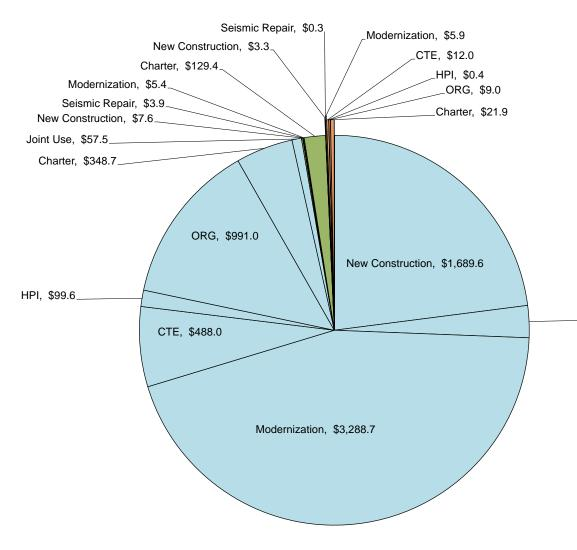
<sup>\*</sup>Includes Energy Efficiency, Small High Schools, Seismic Repair, and the transfer of Critically Overcrowded School Facilities Program Funds to New Construction (\$700 million and \$68.1 million from Prop. 47; \$268.8 million, \$318.3 million, \$225 million, \$211.7 million, \$145 million, and \$30.4 million from Prop. 55). Also, Prop 55 includes \$5.8 million from the Lease Purchase Program on October 6, 2010.

# **Proposition 51** Bond Authority - \$7.000 billion (in millions of dollars)



# Proposition 1D Bond Authority - \$7.358 billion

(in millions of dollars)

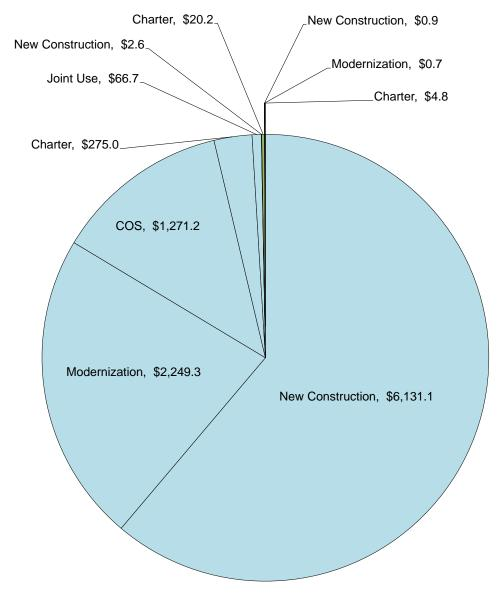


Proposition 1D	Proposition 1D Totals									
New Construction	\$	1,689.6								
Seismic Repair	\$	195.3								
Modernization	\$ \$ \$ \$	3,288.7								
CTE	\$	488.0								
HPI	\$	99.6								
ORG	\$	991.0								
Charter	\$	348.7								
Joint Use	\$	57.5								
Apportioned	\$	7,158.4	97.3%							
New Construction	\$	7.6								
Seismic Repair	\$	3.9								
Modernization	\$ \$ \$ \$ \$ \$ \$	5.4								
CTE	\$	-								
HPI	\$	-								
ORG	\$	-								
Charter	\$	129.4								
Joint Use		-								
Unfunded Approvals	\$	146.3	2.0%							
New Construction	\$	3.3								
Seismic Repair	\$	0.3								
Modernization	\$	5.9								
CTE	\$	12.0								
HPI	\$	0.4								
ORG	\$ \$ \$ \$	9.0								
Charter		21.9								
Joint Use	\$	-								
Remaining Bond Authority	\$	52.8	0.7%							
Grand Total	\$	7,358	100.0%							

Seismic Repair, \$195.3

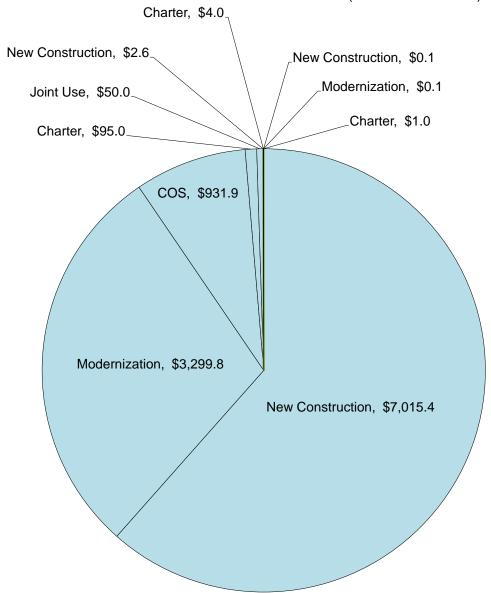
# Proposition 55 Bond Authority - \$10.023 billion

(in millions of dollars)



Proposition 55 Totals								
New Construction	\$	6,131.1						
Modernization	\$	2,249.3						
cos	\$	1,271.2						
Charter	\$	275.0						
Joint Use	\$	66.7						
Apportioned	\$	9,993.3	99.7%					
New Construction	\$	2.6						
Modernization	\$	-						
cos	\$	-						
Charter	\$	20.2						
Joint Use	\$	-						
Unfunded Approvals	\$	22.8	0.2%					
New Construction	\$	0.9						
Modernization	\$	0.7						
COS	\$	-						
Charter	\$	4.8						
Joint Use	\$	-						
Remaining Bond Authority	\$	6.4	0.1%					
Grand Total	\$	10,023	100.0%					

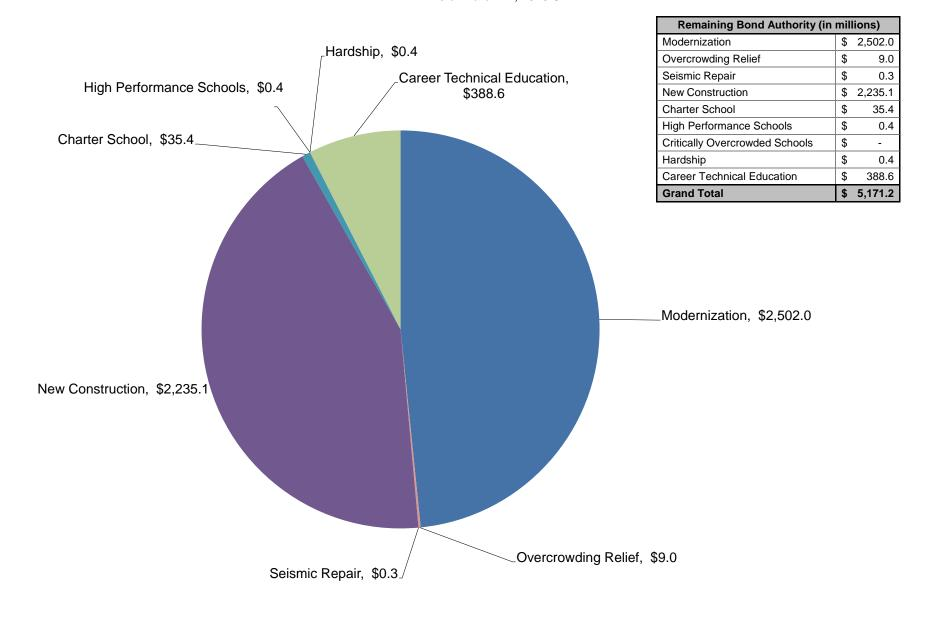
# Proposition 47 Bond Authority - \$11.400 billion (in millions of dollars)



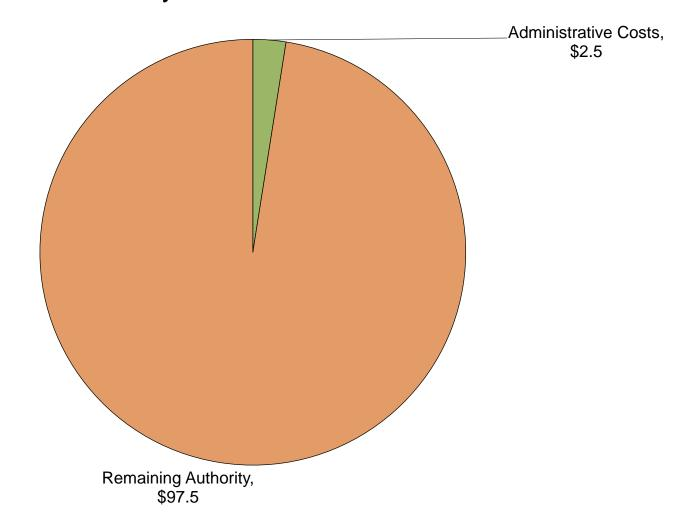
Proposition 47	Tot	als	
New Construction	\$	7,015.4	
Modernization	\$	3,299.8	
COS	\$	931.9	
Charter	\$	95.0	
Joint Use	\$	50.0	
Apportioned	\$	11,392.1	99.9%
New Construction	\$	2.6	
Modernization	\$	0.1	
COS	\$	-	
Charter	\$	4.0	
Joint Use	\$	-	
Unfunded Approvals	\$	6.7	0.1%
New Construction	\$	0.1	
Modernization	\$	0.1	
cos	\$	-	
Charter	\$	1.0	
Joint Use	\$	-	
Remaining Bond Authority	\$	1.2	0.0%
Grand Total	\$	11,400	100.0%
· · · · · · · · · · · · · · · · · · ·			

# Remaining Bond Authority - \$5,171.2 million

(by program, in millions) As of March 27, 2019 SAB

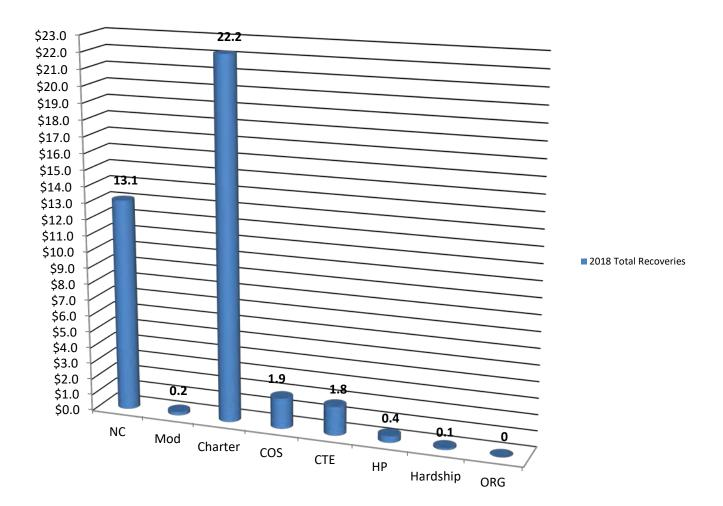


# Full-Day Kindergarten Facilities Grant Program (FDKFGP) Authority - \$100 million



# Fund Recoveries\* – 2018

(Totals represented in millions of dollars)

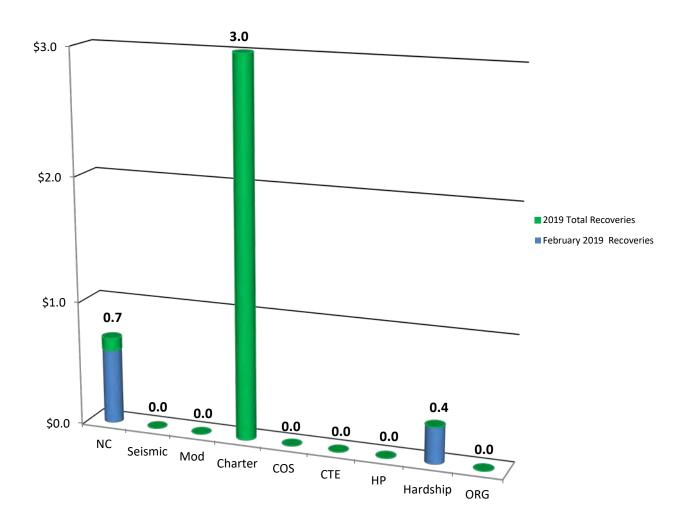


	2018 Totals**
NC	\$13,146376
Modernization	\$233,753
Charter	\$22,247,096
cos	\$1,926,175
СТЕ	\$1,826,773
НР	\$358,288
Hardship	\$132,284
ORG	\$0
Total	\$39,870,746

<sup>\*</sup>Includes bond proceeds returned (authority may not be available) to the program through reductions to cost incurred, close-outs, loan repayments, rescissions and special education local plan area transfers.

<sup>\*\* 2018</sup> Totals does not reflect any reallocation of authority. For current availability of bond authority, see Status of Funds.

# Fund Recoveries\* – as of February 27, 2019 SAB (Totals represented in millions of dollars)



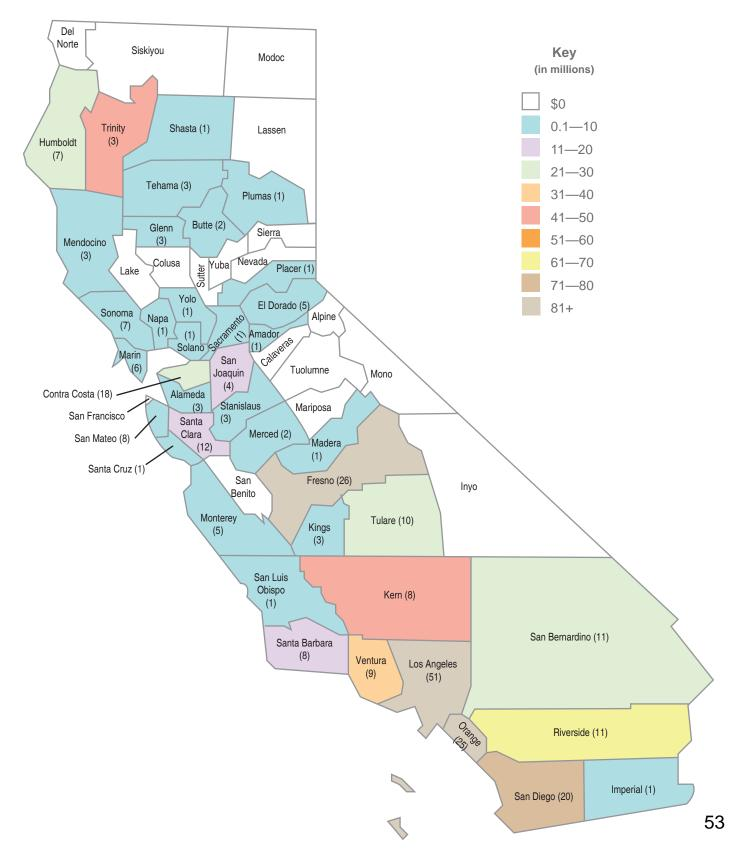
February 2019	1A	47	55	1D	51	February Totals	2019 Totals**
NC	\$368,398	\$0	\$250,096	\$0	\$0	\$618,495	\$747,463
Seismic	\$0	\$0	\$0	\$0	\$0	\$0	\$0
Modernization	\$0	\$0	\$0	\$0	\$0	\$0	\$0
Charter	\$0	\$0	\$0	\$0	\$0	\$0	\$2,950,197
cos	\$0	\$0	\$0	\$0	\$0	\$0	\$0
CTE	\$0	\$0	\$0	\$0	\$0	\$0	\$0
HP	\$0	\$0	\$0	\$0	\$0	\$0	\$0
Hardship	\$368,398	\$0	\$0	\$0	\$0	\$368,398	\$368,398
ORG	\$0	\$0	\$0	\$0	\$0	\$0	\$0
_				Total		\$986,893	\$4,066,058

<sup>\*</sup>Includes bond proceeds returned (authority may not be available) to the program through reductions to cost incurred, close-outs, loan repayments, rescissions and special education local plan area transfers.

\*\* 2018 Totals does not reflect any reallocation of authority. For current availability of bond authority, see Status of Funds.

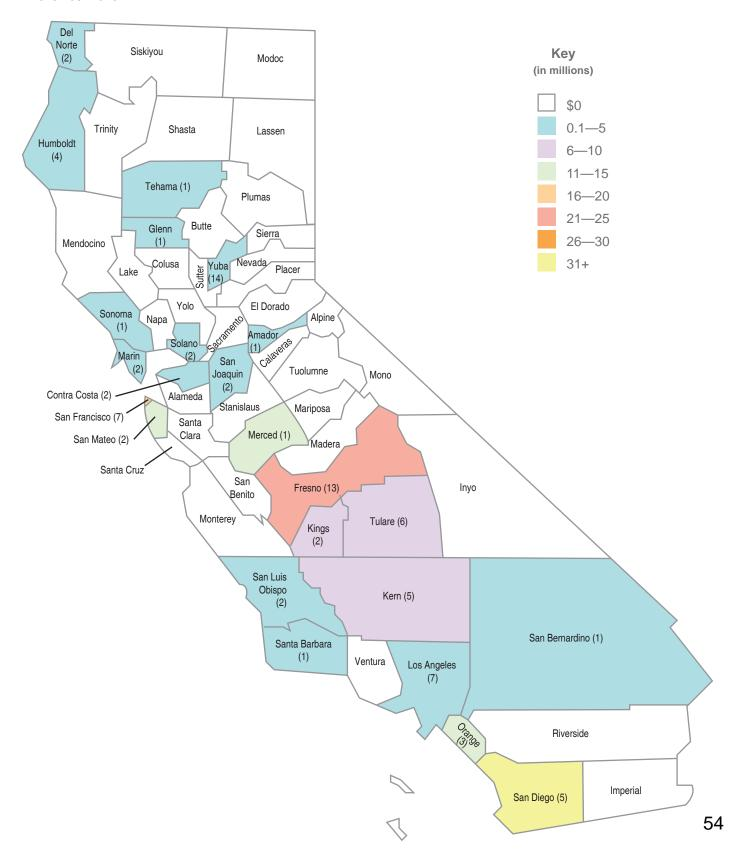
# School Facility Program Proposition 51 Apportionments by County

The graphic below displays the amount Apportioned (\$797.0 million) for 288 School Facility Program projects from 134 school districts as of February 28, 2019. The data includes only bond authority provided by Proposition 51 approved by voters in November 2016.



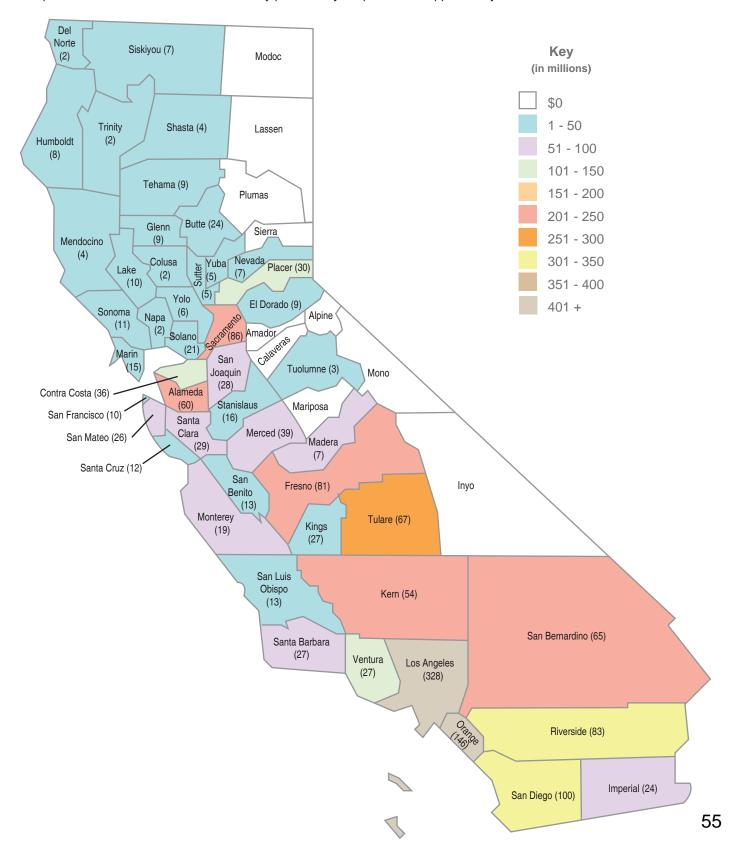
# School Facility Program Proposition 51 Unfunded Approvals by County

The graphic below displays the amount of Unfunded Approvals (\$177.3 million) for 87 School Facility Program projects from 48 school districts as of February 28, 2019. The data includes only bond authority provided by Proposition 51 approved by voters in November 2016.



# School Facility Program Proposition 51 Current Workload by County

The graphic below displays the Office of Public School Construction's Workload List for New Construction and Modernization (\$5,106.9 million) for 1,624 School Facility Program projects from 369 school districts as of February 28, 2019. The projects are anticipated to be allocated from bond authority provided by Proposition 51 approved by voters in November 2016.



# Proposition 51 Distribution As of February 28, 2019

	Apportioned			Ut	nded	Workload List			
County	Project Count		Dollar Amount	Project Count		Dollar Amount	Project Count		Dollar Amount
Alameda	3	\$	3,858,136.00	0	\$	-	60	\$	208,773,970.00
Alpine	0	\$	-	0	\$	-	0	\$	-
Amador	1	\$	2,263,714.00	1	\$	3,628,527.00	0	\$	-
Butte	2	\$	3,667,607.00	0	\$	-	24	\$	40,694,155.00
Calaveras	0	\$	-	0	\$	_	0	\$	
Colusa	0	\$	-	0	\$	-	2	\$	3,251,882.00
		+	25 276 447 00		+÷	240 400 00		<u> </u>	
Contra Costa	18	\$	25,276,447.00	2	\$	249,198.00	36	\$	107,314,227.00
Del Norte	0	\$	-	2	\$	520,227.00	8	\$	3,274,038.00
El Dorado	5	\$	4,657,914.00	0	\$	-	9	\$	19,416,400.00
Fresno	26	\$	83,997,848.00	13	\$	21,551,635.00	81	\$	229,501,264.00
Glenn	3	\$	2,923,935.00	1	\$	4,202,550.00	9	\$	14,578,655.00
Humboldt	7	\$	24,926,725.82	4	\$	5,259,281.00	8	\$	7,635,403.00
Imperial	1	\$	51,890.00	0	\$	-	24	\$	65,284,275.00
Inyo	0	\$	-	0	\$	-	0	\$	
Kern	8	\$	46,131,914.09	5	\$	8,864,836.00	54	\$	236,070,321.00
Kings	3	\$	5,131,273.00	2	\$	7,497,883.00	27	\$	47,549,199.00
Lake	0	\$	-	0	\$	-	10	\$	12,212,485.00
Lassen	0	\$		0	\$		0	\$	
	51	\$		7	\$	4,401,270.00	328	\$	995 934 005 00
Los Angeles	1	_	128,358,869.17		_	4,401,270.00		_	885,834,905.00
Madera	1	\$	41,985.00	0	\$	-	7	\$	65,682,647.00
Marin	6	\$	7,847,413.00	2	\$	3,096,402.00	15	\$	24,256,331.00
Mariposa	0	\$	-	0	\$	-	0	\$	-
Mendicino	3	\$	939,142.00	0	\$	-	4	\$	5,782,582.00
Merced	2	\$	5,204,285.00	1	\$	12,247,514.00	39	\$	85,964,393.00
Modoc	0	\$	-	0	\$	-	0	\$	-
Mono	0	\$	-	0	\$	-	0	\$	-
Monterey	5	\$	1,152,753.00	0	\$	-	19	\$	87,966,459.00
Napa	1	\$	442,693.00	0	\$	_	2	\$	1,806,379.00
Nevada	0	\$	-	0	\$	_	7	\$	6,996,560.00
	25	\$	84,436,056.00	3	\$	12,243,701.00	146	\$	693,060,474.00
Orange		+	· · · · · ·		+÷	12,243,701.00		<u> </u>	
Placer	1	\$	822,519.00	0	\$	-	30	\$	143,311,725.00
Plumas	1	\$	526,164.00	0	\$	=	0	\$	-
Riverside	11	\$	62,719,247.00	0	\$	-	83	\$	340,446,328.00
Sacramento	1	\$	454,883.00	0	\$	-	86	\$	235,033,422.00
San Benito	0	\$	-	0	\$	-	13	\$	48,972,828.00
San Bernardino	11	\$	30,995,344.00	1	\$	56,486.00	65	\$	209,671,049.00
San Diego	20	\$	79,533,799.00	5	\$	49,759,291.00	100	\$	327,310,292.00
San Francisco	0	\$	-	7	\$	19,103,971.00	10	\$	25,999,118.00
San Joaquin	4	\$	19,440,719.00	2	\$	936,889.00	28	\$	98,361,341.00
San Luis Obispo	1	Ś	3,219,642.00	2	Ś	1,476,579.00	13	Ś	33,889,705.00
San Mateo	8	\$	9,273,664.00	2	\$	11,721,012.00	26	\$	86,930,079.00
Santa Barbara	8	\$	14,419,338.00	1	\$	432,147.00	27	\$	97,719,685.00
		_			-	•		-	
Santa Clara	12	\$	17,984,263.00	0	\$	-	29	\$	60,950,691.00
Santa Cruz	1	\$	308,740.00	0	\$	-	12	\$	16,582,394.00
Shasta	1	\$	451,339.00	0	\$	-	4	\$	4,965,296.00
Sierra	0	\$	-	0	\$	-	0	\$	-
Siskiyou	0	\$	-	0	\$	-	7	\$	7,058,593.00
Solano	1	\$	157,007.00	2	\$	789,364.00	21	\$	40,162,396.00
Sonoma	7	\$	8,394,668.00	1	\$	198,831.00	11	\$	19,410,270.00
Stanislaus	3	\$	6,107,998.00	0	\$	-	16	\$	25,999,070.00
Sutter	0	\$	-	0	\$	=	5	\$	24,376,065.00
Tehama	3	\$	6,537,378.00	1	\$	276,430.29	9	\$	19,110,320.00
Trinity	3	\$	47,146,095.00	0	\$	0, .00.25	2	\$	4,053,761.00
	10	\$		6	\$	6 054 427 00	67	\$	
Tulare			22,850,065.00			6,954,427.00		-	257,776,755.00
Tuolumne	0	\$	-	0	\$	-	3	\$	5,417,993.00
Ventura	9	\$	33,333,635.00	0	\$	-	27	\$	109,495,209.00
Yolo	1	\$	1,053,910.00	0	\$	-	6	\$	6,482,883.00
Yuba	0	\$	-	14	\$	1,789,976.00	5	\$	4,441,024.00
Total	288	\$	797,041,017.08	87	\$	177,258,427.29	1,624	\$	5,106,835,296.00

# **School Facility Program Bond Authority from Proposition 51**

(in millions of dollars, as of February 28, 2019)

New Construction

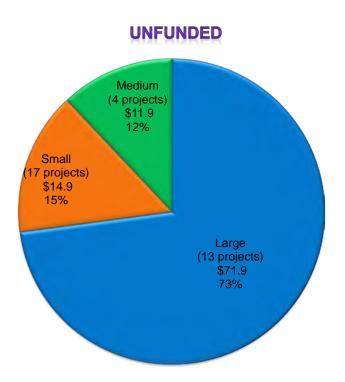
# Legend

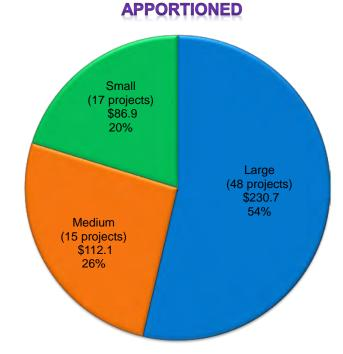
Small School Districts – ADA < 2,500 pupils

Medium School Districts - ADA > 2,500 pupils < 10,000 pupils

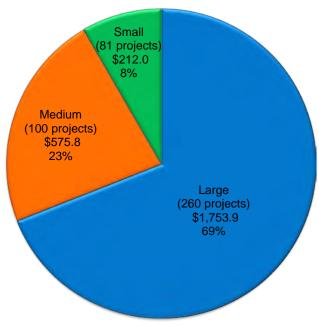
# Large School Districts - ADA > 10,000 pupils

District Size (based on 2017/18 Enrollment) (# of projects) (in millions)









# **School Facility Program Bond Authority from Proposition 51**

(in millions of dollars, as of February 28, 2019)

**Modernization** 

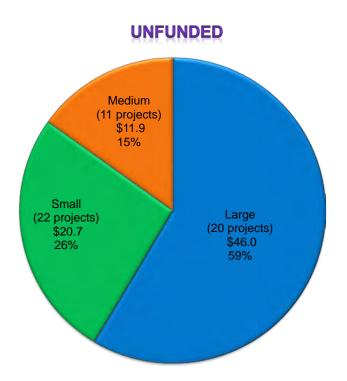
# Legend

Small School Districts – ADA < 2,500 pupils

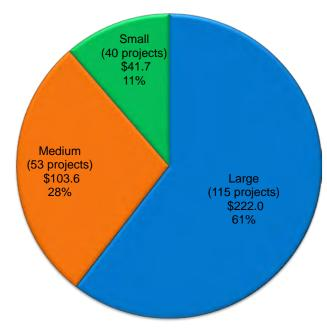
Medium School Districts - ADA > 2,500 pupils < 10,000 pupils

# Large School Districts - ADA > 10,000 pupils

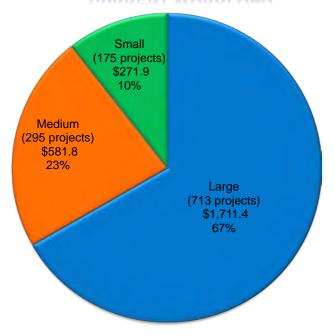
District Size (based on 2017/18 Enrollment) (# of projects) (in millions)



# **APPORTIONED**



# **CURRENT WORKLOAD**



# **Unique School Districts Receiving Proposition 51 Funds**

(As of January 31, 2019)

# **New Construction**

# **Modernization**

2017/18 Enrollment	School Districts Statewide			
	#	%	Enrollment	
Small – ADA < 2,500 pupils	583	57%	417,039	
Medium – ADA > 2,500 pupils < 10,000 pupils	269	26%	1,378,383	
Large – ADA > 10,000 pupils	174	17%	4,448,656	
	1,024	100%	6,244,078	

2017/18 Enrollment	School Districts Statewide			
	#	%	Enrollment	
Small – ADA < 2,500 pupils	583	57%	417,039	
Medium - ADA > 2,500 pupils < 10,000 pupils	269	26%	1,378,383	
Large – ADA > 10,000 pupils	174	17%	4,448,656	
	1,024	100%	6,244,078	
	1,024	10070	0,244,070	

	Apportioned								
#	Enrollment		\$ Amount	By Size*	Size vs. All**	Students***			
11	8,694	\$	86,925,849	20.8%	1.1%	0.1%			
14	71,164	\$	112,141,019	26.4%	1.4%	1.1%			
28	1,346,573	\$	230,733,027	52.8%	2.7%	21.6%			
53	1,426,431	\$	429,799,894	100.0%	5.2%	22.8%			

Apportioned								
#	Enrollment		\$ Amount	By Size*	Size vs. All**	Students***		
32	25,523	\$	41,650,625	30.5%	3.1%	0.4%		
29	154,120	\$	103,604,119	27.6%	2.8%	2.5%		
44	1,819,869	\$	221,986,379	41.9%	4.3%	29.1%		
105	1,999,512	\$	367,241,123	100.0%	10.3%	32.0%		

Unfunded										
#	Enrollment		\$ Amount	By Size*	Size vs. All**	Students***				
9	7,739	\$	14,902,175	47.4%	0.9%	0.1%				
2	14,656	\$	11,852,437	10.5%	0.2%	0.2%				
8	847,626	\$	71,903,258	42.1%	0.8%	13.6%				
19	870,021	\$	98,657,870	100.0%	1.9%	13.9%				

Unfunded									
#	Enrollment		\$ Amount	By Size*	Size vs. All**	Students***			
14	15,089	\$	20,672,391	42.4%	1.4%	0.2%			
8	43,837	\$	11,903,094	24.2%	0.8%	0.7%			
11	885,888	\$	46,025,072	33.3%	1.1%	14.2%			
33	944,814	\$	78,600,557	100.0%	3.2%	15.1%			

Workload									
#	Enrollment		\$ Amount	By Size*	Size vs. All**	Students***			
59	58,980	\$	212,041,238	30.9%	5.8%	0.9%			
60	307,100	\$	575,766,033	31.4%	5.9%	4.9%			
72	2,296,587	\$	1,753,874,307	37.7%	7.0%	36.8%			
191	2,662,667	\$	2,541,681,578	100.0%	18.7%	42.6%			

Workload									
#	Enrollment		\$ Amount	By Size*	Size vs. All**	Students***			
109	103,031	\$	271,900,567	35.6%	10.6%	1.7%			
101	531,153	\$	581,812,283	33.0%	9.9%	8.5%			
96	3,139,749	\$	1,711,440,868	31.4%	9.4%	50.3%			
306	3,773,933	\$	2,565,153,718	100.0%	29.9%	60.4%			

<sup>\*</sup>Percentage of funding to small, medium or large school districts

<sup>\*\*</sup> Percentage of funding to small, medium, and large school district vs. all school districts

<sup>\*\*\*</sup>Percentage of students statewide

# THE FARMERSVILLE UNIFIED SCHOOL DISTRICT (50/75325-00-005) APPEAL ITEM HAS BEEN WITHDRAWN FROM THIS AGENDA

THE SAN BERNARDINO CITY UNIFIED SCHOOL

DISTRICT (56/67876-00-001) APPEAL ITEM HAS

BEEN WITHDRAWN FROM THIS AGENDA

## **Tentative Workload**

# April 2019

# **ACTION ITEMS**

# REPORTS, DISCUSSION and INFORMATION ITEMS

Standard Information Items

# **FINANCIAL REPORTS**

Status of Fund Releases Status of Funds

# **Tentative Workload**

May 2019

# **ACTION ITEMS**

Career Technical Education Facilities Program Funding

# REPORTS, DISCUSSION and INFORMATION ITEMS

Standard Information Items

## FINANCIAL REPORTS

Status of Fund Releases Status of Funds

**Tentative Workload** 

June 2019

**ACTION ITEMS** 

# REPORTS, DISCUSSION and INFORMATION ITEMS

Standard Information Items

## **FINANCIAL REPORTS**

Status of Fund Releases Status of Funds

	APPEALS Received as of February 28, 2019											
Appeal Received Date	District/County	Tentative SAB Date*	Description									
11/1/18	Klamath-Trinity Joint Unified School District/Humboldt	4/2019	District requests site development costs previously disallowed.									
1/10/19	Biggs Unified School District/Butte	4/2019	District is requesting Financial Hardship status based on "Other Evidence"									
1/16/19	Los Angeles Unified School District/Los Angeles	4/2019	District is requesting to use construction contract and change orders as the basis for calculating an SFP grant.									
1/25/19	Pixley Union Elementary School District/Tulare  tive SAB Date is not a guaranteed meeting	5/2019	District requests to use new construction eligibility at the time the funding application was originally submitted.									

# STATE ALLOCATION BOARD MEETING DATES

The State Allocation Board (SAB) meeting dates for the 2019 calendar year are as follows:

Board Date	Type of Meeting
April 24, 2019*	Monthly (Consent/Appeals/Action)
May 22, 2019*	Monthly (Consent/Appeals/Action)
June 26, 2019*	Monthly (Consent/Appeals/Action)
July 24, 2019*	Monthly (Consent/Appeals/Action)
August 28, 2019*	Monthly (Consent/Appeals/Action)
September 25, 2019*	Monthly (Consent/Appeals/Action)
October 23, 2019*	Monthly (Consent/Appeals/Action)
December 2019*	Monthly (Consent/Appeals/Action)

The SAB meets in different rooms within the State Capitol at 4:00 p.m. when the State Legislature is in session and at 2:00 p.m. when the State Legislature is out on recess. Due to scheduling changes within the Legislature, some of the SAB meetings may be canceled or changed with short notice.

<sup>\*</sup>The projected dates and time will be determined upon the discussion with the Vice-Chair and Chair based on workload.

# **INFORMATION ITEM**

# SCHOOLFACLITY PROGRAM NEW CONSTRUCTION AND MODERNIZATION UNFUNDED LIST

(as of February 27, 2019)

The New Construction and Modernization projects on this list have received an "unfunded" approval by the State Allocation Board (SAB). Note that an "unfunded" approval does not guarantee a future apportionment by the SAB.

Published monthly in the SAB Agenda.

This report is also on the OPSC Web site at: www.dgs.ca.gov/opsc

County	School District	Application Number	Program	Approval	Received Date	SAB Unfunded Approval	Financial Hardship Apportionment	Loan	State Share	Total Apportionment	Cumulative Amount	Submitted Certification Letter November 2018	Grant Agreement Received as of 03/07/2019
KERN	SIERRA SANDS UNIFIED	58/73742-00-004	Rehabilitation	G	11/15/2016	2/28/2018	0.00	0.00	182,369.00	182,369.00	182,369.00	Yes	Yes
ORANGE	GARDEN GROVE UNIFIED	51/66522-00-003	Facility Hardship	G	9/6/2017	5/23/2018	0.00	0.00	5,250,146.00	5,250,146.00			Yes
ORANGE	GARDEN GROVE UNIFIED	51/66522-00-004	Facility Hardship	G	9/25/2017	5/23/2018	0.00	0.00	5,380,996.00	5,380,996.00			Yes
	NEEDLES UNIFIED	51/67801-00-001	Facility Hardship	G	3/18/2008	6/27/2018	28,243.00	0.00	28,243.00	56,486.00			N/A
LOS ANGELES	LOS ANGELES UNIFIED	51/64733-00-002	Facility Hardship	G G	2/24/2016	9/26/2018	\$0.00	0.00	\$2,951,576.00	2,951,576.00			No
TEHAMA HUMBOLDT	LOS MOLINOS UNIFIED SCOTIA UNION ELEMENTARY	58/71571-00-002 58/63024-00-006	Rehabilitation Rehabilitation	G	5/21/2018 6/19/2018	9/26/2018 9/26/2018	\$94,633.29 \$684,566.00	0.00	\$181,797.00 \$1,296,486.00	276,430.29 1,981,052.00			Yes Yes
LOS ANGELES	LOS ANGELES UNIFIED	58/64733-00-003	Rehabilitation	G	6/27/2018	10/24/2018	\$0.00	0.00	\$800,593.00	800,593.00			No
DEL NORTE	DEL NORTE COUNTY UNIFIED	58/61820-00-001	Rehabilitation	Ğ	7/13/2018	10/24/2018	\$0.00	0.00	\$216,068.00	216,068.00			Yes
DEL NORTE	DEL NORTE COUNTY UNIFIED	58/61820-00-003	Rehabilitation	G	7/20/2018	10/24/2018	\$0.00	0.00	\$304,159.00	304,159.00			Yes
SAN DIEGO	FALLBROOK UNION ELEMENTARY	51/68114-00-003	Facility Hardship	G	8/9/2017	12/11/2018	0.00	0.00	769,514.00	769,514.00	18,169,389.29	Yes	Yes
HUMBOLDT	KLAMATH-TRINITY JOINT UNIFIED	51/62901-00-015	Facility Hardship	G	4/16/2018	12/11/2018	1,048,571.00	0.00	1,048,571.00	2,097,142.00			No
HUMBOLDT	KLAMATH-TRINITY JOINT UNIFIED	51/62901-00-016	Facility Hardship	G	4/26/2018	12/11/2018	183,760.50	0.00	183,760.50	367,521.00			No
KERN	SIERRA SANDS UNIFIED	58/73742-00-005	Rehabilitation	G	7/31/2018	12/11/2018	0.00	0.00	988,025.00	988,025.00			No
SOLANO SAN DIEGO	VACAVILLE UNIFIED FALLBROOK UNION ELEMENTARY	58/70573-00-001 51/68114-00-004	Rehabilitation Facility Hardship	G G	8/22/2018 9/12/2018	12/11/2018 12/11/2018	0.00 0.00	0.00	474,438.00 11,105,406.00	474,438.00 11,105,406.00			No No
HUMBOLDT	FORTUNA UNION HIGH	58/62810-00-001	Rehabilitation	G	8/17/2017	1/22/2019	0.00	0.00	2,713,111.00	2,713,111.00			Yes
SAN DIEGO	ESCONDIDO UNION ELEMENTARY	58/68098-00-001	Rehabilitation	Ğ	9/14/2017	1/22/2019	0.00	0.00	536,180.88	536,180.88			No
ALAMEDA	OAKLAND UNIFIED	54/61259-09-010	Charter	D	6/5/2017	1/24/2018	0.00	200,206.10	200,206.10	400,412.20		No	No
ALAMEDA	OAKLAND UNIFIED	54/61259-09-011	Charter	D	6/5/2017	1/24/2018	0.00	2,150,284.80	2,150,284.80	4,300,569.60	41,152,194.97	No	No
SACRAMENTO	NATOMAS UNIFIED	54/75283-00-008	Charter	D	5/26/2017	2/28/2018	0.00	0.00	285,982.90	285,982.90	41,438,177.87	No	No
ALAMEDA	OAKLAND UNIFIED	54/61259-00-010	Charter	D	6/5/2017	2/28/2018	0.00	1,136,442.50	1,136,442.50	2,272,885.00		No	No
FRESNO	RAISIN CITY ELEMENTARY	57/62380-00-001	Modernization	G	11/20/2013	4/25/2018	715,308.00	0.00	1,126,261.00	1,841,569.00		Yes	No
FRESNO	RAISIN CITY ELEMENTARY	57/62380-00-001	Modernization	G	11/20/2013	2/27/2019	309,152.00	0.00	463,727.00	772,879.00		Yes	No
GLENN SACRAMENTO	LAKE ELEMENTARY NATOMAS UNIFIED	50/62596-00-001 54/75283-00-006	New Construction Charter	G G	12/20/2013 5/25/2017	5/23/2018 5/23/2018	2,094,563.00 0.00	0.00 0.00	2,107,987.00 2.075.955.00	4,202,550.00 2,075,955.00		Yes Yes	No No
SACRAMENTO	NATOMAS UNIFIED	54/75283-00-006	Charter	G	5/25/2017	5/23/2018	0.00	0.00	4.114.640.00	4,114,640.00		Yes	No
SACRAMENTO	ELK GROVE UNIFIED	55/67314-00-004	Career Tech New Construction	G	2/16/2018	5/23/2018	0.00	0.00	1,588,345.00	1,588,345.00		Yes	No
SACRAMENTO	ELK GROVE UNIFIED	55/67314-00-005	Career Tech New Construction	Ğ	2/16/2018	5/23/2018	0.00	0.00	2,078,653.00	2,078,653.00		Yes	No
BUTTE	CHICO UNIFIED	55/61424-00-004	Career Tech New Construction	Ğ	2/21/2018	5/23/2018	0.00	0.00	3,000,000.00	3,000,000.00		Yes	No
LOS ANGELES	DOWNEY UNIFIED	55/64451-00-002	Career Tech New Construction	G	2/21/2018	5/23/2018	0.00	0.00	1,948,793.00	1,948,793.00		Yes	No
LOS ANGELES	LOS ANGELES UNIFIED	59/64733-00-029	Career Tech Rehabilitation	G	2/21/2018	5/23/2018	0.00	0.00	1,500,000.00	1,500,000.00		Yes	No
SANTA CLARA	ALUM ROCK UNION ELEMENTARY	54/69369-00-002	Charter	D	5/30/2014	6/19/2018	0.00	440,359.70	440,359.70	880,719.40		No	No
SANTA CLARA	ALUM ROCK UNION ELEMENTARY	54/69369-00-003	Charter	D	5/30/2014	6/19/2018	0.00	25,675.55	25,675.55	51,351.10		No	No
KINGS SOLANO	ISLAND UNION ELEMENTARY	57/63933-00-001	Modernization	G G	4/24/2014	6/27/2018	256,111.00	0.00	384,168.00	640,279.00	, ,	No	No
SOLANO	SOLANO COUNTY OFFICE OF EDUCATION SOLANO COUNTY OFFICE OF EDUCATION	57/10488-00-022 57/10488-00-022	Modernization Modernization	G	4/28/2014 4/28/2014	6/27/2018 9/26/2018	292,000.00 23,746.00	0.00 0.00	438,000.00 35,618.00	730,000.00 59,364.00		No No	Yes Yes
SONOMA	WILMAR UNION ELEMENTARY	57/71019-00-002	Modernization	G	5/5/2014	6/27/2018	0.00	0.00	198,831.00	198,831.00		Yes	Yes
AMADOR	AMADOR COUNTY OFFICE OF EDUCATION	50/10033-00-002	New Construction	Ğ	5/12/2014	6/27/2018	1,814,263.50	0.00	1,814,263.50	3,628,527.00		Yes	No
KERN	MCFARLAND UNIFIED	57/73908-00-006	Modernization	G	5/12/2014	6/27/2018	0.00	0.00	1,200,683.00	1,200,683.00		No	Yes
SAN FRANCISCO	SAN FRANCISCO UNIFIED	57/68478-00-043	Modernization	G	5/14/2014	6/27/2018	0.00	0.00	7,308,412.00	7,308,412.00	81,532,613.37	Yes	No
TULARE	WOODLAKE UNIFIED	57/76794-00-002	Modernization	G	5/14/2014	6/27/2018	0.00	0.00	2,594,328.00	2,594,328.00		Yes	No
YUBA	YUBA COUNTY OFFICE OF EDUCATION	57/10587-00-001	Modernization	D	5/15/2014	6/27/2018	0.00	0.00	59,657.00	59,657.00		Yes	Yes
YUBA	YUBA COUNTY OFFICE OF EDUCATION	57/10587-00-002	Modernization	D	5/15/2014	6/27/2018	15,441.00	0.00	23,161.00	38,602.00		Yes	Yes
YUBA YUBA	YUBA COUNTY OFFICE OF EDUCATION YUBA COUNTY OFFICE OF EDUCATION	57/10587-00-003 57/10587-00-004	Modernization Modernization	D D	5/15/2014 5/15/2014	6/27/2018 6/27/2018	26,670.00 11,230.00	0.00 0.00	40,006.00 16,844.00	66,676.00 28,074.00		Yes Yes	Yes
YUBA	YUBA COUNTY OFFICE OF EDUCATION	57/10587-00-004	Modernization	D	5/15/2014	6/27/2018	80,011.00	0.00	120,016.00	200,027.00		Yes	Yes Yes
YUBA	YUBA COUNTY OFFICE OF EDUCATION	57/10587-00-005	Modernization	D	5/15/2014	6/27/2018	16,844.00	0.00	25,267.00	42,111.00		Yes	Yes
BUTTE	CHICO UNIFIED	59/61424-00-005	Career Tech Rehabilitation	G	2/21/2018	5/23/2018	0.00	0.00	1,201,901.00	1,201,901.00		Yes	No
BUTTE	CHICO UNIFIED	59/61424-00-005	Career Tech Rehabilitation	G	2/21/2018	6/27/2018	0.00	0.00	29,846.00	29,846.00		Yes	No
FRESNO	FRESNO UNIFIED	50/62166-00-029	New Construction	G	5/21/2014	8/15/2018	0.00	0.00	636,277.00	636,277.00	86,430,112.37	Yes	No
SAN MATEO	SEQUOIA UNION HIGH	50/69062-01-004	New Construction	G	5/21/2014	8/15/2018	0.00	0.00	2,852,069.00	2,852,069.00	89,282,181.37	Yes	Yes
TULARE	LIBERTY ELEMENTARY	50/71985-00-002	New Construction	G	5/23/2014	8/15/2018	0.00	0.00	691,774.00	691,774.00		Yes	Yes
TULARE	WOODLAKE UNIFIED	57/76794-00-001	Modernization	G	5/23/2014	8/15/2018	0.00	0.00	264,152.00	264,152.00		Yes	No
LOS ANGELES	PASADENA UNIFIED	57/64881-00-035	Modernization	G	6/2/2014	8/15/2018	0.00	0.00	181,799.00	181,799.00		No	Yes
ORANGE SAN FRANCISCO	PLACENTIA-YORBA LINDA UNIFIED SAN FRANCISCO UNIFIED	57/66647-00-036	Modernization	G G	6/6/2014 6/9/2014	8/15/2018 8/15/2018	0.00 0.00	0.00	1,612,559.00 1,836,595.00	1,612,559.00		Yes	Yes
SAN DIEGO	GROSSMONT UNION HIGH	57/68478-00-044 57/68130-00-021	Modernization Modernization	G	6/12/2014	8/15/2018	0.00	0.00	9,202,126.00	1,836,595.00	93,869,060.37 103.071.186.37	Yes Yes	Yes No
SAN JOAQUIN	LINCOLN UNIFIED	57/68569-00-013	Modernization	G	6/12/2014	8/15/2018	0.00	0.00	260,771.00	., . ,	103,331,957.37		No
SAN JOAQUIN	LINCOLN UNIFIED	57/68569-00-014	Modernization	Ğ	6/12/2014	8/15/2018	0.00	0.00	676,118.00		104,008,075.37		No
	SAN LUIS COASTAL UNIFIED	54/68809-00-001	Charter	G	4/13/2018	8/15/2018	0.00	0.00	2,680,652.00		106,688,727.37	Yes	No
FRESNO	MENDOTA UNIFIED	57/75127-00-005	Modernization	G	6/13/2014	9/26/2018	0.00	0.00	2,046,511.00	2,046,511.00	108,735,238.37	Yes	No
FRESNO	MENDOTA UNIFIED	57/75127-00-006	Modernization	G	6/13/2014	9/26/2018	0.00	0.00	1,368,721.00		110,103,959.37		No
	SAN FRANCISCO UNIFIED	57/68478-00-045	Modernization	G	6/17/2014	9/26/2018	0.00	0.00	1,725,865.00		111,829,824.37		No
	SAN FRANCISCO UNIFIED	57/68478-00-046	Modernization	G	6/19/2014	9/26/2018	0.00	0.00	2,836,882.00		114,666,706.37		No
TULARE	PORTERVILLE UNIFIED	57/75523-00-013	Modernization	G	6/23/2014	9/26/2018	0.00	0.00	2,110,130.00		116,776,836.37		Yes
FRESNO FRESNO	KINGS CANYON JOINT UNIFIED KINGS CANYON JOINT UNIFIED	50/62265-00-008	New Construction	G	6/25/2014 7/9/2014	9/26/2018	0.00	0.00	478,661.00		117,255,497.37		No No
SAN DIEGO	POWAY UNIFIED	50/62265-00-009 50/68296-00-021	New Construction New Construction	G G	7/9/2014 7/3/2014	9/26/2018 9/26/2018	0.00 0.00	0.00	1,483,672.00 27,672,923.00		118,739,169.37 146,412,092.37		No Yes
FRESNO	FRESNO UNIFIED	59/62166-00-001	Career Tech Rehabilitation	G	2/20/2018	9/26/2018	0.00	0.00	603,332.00		147,015,424.37		No
ORANGE	ANAHEIM UNION HIGH	59/66431-05-001	Career Tech Rehabilitation	G	2/21/2018	9/26/2018	0.00	0.00	1,302,330.00		148,317,754.37		No
LOS ANGELES	LOS ANGELES UNIFIED	53/64733-00-048	Critically Overcrowded Schools	Ĺ	10/31/2007	10/24/2018	0.00	0.00	54,086.12		148,371,840.49		N/A
	JOHN SWETT UNIFIED	50/61697-00-002	New Construction	L	11/15/2010	10/24/2018	0.00	0.00	152,545.56		148,524,386.05		N/A
LOS ANGELES	LOS ANGELES UNIFIED	56/64733-00-015	Overcrowding Relief Grant	L	3/1/2012	10/24/2018	0.00	0.00	548.18		148,524,934.23		N/A
													100

County	School District	Application Number	Program	Approval	Received Date	SAB Unfunded Approval	Financial Hardship Apportionment	Loan	State Share	Total Apportionment	Cumulative Amount	Submitted Certification Letter November 2018	Grant Agreement Received as of 03/07/2019
MERCED	LOS BANOS UNIFIED	50/65755-00-008	New Construction	G	7/11/2014	10/24/2018	0.00	0.00	12,247,514.00	12,247,514.00	160,772,448.23	Yes	Yes
KERN	NORRIS	57/63693-00-001	Modernization	G	7/11/2014	10/24/2018	0.00	0.00	4,542,402.00		165,314,850.23	Yes	No
	ATASCADERO UNIFIED	57/68700-00-003	Modernization	G	7/18/2014	10/24/2018	0.00	0.00	502,334.00		165,817,184.23	Yes	No
SAN FRANCISCO YUBA	SAN FRANCISCO UNIFIED YUBA COUNTY OFFICE OF EDUCATION	57/68478-00-047 50/10587-00-001	Modernization New Construction	G D	7/21/2014 7/22/2014	10/24/2018 10/24/2018	0.00 237,732.00	0.00 0.00	3,292,313.00 237,732.00		169,109,497.23 169,584,961.23	Yes Yes	No No
YUBA	YUBA COUNTY OFFICE OF EDUCATION	50/10587-00-001	New Construction	D	7/22/2014	10/24/2018	117,011.00	0.00	117,011.00		169,818,983.23	Yes	No
YUBA	YUBA COUNTY OFFICE OF EDUCATION	50/10587-00-003	New Construction	D	7/22/2014	10/24/2018	58,505.50	0.00	58,505.50		169,935,994.23	Yes	No
YUBA	YUBA COUNTY OFFICE OF EDUCATION	50/10587-00-004	New Construction	D	7/22/2014	10/24/2018	58,505.50	0.00	58,505.50		170,053,005.23	Yes	No
YUBA	YUBA COUNTY OFFICE OF EDUCATION	50/10587-00-005	New Construction	D	7/22/2014	10/24/2018	58,505.50	0.00	58,505.50		170,170,016.23	Yes	No
YUBA YUBA	YUBA COUNTY OFFICE OF EDUCATION YUBA COUNTY OFFICE OF EDUCATION	50/10587-00-006 50/10587-00-007	New Construction New Construction	D D	7/22/2014 7/22/2014	10/24/2018 10/24/2018	58,505.50 58,505.50	0.00 0.00	58,505.50 58,505.50		170,287,027.23 170,404,038.23	Yes Yes	No No
YUBA	YUBA COUNTY OFFICE OF EDUCATION	50/10587-00-007	New Construction	D	7/22/2014	10/24/2018	14,784.00	0.00	45,504.00		170,464,326.23	Yes	No
	SAN FRANCISCO UNIFIED	57/68478-00-048	Modernization	G	7/28/2014	10/24/2018	0.00	0.00	4,143,328.00		174,607,654.23	Yes	No
ALAMEDA	HAYWARD UNIFIED	54/61192-02-003	Charter	D	6/5/2017	10/24/2018	0.00	778,478.60	778,478.60		176,164,611.43	Yes	No
ALAMEDA	HAYWARD UNIFIED	54/61192-02-004	Charter	D	6/5/2017	10/24/2018	0.00	505,582.40	505,582.40		177,175,776.23	Yes	No
LOS ANGELES FRESNO	LOS ANGELES UNIFIED FIREBAUGH-LAS DELTAS UNIFIED	50/64733-00-044 50/73809-00-004	New Construction New Construction	L G	6/26/2002 7/31/2014	12/11/2018 12/11/2018	0.00 0.00	0.00 0.00	1,284.82 815,019.00		177,177,061.05 177,992,080.05	N/A Yes	N/A No
FRESNO	KINGS CANYON JOINT UNIFIED	57/62265-00-024	Modernization	G	8/5/2014	12/11/2018	0.00	0.00	602,958.00		178,595,038.05	Yes	No
FRESNO	CLOVIS UNIFIED	57/62117-00-039	Modernization	G	8/7/2014	12/11/2018	0.00	0.00	1,911,945.00		180,506,983.05	Yes	No
FRESNO	CLOVIS UNIFIED	57/62117-00-040	Modernization	G	8/7/2014	12/11/2018	0.00	0.00	1,171,535.00		181,678,518.05	Yes	No
TULARE	PORTERVILLE UNIFIED	57/75523-00-014	Modernization	G	8/8/2014	12/11/2018	0.00	0.00	260,771.00		181,939,289.05	Yes	Yes
LOS ANGELES LOS ANGELES	ROSEMEAD ELEMENTARY ROSEMEAD ELEMENTARY	57/64931-00-006 57/64931-00-009	Modernization Modernization	G G	8/12/2014 8/12/2014	12/11/2018 12/11/2018	0.00 0.00	0.00 0.00	180,830.00 231,101.00		182,120,119.05 182,351,220.05	Yes Yes	No No
SAN FRANCISCO	SAN FRANCISCO UNIFIED	57/68478-00-049	Modernization	G	8/12/2014	12/11/2018	0.00	0.00	1,880,576.00		184,231,796.05	Yes	No
	SANTA BARBARA UNIFIED	57/76786-00-006	Modernization	Ğ	8/13/2014	12/11/2018	0.00	0.00	432,147.00		184,663,943.05	Yes	Yes
MARIN	MARIN COUNTY OFFICE OF EDUCATION	50/10215-00-001	New Construction	G	8/14/2014	12/11/2018	0.00	0.00	1,535,781.00		186,199,724.05	Yes	No
KERN	BAKERSFIELD CITY ELEMENTARY	50/63321-00-028	New Construction	G	8/14/2014	12/11/2018	0.00	0.00	939,646.00		187,139,370.05	Yes	No
KERN FRESNO	BAKERSFIELD CITY ELEMENTARY KINGS CANYON JOINT UNIFIED	50/63321-00-029 50/62265-00-010	New Construction New Construction	G G	8/14/2014 8/15/2014	12/11/2018 12/11/2018	0.00 0.00	0.00 0.00	1,999,736.00 590,104.00		189,139,106.05 189,729,210.05	Yes Yes	No No
SAN MATEO	SEQUOIA UNION HIGH	50/62265-00-010	New Construction	G	8/18/2014	12/11/2018	0.00	0.00	8.868.943.00		198.598.153.05	Yes	No
	SAN RAMON VALLEY UNIFIED	50/61804-02-008	New Construction	Ğ	8/20/2014	12/11/2018	0.00	0.00	367,479.00	-,,-	198,965,632.05	Yes	No
	SAN RAMON VALLEY UNIFIED	50/61804-02-009	New Construction	G	8/20/2014	12/11/2018	0.00	0.00	1,558,646.00	1,558,646.00	200,524,278.05	Yes	No
HUMBOLDT	FORTUNA UNION HIGH	57/62810-00-004	Modernization	G	8/20/2014	12/11/2018	0.00	0.00	813,566.00		201,337,844.05	Yes	No
	TEMPLETON UNIFIED	57/68841-00-003	Modernization	G G	8/20/2014	12/11/2018	0.00	0.00 0.00	974,245.00	. ,	202,312,089.05	Yes	Yes
SAN DIEGO ORANGE	GROSSMONT UNION HIGH IRVINE UNIFIED	50/68130-13-006 50/73650-00-020	New Construction New Construction	G	9/2/2014 9/2/2014	12/11/2018 12/11/2018	0.00 0.00	0.00	3,048,061.00 5,834,348.00		205,360,150.05 211,194,498.05	Yes Yes	No No
FRESNO	CLOVIS UNIFIED	50/62117-00-019	New Construction	Ğ	9/5/2014	12/11/2018	0.00	0.00	3,184,969.00	.,,	214,379,467.05	Yes	No
FRESNO	CLOVIS UNIFIED	57/62117-00-041	Modernization	G	9/5/2014	12/11/2018	0.00	0.00	5,329,279.00		219,708,746.05	Yes	Yes
MARIN	ROSS VALLEY	57/75002-00-007	Modernization	G	9/5/2014	12/11/2018	0.00	0.00	1,560,621.00		221,269,367.05	Yes	No
ALAMEDA	SAN LORENZO UNIFIED	54/61309-00-003	Charter	D D	6/5/2017	12/11/2018	0.00	845,455.40	845,455.40		222,960,277.85	No	No
SACRAMENTO LOS ANGELES	SAN JUAN UNIFIED WISEBURN UNIFIED	54/67447-00-007 59/76869-00-002	Charter Career Tech Rehabilitation	G	6/5/2017 2/21/2018	12/11/2018 12/11/2018	0.00 0.00	0.00 0.00	428,418.20 395,451.00		223,388,696.05 223,784,147.05	Yes Yes	No No
KINGS	CENTRAL UNION ELEMENTARY	57/63883-00-001	Modernization	Ğ	8/22/2018	12/11/2018	2,724,497.00	0.00	4,133,107.00		230,641,751.05	Yes	Yes
FRESNO	CENTRAL UNIFIED	57/73965-00-008	Modernization	G	11/1/2013	1/22/2019	0.00	0.00	3,275,384.00	3,275,384.00	233,917,135.05	Yes	No
CONTRA COSTA	WEST CONTRA COSTA UNIFIED	57/61796-00-048	Modernization	G	11/4/2013	1/22/2019	0.00	0.00	96,652.00		234,013,787.05	Yes	No
TULARE	THREE RIVERS UNION ELEMENTARY OAKLAND UNIFIED	57/72207-00-002	Modernization	G D	4/11/2014	1/22/2019	0.00	0.00	1,033,272.00		235,047,059.05	Yes	Yes
ALAMEDA ALAMEDA	OAKLAND UNIFIED	54/61259-09-008 54/61259-09-009	Charter Charter	D	5/26/2017 5/26/2017	1/22/2019 1/22/2019	0.00 0.00	123,238.70 1,282,740.00	123,238.70 1,282,740.00		235,293,536.45 237,859,016.45	Yes Yes	No No
ALAMEDA	OAKLAND UNIFIED	54/61259-12-005	Charter	D	5/26/2017	1/22/2019	0.00	185,933.00	185,933.00		238,230,882.45	Yes	No
ALAMEDA	OAKLAND UNIFIED	54/61259-12-006	Charter	D	5/26/2017	1/22/2019	0.00	189,067.00	189,067.00		238,609,016.45	Yes	No
ALAMEDA	OAKLAND UNIFIED	54/61259-00-011	Charter	D	6/2/2017	1/22/2019	0.00	1,020,554.30	1,020,554.30		240,650,125.05	Yes	No
ALAMEDA	OAKLAND UNIFIED OAKLAND UNIFIED	54/61259-00-006	Charter	D D	6/5/2017 6/5/2017	1/22/2019	0.00	1,093,590.50	1,093,590.50		242,837,306.05 243.312.720.65	Yes	No
ALAMEDA ALAMEDA	OAKLAND UNIFIED	54/61259-09-006 54/61259-09-007	Charter Charter	D	6/5/2017	1/22/2019 1/22/2019	0.00 0.00	237,707.30 512,292.70	237,707.30 512,292.70	.,	244,337,306.05	Yes Yes	Yes No
ALAMEDA	OAKLAND UNIFIED	54/61259-13-005	Charter	D	6/5/2017	1/22/2019	0.00	69,635.80	69,635.80		244,476,577.65	Yes	No
ALAMEDA	OAKLAND UNIFIED	54/61259-13-006	Charter	D	6/5/2017	1/22/2019	0.00	337,475.40	337,475.40		245,151,528.45	Yes	No
	SAN BERNARDINO CITY UNIFIED	54/67876-00-004	Charter	D	6/5/2017	1/22/2019	0.00	229,399.00	229,399.00		245,610,326.45	Yes	No
SAN DIEGO	CAJON VALLEY UNION ELEMENTARY	54/67991-00-002	Charter	D	6/5/2017	1/22/2019	0.00	262,883.30	262,883.30		246,136,093.05	Yes	No
SAN DIEGO SANTA CLARA	CAJON VALLEY UNION ELEMENTARY EAST SIDE UNION HIGH	54/67991-00-003 54/69427-00-005	Charter	D	6/5/2017 6/5/2017	1/22/2019	0.00 0.00	174,177.90 1,552,568.80	174,177.90 1,552,568.80		246,484,448.85	Yes Yes	No No
	EAST SIDE UNION HIGH	54/69427-00-005	Charter	D	6/5/2017	1/22/2019 1/22/2019	0.00	27,429.70	27,429.70		249,589,586.45 249,644,445.85	Yes	No
FRESNO	FRESNO UNIFIED	53/62166-00-007	Critically Overcrowded Schools	Ĺ	10/31/2011	1/23/2019	0.00	0.00	104,426.07		249,748,871.92		N/A
FRESNO	WASHINGTON COLONY ELEMENTARY	50/62513-00-001	New Construction	G	8/20/2014	2/27/2019	720,898.07	0.00	852,965.00	1,573,863.07	251,322,734.99	N/A	No
FRESNO	CLOVIS UNIFIED	57/62117-00-042	Modernization	G	9/16/2014	2/27/2019	0.00	0.00	695,814.00		252,018,548.99		No
FRESNO	CLOVIS UNIFIED  COLTON JOINT UNIFIED	57/62117-00-043 57/67686-00-018	Modernization Modernization	G G	9/16/2014 9/17/2014	2/27/2019 2/27/2019	0.00 0.00	0.00 0.00	1,007,271.00 3,864,418.00		253,025,819.99 256,890,237.99		No Vas
ALAMEDA	DUBLIN UNIFIED	50/75093-00-010	New Construction	G	9/17/2014	2/27/2019	0.00	0.00	28,232,500.00		285,122,737.99		Yes No
FRESNO	CLOVIS UNIFIED	50/62117-00-020	New Construction	G	9/23/2014	2/27/2019	0.00	0.00	342,318.00		285,465,055.99		No
FRESNO	CLOVIS UNIFIED	57/62117-00-044	Modernization	Ğ	9/23/2014	2/27/2019	0.00	0.00	2,098,726.00		287,563,781.99		No
	RIPON UNIFIED	50/68650-00-006	New Construction	G	9/25/2014	2/27/2019	0.00	0.00	6,566,866.00		294,130,647.99		No
	COLTON JOINT UNIFIED	57/67686-00-020	Modernization	G	9/25/2014	2/27/2019	0.00	0.00	2,668,530.00		296,799,177.99		Yes
SAN BERNARDINO FRESNO	COLTON JOINT UNIFIED CLOVIS UNIFIED	57/67686-00-021 57/62117-00-045	Modernization Modernization	G	10/3/2014	2/27/2019 2/27/2019	0.00	0.00	1,690,689.00 2,460,977.00		298,489,866.99		Yes
	SANTA BARBARA UNIFIED	57/62117-00-045 57/76786-00-007	Modernization Modernization	G G	10/6/2014 10/8/2014	2/27/2019	0.00 0.00	0.00 0.00	2,460,977.00 777,419.00		300,950,843.99 301,728,262.99		No No
J D D A		3.,. 3. 30 00 001		-	. 5, 5/2017	_,,_010	0.00	0.00	,-10.00	777,413.00		. 4/1	110

County	School District	Application Number	Program	Approval	Received Date	SAB Unfunded Approval	Financial Hardship Apportionment	Loan	State Share	Total Apportionment	Amount	Submitted Certification Letter November 2018	Grant Agreement Received as of 03/07/2019
SAN FRANCISCO	SAN FRANCISCO UNIFIED	57/68478-26-005	Modernization	G	10/10/2014	2/27/2019	0.00	0.00	20,675,197.00	20,675,197.00	322,403,459.99	N/A	No
SAN FRANCISCO	SAN FRANCISCO UNIFIED	57/68478-00-051	Modernization	G	10/22/2014	2/27/2019	0.00	0.00	6,334,251.00	6,334,251.00	328,737,710.99	N/A	No
SAN BERNARDINO	ETIWANDA ELEMENTARY	50/67702-00-014	New Construction	G	10/23/2014	2/27/2019	0.00	0.00	1,691,195.00	1,691,195.00	330,428,905.99	N/A	No
SOLANO	SOLANO COUNTY OFFICE OF EDUCATION	57/10488-00-024	Modernization	G	10/23/2014	2/27/2019	217,896.00	0.00	326,844.00	544,740.00	330,973,645.99	N/A	No
SAN DIEGO	CHULA VISTA ELEMENTARY	54/68023-00-002	Charter	G	10/24/2018	2/27/2019	0.00	0.00	2,865,666.00	2,865,666.00	333,839,311.99	N/A	No
VENTURA	SIMI VALLEY UNIFIED	57/72603-00-033	Modernization	G	10/29/2014	2/27/2019	0.00	0.00	1,996,455.00	1,996,455.00	335,835,766.99	N/A	No
LOS ANGELES	NEWHALL ELEMENTARY	50/64832-00-005	New Construction	G	10/30/2014	2/27/2019	0.00	0.00	5,214,730.00	5,214,730.00	341,050,496.99	N/A	No
LOS ANGELES	NEWHALL ELEMENTARY	50/64832-00-006	New Construction	G	10/30/2014	2/27/2019	0.00	0.00	5,046,085.00	5,046,085.00	346,096,581.99	N/A	No
VENTURA	OXNARD ELEMENTARY	57/72538-00-026	Modernization	G	11/13/2014	2/27/2019	0.00	0.00	1,097,886.00	1,097,886.00	347,194,467.99	N/A	No
VENTURA	OXNARD ELEMENTARY	50/72538-00-011	New Construction	G	11/14/2014	2/27/2019	0.00	0.00	9,680,523.00	9,680,523.00	356,874,990.99	N/A	No
GLENN	PLAZA ELEMENTARY	50/62638-00-002	New Construction	D	12/3/2014	2/27/2019	129,287.00	0.00	129,383.00	258,670.00	357,133,660.99	N/A	No
TULARE	LIBERTY ELEMENTARY	50/71985-00-003	New Construction	D	12/3/2014	2/27/2019	676,272.00	0.00	749,181.00	1,425,453.00	358,559,113.99	N/A	No
TULARE	VISALIA UNIFIED	50/72256-00-028	New Construction	G	12/3/2014	2/27/2019	0.00	0.00	5,721,022.00	5,721,022.00	364,280,135.99	N/A	No
TULARE	VISALIA UNIFIED	57/72256-00-021	Modernization	G	12/3/2014	2/27/2019	0.00	0.00	711,314.00	711,314.00	364,991,449.99	N/A	No
SAN JOAQUIN	TRACY JOINT UNIFIED	54/75499-00-003	Charter	G	7/13/2018	2/27/2019	0.00	0.00	2,486,180.40	2,486,180.40	367,477,630.39	N/A	No
SAN JOAQUIN	TRACY JOINT UNIFIED	54/75499-00-004	Charter	G	7/13/2018	2/27/2019	0.00	0.00	2,365,810.30	2,365,810.30	369,843,440.69	N/A	No

Total

12,826,017.86 13,381,178.45 343,636,244.38 369,843,440.69

<sup>\*</sup>This Unfunded List (Lack of AB 55 Loans) includes \$27.5 million for 25 projects for Charter School Facilities Program Preliminary Apportionments for Design and Site Funding.

County	School District	Application Number	Program	Approval	Received Date	SAB Date	Financial Hardship Apportionment	Loan	State Share	Total Apportionment	Prop. 47	Prop. 55	Prop. 1D	Prop. 51
	Unfunded Charter PA's													
ALAMEDA	OAKLAND UNIFIED	54/61259-00-004	Charter	Р	5/30/2014	11/25/2014	0.00	5,499,728.10	5,499,728.10	10,999,456.20	0.00	-,,	0.00	0.00
BUTTE	CHICO UNIFIED	54/61424-00-005	Charter	P	4/1/2014	4/15/2015	0.00	249,318.00	249,318.00	498,636.00	0.00	0.00	498,636.00	0.00
SONOMA SONOMA	SANTA ROSA HIIGH SANTA ROSA HIIGH	54/70920-00-004 54/70920-00-003	Charter Charter	P P	4/1/2014 4/3/2014	4/15/2015 4/15/2015	0.00	4,603,432.50 319.127.40	4,603,432.50 319.127.40	9,206,865.00 638,254.80	0.00	0.00	9,206,865.00 638.254.80	0.00
SANTA CLARA	ALUM ROCK UNION ELEMENTARY	54/69369-00-003	Charter	P	5/30/2014	4/15/2015	0.00	3,963,237.30	3,963,237.30	7,926,474.60	0.00	0.00	7,926,474.60	0.00
ALAMEDA	OAKLAND UNIFIED	54/61259-13-002	Charter	P	5/28/2014	5/27/2015	0.00	2,916,055.40	2,916,055.40	5,832,110.80	0.00	0.00	5,832,110.80	0.00
ALAMEDA	OAKLAND UNIFIED	54/61259-13-002	Charter	Р	5/28/2014	8/26/2015	0.00	8,558,059.50	8,558,059.50	17,116,119.00	0.00	0.00	17,116,119.00	0.00
SANTA CLARA	ALUM ROCK UNION ELEMENTARY	54/69369-00-003	Charter	P	5/30/2014	12/9/2015	0.00	231,079.95	231,079.95	462,159.90	0.00	10,660.00	451,499.90	0.00
SAN DIEGO	SAN DIEGO UNIFIED	54/68338-00-003	Charter	P P	5/18/2017	1/24/2018	0.00	0.00	5,223,938.40	5,223,938.40	0.00	0.00	0.00	5,223,938.40
SAN DIEGO ALAMEDA	SAN DIEGO UNIFIED OAKLAND UNIFIED	54/68338-00-005 54/61259-09-008	Charter Charter	P P	5/18/2017 5/26/2017	1/24/2018 1/24/2018	0.00	0.00 1,109,148.30	1,852,054.20 1,109,148.30	1,852,054.20 2,218,296.60	0.00 0.00	0.00	0.00 0.00	1,852,054.20 2,218,296.60
ALAMEDA	OAKLAND UNIFIED	54/61259-09-009	Charter	P	5/26/2017	1/24/2018	0.00	11.544.660.00	11.544.660.00	23.089.320.00	0.00	0.00	0.00	23.089.320.00
	LOMPOC UNIFIED	54/69229-00-001	Charter	Р	6/1/2017	1/24/2018	0.00	135,120.30	331,062.30	466,182.60	0.00	0.00	0.00	466,182.60
SAN DIEGO	SAN DIEGO UNIFIED	54/68338-00-006	Charter	Р	6/2/2017	1/24/2018	0.00	0.00	23,036,581.80	23,036,581.80	0.00	0.00	0.00	23,036,581.80
SAN DIEGO	SAN DIEGO UNIFIED	54/68338-00-007	Charter	Р	6/2/2017	1/24/2018	0.00	0.00	11,742,390.90	11,742,390.90	0.00	0.00	0.00	11,742,390.90
ALAMEDA	OAKLAND UNIFIED	54/61259-00-006	Charter	P P	6/5/2017	1/24/2018	0.00	9,842,314.50	9,842,314.50	19,684,629.00	0.00	0.00	0.00	19,684,629.00
ALAMEDA ALAMEDA	OAKLAND UNIFIED OAKLAND UNIFIED	54/61259-09-006 54/61259-09-007	Charter	P P	6/5/2017 6/5/2017	1/24/2018 1/24/2018	0.00	2,139,365.70 4,610,634.30	2,139,365.70 4,610,634.30	4,278,731.40 9,221,268.60	0.00 0.00	0.00	0.00 0.00	4,278,731.40 9,221,268.60
ALAMEDA	OAKLAND UNIFIED	54/61259-09-010	Charter Charter	P	6/5/2017	1/24/2018	0.00	1,801,854.90	1,801,854.90	3,603,709.80	0.00	0.00	0.00	3,603,709.80
ALAMEDA	OAKLAND UNIFIED	54/61259-09-011	Charter	Р	6/5/2017	1/24/2018	0.00	19,352,563.20	19,352,563.20	38,705,126.40	0.00	0.00	0.00	38,705,126.40
ALAMEDA	OAKLAND UNIFIED	54/61259-13-005	Charter	Р	6/5/2017	1/24/2018	0.00	626,722.20	626,722.20	1,253,444.40	0.00	0.00	0.00	1,253,444.40
ALAMEDA	OAKLAND UNIFIED	54/61259-13-006	Charter	Р	6/5/2017	1/24/2018	0.00	3,037,278.60	3,037,278.60	6,074,557.20	0.00	0.00	0.00	6,074,557.20
CONTRA COSTA	WEST CONTRA COSTA UNIFIED	54/61796-04-001	Charter	Р	6/5/2017	1/24/2018	0.00	6,658,852.50	6,658,852.50	13,317,705.00	0.00	0.00	0.00	13,317,705.00
CONTRA COSTA	WEST CONTRA COSTA UNIFIED	54/61796-04-002	Charter	P P	6/5/2017	1/24/2018	0.00	5,037,607.80	5,037,607.80	10,075,215.60	0.00	0.00	0.00	10,075,215.60
MARIPOSA SACRAMENTO	MARIPOSA COUNTY UNIFIED SAN JUAN UNIFIED	54/65532-00-001 54/67447-00-005	Charter Charter	P P	6/5/2017 6/5/2017	1/24/2018 1/24/2018	0.00 0.00	0.00	1,092,709.80 5,974,846.20	1,092,709.80 5,974,846.20	0.00 0.00	0.00	0.00 0.00	1,092,709.80 5,974,846.20
TULARE	VISALIA UNIFIED	54/72256-00-001	Charter	P	6/5/2017	1/24/2018	0.00	3,378,707.10	3.378.707.10	6,757,414.20	0.00	0.00	0.00	6.757.414.20
TULARE	VISALIA UNIFIED	54/72256-00-002	Charter	P	6/5/2017	1/24/2018	0.00	5,195,620.80	5,195,620.80	10,391,241.60	0.00	0.00	0.00	10,391,241.60
TULARE	VISALIA UNIFIED	54/72256-00-003	Charter	Р	6/5/2017	1/24/2018	0.00	2,169,537.30	2,169,537.30	4,339,074.60	0.00	0.00	0.00	4,339,074.60
TULARE	VISALIA UNIFIED	54/72256-00-004	Charter	Р	6/5/2017	1/24/2018	0.00	753,290.10	753,290.10	1,506,580.20	0.00	0.00	0.00	1,506,580.20
SOLANO	VALLEJO CITY UNIFIED	54/70581-00-006	Charter	P	5/22/2016	2/28/2018	0.00	13,277,356.90	13,277,356.90	26,554,713.80	590,900.00	2,315,550.00	12,651,864.00	10,996,399.80
SOLANO	VALLEJO CITY UNIFIED SAN DIEGO UNIFIED	54/70581-00-007	Charter	P P	5/22/2016	2/28/2018 2/28/2018	0.00	452,842.20	452,842.20	905,684.40	0.00	0.00	905,684.40	0.00
SAN DIEGO ALAMEDA	OAKLAND UNIFIED	54/68338-00-004 54/61259-12-005	Charter Charter	P P	5/18/2017 5/26/2017	2/28/2018	0.00	0.00 1,673,397.00	5,649,357.60 1,673,397.00	5,649,357.60 3,346,794.00	0.00 0.00	0.00	0.00 0.00	5,649,357.60 3,346,794.00
ALAMEDA	OAKLAND UNIFIED	54/61259-12-006	Charter	P	5/26/2017	2/28/2018	0.00	1,701,603.00	1,701,603.00	3,403,206.00	0.00	0.00	0.00	3,403,206.00
SACRAMENTO	NATOMAS UNIFIED	54/75283-00-008	Charter	P	5/26/2017	2/28/2018	0.00	0.00	2,573,846.10	2,573,846.10	0.00	0.00	2,573,846.10	0.00
LOS ANGELES	LOS ANGELES UNIFIED	54/64733-00-101	Charter	Р	6/2/2017	2/28/2018	0.00	13,850,962.20	13,850,962.20	27,701,924.40	0.00	0.00	0.00	27,701,924.40
ALAMEDA	OAKLAND UNIFIED	54/61259-00-011	Charter	Р	6/2/2017	2/28/2018	0.00	9,184,988.70	9,184,988.70	18,369,977.40	0.00	0.00	0.00	18,369,977.40
SAN DIEGO	SAN DIEGO UNIFIED	54/68338-00-008	Charter	P P	6/2/2017	2/28/2018	0.00	0.00	15,156,028.80	15,156,028.80	0.00	0.00	0.00	15,156,028.80
SANTA CLARA SAN DIEGO	MORGAN HILL UNIFIED CAJON VALLEY UNION ELEMENTARY	54/69583-00-002 54/67991-00-002	Charter Charter	P P	6/5/2017 6/5/2017	2/28/2018 2/28/2018	0.00	6,209,740.80 2,365,949.70	6,209,740.80 2,365,949.70	12,419,481.60 4,731,899.40	0.00	0.00	0.00 0.00	12,419,481.60 4.731.899.40
SAN DIEGO	CAJON VALLEY UNION ELEMENTARY	54/67991-00-002	Charter	P	6/5/2017	2/28/2018	0.00	1,567,601.10	1,567,601.10	3,135,202.20	0.00	0.00	0.00	3,135,202.20
SANTA CLARA	EAST SIDE UNION HIGH	54/69427-00-005	Charter	P	6/5/2017	2/28/2018	0.00	13,973,119.20	13,973,119.20	27,946,238.40	0.00	0.00	0.00	27,946,238.40
SANTA CLARA	EAST SIDE UNION HIGH	54/69427-00-006	Charter	P	6/5/2017	2/28/2018	0.00	246,867.30	246,867.30	493,734.60	0.00	0.00	0.00	493,734.60
SAN DIEGO	CAJON VALLEY UNION ELEMENTARY	54/67991-00-001	Charter	Р	6/5/2017	2/28/2018	0.00	4,381,450.20	4,381,450.20	8,762,900.40	0.00	0.00	0.00	8,762,900.40
ALAMEDA	OAKLAND UNIFIED	54/61259-00-010	Charter	P	6/5/2017	2/28/2018	0.00	10,227,982.50	10,227,982.50	20,455,965.00	0.00	0.00	0.00	20,455,965.00
SACRAMENTO	SAN JUAN UNIFIED	54/67447-00-006	Charter	P P	6/5/2017	2/28/2018	0.00	0.00	5,701,526.10	5,701,526.10	0.00	0.00	0.00	5,701,526.10
ALAMEDA ALAMEDA	OAKLAND UNIFIED OAKLAND UNIFIED	54/61259-13-003 54/61259-13-004	Charter Charter	P	6/5/2017 6/5/2017	2/28/2018 2/28/2018	0.00	1,103,925.60 1.176.715.80	1,103,925.60 1,176,715.80	2,207,851.20 2,353,431.60	0.00	0.00	0.00 0.00	2,207,851.20 2.353.431.60
	SAN BERNARDINO CITY UNIFIED	54/67876-00-004	Charter	P	6/5/2017	2/28/2018	0.00	2,064,591.00	2,064,591.00	4,129,182.00	0.00	0.00	0.00	4,129,182.00
SACRAMENTO	SACRAMENTO CITY UNIFIED	54/67439-00-007	Charter	P	6/5/2017	2/28/2018	0.00	5,049,542.70	5,049,542.70	10,099,085.40	0.00	0.00	0.00	10,099,085.40
SACRAMENTO	SACRAMENTO CITY UNIFIED	54/67439-00-008	Charter	Р	6/5/2017	2/28/2018	0.00	6,288,725.20	6,288,725.20	12,577,450.40	0.00	0.00	0.00	12,577,450.40
SOLANO	VALLEJO CITY UNIFIED	54/70581-00-004	Charter	Р	5/22/2017	05/23/2018	0.00	200,755.80	200,755.80	401,511.60	401,511.60	0.00	0.00	0.00
SOLANO	VALLEJO CITY UNIFIED	54/70581-00-005	Charter	Р	5/22/2017	05/23/2018	0.00	8,001,594.70	8,001,594.70	16,003,189.40	2,076,164.03	6,036,845.61	7,820,113.01	70,066.75
	LOS ANGELES UNIFIED	54/64733-00-102	Charter	P P	6/1/2017	05/23/2018	0.00	5,109,828.80	5,109,828.80	10,219,657.60	0.00	0.00	10,219,657.60	0.00
SAN JOAQUIN ALAMEDA	TRACY JOINT UNIFIED HAYWARD UNIFIED	54/75499-00-005 54/61192-02-003	Charter Charter	P	6/5/2017 6/5/2017	05/23/2018 10/24/2018	0.00	0.00 7.006.307.40	2,341,304.10 7.006.307.40	2,341,304.10 14,012,614.80	900,000.00	839,855.10 0.00	601,449.00 14,012,614.80	0.00
ALAMEDA	HAYWARD UNIFIED	54/61192-02-003	Charter	P	6/5/2017	10/24/2018	0.00	4,550,241.60	4,550,241.60	9,100,483.20	0.00	0.00	9,100,483.20	0.00
ALAMEDA	SAN LORENZO UNIFIED	54/61309-00-003	Charter	P	6/5/2017	12/11/2018	0.00	7,608,998.60	7,608,998.60	15,217,997.20	0.00	0.00	15,217,997.20	0.00
SACRAMENTO	SAN JUAN UNIFIED	54/67447-00-007	Charter	Р	6/5/2017	12/11/2018	0.00	0.00	3,855,763.80	3,855,763.80	0.00	0.00	3,855,763.80	0.00
						Total	0.00	231,008,403.75	315,404,693.55	546,413,097.30	3,968,575.63	20,202,366.91	118,629,433.21	403,612,721.55

#### **INFORMATION ITEM**

# SCHOOL FACILITY PROGRAM OFFICE OF PUBLIC SCHOOL CONSTRUCTION FUNDING WORKLOAD LISTING (Applications Received Through February 28, 2019)

The New Construction and Modernization projects on this list represent completed applications awaiting the Office of Public School Construction processing and scheduling to the State Allocation Board.

This list includes future workload that is identified as:

- Pending reflects workload that has been processed by the OPSC but awaiting further information/documentation from the district.
- Reviewing reflects currently being processed by the OPSC.

Pursuant to SFP Regulation Section 1859.95.1, this list also includes applications that were received, but not reviewed by the Office of Public School Construction (OPSC). This list is presented to the State Allocation Board for acknowledgement.

This list is also available on the Internet and is updated on the first and third Fridays of each month. <a href="https://www.dgs.ca.gov/opsc">www.dgs.ca.gov/opsc</a>

District   County				Application	OPSC Date	Es	stimated State	Financial	Notification
Ross Valley	District	County	Site Name						
Los Banos Unified   Merced   New Middle   50/68755-00-009   12/23/14   \$ 1,480,009   \$ 1,000/2016   Manzanita Elementary   Butte   Manzanita Elementary   500/1600-0002   12/20/14   \$ 2,286,606   \$ 2,286,606   00/82/015   \$ Suphur Springs Union Elementary   Uentura   Driff Elementary   500/200-000   12/28/15   \$ 1,684,33   \$ - 11/5/20/18   \$ 1,164,33   \$ - 11/5/20/18   \$ - 11/5/20/18   \$ 1,164,33   \$ - 11/5/20/18   \$	Ross Valley	Marin	White Hill Middle		10/28/13	\$	3,231,322	\$ -	12/4/2017
Los Banos Unified   Merced   New Middle   50/68755-00-009   12/23/14   \$ 1,480,009   \$ 1,000/2016   Manzanita Elementary   Butte   Manzanita Elementary   500/1600-0002   12/20/14   \$ 2,286,606   \$ 2,286,606   00/82/015   \$ Suphur Springs Union Elementary   Uentura   Driff Elementary   500/200-000   12/28/15   \$ 1,684,33   \$ - 11/5/20/18   \$ 1,164,33   \$ - 11/5/20/18   \$ - 11/5/20/18   \$ 1,164,33   \$ - 11/5/20/18   \$	Island Union Elementary	Kings	Island Elementary			\$	5,935,897	\$ 5,935,897	
Manzanita Elementary							14,960,089	\$ -	10/8/2018
Owned Elementary	Manzanita Elementary	Butte	Manzanita Elementary	50/61499-00-002	12/30/14	\$			10/8/2018
Oxnard Elementary	Sulphur Springs Union Elementary	Los Angeles	Pinetree Community Elementary	50/65045-00-009	01/28/15	\$	4,144,353	\$ -	11/5/2018
Elik Grove Unified	Oxnard Elementary		Drifill Elementary	50/72538-00-012	02/09/15	\$	1,664,334	\$ -	11/5/2018
Femont Union High   Santa Clara   Homestead High   S069468-01-003   03/25/15   \$ 1,976,666   \$ 1,12/2019   Chaffey Joint Union High   San Bernardino   Sonta Femoral   Sonta	McFarland Unified	Kern	New Elementary	50/73908-00-010	02/23/15	\$	8,595,998	\$ -	11/5/2018
Chaffey Joint Union High   San Bernardino   Chaffey Joint Union High   San Bernardino   Santa Barbara   Sonta Barbara   Sont	Elk Grove Unified	Sacramento	Dillard Elementary	50/67314-00-044	03/23/15	\$	5,108,855	\$ -	1/2/2019
Chaffey Joint Union High   San Bernardino   Chaffey Joint Union High   Son Bernardino   Santa Barbara   Chaffey Joint Union High   Son Bernardino   Santa Barbara   Acquistapace   Son@120-00-018   04/10/15   \$ 1,764,277   \$ 1,22019   Santa Maria-Bonta   Santa Barbara   Acquistapace   Son@120-00-018   04/10/15   \$ 1,764,277   \$ 1,22019   Santa Maria-Bonta   Santa Barbara   Son@120-00-018   04/10/15   \$ 1,764,277   \$ 1,22019   Invine Unified   Orange   Portola Springs Elementary   Son7860-00-022   04/13/15   \$ 29,839,911   \$ 1,22019   Invine Unified   Orange   Portola Springs Elementary   Son7860-00-022   04/13/15   \$ 29,839,911   \$ 1,22019   Invine Unified   Orange   Beacon Park   Son7860-00-023   04/29/15   \$ 36,959,900   \$ 1,222019   Invine Unified   San Bernardino   Atta Loma High   Son7860-00-023   04/29/15   \$ 36,959,900   \$ 1,222019   Invine Union High   San Bernardino   Orange   Beacon Park   Son7860-00-023   04/29/15   \$ 36,959,900   \$ 1,222019   Invine Union High   San Bernardino   Orange   English Trails Middle   Son87862-00-019   Son7155   \$ 2,910,144   \$ 2,24/2019   Invine Union High   San Diego   Parlici Trails Middle   Son87862-00-019   Son8715   \$ 2,910,144   \$ 2,24/2019   Invine Unified   Orange   Invine Unified   Orange   Invine Unified   Orange   Northwood High (Culinary Arts)   Son78650-00-024   07/2215   \$ 168,978   \$ 168,978   24/2019   Invine Unified   Orange   Northwood High (Culinary Arts)   Son78650-00-024   07/2215   \$ 453,283   \$ 24/2019   Invine Unified   Orange   Creckside High (Culinary Arts)   Son86062-01-006   07/2215   \$ 453,283   \$ 24/2019   Solano County Office of Education   Solano   Armijo High   Son86062-01-006   07/2915   \$ 2,398,869   \$ 9,716,82   \$ 9,7	Fremont Union High	Santa Clara	Homestead High	50/69468-01-003	03/25/15	\$	1,976,666	\$ -	1/2/2019
Chaffey Joint Union High   San Bernardino   Eliwanda High   S00/67652-00-017   04/03/15   \$ 2,157,761   \$ . 1/2/2019   Santa Maria-Bonita   Santa Barbara   Acquistapaee   500/6912-00-018   04/10/15   \$ 3,887,345   . 1/2/2019   Irvine Unified   Orange   Portola Springs Elementary   50/6912-00-019   04/10/15   \$ 3,887,345   . 1/2/2019   Irvine Unified   Orange   Portola Springs Elementary   50/6912-00-010   04/12/15   \$ 3,887,345   . 1/2/2019   Irvine Unified   Orange   Beacon Park   50/76580-00-020   04/13/15   \$ 3,8959.900   \$ . 1/2/2019   Irvine Unified   Orange   Beacon Park   50/76580-00-020   04/22/15   \$ 5,703,458   \$ . 1/2/2019   Irvine Unified   Orange   Beacon Park   50/76580-00-020   04/22/15   \$ 5,703,458   \$ . 1/2/2019   Irvine Unified   Orange   Beacon Park   50/76580-00-020   04/22/15   \$ 5,6703,458   \$ . 1/2/2019   Irvine Unified   Orange   Beacon Park   50/76580-00-020   04/22/15   \$ 5,6703,458   \$ . 1/2/2019   Irvine Unified   Orange   Beacon Park   50/76580-00-018   05/07/15   \$ 2,694,334   \$ . 2/4/2019   Irvine Unified   San Dieago   Pacific Trails Middle   50/68346-00-004   05/09/15   \$ 2,694,334   \$ . 2/4/2019   Irvine Unified   Diagon   Pacific Trails Middle   50/68346-00-004   05/09/15   \$ 1,487,033   \$ . 2/4/2019   Irvine Unified   Diagon   Pacific Trails Middle   50/68346-00-004   05/09/15   \$ 1,487,033   \$ . 2/4/2019   Irvine Unified   Orange   Doug Seare Learning Center   50/865082-00-002   06/91/15   \$ 482,717   \$ . 1/2/2019   Irvine Unified   Orange   Creekside High (Culinary Arts)   50/76569-00-002   06/91/15   \$ 482,717   \$ . 1/2/2019   Irvine Unified   Orange   Creekside High (Culinary Arts)   50/76569-00-002   07/22/15   \$ 499,337   \$ . 2/4/2019   Irvine Unified   Orange   Creekside High (Culinary Arts)   50/76569-00-002   07/22/15   \$ 499,337   \$ . 2/4/2019   Irvine Unified   Orange   Creekside High (Culinary Arts)   50/76569-00-002   07/22/15   \$ . 499,337   \$ . 2/4/2019   Irvine Unified   Orange   Creekside High (Culinary Arts)   50/76569-00-002   07/22/15   \$ . 499,337   \$	Chaffey Joint Union High	San Bernardino	Rancho Cucamonga High	50/67652-00-016	04/03/15	\$	1,643,765	\$ -	1/2/2019
Santa Barbara   Formire Knust   50/69120-00-019   04/10/15   \$ 3,887,346   \$ - 1/2/2019   Irvine Unified   Orange   Portola Springs Elementary   50/65045-00-010   04/28/15   \$ 2,983,911   \$ - 1/2/2019   Irvine Unified   Orange   Santa Barbara   Valley View Elementary   50/65045-00-010   04/28/15   \$ 5,053,458   \$ - 1/2/2019   Irvine Unified   Orange   Seacon Park   50/73650-00-023   04/28/15   \$ 5,053,458   \$ - 1/2/2019   Irvine Unified   Orange   Seacon Park   50/73650-00-023   04/28/15   \$ 5,059,3458   \$ - 1/2/2019   Chaffey Joint Union High   San Bernardino   Ortano High   50/67652-00-018   05/07/15   \$ 2,949,434   \$ - 24/2019   Chaffey Joint Union High   San Bernardino   Ortano High   50/67652-00-019   05/07/15   \$ 2,949,434   \$ - 24/2019   San Diego   Drain High   50/67652-00-019   05/07/15   \$ 2,949,434   \$ - 24/2019   San Diego   Drain High   50/67662-00-019   05/07/15   \$ 2,949,434   \$ - 24/2019   San Diego   Pacific Trails Middle   50/68346-00-004   05/08/15   \$ 14,687,083   \$ - 24/2019   San Diego   Pacific Trails Middle   50/68346-00-004   05/08/15   \$ 14,687,083   \$ - 24/2019   San Diego   Pacific Trails Middle   50/68346-00-004   05/08/15   \$ 14,687,083   \$ - 24/2019   San Diego   Drain High   Cultinary Arts   50/65062-00-002   06/19/15   \$ 14,687,083   \$ - 24/2019   San Diego   Drain High   Cultinary Arts   50/65062-00-002   06/19/15   \$ 452,717   \$ 168,978   24/2019   San Diego   Drain High   Cultinary Arts   50/73650-00-024   07/22/15   \$ 449,337   \$ - 24/2019   Sapain High   San Mataco   Marile-Atherton High   50/69062-00-005   07/22/15   \$ 499,337   \$ - 24/2019   Sapain High   San Mataco   Marile-Atherton High   50/69062-00-006   07/22/15   \$ 499,337   \$ - 24/2019   Salar Barbara   San Marco Unified   San Diego   San Marco Unified   San Diego   San Marco Unified   San Diego   San Diego   San Diego   San Diego   San	Chaffey Joint Union High	San Bernardino		50/67652-00-017	04/03/15	\$	2,157,761	\$ -	1/2/2019
Irvine Unflied	Santa Maria-Bonita	Santa Barbara	Acquistapace	50/69120-00-018	04/10/15	\$	1,764,277	\$ -	1/2/2019
Sulpher Springs Union Elementary   Los Angeles   Valley View Elementary   50/85045-00-010   04/28/15   \$ 5,703,458   \$ - 1/22/019   Unione Unified   Orange   Beacon Park   50/73650-00-023   04/28/15   \$ 3,659,900   \$ - 1/22/019   Chaffey Joint Union High   San Bernardino   Alta Lorna High   50/67682-00-018   50/73/15   \$ 2,649,434   \$ - 2.4/2019   Chaffey Joint Union High   San Bernardino   Ontario High   50/67682-00-018   50/73/15   \$ 2,910,144   \$ - 2.4/2019   San Dieguto Union High   San Diego   Pacific Trails Middle   50/68346-00-004   05/08/15   \$ 14,687,083   \$ - 2.4/2019   San Dieguto Union High   San Diego   Pacific Trails Middle   50/68346-00-004   05/08/15   \$ 14,687,083   \$ - 2.4/2019   San Dieguto Union High   San Diego   Pacific Trails Middle   50/68346-00-004   05/08/15   \$ 14,687,083   \$ - 2.4/2019   San Dieguto Union High   San Diego   Pacific Trails Middle   50/68346-00-004   05/22/15   \$ 168,978   \$ 168,978   2.4/2019   Union Elementary   Fresno   Burrel Elementary   50/65050-002   00/19/15   \$ 452,771   \$ - 2.4/2019   Union Unified   Orange   Northwood High (Culinary Arts)   50/73650-00-02   07/22/15   \$ 453,283   \$ - 2.4/2019   Union Unified   Orange	Santa Maria-Bonita	Santa Barbara	Tommie Knust	50/69120-00-019	04/10/15	\$	3,887,345	\$ -	1/2/2019
Irvine Unified	Irvine Unified	Orange	Portola Springs Elementary	50/73650-00-022	04/13/15	\$		\$ -	1/2/2019
Irvine Unified	Sulpher Springs Union Elementary	Los Angeles	Valley View Elementary	50/65045-00-010	04/28/15	\$	5,703,458	\$ -	1/2/2019
Chaffey Joint Union High   San Bernardino   Alta Loma High   5007652-00-018   05/07/15   \$ 2,648-34  \$ - 24/2019   San Engrardino   Ontario High   San Bernardino   Ontario High   Solo7652-00-019   50/07/15   \$ 2,910.144   \$ - 24/2019   San Diegol   Pacific Trails Middle   50/086752-00-019   50/07/15   \$ 14,687.083   \$ - 24/2019   San Diegol   Pacific Trails Middle   50/086752-00-002   05/08/15   \$ 14,687.083   \$ - 24/2019   Surrel Union Elementary   Fresno   Burrel Elementary   50/62042-00-001   05/22/15   \$ 188,978   \$ 168,978   24/2019   Invine Unified   Orange   Northwood High (Culinary Arts)   50/07555-00-022   07/22/15   \$ 453,283   \$ - 24/2019   Invine Unified   Orange   Northwood High (Culinary Arts)   50/07555-00-024   07/22/15   \$ 453,283   \$ - 24/2019   Invine Unified   Orange   Creekside High (Culinary Arts)   50/07555-00-00-025   07/22/15   \$ 453,283   \$ - 24/2019   Invine Unified   Orange   Creekside High (Culinary Arts)   50/07555-00-00-025   07/22/15   \$ 453,283   \$ - 24/2019   Invine Unified   Orange   Creekside High (Culinary Arts)   50/07550-00-002   07/22/15   \$ 453,283   \$ - 24/2019   Invine Unified   Orange   San Mateo   Menlo-Atherton High   50/08962-01-006   07/22/15   \$ 2,396,850   \$ - 24/2019   Invine Unified   Orange   San Marcos Unifor   Solono   Armijo High   50/08967-00-009   07/30/15   \$ 1,072,281   \$ 1,072,281   24/2019   Palm Springs Unified   Riverside   Cielo Vista Charter   50/07/39-00-004   08/03/15   \$ 971,682   971,682   24/2019   Palm Springs Unified   Riverside   Cielo Vista Charter   50/07/39-10-004   08/03/15   \$ 19,776,228   \$ - 24/2019   Charter   50/07/39-10-004   08/03/15   \$ 19,776,228   \$ - 24/2019   Charter   50/07/39-10-004   08/03/15   \$ 19,776,228   \$ - 24/2019   Charter   50/07/39-10-004   08/03/15   \$ 1,305,662   \$ - 24/2019   Charter   50/07/39-10-004   08/0				50/73650-00-023	04/29/15	\$		\$ -	
Charfey Joint Union High   San Bernardino   Ontario High   So/67652-00-019   05/07/15   \$ 2,910,144   \$ - 2/4/2019   San Diegor   Pacific Trails Middle   50/68346-00-004   05/08/15   \$ 14,687,083   \$ - 2/4/2019   Burrel Union Elementary   Fresno   Burrel Elementary   50/62042-00-001   05/22/15   \$ 146,87,083   \$ - 2/4/2019   Elementary   Fresno   Burrel Elementary   50/62042-00-001   05/22/15   \$ 146,87,083   \$ - 2/4/2019   Temple City Unified   Corange   Northwood High (Culinary Arts)   50/73650-00-002   06/19/15   \$ 452,717   \$ - 2/4/2019   Irvine Unified   Orange   Northwood High (Culinary Arts)   50/73650-00-024   07/22/15   \$ 453,283   \$ - 2/4/2019   Irvine Unified   Orange   Creekside High (Culinary Arts)   50/73650-00-025   07/22/15   \$ 499,337   \$ - 2/4/2019   Irvine Unified   Orange   Creekside High (Culinary Arts)   50/73650-00-025   07/22/15   \$ 499,337   \$ - 2/4/2019   Irvine Unified   Orange   Creekside High (Culinary Arts)   50/73650-00-025   07/22/15   \$ 499,337   \$ - 2/4/2019   Alisal Union   Monterey   Bardin Elementary   50/65961-00-0025   07/22/15   \$ 499,337   \$ - 2/4/2019   Alisal Union   Monterey   Bardin Elementary   50/65961-00-009   07/30/15   \$ 1,072,281   \$ 1,072,281   2/4/2019   07/20/15   S 1/20/20/20/20/20/20/20/20/20/20/20/20/20/	Chaffey Joint Union High			50/67652-00-018					2/4/2019
San Dieguito Union High   San Diego   Pacific Trails Middle   50/68346-00-004   05/68/15   \$ 14,687,083   \$ - 2/4/2019	Chaffey Joint Union High	San Bernardino		50/67652-00-019		\$	2,910,144	\$ -	2/4/2019
Burrel Union Elementary		San Diego				\$			2/4/2019
Temple City Unified									
Invine Unified	Temple City Unified	Los Angeles		50/65052-00-002					
Invine Unified			Northwood High (Culinary Arts)						
Sequoia Union High   San Mateo   Menlo-Atherton High   50/69962-01-006   07/29/15   \$ 2,396,850   \$ - 2/4/2019     Alisal Union   Monterey   Bardin Elementary   50/65961-00-009   07/30/15   \$ 1,072,281   \$ 1,072,281   2/4/2019     Solano County Office of Education   Solano   Armijo High   50/10488-00-029   08/03/15   \$ 971,682   \$ 971,682   2/4/2019     Palm Springs Unified   Riverside   Cielo Vista Charter   50/67173-00-004   08/03/15   \$ 964,455   \$ - 2/4/2019     Son Marcos Unified   San Diego   Double Peak   50/73546-00-001   08/03/15   \$ 964,455   \$ - 2/4/2019     San Marcos Unified   San Diego   Double Peak   50/73546-00-001   08/03/15   \$ 34,823,016   \$ - 2/4/2019     Invine Unified   Orange   Jeffrey Trail Middle   50/73650-00-026   08/05/15   \$ 1,300,562   \$ - 2/4/2019     Invine Unified   Orange   Jeffrey Trail Middle   50/73650-00-027   08/05/15   \$ 1,300,562   \$ - 2/4/2019     Invine Unified   Orange   Cypress Village Elementary   50/73650-00-027   08/05/15   \$ 1,300,562   \$ - 2/4/2019     Santa Maria Joint Union High   Santa Barbara   Santa Maria High   50/63910-00-005   08/06/15   \$ 1,306,468   \$ - 2/4/2019     Downey Unified   Los Angeles   Warren High   50/63910-00-005   08/06/15   \$ 1,306,468   \$ - 2/4/2019     Merced City Elementary   Merced   Charles Wright Elementary   50/63571-00-012   08/17/15   \$ 1,000,107   \$ - 2/4/2019     Merced City Elementary   Merced   Charles Wright Elementary   50/65771-00-019   08/17/15   \$ 189,225   \$ - 2/4/2019     Merced City Elementary   Merced   Burbank Elementary   50/65771-00-019   08/17/15   \$ 378,450   \$ - 2/4/2019     Merced City Elementary   Merced   Burbank Elementary   50/65771-00-019   08/17/15   \$ 378,450   \$ - 2/4/2019     Merced City Elementary   Merced   Burbank Elementary   50/65771-00-019   08/17/15   \$ 378,450   \$ - 2/4/2019     Merced City Elementary   Merced   Rivera Elementary   50/65771-00-019   08/17/15   \$ 378,450   \$ - 2/4/2019     Merced City Elementary   Merced   Rivera Elementary   50/65771-00-019   08/17/15   \$ 378,450   \$ - 2/4/	Irvine Unified		Creekside High (Culinary Arts)	50/73650-00-025	07/22/15	\$			2/4/2019
Alisal Union   Monterey   Bardin Elementary   \$0065961-00-009   07/30/15   \$ 1,072,281   \$ 1,072,281   2/4/2019   Solano County Office of Education   Solano Armijo High   Sol/10488-00-029   08/03/15   \$ 971,682   \$ 971,682   2/4/2019   Palm Springs Unified   Riverside   Cielo Vista Charter   \$ 50/67173-00-004   08/03/15   \$ 964,455   \$ - 2/4/2019   Oxnard Union High   Ventura   Rancho Campana High   \$ 50/72546-00-001   08/03/15   \$ 19,776,228   \$ - 2/4/2019   San Diego   Double Peak   \$ 50/73650-00-015   08/03/15   \$ 19,776,228   \$ - 2/4/2019   Irvine Unified   Orange   Jeffrey Trail Middle   \$ 50/73650-00-026   08/05/15   \$ 1,149,226   \$ - 2/4/2019   Irvine Unified   Orange   Orange   Oypress Village Elementary   \$ 50/73650-00-027   08/05/15   \$ 1,300,562   \$ - 2/4/2019   Irvine Unified   Orange   Oypress Village Elementary   \$ 50/73650-00-027   08/05/15   \$ 1,300,562   \$ - 2/4/2019   Downey Unified   Los Angeles   Warren High   \$ 50/64451-00-012   08/02/15   \$ 904,943   \$ - 2/4/2019   Downey Unified   England High   \$ 50/64451-00-012   08/12/15   \$ 904,943   \$ - 2/4/2019   Eresno Unified   Fresno   Baird Middle   \$ 50/62766-00-030   08/17/15   \$ 1,600,107   \$ - 2/4/2019   Merced City Elementary   Merced   Charles Wright Elementary   \$ 50/65771-00-018   08/17/15   \$ 1,600,107   \$ - 2/4/2019   Merced City Elementary   Merced Burbank Elementary   \$ 50/65771-00-018   08/17/15   \$ 378,450   \$ - 2/4/2019   Merced City Elementary   Merced Burbank Elementary   \$ 50/65771-00-019   08/17/15   \$ 378,450   \$ - 2/4/2019   Sanger Unified   Fresno   Sanger High   \$ 50/65371-00-010   08/17/15   \$ 378,450   \$ - 2/4/2019   Sanger Unified   Fresno   Sanger High   \$ 50/65771-00-010   08/17/15   \$ 378,450   \$ - 2/4/2019   Sanger Unified   Fresno   Sanger High   \$ 50/65370-00-010   08/28/15   \$ 2,012,933   \$ - 2/4/2019   Sanger Unified   Fresno   Sanger High   \$ 50/65370-00-010   08/28/15   \$ 2,012,933   \$ - 2/4/2019   Sanger Unified   Fresno   Sanger High   \$ 50/65367-00-0010   08/28/15   \$ 2,012,933   \$ - 2/4/2019   Santa Mari	Seguoia Union High			50/69062-01-006					2/4/2019
Solano County Office of Education   Solano   Armijo High   50/10488-00-029   08/03/15   \$ 971,682   \$ 971,682   \$ 2/4/2019   Palm Springs Unified   Riverside   Cielo Vista Charter   50/67173-00-004   08/03/15   \$ 964,455   \$ - 2/4/2019   Son Marcos Unified   San Diego   Double Peak   50/72546-00-01   08/03/15   \$ 19,776,228   \$ - 2/4/2019   San Marcos Unified   San Diego   Double Peak   50/73791-00-015   08/03/15   \$ 34,823,016   \$ - 2/4/2019   Irvine Unified   Orange   Jeffrey Trail Middle   50/73650-00-026   08/05/15   \$ 1,49,226   \$ - 2/4/2019   Irvine Unified   Orange   Cypress Village Elemetnary   50/73650-00-027   08/05/15   \$ 1,305,662   \$ - 2/4/2019   Santa Maria Joint Union High   Santa Barbara   Santa Maria High   50/69310-00-005   08/06/15   \$ 1,305,662   \$ - 2/4/2019   Santa Maria Joint Union High   Santa Barbara   Santa Maria High   50/69310-00-005   08/06/15   \$ 1,396,468   \$ - 2/4/2019   Downey Unified   Los Angeles   Warren High   50/62461-00-012   08/12/15   \$ 904,943   \$ - 2/4/2019   Merced City Elementary   Merced   Charles Wright Elementary   50/65771-00-017   08/17/15   \$ 189,225   \$ - 2/4/2019   Merced City Elementary   Merced   John Muir Elementar   50/65771-00-018   08/17/15   \$ 400,829   \$ - 2/4/2019   Merced City Elementary   Merced   Rivera Elementary   50/65771-00-019   08/17/15   \$ 378,450   \$ - 2/4/2019   Merced City Elementary   Merced   Rivera Elementary   50/65771-00-019   08/17/15   \$ 5,328,632   \$ - 2/4/2019   Merced City Elementary   Merced   Rivera Elementary   50/65771-00-010   08/17/15   \$ 5,328,632   \$ - 2/4/2019   Merced City Elementary   Merced   Rivera Elementary   50/65771-00-010   08/17/15   \$ 5,328,632   \$ - 2/4/2019   Merced City Elementary   Merced   Rivera Elementary   50/65771-00-010   08/17/15   \$ 5,328,632   \$ - 2/4/2019   Merced City Elementary   Merced   Rivera Elementary   50/65771-00-010   08/17/15   \$ 5,328,632   \$ - 2/4/2019   Merced City Elementary   Merced   Rivera Elementary   50/66771-00-010   08/17/15   \$ 5,328,632   \$ - 2/4/2019   Merced City Ele	· •	Monterey	·						2/4/2019
Palm Springs Unified	Solano County Office of Education		Armijo High						
Oxnard Unión High						_			
San Marcos Unified   San Diego   Double Peak   50/73791-00-015   08/03/15   \$ 34,823,016   \$ - 2/4/2019     Irvine Unified   Orange   Jeffrey Trail Middle   50/73650-00-026   08/05/15   \$ 1,149,226   \$ - 2/4/2019     Santa Maria Joint Union High   Santa Barbara   Santa Maria High   50/6360-00-027   08/05/15   \$ 1,300,562   \$ - 2/4/2019     Santa Maria Joint Union High   Santa Barbara   Santa Maria High   50/69310-00-005   08/06/15   \$ 1,306,468   \$ - 2/4/2019     Downey Unified   Los Angeles   Warren High   50/64451-00-012   08/12/15   \$ 904,943   \$ - 2/4/2019     Fresno Unified   Fresno   Baird Middle   50/62166-00-030   08/71/15   \$ 1,600,107   \$ - 2/4/2019     Merced City Elementary   Merced   Charles Wright Elementary   50/65771-00-017   08/17/15   \$ 189,225   \$ - 2/4/2019     Merced City Elementary   Merced   John Muir Elementar   50/65771-00-018   08/17/15   \$ 400,829   \$ - 2/4/2019     Merced City Elementary   Merced   Burbank Elementary   50/65771-00-019   08/17/15   \$ 378,450   \$ - 2/4/2019     Merced City Elementary   Merced   Burbank Elementary   50/65771-00-019   08/17/15   \$ 378,640   \$ - 2/4/2019     Merced City Elementary   Merced   Burbank Elementary   50/65771-00-019   08/17/15   \$ 378,640   \$ - 2/4/2019     Merced City Elementary   Merced   Burbank Elementary   50/65771-00-019   08/17/15   \$ 378,373   \$ - 2/4/2019     Brawley Elementary   Imperial   Barbara Worth Junior High   50/63073-00-001   08/25/15   \$ 2,012,933   \$ - 2/4/2019     Brawley Elementary   Marin   The Cove   50/65367-00-001   08/28/15   \$ 1,545,351   \$ - 2/4/2019     Dehesa   San Diego   Dehesa Elementary   50/61176-00-005   09/18/15   \$ 1,391,882   \$ - 2/4/2019     Fremont Unified   Alameda   Azeveda (Joseph) Elementary   50/61176-00-006   09/18/15   \$ 1,391,882   \$ - 2/4/2019     Santa Barbara   Pioneer Valley High   50/66597-00-019   09/22/15   \$ 1,554,700   \$ - 2/4/2019     Newport-Mesa Unified   Orange   Newport Harbor High   50/66597-00-019   09/22/15   \$ 1,554,700   \$ - 2/4/2019     Newport-Mesa Unified   Orange   New		Ventura				\$			2/4/2019
Irvine Unified	San Marcos Unified	San Diego	Double Peak	50/73791-00-015		\$			2/4/2019
Irvine Unified			Jeffrey Trail Middle			\$			
Santa Maria Joint Union High         Santa Barbara         Santa Maria High         50/69310-00-005         08/06/15         \$ 1,396,468         \$ - 2/4/2019           Downey Unified         Los Angeles         Warren High         50/64451-00-012         08/12/15         \$ 904,943         \$ - 2/4/2019           Fresno Unified         Fresno         Baird Middle         50/62166-00-030         08/17/15         \$ 1,600,107         \$ - 2/4/2019           Merced City Elementary         Merced Unified         50/65771-00-017         08/17/15         \$ 189,225         \$ - 2/4/2019           Merced City Elementary         Merced John Muir Elementary         50/65771-00-018         08/17/15         \$ 400,829         \$ - 2/4/2019           Merced City Elementary         Merced Burbank Elementary         50/65771-00-019         08/17/15         \$ 400,829         \$ - 2/4/2019           Merced City Elementary         Merced Rivera Elementary         50/65771-00-020         08/17/15         \$ 378,450         \$ - 2/4/2019           Merced City Elementary         Merced Rivera Elementary         50/65771-00-020         08/17/15         \$ 5,328,632         \$ - 2/4/2019           Sanger Unified         Fresno         Sanger High         50/62414-00-015         08/19/15         \$ 978,373         \$ - 2/4/2019           Larkspur Elementary	Irvine Unified					\$			
Downey Unified	Santa Maria Joint Union High			50/69310-00-005		\$			2/4/2019
Fresno Unified         Fresno         Baird Middle         50/62166-00-030         08/17/15         \$ 1,600,107         \$ - 2/4/2019           Merced City Elementary         Merced         Charles Wright Elementary         50/65771-00-017         08/17/15         \$ 189,225         \$ - 2/4/2019           Merced City Elementary         Merced         John Muir Elementar         50/65771-00-018         08/17/15         \$ 400,829         \$ - 2/4/2019           Merced City Elementary         Merced         Burbank Elementary         50/65771-00-019         08/17/15         \$ 378,450         \$ - 2/4/2019           Merced City Elementary         Merced Rivera Elementary         50/65771-00-020         08/17/15         \$ 5,328,632         \$ - 2/4/2019           Sanger Unified         Fresno         Sanger High         50/65771-00-020         08/17/15         \$ 5,328,632         \$ - 2/4/2019           Brawley Elementary         Imperial         Barbara Worth Junior High         50/6571-00-001         08/19/15         \$ 978,373         \$ - 2/4/2019           Larkspur Elementary         Imperial         Barbara Worth Junior High         50/63073-00-001         08/25/15         \$ 2,012,933         \$ - 2/4/2019           Larkspur Elementary         Marin         The Cove         50/65367-00-001         08/25/15         \$ 2,012,933									
Merced City Elementary         Merced         Charles Wright Elementary         50/65771-00-017         08/17/15         \$ 189,225         \$ - 2/4/2019           Merced City Elementary         Merced         John Muir Elementar         50/65771-00-018         08/17/15         \$ 400,829         \$ - 2/4/2019           Merced City Elementary         Merced         Burbank Elementary         50/65771-00-019         08/17/15         \$ 378,450         \$ - 2/4/2019           Merced City Elementary         Merced         Rivera Elementary         50/65771-00-020         08/17/15         \$ 378,450         \$ - 2/4/2019           Merced City Elementary         Merced         Rivera Elementary         50/65771-00-020         08/17/15         \$ 378,450         \$ - 2/4/2019           Sanger Unified         Fresno         Sanger High         50/65771-00-020         08/17/15         \$ 5,328,632         \$ - 2/4/2019           Brawley Elementary         Imperial         Barbara Worth Junior High         50/652414-00-015         08/19/15         \$ 978,373         \$ - 2/4/2019           Larkspur Elementary         Imperial         Barbara Worth Junior High         50/63073-00-001         08/25/15         \$ 2,012,933         \$ - 2/4/2019           Larkspur Elementary         Marin         The Cove         50/65367-00-001         08/28/15				50/62166-00-030	08/17/15	\$	1,600,107	\$ -	2/4/2019
Merced City Elementary         Merced         John Muir Elementar         50/65771-00-018         08/17/15         \$ 400,829         \$ - 2/4/2019           Merced City Elementary         Merced Burbank Elementary         50/65771-00-019         08/17/15         \$ 378,450         \$ - 2/4/2019           Merced City Elementary         Merced Rivera Elementary         50/65771-00-020         08/17/15         \$ 5,328,632         \$ - 2/4/2019           Sanger Unified         Fresno         Sanger High         50/62414-00-015         08/19/15         \$ 978,373         \$ - 2/4/2019           Brawley Elementary         Imperial         Barbara Worth Junior High         50/63073-00-001         08/25/15         \$ 2,012,933         \$ - 2/4/2019           Larkspur Elementary         Marin         The Cove         50/63073-00-001         08/25/15         \$ 2,012,933         \$ - 2/4/2019           Dehesa         San Diego         Dehesa Elementary         50/63073-00-001         08/25/15         \$ 1,545,351         \$ - 2/4/2019           Premont Unified         Alameda         Azeveda (Joseph) Elementary         50/68049-00-001         08/31/15         \$ 2,450,571         \$ - 2/4/2019           Fremont Unified         Alameda         Azeveda (Joseph) Elementary         50/61176-00-005         09/18/15         1,352,221         \$ - 2/4/2019<	Merced City Elementary		Charles Wright Elementary	50/65771-00-017					2/4/2019
Merced City Elementary         Merced City Elementary         50/65771-00-019         08/17/15         \$ 378,450         \$ - 2/4/2019           Merced City Elementary         Merced City Elementary         50/65771-00-020         08/17/15         \$ 5,328,632         \$ - 2/4/2019           Sanger Unified         Fresno         Sanger High         50/62414-00-015         08/19/15         \$ 978,373         \$ - 2/4/2019           Brawley Elementary         Imperial         Barbara Worth Junior High         50/63073-00-001         08/25/15         \$ 2,012,933         \$ - 2/4/2019           Larkspur Elementary         Marin         The Cove         50/65367-00-001         08/28/15         \$ 1,545,351         \$ - 2/4/2019           Dehesa         San Diego         Dehesa Elementary         50/68049-00-001         08/28/15         \$ 2,450,571         \$ - 2/4/2019           Fremont Unified         Alameda         Azeveda (Joseph) Elementary         50/68049-00-001         08/31/15         \$ 2,450,571         \$ - 2/4/2019           Fremont Unified         Alameda         Mattos (John G.) Elementary         50/61176-00-005         09/18/15         \$ 1,391,882         \$ - 2/4/2019           Santa Maria Joint Union High         Santa Barbara         Pioneer Valley High         50/69310-00-006         09/18/15         \$ 1,354,700         \$						_			
Merced City Elementary         50/65771-00-020         08/17/15         \$ 5,328,632         \$ -         2/4/2019           Sanger Unified         Fresno         Sanger High         50/62414-00-015         08/19/15         \$ 978,373         \$ -         2/4/2019           Brawley Elementary         Imperial         Barbara Worth Junior High         50/63073-00-001         08/25/15         \$ 2,012,933         \$ -         2/4/2019           Larkspur Elementary         Marin         The Cove         50/65367-00-001         08/28/15         \$ 1,545,351         \$ -         2/4/2019           Dehesa         San Diego         Dehesa Elementary         50/68049-00-001         08/31/15         \$ 2,450,571         \$ -         2/4/2019           Fremont Unified         Alameda         Azeveda (Joseph) Elementary         50/61176-00-005         09/18/15         \$ 1,352,221         \$ -         2/4/2019           Fremont Unified         Alameda         Mattos (John G.) Elementary         50/61176-00-006         09/18/15         \$ 1,391,882         \$ -         2/4/2019           Santa Maria Joint Union High         Santa Barbara         Pioneer Valley High         50/69310-00-006         09/18/15         \$ 3,300,368         \$ -         2/4/2019           Clovis Unified         Fresno         Temperance Clin	Merced City Elementary	Merced	Burbank Elementary	50/65771-00-019	08/17/15	\$			2/4/2019
Sanger Unified         Fresno         Sanger High         50/62414-00-015         08/19/15         \$ 978,373         \$ - 2/4/2019           Brawley Elementary         Imperial         Barbara Worth Junior High         50/63073-00-001         08/25/15         \$ 2,012,933         \$ - 2/4/2019           Larkspur Elementary         Marin         The Cove         50/65367-00-001         08/28/15         \$ 1,545,351         \$ - 2/4/2019           Dehesa         San Diego         Dehesa Elementary         50/68049-00-001         08/31/15         \$ 2,450,571         \$ - 2/4/2019           Fremont Unified         Alameda         Azeveda (Joseph) Elementary         50/61176-00-005         09/18/15         \$ 1,352,221         \$ - 2/4/2019           Fremont Unified         Alameda         Mattos (John G.) Elementary         50/61176-00-006         09/18/15         \$ 1,391,882         \$ - 2/4/2019           Santa Maria Joint Union High         Santa Barbara         Pioneer Valley High         50/69310-00-006         09/18/15         \$ 3,300,368         \$ - 2/4/2019           Clovis Unified         Fresno         Temperance Clinton Elementary         50/62117-00-021         09/22/15         \$ 11,554,700         \$ - 2/4/2019           Newport-Mesa Unified         Orange         Newport Harbor High         50/66597-00-019         09/22/15 <td></td> <td>Merced</td> <td></td> <td></td> <td></td> <td></td> <td></td> <td></td> <td></td>		Merced							
Brawley Elementary         Imperial         Barbara Worth Junior High         50/63073-00-001         08/25/15         \$ 2,012,933         \$ - 2/4/2019           Larkspur Elementary         Marin         The Cove         50/65367-00-001         08/28/15         \$ 1,545,351         \$ - 2/4/2019           Dehesa         San Diego         Dehesa Elementary         50/68049-00-001         08/31/15         \$ 2,450,571         \$ - 2/4/2019           Fremont Unified         Alameda         Azeveda (Joseph) Elementary         50/61176-00-005         09/18/15         \$ 1,352,221         \$ - 2/4/2019           Fremont Unified         Alameda         Mattos (John G.) Elementary         50/61176-00-006         09/18/15         \$ 1,391,882         \$ - 2/4/2019           Santa Maria Joint Union High         Santa Barbara         Pioneer Valley High         50/69310-00-006         09/18/15         \$ 3,300,368         \$ - 2/4/2019           Clovis Unified         Fresno         Temperance Clinton Elementary         50/62117-00-021         09/22/15         \$ 11,554,700         \$ - 2/4/2019           Newport-Mesa Unified         Orange         Newport Harbor High         50/66597-00-019         09/22/15         \$ 2,006,783         \$ - 2/4/2019			·						
Larkspur Elementary         Marin         The Cove         50/65367-00-001         08/28/15         \$ 1,545,351         \$ - 2/4/2019           Dehesa         San Diego         Dehesa Elementary         50/68049-00-001         08/31/15         \$ 2,450,571         \$ - 2/4/2019           Fremont Unified         Alameda         Azeveda (Joseph) Elementary         50/61176-00-005         09/18/15         \$ 1,352,221         \$ - 2/4/2019           Fremont Unified         Alameda         Mattos (John G.) Elementary         50/61176-00-006         09/18/15         \$ 1,391,882         \$ - 2/4/2019           Santa Maria Joint Union High         Santa Barbara         Pioneer Valley High         50/69310-00-006         09/18/15         \$ 3,300,368         \$ - 2/4/2019           Clovis Unified         Fresno         Temperance Clinton Elementary         50/62117-00-021         09/22/15         \$ 11,554,700         \$ - 2/4/2019           Newport-Mesa Unified         Orange         Newport Harbor High         50/66597-00-019         09/22/15         \$ 2,006,783         \$ - 2/4/2019									
Dehesa         San Diego         Dehesa Elementary         50/68049-00-001         08/31/15         \$ 2,450,571         \$ - 2/4/2019           Fremont Unified         Alameda         Azeveda (Joseph) Elementary         50/61176-00-005         09/18/15         \$ 1,352,221         \$ - 2/4/2019           Fremont Unified         Alameda         Mattos (John G.) Elementary         50/61176-00-006         09/18/15         \$ 1,391,882         \$ - 2/4/2019           Santa Maria Joint Union High         Santa Barbara         Pioneer Valley High         50/69310-00-006         09/18/15         \$ 3,300,368         \$ - 2/4/2019           Clovis Unified         Fresno         Temperance Clinton Elementary         50/62117-00-021         09/22/15         \$ 11,554,700         \$ - 2/4/2019           Newport-Mesa Unified         Orange         Newport Harbor High         50/66597-00-019         09/22/15         \$ 2,006,783         \$ - 2/4/2019									
Fremont Unified         Alameda         Azeveda (Joseph) Elementary         50/61176-00-005         09/18/15         \$ 1,352,221         \$ - 2/4/2019           Fremont Unified         Alameda         Mattos (John G.) Elementary         50/61176-00-006         09/18/15         \$ 1,391,882         \$ - 2/4/2019           Santa Maria Joint Union High         Santa Barbara         Pioneer Valley High         50/69310-00-006         09/18/15         \$ 3,300,368         \$ - 2/4/2019           Clovis Unified         Fresno         Temperance Clinton Elementary         50/62117-00-021         09/22/15         \$ 11,554,700         \$ - 2/4/2019           Newport-Mesa Unified         Orange         Newport Harbor High         50/66597-00-019         09/22/15         \$ 2,006,783         \$ - 2/4/2019		San Diego							
Fremont Unified         Alameda         Mattos (John G.) Elementary         50/61176-00-006         09/18/15         \$ 1,391,882         \$ - 2/4/2019           Santa Maria Joint Union High         Santa Barbara         Pioneer Valley High         50/69310-00-006         09/18/15         \$ 3,300,368         \$ - 2/4/2019           Clovis Unified         Fresno         Temperance Clinton Elementary         50/62117-00-021         09/22/15         \$ 11,554,700         \$ - 2/4/2019           Newport-Mesa Unified         Orange         Newport Harbor High         50/66597-00-019         09/22/15         \$ 2,006,783         \$ - 2/4/2019									
Santa Maria Joint Union High         Santa Barbara         Pioneer Valley High         50/69310-00-006         09/18/15         \$ 3,300,368         \$ -         2/4/2019           Clovis Unified         Fresno         Temperance Clinton Elementary         50/62117-00-021         09/22/15         \$ 11,554,700         \$ -         2/4/2019           Newport-Mesa Unified         Orange         Newport Harbor High         50/66597-00-019         09/22/15         \$ 2,006,783         \$ -         2/4/2019									
Clovis Unified         Fresno         Temperance Clinton Elementary         50/62117-00-021         09/22/15         \$ 11,554,700         \$ - 2/4/2019           Newport-Mesa Unified         Orange         Newport Harbor High         50/66597-00-019         09/22/15         \$ 2,006,783         \$ - 2/4/2019									
Newport-Mesa Unified         Orange         Newport Harbor High         50/66597-00-019         09/22/15         \$ 2,006,783         \$ -         2/4/2019	9								
						_			

		- Workload as of Febru	Application	OPSC Date	Fst	imated State	Financial	Notification
District	County	Site Name	Number	Received		Grant (a)	Hardship (b)	Occurred**
Grossmont Union High	San Diego	Monte Vista High	50/68130-12-007	10/01/15	\$	2,497,982		2/4/2019
Riverdale Joint Unified	Fresno	Riverdale High	50/75408-00-001	10/01/15	\$	1,916,025	\$ -	2/4/2019
Sanger Unified	Fresno	Madison Elementary	50/62414-00-016	10/05/15	\$	1,117,400		2/4/2019
Ventura County Office Of Education	Ventura	Gateway Community	50/10561-00-004	10/09/15	\$	621,901	\$ 621,901	2/4/2019
Shiloh Elementary	Stanislaus	Shiloh Elementary	50/71274-00-001	10/19/15	\$	2,637,229	\$ 2,637,229	2/4/2019
Fremont Unified	Alameda	Irvington High	50/61176-00-007	10/29/15	\$	4,926,653	\$ -	2/4/2019
Grossmont Union High	San Diego	Valhala High	50/68130-12-008		\$	3,858,896	\$ -	2/4/2019
Chico Unified	Butte	Marsh (Harry M.) Junior High	50/61424-00-004		\$	1,359,460		2/4/2019
Chico Unified	Butte	Marsh (Harry M.) Junior High	50/61424-00-005	10/30/15	\$	779,623	\$ -	2/4/2019
Chico Unified	Butte	Chico Junior High	50/61424-00-006	10/30/15	\$	1,349,660	\$ -	2/4/2019
Salinas Union High	Monterey	New High #5	50/66159-00-006	10/30/15	\$	29,477,632		2/4/2019
Palm Springs Unified	Riverside	Raymond Cree Middle	50/67173-00-005	10/30/15	\$	2,932,202		2/4/2019
Elk Grove Unified	Sacramento	Anatolia II Elementary	50/67314-00-045	10/30/15	\$	11,103,115		2/4/2019
Orange County Office of Education	Orange	Community School #9	50/10306-00-019		\$	8,467,056		2/4/2019
Grossmont Union High	San Diego	Granite Hills High	50/68130-12-009	11/02/15	\$	2,051,438		2/4/2019
Centinela Valley Union High	Los Angeles	Lawndale High	50/64352-00-005	11/13/15	\$	4,589,460		2/4/2019
Sundale Union Elementary	Tulare	Sundale Elementary	50/72173-00-006	11/20/15	\$	655,814	\$ 655,814	2/4/2019
Oak Valley Union Elementary	Tulare	Oak Valley Elementary	50/72017-00-005	12/01/15	\$	154,982		2/4/2019
Rocklin Unified	Placer	Granite Oaks Middle	50/75085-00-013	12/29/15	\$	3,481,565		2/4/2019
Roseville City Elementary	Placer	W-70 Elementary	50/66910-00-014		\$	9,632,057		2/4/2019
Raisin City Elementary	Fresno	Raisin City Elementary	50/62380-00-001		\$	3,535,707		2/4/2019
Visalia Unified	Tulare	New Visalia Middle	50/72256-00-029	03/29/16	\$	15,096,058		2/4/2019
Porterville Unified	Tulare	Belleview Elementary	50/75523-00-007	03/29/16	\$	3,236,061		2/4/2019
Sequoia Union High	San Mateo	Sequoia High	50/69062-00-014	04/05/16	\$	453,283		2/4/2019
Sequoia Union High	San Mateo	Carlmont High	50/69062-00-015	04/06/16	\$	5,162,761		2/4/2019
Clay Joint Elementary	Fresno	Clay Elementary	50/62109-00-002	04/11/16	\$	28,870		2/4/2019
Natomas Unified	Sacramento	Natomas Star Academy Charter	50/75283-00-015	04/12/16	\$	8,792,567	\$ -	2/4/2019
San Ramon Valley Unified	Contra Costa	Dougherty Valley High	50/61804-00-041	04/14/16	\$	4,048,034	<u>'</u>	2/4/2019
Sanger Unified	Fresno	John Wash	50/62414-00-017	04/25/16	\$	2,221,535		2/4/2019
Downey Unified	Los Angeles	Warren High	50/64451-00-013	04/25/16	\$	1,390,932		2/4/2019
San Ramon Valley Unified	Contra Costa	Bella Vista Elementary	50/61804-00-040	05/06/16	\$		\$ -	2/4/2019
Chaffey Joint Union High	San Bernardino	Chaffey High	50/67652-00-020	05/12/16	\$	13,256,842		2/4/2019
Irvine Unified	Orange	Portola Springs Elementary	50/73650-00-028	06/01/16	\$	1,421,676		2/4/2019
Santa Rita Union Elementary	Monterey	Kantro K-8 Site	50/66191-00-008	06/02/16	\$	1,110,400		2/4/2019
Santa Rita Union Elementary	Monterey	Sbrana K-5 Site	50/66191-00-009		\$	721,760		2/4/2019
Sequoia Union High	San Mateo	Sequoia High	50/69062-00-016		\$	6,806,310		2/4/2019
Santa Rita Union Elementary	Monterey	Bolsa Knolls Middle	50/66191-00-010	07/01/16	\$	1,806,969		2/4/2019
Sequoia Union High	San Mateo	Menlo-Atherton High	50/69062-01-007	07/14/16	\$	5,589,541	\$ -	2/4/2019
Alisal Union	Monterey	Frank Paul Elementary	50/65961-00-010	07/18/16	\$	3,651,342		2/4/2019
Atwater Elementary	Merced	Thomas Olaeta Elementary	50/65631-00-003	07/22/16	\$	294,744		2/4/2019
Atwater Elementary	Merced	Shaffer Elementary	50/65631-00-004	07/22/16	\$	315,430		2/4/2019
Elk Grove Unified	Sacramento	Laguna Ridge North Elementary	50/67314-00-046	07/22/16	\$	14,169,483		2/4/2019
Bonsall Unified	San Diego	Norman L. Sullivan Middle	50/76851-00-001	07/22/16	\$	3,649,982	\$ -	2/4/2019
William S. Hart Union High	Los Angeles	Canyon High	50/65136-00-011	07/25/16	\$		\$ -	2/4/2019
Fresno Unified	Fresno	Figarden Elementary	50/62166-00-031	07/27/16	\$	5,565,448		2/4/2019
Irvine Unified	Orange	Cypress Village Elementary	50/73650-00-029	08/01/16	\$	876,147		2/4/2019
Irvine Unified	Orange	PA 5B Elementary	50/73650-00-030	08/01/16	\$	49,184,798	\$ -	2/4/2019
Temple City Unified	Los Angeles	Temple City High	50/65052-00-003	08/02/16	\$	4,985,620	\$ -	2/4/2019

			Application	OPSC Date	Es	stimated State	Financial	Notification
District	County	Site Name	Number	Received		Grant (a)	Hardship (b)	Occurred**
Palm Springs Unified	Riverside	Katherine Finchy Elementary	50/67173-00-006	08/03/16	\$	419,780		2/4/2019
Palm Springs Unified	Riverside	Landau Elementary	50/67173-00-007		\$	1,735,747		2/4/2019
Palm Springs Unified	Riverside	Rio Vista Elementary	50/67173-00-008	08/03/16	\$	319,070	\$ -	2/4/2019
Palm Springs Unified	Riverside	Sunny Sands Elementary	50/67173-00-009	08/03/16	\$	773,042		2/4/2019
Palm Springs Unified	Riverside	Cabot Yerxa Elementary	50/67173-00-010	08/03/16	\$	356,574	\$ -	2/4/2019
Palm Springs Unified	Riverside	Cathedral City Elementary	50/67173-00-011	08/03/16	\$	695,316	\$ -	2/4/2019
Palm Springs Unified	Riverside	Bella Vista Elementary	50/67173-00-012	08/03/16	\$	531,104	\$ -	2/4/2019
Perris Elementary	Riverside	Clearwater Elementary	50/67199-00-012	08/05/16	\$	13,608,405	\$ -	2/4/2019
Bakersfield City Elementary	Kern	Voorhies Elementary	50/63321-00-030	08/11/16	\$	3,229,377	\$ -	2/4/2019
Azusa Unified	Los Angeles	Ellington (Alice M.) Elementary	50/64279-00-001	08/11/16	\$	70,113	\$ -	2/4/2019
Fairfield-Suisun Unified	Solano	Public Safety Academy	50/70540-00-026	08/11/16	\$	1,885,017		2/4/2019
Palm Springs Unified	Riverside	Two Bunch Palms Elementary	50/67173-00-013	08/12/16	\$	334,328	\$ -	3/5/2019
Panama-Buena Vista Union	Kern	Sing Lum Elementary	50/63362-00-040	08/15/16	\$	8,988,375		3/5/2019
Etiwanda Elementary	San Bernardino	Elementary #13	50/67702-00-015	08/15/16	\$	15,179,007		3/5/2019
Guadalupe Union Elementary	Santa Barbara	New Middle	50/69203-00-001	08/15/16	\$	9,470,146	\$ 9,470,146	3/5/2019
Natomas Unified	Sacramento	Bannon Creek Elementary	50/75283-00-016	08/16/16	\$	5,341,955		3/5/2019
Burlingame	San Mateo	Burlingame Intermediate	50/68882-00-003	08/18/16	\$	4,337,469		3/5/2019
Burlingame	San Mateo	Hoover Elementary	50/68882-00-004	08/18/16	\$	5,995,695	\$ -	3/5/2019
Riverside Unified	Riverside	Riverside STEM Academy	50/67215-00-026	08/24/16	\$	452,717		3/5/2019
Riverside Unified	Riverside	Jefferson Elementary	50/67215-00-027	08/24/16	\$	311,237		3/5/2019
Riverside Unified	Riverside	Castle View Elementary	50/67215-00-028	08/24/16	\$	311,237		3/5/2019
Fremont Unified	Alameda	Warm Springs Elementary	50/61176-00-008	08/29/16	\$	4,143,412		3/5/2019
Liberty Union High	Contra Costa	Liberty High	50/61721-00-006	09/14/16	\$	2,748,797		3/5/2019
Whittier City Elementary	Los Angeles	Wallen L. Andrews Elementary	50/65110-00-009	09/15/16	\$	2,325,066		3/5/2019
Whittier City Elementary	Los Angeles	Phelan (Daniel) Elementary	50/65110-00-010	09/16/16	\$	680,996		3/5/2019
Kerman Unified	Fresno	Kerman Middle	50/73999-00-008	09/21/16	\$	296,785		3/5/2019
Madera Unified	Madera	New K-6 Elementary	50/65243-00-010	09/29/16	\$	11,445,005		3/5/2019
Capistrano Unified	Orange	San Clemente High	50/66464-00-020	10/25/16	\$	8,592,144		3/5/2019
Capistrano Unified	Orange	San Juan Hills High	50/66464-00-021	10/25/16	\$	8,115,189		3/5/2019
Pioneer Union Elementary	Kings	Pioneer Elementary	50/63990-00-003	10/26/16	\$	4,337,647		0.0.00
Merced City Elementary	Merced	Peterson Elementary	50/65771-00-021	10/26/16	\$	713,510		
Bayshore Elementary	San Mateo	Bayshore Elementary	50/68858-00-001	10/26/16	\$	2,660,831		
Los Banos Unified	Merced	Mercey Springs Elementary	50/65755-00-010	10/27/16	\$	4,733,373		
Chaffey Joint Union High	San Bernardino	Rancho Cucamonga High	50/67652-00-021	10/27/16	\$	1,619,213		
Fresno Unified	Fresno	Turner Elementary	50/62166-00-032	10/28/16	\$	2,681,414		
Sanger Unified	Fresno	Sanger Academy Charter	50/62414-00-018	10/28/16	\$	1,519,111	<del>\$</del> -	
Manteca Unified	San Joaquin	Shasta Elementary	50/68593-00-024	10/28/16	\$	2,210,445		
Manteca Unified	San Joaquin	Lathrop Elementary	50/68593-00-025	10/28/16	\$	2,782,724		
Manteca Unified	San Joaquin	Sequoia Elementary	50/68593-00-026		\$	2,302,306		
Central Union High	Imperial	Phoenix Rising High	50/63115-00-001		\$	469,996		
Heber Elementary	Imperial	Dogwood Elementary	50/63131-00-005	10/31/16	\$	1,938,209		
Sequoia Union High	San Mateo	Menlo-Atherton High	50/69062-00-017	10/31/16	\$	3,032,044		
Ceres Unified	Stanislaus	Ceres High	50/71043-00-033	10/31/16	\$	1,529,877		
Windsor Unified	Sonoma	Windsor Oaks Academy	50/75358-00-016	10/31/16	\$	2,167,755		
Dinuba Unified	Tulare	New High	50/75531-00-006	10/31/16	\$	5,179,575		
Lancaster Elementary	Los Angeles	Endeavour Middle	50/64667-00-010		\$	1,402,297		
Tipton Elementary	Tulare	Tipton Elementary	50/72215-00-010	11/01/16	\$	2,548,113		$\vdash$
Long Beach Unified	Los Angeles	Browning High	50/64725-00-019		\$	14,094,276		$\vdash$
Long Death Offiner	Lus Aligeles	וואסוסון אווואטום wrining r iigir	1 30/04/23-00-019	12/12/10	Ψ	14,034,270	Ψ -	

			Application	OPSC Date	Es	stimated State	Financial	Notification
District	County	Site Name	Number	Received		Grant (a)	Hardship (b)	Occurred**
Santa Maria-Bonita	Santa Barbara	Ida Redmond Taylor Elementary	50/69120-00-020		\$	1,732,224		
Santa Maria-Bonita	Santa Barbara	Liberty Elementary	50/69120-00-021		\$	1,732,224		
William S. Hart Union High	Los Angeles	Castaic High	50/65136-00-012	12/29/16	\$	64,405,723	\$ -	
Folsom-Cordova Unified	Sacramento	Sundahl (Carl H.) Elementary	50/67330-21-009	01/06/17	\$	6,088,796	\$ -	
Greenfield Union Elementary	Monterey	Apple Avenue Elementary	50/66035-00-002	01/07/17	\$	2,345,428		
Corcoran Joint Unified	Kings	John Muir Middle	50/63891-00-001	01/13/17	\$	750,830	\$ -	
Natomas Unified	Sacramento	Westlake K-8 Charter	50/75283-00-017	01/13/17	\$	17,136,100	\$ -	
Perris Union High	Riverside	High School #4	50/67207-00-010	01/19/17	\$	51,487,315	\$ -	
Pacific Elementary	Santa Cruz	Pacific Elementary	50/69781-00-001	01/20/17	\$	111,040	\$ 111,040	
Pacific Elementary	Santa Cruz	Pacific Elementary	50/69781-00-002	01/20/17	\$	111,040	\$ 111,040	
Arvin Union Elementary	Kern	Sierra Vista Elementary	50/63313-00-003	01/26/17	\$	3,734,020	\$ -	
Visalia Unified	Tulare	Riverway Elementary	50/72256-00-030	01/26/17	\$	11,114,715		
Natomas Unified	Sacramento	Heron Elementary	50/75283-00-018	02/03/17	\$	3,124,919		
Natomas Unified	Sacramento	Discovery High	50/75283-00-019		\$	518,124		
Pomona Unified	Los Angeles	Philadelphia Elementary	50/64907-00-032	02/06/17	\$	2,330,783	\$ -	
Corcoran Joint Unified	Kings	Mark Twain Elementary	50/63891-00-002		\$	1,327,950		
Los Molinos Unified	Tehama	Los Molinos Elementary	50/71571-00-001		\$	553,824		
Stockton Unified	San Joaquin	El Dorado Elementary	50/68676-04-002		\$	423,811	\$ -	
Sequoia Union Elementary	Tulare	Sequoia Elementary	50/72116-00-002		\$	427,885		
Jurupa Unified	Riverside	New K-8 School #5	50/67090-00-012		\$	15,507,131		
William S. Hart Union High	Los Angeles	Saugus High	50/65136-00-013		\$	1,505,563		
Buena Vista Elementary	Tulare	Buena Vista Elementary	50/71829-00-003		\$	2,966,043		
Capistrano Unified	Orange	Esencia K-8	50/66464-00-022		\$	35,047,431		
Scotts Valley Unified	Santa Cruz	Scotts Valley Middle	50/75432-00-001		\$	5,317,001		
Downey Unified	Los Angeles	Stauffer Middle	50/64451-00-014		\$	2,784,640		
Elk Grove Unified	Sacramento	East Franklin Elementary	50/67314-00-047		\$	14,783,137		
Chula Vista Elementary	San Diego	Saburo Muraoka Elementary	50/68023-00-012		\$	17,912,631		
Capistrano Unified	Orange	Tesoro High	50/66464-00-023		\$	7,841,392		
Brittan Elementary	Sutter	Brittan Elementary	50/71357-00-002		\$	4,097,432	\$ 4,097,432	
Downey Unified	Los Angeles	Stauffer Middle	50/64451-00-015		\$	2,332,553		
Kern High	Kern	Foothill High	50/63529-00-009		\$	968,944		
Los Angeles Unified	Los Angeles	Rise Kohyang Middle	54/64733-00-103		\$	14,500,000		
Lammersville Joint Unified	San Joaquin	Peter Hansen Elementary	50/76760-00-007		\$	11,873,345		
Ackerman Elementary	Placer	Bowman Elemenary	50/66761-00-003		\$	1,068,193		
Standard Elementary	Kern	Standard Middle	50/63792-00-002		\$	2,065,579		
Farmersville Unified	Tulare	Farmersville High	50/75325-00-008		\$	1,926,790		
Imperial Unified	Imperial	Cross Elementary	50/63164-00-006		\$	11,889,879		
Palm Springs Unified		Agua Caliente Elementary	50/67173-00-014		\$	4,873,871		
Pierce Joint Unified	Riverside Colusa	Pierce High	50/61614-00-004		\$	1,480,857		
		Sunnyslope Elementary			_	2,722,065		
Jurupa Unified	Riverside		50/67090-00-013		\$			
Oxnard Elementary	Ventura	Lemonwood Elementary	50/72538-00-013	07/19/17	\$	12,225,183		
Sacramento County Office of Education	Sacramento	New Community School	50/10348-00-003	07/25/17	\$	404,846		
Dublin Unified	Alameda	Dougherty Elementary	50/75093-00-011	07/28/17	\$	1,998,741		
Poway Unified	San Diego	Stone Ranch Elementary	50/68296-00-022		\$	6,508,805		
Riverside Unified	Riverside	John F. Kennedy Elementary	50/67215-00-029		\$	315,887		
Riverside Unified	Riverside	Emerson Elementary	50/67215-00-030		\$	315,887		
Chawanakee Unified	Madera	Hillside Elementary	50/75606-00-002		\$	12,565,858		
Menifee Union Elementary	Riverside	Elementary School #10	50/67116-00-014	08/03/17	\$	14,544,346	\$ -	

District County Site Name	Applic		stimated State	Financial	Notification
	Num		Grant (a)	Hardship (b)	Occurred**
Sequoia Union High San Mateo Redwood High	50/69062		\$ 2,218,255		
Irvine Unified Orange Portola Springs Ele			\$ 948,994		
Dublin Unified Alameda Cottonwood Creek	Elementary 50/75093	-00-012 08/07/17	\$ 22,789,083	\$ -	
Corona-Norco Unified Riverside Augustine Ramirez	Intermediate 50/67033	-00-040 08/08/17	\$ 1,009,935	\$ -	
William S. Hart Union High Los Angeles Placerita Junior High	h 50/65136	-00-014 08/09/17	\$ 2,890,803	\$ -	
Alisal Union Monterey Fremont Elementa	y 50/65961	-00-011 08/10/17	\$ 7,231,447	\$ -	
Hesperia Unified San Bernardino Maple Elementary	50/75044		\$ 648,182		
Murrieta Valley Unified Riverside Vista Murrieta High	50/75200	-00-024 08/11/17	\$ 5,794,403		
Porterville Unified Tulare Porterville High	50/75523	-00-008 08/11/17	\$ 906,565	\$ -	
Porterville Unified Tulare Monache High	50/75523	-00-009 08/11/17	\$ 2,525,778	\$ -	
Lamont Elementary Kern Myrtle Avenue Elementary	nentary 50/63560	-00-001 08/14/17	\$ 248,990	\$ -	
Western Placer Unified Placer Lincoln High	50/66951	-00-009 08/14/17	\$ 2,965,340	\$ -	
Sanger Unified Fresno Ronald W. Reagar		-00-019 08/15/17	\$ 576,555	\$ -	
Sanger Unified Fresno Sequoia Elemental	50/62414	-00-020 08/15/17	\$ 972,351	\$ -	
Sanger Unified Fresno Washington Acade	mic Middle 50/62414	-00-021 08/15/17	\$ 83,348	\$ -	
Bakersfield City Elementary Kern Voorhies Elementa		-00-031 08/15/17	\$ 1,330,267		
Escondido Union Elementary San Diego Mission Middle	50/68098	-00-007 08/15/17	\$ 3,500,559		
Old Adobe Union Elementary Sonoma Loma Vista Immers	ion Academy 50/70847	-00-003 08/15/17	\$ 1,363,324		
Natomas Unified Sacramento Natomas Park Eler	i		\$ 3,086,656		
Martinez Unified Contra Costa Alhambra Senior H			\$ 2,742,337		
Escondido Union San Diego Quantum Academy	50/68098		\$ 1,410,545		
Fremont Unified Alameda Brookvale Element			\$ 2,518,817		
Fremont Unified Alameda Patterson Element	iry 50/61176		\$ 2,526,392		
Alameda City Unified Alameda Frank Otis Elemen			\$ 2,195,724		
McCabe Union Elementary Imperial Corfman Middle	50/63180		\$ 706,996		
	thways Prep Middle 50/75283		\$ 3,948,395		
Jurupa Unified Riverside New K-8 School #5	50/67090		\$ 3,581,554		
Placer Union High Placer Del Oro High	50/66894		\$ 14,245,259		
Cutler-Orosi Joint Unified Tulare Orosi High	50/71860	-00-006 08/24/17	\$ 3,431,530		
Irvine Unified Orange Rancho San Joaqu			\$ 10,223,148	\$ 10,223,148	
Merced City Elementary Merced Ada Givens Eleme			\$ 1,205,026		
Sacramento City Unified Sacramento Kit Carson Middle	50/67439		\$ 1,970,132		
Capay Joint Union Elementary Glenn Capay Joint Union			\$ 2,070,382	\$ 2,070,382	
Palo Verde Union Elementary Tulare Palo Verde Elemen		-00-004 09/01/17	\$ 61,069		
Irvine Unified Orange Heritage Field K-8	50/73650		\$ 41,372,337		
Bakersfield City Elementary Kern Stella Hills Elemen			\$ 3,229,025		
Bakersfield City Elementary Kern Evergreen Elemen	ary 50/63321	-00-033 09/15/17	\$ 1,457,130		
Weaver Union Merced Weaver Middle	50/65862		\$ 4,595,737		
Heber Elementary Imperial Heber Elementary	50/63131		\$ 3,014,314		
Raymond-Knowles Union Elementary Madera Raymond-Knowles			\$ 197,883		
Burbank Unified Los Angeles Bret Harte Elemen			\$ 630,828		
Saugus Union Los Angeles West Creek Acade			\$ 3,699,651		
Maple Elementary Kern Maple Elementary	50/63610		\$ 1,023,481		
Banta Elementary San Joaquin Banta Elementary	50/68486		\$ 196,978		
Hanford Elementary Kings Monroe Elementary			\$ 448,984		
	y and Technology Academy 50/66035		\$ 749,769		
Antelope Elementary Tehama Antelope Elementary			\$ 38,695		
Antelope Elementary Tehama Antelope Elementar			\$ 38,695		<del>                                     </del>

		,	Application	OPSC Date	Es	timated State	Financial	Notification
District	County	Site Name	Number	Received		Grant (a)	Hardship (b)	Occurred**
Antelope Elementary	Tehama	Antelope Elementary	50/71472-00-003	10/06/17	\$	38,695	\$ -	
Antelope Elementary	Tehama	Antelope Elementary	50/71472-00-004	10/06/17	\$	218,001	\$ -	
Palo Alto Unified	Santa Clara	Henry M. Gunn High	50/69641-00-003		\$	3,238,427		
Milpitas Unified	Santa Clara	Mabel Mattos Elementary	50/73387-00-001	10/12/17	\$	16,845,997		
Firebaugh-Las Deltas Joint Unified	Fresno	Arthur E. Mills Intermediate	50/73809-00-005	10/12/17	\$	397,254		
Panama-Buena Vista Union	Kern	Dolores S. Whitley Elementary	50/63362-00-041		\$	12,071,259		
Folsom-Cordova Unified	Sacramento	Sutter Middle	50/67330-21-010	10/16/17	\$	6,584,059	\$ -	
Folsom-Cordova Unified	Sacramento	Oak Chan Elementary	50/67330-21-011	10/16/17	\$	8,445,042		
Lancaster Elementary	Los Angeles	Linda Verde Elementary	50/64667-00-011	10/17/17	\$	1,115,805	\$ -	
Southern Humboldt Joint Unified	Humboldt	South Fork Junior - Senior High	50/63040-00-001	10/18/17	\$	1,360,522	\$ -	
Southern Humboldt Joint Unified	Humboldt	Redway Elementary	50/63040-00-002	10/18/17	\$	896,296	\$ -	
Greenfield Union Elementary	Monterey	Apple Avenue Elementary	50/66035-00-002		\$	9,381,712		
Central Unified	Fresno	Hahn Phan Tilley	50/73965-00-019	10/23/17	\$		\$ -	
Hollister Elementary	San Benito	Santana Ranch Elementary TK-8	50/67470-00-003		\$		\$ 2,061,901	
Santa Paula Unified	Ventura	East Area 1	50/76828-00-001		\$	24,572,839		
Fremont Unified	Alameda	Lila Bringhurst Elementary	50/61176-00-011		\$	32,667,294		
San Benito High	San Benito	San Benito High	50/67538-00-002		\$	5,002,975		
San Marcos Unified	San Diego	Alvin M Dunn Elementary	50/73791-00-016		\$	8,926,096	\$ -	
Dinuba Unified	Tulare	New High	50/75531-00-007		\$	1,195,768		
Wiseburn Unified	Los Angeles	Wiseburn High	50/76869-00-001		\$	963,069		
San Marcos Unified	San Diego	Alvin M Dunn Elementary	50/73791-00-017		\$	433,316		
Oxnard Elementary	Ventura	Thurgood Marshall Elementary	50/72538-00-014	11/13/17	\$	4,113,728		
Lammersville Joint Unified	San Joaquin	Mountain House High	50/76760-00-008	11/29/17	\$	4,515,588		
Millville Elementary	Shasta	Millville Elementary	50/70052-00-002	12/04/17	\$	387,910		
Hollister Elementary	San Benito	Sunnyslope Elementary	50/67470-00-004		\$	5,060,372		
Wasco Union Elementary	Kern	Teresa Burke Elementary	50/63842-00-004		\$	926,805		
Ceres Unified	Stanislaus	Central Valley High	50/71043-00-034		\$	2,348,896		
Beaumont Unified	Riverside	Starlight Elementary	50/66993-00-019		\$	13,448,499		
Kerman Unified	Fresno	Kerman High	50/73999-00-009	12/19/17	\$	8,430,953		
Santa Maria Joint Union High	Santa Barbara	Ernest Righetti High	50/69310-00-007		\$	16,425,817		
Irvine Unified	Orange	Stone Creek Elementary	50/73650-00-034		\$	681,602		
Fremont Unified	Alameda	American High	50/61176-00-012	01/02/18	\$		\$ -	
Merced City Elementary	Merced	Franklin Elementary	50/65771-00-023	01/04/18	\$	1,254,719		
Butteville Union Elementary	Siskiyou	Butteville Elementary	50/70201-00-002		\$	794,536		
Menifee Union Elementary	Riverside	Elementary #14	50/67116-00-015		\$	13,764,919		
Rio Elementary	Ventura	Rio Steam K-8	50/72561-00-006		\$	12,743,164		
Redondo Beach Unified	Los Angeles	Redondo Union High	50/75341-00-001		\$	2,646,278		
San Ramon Valley Unified	Contra Costa	Stone Valley Middle	50/61804-00-042		\$	2,259,928		
Monson-Sultana Joint Union Elementary	Tulare	Monson-Sultana Elementary	50/72009-00-002		\$	189,699		
Escondido Union	San Diego	Central Elementary	50/68098-00-009		\$	3,704,661		
Fairfield-Suisun Unified	Solano	Public Safety Academy	50/70540-00-027	01/25/18	\$	4,803,198		
Irvine Unified	Orange	Creekside High	50/73650-00-035	01/25/18	\$	1,579,717		
Irvine Unified	Orange	Sierra Vista Middle	50/73650-00-036	01/25/18	\$	1,572,100		
Irvine Unified	Orange	South Lake Middle	50/73650-00-037	01/25/18	\$	870,227		
Southern Kern Unified	Kern	Hamilton Elementary	50/63776-00-002	02/13/18	\$	11,736,558		
West Park Elementary	Fresno	West Park Elementary	50/62539-00-001		\$	528,065		
Beaumont Unified	Riverside	Beaumont Senior High	50/62539-00-001		\$	965,901		<del></del>
Carpinteria Unified	Santa Barbara	Carpinteria Family	50/69146-00-020		\$	1,382,615		
Carpintena Unineu	Joanna Darbara	Carpintena Family	140-00-002	02/21/18	Φ	1,362,015	φ <del>-</del>	

		Vicinicad de en rebradiy i	Application	OPSC Date	Es	timated State	Financial	Notification
District	County	Site Name	Number	Received		Grant (a)	Hardship (b)	Occurred**
Carpinteria Unified	Santa Barbara	Canalino Elementary	50/69146-00-003	02/27/18	\$	1,252,982	\$ -	
Irvine Unified	Orange	Eastshore Elementary	50/73650-00-038	03/02/18	\$	835,854	\$ -	
Irvine Unified	Orange	Venado Middle	50/73650-00-039		\$	2,231,969		
Corona-Norco Unified	Riverside	John Adams Elementary	50/67033-00-041	03/06/18	\$	3,086,390		
Roseville Joint Union High	Placer	New High School #6	50/66928-00-008	03/12/18	\$	26,629,500		
Tulare City	Tulare	Alpine Vista Elementary	50/72231-00-005		\$	3,969,972		
Gerber Union Elementary	Tehama	Gerber Elementary	50/71548-00-001	03/15/18	\$	468,016	\$ 468,016	
Newman-Crows Landing Unified	Stanislaus	Hurd Barrington Elementary	50/73601-00-005		\$	578,350		
Snowline Joint Unified	San Bernardino	New Elementary	50/73957-00-016	03/19/18	\$	1,850,720	\$ 1,850,720	
Snowline Joint Unified	San Bernardino	New Elementary	50/73957-00-017	03/19/18	\$	84,062	\$ 84,062	
Snowline Joint Unified	San Bernardino	New Elementary	50/73957-00-018	03/19/18	\$	84,062	\$ 84,062	
San Jacinto Unified	Riverside	New Middle School	50/67249-00-017		\$	25,322,444	\$ -	
Irvine Unified	Orange	Loma Ridge Elementary	50/73650-00-040	03/21/18	\$	33,872,655		
Livingston Union	Merced	Campus Park Elementary	50/65748-00-003		\$	2,247,743		
Livingston Union	Merced	Selma Herndon Elementary	50/65748-00-004	03/28/18	\$	1,101,192		
Livingston Union	Merced	Yamato Colony Elementary	50/65748-00-005		\$	774,268		
Victor Elementary	San Bernardino	Elementary School #20	50/67918-00-011		\$	10,935,579		
Madera Unified	Madera	Matilda Torres High	50/65243-00-011		\$	36,161,659		
San Jose Unified	Santa Clara	San Jose High	50/69666-00-001		\$	471,583		
Corona-Norco Unified	Riverside	Lincoln Alternative Elementary	50/67033-00-042		\$	1,641,187		
Irvine Unified	Orange	Rancho San Joaquin Middle	50/73650-00-041		\$	1,108,967		
Coalinga-Huron Unified	Fresno	Huron Elementary	50/62125-00-005		\$	3,166,987		
Coalinga-Huron Unified	Fresno	Henry F Bishop Elementary	50/62125-00-006		\$	2,601,786		
Coalinga-Huron Unified	Fresno	Nell Dawson Elementary	50/62125-00-007	04/13/18	\$	3,397,140		
Coalinga-Huron Unified	Fresno	Huron Middle	50/62125-00-008		\$	3,304,410		
Santa Maria Joint Union High	Santa Barbara	Ag Ed & Career Tech Center	50/69310-00-008		\$	4,547,024		
San Marcos Unified	San Diego	San Marcos Middle	50/73791-00-018		\$	9,500,378		
Clay Joint Elementary	Fresno	Clay Elementary	50/62109-00-003		\$	1,422,476		
Buckeye Union Elementary	El Dorado	Charter Montessori Valley View Campus	50/61838-00-008		\$	2,289,961		
Oxnard	Ventura	Elm Street Elementary	50/72538-00-015		\$	8,595,811		
Oakley Union Elementary	Contra Costa	Summer Lake Elementary	50/61762-00-011		\$		\$ 11,345,343	
Centinela Valley Union High	Los Angeles	Lawndale High	50/64352-00-006	05/04/18	\$	5,840,880		
Sutter Union High	Sutter	Sutter High	50/71449-00-003		\$	6,127,663		
Sanger Unified	Fresno	Sanger Educational Complex	50/62414-00-022		\$	24,284,563		
Wasco Union Elementary	Kern	Palm Avenue Elementary	50/63842-00-005		\$	1,363,433		
Visalia Unified	Tulare	Denton Elementary	50/72256-00-031		\$	9,966,124		
Jurupa Unified	Riverside	Glen Avon Elementary	50/67090-00-015		\$	914,157		
San Dieguito Union High	San Diego	Pacific Trails Middle	50/68346-00-005		\$	6,239,976		
Bakersfield City	Kern	Noble Elementary	50/63321-00-034		\$	1,584,750		
Konocti Unified	Lake	Lower Lake High	50/64022-00-001		\$	478,657		
Kern High	Kern	Independence High	50/63529-00-010	06/05/18	\$	9,406,276		
Caruthers Unified	Fresno	Caruthers Elementary	50/75598-00-001		\$	1,702,182		
Lucia Mar Unified	San Luis Obispo	Grover Beach Elementary	50/68759-00-007	06/06/18	\$	3,096,406		
Brea-Olinda Unified	Orange	Olinda Elementary	50/66449-00-002		\$	867,837		
Woodland Joint Unified	Yolo	Spring Lake Elementary	50/72710-00-006		\$	4,633,025		
Corona-Norco Unified	Riverside	Norco Elementary	50/67033-00-043		\$	1,937,594		
Riverdale Joint Unified	Fresno	Riverdale Elementary	50/75408-00-002		\$	1,719,374		
Fairfield-Suisun Unified	Solano	Grange Middle	50/70540-00-002		\$	2,732,268		<del>                                     </del>
i airrieiu-Suisuri Oriirieu	Jouland	Grange middle	00/70040-00-026	00/10/10	Φ	2,132,200	φ -	

		- Workload as of Februa	Application	OPSC Date	Fs	timated State	Financial	Notification
District	County	Site Name	Number	Received		Grant (a)	Hardship (b)	Occurred**
Walnut Valley Unified	Los Angeles	Quail Summit Elementary	50/73460-00-010	06/20/18	\$	324,226		
Lemoore Union High	Kings	Lemoore High	50/63982-00-002	06/22/18	\$	1,221,650		
Tulare Joint Union High	Tulare	Tulare Western High	50/72249-00-003	06/22/18	\$	602,300		
San Marcos Unified	San Diego	La Costa Meadows Elementary	50/73791-00-019	06/25/18	\$	1,622,639	\$ -	
San Marcos Unified	San Diego	La Costa Meadows Elementary	50/73791-00-020		\$	981,918		
Dinuba Unified	Tulare	New High	50/75531-00-006		\$	48,607,132		
Bakersfield City	Kern	Leo G Pauly Elementary	50/63321-00-035		\$	1,464,460		
Bakersfield City	Kern	Leo G Pauly Elementary	50/63321-00-036		\$	1,692,826		
Western Placer Unified	Placer	Glen Edwards Middle	50/66951-00-010	06/29/18	\$	4,168,288		
Fowler Unified	Fresno	Fowler High	50/62158-00-002	07/05/18	\$	1,662,406	\$ -	
Guadalupe Union Elementary	Santa Barbara	Kermit McKenzie Junior High	50/69203-00-002	07/06/18	\$	1,692,026		
Irvine Unified	Orange	Cypress Village Elementary	50/73650-00-042		\$	1,394,110		
Irvine Unified	Orange	Woodbridge High	50/73650-00-043	07/06/18	\$	3,041,419	\$ -	
Bakersfield City	Kern	Hort Elementary	50/63321-00-037	07/10/18	\$	2,574,301	\$ -	
Bakersfield City	Kern	Bessie E Owens Intermediate	50/63321-00-038	07/12/18	\$	1,416,427	\$ -	
Bakersfield City	Kern	Evergreen Elementary	50/63321-00-039	07/13/18	\$	1,381,396		
Merced City Elementary	Merced	Rudolph Rivera Elementary	50/65771-00-024	07/13/18	\$	744,286	\$ -	
Imperial County Office of Education	Imperial	La Paloma Elementary	50/10132-01-005	07/16/18	\$	117,011		
Imperial County Office of Education	Imperial	Cross Elementary	50/10132-02-002	07/16/18	\$	234,022	\$ 234,022	
Imperial County Office of Education	Imperial	Calexico High	50/10132-03-006		\$	234,022		
Imperial County Office of Education	Imperial	La Victoria Elementary	50/10132-03-007	07/16/18	\$	351,032	\$ 351,032	
Imperial County Office of Education	Imperial	De Anza 9th Grade Academy	50/10132-03-008		\$	351,032		
Fairfield-Suisun Unified	Solano	Fairview Elementary	50/70540-00-029		\$	2,577,077		
Liberty Elementary	Tulare	Liberty Elementary	50/71985-00-004	07/16/18	\$	3,015,213		
Gustine Unified	Merced	Gustine High	50/73619-00-006	07/16/18	\$	2,092,598	\$ 2,092,598	
Hanford Elementary	Kings	Martin Luther King Jr Elementary	50/63917-00-004	07/19/18	\$	2,798,162		
Sequoia Union High	San Mateo	TIDE Academy	50/69062-01-009	07/19/18	\$	17,996,168		
Oxnard	Ventura	Emilie Ritchen Elementary	50/72538-00-016	07/19/18	\$	808,227		
Oxnard	Ventura	Norman R Brekke Elementary	50/72538-00-017	07/19/18	\$	645,848	\$ -	
Oxnard	Ventura	Christa McAuliffe Elementary	50/72538-00-018	07/19/18	\$	863,865	\$ -	
Lucia Mar Unified	San Luis Obispo	Oceano Elementary	50/68759-00-008	07/25/18	\$	3,960,355		
Gustine Unified	Merced	Romero Elementary	50/73619-00-007	07/26/18	\$	1,420,047		
Ripon Unified	San Joaquin	Colony Oak Elementary	50/68650-00-007	07/27/18	\$	8,081,016	\$ -	
Oxnard	Ventura	Lemonwood Elementary	50/72538-00-019	07/27/18	\$	1,937,447	\$ -	
Oxnard	Ventura	Elm Street Elementary	50/72538-00-020		\$	832,824	\$ -	
Oxnard	Ventura	Thurgood Marshall Elementary	50/72538-00-021		\$	957,376	\$ -	
Oxnard	Ventura	McKinna Elementary	50/72538-00-022	07/27/18	\$	10,247,550	\$ -	
Oxnard	Ventura	McKinna Elementary	50/72538-00-023	07/27/18	\$	960,061		
Kern High	Kern	Frontier High	50/63529-00-011	07/30/18	\$	4,390,293		
Oxnard	Ventura	Ramona Elementary	50/72538-00-024	07/30/18	\$	660,882		
Irvine Unified	Orange	Springbrook Elementary	50/73650-00-044	07/30/18	\$	1,626,156		
Konocti Unified	Lake	Lower Lake Elementary	50/64022-00-002	08/06/18	\$	350,352		
Redlands Unified	San Bernardino	Mission Elementary	50/67843-00-009	08/06/18	\$	532,726		
Clovis Unified	Fresno	Reagan Elementary	50/62117-00-022	08/07/18	\$	440,947		
Clovis Unified	Fresno	Reyburn Intermediate	50/62117-00-023	08/07/18	\$	441,108		
Clovis Unified	Fresno	James S Fugman Elementary	50/62117-00-024	08/07/18	\$	254,782		
Atwater Elementary	Merced	Peggy Heller Elementary	50/65631-00-005		\$	2,312,887		
Tustin Unified	Orange	Robert Heideman Elementary	50/73643-00-022		\$	1,447,625		

			Application	OPSC Date	Es	stimated State	Financial	Notification
District	County	Site Name	Number	Received		Grant (a)	Hardship (b)	Occurred**
Los Banos Unified	Merced	Pacheco High	50/65755-00-011	08/08/18	\$	1,492,303		
Southern Kern Unified	Kern	Tropico Middle	50/63776-00-004		\$	11,870,062		
Los Banos Unified	Merced	Volta Elementary	50/65755-00-012	08/09/18	\$	1,076,430	-	
Pajaro Valley Unified	Santa Cruz	Aptos Junior High	50/69799-00-009	08/09/18	\$	2,254,552		
Pajaro Valley Unified	Santa Cruz	Valencia Elementary	50/69799-00-010	08/09/18	\$	1,457,285	-	
Chico Unified	Butte	Neal Dow Elementary	50/61424-00-007	08/10/18	\$	1,589,066	-	
Chico Unified	Butte	Marigold Elementary	50/61424-00-008	08/10/18	\$	656,036	-	
Chico Unified	Butte	Loma Vista	50/61424-00-009	08/10/18	\$	667,338	-	
Chico Unified	Butte	Shasta Elementary	50/61424-00-010	08/10/18	\$	1,691,974		
Albany City Unified	Alameda	Albany Middle	50/61127-00-003	08/13/18	\$	4,492,118	-	
Bakersfield City	Kern	New Elementary	50/63321-00-040	08/15/18	\$	14,612,348		
Roberts Ferry Union Elementary	Stanislaus	Roberts Ferry Union Elementary	50/71233-00-002	08/15/18	\$	537,066		
Monson-Sultana Joint Union Elementary	Tulare	Monson-Sultana Elementary	50/72009-00-003	08/15/18	\$	1,324,540		
Willows Unified	Glenn	Murdock Elementary	50/62661-00-001	08/17/18	\$	1,303,978		
Centinela Valley Union High	Los Angeles	Hawthorne High	50/64352-00-007	08/17/18	\$	1,122,890		
Anaheim Union High	Orange	Dale Junior High	50/66431-05-002		\$	2,491,096		
Anaheim Union High	Orange	Oxford Academy	50/66431-05-003		\$	1,470,799		
Corona-Norco Unified	Riverside	Dr Bernice Jameson Todd Academy	50/67033-00-044		\$	5,996,385		
Templeton Unified	San Luis Obispo	Templeton High	50/68841-00-002		\$	3,406,620		
Gustine Unified	Merced	Gustine Middle	50/73619-00-008		\$	1,458,100		
Gustine Unified	Merced	Gustine Elementary	50/73619-00-009		\$	1,433,571		
Irvine Unified	Orange	Canyon View Elementary	50/73650-00-045	08/17/18	\$	932,595		
Yuba County Office of Education	Yuba	Virginia School	50/10587-00-004	08/22/18	\$	613,950		
Yuba County Office of Education	Yuba	Virginia School	50/10587-00-005	08/22/18	\$	382,468		
Corona-Norco Unified	Riverside	Rondo Elementary	50/67033-00-045	08/22/18	\$	16,832,543		
San Dieguito Union High	San Diego	San Dieguito High Academy	50/68346-00-006***		\$	6,836,372		
Rocklin Unified	Placer	Elementary #12	50/75085-00-014***		\$	16,135,519		
San Carlos Elementary	San Mateo	San Carlos Charter Learning Center	50/69021-00-001***	08/24/18		5,939,528		
Irvine Unified	Orange	Meadow Park Elementary	50/73650-00-046***	08/24/18		1,149,109		
Irvine Unified	Orange	Brywood Elementary	50/73650-00-047***	08/24/18		1,094,082		
Roseville City Elementary	Placer	Riego Creek Elementary	50/66910-00-015***	08/29/18		13,101,726		
Tahoe-Truckee Unified	Placer	Kings Beach Elementary	50/66944-00-006***	08/29/18		1,810,817		
Tahoe-Truckee Unified	Placer	Tahoe Truckee High	50/66944-00-007***	08/29/18		7,839,397		
Tahoe-Truckee Unified	Placer	Donner Trail Elementary	50/66944-00-008***	08/29/18		564,411		
Los Angeles Unified	Los Angeles	Castlebay Lane Elementary	50/64733-00-144***	08/30/18		2,539,262		
Los Angeles Unified	Los Angeles	Latona Avenue Elementary	50/64733-00-145***	08/30/18		2,758,524		
Los Angeles Unified	Los Angeles	Porter Ranch Community	50/64733-00-146***	08/30/18		3,054,672		
Los Angeles Unified	Los Angeles	Normont Elementary	50/64733-00-147***	08/30/18		2,467,384		
Los Angeles Unified	Los Angeles	Multnomah Street Elementary	50/64733-34-001***	08/30/18		2,490,317		
Galt Joint Union High	Sacramento	Galt High	50/67355-00-006***	09/04/18		2,262,821		
	Los Angeles	Berendo Middle		09/04/18		2,756,321		
Los Angeles Unified Sacramento County Office of Education	Sacramento	New Community School	50/64733-00-148*** 50/10348-00-004***	09/05/18		675,200		
		Main Avenue Elementary		09/06/18				
Robla Elementary	Sacramento		50/67421-00-001***			2,737,939		
Robla Elementary	Sacramento	Main Avenue Elementary	50/67421-00-002***	09/06/18		1,707,611		
Jacoby Creek Elementary	Humboldt	Jacoby Creek	50/62893-00-001***	09/07/18		347,010		
Tulare Joint Union High	Tulare	Tulare Union High	50/72249-00-004***	09/07/18		3,358,975		
Stockton Unified	San Joaquin	Kennedy Elementary	50/68676-01-003***	09/10/18		6,750,094		
Sanger Unified	Fresno	Ronald W Reagan Elementary	50/62414-00-023***	09/12/18	\$	429,395	-	

### New Construction and Charter School Facilities Program

- Workload as of February 28, 2019 -

			Application	OPSC Date	Estimated State	Financial	Notification
District	County	Site Name	Number	Received	Grant (a)	Hardship (b)	Occurred**
Brawley Elementary	Imperial	La Paloma	50/63073-00-002***	09/12/18	\$ 12,914,632	\$ -	
Los Angeles Unified	Los Angeles	Porter Ranch Community	50/64733-00-149***	09/12/18	\$ 3,478,337	\$ -	
Los Angeles Unified	Los Angeles	Crenshaw Senior High	51/64733-00-004*	09/17/18	\$ 3,570,460	\$ -	
Oakland Unified	Alameda	Lazear Charter Academy	54/61259-00-004	11/16/18	\$ 6,803,720	\$ -	
Muroc Joint Unified	Kern	Desert Junior-Senior High	51/63685-00-001	02/11/19	\$ 395,332	\$ -	
			•		\$ 2,158,093,620	\$ 214,908,733	
					\$	2,373,002,353	

NEW CONSTRUCTION FUNDING SUB-TOTALS	\$ 2,132,824,108	\$ 214,908,733
NEW CONSTRUCTION FACILITY HARDSHIP - NON SEISMIC	\$ 395,332	\$ -
NEW CONSTRUCTION FUNDING TOTAL	\$	2,348,128,173
NEW CONSTRUCTION FACILITY HARDSHIP - SEISMIC	\$ 3,570,460	\$ -
CHARTER SCHOOLS	\$ 21.303.720	\$ -

- (a) Represents estimated state share of project including excessive cost grants. Amounts shown have not been reviewed by OPSC for compliance with all School Facility Program
- (b) Represents estimated financial hardship. Amounts shown have not been reviewed by OPSC for compliance with all School Facility Program requirements.

<sup>\*</sup>Facility Hardship project requesting Seismic Mitigation Program funding.

<sup>\*\*</sup> School districts have been notified that the Office of Public School Construction will begin processing the district's application in the near future.

<sup>\*\*\*</sup> These applications exceed the available bond authority. The applications were submitted prior to OPSC's notification to school districts to submit a school board resolution with the application.

District	County	Site Name	Application	OPSC Date Received	Estimated State	Financial Hardship (b)	Notification
District Lindsay Unified	County Tulare	Jefferson Elementary	Number 57/71993-00-007	07/18/14	<b>Grant (a)</b> \$ 2,055,601	\$ -	Occurred** 1/16/2018
		Washington Elementary	57/71993-00-007	07/18/14			1/16/2018
Lindsay Unified	Tulare Butte		57/61408-00-008		\$ 1,619,275 \$ 1,721,583	ф - 1 4 4 7 7 7 2 2 2 2 2 2 2 2 2 2 2 2 2 2 2	11/5/2018
Biggs Unified		Biggs Elementary		02/03/15			
Biggs Unified	Butte	Biggs High	57/61408-00-002	02/03/15	\$ 1,774,111		11/5/2018
Biggs Unified	Butte	Biggs Middle	57/61408-00-003		\$ 743,277		11/5/2018
Biggs Unified	Butte	Richvale Elementary	57/61408-00-004		\$ 240,992		11/5/2018
Long Beach Unified	Los Angeles	David Starr Jordan High	57/64725-00-019		\$ 6,360,830		11/5/2018
Anaheim Elementary	Orange	Stoddard Elementary	57/66423-00-031		\$ 5,467,457		11/5/2018
San Francisco Unified	San Francisco	McKinley Elementary	57/68478-00-054	02/17/15	\$ 2,339,295		11/5/2018
Jefferson Elementary	San Joaquin	Jefferson Elementary	57/68544-00-001	03/19/15	\$ 2,626,558		1/2/2019
Elk Grove Unified	Sacramento	Dillard Elementary	57/67314-00-019	03/23/15	\$ 1,239,189		1/2/2019
Fremont Union High	Santa Clara	Homestead High	57/69468-01-001	03/25/15	\$ 1,428,636		1/2/2019
Capay Joint Union Elementary	Glenn	Capay Joint Union Elementary	57/62554-00-002	03/27/15	\$ 1,182,762		1/2/2019
Bakersfield City Elementary	Kern	Compton Junior High	57/63321-00-016	04/08/15	\$ 4,936,996		1/2/2019
San Francisco Unified	San Francisco	Longfellow Elementary	57/68478-00-055	04/14/15	\$ 4,302,941		1/2/2019
San Francisco Unified	San Francisco	Daniel Webster Elementary	57/68478-00-056	05/04/15	\$ 2,748,832	\$ -	2/4/2019
Temple City Unified	Los Angeles	Cloverly Elementary	57/65052-00-009	05/14/15	\$ 1,740,259	\$ -	2/4/2019
Burrel Union Elementary	Fresno	Burrel Elementary	57/62042-00-001	05/22/15	\$ 89,849	\$ 59,900	2/4/2019
Sanger Unified	Fresno	Lincoln Elementary	57/62414-00-014	05/28/15	\$ 1,019,000	\$ -	2/4/2019
San Francisco Unified	San Francisco	Paul Revere Elementary	57/68478-00-057	05/29/15	\$ 3,564,537		2/4/2019
Palm Springs Unified	Riverside	Wenzlaff (Edward) Elementary	57/67173-00-009	06/11/15	\$ 3,673,025		2/4/2019
Clovis Unified	Fresno	Weldon Elementary	57/62117-00-047		\$ 2,811,611		2/4/2019
Dinuba Unified	Tulare	Lincoln Elementary	57/75531-00-010		\$ 126,840		2/4/2019
Dinuba Unified	Tulare	Roosevelt Elementary	57/75531-00-011	06/22/15	\$ 76,104		2/4/2019
Brawley Elementary	Imperial	Hidalgo Elementary	57/63073-00-002	06/25/15	\$ 931,658		2/4/2019
Temple City Unified	Los Angeles	La Rosa Elementary	57/65052-00-010	06/26/15	\$ 1,832,671		2/4/2019
Culver City Unified	Los Angeles	Farragut Elementary	57/64444-00-011	07/27/15	\$ 614,317		2/4/2019
Solano County Office of Education	Solano	Armijo High	57/10488-00-020	08/03/15	\$ 298,050		2/4/2019
Solano County Office of Education	Solano	Grange Middle	57/10488-00-028	08/03/15	\$ 134,334		2/4/2019
Twin Rivers Unified	Sacramento	Del Paso Heights Elementary	57/76505-00-041	08/06/15	\$ 288,086		2/4/2019
Clovis Unified	Fresno	Kastner Intermediate	57/62117-00-048	08/07/15	\$ 1,159,067		2/4/2019
Culver City Unified	Los Angeles	Culver City Middle	57/64444-00-012	08/11/15	\$ 200,887		2/4/2019
Pomona Unified	Los Angeles	Lexington Elementary	57/64907-00-026	09/02/15	\$ 1,366,745		2/4/2019
Pomona Unified	Los Angeles	Philadelphia Elementary	57/64907-00-020	09/02/15	\$ 1,334,580		2/4/2019
Newport-Mesa Unified		Newport Harbor High	57/66597-00-027	09/02/15	\$ 1,216,878		2/4/2019
•	Orange			09/22/15			
Taft City Elementary	Kern	Jefferson Elementary	57/63800-00-005				2/4/2019
Taft City Elementary	Kern	Conley Elementary	57/63800-00-006		\$ 751,266		2/4/2019 2/4/2019
Grossmont Union High	San Diego	Monte Vista High	57/68130-00-022		\$ 317,017		
Alta Vista Elementary	Tulare	Alta Vista Elementary	57/71811-00-003	10/02/15	\$ 168,601		2/4/2019
Sanger Unified	Fresno	Madison Elementary	57/62414-00-015	10/05/15	\$ 1,757,634		2/4/2019
Ventura County Office of Education	Ventura	Gateway Community	57/10561-00-005	10/09/15	\$ 86,069		2/4/2019
Culver City Unified	Los Angeles	Culver City High	57/64444-00-013	10/19/15	\$ 486,107		2/4/2019
Newman Crows Landing Unified	Stanislaus	Bonita Elementary	57/73601-00-003	10/23/15	\$ 458,633		2/4/2019
Saddleback Valley Unified	Orange	La Tierra Elementary	57/73635-00-035	10/26/15	\$ 1,735,471		2/4/2019
Chico Unified	Butte	Bidwell Junior High	57/61424-00-005	10/30/15	\$ 593,784		2/4/2019
San Juan Unified	Sacramento	Winston Churchill Middle	57/67447-00-059	10/30/15	\$ 1,039,484		2/4/2019
Central Elementary	San Bernardino	Valle Vista Elementary	57/67645-00-005	11/03/15	\$ 2,476,386		2/4/2019
Pomona Unified	Los Angeles	Ganesha Senior High	57/64907-00-028	11/23/15	\$ 2,389,047	\$ -	2/4/2019

			Application	OPSC Date		Financial	Notification
District	County	Site Name	Number	Received	Grant (a)	Hardship (b)	Occurred**
Santa Barbara Unified	Santa Barbara	Goleta Valley Junior High	57/76786-00-008	11/30/15	\$ 284,177		2/4/2019
Oak Valley Union Elementary	Tulare	Oak Valley Elementary	57/72017-00-003	12/01/15	\$ 142,695		2/4/2019
Placentia-Yorba Linda Unified	Orange	Valencia High	57/66647-00-037	12/07/15	\$ 2,322,798		2/4/2019
Tipton Elementary	Tulare	Tipton Elementary	57/72215-00-002	01/05/16	\$ 202,310		2/4/2019
Antioch Unified	Contra Costa	Antioch High	57/61648-00-012	01/22/16	\$ 1,076,782		2/4/2019
San Ramon Unified	Contra Costa	Armstrong Elementary	57/61804-00-023		\$ 798,221		2/4/2019
Grossmont Union High	San Diego	Mt. Miguel High	57/68130-00-023	02/10/16	\$ 787,613		2/4/2019
Grossmont Union High	San Diego	Grossmont High	57/68130-00-024		\$ 10,715,765		2/4/2019
Happy Valley Elementary	Santa Cruz	Happy Valley Elementary	57/69757-00-001	02/24/16	\$ 112,108		2/4/2019
Sanger Unified	Fresno	John Wash Elementary	57/62414-00-016	02/25/16	\$ 557,282		2/4/2019
Reef-Sunset Unified	Kings	Avenal Elementary	57/73932-00-005	02/26/16	\$ 328,290		2/4/2019
Reef-Sunset Unified	Kings	Avenal High	57/73932-00-006	02/26/16	\$ 108,987	\$ 72,658	2/4/2019
Reef-Sunset Unified	Kings	Kettleman City Elementary	57/73932-00-007	02/26/16	\$ 127,423	\$ 84,949	2/4/2019
Reef-Sunset Unified	Kings	Reef Sunset Middle	57/73932-00-008	02/26/16	\$ 216,775		2/4/2019
Reef-Sunset Unified	Kings	Sunrise High	57/73932-00-009	02/26/16	\$ 25,469		2/4/2019
Culver City Unified	Los Angeles	La Ballona Elementary	57/64444-00-014	03/07/16	\$ 468,989		2/4/2019
Azusa Unified	Los Angeles	Sierra Contuation High	57/64279-00-014	03/17/16	\$ 47,444		2/4/2019
San Francisco Unified	San Francisco	Frank McCoppin Elementary	57/68478-63-004	04/04/16	\$ 1.793.422		2/4/2019
Clay Joint Elementary	Fresno	Clay Elementary	57/62109-00-002	04/11/16	\$ 71,482		2/4/2019
San Francisco Unified	San Francisco	Chin (John Yehall) Elementary	57/68478-79-003	04/13/16	\$ 1,672,436		2/4/2019
Downey Unified	Los Angeles	Warren High	57/64451-00-026	04/14/16	\$ 8,133,313		2/4/2019
Perris Elementary	Riverside	Innovative Horizons Charter (Nan Saunders)	57/67199-00-002	04/20/16	\$ 1,197,581		2/4/2019
Southern Trinity Joint Unified	Trinity	Van Duzen Elementary	57/73833-00-003	04/27/16	\$ 334,253		2/4/2019
Newhall Elementary	Los Angeles	Newhall Elementary	57/64832-00-004	04/29/16	\$ 1,892,817		2/4/2019
Sequoa Union High	San Mateo	Sequoia High	57/69062-00-036	05/09/16	\$ 909,374		2/4/2019
Downey Unified	Los Angeles	Warren High	57/64451-00-027	05/11/16	\$ 1,063,285		2/4/2019
West Contra Costa Unified	Contra Costa	Pinole Valley High	57/61796-00-051	05/11/16	\$ 16,502,885	\$ -	2/4/2019
Dinuba Unified	Tulare	Lincoln Elementary	57/75531-00-031	05/13/16	\$ 817,533		2/4/2019
Pomona Unified	Los Angeles	Garey High	57/64907-00-029	05/13/16	\$ 2,832,407		2/4/2019
Tulare City Elementary		Roosevelt Elementary	57/72231-00-029	06/15/16	\$ 471,463		2/4/2019
	Tulare						2/4/2019
Tulare City Elementary	Tulare	Garden Elementary	57/72231-00-010	06/15/16			
Tulare Joint Union High	Tulare	Tulare Union High	57/72249-00-005	06/15/16	\$ 1,827,766		2/4/2019
Pomona Unified	Los Angeles	Lincoln Elementary	57/64907-00-030	06/22/16	\$ 680,501		2/4/2019
Temecula Valley Unified	Riverside	Margarita Middle	57/75192-00-005		\$ 3,315,233		2/4/2019
Temecula Valley Unified	Riverside	Nicolas Valley Elementary	57/75192-00-006		\$ 2,354,369		2/4/2019
Temecula Valley Unified	Riverside	Temecula Valley High	57/75192-00-007	06/27/16	\$ 12,709,360		2/4/2019
Azusa Unified	Los Angeles	Gladstone High	57/64279-00-015	07/05/16	\$ 145,479		2/4/2019
Azusa Unified	Los Angeles	Slauson Intermediate	57/64279-00-016		\$ 924,453		2/4/2019
Stockton Unified	San Joaquin	Roosevelt Elementary	57/68676-00-036	07/06/16	\$ 3,455,202		2/4/2019
Scott Valley Unified	Siskiyou	Scott Valley Junior High	57/76455-00-005	07/08/16	\$ 1,148,215		2/4/2019
Stockton Unified	San Joaquin	Victory Elementary	57/68676-00-037	07/12/16	\$ 3,939,628		2/4/2019
Scott Valley Unified	Siskiyou	Etna Elementary	57/76455-00-006	07/12/16	\$ 1,724,802		2/4/2019
Scott Valley Unified	Siskiyou	Fort Jones Elementary	57/76455-00-007	07/12/16	\$ 1,004,356		2/4/2019
Clovis Unified	Fresno	Mickey Cox Elementary	57/62117-00-049	07/18/16	\$ 464,931		2/4/2019
Jurupa Unified	Riverside	Jurupa Valley High	57/67090-00-007	07/20/16	\$ 2,971,531		2/4/2019
Garden Grove Unified	Orange	Ralston Intermediate	57/66522-00-074	07/21/16	\$ 570,440		2/4/2019
William S. Hart Union High	Los Angeles	Canyon High	57/65136-00-009	07/25/16	\$ 1,124,552	\$ -	2/4/2019
Caruthers Unified	Fresno	Caruthers High	57/75598-00-002	07/25/16	\$ 485,646	\$ -	2/4/2019

Diatriat	Country	Site Name	Application	OPSC Date	Estimated State	Financial Hardship (b)	Notification
District Clovis Unified	County		Number	Received	Grant (a)		Occurred**
	Fresno	Fancher Creek Elementary	57/62117-00-050	07/28/16	\$ 1,911,896		2/4/2019
Natomas Unified Clovis Unified	Sacramento Fresno	Natomas High	57/75283-00-002 57/62117-00-051	07/28/16 08/02/16	\$ 2,600,476 \$ 1,213,249		2/4/2019 2/4/2019
Temple City Unified		Cedarwood Elementary Temple City High		08/02/16			2/4/2019
	Los Angeles		57/65052-00-011				2/4/2019
Redondo Beach Unified	Los Angeles	Parras Middle	57/75341-00-023	08/02/16	\$ 2,277,716		
Redondo Beach Unified	Los Angeles	Adams Middle	57/75341-00-024	08/02/16	\$ 989,484		2/4/2019
Redondo Beach Unified	Los Angeles	Alta Vista Elementary	57/75341-00-025	08/02/16	\$ 412,032		2/4/2019
San Juan Unified	Sacramento	Bella Vista High	57/67447-00-060	08/05/16	\$ 843,232		2/4/2019
Panama-Buena Vista Union	Kern	Sing Lum Elementary	57/63362-00-005	08/15/16	\$ 3,498,119		3/5/2019
Jurupa Unified	Riverside	Jurupa Unified	57/67090-00-008	08/18/16		\$ -	3/5/2019
Clovis Unified	Fresno	Gateway High	57/62117-00-052	08/19/16	\$ 179,130	<u>'</u>	3/5/2019
Downey Unified	Los Angeles	Downey High	57/64451-00-028	08/24/16		\$ -	3/5/2019
Long Beach Unified	Los Angeles	Polytechnic High	57/64725-00-020	08/25/16	\$ 3,582,592		3/5/2019
Laytonville Unified	Mendocino	Laytonville Elementary	57/73916-00-001	08/25/16		\$ -	3/5/2019
Colton Joint Unified	San Bernardino	Washington Alternative High	57/67686-00-022	08/26/16	\$ 749,615		3/5/2019
Azusa Unified	Los Angeles	Center Middle	57/64279-00-017	09/06/16		\$ -	3/5/2019
Newport-Mesa Unified	Orange	Adams Elementary	57/66597-00-037	09/07/16	\$ 596,195		3/5/2019
Newport-Mesa Unified	Orange	Sonora Elementary	57/66597-00-038	09/07/16	\$ 510,780		3/5/2019
Newport-Mesa Unified	Orange	Paularino Elementary	57/66597-00-039	09/07/16	\$ 392,692		3/5/2019
Desert Sands Unified	Riverside	Hoover (Herbert) Elementary	57/67058-00-018	09/08/16	\$ 374,940	\$ -	3/5/2019
Lincoln Unified	San Joaquin	Lincoln High	57/68569-00-015	09/14/16	\$ 2,007,010	\$ -	3/5/2019
Winters Joint Unified	Yolo	Winters Middle	57/72702-00-006	09/16/16	\$ 698,675		3/5/2019
San Dieguito Union High	San Diego	Earl Warren Middle	57/68346-00-006	09/23/16	\$ 3,725,385	\$ -	3/5/2019
Natomas Unified	Sacramento	Leroy Greene Academy	57/75283-00-003	09/23/16	\$ 918,611		3/5/2019
Newport-Mesa Unified	Orange	Early College High	57/66597-00-040	09/27/16	\$ 3,051,952		3/5/2019
Corcoran Joint Unified	Kings	John C. Fremont Elementary	57/63891-00-009	09/30/16	\$ 2,037,856		3/5/2019
Corcoran Joint Unified	Kings	Bret Hart Elementary	57/63891-00-010	09/30/16	\$ 278,912	\$ -	3/5/2019
Anaheim Union High	Orange	Katella High	57/66431-00-015	10/10/16	\$ 6,595,880		3/5/2019
Stockton Unified	San Joaquin	Stockton Unified Early College Academy	57/68676-00-038	10/11/16	\$ 5,214,348	\$ -	3/5/2019
Long Beach Unified	Los Angeles	Renaissance High School for the Arts	57/64725-00-021	10/13/16	\$ 7,452,532		3/5/2019
Pioneer Union Elementary	Kings	Pioneer Elementary	57/63990-00-003	10/26/16		\$ -	0/0/2010
Colton Joint Unified	San Bernardino	Colton High	57/67686-00-023	10/26/16		\$ -	
Sanger Unified	Fresno	Sanger Academy Charter	57/62414-00-017	10/28/16	\$ 725,853		
Manteca Unified	San Joaquin	Golden West Elementary	57/68593-00-011	10/28/16	\$ 1,579,503		
Manteca Unified	San Joaquin	Shasta Elementary	57/68593-00-012	10/28/16	\$ 1,532,202		
Manteca Unified	San Joaquin	Lathrop Elementary	57/68593-00-013	10/28/16	\$ 3,749,688		
Manteca Unified	San Joaquin	Sequoia Elementary	57/68593-00-014	10/28/16	\$ 3,529,162	\$ -	
Manteca Unified	San Joaquin	Lincoln Elementary	57/68593-00-015	10/28/16	\$ 2,754,052		
Saddleback Valley Unified	Orange	Trabuco Mesa Elementary	57/73635-00-015	10/28/16	\$ 2,694,648		
Saddleback Valley Unified	Orange	Cielo Vista Elementary	57/73635-00-037	10/28/16	\$ 3,555,938		
San Ramon Valley Unified			57/61804-00-024				
Clovis Unified	Contra Costa Fresno	Walt Disney Elementary  Mountain View Elementary	57/62117-00-053	10/31/16 10/31/16	\$ 785,930 \$ 1,831,518		
Ceres Unified	Stanislaus	Ceres High	57/71043-00-013	10/31/16	\$ 531,318		
San Ramon Valley Unified	Contra Costa	Monte Vista High	57/61804-00-025	11/03/16	\$ 985,056		
Saugus Union	Los Angeles	James Foster Elementary	57/64998-00-008	11/04/16	\$ 629,801		
Saugus Union	Los Angeles	Charles Helmers Elementary	57/64998-00-009	11/04/16	\$ 3,152,965		
Garden Grove Unified	Orange	Leo Carrillo Elementary	57/66522-00-075	11/04/16	\$ 494,934		
Garden Grove Unified	Orange	Post Elementary	57/66522-00-076	11/04/16	\$ 637,489	\$ -	

			Application	OPSC Date	Estimated State	Financial	Notification
District	County	Site Name	Number	Received	Grant (a)	Hardship (b)	Occurred**
Garden Grove Unified	Orange	Sarah McGarvin Intermediate	57/66522-00-077	11/04/16	\$ 287,838		
Garden Grove Unified	Orange	Clinton-Mendenhall Elementary	57/66522-00-078	11/04/16	\$ 601,582		
Garden Grove Unified	Orange	Edward Russell Elementary	57/66522-00-079	11/04/16	\$ 481,663		
Garden Grove Unified	Orange	Garden Grove High	57/66522-00-080	11/04/16	\$ 1,933,679		
Garden Grove Unified	Orange	Patton Elementary	57/66522-00-081	11/04/16	\$ 352,124		
Garden Grove Unified	Orange	Louis Lake Intermediate	57/66522-00-082	11/04/16	\$ 285,627		
Garden Grove Unified	Orange	Leroy L Doig Intermediate	57/66522-00-083	11/04/16	\$ 687,631		
Garden Grove Unified	Orange	Dwight D Eisenhower Elementary	57/66522-00-084		\$ 1,061,123		
Garden Grove Unified	Orange	Bolsa Grande High	57/66522-00-085	11/04/16	\$ 1,025,169	\$ -	
Sonora Elementary	Tuolumne	Sonora Elementary	57/72371-00-004	11/08/16	\$ 1,360,167	\$ -	
Sonora Elementary	Tuolumne	Sonora Elementary	57/72371-00-003	11/09/16	\$ 2,067,799	\$ -	
Rosemead Elementary	Los Angeles	Janson Elementary	57/64931-00-010	11/16/16		\$ -	
Rosemead Elementary	Los Angeles	Janson Elementary	57/64931-00-011	11/16/16	\$ 2,586,682	\$ -	
Rosemead Elementary	Los Angeles	Encinita Elementary	57/64931-00-012	11/16/16	\$ 1,556,508	\$ -	
Grossmont Union High	San Diego	Chaparral High	57/68130-00-025	11/17/16	\$ 2,162,636	\$ -	
Santa Paula Unified	Ventura	Renaissance High	57/76828-00-001	11/17/16		\$ -	
Azusa Unified	Los Angeles	Paramount Elementary	57/64279-00-018	11/18/16	\$ 2,861,302		
Culver City Unified	Los Angeles	El Marino Elementary	57/64444-00-015	11/18/16	\$ 1,354,409		
Duarte Unified	Los Angeles	Northview Intermediate	57/64469-00-011	11/22/16	\$ 3,232,275		
Alvord Unified	Riverside	Norte Vista Hihh	57/66977-00-015	11/22/16	\$ 2,222,641		
Traver Joint Elementary	Tulare	Traver Elementary	57/72223-00-002		\$ 105,143		
Saddleback Valley Unified	Orange	Mission Viejo High	57/73635-00-038	11/23/16	\$ 4,096,931		
Saddleback Valley Unified	Orange	Trabuco Hills High	57/73635-00-039		\$ 2,199,511		
Santa Barbara Unified	Santa Barbara	La Colina Junior High	57/76786-00-009	11/29/16	\$ 964,894		
Princeton Joint Unified	Glenn	Princeton Junior-Senior High	57/62646-00-001	12/01/16		\$ -	
Princeton Joint Unified	Glenn	Princeton Elementary	57/62646-00-002	12/01/16	\$ 344,816		
Placer Union High	Placer	Placer High	57/66894-00-010	12/01/16	\$ 3,190,203		
Torrance Unified	Los Angeles	Torrance High	57/65060-00-035	12/06/16	\$ 4,209,195		
Merced City Elementary	Merced	Hoover Middle	57/65771-00-012	12/07/16	\$ 3,805,712		
Stockton Unified	San Joaquin	Edison Senior High	57/68676-00-039	12/07/16	\$ 16,101,918		
Newport-Mesa Unified	Orange	Corona Del Mar High	57/66597-00-041	12/07/16	\$ 5,555,425		
Palm Springs Unified	Riverside	Raymond Cree Middle	57/67173-00-010	12/12/16	\$ 588,722		
Franklin-McKinley Elementary	Santa Clara	Franklin Elementary	57/69450-00-010	12/12/16	\$ 2,358,216		
Placer Union High	Placer	Del Oro High	57/66894-00-011	12/14/16	\$ 2,787,304		
Garden Grove Unified		Marie Hare Continuation High	57/66522-00-086	12/13/16	\$ 894,001		
	Orange Riverside	Edgemont Elementary		12/21/16	\$ 1,059,890		
Moreno Valley Unified  Moreno Valley Unified		Moreno Valley High	57/67124-00-009 57/67124-00-010	12/23/16			
Alvord Unified	Riverside		57/66977-00-016				
	Riverside	Crista S. McAuliffe Elementary					
Alvord Unified	Riverside	La Sierra High	57/66977-00-017	12/28/16	\$ 2,715,598		
Alvord Unified	Riverside	Foothill Elementary	57/66977-00-018	12/28/16	\$ 1,508,459		
Jurupa Unified	Riverside	Peralta Elementary	57/67090-00-009	12/29/16	\$ 690,106		
Folsom-Cordova Unified	Sacramento	Sundahl (Carl H.) Elementary	57/67330-21-005	01/06/17	\$ 1,900,623		
Woodville Elementary	Tulare	Woodville Elementary	57/72298-00-002		\$ 173,771		
Lancaster Elementary	Los Angeles	Joshua Elementary	57/64667-00-008		\$ 1,514,346		
Hollister Elementary	San Benito	Cerra Vista Elementary	57/67470-00-001		\$ 1,097,653		
Hollister Elementary	San Benito	Calaveras Elementary	57/67470-00-002		\$ 1,120,146		
Torrance Unified	Los Angeles	North High	57/65060-00-036		\$ 2,283,123		
Corcoran Joint Unified	Kings	John Muir Middle	57/63891-00-011	01/13/17	\$ 2,251,630	\$ -	

			Application	OPSC Date	Estimated State	Financial	Notification
District	County	Site Name	Number	Received	Grant (a)	Hardship (b)	Occurred**
Merced City Elementary	Merced	Chenoweth Elementary	57/65771-00-013	01/17/17	\$ 1,341,801		
Merced City Elementary	Merced	Chenoweth Elementary	57/65771-00-014	01/17/17	\$ 667,044	\$ -	
Rincon Valley Unioin Elementary	Sonoma	Binkley Elementary	57/70896-00-009	01/17/17	\$ 1,397,839		
Rincon Valley Unioin Elementary	Sonoma	Madrone Elementary	57/70896-00-010		\$ 592,830	\$ -	
Colton Joint Unified	San Bernardino	Bloomington High	57/67686-00-024	01/18/17	\$ 1,674,492		
Pacific Elementary	Santa Cruz	Pacific Elementary	57/69781-00-001	01/20/17	\$ 47,565		
Westside Union Elementary	Los Angeles	Cottonwood Elementary	57/65102-00-004	01/24/17	\$ 2,226,796		
Gridley Unified	Butte	Sycamore Middle	57/75507-00-001	01/24/17	\$ 669,187		
Gridley Unified	Butte	Sycamore Middle	57/75507-00-002	01/24/17	\$ 662,920		
Gridley Unified	Butte	Wilson Elementary	57/75507-00-003	01/24/17	\$ 995,603		
Gridley Unified	Butte	Wilson Elementary	57/75507-00-004	01/24/17	\$ 892,537		
Gridley Unified	Butte	McKinley Elementary	57/75507-00-005	01/24/17	\$ 1,397,840		
Pollock Pines Elementary	El Dorado	Pinewood Elementary	57/61960-00-001	01/25/17	\$ 1,147,329		
Pollock Pines Elementary	El Dorado	Sierra Ridge Middle	57/61960-00-002	01/25/17	\$ 1,339,531		
Atascadero Unified	San Luis Obispo	Santa Rosa Academy	57/68700-00-004	01/25/17	\$ 3,603,262		
Arvin Union Elementary	Kern	Haven Drive Middle	57/63313-00-001	01/26/17	\$ 1,572,811		
Pixley Union Elementary	Tulare	Pixley Union Elementary	57/72041-00-001	01/26/17	\$ 3,570,061		
Atascadero Unified	San Luis Obispo	San Gabriel Elementary	57/68700-00-005	02/01/17	\$ 2,680,991		
San Carlos Elementary	San Mateo	Tierra Linda Middle	57/69021-00-011	02/01/17	\$ 4,135,922		
Jurupa Unified	Riverside	Ina Arbuckle Elementary	57/67090-00-010	02/03/17	\$ 2,565,897	\$ -	
San Juan Unified	Sacramento	Citrus Heights Elementary	57/67447-00-061	02/03/17	\$ 310,415		
Corcoran Joint Unified	Kings	Mark Twain Elementary	57/63891-00-012	02/03/17	\$ 2,019,861		
Newcastle Elementary	Placer	Newcastle Elementary	57/66852-00-002		\$ 80,508	\$ 53,672	
Grossmont Union High	San Diego	El Capitan High	57/68130-00-026	02/07/17	\$ 242,388		
Tahoe-Truckee Joint Unified	Placer	Kings Beach Elementary	57/66944-00-011	02/07/17	\$ 1,044,412		
Tahoe-Truckee Joint Unified	Placer	Glenshire Elementary	57/66944-00-013	02/13/17	\$ 1,042,848		
Tracy Unified	San Joaquin	South West Park Elementary	57/75499-00-011	02/13/17	\$ 2,659,552		
Azusa Unified	Los Angeles	Center Middle	57/64279-00-011	02/14/17	\$ 3,296,598		
Alameda Unified	Alameda	Alameda High	57/61119-01-001	02/13/17	\$ 1,679,127		
Banta Elementary	San Joaquin	Banta Elementary Sequoia Elementary	57/68486-00-002	02/23/17 02/24/17			
Sequoia Union Elementary	Tulare		57/72116-00-002				
Jurupa Unified	Riverside	Jurupa Valley High	57/67090-00-011	02/27/17	\$ 1,595,262		
San Juan Unified	Sacramento	Bella Vista High	57/67447-00-062	02/27/17	\$ 741,237		
Southern Humboldt Joint Unified	Humboldt	South Fork High	57/63040-00-001	03/03/17	\$ 2,114,533		
Atascadero Unified	San Luis Obispo	Atascadero Junior High	57/68700-00-006	03/03/17	\$ 5,164,441		
Desert Sands Unified	Riverside	La Quinta Middle	57/67058-00-019	03/06/17	\$ 2,566,440		
Palm Springs Unified	Riverside	Agua Caliente Elementary	57/67173-00-011	03/07/17	\$ 1,179,108		
Sierra Sands Unified	Kern	Burroughs High	57/73742-00-009	03/07/17	\$ 8,093,864		
San Ramon Valley Unified	Contra Costa	Bollinger Canyon Elementary	57/61804-00-026	03/13/17	\$ 502,912		
San Ramon Valley Unified	Contra Costa	Los Cerros Middle	57/61804-00-027	03/13/17	\$ 1,001,109		
Sierra Sands Unified	Kern	Murray Middle	57/73742-00-010	03/13/17	\$ 4,810,926	\$ 3,207,284	
Azusa Unified	Los Angeles	Slauson Middle	57/64279-00-020	03/15/17	\$ 4,694,932		
San Ramon Valley Unified	Contra Costa	Pine Valley Middle	57/61804-00-028	03/16/17	\$ 858,187		
San Ramon Valley Unified	Contra Costa	Tassajara Hills Elementary	57/61804-00-029	03/16/17	\$ 670,550		
Dinuba Unified	Tulare	Dinuba High	57/75531-00-013	03/16/17	\$ 840,068		
Dinuba Unified	Tulare	Jefferson Elementary	57/75531-00-014	03/16/17	\$ 190,260	\$ 126,840	
Dinuba Unified	Tulare	Lincoln Elementary	57/75531-00-015	03/16/17	\$ 100,240		
Torrance Unified	Los Angeles	Calle Mayor Middle School	57/65060-00-037	03/22/17	\$ 1,326,473	-	

District	County	Site Name	Application Number	OPSC Date Received		Financial Hardship (b)	Notification Occurred**
	County		_		Grant (a)		Occurred""
Downey Unified Central Elementary	Los Angeles San Bernardino	Stauffer Middle  Dona Merced Elementary	57/64451-00-029 57/67645-00-006	03/23/17 03/28/17	\$ 7,237,121 \$ 700,193		
Central Elementary	San Bernardino	Bear Gulch Elementary	57/67645-00-006	03/28/17	\$ 826,805	ф <u>-</u>	
		·			\$ 3,090,137	\$ -	
Clovis Unified Twin Rivers Unified	Fresno	Red Bank Elementary Frontier Elementary	57/62117-00-055 57/76505-00-042	04/04/17	\$ 798,413	\$ -	
Twin Rivers Unified	Sacramento Sacramento	Castori Elementary	57/76505-00-042	04/05/17	\$ 625,660		
Twin Rivers Unified	Sacramento	Northwood Elementary	57/76505-00-043	04/05/17	\$ 676,898		
Potter Valley Community Unified	Mendocino	Potter Valley High	57/73866-00-001	04/05/17	\$ 1,812,691		
Scotts Valley Unified	Santa Cruz	Scotts Valley Middle	57/75432-00-001	04/07/17	\$ 4,228,965	\$ -	
Central Elementary	San Bernardino	Central Elementary	57/67645-00-008	04/20/17	\$ 809,201		
Menlo Park City Elementary	San Mateo	Laurel Elementary	57/68965-00-006	04/24/17	\$ 1,812,907		
Fullerton Joint Union High		Sunny Hills High	57/66514-00-016	04/24/17			
	Orange						
San Francisco Unified	San Francisco	Redding Elementary	57/68478-79-004	04/26/17	\$ 1,649,358 \$ 1,033,724	\$ -	
San Benito High	San Benito	San Benito High	57/67538-00-002	04/27/17			
San Benito High	San Benito	San Benito High	57/67538-00-003	04/27/17	\$ 3,781,733	\$ -	
San Benito High	San Benito	San Benito High	57/67538-00-004	04/27/17	\$ 797,124		
Snowline Joint Unified	San Bernardino	Pinon Hills Elementary	57/73957-00-001	05/01/17	\$ 307,916		
Snowline Joint Unified	San Bernardino	Serrano High	57/73957-00-002	05/01/17	\$ 1,802,099		
Snowline Joint Unified	San Bernardino	Baldy Elementary	57/73957-00-003	05/01/17	\$ 542,518	\$ 361,679	
Snowline Joint Unified	San Bernardino	Chaparral Continuation High	57/73957-00-004	05/01/17	\$ 126,468		
Snowline Joint Unified	San Bernardino	Phelan Elementary	57/73957-00-005	05/01/17	\$ 390,288	\$ 260,192	
Snowline Joint Unified	San Bernardino	Quail Valley Middle	57/73957-00-006	05/01/17	\$ 235,451	\$ 156,967	
Snowline Joint Unified	San Bernardino	Wrightwood Elementary	57/73957-00-007		\$ 258,119		
Snowline Joint Unified	San Bernardino	Pinon Mesa Middle	57/73957-00-008	05/01/17	\$ 515,478		
Escalon Unified	San Joaquin	Escalon High	57/68502-00-003	05/04/17	\$ 195,585		
Taft City Elementary	Kern	Lincoln Junior High	57/63800-00-007	05/09/17	\$ 3,922,144	\$ -	
Konocti Unified	Lake	Lower Lake High	57/64022-00-010	05/09/17	\$ 759,579		
Konocti Unified	Lake	Lower Lake Elementary	57/64022-00-011	05/09/17	\$ 702,458		
Kern High	Kern	Foothill High	57/63529-00-011	05/17/17	\$ 1,668,200		
Pomona Unified	Los Angeles	Fremont Academy	57/64907-00-031	05/23/17	\$ 190,358	\$ -	
San Jacinto Unified	Riverside	De Anza Elementary	57/67249-00-006	05/23/17	\$ 2,730,216		
San Jacinto Unified	Riverside	Park Hill	57/67249-00-007	05/23/17	\$ 2,557,969		
San Ramon Valley Unified	Contra Costa	Iron Horse Middle	57/61804-00-030	05/26/17	\$ 903,361		
Whittier City Elementary	Los Angeles	Dexter Middle	57/65110-00-013	06/02/17	\$ 5,030,095		
Los Angeles Unified	Los Angeles	Drew (Charles) Middle	57/64733-00-600	06/06/17	\$ 4,199,849		
Los Angeles Unified	Los Angeles	Kittridge Elementary	57/64733-00-601	06/06/17	\$ 1,095,503		
Los Angeles Unified	Los Angeles	Hamasaki (Riggin) Elementary	57/64733-00-602	06/06/17	\$ 1,287,581	\$ -	
Los Angeles Unified	Los Angeles	Loyola Village Elementary	57/64733-00-603	06/06/17	\$ 1,649,253		
Los Angeles Unified	Los Angeles	Graham Elementary	57/64733-00-610	06/06/17	\$ 3,852,882		
Los Angeles Unified	Los Angeles	Tenth Street Elementary	57/64733-00-611	06/06/17	\$ 3,555,182		
Los Angeles Unified	Los Angeles	Belmont Senior High	57/64733-11-013	06/06/17	\$ 1,992,944	\$ -	
Los Angeles Unified	Los Angeles	Loreto Street Elementary	57/64733-00-604	06/12/17	\$ 969,228		
Los Angeles Unified	Los Angeles	West Vernon Avenue Elementary	57/64733-00-605	06/12/17	\$ 3,129,659	\$ -	
Los Angeles Unified	Los Angeles	Alphonso B Perez Special Education Center	57/64733-00-606	06/12/17	\$ 2,182,080	\$ -	
Los Angeles Unified	Los Angeles	Loren Miller Elementary	57/64733-00-607	06/12/17	\$ 2,062,559	\$ -	
Los Angeles Unified	Los Angeles	Marvin Elementary	57/64733-00-608	06/12/17	\$ 1,761,910	\$ -	
Los Angeles Unified	Los Angeles	Fairfax Senior High	57/64733-00-609		\$ 2,391,709		
Cucamonga Elementary	San Bernardino	The Ontario Center	57/67694-00-004		\$ 2,691,763		İ

District	County	Site Name	Application Number	OPSC Date Received	Estimated State Grant (a)	Financial Hardship (b)	Notification Occurred**
Ackerman Elementary	Placer	Bowman Elemenary	57/66761-00-004	06/16/17		\$ -	Occurred
Ceres Unified	Stanislaus	Ceres High	57/71043-00-014	06/19/17	\$ 1,693,230		
Los Angeles Unified	Los Angeles	Burton Street Elementary	57/64733-00-612	06/20/17	\$ 2,776,042		
Los Angeles Unified	Los Angeles	State Street Elementary	57/64733-00-613	06/20/17	\$ 2,176,320		
Los Angeles Unified	Los Angeles	Sherman Oaks Center for Enriched Studies	57/64733-00-614	06/20/17	\$ 2,125,578		
Los Angeles Unified	Los Angeles	Parthenia Street Elementary	57/64733-00-615	06/20/17	\$ 2,387,217		
Los Angeles Unified	Los Angeles	James Monroe High	57/64733-00-616	06/20/17	\$ 1,784,276	\$ -	
Los Angeles Unified	Los Angeles	Robert Louis Stevenson Middle	57/64733-05-017	06/20/17	\$ 1,225,590	\$ -	
Los Angeles Unified	Los Angeles	Montague Charter Academy	57/64733-38-023	06/20/17	\$ 1,849,493		
Twin Rivers Unified	Sacramento	Foothill High	57/76505-00-045	06/21/17	\$ 215,624		
Twin Rivers Unified	Sacramento	Woodlake Elementary	57/76505-00-047	06/21/17	\$ 936,133		
Twin Rivers Unified	Sacramento	Orchard Elementary	57/76505-00-048	06/21/17	\$ 677,836		
Twin Rivers Unified	Sacramento	D. W. Babcock Elementary	57/76505-02-001	06/21/17	\$ 12,100		
Twin Rivers Unified	Sacramento	Hagginwood Elementary	57/76505-02-003	06/21/17	\$ 477,469		
Fullerton Joint Union High		Troy High	57/66514-00-017	06/22/17	\$ 3,425,704		
Jurupa Unified	Orange Riverside	Rubidoux High	57/67090-00-012	06/22/17	\$ 4,876,717		
San Ramon Valley Unified	Contra Costa	Charlotte Wood Middle	57/61804-00-031	06/22/17	\$ 1,162,640		
			57/64733-00-617	06/29/17			
Los Angeles Unified	Los Angeles	Elizabeth Learning Center					
Los Angeles Unified	Los Angeles	Sylmar Senior High	57/64733-00-618	07/06/17	\$ 3,027,167		
Los Angeles Unified	Los Angeles	Griffith Middle	57/64733-00-619	07/06/17	\$ 3,023,576		
Chaffey Joint Union High	San Bernardino	Rancho Cucamonga High	57/67652-00-004	07/12/17	\$ 9,398,565		
Gustine Unified	Stanislaus	Gustine High	57/73619-00-005	07/13/17	\$ 1,279,608		
Brawley Elementary	Imperial	Barbara Worth Junior High	57/63073-00-003	07/14/17	\$ 1,076,419		
Chaffey Joint Union High	San Bernardino	Etiwanda High	57/67652-00-005	07/14/17	\$ 19,425,446		
La Habra City Elementary	Orange	Walnut Elementary	57/66563-00-009	07/17/17	\$ 2,669,971		
Lincoln Unified	San Joaquin	Claudia Landeen Elementary	57/68569-00-016	07/17/17	\$ 1,012,180	<u>'</u>	
Lincoln Unified	San Joaquin	Lincoln Elementary	57/68569-00-017	07/17/17	\$ 798,973		
Los Angeles Unified	Los Angeles	Hoover Street Elementary	57/64733-00-620	07/18/17	\$ 2,493,434		
Los Angeles Unified	Los Angeles	Griffin Avenue Elementary	57/64733-00-621	07/18/17		\$ -	
Los Angeles Unified	Los Angeles	El Sereno Middle	57/64733-34-016	07/18/17	\$ 467,371		
Los Angeles Unified	Los Angeles	Reseda High	57/64733-39-008	07/18/17	\$ 1,622,731		
Central Union High	Imperial	Southwest High	57/63115-00-003	07/25/17	\$ 2,983,443		
Los Angeles Unified	Los Angeles	Kennedy (John F.) High	57/64733-00-622	07/25/17	\$ 1,378,141		
Los Angeles Unified	Los Angeles	Hale Charter School Academy	57/64733-00-623	07/25/17	\$ 4,231,576		
Los Angeles Unified	Los Angeles	Dana (Richard Henry) Middle	57/64733-20-019	07/25/17	\$ 1,049,442		
Larkspur Elementary	Marin	Hall Middle	57/65367-00-006	07/26/17	\$ 855,664	\$ -	
Santa Paula Unified	Ventura	McKevett Elementary	57/76828-00-002	07/26/17	\$ 1,300,289		
Torrance Unified	Los Angeles	Bert M. Lynn Middle	57/65060-00-038	07/28/17	\$ 741,833	\$ -	
Torrance Unified	Los Angeles	Edison Elementary	57/65060-00-039	07/28/17	\$ 326,165	\$ -	
Torrance Unified	Los Angeles	Evelyn Carr Elementary	57/65060-00-040	07/28/17	\$ 73,359	\$ -	
Torrance Unified	Los Angeles	Casimir Middle	57/65060-00-041	07/28/17	\$ 274,729		
Torrance Unified	Los Angeles	Jefferson Middle	57/65060-00-042	07/28/17	\$ 811,892	\$ -	
Temecula Valley Unified	Riverside	Temecula Elementary	57/75192-00-008	07/28/17	\$ 712,375		
Twin Rivers Unified	Sacramento	Noralto Elementary	57/76505-00-050	07/28/17	\$ 912,660		
Torrance Unified	Los Angeles	Riviera Elementary	57/65060-00-043	07/31/17	\$ 522,319		
Los Angeles Unified	Los Angeles	White Point Elementary	57/64733-00-624	08/01/17	\$ 1,863,739		
Placer Union High	Placer	Placer High	57/66894-00-012	08/01/17	\$ 464,452		
Torrance Unified	Los Angeles	Towers Elementary	57/65060-00-044	08/02/17	\$ 654,453		

District	County	Site Name	Application Number	OPSC Date Received	Estimated State Grant (a)	Financial Hardship (b)	Notification Occurred**
Sequoia Union High	San Mateo	Redwood High	57/69062-00-037	08/03/17	\$ 560,989		
Los Angeles Unified	Los Angeles	Chatsworth Senior High	57/64733-00-625	08/08/17	\$ 1,777,658		
Los Angeles Unified	Los Angeles	Leland Street Elementary	57/64733-00-626	08/08/17	\$ 811,630		
Los Angeles Unified	Los Angeles	Van Nuys Elementary	57/64733-00-627	08/08/17	\$ 2,651,877		
Los Angeles Unified	Los Angeles	Stagg Street Elementary	57/64733-00-628	08/08/17	\$ 1,593,293		
Azusa Unified	Los Angeles	Henry Dalton Elementary	57/64279-00-021	08/11/17	\$ 2,870,170		
Porterville Unified	Tulare	Porterville High	57/75523-00-015	08/11/17	\$ 6,176,901		
Porterville Unified	Tulare	Monache High	57/75523-00-016	08/11/17	\$ 3,199,635		
Larkspur Elementary	Marin	Neil Cummins Elementary	57/65367-00-007	08/14/17	\$ 754,398		
Rincon Valley Union Elementary	Sonoma	Village Elementary Charter	57/70896-00-011	08/14/17		\$ -	
Los Angeles Unified	Los Angeles	Coldwater Canyon Elementary	57/64733-00-629	08/16/17	\$ 2,719,964		
Los Angeles Unified	Los Angeles	San Fernando Senior High	57/64733-73-005	08/16/17	\$ 4,443,145	\$ -	
Escondido Union	San Diego	Quantum Academy	57/68098-00-013	08/16/17	\$ 985,189		
Merced River Union Elementary	Merced	Washington Elementary	57/73726-00-001	08/17/17	\$ 112,778		
McSwain Union Elementary	Merced	McSwain Elementary	57/65763-00-003	08/18/17	\$ 161,469		
Natomas Unified	Sacramento	Natomas Pacific Pathways Prep Middle	57/75283-00-003	08/18/17	+ - ,	\$ 107,040	
Caruthers Unified	Fresno	Caruthers High	57/75598-00-003	08/21/17	\$ 2,758,739		
Burbank Unified	Los Angeles	Thomas Jefferson Elementary	57/64337-00-018	08/22/17	\$ 138,270		
Irvine Unified	Orange	Santiago Hills Elementary	57/73650-00-021	08/23/17	\$ 335,448		
		College Park Elementary					
Irvine Unified	Orange	Culverdale Elementary	57/73650-00-022	08/23/17	\$ 470,630 \$ 597,498		
Irvine Unified	Orange	West Fresno Elementary	57/73650-00-023 57/76778-00-004	08/23/17 08/29/17			
Washington Unified	Fresno		57/64733-00-630				
Los Angeles Unified	Los Angeles	Markham (Edwin) Middle		08/30/17	\$ 1,804,655		
Los Angeles Unified	Los Angeles	Bell Senior High	57/64733-00-631	08/30/17	\$ 2,084,470		
Sacramento City Unified	Sacramento	Kit Carson Middle	57/67439-00-075	08/30/17	\$ 38,707		
Rincon Valley Union Elementary	Sonoma	Matanzas Elementary	57/70896-00-012	08/31/17	\$ 666,550		
Central Union Elementary	Kings	Akers Elementary	57/63883-00-001	09/01/17	\$ 434,796		
Torrance Unified	Los Angeles	West High	57/65060-00-045	09/01/17	\$ 3,338,116		
Palo Verde Union Elementary	Tulare	Palo Verde Elementary	57/72033-00-002	09/01/17	\$ 30,247		
North Monterey County Unified	Monterey	North Monterey County High	57/73825-00-010	09/07/17	\$ 3,519,183		
Sweetwater Union High	San Diego	Sweetwater High	57/68411-00-043	09/08/17	\$ 3,597,141		
Sweetwater Union High	San Diego	Hilltop Middle	57/68411-00-044	09/08/17	\$ 1,611,256		
Sweetwater Union High	San Diego	Chula Vista Senior High	57/68411-00-045	09/08/17	\$ 3,194,421	\$ -	
Sweetwater Union High	San Diego	Mar Vista Middle	57/68411-00-046	09/08/17	\$ 1,406,447		
Sweetwater Union High	San Diego	Mar Vista Senior High	57/68411-00-047	09/08/17	\$ 2,037,649		
Sweetwater Union High	San Diego	Castle Park Senior High	57/68411-00-048	09/08/17	\$ 2,157,524		
Twin Rivers Unified	Sacramento	Woodridge Elementary	57/76505-00-052	09/08/17	\$ 573,298		
Twin Rivers Unified	Sacramento	Grant Union High	57/76505-00-054	09/08/17	\$ 1,915,763		
Los Angeles Unified	Los Angeles	Robert Frost Middle	57/64733-00-632	09/13/17	\$ 5,038,547		
Los Angeles Unified	Los Angeles	Hart Street Elementary	57/64733-00-633	09/13/17	\$ 676,654	- \$	
Los Angeles Unified	Los Angeles	Alta Loma Elementary	57/64733-10-003	09/13/17	\$ 820,154		
Escondido Union	San Diego	Mission Middle	57/68098-00-014	09/14/17	\$ 3,201,633		
Weaver Union	Merced	Weaver Middle	57/65862-00-002	09/15/17	\$ 2,210,240		
Los Angeles Unified	Los Angeles	Capistrano Avenue Elementary	57/64733-00-634	09/20/17	\$ 1,204,765		
Newport-Mesa Unified	Orange	Roy O. Andersen Elementary	57/66597-00-042	09/20/17	\$ 255,268	\$ -	
Burbank Unified	Los Angeles	Bret Harte Elementary	57/64337-00-019	09/21/17	\$ 138,270		
Victor Elementary	San Bernardino	Village Elementary	57/67918-00-006	09/25/17	\$ 871,723		
Victor Elementary	San Bernardino	Mojave Vista Elementary	57/67918-00-007	09/25/17	\$ 904,696	\$ -	

District	County	Site Name	Application Number	OPSC Date Received	Estimated State Grant (a)	Financial Hardship (b)	Notification Occurred**
Yreka Union High	Siskiyou	Yreka High	57/70516-00-003	09/25/17		\$ 500,576	
Maple Elementary	Kern	Maple Elementary	57/63610-00-003	09/29/17		\$ 1,105,393	
Norwalk-La Mirada Unified	Los Angeles	John H. Glenn High	57/64840-00-027	10/04/17		\$ -	
Norwalk-La Mirada Unified	Los Angeles	Corvallis Middle	57/64840-00-028	10/06/17	\$ 1,587,197		
Norwalk-La Mirada Unified	Los Angeles	Reginald M. Benton Middle	57/64840-00-029	10/06/17	\$ 784,751		
Los Angeles Unified	Los Angeles	Emelita Street Elementary	57/64733-00-635	10/11/17	\$ 1,075,775		
Escondido Union	San Diego	Orange Glen Elementary	57/68098-00-015	10/12/17	\$ 2,211,945		
Firebaugh-Las Deltas Joint Unified	Fresno	Arthur E. Mills Intermediate	57/73809-00-005	10/12/17	\$ 937,217		
Cutler-Orosi Joint Unified	Tulare	Orosi High	57/71860-00-009	10/16/17	\$ 505,872		
Burbank Unified	Los Angeles	R. L. Stevenson Elementary	57/64337-00-020	10/17/17	\$ 605,944		
Los Angeles Unified	Los Angeles	Palms Middle	57/64733-00-636	10/17/17	\$ 3,047,951		
Southern Humboldt Joint Unified	Humboldt	Redway Elementary	57/63040-00-002	10/18/17	\$ 1,701,739		
Newhall Elementary	Los Angeles	Peachland Avenue Elementary	57/64832-00-005	10/19/17	\$ 1,460,819		
Columbia Elementary	Shasta	Columbia Elementary	57/69948-00-002	10/20/17	\$ 2,262,817		
Los Angeles Unified	Los Angeles	Broadous Elementary	57/64733-00-637	10/25/17	\$ 713,401		
Anaheim Union High	Orange	Anaheim High	57/66431-00-016	10/25/17	\$ 6,422,590		
Anaheim Union High	Orange	Cypress High	57/66431-00-017	10/25/17	\$ 3,942,420		
Downey Unified	Los Angeles	Rio Hondo Elementary	57/64451-00-030	10/27/17		\$ -	
San Marcos Unified	San Diego	Alvin M. Dunn Elementary	57/73791-00-006	10/31/17	\$ 749,808		
Los Angeles Unified	Los Angeles	Olive Vista Middle	57/64733-00-638	11/01/17	\$ 6,669,152		
San Benito High	San Benito	San Benito High	57/67538-00-005	11/01/17	\$ 8,893,601		
San Benito High	San Benito	San Benito High	57/67538-00-006	11/03/17	\$ 11,291,330		
San Marcos Unified	San Diego	Alvin M. Dunn Elementary	57/73791-00-007	11/03/17	\$ 2,716,054		
Jurupa Unified	Riverside	Mission Bell Elementary	57/67090-00-013	11/09/17	\$ 1,435,563		
Chaffey Joint Union High	San Bernardino	Chaffey High	57/67652-00-006	11/09/17	\$ 21,161,925		
Armona Union Elementary	Kings	Armona Elementary	57/63875-00-002	11/13/17		\$ 244,260	
Romoland Elementary	Riverside	Romoland Elementary	57/67231-00-002	11/14/17	\$ 2,021,328		
Visalia Unified	Tulare	Mineral King Elementary	57/72256-00-022	11/16/17	\$ 4,085,803		
Muroc Joint Unified	Kern	Bailey Avenue Elementary	57/63685-00-009	11/22/17		\$ 232,023	
Elk Grove Unified	Sacramento	Franklin High	57/67314-00-020	11/28/17	\$ 1,131,367		
San Jacinto Unified	Riverside	San Jacinto High	57/67249-00-008	11/29/17	\$ 2,089,406		
Corona-Norco Unified	Riverside	Centennial High	57/67033-00-017	11/29/17	\$ 1,344,548		
Fullerton Joint Union High	Orange	Fullerton Union High	57/66514-00-018	12/01/17	\$ 981,045		
Millville Elementary	Shasta	Millville Elementary	57/70052-00-003	12/01/17	\$ 678,155		
Los Angeles Unified	Los Angeles	La Salle Avenue Elementary	57/64733-00-639	12/04/17	\$ 3,367,284		
Elk Grove Unified	Sacramento	Laguna Creek High	57/67314-00-021	12/05/17	\$ 3,491,746		
Buena Park Elementary	Orange	Buena Park Junior High	57/66456-00-008	12/03/17	\$ 2,068,018		
Buena Park Elementary	Orange	Carl E. Gilbert Elementary	57/66456-00-009	12/07/17	\$ 1,114,370		
Buena Park Elementary	Orange	James A. Whitaker Elementary	57/66456-00-010	12/07/17	\$ 1,570,372		
Buena Park Elementary	Orange	·	57/66456-00-011	12/07/17	\$ 997,188		
		Charles G. Emery Elementary	57/66456-00-011				
Buena Park Elementary Centralia Elementary	Orange	Mabel L. Pendleton Elementary  Centralia Elementary	57/66472-00-012	12/07/17 12/07/17	\$ 1,104,993 \$ 1,644,013	·	
San Bernardino City Unified	Orange San Bernardino	•	57/67876-00-106	12/07/17			
		Muscoy Elementary		12/07/17			
San Ysidro Elementary	San Diego	Smythe Elementary  La Mirada Elementary	57/68379-00-002 57/68379-00-003	12/07/17			
San Ysidro Elementary	San Diego						
Santa Ynez Valley Union High	Santa Barbara	Santa Ynez Valley Union High	57/69328-00-001	12/07/17	\$ 9,557,589		
Buena Park Elementary	Orange	Arthur F. Corey Elementary	57/66456-00-013	12/15/17	\$ 1,132,892		
Buena Park Elementary	Orange	Gordon H. Beatty Elementary	57/66456-00-014	12/15/17	\$ 1,300,307	\$ -	

			Application	OPSC Date	Estimated State	Financial	Notification
District	County	Site Name	Number	Received	Grant (a)	Hardship (b)	Occurred**
Trinity Alps Unified	Trinity	Trinity High	57/76513-00-001	12/15/17		\$ -	
Downey Unified	Los Angeles	Gauldin Elementary	57/64451-00-031	12/18/17	\$ 1,809,488		
San Marino Unified	Los Angeles	Huntington Middle	57/64964-00-008	12/20/17	\$ 2,431,828		
Del Mar Union Elementary	San Diego	Carmel Del Mar Elementary	57/68056-00-004	12/22/17	\$ 2,376,647		
Lowell Joint	Los Angeles	Olita Elementary	57/64766-00-001	12/26/17	\$ 3,060,024		
Irvine Unified	Orange	Stone Creek Elementary	57/73650-00-024	12/26/17	\$ 1,411,210		
Hayward Unified	Alameda	Hayward High	57/61192-00-003	12/28/17	\$ 9,871,566		
Hayward Unified	Alameda	Tennyson High	57/61192-00-004	12/28/17	\$ 2,954,628		
Hayward Unified	Alameda	Mt Eden High	57/61192-00-005	12/28/17	\$ 10,564,457		
Clovis Unified	Fresno	Buchanan High	57/62117-00-056	01/02/18	\$ 10,402,026		
Cypress Elementary	Orange	Margaret Landell Elementary	57/66480-00-006	01/02/18	\$ 988,220		
Elk Grove Unified	Sacramento	Valley High	57/67314-00-022	01/04/18	\$ 1,570,493		
Jurupa Unified	Riverside	Rubidoux High	57/67090-00-014	01/08/18	\$ 5,548,044		
Buellton Union Elementary	Santa Barbara	Jonata Middle	57/69138-00-002	01/08/18	\$ 1,405,957		
Butteville Union Elementary	Siskiyou	Butteville Elementary	57/70201-00-002	01/08/18	\$ 93,592	\$ 62,394	
Paradise Unified	Butte	Paradise Senior High	57/61531-00-003	01/12/18	\$ 4,482,717	\$ -	
William S. Hart Union High	Los Angeles	Placerita Junior High	57/65136-00-010	01/16/18	\$ 1,492,386	\$ -	
Alhambra Unified	Los Angeles	Repetto Elementary	57/75713-00-028	01/16/18	\$ 2,931,994		
Alhambra Unified	Los Angeles	Monterey Highlands Elementary	57/75713-00-029	01/16/18	\$ 1,706,453		
San Ramon Valley Unified	Contra Costa	Stone Valley Middle	57/61804-00-032	01/17/18	\$ 4,133,251		
Monson-Sultana Joint Union Elementary	Tulare	Monson-Sultana Elementary	57/72009-00-002	01/22/18	\$ 118,375		
Elk Grove Unified	Sacramento	Sierra-Enterprise Elementary	57/67314-00-023	01/24/18	\$ 1,549,084	\$ -	
Merced City Elementary	Merced	Luther Burbank Elementary	57/65771-00-015		\$ 1,852,259	\$ -	
Elk Grove Unified	Sacramento	Florin High	57/67314-00-024	01/25/18	\$ 5,258,009		
Irvine Unified	Orange	Irvine High	57/73650-00-025	01/25/18	\$ 3,874,257		
Irvine Unified	Orange	University High	57/73650-00-026	01/25/18	\$ 654,092		
Los Angeles Unified	Los Angeles	George Washington Carver Middle	57/64733-00-640	02/07/18	\$ 4,864,058	\$ -	
Los Angeles Unified	Los Angeles	Harrison Street Elementary	57/64733-00-641	02/12/18	\$ 1,904,407	\$ -	
Los Angeles Unified	Los Angeles	First Street Elementary	57/64733-00-642	02/12/18	\$ 2,634,671	\$ -	
Los Angeles Unified	Los Angeles	Main Street Elementary	57/64733-00-643	02/12/18	\$ 8,234,489		
San Diego Unified	San Diego	University City High	57/68338-00-230	02/13/18	\$ 12,621,539	\$ -	
Temecula Valley Unified	Riverside	Temecula Middle	57/75192-00-009	02/13/18	\$ 5,317,887		
Atwater Elementary	Merced	Mitchell Intermediate	57/65631-00-007	02/15/18	\$ 5,526,380		
Atwater Elementary	Merced	Bellevue Elementary	57/65631-00-008	02/15/18	\$ 467,043		
Grossmont Union High	San Diego	Granite Hills High	57/68130-00-027	02/15/18	\$ 619,301		
Twin Rivers Unified	Sacramento	Warren A Allison Elementary	57/76505-00-055	02/16/18	\$ 644,619		
Twin Rivers Unified	Sacramento	Westside Elementary	57/76505-00-056	02/16/18	\$ 1,170,571		
Los Angeles Unified	Los Angeles	Nobel Junior Magnet Center	57/64733-00-644		\$ 2,641,139		
Los Angeles Unified	Los Angeles	Wilmington Middle	57/64733-00-645	02/20/18	\$ 1,404,708		
Los Angeles Unified	Los Angeles	Haddon Avenue Elementary	57/64733-00-646	02/20/18	\$ 536,406		
Los Angeles Unified	Los Angeles	Albion Street Elementary	57/64733-00-647	02/20/18	\$ 2,199,699		
Los Angeles Unified	Los Angeles	Edwin Markham Middle	57/64733-00-648	02/20/18	\$ 2,487,925	\$ -	
Los Angeles Unified	Los Angeles	Florence Nightingale Middle	57/64733-08-007	02/20/18	\$ 2,028,913		
Los Angeles Unified	Los Angeles	Glenn Hammond Curtiss Middle	57/64733-32-023	02/20/18	\$ 930,225		
Los Angeles Unified	Los Angeles	Jordan High School Magnet	57/64733-68-008	02/20/18	\$ 2,284,577		
Twin Rivers Unified	Sacramento	Rio Linda High	57/76505-00-057	02/20/18	\$ 1,687,709	\$ -	
Kentfield Elementary	Marin	Adaline E Kent Middle	57/65334-00-003	02/26/18	\$ 1,206,043		
Los Angeles Unified	Los Angeles	Robert F Kennedy Elementary	57/63334-00-003	02/26/18	\$ 1,206,043		

District		Cita Nama	Application	OPSC Date	Estimated State	Financial	Notification
District	County	Site Name	Number	Received	Grant (a)	Hardship (b)	Occurred**
Los Angeles Unified	Los Angeles	Sixty-Eighth Street Elementary	57/64733-00-650	02/27/18	\$ 1,012,789		
Los Angeles Unified	Los Angeles	Ulysses S Grant Senior High	57/64733-00-651	02/27/18	\$ 2,313,254		
Los Angeles Unified	Los Angeles	Bell Senior High	57/64733-00-652	02/27/18	\$ 2,904,452		
San Ramon Valley Unified	Contra Costa	California High	57/61804-00-033	03/01/18	\$ 920,156		
Irvine Unified	Orange	Eastshore Elementary	57/73650-00-027	03/02/18	\$ 694,305		
Irvine Unified	Orange	Springbrook Elementary	57/73650-00-028	03/02/18	\$ 3,097,577	\$ -	
Irvine Unified	Orange	Westpark Elementary	57/73650-00-029	03/02/18	\$ 3,415,758	\$ -	
Los Angeles Unified	Los Angeles	Rowan Avenue Elementary	57/64733-00-653		\$ 3,054,459		
Los Angeles Unified	Los Angeles	Kester Avenue Elementary	57/64733-00-654	03/07/18	\$ 837,340		
Los Angeles Unified	Los Angeles	Chandler Elementary School	57/64733-00-655	03/07/18	\$ 552,849		
Los Angeles Unified	Los Angeles	Locke High School	57/64733-00-656	03/07/18	\$ 2,788,345	\$ -	
Los Angeles Unified	Los Angeles	Eagle Rock High	57/64733-00-657	03/07/18	\$ 5,881,556		
Los Angeles Unified	Los Angeles	Woodrow Wilson Senior High	57/64733-00-658	03/07/18	\$ 3,778,899		
Los Angeles Unified	Los Angeles	John F Kennedy High	57/64733-00-659	03/07/18	\$ 1,186,141		
Los Angeles Unified	Los Angeles	John Marshall Senior High	57/64733-12-010	03/07/18	\$ 2,007,360		
Los Angeles Unified	Los Angeles	Western Avenue Elementary	57/64733-25-011	03/07/18	\$ 3,032,859		
Los Angeles Unified	Los Angeles	Gault Street Elementary	57/64733-37-007	03/07/18	\$ 370,632	\$ -	
Los Angeles Unified	Los Angeles	Bonita Street Elementary	57/64733-54-026	03/07/18	\$ 572,611	\$ -	
South San Francisco Unified	San Mateo	Monte Verde Elementary	57/69070-00-016	03/09/18	\$ 983,845	\$ -	
Delano Union Elementary	Kern	Del Vista Elementary	57/63404-00-003	03/13/18	\$ 3,013,353		
Dinuba Unified	Tulare	Roosevelt Elementary	57/75531-00-011	03/13/18	\$ 1,548,789		
Los Angeles Unified	Los Angeles	McKinley Avenue Elementary	57/64733-00-660	03/14/18	\$ 348,676		
Los Angeles Unified	Los Angeles	Taft (William Howard) High	57/64733-00-661		\$ 721,067	\$ -	
Los Angeles Unified	Los Angeles	Benjamin Franklin Senior High	57/64733-00-662	03/14/18	\$ 797,799		
Los Angeles Unified	Los Angeles	Hollywood Senior High	57/64733-00-663	03/14/18	\$ 6,482,058		
Los Angeles Unified	Los Angeles	Reseda Elementary	57/64733-00-664	03/14/18	\$ 1,482,368		
Los Angeles Unified	Los Angeles	James Monroe High	57/64733-00-665	03/14/18	\$ 2,292,973	\$ -	
Los Angeles Unified	Los Angeles	South Gate Middle	57/64733-16-012	03/14/18	\$ 1,154,193		
Los Angeles Unified	Los Angeles	Van Nuys Senior High	57/64733-27-010	03/14/18	\$ 6,339,910		
Los Angeles Unified	Los Angeles	Grover Cleveland High	57/64733-41-007	03/14/18	\$ 4,262,185		
Los Angeles Unified	Los Angeles	Pacific Boulevard	57/64733-74-002	03/14/18	\$ 747,956		
Gerber Union Elementary	Tehama	Gerber Elementary	57/71548-00-002	03/15/18	\$ 116,939		
Twin Rivers Unified	Sacramento	Madison Elementary	57/76505-00-058	03/15/18	\$ 1,189,769		
Temecula Valley Unified	Riverside	Paloma Elementary	57/75192-00-010	03/13/18	\$ 1,520,714		
Temecula Valley Unified	Riverside	Red Hawk Elementary	57/75192-00-010	03/20/18	\$ 2,813,360		
	Riverside	Pauba Valley Elementary	57/75192-00-011	03/20/18	\$ 1,520,714		
Temecula Valley Unified		Roosevelt Elementary	57/64725-05-001	03/20/18	\$ 6,227,165		
Long Beach Unified Los Angeles Unified	Los Angeles					<del>ф</del> -	
	Los Angeles	Belmont Senior High	57/64733-00-666				
Los Angeles Unified	Los Angeles	Balboa Gifted/High Ability Magnet Elementary	57/64733-00-667	03/21/18	\$ 784,830		
Los Angeles Unified	Los Angeles	Millikan Middle	57/64733-00-668	03/21/18	\$ 956,714		
Los Angeles Unified	Los Angeles	Lull Special Education	57/64733-00-669	03/21/18	\$ 696,153	\$ -	
Los Angeles Unified	Los Angeles	52nd Street Elementary	57/64733-00-670	03/21/18	\$ 2,152,602		
Mother Lode Union Elementary	El Dorado	Indian Creek Elementary	57/61929-00-005	03/22/18	\$ 2,336,628		
Waugh Elementary	Sonoma	Meadow Elementary	57/70995-00-001	03/22/18	\$ 1,033,178		
Benicia Unified	Solano	Joe Henderson Elementary	57/70524-00-010	03/23/18	\$ 724,721		
Benicia Unified	Solano	Benicia Middle	57/70524-00-011	03/26/18	\$ 830,584		
Benicia Unified	Solano	Matthew Turner Elementary	57/70524-00-012	03/26/18	\$ 787,575	\$ -	
Los Angeles Unified	Los Angeles	El Camino Real High	57/64733-44-006	03/28/18	\$ 1,071,828	\$ -	

District	County	Site Name	Application Number	OPSC Date Received	Estimated State Grant (a)	Financial Hardship (b)	Notification Occurred**
Livingston Union	Merced	Campus Park Elementary	57/65748-00-003	03/28/18	\$ 1,398,819		Occurred
Livingston Union	Merced	Selma Herndon Elementary	57/65748-00-004	03/28/18	\$ 1,233,166		
Livingston Union	Merced	Yamato Colony Elementary	57/65748-00-005	03/28/18	\$ 2,686,921		
Cutler-Orosi Joint Unified	Tulare	Palm Elementary	57/71860-00-010	03/28/18	\$ 1,020,048		
Cutler-Orosi Joint Unified	Tulare	Golden Valley Elementary	57/71860-00-011	03/28/18	\$ 3,172,443		
Cutler-Orosi Joint Unified	Tulare	El Monte Middle	57/71860-00-012	03/28/18	\$ 1,744,081		
Dublin Unified	Alameda	Dublin High	57/75093-00-010	03/28/18	\$ 9,246,629		
Temple City Unified	Los Angeles	Longden Elementary	57/65052-00-012		\$ 4,207,743		
Alvord Unified	Riverside	Valley View Elementary	57/66977-00-019	03/30/18	\$ 1,134,030		
Santa Ynez Valley Union High	Santa Barbara	Santa Ynez Valley Union High	57/69328-00-002	03/30/18	\$ 9,690,985		
Delano Union Elementary	Kern	Albany Park Elementary	57/63404-00-004	04/02/18	\$ 2,143,037		
Delano Union Elementary	Kern	Nueva Vista Language Academy	57/63404-00-005	04/02/18	\$ 2,479,934		
Standard Elementary	Kern	Standard Middle	57/63792-00-002	04/02/18	\$ 6,160,251		
Buckeye Union Elementary	El Dorado	Blue Oak Elementary	57/61838-00-008	04/03/18	\$ 2,975,476		
Los Angeles Unified	Los Angeles	Venice Senior High	57/64733-00-671	04/04/18	\$ 7,404,266		
Los Angeles Unified	Los Angeles	San Fernando Middle	57/64733-28-016	04/04/18	\$ 2,280,771	\$ -	
Benicia Unified	Solano	Mary Farmar Elementary	57/70524-00-013	04/04/18	\$ 728,292		
Benicia Unified	Solano	Robert Semple Elementary	57/70524-00-013	04/05/18	\$ 728,292		
		Los Angeles Center for Enriched Studies					
Los Angeles Unified	Los Angeles		57/64733-00-672	04/11/18			
San Bernardino City Unified	San Bernardino	San Andreas High	57/67876-00-107	04/11/18	\$ 646,695		
Irvine Unified	Orange	Rancho San Joaquin Middle	57/73650-00-030		\$ 543,617		
Mujroc Joint Unified	Kern	Bailey Avenue Elementary	57/63685-00-009	04/12/18	\$ 3,160,473		
Coalinga-Huron Unified	Fresno	Huron Elementary	57/62125-00-008		\$ 3,663,751		
Davis Joint Unified	Yolo	Davis Senior High	57/72678-00-014		\$ 1,399,278		
Benicia Unified	Solano	Benicia High	57/70524-00-015	04/16/18	\$ 3,765,446		
Fullerton Joint Union High	Orange	Sunny Hills High	57/66514-00-019	04/17/18	\$ 98,846		
Fullerton Joint Union High	Orange	Troy High	57/66514-00-020		\$ 1,713,218		
Los Angeles Unified	Los Angeles	Chatsworth High	57/64733-00-673	04/18/18	\$ 4,929,033		
Los Angeles Unified	Los Angeles	Lorena Street Elementary	57/64733-00-674	04/18/18	\$ 1,037,103		
Los Angeles Unified	Los Angeles	Banning (Phineas) Senior High	57/64733-32-024	04/18/18	\$ 1,041,187		
Clay Joint Elementary	Fresno	Clay Elementary	57/62109-00-003	04/19/18	\$ 772,104		
Elk Grove Unified	Sacramento	Elk Grove Elementary	57/67314-00-025	04/23/18	\$ 1,016,091		
Tahoe-Truckee Unified	Placer	Glenshire Elementary	57/66944-00-014	04/24/18	\$ 837,536		
Sacramento City Unified	Sacramento	C K McClatchy High	57/67439-00-076	04/24/18	\$ 2,545,153		
South San Francisco Unified	San Mateo	South San Francisco High	57/69070-00-017	04/24/18	\$ 746,113		
Cupertino Union	Santa Clara	Cupertino Middle	57/69419-00-026	04/24/18	\$ 3,096,480		
Cupertino Union	Santa Clara	Manuel De Vargas Elementary	57/69419-00-027	04/24/18	\$ 632,641		
Cupertino Union	Santa Clara	Montclaire Elementary	57/69419-00-028		\$ 647,975		
Golden Plains Unified	Fresno	Tranquillity High	57/75234-00-005	04/24/18	\$ 1,386,105	\$ -	
Los Angeles Unified	Los Angeles	Verdugo Hills Senior High	57/64733-00-675	04/25/18	\$ 2,416,917	\$ -	
Los Angeles Unified	Los Angeles	Gridley Street Elementary	57/64733-00-676	04/25/18	\$ 1,095,306	\$ -	
Los Angeles Unified	Los Angeles	Sylmar Senior High	57/64733-00-677	04/25/18	\$ 866,850	\$ -	
Los Angeles Unified	Los Angeles	Taft (William Howard) Senior High	57/64733-00-678	04/25/18	\$ 1,124,582		
Los Angeles Unified	Los Angeles	Reseda Elementary	57/64733-00-679	04/25/18	\$ 685,352		
Los Angeles Unified	Los Angeles	Coldwater Canyon Elementary	57/64733-00-680	04/25/18	\$ 3,245,312		
Los Angeles Unified	Los Angeles	Thomas Jefferson Senior High	57/64733-13-010	04/25/18	\$ 1,883,555		
Los Angeles Unified	Los Angeles	Carson Senior High	57/64733-54-027		\$ 6,125,746		
Lakeport Unified	Lake	Clear Lake High	57/64030-00-008	04/26/18	\$ 784,683		

			Application	OPSC Date	Estimated State	Financial	Notification
District	County	Site Name	Number	Received	Grant (a)	Hardship (b)	Occurred**
Black Butte Union Elementary	Shasta	Black Butte Elementary	57/69880-00-003	05/01/18		\$ -	
Los Angeles Unified	Los Angeles	Annalee Avenue Elementary	57/64733-00-681	05/02/18	\$ 668,195		
Los Angeles Unified	Los Angeles	Alexander Hamilton Senior High	57/64733-00-682	05/02/18	\$ 1,207,579		
Los Angeles Unified	Los Angeles	Walter Reed Middle	57/64733-00-683	05/02/18	\$ 1,630,748		
Los Angeles Unified	Los Angeles	Downtown Business High	57/64733-00-684	05/02/18	\$ 5,096,247		
Los Angeles Unified	Los Angeles	Joseph Le Conte Middle	57/64733-00-685	05/02/18	\$ 609,079		
Las Virgenes Unified	Los Angeles	Lupin Hill Elementary	57/64683-00-010	05/03/18	\$ 907,224		
Centinela Valley Union High	Los Angeles	Lawndale High	57/64352-00-007		\$ 1,666,540		
Golden Plains Unified	Fresno	Helm Elementary	57/75234-00-006	05/04/18	\$ 273,216		
South San Francisco Unified	San Mateo	Spruce Elementary	57/69070-00-018	05/07/18	\$ 963,293		
South San Francisco Unified	San Mateo	Ponderosa Elementary	57/69070-00-019	05/07/18	\$ 667,709	\$ -	
Cupertino Union	Santa Clara	Nelson S Dilworth Elementary	57/69419-00-029	05/07/18	\$ 510,003		
Soquel Union Elementary	Santa Cruz	Soquel Elementary	57/69849-00-006	05/07/18	\$ 227,584	\$ -	
Soquel Union Elementary	Santa Cruz	Santa Cruz Gardens Elementary	57/69849-00-007	05/07/18	\$ 45,993	\$ -	
Soquel Union Elementary	Santa Cruz	Main Street Elementary	57/69849-00-008	05/07/18	\$ 484,424	\$ -	
Kelseyville Unified	Lake	Kelseyville High	57/64014-00-002	05/08/18	\$ 3,235,923	\$ -	
Visalia Unified	Tulare	Goshen Elementary	57/72256-00-023	05/08/18	\$ 1,637,692		
Visalia Unified	Tulare	Mt Whitney High	57/72256-00-024	05/08/18	\$ 1,606,243		
Visalia Unified	Tulare	Redwood High	57/72256-00-025	05/08/18	\$ 673,562		
Visalia Unified	Tulare	Royal Oaks Elementary	57/72256-00-026	05/08/18	\$ 859,384		
Norwalk-La Mirada Unified	Los Angeles	Julia B Morrison Elementary	57/64840-00-030		\$ 178,787		
Oxnard	Ventura	Harrington Elementary	57/72538-00-027	05/10/18	\$ 584,890		
Irvine Unified	Orange	Brywood Elementary	57/73650-00-031		\$ 2,870,668	\$ -	
Hollister	San Benito	Rancho San Justo	57/67470-00-003	05/11/18	\$ 1,567,920		
Willows Unified	Glenn	Willows High	57/62661-00-005	05/15/18	\$ 2,842,688		
Los Angeles Unified	Los Angeles	Logan Street Elementary	57/64733-00-686	05/15/18	\$ 656,134		
Los Angeles Unified	Los Angeles	Humphreys Avenue Elementary	57/64733-00-687	05/15/18	\$ 6,897,346		
Los Angeles Unified	Los Angeles	Audubon Middle	57/64733-00-688	05/15/18	\$ 3,835,933		
Los Angeles Unified	Los Angeles	Francisco Bravo Medical Magnet High	57/64733-00-689	05/15/18	\$ 1,895,608		
Los Angeles Unified	Los Angeles	Loyola Village Elementary	57/64733-00-690	05/15/18	\$ 561,038		
Los Angeles Unified	Los Angeles	Theodore Roosevelt Senior High	57/64733-05-018	05/15/18	\$ 2,530,954		
Barstow Unified	San Bernardino	Skyline North Elementary	57/67611-00-002	05/16/18	\$ 2,775,233		
Twin Rivers Unified	Sacramento	Pacific Career and Technology High	57/76505-00-059	05/16/18	\$ 2,455,163		
Twin Rivers Unified	Sacramento	Hazel Strauch Elementary	57/76505-00-069	05/16/18	\$ 1,475,739		
Twin Rivers Unified	Sacramento	Sierra View Elementary	57/76505-00-061	05/16/18	\$ 662,000		
Twin Rivers Unified	Sacramento	Pioneer Elementary	57/76505-00-061	05/16/18	\$ 1,116,763		
Twin Rivers Unified	Sacramento	Kohler Elementary	57/76505-00-062	05/16/18	\$ 540,891		
Coalinga-Huron Unified	Fresno	Sunset Elementary	57/62125-00-009		\$ 1,901,985	φ <u>-</u>	
		Henry F Bishop Elementary	57/62125-00-019	05/17/18	\$ 654,137		
Coalinga-Huron Unified	Fresno						
Hollister	San Benito	Gabilan Hills	57/67470-00-004	05/17/18	\$ 896,187		
Gravenstein Union Elementary	Sonoma	Gravenstein Elementary	57/70714-00-003	05/17/18	\$ 2,144,261	\$ -	
Wasco Union Elementary	Kern	Palm Avenue Elementary	57/63842-00-004	05/21/18	\$ 949,748		
Elk Grove Unified	Sacramento	Union House Elementary	57/67314-00-026	05/21/18	\$ 1,603,056		
Tustin Unified	Orange	Robert Heideman Elementary	57/73643-00-022	05/21/18	\$ 2,913,416		
Konocti Unified	Lake	Konocti Education Center	57/64022-00-012	05/22/18	\$ 872,113		
Los Angeles Unified	Los Angeles	Charles Maclay Middle	57/64733-00-691	05/22/18	\$ 2,688,503		
Los Angeles Unified	Los Angeles	Forty-Ninth Street Elementary	57/64733-00-692	05/22/18	\$ 551,314		
Los Angeles Unified	Los Angeles	Apperson Street Elementary	57/64733-00-693	05/22/18	\$ 838,001	\$ -	

			Application	OPSC Date	Estimated State	Financial	Notification
District	County	Site Name	Number	Received	Grant (a)	Hardship (b)	Occurred**
Los Angeles Unified	Los Angeles	Los Angeles High	57/64733-00-694	05/22/18		\$ -	
Los Angeles Unified	Los Angeles	Garden Grove Elementary	57/64733-00-695	05/22/18	\$ 711,536		
Round Valley Unified	Mendocino	Round Valley High	57/65607-00-001	05/22/18	\$ 1,003,579		
Round Valley Unified	Mendocino	Round Valley Elementary	57/65607-00-002	05/22/18	\$ 1,554,144		
Jurupa Unified	Riverside	Glen Avon Elementary	57/67090-00-015	05/22/18	\$ 3,271,033	\$ -	
Grossmont Union High	San Diego	Valhalla High	57/68130-12-001	05/22/18	\$ 424,477		
San Dieguito Union High	San Diego	Torrey Pines High	57/68346-00-007	05/22/18	\$ 13,663,077		
Morgan Hill Unified	Santa Clara	Paradise Valley Engineering Academy	57/69583-00-012	05/22/18	\$ 2,318,970	\$ -	
Morgan Hill Unified	Santa Clara	Paradise Valley Engineering Academy	57/69583-00-013	05/22/18	\$ 614,091	\$ -	
Oxnard	Ventura	Lemonwood Elementary	57/72538-00-028	05/24/18	\$ 818,846	\$ -	
Elk Grove Unified	Sacramento	John Reith Elementary	57/67314-00-027	05/25/18	\$ 2,635,486		
Los Angeles Unified	Los Angeles	Emerson (Ralph Waldo) Junior M	57/64733-00-696	05/29/18	\$ 1,002,746		
Los Angeles Unified	Los Angeles	Johnnie Cochran, Jr, Middle	57/64733-00-697	05/29/18	\$ 2,116,017		
Los Angeles Unified	Los Angeles	North Hollywood Senior High	57/64733-22-014	05/29/18	\$ 3,567,845		
West Covina Unified	Los Angeles	West Covina High	57/65094-00-014	05/30/18	\$ 4,443,279		
San Juan Unified	Sacramento	Fair Oaks Elementary	57/67447-00-063	05/30/18	\$ 1,347,587		
Hollister	San Benito	R O Hardin Elementary	57/67470-00-005	05/30/18	\$ 4,306,262		
Atascadero Unified	San Luis Obispo	Santa Margarita Elementary	57/68700-00-007	05/30/18	\$ 2,043,520		
Santa Ana Unified	Orange	Washington Elementary	57/66670-00-053	05/31/18	\$ 4,236,001		
Cambrian	Santa Clara	Ida Price Middle	57/69385-00-014	06/04/18			
Cambrian	Santa Clara	Steindorf STEAM K-8 Magnet	57/69385-00-015	06/04/18	\$ 2,739,367		
Cambrian	Santa Clara	Bagby Elementary	57/69385-00-016	06/04/18	\$ 410,783		
Cambrian	Santa Clara	Farnham Elementary	57/69385-00-017		\$ 874,369	\$ -	
Cambrian	Santa Clara	Fammatre Elementary	57/69385-00-017	06/04/18	\$ 884,080		
Dublin Unified		Murray Elementary		06/04/18	\$ 2,238,407		
Clovis Unified	Alameda Fresno	Lincoln Elementary	57/75093-00-011 57/62117-00-057	06/05/18	\$ 616,620		
Dublin Unified	Alameda	Wells Middle	57/75093-00-012	06/06/18	\$ 1,048,020	Ф -	
Dublin Unified	Alameda	Wells Middle	57/75093-00-013	06/06/18	\$ 1,870,401		
Dublin Unified	Alameda	Dublin Elementary	57/75093-00-014	06/06/18	\$ 2,924,401		
Galt Joint Union High	Sacramento	Galt High	57/67355-00-002	06/08/18	\$ 4,162,983	\$ -	
San Bernardino City Unified	San Bernardino	San Bernardino High	57/67876-00-108	06/12/18			
Los Angeles Unified	Los Angeles	Cienega Elementary	57/64733-00-698	06/13/18	\$ 1,370,920		
Los Angeles Unified	Los Angeles	Canoga Park Senior High	57/64733-00-699	06/13/18	\$ 4,964,944		
Los Angeles Unified	Los Angeles	Harrison Street Elementary	57/64733-00-700	06/13/18	\$ 1,024,516		
Riverdale Joint Unified	Fresno	Riverdale Elementary	57/75408-00-006	06/14/18	\$ 690,356		
Tracy Joint Unified	San Joaquin	Central Elementary	57/75499-00-012	06/14/18	\$ 2,987,345		
Solana Beach Elementary	San Diego	Solana Highlands Elementary	57/68387-00-003	06/15/18	\$ 2,573,516	\$ -	
Barstow Unified	San Bernardino	Barstow Fine Arts Academy (formerly Barstow Inte			\$ 4,053,288		
Pleasant View Elementary	Tulare	Pleasant View Elementary	57/72058-00-002	06/18/18	\$ 1,278,676		
Twin Rivers Unified	Sacramento	Harmon Johnson Elementary	57/76505-00-064	06/19/18	\$ 4,102,973		
Centralia Elementary	Orange	George B Miller Elementary	57/66472-00-011	06/22/18	\$ 332,218	\$ -	
Centralia Elementary	Orange	Raymond Temple Elementary	57/66472-00-012	06/22/18	\$ 687,831		
Grossmont Union High	San Diego	El Cajon Valley High	57/68130-00-028	06/22/18	\$ 3,143,831		
Sweetwater Union High	San Diego	Bonita Vista Middle	57/68411-00-049	06/25/18	\$ 1,419,295		
San Marcos Unified	San Diego	La Costa Meadows Elementary	57/73791-00-008	06/25/18	\$ 4,494,708		
Colton Joint Unified	San Bernardino	Michael D'Arcy Elementary	57/67686-00-025	06/26/18	\$ 607,820		
San Ramon Valley Unified	Contra Costa	California High	57/61804-00-034	06/28/18	\$ 3,194,794	\$ -	
Clovis Unified	Fresno	Alta Sierra Intermediate	57/62117-00-058	06/28/18	\$ 4,357,733	\$ -	

District	County	Site Name	Application Number	OPSC Date Received	Estimated State Grant (a)	Financial Hardship (b)	Notification Occurred**
Santa Ana Unified	Orange	Garfield Elementary	57/66670-00-054	06/28/18	\$ 3,245,002		Occurred
Grossmont Union High	San Diego	West Hills High	57/68130-00-029	06/28/18	\$ 6,613,614		
Rescue Union Elementary	El Dorado	Lake Forest Elementary	57/61978-00-004	06/29/18	\$ 1,988,626		
Western Placer Unified	Placer	Glen Edwards Middle	57/66951-00-003	06/29/18	\$ 5,187,814		
Wright Elementary	Sonoma	J X Wilson Elementary	57/71035-00-003	07/03/18	\$ 290,190		
Hydesville Elementary	Humboldt	Hydesville Elementary	57/62885-00-001	07/05/18	\$ 259,295		
Elk Grove Unified	Sacramento	Samuel Jackman Middle	57/67314-00-028	07/00/18	\$ 3,294,373		
Elk Grove Unified	Sacramento	Eddy Middle School	57/67314-00-029		\$ 4,124,718	\$ -	
Elk Grove Unified	Sacramento	David Reese Elementary	57/67314-00-030	07/09/18	\$ 1,585,986		
Elk Grove Unified	Sacramento	Jackson Elementary	57/67314-00-030	07/09/18	\$ 1,792,428		
Elk Grove Unified	Sacramento	Florin Elementary	57/67314-00-031	07/09/18	\$ 2,821,509		
Los Angeles Unified	Los Angeles	Dodson Middle School	57/64733-20-020	07/10/18	\$ 2,394,270	φ <u>-</u>	
Muroc Joint Unified	Kern	Boron Junior-Senior High	57/63685-00-010	07/11/18	\$ 3,108,287		
	Del Norte	Joe Hamilton Elementary		07/12/18	\$ 500,295		
Del Norte County Unified		·	57/61820-00-007 57/75234-00-007	07/13/18			
Golden Plains Unified	Fresno	San Joaquin Elementary			\$ 3,776,997	\$ -	
Imperial County Office of Education	Imperial	De Anza 9th Grade Academy	57/10132-00-002	07/16/18	\$ 319,723		
Elk Grove Unified	Sacramento	Florin High	57/67314-00-033	07/16/18	\$ 6,021,182		
Solana Beach Elementary	San Diego	Skyline Elementary	57/68387-00-004	07/17/18	\$ 591,537		
Firebaugh-Las Deltas Unified	Fresno	Firebaugh Middle	57/73809-00-006	07/17/18	\$ 513,079		
Norwalk-La Mirada Unified	Los Angeles	Los Alisos Middle	57/64840-00-031	07/18/18	\$ 1,508,943		
Fountain Valley Elementary	Orange	Masuda (Kazuo) Middle	57/66498-00-012	07/19/18	\$ 2,829,122	\$ -	
La Honda-Pescadero Unified	San Mateo	La Honda Elementary	57/68940-00-001	07/19/18	\$ 769,626	\$ -	
Sequoia Union High	San Mateo	Sequoia High	57/69062-00-038		\$ 2,850,756		
Franklin-McKinley Elementary	Santa Clara	Windmill Springs Elementary	57/69450-00-011	07/19/18	\$ 2,646,603		
Franklin-McKinley Elementary	Santa Clara	Windmill Springs Elementary	57/69450-00-012	07/19/18	\$ 577,483		
Torrance Unified	Los Angeles	Edward J Richardson Middle	57/65060-00-046	07/20/18	\$ 855,104	\$ -	
Ocean View Elementary	Orange	Westmont Elementary	57/66613-00-023	07/20/18	\$ 148,414		
William S. Hart Union High	Los Angeles	Sierra Vista Junior High	57/65136-00-011	07/24/18	\$ 121,354	\$ -	
Fullerton Joint Union High	Orange	La Habra High	57/66514-00-021	07/24/18	\$ 964,915	\$ -	
Atascadero Unified	San Luis Obispo	Atascadero High	57/68700-00-008	07/24/18	\$ 1,343,650	\$ -	
Fairfield-Suisun Unified	Solano	Fairview Elementary	57/70540-00-018	07/24/18	\$ 2,802,793	\$ -	
Fairfield-Suisun Unified	Solano	Grange Middle	57/70540-00-019	07/24/18	\$ 1,245,177		
Dublin Unified	Alameda	Dublin Elementary	57/75093-00-015	07/24/18	\$ 1,034,478	\$ -	
Norwalk-La Mirada Unified	Los Angeles	Arlie F Hutchinson Middle	57/64840-00-032	07/26/18	\$ 790,339		
Norwalk-La Mirada Unified	Los Angeles	Gardenhill Elementary	57/64840-00-033	07/26/18	\$ 197,889		
Garden Grove Unified	Orange	Merton E Hill Elementary	57/66522-00-087	07/26/18	\$ 228,917		
Garden Grove Unified	Orange	C C Violette Elementary	57/66522-00-088	07/26/18	\$ 697,426	\$ -	
Garden Grove Unified	Orange	Heritage Elementary	57/66522-00-089		\$ 794,110	\$ -	
Oxnard Elementary	Ventura	Elm Street Elementary	57/72538-00-029	07/27/18	\$ 404,879		
Oxnard Elementary	Ventura	McKinna Elementary	57/72538-00-030	07/27/18	\$ 467,912		
Healdsburg Unified	Sonoma	Healdsburg Junior High	57/75390-00-003	07/30/18	\$ 2,573,598	\$ -	
Healdsburg Unified	Sonoma	Healdsburg High	57/75390-00-004	07/30/18	\$ 5,546,148	\$ -	
Barstow Unified	San Bernardino	Barstow Junior High	57/67611-00-004	07/31/18	\$ 5,061,294		
Natomas Unified	Sacramento	Jefferson Elementary	57/75283-00-005	07/31/18	\$ 2,663,525	\$ -	
Los Angeles Unified	Los Angeles	Walnut Park Elementary	57/64733-00-701	08/01/18	\$ 2,003,323		
Los Angeles Unified	Los Angeles	Fairfax Senior High	57/64733-00-701	08/01/18	\$ 1,160,178		
Anaheim Union High	Orange	John F Kennedy High	57/66431-00-018	08/02/18	\$ 1,533,622		
Anaheim Union High	Orange	John F Kennedy High	57/66431-00-018	08/02/18	\$ 1,533,622		

District	County	Site Name	Application Number	OPSC Date Received	Estimated State Grant (a)	Financial Hardship (b)	Notification Occurred**
Exeter Unified	Tulare	Wilson Middle	57/76836-00-001	08/02/18		\$ -	Occurred
Konocti Unified	Lake	Lower Lake Elementary	57/64022-00-013	08/06/18	\$ 2,618,613		
Pomona Unified	Los Angeles	Alcott Elementary	57/64907-00-032	08/06/18	\$ 583,195		
Pomona Unified	Los Angeles	Washington Elementary	57/64907-00-033	08/07/18	\$ 1,677,895		
Newcastle Elementary	Placer	Newcastle Elementary	57/66852-00-002	08/07/18	\$ 756,513		
Los Nietos Elementary	Los Angeles	Los Nietos Middle	57/64758-00-005	08/08/18	\$ 4,492,891		
Whittier City Elementary	Los Angeles	Walter F Dexter Middle	57/65110-00-014	08/08/18	\$ 4,321,829		
Saddleback Valley Unified	Orange	Portola Hills Elementary	57/73635-00-040		\$ 4,443,161		
Berkeley Unified	Alameda	John Muir Elementary	57/61143-00-018	08/09/18	\$ 2,594,312		
Chico Unified	Butte	Neal Dow Elementary	57/61424-00-006	08/10/18	\$ 2,038,050		
Chico Unified	Butte	Marigold Elementary	57/61424-00-007	08/10/18	\$ 2,585,715		
Chico Unified	Butte	Loma Vista	57/61424-00-008	08/10/18	\$ 246,682	Φ -	
Chico Unified	Butte	Shasta Elementary	57/61424-00-009	08/10/18	\$ 2,133,364		
San Antonio Union Elementary	Monterey	San Antonio Elementary	57/66167-00-009	08/13/18	\$ 196,390		
Fruitvale Elementary	Kern	Discovery Elementary	57/63479-00-002	08/14/18	\$ 3,053,627		
Fruitvale Elementary	Kern	Quailwood Elementary	57/63479-00-003	08/14/18	\$ 98,944		
		·	57/63479-00-004	08/14/18			
Fruitvale Elementary	Kern	Fruitvale Junior High					
Roberts Ferry Union Elementary	Stanislaus	Roberts Ferry Union Elementary	57/71233-00-002	08/15/18	\$ 53,085		
Los Angeles Unified	Los Angeles	Widney (Joseph Pomeroy) High	58/64733-00-004*	08/15/18	\$ 464,881		
Willows Unified	Glenn	Willows Intermediate	57/62661-00-006	08/17/18	\$ 587,603		
Willows Unified	Glenn	Murdock Elementary	57/62661-00-007		\$ 2,003,968		
Santa Ana Unified	Orange	George Washington Carver Elementary	57/66670-00-055		\$ 2,972,873	\$ -	
Irvine Unified	Orange	Canyon View Elementary	57/73650-00-032		\$ 1,671,074		
Hughson Unified	Stanislaus	Emilie J Ross Middle	57/75549-00-004		\$ 422,593		
Hughson Unified	Stanislaus	Hughson Elementary	57/75549-00-005		\$ 1,813,478		
Central Union Elementary	Kings	Akers Elementary	57/63883-00-001	08/22/18	\$ 3,604,760		
Central Union Elementary	Kings	R J Neutra Elementary	57/63883-00-002	08/22/18	\$ 334,924		1
Central Union Elementary	Kings	Central Elementary	57/63883-00-003	08/22/18	\$ 210,870		
Central Union Elementary	Kings	Stratford Elementary	57/63883-00-004	08/22/18	\$ 204,582		
San Dieguito Union High	San Diego	San Dieguito High Academy	57/68346-00-008	08/23/18	\$ 5,284,508	\$ -	
Ballico-Cressey Elementary	Merced	Ballico Elementary	57/65649-00-001	08/24/18	\$ 1,457,146		
Ballico-Cressey Elementary	Merced	Cressey Elementary	57/65649-00-002	08/24/18	\$ 796,291		
Huntington Beach City Elementary	Orange	Ralph E Hawes Elementary	57/66530-00-019	08/24/18	\$ 878,806		
Tahoe-Truckee Unified	Placer	Kings Beach Elementary	57/66944-00-015	08/29/18	\$ 1,334,568		
Irvine Unified	Orange	Meadow Park Elementary	57/73650-00-033	08/29/18	\$ 2,526,142	\$ -	
Lake Elementary	Glenn	Lake Elementary	57/62596-00-002	08/30/18	\$ 199,611	\$ 133,074	
Rescue Union Elementary	El Dorado	Marina Village Middle	57/61978-00-005	08/31/18	\$ 3,517,807	\$ -	
Nevada Joint Union High	Nevada	Bear River High	57/66357-00-011		\$ 1,701,785		
Nevada Joint Union High	Nevada	Nevada Union High	57/66357-00-012	08/31/18	\$ 2,688,984		
Galt Joint Union High	Sacramento	Galt High	57/67355-00-003	09/04/18	\$ 6,409,302		
Golden Plains Unified	Fresno	Tranquillity Elementary	57/75234-00-008	09/04/18	\$ 292,319		
Anaheim Union High	Orange	Dale Junior High	57/66431-00-020	09/05/18	\$ 2,140,488	\$ -	
Alta Loma Elementary	San Bernardino	Hermosa Elementary	57/67595-00-007	09/05/18	\$ 2,690,494		
Alta Loma Elementary	San Bernardino	Deer Canyon Elementary	57/67595-00-008	09/05/18	\$ 2,877,659		
Central Union High	Imperial	Southwest High	57/63115-00-004	09/06/18	\$ 1,517,899		
Robla Elementary	Sacramento	Main Avenue Elementary	57/67421-00-002	09/06/18	\$ 1,349,608	\$ -	
Campbell Union High	Santa Clara	Branham High	57/69401-00-022		\$ 1,886,758		
Jacoby Creek Elementary	Humboldt	Jacoby Creek	57/62893-00-002	09/07/18	\$ 226,432		

			Application	OPSC Date	Estimated State	Financial	Notification
District	County	Site Name	Number	Received	Grant (a)	Hardship (b)	Occurred**
Twin Rivers Unified	Sacramento	Vineland Elementary	57/76505-00-065	09/07/18	\$ 987,407		
Clovis Unified	Fresno	Liberty Elementary	57/62117-00-059	09/10/18	\$ 2,193,297		
Ripon Unified	San Joaquin	Colony Oak Elementary	57/68650-00-004	09/10/18	\$ 2,462,491		
South San Francisco Unified	San Mateo	Westborough Middle	57/69070-00-020	09/12/18	\$ 304,412		
Gilroy Unified	Santa Clara	Gilroy High	57/69484-00-009	09/12/18	\$ 919,980		
Anaheim Union High	Orange	Savanna High	57/66431-00-022	09/13/18	\$ 3,673,572		
Tahoe-Truckee Unified	Placer	Donner Trail Elementary	57/66944-00-016	09/13/18	\$ 326,254	\$ -	
Berkeley Unified	Alameda	Berkeley High	57/61143-00-019		\$ 17,680,064		
Berkeley Unified	Alameda	Jefferson Elementary	57/61143-00-020	09/14/18	\$ 841,012	\$ -	
Burbank Unified	Los Angeles	George Washington Elementary	57/64337-00-021	09/14/18	\$ 565,643	\$ -	
Burbank Unified	Los Angeles	Theodore Roosevelt Elementary	57/64337-00-022	09/14/18	\$ 1,282,669	\$ -	
Castro Valley Unified	Alameda	Canyon Middle	57/61150-00-025	09/17/18	\$ 1,369,317	\$ -	
Colton Joint Unified	San Bernardino	Colton Middle	57/67686-00-026	09/17/18	\$ 2,585,057		
Franklin-McKinley Elementary	Santa Clara	G W Hellyer Elementary	57/69450-00-013	09/17/18	\$ 1,394,725		
Washington Colony Elementary	Fresno	Washington Colony Elementary	57/62513-00-002	09/18/18	\$ 169,187		
Elk Grove Unified	Sacramento	Union House Elementary	57/67314-00-034	09/18/18	\$ 1,338,228		
Kings River Union Elementary	Tulare	Kings River Elementary	57/71969-00-002	09/18/18	\$ 192,184		
Anaheim Union High	Orange	Oxford Academy	57/66431-00-023	09/19/18	\$ 2,216,299		
Twin Rivers Unified	Sacramento	Frederick Joyce Elementary	57/76505-00-066	09/19/18	\$ 3,874,280		
Yuba County Office of Education	Yuba	Goldfield School (Sdl)	57/10587-00-003	09/20/18	\$ 367,576		
Live Oak Unified	Sutter	Live Oak Middle	57/71399-00-002	09/21/18	\$ 1,003,548		
Live Oak Unified	Sutter	Luther Elementary	57/71399-00-003	09/21/18	\$ 610,682		
Clear Creek Elementary	Nevada	Clear Creek Elementary	57/66324-00-002		\$ 39,656	\$ 26,437	
Anaheim Elementary	Orange	Marshall (John) Elementary	57/66423-00-032	09/24/18	\$ 8,260,797		
Berkeley Unified	Alameda	Willard Middle	57/61143-00-021	09/25/18	\$ 1,854,825		
Monroe Elementary	Fresno	Monroe Elementary	57/62323-00-001	09/25/18	\$ 153,017		
Lakeport Unified	Lake	Terrace Middle	57/64030-00-009	09/25/18	\$ 1,743,589		
Fairfield-Suisun Unified	Solano	Dan O Root Elementary	57/70540-00-029	09/25/18	\$ 3,261,347		
Riverside Unified	Riverside	Polytechnic High	57/67215-00-035	09/26/18	\$ 3,692,426	\$ -	
Pomona Unified	Los Angeles	Diamond Point Elementary	57/64907-00-034	09/27/18	\$ 468,070		
Pomona Unified	Los Angeles	Montvue Elementary	57/64907-00-034	09/27/18	\$ 472,591		
Folsom-Cordova Unified	Sacramento	Oak Chan Elementary	57/67330-21-006	09/27/18	\$ 2,362,326		
	San Joaquin	Weston Elementary	57/68650-00-005	09/28/18			
Ripon Unified Roseville Joint Union High		Oakmont High	57/66928-00-004	10/01/18			
San Ramon Valley Unified	Placer	Montevideo Elementary		10/01/18			
	Contra Costa		57/61804-00-035				
Norwalk-La Mirada Unified	Los Angeles	Norwalk High	57/64840-00-034		\$ 1,726,535	\$ -	
San Ramon Valley Unified	Contra Costa	Green Valley Elementary	57/61804-00-036	10/04/18	\$ 3,312,817		
Grossmont Union High	San Diego	Grossmont High	57/68130-00-030		\$ 3,110,103		
Grossmont Union High	San Diego	Helix High	57/68130-00-031	10/08/18	\$ 3,895,700		
Alameda Unified	Alameda	Edison Elementary	57/61119-00-020	10/09/18	\$ 974,685		
San Ramon Valley Unified	Contra Costa	Golden View Elementary	57/61804-00-037	10/09/18	\$ 3,191,788	\$ -	
Westside Elementary	Fresno	Westside Elementary	57/62547-00-001	10/09/18	\$ 160,144		
Compton Unified	Los Angeles	Centennial High	57/73437-01-042	10/10/18	\$ 855,992		
Compton Unified	Los Angeles	Dominguez High	57/73437-01-043	10/10/18	\$ 1,833,817		
San Ramon Valley Unified	Contra Costa	Rancho Romero Elementary	57/61804-00-038	10/12/18	\$ 659,074	\$ -	
Alvina Elementary	Fresno	Alvina Elementary Charter	57/61994-00-001	10/12/18	\$ 125,412		
Grossmont Union High	San Diego	Granite Hills High	57/68130-00-032	10/12/18	\$ 1,031,181	\$ -	
San Marcos Unified	San Diego	San Marcos Middle	57/73791-00-009	10/15/18	\$ 2,917,239	\$ -	

Pintriot		Cita Nama	Application	OPSC Date	Estimated State	Financial	Notification
District	County	Site Name	Number	Received	Grant (a)	Hardship (b)	Occurred**
Alview-Dairyland Union Elementary	Madera	Alview Elementary	57/65177-00-003	10/16/18	\$ 126,175		
Alview-Dairyland Union Elementary	Madera	Dairyland Elementary	57/65177-00-004	10/16/18	\$ 137,620		
San Diego Unified	San Diego	Logan K-8	57/68338-00-231	10/16/18	\$ 2,655,019		
Nevada Joint Union High	Nevada	Bear River High	57/66357-00-013	10/17/18	\$ 894,488		
Nevada Joint Union High	Nevada	Bear River High	57/66357-00-014	10/17/18	\$ 1,538,138		
Anaheim Union High	Orange	Polaris High (Alternative)	57/66431-00-024	10/17/18	\$ 3,621,798		
Visalia Unified	Tulare	Ivanhoe Elementary	57/72256-00-027	10/17/18	\$ 2,980,599		
Visalia Unified	Tulare	Washington Elementary	57/72256-00-028		\$ 1,855,395		
Visalia Unified	Tulare	Crowley Elementary	57/72256-00-029	10/17/18	\$ 3,280,063		
Contra Costa County Office of Education	Contra Costa	Liberty High	57/10074-00-004	10/18/18	\$ 160,969		
Chicago Park Elementary	Nevada	Chicago Park Elementary	57/66316-00-002	10/18/18	\$ 21,527	\$ 14,351	
Chicago Park Elementary	Nevada	Chicago Park Community Charter	57/66316-00-003	10/18/18	\$ 42,717		
Rescue Union Elementary	El Dorado	Green Valley Elementary	57/61978-00-006	10/22/18	\$ 2,690,494	\$ -	
Alta Loma Elementary	San Bernardino	Vineyard Junior High	57/67595-00-009	10/22/18	\$ 3,973,736		
Alta Loma Elementary	San Bernardino	Victoria Groves Elementary	57/67595-00-010	10/23/18	\$ 2,716,628		
Long Beach Unified	Los Angeles	Webster Elementary	57/64725-00-022	10/24/18	\$ 4,070,543	\$ -	
Davis Joint Unified	Yolo	Cesar Chavez Elementary	57/72678-00-015	10/24/18	\$ 1,251,636	\$ -	
Lafayette Elementary	Contra Costa	M H Stanley Middle	57/61713-00-005	10/25/18	\$ 3,057,118	\$ -	
Lafayette Elementary	Contra Costa	Lafayette Elementary	57/61713-00-006	10/25/18	\$ 201,590	\$ -	
Lafayette Elementary	Contra Costa	Happy Valley Elementary	57/61713-00-007	10/25/18	\$ 802,496		
Long Beach Unified	Los Angeles	Mann Elementary	57/64725-00-023	10/25/18	\$ 1,187,052		
Long Beach Unified	Los Angeles	Lindsey Academy	57/64725-00-024	10/25/18	\$ 2,263,506		
Long Beach Unified	Los Angeles	Garfield Elementary	57/64725-00-025		\$ 2,719,384	\$ -	
Long Beach Unified	Los Angeles	Stephens Middle	57/64725-00-026	10/25/18	\$ 3,365,831		
Long Beach Unified	Los Angeles	Rogers Middle	57/64725-00-027	10/25/18	\$ 1,501,644		
Long Beach Unified	Los Angeles	Lowell Elementary	57/64725-00-028	10/25/18	\$ 6,454,309		
Long Beach Unified	Los Angeles	Kettering Elementary	57/64725-00-029	10/25/18	\$ 2,974,945	\$ -	
Long Beach Unified	Los Angeles	Jefferson Leadership Academies	57/64725-00-030	10/25/18	\$ 10,307,408		
Long Beach Unified	Los Angeles	McKinley Elementary	57/64725-00-031	10/25/18	\$ 4,860,576		
Napa Valley Unified	Napa	River Charter	57/66266-00-031	10/25/18	\$ 725,438		
Cupertino Union	Santa Clara	John F Kennedy Middle	57/69419-00-030	10/26/18	\$ 1,171,653	\$ -	
Sylvan Union Elementary	Stanislaus	Orchard Elementary	57/71290-00-009	10/26/18	\$ 2,920,825		
Sylvan Union Elementary	Stanislaus	Sylvan Elementary	57/71290-00-010	10/26/18	\$ 2,914,989		
Castro Valley Unified	Alameda	Castro Valley High	57/61150-00-026	10/29/18	\$ 2,534,802		
Dixie Elementary	Marin	Dixie Elementary	57/65318-00-005	10/29/18	\$ 1,046,163		
Dixie Elementary	Marin	Mary E Silveira Elementary	57/65318-00-006	10/29/18	\$ 1,672,947		
Dixie Elementary	Marin	Vallecito Elementary	57/65318-00-007	10/29/18	\$ 2,100,176		
Grossmont Union High	San Diego	Monte Vista High	57/68130-00-033		\$ 182,570	\$ -	
Monterey Peninsula Unified	Monterey	Central Coast High	57/66092-00-027	10/29/18	\$ 753,791		
·							
Orange Unified	Orange	Orange High	57/66621-00-054	10/30/18	\$ 4,111,981		
Tahoe-Truckee Unified	Placer Sep Meteo	Truckee Elementary	57/66944-00-017	10/30/18	\$ 2,843,377		
South San Francisco Unified	San Mateo	Junipero Serra Elementary	57/69070-00-021	10/30/18	\$ 719,036		
Coalinga-Huron Unified	Fresno	Coalinga High	57/62125-00-011	10/31/18	\$ 2,081,923		
Central Union High	Imperial	Central Union High	57/63115-00-005	10/31/18	\$ 7,303,418		
McSwain Union Elementary	Merced	McSwain Elementary	57/65763-00-004	10/31/18	\$ 1,413,052		
San Juan Unified	Sacramento	Dyer-Kelly Elementary	57/67447-00-064	10/31/18	\$ 941,416		
San Juan Unified	Sacramento	Greer Elementary	57/67447-00-065		\$ 731,760		
San Ramon Valley Unified	Contra Costa	Vista Grande Elementary	57/61804-00-039	11/01/18	\$ 650,568	\$ -	

			Application	OPSC Date	Estimated State	Financial	Notification
District	County	Site Name	Number	Received	Grant (a)	Hardship (b)	Occurred**
Centralia Elementary	Orange	Buena Terra Elementary	57/66472-00-013	11/02/18	\$ 102,941		
Corcoran Joint Unified	Kings	Corcoran High	57/63891-00-013	11/05/18	\$ 1,150,070		
Long Beach Unified	Los Angeles	Lakewood High	57/64725-00-032	11/06/18	\$ 2,119,315		
Long Beach Unified	Los Angeles	Riley Elementary	57/64725-00-033	11/06/18	\$ 5,656,656		
Long Beach Unified	Los Angeles	MacArthur Elementary	57/64725-00-034	11/06/18	\$ 4,787,307		
Caruthers Unified	Fresno	Caruthers Elementary	57/75598-00-004	11/06/18	\$ 4,296,680		
Clovis Unified	Fresno	Clovis East High	57/62117-00-060	11/07/18	\$ 4,150,531	- \$	
Clovis Unified	Fresno	Reyburn Intermediate	57/62117-00-061		\$ 2,134,400		
Carpinteria Unified	Santa Barbara	Carpinteria Senior High	57/69146-00-005	11/08/18	\$ 2,701,648		
Carpinteria Unified	Santa Barbara	Carpinteria Senior High	57/69146-00-006	11/08/18	\$ 4,918,787		
Fairfield-Suisun Unified	Solano	E Ruth Sheldon Academy of Innovative Learning	57/70540-00-021	11/08/18	\$ 2,257,059	\$ -	
Jurupa Unified	Riverside	West Riverside Elementary	57/67090-00-016	11/09/18	\$ 3,725,685	\$ -	
Val Verde Unified	Riverside	Rancho Verde High	57/75242-00-003	11/09/18	\$ 12,507,420	\$ -	
Galt Joint Union Elementary	Sacramento	Valley Oaks Elementary	57/67348-00-002	11/13/18	\$ 3,144,369	\$ -	
Mountain View Whisman	Santa Clara	Gabriela Mistral Elementary	57/69591-00-005	11/13/18	\$ 2,919,174	\$ -	
Centralia Elementary	Orange	Danbrook Elementary	57/66472-00-014	11/14/18	\$ 193,776	\$ -	
Santa Ana Unified	Orange	Valley High	57/66670-00-056	11/14/18	\$ 2,414,147		
Western Placer Unified	Placer	Lincoln High	57/66951-00-004	11/14/18	\$ 5,731,319		
San Rafael City High	Marin	San Rafael High	57/65466-00-005	11/16/18	\$ 1,721,260		
Chino Valley Unified	San Bernardino	Oak Ridge Elementary	57/67678-00-024	11/16/18	\$ 3,248,313		
Chino Valley Unified	San Bernardino	Gerald F Litel Elementary	57/67678-00-025	11/16/18	\$ 2,769,885		
Chino Valley Unified	San Bernardino	Howard Cattle Elementary	57/67678-00-026	11/16/18	\$ 3,393,365		
Carpinteria Unified	Santa Barbara	Carpinteria Senior High	57/69146-00-007		\$ 728,598	\$ -	
Cutler-Orosi Joint Unified	Tulare	Cutler Elementary	57/71860-00-013	11/19/18	\$ 2,648,382		
Twin Rivers Unified	Sacramento	Creative Connections Arts Academy	57/76505-00-067	11/19/18	\$ 214,532		
Long Beach Unified	Los Angeles	Cleveland Elementary	57/64725-00-035	11/20/18	\$ 1,198,670		
Long Beach Unified	Los Angeles	Longfellow Elementary	57/64725-00-036	11/20/18	\$ 1,748,164		
Carpinteria Unified	Santa Barbara	Aliso Elementary	57/69146-00-008		\$ 491,094		
Ramona City Unified	San Diego	James Dukes Elementary	57/68304-00-005	11/26/18	\$ 347,419		
Ramona City Unified	San Diego	Barnett Elementary	57/68304-00-006	11/26/18	\$ 347,419		
Ramona City Unified	San Diego	Olive Peirce Middle	57/68304-00-007	11/26/18	\$ 653,129		
Ramona City Unified	San Diego	Mt Woodson Elementary	57/68304-00-008	11/26/18	\$ 387,631		
Lucia Mar Unified	San Luis Obispo	Arroyo Grande High	57/68759-00-013	11/27/18	\$ 1,978,891		
West Contra Costa Unified	Contra Costa	Helms Middle	57/61796-00-052	11/28/18	\$ 4,133,414		
William S. Hart Union High	Los Angeles	William S Hart High	57/65136-00-012	11/29/18	\$ 6,141,672		
Carpinteria Unified	Santa Barbara	Canalino Elementary	57/69146-00-009	11/29/18	\$ 3,842,590		
Ocean View	Ventura	Ocean View Junior High	57/72512-00-005	11/29/18	\$ 1,787,081		
Charter Oak Unified	Los Angeles	Willow Elementary	57/64378-00-012		\$ 903,779	\$ -	
San Juan Unified	Sacramento	Ottomon Way Elementary	57/67447-00-066	12/03/18	\$ 1,837,923		
San Juan Unified	Sacramento	Carriage Drive Elementary	57/67447-00-067	12/03/18	\$ 2,938,487		
San Juan Unified	Sacramento	Twin Lakes Elementary	57/67447-00-068	12/03/18	\$ 2,502,662		
Big Springs Union Elementary	Siskiyou	Big Springs Elementary	57/70185-00-002	12/03/18	\$ 587,555	\$ 391,703	
Inglewood Unified	Los Angeles	Monroe (Albert F) Magnet Middle School	57/64634-00-003	12/03/18	\$ 2,832,675		
San Rafael City High	Marin	Terra Linda High	57/65466-00-006	12/04/18	\$ 2,142,720	\$ -	
Kings Canyon Joint Unified	Fresno	Jefferson Elementary	57/62265-00-025	12/04/18	\$ 1,871,766		
Kings Canyon Joint Unified Kings Canyon Joint Unified	Fresno	Dunlap Elementary	57/62265-00-026	12/05/18	\$ 1,871,766	\$ -	
	Contra Costa			12/05/18	\$ 1,162,498		
Lafayette Elementary		Springhill Elementary	57/61713-00-008				
Chino Valley Unified	San Bernardino	Ruben S Ayala High	57/67678-00-027	12/06/18	\$ 2,428,639	\$ -	

Pintalet		Oits Name	Application	OPSC Date	Estimated State	Financial	Notification
District	County	Site Name	Number	Received	Grant (a)	Hardship (b)	Occurred**
Los Angeles Unified	Los Angeles	Reseda High	57/64733-39-009	12/10/18	\$ 948,526		
Los Angeles Unified	Los Angeles	Wilshire Crest Elementary  Mariners Elementary	57/64733-31-008 57/66597-00-043	12/11/18 12/12/18		Ψ	
Newport-Mesa Unified Alta Loma Elementary	Orange San Bernardino	Floyd M Stork Elementary	57/67595-00-043	12/12/18	\$ 853,087 \$ 3,041,428		
Alta Loma Elementary					\$ 2,899,744		
·	San Bernardino	Floyd M Stork Elementary	57/67595-00-012	12/12/18			
San Francisco Unified Konocti Unified	San Francisco	Wells (Ida B) High Konocti Education Center	57/68478-63-005 57/64022-00-014	12/13/18 12/17/18	\$ 1,522,603 \$ 666,518		
	Lake		57/64022-00-014	12/17/18			
Los Angeles Unified	Los Angeles	Lassen Elementary			\$ 906,125		
Monterey Peninsula Unified	Monterey	Seaside High	57/66092-00-028	12/17/18	\$ 420,057		
East Side Union High	Santa Clara	James Lick High	57/69427-00-036	12/17/18	\$ 204,961		
Santa Monica-Malibu Unified	Los Angeles	Franklin Elementary	57/64980-00-016	12/18/18	\$ 604,818	<u>'</u>	
Campbell Union High	Santa Clara	Westmont High	57/69401-00-023	12/18/18	\$ 441,170		
Santa Monica-Malibu Unified	Los Angeles	Webster Elementary	57/64980-00-017	12/19/18	\$ 146,832		
Santa Monica-Malibu Unified	Los Angeles	Roosevelt Elementary	57/64980-00-018	12/19/18	\$ 733,608	\$ -	
Santa Monica-Malibu Unified	Los Angeles	McKinley Elementary	57/64980-00-019	12/19/18	\$ 359,546	\$ -	
Tahoe-Truckee Unified	Placer	Tahoe Lake Elementary	57/66944-00-018	12/19/18	\$ 742,372		
Solvang Elementary	Santa Barbara	Solvang Elementary	57/69336-00-003	12/20/18	\$ 686,194		
Ontario-Montclair	San Bernardino	Euclid Elementary	57/67819-00-031	12/21/18	\$ 306,982		
Ontario-Montclair	San Bernardino	Lehigh Elementary	57/67819-00-032	12/21/18	\$ 1,222,986	\$ -	
Ontario-Montclair	San Bernardino	Central Language Academy	57/67819-00-033	12/21/18	\$ 2,554,618		
Santa Barbara Unified	Santa Barbara	McKinley Elementary	57/76786-00-010	12/21/18	\$ 2,115,033		
Santa Barbara Unified	Santa Barbara	San Marcos Senior High	57/76786-00-011	12/21/18	\$ 1,017,157		
Banning Unified	Riverside	Banning High	57/66985-00-006	12/24/18	\$ 7,016,067	\$ -	
Liberty Union High	Contra Costa	Liberty High	57/61721-00-003	12/26/18	\$ 2,120,240	\$ -	
Los Angeles Unified	Los Angeles	Kenter Canyon Elementary	57/64733-47-011	12/26/18	\$ 2,840,465	\$ -	
Ontario-Montclair	San Bernardino	Vina Danks Middle	57/67819-00-034	12/26/18	\$ 296,984	\$ -	
Knights Ferry Elementary	Stanislaus	Knights Ferry Elementary	57/71142-00-001	12/26/18	\$ 103,460	\$ 68,973	
Orange Unified	Orange	El Modena High	57/66621-00-055	01/02/19	\$ 10,356,704	\$ -	
Orange Unified	Orange	Fletcher Elementary	57/66621-00-056	01/02/19	\$ 444,804	\$ -	
Santa Barbara Unified	Santa Barbara	Harding University Partnership	57/76786-00-012	01/02/19	\$ 212,713	\$ -	
Beverly Hills Unified	Los Angeles	Beverly Hills High	58/64311-00-004*	01/02/19	\$ 6,531,698		
Humboldt County Office of Education	Humboldt	Glen Paul	57/10124-00-001	01/03/19		\$ 92,644	
San Ramon Valley Unified	Contra Costa	John Baldwin Elementary	57/61804-00-040	01/07/19		\$ -	
Alameda Unified	Alameda	Franklin Elementary	57/61119-00-021	01/09/19	\$ 890,102		
Los Angeles Unified	Los Angeles	Pio Pico Middle	57/64733-00-704	01/09/19	\$ 2,295,835		
Los Angeles Unified	Los Angeles	President Avenue Elementary	57/64733-29-016	01/09/19	\$ 1,297,297		
Alta Loma Elementary	San Bernardino	Alta Loma Junior High	57/67595-00-013	01/09/19	\$ 4,606,096		
Ocean View	Ventura	Mar Vista Elementary	57/72512-00-006	01/10/19	\$ 373,353		
Berkeley Unified	Alameda	Longfellow Arts and Technology Middle	57/61143-00-022	01/11/19	\$ 985,988		
Fremont Unified	Alameda	Irvington High	57/61176-00-038	01/11/19	\$ 1,839,676		
Fremont Unified	Alameda	Washington High	57/61176-00-039	01/11/19	\$ 351,297		
Fremont Unified	Alameda	Oliveira Elementary	57/61176-00-040	01/11/19	\$ 517,558		
Fremont Unified	Alameda	Patterson Elementary	57/61176-00-041	01/11/19	\$ 562,478		
Fremont Unified	Alameda	Parkmont Elementary	57/61176-00-042	01/11/19	\$ 730,776		
Santa Ana Unified	Orange	Century High	57/66670-00-057	01/11/19	\$ 12,511,940		
Santa Ana Unified	Orange	Santa Ana High	57/66670-00-058	01/11/19	\$ 14,050,434		
East Side Union High	Santa Clara	Mt Pleasant High	57/69427-00-037	01/11/19	\$ 677,533		
Dixon Unified	Solano	Dixon High	57/70532-00-005	01/11/19	\$ 3,378,143	\$ -	

Pictric		O''s Name	Application	OPSC Date	Estimated State	Financial	Notification
District	County	Site Name	Number	Received	Grant (a)	Hardship (b)	Occurred**
Ceres Unified	Stanislaus	Carroll Fowler Elementary	57/71043-00-015	01/11/19	\$ 2,643,935		
Los Angeles Unified	Los Angeles	Menlo Avenue Elementary	57/64733-00-705 57/64733-00-706	01/14/19	\$ 4,440,414 \$ 6,683,235		
Los Angeles Unified Los Angeles Unified	Los Angeles	Elizabeth Learning Center Twenty-Eighth Street Elementary	57/64733-00-706	01/14/19	\$ 6,683,235 \$ 10,035,126		
	Los Angeles	Madison Elementary					
Los Angeles Unified	Los Angeles		57/64733-00-708	01/14/19	\$ 1,053,241		
Los Angeles Unified	Los Angeles	Revere (Paul) Junior Midsite	57/64733-21-034 57/63982-00-004	01/14/19 01/15/19	\$ 1,219,332 \$ 1,004,112		
Lemoore Union High	Kings	Lemoore High					
Duarte Unified	Los Angeles	Royal Oaks STEAM Academy (K-8)	57/64469-00-012	01/15/19	\$ 1,258,856		
South Whittier Elementary	Los Angeles	Lake Marie Elementary	57/65037-00-009	01/15/19	\$ 297,658		
South Whittier Elementary	Los Angeles	Los Altos Elementary	57/65037-00-010	01/15/19		\$ -	
Galt Joint Union Elementary	Sacramento	River Oaks Elementary	57/67348-00-003	01/15/19	\$ 878,806		
Wheatland Union High	Yuba	Wheatland Union High	57/72769-00-001	01/15/19	\$ 1,769,188	\$ -	
Galt Joint Union Elementary	Sacramento	Marengo Ranch Elementary	58/67348-00-001	01/15/19	\$ 2,077,352		
Capistrano Unified	Orange	Capistrano Valley High	57/66464-00-019	01/16/19	\$ 1,608,184	\$ -	
Lucia Mar Unified	San Luis Obispo	Grover Beach Elementary	57/68759-00-014	01/16/19	\$ 2,234,152		
Lucia Mar Unified	San Luis Obispo	Harloe Elementary	57/68759-00-015	01/16/19	\$ 2,311,485		
El Centro Elementary	Imperial	Harding Elementary	57/63123-00-015	01/18/19	\$ 1,700,340	\$ -	
South Pasadena Unified	Los Angeles	South Pasadena Senior High	57/65029-00-006	01/18/19	\$ 3,031,556	\$ -	
Chaffey Joint Union High	San Bernardino	Rancho Cucamonga High	57/67652-00-007	01/18/19	\$ 2,602,347	\$ -	
Hope Elementary	Tulare	Hope Elementary	57/71944-00-002	01/18/19	\$ 113,636	\$ 75,757	
Capistrano Unified	Orange	Dana Hills High	57/66464-00-020	01/22/19	\$ 1,832,693	\$ -	
Capistrano Unified	Orange	San Clemente High	57/66464-00-021	01/22/19	\$ 1,501,778		
Capistrano Unified	Orange	Tesoro High	57/66464-00-022	01/22/19	\$ 1,938,922	\$ -	
Corona-Norco Unified	Riverside	John Adams Elementary	57/67033-00-018	01/22/19	\$ 1,565,633		
Corona-Norco Unified	Riverside	Garretson Elementary	57/67033-00-019	01/22/19	\$ 1,169,780		
Corona-Norco Unified	Riverside	Lincoln Fundamental Elementary	57/67033-00-020	01/22/19	\$ 1,169,780		
Corona-Norco Unified	Riverside	Norco Elementary	57/67033-00-021	01/22/19	\$ 753,650		
Temecula Valley Unified	Riverside	Rancho Vista High	57/75192-00-013	01/22/19	\$ 1,464,893		
Temecula Valley Unified	Riverside	Susan H Nelson	57/75192-00-014	01/22/19	\$ 1,040,845		
Pierce Joint Unified	Colusa	Arbuckle Elementary	57/61614-00-008	01/23/19	\$ 1,771,025		
Pajaro Valley Unified	Santa Cruz	H A Hyde Elementary	57/69799-00-025	01/23/19	\$ 1,856,309	\$ -	
Ventura County Office of Education	Ventura	Dean Triggs School	57/10561-00-007	01/24/19	\$ 17,762		
Fremont Unified	Alameda	Steven Millard Elementary	57/61176-00-043	01/24/19	\$ 582,885		
Fremont Unified	Alameda	Mission San Jose Elementary	57/61176-00-044	01/24/19	\$ 1,448,830		
Duarte Unified	Los Angeles	Beardslee Dual Language Immersion Academy (Ph		01/24/19	\$ 1,899,981		
Anaheim Elementary	Orange	Roosevelt (Theodore) Elementary	57/66423-00-033	01/24/19	\$ 6,206,326		
Chino Valley Unified	San Bernardino	Rolling Ridge Elementary	57/67678-00-028	01/24/19	\$ 3,126,978		
Chino Valley Unified	San Bernardino	Country Springs Elementary	57/67678-00-029	01/24/19	\$ 3,261,560		
Del Norte County Unified	Del Norte	Crescent Elk Middle	57/61820-00-008	01/24/19	\$ 1,243,880		
Lemoore Union High	Kings	Lemoore High	57/63982-00-005	01/25/19	\$ 1,410,412		
Madera Unified	Madera	Madera South High	57/65243-00-007	01/25/19	\$ 4,674,702		
Kentfield Elementary	Marin	Anthony G Bacich Elementary	57/65334-00-007	01/25/19	\$ 4,674,702		
			57/66530-00-020	01/25/19	\$ 1,263,559		
Huntington Beach City Elementary	Orange San Diago	Ethel Dwyer Middle		01/25/19			
San Diego Unified	San Diego	Boone Elementary	57/68338-00-232				
San Diego Unified	San Diego	Hickman Elementary	57/68338-00-233	01/25/19	\$ 1,434,996		
San Diego Unified	San Diego	Penn Elementary	57/68338-00-234	01/25/19	\$ 1,578,960		
San Diego Unified	San Diego	Spreckels Elementary	57/68338-00-235	01/25/19	\$ 821,988		
San Diego Unified	San Diego	De Portola Middle	57/68338-00-236	01/25/19	\$ 3,561,465	\$ -	

			Application	OPSC Date	Estimated State	Financial	Notification
District	County	Site Name	Number	Received	Grant (a)	Hardship (b)	Occurred**
San Diego Unified	San Diego	Bethune K-8	57/68338-00-237	01/25/19	\$ 3,189,468		
San Diego Unified	San Diego	La Jolla High	57/68338-00-238	01/25/19	\$ 4,024,308		
San Diego Unified	San Diego	Riley	57/68338-00-239	01/25/19	\$ 1,999,658	\$ -	
San Diego Unified	San Diego	Emerson Bandini Elementary	57/68338-00-240	01/25/19	\$ 4,168,015		
San Diego Unified	San Diego	Zamorano Elementary	57/68338-00-241	01/25/19	\$ 1,843,377		
San Diego Unified	San Diego	Sandburg Elementary	57/68338-00-242	01/25/19	\$ 1,750,788	\$ -	
San Diego Unified	San Diego	Serra High	57/68338-00-243	01/25/19	\$ 3,050,850	\$ -	
San Diego Unified	San Diego	Mira Mesa High	57/68338-00-244	01/25/19	\$ 7,499,848	\$ -	
San Diego Unified	San Diego	Standley Middle	57/68338-00-245	01/25/19	\$ 1,655,344	\$ -	
San Diego Unified	San Diego	Pacific View (Lee) Elementary	57/68338-00-246	01/25/19	\$ 1,068,120	\$ -	
San Diego Unified	San Diego	Mira Mesa High	57/68338-00-247	01/25/19	\$ 1,864,990		
San Diego Unified	San Diego	Morse High	57/68338-00-248	01/25/19	\$ 726,703	\$ -	
San Diego Unified	San Diego	Miramar Ranch Elementary	57/68338-00-249	01/25/19	\$ 766,260		
San Diego Unified	San Diego	Franklin Elementary	57/68338-00-250	01/25/19	\$ 1,202,796		
San Diego Unified	San Diego	Vista Grande Elementary	57/68338-00-251	01/25/19	\$ 520,128		
San Diego Unified	San Diego	De Portola Middle	57/68338-00-252	01/25/19	\$ 3,561,465		
San Diego Unified	San Diego	Doyle Elementary	57/68338-00-253	01/25/19	\$ 445,824		
San Diego Unified	San Diego	University City High	57/68338-00-254	01/25/19	\$ 2,778,192		
San Diego Unified	San Diego	Iftin Charter	57/68338-00-255	01/25/19	\$ 2,674,944		
Garden Grove Unified	Orange	Thomas Paine Elementary	57/66522-00-090	01/28/19	\$ 1,038,367		
Sonora Elementary	Tuolumne	Sonora Elementary	57/72371-00-005	01/28/19	\$ 1,990,027		
Benicia Unified	Solano	Benicia High School	58/70524-00-001	01/28/19	\$ 1,499,802		
Duarte Unified	Los Angeles	Duarte High	57/64469-00-014		\$ 804,640	\$ -	
San Rafael City Elementary	Marin	Laurel Dell Elementary	57/65458-00-013	01/29/19	\$ 1,725,432		
Fairfield-Suisun Unified	Solano	K I Jones Elementary	57/70540-00-022	01/29/19	\$ 3,272,209		
Waukena Joint Union Elementary	Tulare	Waukena Joint Union Elementary	57/72264-00-001	01/29/19	\$ 170,358	\$ 113,572	
Rescue Union Elementary	El Dorado	Rescue Elementary	57/61978-00-007	01/30/19	\$ 1,130,547	\$ 113,372 \$ -	
Los Angeles Unified	Los Angeles	Ninety-Third Street Elementary	57/64733-00-709	01/30/19	\$ 3,491,576		
Fremont Unified	Alameda	Harvey Green Elementary	57/61176-00-045	01/30/19	\$ 620,916	\$ -	
Fremont Unified	Alameda	Forest Park Elementary	57/61176-00-045	01/31/19	\$ 641,798		
Fremont Unified	Alameda	J Haley Durham Elementary	57/61176-00-046	01/31/19	\$ 638,231		
Fremont Unified	Alameda	Joshua Chadbourne Elementary	57/61176-00-047	01/31/19	\$ 829,945		
	Kern		57/63859-00-001				
Wasco Union High Brittan Elementary	Sutter	Wasco High Brittan Elementary	57/53659-00-001	01/31/19 01/31/19			
Fremont Unified		Warwick Elementary		02/01/19			
	Alameda		57/61176-00-049				
West Contra Costa Unified	Contra Costa	Crespi Junior High	57/61796-00-053		\$ 3,482,164		
Edison Elementary	Kern	Orangewood Elementary	57/63438-00-003	02/01/19	\$ 69,429	\$ 46,286	
Edison Elementary	Kern	Edison Middle	57/63438-00-004		\$ 4,563,812		
Newport-Mesa Unified	Orange	College Park Elementary	57/66597-00-044	02/01/19	\$ 1,189,179		
Newport-Mesa Unified	Orange	Pomona Elementary	57/66597-00-045	02/01/19	\$ 1,357,631		
Santa Ana Unified	Orange	Martin Luther King Jr Elementary	57/66670-00-059	02/01/19	\$ 1,006,950	\$ -	
San Diego Unified	San Diego	Foster Elementary	57/68338-00-256	02/01/19	\$ 292,572		
San Diego Unified	San Diego	Chesterton Elementary	57/68338-00-257	02/01/19	\$ 2,509,653		
San Diego Unified	San Diego	Garfield Elementary	57/68338-00-258	02/01/19	\$ 3,189,468		
San Diego Unified	San Diego	Bethune K-8	57/68338-00-259	02/01/19	\$ 2,544,969	\$ -	
San Diego Unified	San Diego	Millennial Tech Middle	57/68338-00-260	02/01/19	\$ 1,864,990		
San Diego Unified	San Diego	Mira Mesa High	57/68338-00-261		\$ 154,698		
San Diego Unified	San Diego	Oak Park Elementary	57/68338-00-262	02/01/19	\$ 250,776	\$ -	

## Modernization School Facilities Program - Workload as of February 28, 2019 -

D		a., M	Application	OPSC Date	Estimated State	Financial	Notification
District	County	Site Name	Number	Received	Grant (a)	Hardship (b)	Occurred**
San Diego Unified	San Diego	Perry Elementary	57/68338-00-263	02/01/19	\$ 2,544,969		
San Diego Unified	San Diego	Millennial Tech Middle	57/68338-00-264	02/01/19	\$ 1,086,696		
San Diego Unified	San Diego	Holmes Elementary	57/68338-00-265	02/01/19	\$ 928,800		
Livermore Valley Joint Unified	Alameda	Emma C Smith Elementary	57/61200-00-021	02/04/19	\$ 806,840		
Livermore Valley Joint Unified	Alameda	Sunset Elementary	57/61200-00-022	02/04/19	\$ 954,394		
Livermore Valley Joint Unified	Alameda	Livermore High	57/61200-00-023	02/04/19	\$ 6,138,167		
Livermore Valley Joint Unified	Alameda	Granada High	57/61200-00-024	02/04/19	\$ 14,488,238	\$ -	
Livermore Valley Joint Unified	Alameda	Junction K-8	57/61200-00-025	02/04/19	\$ 1,042,102		
Livermore Valley Joint Unified	Alameda	Rancho Las Positas Elementary	57/61200-00-026	02/04/19	\$ 731,931		
Livermore Valley Joint Unified	Alameda	Rancho Las Positas Elementary	57/61200-00-027	02/04/19	\$ 425,578		
Livermore Valley Joint Unified	Alameda	Leo R Croce Elementary	57/61200-00-028	02/04/19	\$ 1,635,895		
Livermore Valley Joint Unified	Alameda	Arroyo Seco Elementary	57/61200-00-029	02/04/19	\$ 1,029,485		
Los Angeles Unified	Los Angeles	Alain Leroy Locke College Preparatory Academy	57/64733-00-710	02/04/19	\$ 567,652		
Los Angeles Unified	Los Angeles	Serrania Avenue Elementary	57/64733-00-711	02/04/19	\$ 3,722,787		
Los Angeles Unified	Los Angeles	Thirty-Second Street USC Performing Arts	57/64733-00-712	02/04/19	\$ 7,480,405	\$ -	
Los Angeles Unified	Los Angeles	Belvedere Middle	57/64733-09-011	02/04/19	\$ 2,652,764	\$ -	
Los Angeles Unified	Los Angeles	Palisades Charter Elementary	57/64733-47-012	02/04/19	\$ 1,028,847		
San Bernardino City Unified	San Bernardino	Sierra High	57/67876-00-109	02/04/19	\$ 1,263,683		
Fremont Unified	Alameda	Tom Maloney Elementary	57/61176-00-050	02/05/19	\$ 619,428		
Fremont Unified	Alameda	Cabrillo Elementary	57/61176-00-051	02/05/19	\$ 590,224		
Los Angeles Unified	Los Angeles	Chatsworth Charter High	57/64733-00-713	02/05/19	\$ 3,303,498		
William S. Hart Union High	Los Angeles	William S Hart High	57/65136-00-013	02/05/19	\$ 2,375,446		
San Diego Unified	San Diego	Tierrasanta Elementary	57/68338-00-266		\$ 3,742,898	\$ -	
Lucia Mar Unified	San Luis Obispo	Nipomo Elementary	57/68759-00-016	02/05/19	\$ 694,190		
Garden Grove Unified	Orange	Bryant Elementary	57/66522-00-091	02/06/19	\$ 645,227		
Garden Grove Unified	Orange	Woodbury Elementary	57/66522-00-092	02/06/19	\$ 856,739		
San Juan Unified	Sacramento	Del Paso Manor Elementary	57/67447-00-069	02/06/19	\$ 492,636	\$ -	
Morgan Hill Unified	Santa Clara	Lewis H Britton Middle	57/69583-00-014	02/06/19	\$ 806,252		
Alameda Unified	Alameda	Lincoln Middle	57/61119-00-022	02/08/19	\$ 338,327	\$ -	
Fountain Valley Elementary	Orange	Plavan (Urbain H) Elementary	57/66498-00-013	02/08/19	\$ 410,145		
Red Bluff Joint Union High	Tehama	Red Bluff High	57/71639-00-003	02/08/19	\$ 8,377,107		
Temecula Valley Unified	Riverside	Vail Elementary	57/75192-00-015	02/08/19	\$ 2,704,612		
Berkeley Unified	Alameda	Washington Elementary	57/61143-00-023	02/00/19	\$ 1,601,011		
Bakersfield City	Kern	Voorhies Elementary	57/63321-00-017	02/11/19	\$ 412,895		
Los Angeles Unified		Northridge Middle	57/64733-00-714	02/11/19	\$ 4,850,619		
	Los Angeles	Sylmar High	57/64733-00-715		\$ 539,095		
Los Angeles Unified	Los Angeles	Carpenter Community Charter		02/11/19 02/11/19	\$ 8,172,218		
Los Angeles Unified  Los Angeles Unified	Los Angeles	John Muir Middle	57/64733-00-716			\$ -	
	Los Angeles		57/64733-14-004				
Corning Union High	Tehama	Corning High	57/71506-00-002	02/11/19	\$ 8,160,549		
Davis Joint Unified	Yolo	North Davis Elementary	57/72678-00-016	02/11/19	\$ 669,113		
Davis Joint Unified	Yolo	Valley Oak Elementary	57/72678-00-017	02/11/19	\$ 951,148		
Muroc Joint Unified	Kern	Desert Junior-Senior High	58/63685-00-001*	02/11/19	\$ 494,566		
Del Norte County Unified	Del Norte	Pine Grove Elementary	57/61820-00-009	02/12/19	\$ 156,735		
Del Norte County Unified	Del Norte	Bess Maxwell Elementary	57/61820-00-010	02/12/19	\$ 193,436		
Del Norte County Unified	Del Norte	Mary Peacock Elementary	57/61820-00-011	02/12/19	\$ 248,274		
Monterey Peninsula Unified	Monterey	Los Arboles Middle	57/66092-00-029	02/12/19	\$ 157,663		
Etiwanda Elementary	San Bernardino	Caryn Elementary	57/67702-00-002	02/12/19	\$ 2,676,097		
Fremont Unified	Alameda	Niles Elementary	57/61176-00-052	02/14/19	\$ 525,412	\$ -	

## Modernization School Facilities Program - Workload as of February 28, 2019 -

		a	Application	OPSC Date	Estimated State	Financial	Notification
District	County	Site Name	Number	Received	Grant (a)	Hardship (b)	Occurred**
Fresno Unified	Fresno	Irwin O Addicott Elementary	57/62166-00-142	02/14/19	\$ 889,302		
Fresno Unified	Fresno	Fresno High	57/62166-00-143	02/14/19		\$ -	
Monterey Peninsula Unified	Monterey	Central Coast High	57/66092-00-030	02/14/19	\$ 828,437		
Monterey Peninsula Unified	Monterey	Stilwell (Joseph W) Elementary	57/66092-00-031	02/14/19	\$ 621,034		
Redwood City Elementary	San Mateo	North Star Academy	57/69005-00-006	02/14/19	\$ 480,530		
East Side Union High	Santa Clara	Foothill High	57/69427-00-038	02/14/19	\$ 5,996,563		
Brawley Elementary	Imperial	Barbara Worth Junior High	57/63073-00-004	02/15/19	\$ 259,394		
Brawley Elementary	Imperial	Miguel Hidalgo Elementary	57/63073-00-005	02/15/19	\$ 107,415		
Brawley Elementary	Imperial	Phil D Swing Elementary	57/63073-00-006	02/15/19	\$ 323,175		
Brawley Elementary	Imperial	Myron D Witter Elementary	57/63073-00-007	02/15/19	\$ 738,805		
Brawley Elementary	Imperial	J W Oakley Elementary	57/63073-00-008	02/15/19	\$ 4,528,560	<u>'</u>	
Napa Valley Unified	Napa	El Centro Elementary	57/66266-00-032	02/15/19	\$ 1,080,941		
San Bernardino City Unified	San Bernardino	North Park Elementary	57/67876-00-110	02/15/19	\$ 1,727,012		
Davis Joint Unified	Yolo	Oliver Wendell Holmes Junior High	57/72678-00-018	02/15/19	\$ 1,513,033		
Temecula Valley Unified	Riverside	James L Day Middle	57/75192-00-016	02/15/19	\$ 3,086,295		
Del Norte County Unified	Del Norte	Mountain Elementary	57/61820-00-012	02/19/19		\$ 54,130	
Del Norte County Unified	Del Norte	Redwood Elementary	57/61820-00-013	02/19/19	\$ 132,303	\$ 88,202	
Del Norte County Unified	Del Norte	Smith River Elementary	57/61820-00-014	02/19/19	\$ 105,975	\$ 70,650	
Centinela Valley Union High	Los Angeles	Hawthorne High	57/64352-00-008	02/19/19	\$ 2,440,923	\$ -	
Downey Unified	Los Angeles	Rio San Gabriel Elementary	57/64451-00-032	02/19/19	\$ 3,102,815	\$ -	
Los Angeles Unified	Los Angeles	Corona Avenue Elementary	57/64733-00-717	02/19/19	\$ 853,629	\$ -	
Los Angeles Unified	Los Angeles	Manchester Avenue Elementary	57/64733-00-718	02/19/19	\$ 5,588,324		
Moreno Valley Unified	Riverside	Landmark Middle	57/67124-00-011	02/19/19	\$ 2,343,802		
Atascadero Unified	San Luis Obispo	Creston Elementary	57/68700-00-009	02/19/19	\$ 1,371,741		
Dublin Unified	Alameda	Frederiksen Elementary	57/75093-00-016	02/19/19	\$ 532,488		
West Park Elementary	Fresno	West Park Elementary	57/62539-00-001	02/20/19	\$ 591,616		
Wasco Union High	Kern	Westside High (Continuation)	57/63859-00-002	02/20/19	\$ 900,114		
Fountain Valley Elementary	Orange	Cox (James H) Elementary	57/66498-00-014	02/20/19	\$ 684,338		
Fountain Valley Elementary	Orange	Oka (Isojiro) Elementary	57/66498-00-015	02/20/19	\$ 513,322		
Ocean View	Orange	College View Elementary	57/66613-00-024	02/20/19	\$ 4,421,914		
South San Francisco Unified	San Mateo	Alta Loma Middle	57/69070-00-022	02/20/19		\$ 2,310,401	
Montecito Union Elementary	Santa Barbara	Montecito Union	57/69252-00-001	02/20/19	\$ 1,048,606		
Rosemead Elementary	Los Angeles	Emma W Shuey Elementary	57/64931-00-013	02/21/19		\$ -	
Rosemead Elementary	Los Angeles	Encinita Elementary	57/64931-00-014	02/21/19	\$ 4,608,312		
San Rafael City Elementary	Marin	James B Davidson Middle	57/65458-00-014	02/21/19	\$ 1,342,919		
Wheatland Union High	Yuba	Wheatland Union High	58/72769-00-001*	02/21/19	\$ 66,373		
Castro Valley Unified	Alameda	Castro Valley High	57/61150-00-027	02/22/19	\$ 4,392,880		
Los Angeles Unified	Los Angeles	Christopher Columbus Middle	57/64733-00-719	02/22/19	\$ 5,499,604		
Los Angeles Unified	Los Angeles	Phineas Banning Senior High	57/64733-00-720	02/22/19	\$ 13,126,327		
Westminster Elementary	Orange	DeMille Elementary	57/66746-00-019	02/22/19	\$ 9,190,283		
San Diego Unified	San Diego	Pacific Beach Middle	57/68338-00-267	02/22/19	\$ 3,593,476		
San Diego Unified	San Diego	Longfellow K-8	57/68338-00-268	02/22/19	\$ 609,289	<u>'</u>	
Wasco Union High	Kern	Wasco High	58/63859-00-001*	02/22/19	\$ 566,126		
Los Angeles Unified	Los Angeles	San Pedro Senior High	57/64733-20-021	02/25/19	\$ 14,715,719		
Los Angeles Unified	Los Angeles	University High	57/64733-21-035	02/25/19	\$ 696,398		
Garden Grove Unified	Orange	Brookhurst Elementary	57/66522-00-093	02/25/19		\$ -	
Roseville Joint Union High	Placer	Roseville High	57/66928-00-005	02/25/19	\$ 6,394,314		
Barstow Unified	San Bernardino		57/67611-00-005	02/25/19			
Daisiow Utilileu	San Bernardino	Montara Elementary	5//0/011-00-005	02/25/19	\$ 2,595,452	Φ -	

#### Modernization School Facilities Program

- Workload as of February 28, 2019 -

			Application	OPSC Date	Estimated State	Financial	Notification
District	County	Site Name	Number	Received	Grant (a)	Hardship (b)	Occurred**
Roseville Joint Union High	Placer	Roseville High	58/66928-00-001*	02/25/19	\$ 4,175,785	\$ -	
San Rafael City Elementary	Marin	San Pedro Elementary	57/65458-00-015	02/26/19	\$ 1,104,890	\$ -	
Chula Vista Elementary	San Diego	Harborside Elementary	57/68023-00-018	02/26/19	\$ 1,603,654	\$ -	
Chula Vista Elementary	San Diego	Sunnyside Elementary	57/68023-00-019	02/26/19	\$ 171,453	\$ -	
Grossmont Union High	San Diego	Mount Miguel High	57/68130-00-034	02/26/19	\$ 334,368	\$ -	
San Ramon Valley Unified	Contra Costa	San Ramon Valley High	57/61804-00-042	02/27/19	\$ 1,466,180	\$ -	
Newport-Mesa Unified	Orange	Newport Heights Elementary	57/66597-00-046	02/27/19	\$ 137,761	\$ -	
Riverside Unified	Riverside	Highgrove Elementary	57/67215-00-036	02/27/19	\$ 3,154,346	\$ -	
Ceres Unified	Stanislaus	Caswell Elementary	57/71043-00-016	02/27/19	\$ 1,533,448	\$ -	
Reef-Sunset Unified	Kings	Reef Sunset Middle	57/73932-00-010	02/27/19	\$ 1,683,520	\$ 1,122,347	
Castro Valley Unified	Alameda	Palomares Elementary	57/61150-00-028	02/28/19	\$ 219,553	\$ -	
San Ramon Valley Unified	Contra Costa	California High	57/61804-00-041	02/28/19	\$ 1,593,117	\$ -	
Sanger Unified	Fresno	Washington Academic Middle	57/62414-00-018	02/28/19	\$ 1,338,565	\$ -	
Los Angeles Unified	Los Angeles	Crenshaw Senior High	57/64733-00-721	02/28/19	\$ 530,839	\$ -	
Los Angeles Unified	Los Angeles	San Fernando Senior High	57/64733-73-006	02/28/19	\$ 6,818,888	\$ -	
Mountain View Elementary	Los Angeles	Baker Elementary	57/64816-00-001	02/28/19	\$ 2,822,355	\$ -	
Mountain View Elementary	Los Angeles	Willard F Payne Elementary	57/64816-00-002	02/28/19	\$ 3,924,977	\$ -	
Mountain View Elementary	Los Angeles	Parkview Elementary	57/64816-00-003	02/28/19	\$ 4,447,828	\$ -	
Mountain View Elementary	Los Angeles	Maxson Elementary	57/64816-00-004	02/28/19	\$ 2,991,065	\$ -	
Mountain View Elementary	Los Angeles	Alfred S Madrid Middle	57/64816-00-005	02/28/19	\$ 2,713,876	\$ -	
Mountain View Elementary	Los Angeles	Twin Lakes Elementary	57/64816-00-006	02/28/19	\$ 1,803,109	\$ -	
Mountain View Elementary	Los Angeles	La Primaria Elementary	57/64816-00-007	02/28/19	\$ 3,198,061	\$ -	
Mountain View Elementary	Los Angeles	Jerry Voorhis Elementary	57/64816-00-008	02/28/19	\$ 2,236,172	\$ -	
Manhattan Beach Unified	Los Angeles	Mira Costa High	57/75333-00-007	02/28/19	\$ 2,548,471	\$ -	

MODERNIZATION FUNDING SUBTOTALS	\$ 2,478,279,391	\$	54,512,389
MODERNIZATION FACILITY HARDSHIP - NON SEISMIC	\$ 3,577,154	\$	-
TOTAL MODERNIZATION FUNDING	\$	2	,536,368,933
MODERNIZATION FACILITY HARDSHIP - SEISMIC	\$ 12,299,428	\$	-

- (a) Represents estimated 60% state share of project including excessive cost grants. Sesimic Mitigation Program projects represents the estimated 50% state share of project. Amounts shown have not been reviewed by OPSC for compliance with all School Facility Program requirements.
- (b) Represents estimated financial hardship. Amounts shown have not been reviewed by OPSC for compliance with all School Facility Program requirements.
- \*Facility Hardship project requesting Seismic Mitigation Program funding.
- \*\*School districts have been notified that the Office of Public School Construction will begin processing the district's application in the near future.

\$ 2,494,155,972 \$ 54,512,389

2,548,668,361

# CHARTER SCHOOL FACILITIES PROGRAM (CSFP) Remaining Unfunded In-House CSFP Applications as of February 28, 2018 Listed in Alphabetical Order by County

County	District	Charter School	Received Date	Status
Alameda	Hayward Unified	Golden Oak Montessori of Hayward*	06/05/17	Beyond Authority
Alameda	Hayward Unified	Golden Oak Montessori of Hayward*	06/05/17	Beyond Authority
Alameda	Hayward Unified	Silver Oak High*	06/05/17	Beyond Authority
Alameda	Oakland Unified	American Indian Public High*	06/05/17	Beyond Authority
Alameda	Oakland Unified	Aspire Public Schools - Aspire College Academy*	06/01/17	Beyond Authority
Alameda	Oakland Unified	Envision Education - Envision Academy of Arts and Technology*	06/05/17	Beyond Authority
Alameda	Oakland Unified	Oakland School for the Arts*	06/05/17	Beyond Authority
Alameda	Oakland Unified	Oakland Unity High*	05/26/17	Beyond Authority
Alameda	San Lorenzo Unified	KIPP Summit Academy*	06/05/17	Beyond Authority
Butte	Chico Unified	Inspire School of Arts and Sciences*	05/30/17	Beyond Authority
Butte	Chico Unified	Inspire School of Arts and Sciences*	05/30/17	Beyond Authority
Butte El Dorado	Oroville City Elementary Camino Union	STREAM Charter *  Camino Science and Natural Resources Charter*	06/05/17	Beyond Authority
El Dorado	Camino Union	Camino Science and Natural Resources Charter*	06/02/17 06/02/17	Beyond Authority Beyond Authority
Fresno	Clovis Unified	Clovis Online Charter (Sunnyside-Herndon)*	06/05/17	Beyond Authority
Fresno	Clovis Unified	Clovis Online Charter (Sunnyside-Herndon)*	06/05/17	Beyond Authority
Fresno	Clovis Unified	Clovis Online Charter (Sumyside-Herndon)*	06/05/17	Beyond Authority
Fresno	Clovis Unified	Clovis Online Charter (Fowler-Herndon)*	06/05/17	Beyond Authority
Fresno	Kings Canyon Unified	Reedley Middle College High *	06/05/17	Beyond Authority
Fresno	Sanger Unified	Hallmark Charter*	06/05/17	Beyond Authority
Fresno	Sanger Unified	Hallmark Charter*	06/05/17	Beyond Authority
Imperial	Imperial County Office of Education	Imperial Pathways Charter - Del Rio Campus*	06/05/17	Beyond Authority
Imperial	Imperial County Office of Education	Imperial Pathways Charter - Valley Campus*	06/05/17	Beyond Authority
Kings	Lemoore Union High	Lemoore Middle College High*	06/05/17	Beyond Authority
Los Angeles	Inglewood Unified	ICEF Inglewood Elementary Charter*	06/05/17	Beyond Authority
Los Angeles	Inglewood Unified	ICEF Inglewood Middle Charter*	06/05/17	Beyond Authority
Los Angeles	Inglewood Unified	Today's Fresh Start - Inglewood*	06/05/17	Beyond Authority
Los Angeles	Los Angeles Unified	Academia Avance*	06/05/17	Beyond Authority
Los Angeles	Los Angeles Unified	Aspire Public Schools - Aspire Centennial College Preparatory*	06/01/17	Beyond Authority
Los Angeles	Los Angeles Unified	Birmingham Community Charter High*	05/31/17	Beyond Authority
Los Angeles	Los Angeles Unified	Bright Star Secondary Charter Academy*	05/30/17	Beyond Authority
Los Angeles	Los Angeles Unified	Citizens of the World 2 (Silver Lake)*	06/05/17	Beyond Authority
Los Angeles	Los Angeles Unified	Citizens of the World 3 (Mar Vista)*	06/05/17	Beyond Authority
Los Angeles	Los Angeles Unified	Citizens of the World Hollywood Charter*	06/05/17	Beyond Authority
Los Angeles	Los Angeles Unified	City Charter*	06/05/17	Beyond Authority
Los Angeles	Los Angeles Unified	Colfax Elementary*	06/05/17	Beyond Authority
Los Angeles	Los Angeles Unified	Extera Public Schools #1*	06/05/17	Beyond Authority
Los Angeles	Los Angeles Unified	Extera Public Schools #2*	06/05/17	Beyond Authority
Los Angeles	Los Angeles Unified	Gabriella Charter*	06/05/17	Beyond Authority
Los Angeles	Los Angeles Unified	Gabriella Charter #2*	06/05/17	Beyond Authority
Los Angeles	Los Angeles Unified	Granada Hills Charter (Devonshire Campus)*	06/05/17	Beyond Authority
Los Angeles	Los Angeles Unified	Granada Hills Charter (New Media Center)*	06/05/17	Beyond Authority
Los Angeles	Los Angeles Unified	Grover Cleveland Charter High*	06/05/17	Beyond Authority
Los Angeles	Los Angeles Unified	ICEF Vista Elementary Charter Academy*	06/05/17	Beyond Authority
Los Angeles	Los Angeles Unified	ICEF Vista Middle Charter Academy*	06/05/17	Beyond Authority
Los Angeles	Los Angeles Unified	LA Promise Fund High*	06/05/17	
Los Angeles	Los Angeles Unified	Magnolia Science Academy - 2*	06/05/17	
Los Angeles	Los Angeles Unified	Magnolia Science Academy - 3*	06/05/17	Beyond Authority
Los Angeles	Los Angeles Unified	Magnolia Science Academy - 5*	06/05/17	Beyond Authority
Los Angeles	Los Angeles Unified	Marquez Charter*	06/05/17	Beyond Authority
Los Angeles	Los Angeles Unified	New Heights Charter*	05/31/17	Beyond Authority
Los Angeles	Los Angeles Unified	Palisades Charter High*	05/30/17	Beyond Authority
Los Angeles	Los Angeles Unified	Stella Elementary Charter Academy*	05/30/17	Beyond Authority
Los Angeles	Los Angeles Unified	Stella Middle Charter Academy*	05/30/17	Beyond Authority
Los Angeles	Los Angeles Unified	Synergy Charter Academy*	05/30/17	Beyond Authority
Los Angeles	Los Angeles Unified	Synergy Charter Kinetic*	05/30/17	Beyond Authority
Los Angeles	Los Angeles Unified	Synergy Charter Quantum Academy*	05/30/17	Beyond Authority
Los Angeles	Los Angeles Unified	Taft Charter High*	06/05/17	Beyond Authority
Los Angeles	Los Angeles Unified Los Angeles Unified	Today's Fresh Start - Compton*	06/05/17 06/02/17	Beyond Authority Beyond Authority
Los Angeles Los Angeles	Los Angeles Unified  Los Angeles Unified	USC College Preparatory - Blue Campus*	06/02/17	Beyond Authority
Los Angeles Los Angeles	Los Angeles Unified	USC College Preparatory - Orange Campus*  Valor Academy Elementary*	05/30/17	Beyond Authority
	Los Angeles Unified		05/30/17	Beyond Authority
Los Angeles	Los Angeles Unified  Los Angeles Unified	Vaughn Elementary School Arts Center*  Vaughn High School Arts Center*	04/12/17	
Los Angeles Los Angeles	Los Angeles Unified	Vaughn Middle School Arts Center*	04/12/17	Beyond Authority Beyond Authority
Los Angeles	Los Angeles Unified	Westside Innovative School House Charter Community School*	06/05/17	Beyond Authority
Los Angeles	Los Angeles Unified	Westside Innovative School House Charter High*	06/05/17	Beyond Authority
LUS ATIGETES	Long Beach Unified	Intellectual Virtues Academy High*	06/05/17	Beyond Authority
Los Angeles		Intellection virtues Academy riigh	1 00/03/17	Doyona Authority
Los Angeles Madera	ŭ	Minarets Charter High*	06/01/17	Reyond Authority
Los Angeles Madera Napa	Chawanakee Unified Napa Valley Unified	Minarets Charter High* River Charter*	06/01/17 06/05/17	Beyond Authority Beyond Authority

## CHARTER SCHOOL FACILITIES PROGRAM (CSFP) Remaining Unfunded In-House CSFP Applications as of February 28, 2018 Listed in Alphabetical Order by County

Napa	Napa Valley Unified	Stone Bridge Charter*	06/05/17 Beyond Authority
Nevada	Grass Valley Elementary	Grass Valley Charter*	06/05/17 Beyond Authority
Nevada	Grass Valley Elementary	Grass Valley Charter*	06/05/17 Beyond Authority
Nevada	Grass Valley Elementary	Nevada City School of the Arts*	06/01/17 Beyond Authority
Orange	Orange Unified	El Rancho Charter*	04/20/17 Beyond Authority
Riverside	Perris Elementary	Innovative Horizons Charter School at Nan Sanders*	06/05/17 Beyond Authority
Riverside	Perris Elementary	Innovative Horizons Charter School at Nan Sanders*	06/05/17 Beyond Authority
Riverside	Riverside County Office of Education	Riverside County Education Academy*	06/05/17 Beyond Authority
Sacramento	Elk Grove Unified	Elk Grove Charter School*	06/05/17 Beyond Authority
Sacramento	Natomas Unified	Westlake K-8 Charter*	05/22/17 Beyond Authority
Sacramento	Sacramento City Unified	Aspire Public Schools - Aspire Capitol Heights Academy*	06/01/17 Beyond Authority
Sacramento	Sacramento City Unified	Capitol Collegiate Academy*	06/05/17 Beyond Authority
Sacramento	San Juan Unified	California Montessori Project - San Juan Campus (Orangevale)*	06/05/17 Beyond Authority
Sacramento	San Juan Unified	Golden Valley Orchard Charter*	06/05/17 Beyond Authority
Sacramento	San Juan Unified	Golden Valley River Charter*	06/05/17 Beyond Authority
Sacramento	Twin Rivers Unified	Creative Connections Arts Academy*	06/05/17 Beyond Authority
Sacramento	Twin Rivers Unified	Creative Connections Arts Academy*	06/05/17 Beyond Authority
Sacramento	Twin Rivers Unified	Smythe Academy*	06/05/17 Beyond Authority
Sacramento	Twin Rivers Unified	Smythe Academy*	06/05/17 Beyond Authority
Sacramento	Twin Rivers Unified	Westside Preparatory Academy*	06/05/17 Beyond Authority
Sacramento	Twin Rivers Unified	Westside Preparatory Academy*	06/05/17 Beyond Authority
San Benito	Hollister Elementary	Navigator Schools - Hollister Preparatory*	06/05/17 Beyond Authority
San Benito	Hollister Elementary	Navigator Schools - Hollister Preparatory*	06/05/17 Beyond Authority
San Diego	Chula Vista Elementary	Arroyo Vista Charter*	06/05/17 Beyond Authority
San Diego	Chula Vista Elementary	Chula Vista Learning Community*	06/05/17 Beyond Authority
San Diego	Chula Vista Elementary	Chula Vista Learning Community*	06/05/17 Beyond Authority
San Diego	Chula Vista Elementary	Discovery Charter*	06/05/17 Beyond Authority
San Diego	Chula Vista Elementary	Discovery Charter*	06/05/17 Beyond Authority
San Diego	Chula Vista Elementary	Feaster Charter*	06/05/17 Beyond Authority
San Diego	Chula Vista Elementary	Feaster Charter*	06/05/17 Beyond Authority
San Diego	Chula Vista Elementary	Mueller Charter*	06/05/17 Beyond Authority
San Diego	Chula Vista Elementary	Mueller Charter*	06/05/17 Beyond Authority
San Diego	Grossmont Union High	Liberty Charter High *	06/05/17 Beyond Authority
San Diego	San Diego Unified	Health Sciences High and Middle College*	05/18/17 Beyond Authority
San Diego	San Diego Unified	Innovations Academy*	05/18/17 Beyond Authority
San Diego	San Diego Unified	Museum School*	05/18/17 Beyond Authority
San Diego	South Bay Union	Nestor Charter*	06/05/17 Beyond Authority
	New Jerusalem Elementary	Delta Charter School*	06/05/17 Beyond Authority
San Joaquin	Stockton Unified	Aspire Public School - Aspire APEX Academy*	06/01/17 Beyond Authority
San Joaquin	Tracy Unified	Tracy Learning Center - Discovery Charter*	06/05/17 Beyond Authority
San Mateo	San Carlos Elementary	Charter Learning Center*	06/02/17 Beyond Authority
San Mateo	San Carlos Elementary	Charter Learning Center*	06/02/17 Beyond Authority
Santa Clara	East Side Union High	Alpha Public Schools - Cindy Avitia High *	06/05/17 Beyond Authority
Santa Clara	Gilroy Unified	Navigator Schools - Gilroy Preparatory*	06/05/17 Beyond Authority
Shasta	Enterprise Elementary	Pace Academy*	06/05/17 Beyond Authority
Shasta	Enterprise Elementary	Pace Academy*	06/05/17 Beyond Authority
Solano	Vallejo Unified	MIT Academy Middle School *	05/22/17 Beyond Authority
Solano	Vallejo Unified	MIT Academy Middle School *	05/22/17 Beyond Authority
Sonoma	Old Adobe Union	Loma Vista Immersion Academy*	06/05/17 Beyond Authority
Sonoma	Petaluma City Elementary	Live Oak Charter*	06/05/17 Beyond Authority
Sonoma	Sebastopol Union	Sebastopol Independent Charter*	06/05/17 Beyond Authority
Sonoma	Twin Hills Union	Twin Hills Charter Middle School*	05/26/17 Beyond Authority
Sonoma	Windsor Unified	Cali Calmecac Language Academy*	05/25/17 Beyond Authority
Canana	Willusor Offilieu	can cannocae zanguage / leadenny	
Sonoma	Windsor Unified	Cali Calmecac Language Academy *	, ,
Ventura			

<sup>\*</sup>CSFP applications that did not receive a Preliminary Charter School Apportionment will be retained through the end of 2018 to enable the Board to continue awarding Preliminary Charter School Apportionments during that time, provided additional bond authority returns. Applications on this list will require a complete review by OPSC and the California School Finance Authority to be eligible for funding.

			Application	OPSC Date	Estimated State	Requested Loan
District	County	Site Name	Number*	Received	Grant (a)	Amount
Castro Valley Unified	Alameda	Castro Valley High	55/61150-00-001	2/14/2019	\$ 3,000,000	7 0
Oakland Unified	Alameda	Madison Middle	55/61259-00-001	2/15/2019	\$ 2,520,623	
Chico Unified	Butte	Inspire School Of Arts And Sciences	55/61424-00-006	2/14/2019	\$ 835,527	
Chico Unified	Butte	Pleasant Valley Senior High	55/61424-00-007	2/14/2019	\$ 665,040	
Pierce Joint Unified	Colusa	Pierce High	55/61614-00-001	2/14/2019	\$ 1,201,012	
Liberty Union High	Contra Costa	Heritage High	55/61721-00-001	1/31/2019	\$ 1,745,384	
West Contra Costa Unified	Contra Costa	De Anza Senior High	55/61796-01-001	2/14/2019	\$ 462,307	
West Contra Costa Unified	Contra Costa	De Anza Senior High	55/61796-01-002	2/14/2019	\$ 1,223,971	
West Contra Costa Unified	Contra Costa	El Cerrito Senior High	55/61796-02-001	2/14/2019	\$ 1,037,417	
Clovis Unified	Fresno	Buchanan High	55/62117-00-013	2/14/2019	\$ 938,536	
Clovis Unified	Fresno	Clovis East High	55/62117-00-014	2/14/2019	\$ 1,698,156	
Fowler Unified	Fresno	Fowler High	55/62158-00-001	2/15/2019	\$ 1,118,257	
Fresno Unified	Fresno	Edison High	55/62166-00-007	2/14/2019	\$ 3,000,000	
Fresno Unified	Fresno	Edison High	55/62166-00-008	2/14/2019	\$ 1,584,180	
Fresno Unified	Fresno	Fresno High	55/62166-00-009	2/14/2019	\$ 1,887,745	
Fresno Unified	Fresno	Duncan (Erma) Polytechnical High	55/62166-00-010	2/14/2019	\$ 3,000,000	
Fresno Unified	Fresno	Sunnyside High	55/62166-00-011	2/14/2019	\$ 3,000,000	
Fresno Unified	Fresno	Edison High	55/62166-00-012	2/14/2019	\$ 1,500,406	
Kings Canyon Joint Unified	Fresno	Reedley Middle College High	55/62265-00-003	2/13/2019	\$ 1,191,901	
Imperial Unified	Imperial	Imperial High	55/63164-00-001	2/14/2019	\$ 2,099,710	
Imperial Unified	Imperial	Imperial High	55/63164-00-002	2/14/2019	\$ 2,820,479	
Kern High	Kern	Mira Monte High	55/63529-00-018	2/15/2019	\$ 1,040,424	
Kern High	Kern	Kern Valley High	55/63529-00-019	2/15/2019	\$ 453,790	
Muroc Joint Unified	Kern	Desert Junior-Senior High	55/63685-00-001	1/29/2019	\$ 3,000,000	
Muroc Joint Unified	Kern	Desert Junior-Senior High	55/63685-00-002	1/29/2019	\$ 3,000,000	
Hanford Joint Union High	Kings	Sierra Pacific High	55/63925-00-003	2/14/2019	\$ 1,294,929	
Kelseyville Unified	Lake	Kelseyville High	55/64014-00-001	2/14/2019	\$ 2,992,540	
Centinela Valley Union High	Los Angeles	Hawthorne High	55/64352-00-004	2/14/2019	\$ 3,000,000	
Centinela Valley Union High	Los Angeles	Leuzinger High	55/64352-00-005	2/14/2019	\$ 2,029,092	
Centinela Valley Union High	Los Angeles	Hawthorne High	55/64352-00-006	2/14/2019	\$ 1,977,864	
Downey Unified	Los Angeles	Warren High	55/64451-00-003	2/15/2019	\$ 2,037,565	
Glendale Unified	Los Angeles	Clark Magnet High	55/64568-00-001	2/20/2019	\$ 3,000,000	
Long Beach Unified	Los Angeles	Jordan High	55/64725-00-003	2/15/2019	\$ 1,492,540	
Long Beach Unified	Los Angeles	Millikan Senior High	55/64725-00-004	2/15/2019	\$ 1,537,435	
Long Beach Unified	Los Angeles	Browning High School	55/64725-00-005	2/2/2019	\$ 1,399,179	
Long Beach Unified	Los Angeles	Renaissance High School For The Arts	55/64725-00-006	2/15/2019	\$ 1,492,540	
Long Beach Unified	Los Angeles	Jordan High	55/64725-00-007	2/15/2019	\$ 2,029,800	
Long Beach Unified	Los Angeles	Jordan High	55/64725-00-008	2/15/2019	\$ 1,500,000	
Los Angeles Unified	Los Angeles	Boyle Heights Stem High	55/64733-00-019	2/13/2019		
Los Angeles Unified	Los Angeles	Monroe (James) High	55/64733-00-020	2/13/2019	\$ 3,000,000	
Los Angeles Unified	Los Angeles	Monroe (James) High	55/64733-00-021	2/13/2019	\$ 3,000,000	
Los Angeles Unified	Los Angeles	Grant (Ulysses S.) Senior High	55/64733-00-022	2/13/2019	\$ 3,000,000	
Los Angeles Unified	Los Angeles	Grant (Ulysses S.) Senior High	55/64733-00-023	2/13/2019	\$ 2,842,391	
Los Angeles Unified	Los Angeles	Sherman Oaks Center For Enriched Studies	55/64733-00-024	2/13/2019	\$ 1,434,430	
Los Angeles Unified	Los Angeles	Sherman Oaks Center For Enriched Studies	55/64733-00-025	2/13/2019	\$ 1,543,627	

			Application	OPSC Date	Estimated State	Requested Loan
District	County	Site Name	Number*	Received	Grant (a)	Amount
Los Angeles Unified	Los Angeles	Monroe (James) High	55/64733-00-026	2/13/2019	\$ 3,000,000	
Los Angeles Unified	Los Angeles	Cleveland (Grover) High	55/64733-00-027	2/13/2019	\$ 1,472,948	
Los Angeles Unified	Los Angeles	Huntington Park Senior High	55/64733-00-028	2/13/2019	\$ 2,722,723	
Torrance Unified	Los Angeles	North High	55/65060-00-004	2/11/2019	\$ 3,000,000	
Torrance Unified	Los Angeles	West High	55/65060-00-005	2/11/2019	\$ 3,000,000	
Torrance Unified	Los Angeles	South High	55/65060-00-006	2/11/2019	\$ 3,000,000	
West Covina Unified	Los Angeles	Edgewood High	55/65094-00-003	2/14/2019	\$ 3,000,000	
West Covina Unified	Los Angeles	West Covina High	55/65094-00-004	2/14/2019	\$ 3,000,000	
William S. Hart Union High	Los Angeles	Castaic High	55/65136-00-002	2/14/2019	\$ 2,067,032	
Madera Unified	Madera	Matilda Torres High	55/65243-00-005	2/8/2019	\$ 1,091,133	
Madera Unified	Madera	Matilda Torres High	55/65243-00-006	2/8/2019	\$ 2,206,809	
Madera Unified	Madera	Matilda Torres High	55/65243-00-007	2/8/2019	\$ 697,962	
Novato Unified	Marin	San Marin High	55/65417-00-002	2/12/2019	\$ 1,428,805	
Hilmar Unified	Merced	Hilmar Senior High	55/65698-00-001	2/14/2019	\$ 854,120	
Napa Valley Unified	Napa	Vintage High	55/66266-00-005	2/14/2019	\$ 1,681,466	
Napa Valley Unified	Napa	Vintage High	55/66266-00-006	2/14/2019	\$ 3,000,000	
Anaheim Union High	Orange	Magnolia High	55/66431-00-001	2/15/2019	\$ 2,992,540	
Placentia-Yorba Linda Unified	Orange	El Dorado High	55/66647-00-001	2/15/2019	\$ 2,568,735	
Santa Ana Unified	Orange	Valley High	55/66670-00-001	2/12/2019	\$ 3,000,000	
Santa Ana Unified	Orange	Segerstrom High	55/66670-00-002	2/12/2019	\$ 3,000,000	
Santa Ana Unified	Orange	Valley High	55/66670-00-003	2/12/2019	\$ 3,000,000	
Tahoe-Truckee Unified	Placer	Truckee High School	55/66944-00-002	2/15/2019	\$ 1,485,634	
Tahoe-Truckee Unified	Placer	North Tahoe High	55/66944-00-003	2/15/2019	\$ 666,979	
Tahoe-Truckee Unified	Placer	Truckee High School	55/66944-00-004	2/15/2019	\$ 1,683,700	
Tahoe-Truckee Unified	Placer	Truckee High School	55/66944-00-005	2/15/2019	\$ 1,968,341	
Banning Unified	Riverside	Banning High	55/66985-00-002	2/15/2019	\$ 3,000,000	\$ 3,000,000
Moreno Valley Unified	Riverside	Moreno Valley High	55/67124-00-001	2/14/2019	\$ 3,000,000	
Moreno Valley Unified	Riverside	Vista Del Lago High	55/67124-00-002	2/14/2019	\$ 3,000,000	
Moreno Valley Unified	Riverside	Vista Del Lago High	55/67124-00-003	2/14/2019	\$ 3,000,000	
Palm Springs Unified	Riverside	Desert Hot Springs High	55/67173-00-001	2/11/2019	\$ 2,608,891	
Palm Springs Unified	Riverside	Desert Hot Springs High	55/67173-00-002	2/11/2019	\$ 2,607,547	
Perris Union High	Riverside	Perris High	55/67207-00-004	2/11/2019	\$ 3,000,000	
Perris Union High	Riverside	Perris High	55/67207-00-005	2/11/2019	\$ 3,000,000	
Riverside Unified	Riverside	Riverside Stem Academy	55/67215-00-001	2/13/2019	\$ 3,000,000	
Elk Grove Unified	Sacramento	Pleasant Grove High	55/67314-00-006	2/15/2019	\$ 999,758	
Elk Grove Unified	Sacramento	Florin High	55/67314-00-007	2/15/2019	\$ 2,992,540	
Elk Grove Unified	Sacramento	Elk Grove High	55/67314-00-008	2/15/2019	\$ 2,371,110	
Elk Grove Unified	Sacramento	Pleasant Grove High	55/67314-00-009	2/15/2019	\$ 2,747,095	
Elk Grove Unified	Sacramento	Elk Grove High	55/67314-00-010	2/15/2019	\$ 2,387,530	
Elk Grove Unified	Sacramento	Cosumnes Oaks High	55/67314-00-011	2/15/2019	\$ 1,375,808	
Elk Grove Unified	Sacramento	Florin High	55/67314-00-012	2/15/2019	\$ 1,897,627	
Folsom-Cordova Unified	Sacramento	Folsom High	55/67330-21-004	2/7/2019	\$ 3,000,000	
Folsom-Cordova Unified	Sacramento	Folsom High	55/67330-21-005	2/7/2019	\$ 3,000,000	
San Bernardino City Unified	San Bernardino	Pacific High	55/67876-00-002	2/15/2019	\$ 3,000,000	
San Bernardino City Unified	San Bernardino	San Gorgonio High	55/67876-00-003	2/15/2019	\$ 3,000,000	

			Application	OPSC Date	Estimated State	Requested Loan
District	County	Site Name	Number*	Received	Grant (a)	Amount
Vista Unified	San Diego	Rancho Buena Vista High	55/68452-00-001	2/11/2019	\$ 1,374,914	
Vista Unified	San Diego	Rancho Buena Vista High	55/68452-00-002	2/11/2019	\$ 1,374,914	
Vista Unified	San Diego	Vista High	55/68452-00-003	2/11/2019	\$ 3,000,000	
Lodi Unified	San Joaquin	Bear Creek High	55/68585-00-002	2/14/2019	\$ 1,834,513	
Manteca Unified	San Joaquin	East Union High	55/68593-00-005	2/12/2019	\$ 3,000,000	
Santa Maria Joint Union High	Santa Barbara	Cte Center/Ag Farm	55/69310-00-003	2/14/2019	\$ 1,082,371	
Santa Maria Joint Union High	Santa Barbara	Cte Center/Ag Farm	55/69310-00-004	2/14/2019	\$ 1,153,479	
Santa Ynez Valley Union High	Santa Barbara	Santa Ynez Valley Union High	55/69328-00-001	2/14/2019	\$ 3,000,000	
Campbell Union High	Santa Clara	Westmont High	55/69401-00-010	2/15/2019	\$ 2,472,522	\$ 2,472,522
Campbell Union High	Santa Clara	Prospect High	55/69401-00-011	2/15/2019	\$ 2,455,157	
Campbell Union High	Santa Clara	Leigh High	55/69401-00-012	2/15/2019	\$ 2,397,889	\$ 2,397,889
Fremont Union High	Santa Clara	Homestead High	55/69468-01-003	2/13/2019	\$ 2,608,734	
Fremont Union High	Santa Clara	Homestead High	55/69468-01-004	2/13/2019	\$ 1,158,511	
Morgan Hill Unified	Santa Clara	Ann Sobrato High	55/69583-00-001	2/11/2019	\$ 3,000,000	
Morgan Hill Unified	Santa Clara	Ann Sobrato High	55/69583-00-002	2/11/2019	\$ 3,000,000	
San Lorenzo Valley Unified	Santa Cruz	San Lorenzo Valley High	55/69807-00-002	2/13/2019	\$ 1,493,738	\$ 1,493,738
San Lorenzo Valley Unified	Santa Cruz	San Lorenzo Valley High	55/69807-00-003	2/13/2019	\$ 1,495,666	\$ 1,495,666
Benicia Unified	Solano	Benicia High	55/70524-00-002	2/8/2019	\$ 2,783,348	
Santa Rosa High	Sonoma	Santa Rosa High	55/70920-00-003	2/14/2019	\$ 1,154,970	
Denair Unified	Stanislaus	Denair High	55/71068-00-001	2/8/2019	\$ 1,985,239	
Modesto City High	Stanislaus	Modesto High	55/71175-00-004	2/14/2019	\$ 1,161,267	
Patterson Joint Unified	Stanislaus	Patterson High	55/71217-00-002	2/11/2019	\$ 2,992,540	
Corning Union High	Tehama	Corning High	55/71506-00-001	2/14/2019	\$ 669,200	
Red Bluff Joint Union High	Tehama	Red Bluff High	55/71639-00-002	2/8/2019	\$ 2,992,540	
Lindsay Unified	Tulare	Lindsay Senior High	55/71993-00-002	2/8/2019	\$ 3,000,000	
Fillmore Unified	Ventura	Fillmore Senior High	55/72454-00-002	2/14/2019	\$ 3,000,000	
Simi Valley Unified	Ventura	Santa Susana High	55/72603-00-002	2/14/2019	\$ 2,992,540	
Wheatland Union High	Yuba	Wheatland Union High	55/72769-00-001	2/14/2019	\$ 2,992,540	\$ 2,992,540
Compton Unified	Los Angeles	Compton High	55/73437-00-001	2/14/2019	\$ 3,000,000	
Compton Unified	Los Angeles	Compton High	55/73437-00-002	2/14/2019	\$ 2,141,231	
Compton Unified	Los Angeles	Compton High	55/73437-00-003	2/14/2019	\$ 624,053	
Tustin Unified	Orange	Arnold O. Beckman High	55/73643-00-002	2/14/2019	\$ 3,000,000	
Irvine Unified	Orange	Woodbridge High	55/73650-00-005	2/14/2019	\$ 2,044,800	
Firebaugh-Las Deltas Unified	Fresno	Firebaugh High	55/73809-00-002	2/14/2019	\$ 1,091,250	\$ 1,091,249
Firebaugh-Las Deltas Unified	Fresno	Firebaugh High	55/73809-00-004	2/14/2019	\$ 2,992,540	
Los Alamitos Unified	Orange	Los Alamitos High	55/73924-00-001	2/13/2019	\$ 1,445,589	, ,
Pleasanton Unified	Alameda	Foothill High	55/75101-00-005	2/15/2019	\$ 3,000,000	
Pleasanton Unified	Alameda	Foothill High	55/75101-00-006	2/15/2019	\$ 3,000,000	
Val Verde Unified	Riverside	Orange Vista High	55/75242-00-001	2/15/2019		
Val Verde Unified	Riverside	Orange Vista High	55/75242-02-002	2/15/2019	\$ 880,801	
Farmersville Unified	Tulare	Farmersville High	55/75325-00-002	1/31/2019	\$ 856,431	
Porterville Unified	Tulare	Monache High	55/75523-00-005	2/14/2019	\$ 2,992,541	
Dinuba Unified	Tulare	Dinuba High	55/75531-00-004	2/15/2019	\$ 3,000,000	\$ 3,000,000
Dinuba Unified	Tulare	Dinuba High	55/75531-00-005	2/15/2019	\$ 3,000,000	
Waterford Unified	Stanislaus	Waterford High	55/75572-00-001	2/15/2019	\$ 166,562	3,000,000

County	lov N				Requested Loan
	Site Name	Number*	Received	Grant (a)	Amount
Madera	Liberty High	55/75580-00-004	2/14/2019	\$ 262,273	
Madera	Liberty High				
					\$ 500,000
Santa Barbara					
Alameda					
Alameda	Fremont High	59/61259-00-003	2/15/2019	\$ 1,500,000	
Butte	Chico Senior High	59/61424-00-008	2/14/2019	\$ 363,922	
Butte	Pleasant Valley Senior High	59/61424-00-009	2/14/2019	\$ 1,002,117	
Butte	Pleasant Valley Senior High	59/61424-00-010	2/14/2019	\$ 1,500,000	
Colusa	Williams High	59/61622-00-001	2/14/2019	\$ 1,496,022	
Contra Costa	John Swett High	59/61697-00-002	2/8/2019	\$ 716,429	
Fresno	Hoover High	59/62166-00-005	2/14/2019	\$ 848,442	
Fresno	Hoover High	59/62166-05-001	2/14/2019	\$ 848,442	
Fresno	Reedley High	59/62265-00-002	2/13/2019	\$ 429,188	
Humboldt	McKinleyville High	59/62687-00-004	2/12/2019	\$ 204,540	
Humboldt	Arcata High	59/62687-00-005	2/12/2019	\$ 85,569	
Humboldt	Arcata High	59/62687-00-006	2/12/2019	\$ 1,178,675	
Los Angeles	Culver City Senior High				
	Sun Valley High				
	Lynwood High (Aka Lynwood Middle)			\$ 248,946	
				\$ 447,994	
				· · · · ·	
	Fresno Los Angeles Siskiyou Santa Barbara Alameda Alameda Butte Butte Colusa Contra Costa Fresno Fresno Fresno Humboldt Humboldt	Madera	Madera         Liberty High         55/75580-00-005           Fresno         Caruthers Union High Alternative Ed         55/75597-00-001           Siskiyou         Etna Union Senior High         55/7571-00-002           Siskiyou         Etna Union Senior High         55/7678-00-001           Santa Barbara         Dos Pueblos Senior High         55/76786-00-003           Alameda         Fremont High         59/61259-00-003           Alameda         Fremont High         59/614259-00-003           Butte         Chico Senior High         59/61424-00-009           Butte         Pleasant Valley Senior High         59/61424-00-009           Butte         Pleasant Valley Senior High         59/61622-00-001           Colusa         Williams High         59/61622-00-001           Contra Costa         John Swett High         59/6162-00-002           Fresno         Hoover High         59/62166-00-005           Fresno         Hoover High         59/62166-00-005           Fresno         Hoover High         59/62687-00-002           Humboldt         McKinleyville High         59/62867-00-002           Humboldt         Arcata High         59/62887-00-006           Los Angeles         Culver City Senior High         59/6473-00-00	Madera	Madera   Liberty High   55/75580-00-005   2714/2019   \$ 1,543,695   Los Angeles   Mark Keppel High   55/75513-00-002   2/14/2019   \$ 1,543,695   Los Angeles   Mark Keppel High   55/75713-00-002   2/14/2019   \$ 1,578,000   Sistyou   Etna Union Senior High   55/76455-00-001   277/2019   \$ 1,578,000   Sistyou   Etna Union Senior High   55/76455-00-001   277/2019   \$ 1,870,955   Alameda   Fremont High   59/61259-00-002   2/15/2019   \$ 1,500,000   Alameda   Fremont High   59/61259-00-003   2/15/2019   \$ 1,500,000   Alameda   Fremont High   59/61259-00-003   2/15/2019   \$ 1,500,000   Butte   Chico Senior High   59/61424-00-009   2/14/2019   \$ 1,500,000   Sistyou   Sistyou

## SFP APPLICATIONS Career Technical Education Facilities Program

- Workload as of	February 28,	2019 -
------------------	--------------	--------

			Application	OPSC Date	Estimated State	Requested Loan
District	County	Site Name	Number*	Received	Grant (a)	Amount
San Diego Unified	San Diego	Mira Mesa Senior High	59/68338-00-017	2/13/2019	\$ 1,110,877	
San Diego Unified	San Diego	Lincoln High	59/68338-00-018	2/13/2019	\$ 609,833	
San Diego Unified	San Diego	La Jolla Senior High	59/68338-00-019	2/13/2019	\$ 442,880	
San Diego Unified	San Diego	Hoover Senior High	59/68338-00-020	2/13/2019	\$ 232,961	
San Diego Unified	San Diego	University City High	59/68338-00-021	2/13/2019	\$ 1,372,921	
San Diego Unified	San Diego	Clairemont Senior High	59/68338-00-022	2/13/2019	\$ 1,500,000	
San Francisco Unified	San Francisco	Balboa High	59/68478-13-002	2/7/2019	\$ 1,433,437	
San Francisco Unified	San Francisco	John O'Connell High	59/68478-17-002	2/7/2019	\$ 872,909	
Lucia Mar Unified	San Luis Obispo	Arroyo Grande High	59/68759-00-003	2/14/2019	\$ 514,681	
San Luis Coastal Unified	San Luis Obispo	Morro Bay High	59/68809-00-008	2/4/2019	\$ 1,500,000	
San Luis Coastal Unified	San Luis Obispo	San Luis Obispo High	59/68809-00-009	2/4/2019	\$ 1,500,000	
Templeton Unified	San Luis Obispo	Templeton High	59/68841-00-001	2/20/2019	\$ 179,128	
Sequoia Union High	San Mateo	Carlmont High	59/69062-00-001	2/8/2019	\$ 1,453,475	
Santa Maria Joint Union High	Santa Barbara	Santa Maria High	59/69310-00-001	2/14/2019	\$ 1,293,265	
Santa Maria Joint Union High	Santa Barbara	Righetti (Ernest) High	59/69310-00-002	2/14/2019	\$ 741,661	
Santa Maria Joint Union High	Santa Barbara	Santa Maria High	59/69310-00-003	2/14/2019	\$ 1,387,276	
Santa Maria Joint Union High	Santa Barbara	Righetti (Ernest) High	59/69310-00-004	2/14/2019	\$ 1,500,000	
Fairfield-Suisun Unified	Solano	Armijo High	59/70540-00-001	2/12/2019	\$ 1,378,933	
Fairfield-Suisun Unified	Solano	Armijo High	59/70540-00-002	2/12/2019	\$ 1,365,070	
Sonoma Valley Unified	Sonoma	Sonoma Valley High	59/70953-00-002	2/8/2019	\$ 1,500,000	
Oxnard Union High	Ventura	Channel Islands High	59/72546-00-007	2/15/2019	\$ 939,542	
Oxnard Union High	Ventura	Oxnard High	59/72546-00-008	2/15/2019	\$ 760,211	
Washington Unified	Yolo	River City Senior High	59/72694-00-002	2/15/2019	\$ 1,500,000	
Hacienda La Puente Unified	Los Angeles	Los Altos High	59/73445-00-002	2/14/2019	\$ 1,227,681	
Hacienda La Puente Unified	Los Angeles	Los Altos High	59/73445-00-003	2/21/2019	\$ 1,227,681	
Rowland Unified	Los Angeles	John A. Rowland High	59/73452-00-006	2/14/2019	\$ 503,150	
Mammoth Unified	Mono	Mammoth High	59/73692-00-001	2/12/2019	\$ 1,500,000	
Firebaugh-Las Deltas Unified	Fresno	Firebaugh High	59/73809-00-003	2/14/2019	\$ 1,067,277	\$ 1,067,277
Oak Park Unified	Ventura	Oak Park High	59/73874-00-001	2/13/2019	\$ 818,819	
Center Joint Unified	Sacramento	Center High	59/73973-00-003	2/11/2019	\$ 280,817	
Rocklin Unified	Placer	Whitney High	59/75085-00-004	2/14/2019	\$ 1,487,029	
Rocklin Unified	Placer	Rocklin High	59/75085-00-005	2/14/2019	\$ 1,498,834	
Golden Plains Unified	Fresno	Tranquillity High	59/75234-00-002	2/15/2019	\$ 697,237	
Val Verde Unified	Riverside	Rancho Verde High	59/75242-03-001	2/14/2019	\$ 224,132	
Washington Unified	Fresno	Washington High	59/76778-00-001	2/14/2019	\$ 610,220	\$ 610,220
Santa Paula Unified	Ventura	Santa Paula Union High	59/76828-00-001	2/14/2019	\$ 840,332	
Wiseburn Unified	Los Angeles	Da Vinci Science	59/76869-00-007	2/14/2019	\$ 499,080	
Wiseburn Unified	Los Angeles	Da Vinci Design	59/76869-00-008	2/14/2019	\$ 386,394	
Wiseburn Unified	Los Angeles	Da Vinci Design	59/76869-00-009	2/14/2019	\$ 311,803	
Wiseburn Unified	Los Angeles	Da Vinci Communications High	59/76869-00-010	2/14/2019	\$ 309,485	
Wiseburn Unified	Los Angeles	Da Vinci Communications High	59/76869-00-011	2/14/2019	\$ 832,544	
Wiseburn Unified	Los Angeles	Da Vinci Communications High	59/76869-00-012	2/14/2019	\$ 100,760	
Wiseburn Unified	Los Angeles	Da Vinci Science	59/76869-00-013	2/14/2019	\$ 571,776	
	•					
			NEW CON	ISTRUCTION	\$ 299,745,233	

			Application	<b>OPSC Date</b>	Estimated State	Requested Loan		
District	County	Site Name	Number*	Received	Grant (a)	Amount		
			MODI	ERNIZATION	\$ 79,953,512			
* Career Technical Education Facilities Program applications received by OPSC for the February 2019 Filing Round. OPSC has not yet reviewed the total grant requested								
and the total number of projects may exceed	available bond auth	ority. Placement on this list does not confirm funding	].					

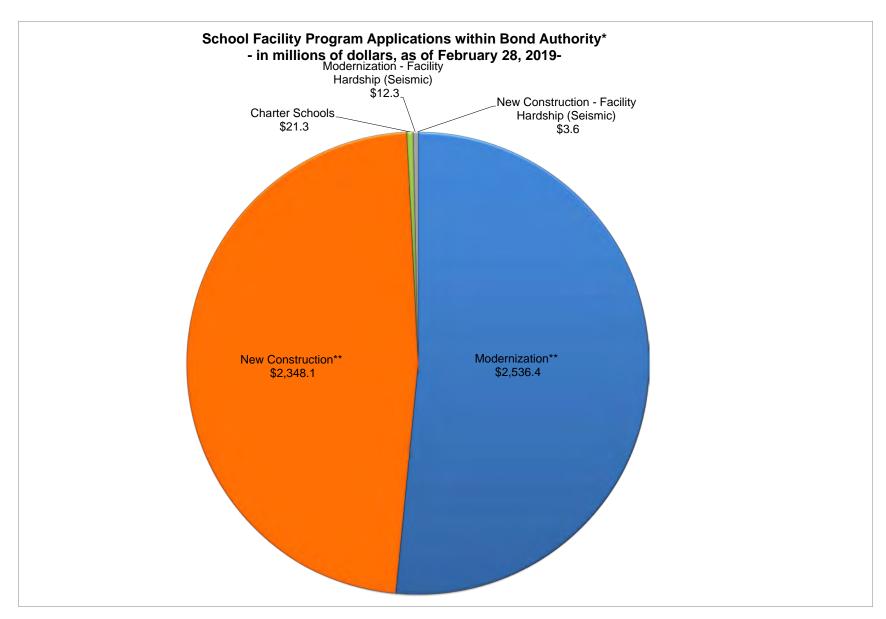
### Overcrowding Relief Grant - School Facilities Program

- Workload as of February 28, 2019 -

			Application	50-04 Date	ORG	
District	County	Site	Number	Received	State Share	Status
Covina Valley Unified	Riverside	Sierra Vista Middle	56/64436-01-001*	7/29/2013	\$ 4,311,517	Beyond Authority
Chaffey Joint Union	San Bernardino	Ontario High	56/67652-00-003*	7/25/2013	\$ 8,739,582	Beyond Authority
					A 40.054.000	

\$ 13,051,099

<sup>\*</sup> Overcrowding Relief Grant applications received by OPSC for the 2013 Filing Round. OPSC has not yet reviewed the total grant requested and the total number of projects exceed available bond authority. Placement on this list does not confirm funding.



<sup>\*</sup>The projects on this report only represents completed applications that are awaiting Office of Public School Construction (OPSC) processing and scheduling to the State Allocation Board. It does not reflect the OPSC's complete workload or guarantee the project is within available bond authority.

\*\* Includes Facility Hardship Non-Seismic applications.

This list includes future workload that is identified as:

- Pending reflects workload that has been processed by OPSC but awaiting further information/documentation from the district.
- Reviewing reflects currently being processed by OPSC.

### **INFORMATION ITEM**

#### FULL-DAY KINDERGARTEN FACILITIES GRANT PROGRAM

(as of February 28, 2019)

The applications on this list represent Full-Day Kindergarten Facilities Grant Program projects in date order received through February 28, 2019. These applications have been received and are currently being reviewed by the Office of Public School Construction.

This report is also on the OPSC Web site at: www.dgs.ca.gov/opsc

Published monthly in the SAB Agenda.

		- Workload as of Februa	19 20, 2019 -	1			
			Application	OPSC Date	Estimated State	Financial	Estimated
District	County	Site Name	Number	Received	Grant (a)	Hardship (b)	SAB Date
Alvord Unified	Riverside	Valley View Elementary	70/66977-00-001	1/4/2019	\$ 1,251,446	TBD	5/22/2019
Alvord Unified	Riverside	Foothill Elementary	70/66977-00-002	1/4/2019	\$ 1,251,446	TBD	5/22/2019
Alvord Unified	Riverside	McAuliffe Elementary	70/66977-00-003	1/4/2019	\$ 1,668,595	TBD	5/22/2019
Alvord Unified	Riverside	Promenade Elementary	70/66977-00-004	1/4/2019	\$ 1,251,446	TBD	5/22/2019
Alvord Unified	Riverside	Terrace Elementary	70/66977-00-005	1/4/2019	\$ 1,668,595	TBD	5/22/2019
Alvord Unified	Riverside	Orrenmaa Elementary	70/66977-00-006	1/4/2019	\$ 834,298	TBD	5/22/2019
Alvord Unified	Riverside	Myra Linn Elementary	70/66977-00-007	1/4/2019	\$ 834,298	TBD	5/22/2019
Alvord Unified	Riverside	Rosemary Kennedy Elementary	70/66977-00-008	1/4/2019	\$ 834,298	TBD	5/22/2019
Alvord Unified	Riverside	Arlanza Elementary	70/66977-00-009	1/4/2019	\$ 834,298	TBD	5/22/2019
Alvord Unified	Riverside	Collett Elementary	70/66977-00-010	1/4/2019	\$ 1,251,446	TBD	5/22/2019
Alvord Unified	Riverside	Lake Hills Elementary	70/66977-00-011	1/4/2019	\$ 1,251,446	TBD	5/22/2019
Alvord Unified	Riverside	La Granada Elementary	70/66977-00-012	1/4/2019	\$ 1,251,446	TBD	5/22/2019
Alvord Unified	Riverside	Twinhill Elementary	70/66977-00-013	1/4/2019	\$ 834,298	TBD	5/22/2019
Oxnard Elementary	Ventura	Marina West Elementary	70/72538-00-001	1/9/2019	\$ 2,085,744	TBD	5/22/2019
Oxnard Elementary	Ventura	Ramona Elementary	70/72538-00-003	1/9/2019	\$ 834,298	TBD	5/22/2019
Oxnard Elementary	Ventura	Sierra Linda	70/72538-00-004	1/9/2019	\$ 2,502,893	TBD	5/22/2019
Oxnard Elementary	Ventura	Rose Avenue Elementary	70/72538-00-002	1/10/2019	\$ 1,668,595	TBD	5/22/2019
Selma Unified	Fresno	Andrew Jackson Elementary	70/62430-00-001	1/11/2019	\$ 2,085,744	TBD	5/22/2019
Selma Unified	Fresno	Theodore Roosevelt Elementary	70/62430-00-002	1/11/2019	\$ 1,668,595	TBD	5/22/2019
Selma Unified	Fresno	George Washington Elementary	70/62430-00-003	1/11/2019	\$ 1,668,595	TBD	5/22/2019
Selma Unified	Fresno	Woodrow Wilson Elementary	70/62430-00-003	1/11/2019	\$ 834,298	TBD	5/22/2019
Selma Unified	Fresno	Indianola Elementary	70/62430-00-005	1/11/2019	\$ 834,298	TBD	5/22/2019
Selma Unified	Fresno	Garfield Elementary	70/62430-00-006	1/11/2019	\$ 417,149	TBD	5/22/2019
Selma Unified	Fresno	Terry Elementary	70/62430-00-007	1/11/2019	\$ 417,149	TBD	5/22/2019
Delano Union Elementary			70/62430-00-007	1/11/2019		TBD	5/22/2019
Delano Union Elementary  Delano Union Elementary	Kern	Fremont Elementary			\$ 834,298	TBD	
	Kern	Morningside Elementary	70/63404-00-002	1/11/2019	\$ 834,298		5/22/2019
Delano Union Elementary	Kern	Terrace Elementary	70/63404-00-003	1/11/2019	\$ 417,149	TBD	5/22/2019
Delano Union Elementary	Kern	Princeton Street Elementary	70/63404-00-004	1/11/2019	\$ 417,149	TBD	5/22/2019
Lamont Elementary	Kern	Lamont Elementary	70/63560-00-001	1/11/2019	\$ 3,337,190	TBD	5/22/2019
Lamont Elementary	Kern	Alicante Avenue Elementary	70/63560-00-002	1/11/2019	\$ 2,920,041	TBD	5/22/2019
Robla Elementary	Sacramento	Bell Avenue Elementary	70/67421-00-001	1/11/2019	\$ 1,258,520	TBD	5/22/2019
Robla Elementary	Sacramento	Taylor Street	70/67421-00-002	1/11/2019	\$ 841,758	TBD	5/22/2019
Needles Unified	San Bernadino	Vista Colorado Elementary	70/67801-00-001	1/11/2019	\$ 1,258,906	TBD	5/22/2019
Lindsay Unified	Tulare	Washington Elementary	70/71993-00-001	1/11/2019	\$ 2,085,744	TBD	5/22/2019
Lindsay Unified	Tulare	Lincoln Elementary	70/71993-00-002	1/11/2019	\$ 1,251,446	TBD	5/22/2019
Lindsay Unified	Tulare	Jefferson Elementary	70/71993-00-003	1/11/2019	\$ 834,298	TBD	5/22/2019
Lindsay Unified	Tulare	Reagan Elementary	70/71993-00-004	1/11/2019	\$ 834,298	TBD	5/22/2019
Lindsay Unified	Tulare	Kennedy Elementary	70/71993-00-005	1/11/2019	\$ 417,149	TBD	5/22/2019
Center Joint Unified	Sacramento	Oak Hill Elementary	70/73973-00-001	1/11/2019	\$ 1,251,446	TBD	5/22/2019
Center Joint Unified	Sacramento	North Country Elementary	70/73973-00-002	1/11/2019	\$ 1,251,446	TBD	5/22/2019
Center Joint Unified	Sacramento	Arthur Dudley Elementary	70/73973-00-003	1/11/2019	\$ 834,298	TBD	5/22/2019
Center Joint Unified	Sacramento	Cyril Spinelli Elementary	70/73973-00-004	1/11/2019	\$ 834,298	TBD	5/22/2019
Upper Lake Unified	Lake	Upper Lake Elementary	70/76976-00-001	1/11/2019	\$ 1,258,906	TBD	5/22/2019
Centrailia Elementary	Orange	Los Coyotes Elementary	70/66472-00-001	1/14/2019	\$ 417,149	TBD	5/22/2019
Centrailia Elementary	Orange	George B. Miller Elementary	70/66472-00-003	1/14/2019	\$ 417,149	TBD	5/22/2019
Centrailia Elementary	Orange	Dysinger Elementary	70/66472-00-004	1/14/2019	\$ 417,149	TBD	5/22/2019
Centrailia Elementary	Orange	San Marino Elementary	70/66472-00-005	1/14/2019		TBD	5/22/2019
Centrailia Elementary	Orange	Raymond Temple Elementary	70/66472-00-02	1/14/2019	\$ 1,251,446	TBD	5/22/2019
Centrailia Elementary	Orange	Danbrook Elementary	71/66472-00-001	1/14/2019	\$ 711,700	TBD	5/22/2019
Fowler Unified	Fresno	Marshall Elementary	70/62158-00-001	1/16/2019		TBD	5/22/2019
Fowler Unified	Fresno	Malaga Elementary	70/62158-00-002	1/16/2019	\$ 834,298	TBD	5/22/2019
Southern Kern Unified	Kern	Rosamond Elementary	70/63776-00-001	1/16/2019	\$ 2,502,893	TBD	5/22/2019
Southern Kern Unified	Kern	Westpark Elementary	70/63776-00-001	1/16/2019		TBD	5/22/2019
La Habra City Elementary	Orange	Ladera Palma Elementary	70/66563-00-001	1/16/2019		TBD	5/22/2019
La Habra City Elementary	Orange	Las Positas Elementary	70/66563-00-001	1/16/2019		TBD	5/22/2019
La Habia Oily Licilicillaly	lorarige	Las i Usilas Liciliciilaly	10/00000-00-002	1/10/2019	ψ 1,000,095	טפו	1 3/22/2019

		- Workload as of February 28, 20					
			Application	OPSC Date	Estimated State	Financial	Estimated
District	County	Site Name	Number	Received	Grant (a)	Hardship (b)	SAB Date
La Habra City Elementary	Orange	Sierra Vista Elementary	70/66563-00-003	1/16/2019	\$ 1,668,595	TBD	5/22/2019
La Habra City Elementary	Orange	Walnut Elementary	70/66563-00-004	1/16/2019	\$ 1,668,595	TBD	5/22/2019
La Habra City Elementary	Orange	Las Lomas Elementary	70/66563-00-005	1/16/2019	\$ 1,668,595	TBD	5/22/2019
La Habra City Elementary	Orange	El Cerrito Elementary	70/66563-00-006	1/16/2019	\$ 1,668,595	TBD	5/22/2019
La Habra City Elementary	Orange	Arbolita Elementary	70/66563-00-007	1/16/2019	\$ 1,251,446	TBD	5/22/2019
Luther Burbank Elementary	Santa Clara	Luther Burbank Elementary	70/69542-00-001	1/16/2019	\$ 1,258,906	TBD	5/22/2019
Gonzales Unified	Monterey	La Gloria Elementary	70/75473-00-001	1/16/2019	\$ 2,927,501	TBD	5/22/2019
Sulphur Springs Unified	Los Angeles	Pinetree Community	70/65045-00-001	1/22/2019	\$ 2,085,744	TBD	5/22/2019
Sulphur Springs Unified	Los Angeles	Mitchell Community	70/65045-00-002	1/22/2019	\$ 2,085,744	TBD	5/22/2019
Sulphur Springs Unified	Los Angeles	Sulphur Springs Community	70/65045-00-003	1/22/2019	\$ 1,668,595	TBD	5/22/2019
Sulphur Springs Unified	Los Angeles	Leona Cox Community	70/65045-00-004	1/22/2019	\$ 1,251,446	TBD	5/22/2019
Sulphur Springs Unified	Los Angeles	Canyon Springs Community	70/65045-00-005	1/22/2019	\$ 1,251,446	TBD	5/22/2019
Sulphur Springs Unified	Los Angeles	Mint Canyon Community	70/65045-00-006	1/22/2019	\$ 1,251,446	TBD	5/22/2019
Sulphur Springs Unified	Los Angeles	Fair Oaks Ranch Community	70/65045-00-007	1/22/2019	\$ 2,920,041	TBD	5/22/2019
Sulphur Springs Unified	Los Angeles	Golden Oak Community	70/65045-00-008	1/22/2019	\$ 1,251,446	TBD	5/22/2019
Sulphur Springs Unified	Los Angeles	Valley View Community	70/65045-00-009	1/22/2019	\$ 711,700	TBD	5/22/2019
Pixley Unified	Tulare	Pixley Elementary	70/72041-00-001	1/22/2019	\$ 1,258,906	TBD	5/22/2019
Martinez Unified	Contra Costa	John Muir Elementary	70/61739-00-001	1/23/2019	\$ 834,298	TBD	5/22/2019
Kelseyville Unified	Lake	Kelseyville Elementary	70/64014-00-001	1/23/2019	\$ 2,093,204	TBD	5/22/2019
Kelseyville Unified	Lake	Kelseyville Elementary	71/64014-00-001	1/23/2019	\$ 787,447	TBD	5/22/2019
Edison Elementary	Kern	Orangewood Elementary	70/63438-00-001	1/24/2019	\$ 1,676,055	TBD	5/22/2019
Lucia Mar Unified	San Luis Obispo	Dorthea Lange Elementary	70/68759-00-001	1/24/2019	\$ 834,298	TBD	5/22/2019
Morgan Hill Unified	Santa Clara	Nordstrom Elementary	70/69583-00-001	1/24/2019	\$ 2,085,744	TBD	5/22/2019
Morgan Hill Unified	Santa Clara	Jackson Academy	70/69583-00-002	1/24/2019	\$ 1,251,446	TBD	5/22/2019
Morgan Hill Unified	Santa Clara	San Martin/Gwinn Elementary	70/69583-00-003	1/24/2019	\$ 1,251,446	TBD	5/22/2019
Santa Barbara Unified	Santa Barbara	Adams Elementary	70/76786-00-001	1/24/2019	\$ 1,251,446	TBD	5/22/2019
Morgan Hill Unified	Santa Clara	El Toro Elementary	71/69583-00-001	1/24/2019	\$ 348,300	TBD	5/22/2019
Morgan Hill Unified	Santa Clara	Los Paseos Elementary	71/69583-00-001	1/24/2019	\$ 464,400	TBD	5/22/2019
Morgan Hill Unified	Santa Clara	Paradise Valley Elementary	71/69583-00-002	1/24/2019	\$ 232,200	TBD	5/22/2019
Morgan Hill Unified	Santa Clara	P.A. Walsh Elementary	71/69583-00-003	1/24/2019	\$ 464,400	TBD	5/22/2019
Morgan Hill Unified	Santa Clara	Barrett Elementary	71/69583-00-004	1/24/2019	\$ 116,100	TBD	5/22/2019
Standard Elementary	Kern	Standard Elementary	70/63792-00-001	1/24/2019	\$ 417,149	TBD	5/22/2019
Standard Elementary	Kern	Wingland Elementary	70/63792-00-001	1/25/2019	\$ 1,668,595	TBD	5/22/2019
Standard Elementary	Kern	Highland Elementary	70/63792-00-002	1/25/2019	\$ 1,668,595	TBD	5/22/2019
Armona Union Elementary		Armona Elementary	70/63875-00-003	1/25/2019	\$ 1,219,700	TBD	5/22/2019
	Kings					TBD	
Hanford Elementary	Kings	Lincoln Elementary	70/63917-00-001	1/25/2019	\$ 914,775		5/22/2019
Hanford Elementary	Kings	Monroe Elementary	70/63917-00-002	1/25/2019	\$ 609,850	TBD	5/22/2019
Island Union Elementary	Kings	Island Union Elementary	70/63933-00-001	1/25/2019	\$ 304,925	TBD	5/22/2019
Kit Carson Unified	Kings	Kit Carson Elementary	70/63958-00-001	1/25/2019	\$ 304,925	TBD	5/22/2019
Lucia Mar Unified	San Luis Obispo	Dana Elementary	70/68759-00-002	1/25/2019	\$ 834,298	TBD	5/22/2019
Ceres Unified	Stanislaus	Sam Vaughn Elementary	70/71043-00-001	1/25/2019	\$ 824,048	TBD	5/22/2019
Alta Vista Elementary	Tulare	Alta Vista Elementary	70/71811-00-001	1/25/2019	\$ 914,775	TBD	5/22/2019
Cutler-Orosi Joint Unified	Tulare	Golden Valley Elementary	70/71860-00-001	1/25/2019	\$ 2,134,475	TBD	5/22/2019
Cutler-Orosi Joint Unified	Tulare	Palm Elementary	70/71860-00-002	1/25/2019	\$ 1,829,550	TBD	5/22/2019
Cutler-Orosi Joint Unified	Tulare	Cutler Elementary	70/71860-00-003	1/25/2019	\$ 1,829,550	TBD	5/22/2019
Hope Elementary	Tulare	Hope Elementary	70/71944-00-001	1/25/2019	· · · · · · · · · · · · · · · · · · ·	TBD	5/22/2019
Liberty Elementary	Tulare	Liberty Elementary	70/71985-00-001	1/25/2019	\$ 304,925	TBD	5/22/2019
Traver Joint Elementary	Tulare	Traver Elementary	70/72223-00-001	1/25/2019	\$ 609,850	TBD	5/22/2019
Woodville Union Elementary	Tulare	Woodville Elementary	70/72298-00-001	1/25/2019	\$ 914,775	TBD	5/22/2019
Bakersfield City	Kern	Bessie Owens Primary	70/63321-00-001	1/28/2019	\$ 2,502,893	TBD	5/22/2019
San Rafael City Schools	Marin	San Pedro Elementary	70/65458-00-001	1/28/2019		TBD	5/22/2019
Alisal Unified	Monterey	Oscar F. Loya Elementary	70/65961-00-001	1/28/2019		TBD	5/22/2019
Alisal Unified	Monterey	Cesar E. Chavez Elementary	70/65961-00-002			TBD	5/22/2019
Alisal Unified	Monterey	Creekside Elementary	70/65961-00-003	1/28/2019		TBD	5/22/2019
Alisal Unified	Monterey	Virginia Rocca Barton Elementary	70/65961-00-004	1/28/2019	. , ,	TBD	5/22/2019
<u> </u>					. , . ,		

		- Workload as of February 28, 20	19 -				
			Application	OPSC Date	Estimated State	Financial	Estimated
District	County	Site Name	Number	Received	Grant (a)	Hardship (b)	SAB Date
Alisal Unified	Monterey	Dr. Martin Luther King, Jr. Academy	70/65961-00-005	1/28/2019	\$ 834,298	TBD	5/22/2019
Alisal Unified	Monterey	John E. Steinbeck Elementary	70/65961-00-006	1/28/2019	\$ 834,298	TBD	5/22/2019
Alisal Unified	Monterey	Monte Bella Elementary	70/65961-00-007	1/28/2019	\$ 417,149	TBD	5/22/2019
Alisal Unified	Monterey	Alisal Community	70/65961-00-008	1/28/2019	\$ 417,149	TBD	5/22/2019
Twin Ridges Elementary	Nevada	Grizzly Hill Elementary	70/66415-00-001	1/28/2019	\$ 419,484	TBD	5/22/2019
Santa Ana Unified	Orange	Thomas Jefferson Elementary	70/66670-00-001	1/28/2019	\$ 2,085,744	TBD	5/22/2019
Santa Ana Unified	Orange	George Washington Elementary	70/66670-00-002	1/28/2019	\$ 2,502,893	TBD	5/22/2019
Santa Ana Unified	Orange	Martin Luther King JR. Elementary	70/66670-00-003	1/28/2019	\$ 417,149	TBD	5/22/2019
Santa Ana Unified	Orange	Thomas A. Edison Elementary	70/66670-00-004	1/28/2019	\$ 1,668,595	TBD	5/22/2019
Santa Ana Unified	Orange	John Muir Elementary	70/66670-00-005	1/28/2019	\$ 834,298	TBD	5/22/2019
Santa Ana Unified	Orange	Pio Pico Elementary	70/66670-00-006	1/28/2019	\$ 834,298	TBD	5/22/2019
Santa Ana Unified	Orange	Jim Thorpe Fundamental Elementary	70/66670-00-007	1/28/2019	\$ 1,251,446	TBD	5/22/2019
Santa Ana Unified	Orange	Walker Elementary	70/66670-00-008	1/28/2019	\$ 417,149	TBD	5/22/2019
Santa Ana Unified	Orange	James A. Garfield Elementary	70/66670-00-009	1/28/2019	\$ 1,251,446	TBD	5/22/2019
Santa Ana Unified	Orange	Greenville Fundamental Elementary	70/66670-00-010	1/28/2019	\$ 2,920,041	TBD	5/22/2019
Santa Ana Unified	Orange	Abraham Lincoln Elementary	70/66670-00-011	1/28/2019	\$ 1,668,595	TBD	5/22/2019
Santa Ana Unified	Orange	Monte Vista Elementary	70/66670-00-011	1/28/2019	\$ 834,298	TBD	5/22/2019
Santa Ana Unified		Theodore Roosevelt Elementary	70/66670-00-012	1/28/2019	\$ 834,298	TBD	5/22/2019
Santa Ana Unified	Orange	Sepulveda Elementary	70/66670-00-013	1/28/2019	\$ 417,149	TBD	5/22/2019
	Orange					TBD	
Greenfield Union Elementary	Monterey	Mary Chapa Academy	71/66035-00-001	1/28/2019	\$ 1,605,303		5/22/2019
Santa Ana Unified	Orange	Spurgeon_Romero-Cruz Dual Language Academy	71/66670-00-001	1/28/2019	\$ 242,393	TBD	5/22/2019
Santa Ana Unified	Orange	Andrew Jackson Elementary	71/66670-00-002	1/28/2019	\$ 889,625	TBD	5/22/2019
Santa Ana Unified	Orange	George Washington Carver Elementary	71/66670-00-003	1/28/2019	\$ 242,393	TBD	5/22/2019
Santa Ana Unified	Orange	Martin R. Heninger Elementary	71/66670-00-004	1/28/2019	\$ 363,589	TBD	5/22/2019
Santa Ana Unified	Orange	John Adams Elementary	71/66670-00-005	1/28/2019	\$ 242,393	TBD	5/22/2019
Santa Ana Unified	Orange	John Muir Elementary	71/66670-00-006	1/28/2019	\$ 363,589	TBD	5/22/2019
Santa Ana Unified	Orange	Santiago Elementary	71/66670-00-007	1/28/2019	\$ 533,775	TBD	5/22/2019
Santa Ana Unified	Orange	John C. Fremont Elementary	71/66670-00-008	1/28/2019	\$ 121,196	TBD	5/22/2019
Santa Ana Unified	Orange	Heroes Elementary	71/66670-00-009	1/28/2019	\$ 121,196	TBD	5/22/2019
Santa Ana Unified	Orange	John F. Kennedy	71/66670-00-010	1/28/2019	\$ 484,785	TBD	5/22/2019
Santa Ana Unified	Orange	James Madison Elementary	71/66670-00-011	1/28/2019	\$ 1,245,475	TBD	5/22/2019
Santa Ana Unified	Orange	Glenn L. Martin Elementary	71/66670-00-012	1/28/2019	\$ 484,785	TBD	5/22/2019
Santa Ana Unified	Orange	William Howard Taft Elementary	71/66670-00-013	1/28/2019	\$ 121,196	TBD	5/22/2019
Santa Ana Unified	Orange	Wallace R. Davis Elementary	71/66670-00-014	1/28/2019	\$ 355,850	TBD	5/22/2019
Santa Ana Unified	Orange	Diamond Elementary	71/66670-00-015	1/28/2019	\$ 355,850	TBD	5/22/2019
Santa Ana Unified	Orange	Carl Harvey Elementary	71/66670-00-016	1/28/2019	\$ 121,196	TBD	5/22/2019
Santa Ana Unified	Orange	Herbet Hoover Elementary	71/66670-00-017	1/28/2019	\$ 121,196	TBD	5/22/2019
Santa Ana Unified	Orange	James Russell Lowell	71/66670-00-018	1/28/2019	\$ 605,981	TBD	5/22/2019
Santa Ana Unified	Orange	James Monroe Elementary	71/66670-00-019	1/28/2019	\$ 121,196	TBD	5/22/2019
Chico Unified	Butte	Emma Wilson Elementary	70/61424-00-001	1/29/2019	\$ 1,251,446	TBD	5/22/2019
Chico Unified	Butte	Rosedale Elementary	70/61424-00-002	1/29/2019	\$ 1,668,595	TBD	5/22/2019
Chico Unified	Butte	Marigold Elementary	70/61424-00-003	1/29/2019	\$ 1,668,595	TBD	5/22/2019
Chico Unified	Butte	Neal Dow Elementary	70/61424-00-004	1/29/2019	\$ 417,149	TBD	5/22/2019
Chico Unified	Butte	Sierra View Elementary	70/61424-00-005	1/29/2019	\$ 1,251,446	TBD	5/22/2019
Chico Unified	Butte	Hooker Oak Elementary	70/61424-00-006	1/29/2019	\$ 1,251,446	TBD	5/22/2019
Washington Colony Elementary	Fresno	Washington Colony Elementary	70/62513-00-001	1/29/2019		TBD	5/22/2019
Santa Ana Unified	Orange	Woodrow Wilson Elementary	70/66670-00-015	1/29/2019		TBD	5/22/2019
Jamul Dulzura Union Elementary	San Diego	Jamul Primary	70/68155-00-001	1/29/2019	\$ 1,258,906	TBD	5/22/2019
Solana Beach Elementary	San Diego	Solana Vista Elementary	70/68387-00-001	1/29/2019	\$ 1,668,595	TBD	5/22/2019
Fairfield-Suisun Unified	Solano	Suisun Elementary	70/70540-00-001	1/29/2019	\$ 834,298	TBD	5/22/2019
Fairfield-Suisun Unified	Solano	David Weir Elementary	70/70540-00-001	1/29/2019	\$ 417,149	TBD	5/22/2019
Richgrove Elementary	Tulare	Richgrove Elementary	70/70340-00-002	1/29/2019		TBD	5/22/2019
Los Nietos Elementary	Los Angeles	Nelson Elementary	71/64758-00-001	1/29/2019		TBD	5/22/2019
Fresno Unified	Fresno	Ericson Elementary	70/62166-00-001	1/30/2019		TBD	5/22/2019
Fresno Unified	Fresno	Addams Elementary	70/62166-00-002	1/30/2019	\$ 834,298	TBD	5/22/2019

Fearon Unified		_	- Workload as of February 28, 20	719 -				1
Fearon Unified				Application	OPSC Date	Estimated State	Financial	Estimated
Figure   Piesson   Madison Elementary   7002169-0-004   3030219   \$ 1,688,995   TBD   5222219	District	County	Site Name	Number	Received	Grant (a)	Hardship (b)	SAB Date
Sanger Unified	Fresno Unified	Fresno	Del Mar Elementary	70/62166-00-003	1/30/2019	\$ 1,251,446	TBD	5/22/2019
Sanger Unified	Fresno Unified	Fresno	Ewing Elementary	70/62166-00-004	1/30/2019	\$ 1,668,595	TBD	5/22/2019
Sanger Unified	Sanger Unified	Fresno	Madison Elementary	70/62414-00-001			TBD	5/22/2019
Sanger Unified				70/62414-00-002				
Sarget Unified				70/62414-00-003			TBD	
Planada Elementary   Merced   Planada Elementary   706/521-00-001   1,00/2019   \$ 1,259,806   TBD   522/2019								
Moreno Valley Unified   Riverside   Honey Hollow Elementary   7067124-00.001   1/30/2019   \$ 1,251,446   TBD   5/22/2019   Moreno Valley Unified   Riverside   Honey Hollow Elementary   7067124-00.001   1/30/2019   \$ 1,251,446   TBD   5/22/2019   S/22/2019	Planada Elementary							
Moreno Valley Unified   Riverside   Honey Hollow Elementary   7067124-00-0021   7302019   \$ 1,251,446   TBD   5222019   Moreno Valley Unified   Riverside   Riverside   Ridge Elementary   7067124-00-003   1,302019   \$ 1,251,446   TBD   5222019   Moreno Valley Unified   Riverside   Riverside   Riverside   Riverside   Seneca Elementary   7067124-00-006   1,302019   \$ 834,298   TBD   5222019   \$ 52220								
Moreno Valley Unified   Riverside   Rive		_						
Moreno Valley Unified   Riverside   Riverside   Sereace Elementary   7067124-00-004   1/30/2019   \$ 834,288   TBD   5/22/2019   Moreno Valley Unified   Riverside   Serano Elementary   7067124-00-006   1/30/2019   \$ 834,288   TBD   5/22/2019   Moreno Valley Unified   Riverside   Bart Valley Elementary   7067124-00-007   1/30/2019   \$ 8417,148   TBD   5/22/2019   Moreno Valley Unified   Riverside   Bart Valley Elementary   7067124-00-007   1/30/2019   \$ 417,148   TBD   5/22/2019   Moreno Valley Unified   Riverside   Cloverdale Elementary   7067850-00-001   1/30/2019   \$ 1.251.446   TBD   5/22/2019   Rato Unified   Riverside   Cloverdale Elementary   7067850-00-001   1/30/2019   \$ 1.251.446   TBD   5/22/2019   Rato Unified   Riverside   Tape Elementary   7067850-00-003   1/30/2019   \$ 417,149   TBD   5/22/2019   Rato Unified   Riverside   Tape Elementary   7067850-00-003   1/30/2019   \$ 417,149   TBD   5/22/2019   Rato Unified   Riverside   Tape Elementary   7068860-00-003   1/30/2019   \$ 417,149   TBD   5/22/2019   Dehesa Elementary   7068860-00-001   1/30/2019   \$ 841,759   TBD   5/22/2019   Santee Elementary   San Diego   Dehesa Elementary   7068860-00-001   1/30/2019   \$ 841,759   TBD   5/22/2019   Santee Elementary   San Diego   PRIDE Academy   7068861-00-002   1/30/2019   \$ 841,759   TBD   5/22/2019   Santee Elementary   Touturne   Sonta Elementary   7072371-00-001   1/30/2019   \$ 841,759   TBD   5/22/2019   Sonta Elementary   Touturne   Sonta Elementary   7072371-00-001   1/30/2019   \$ 841,759   TBD   5/22/2019   Moreno Valley Unified   Riverside   Butterfield Elementary   716724-00-001   1/30/2019   \$ 824,983   TBD   5/22/2019   Moreno Valley Unified   Riverside   Butterfield Elementary   716724-00-004   1/30/2019   \$ 824,983   TBD   5/22/2019   Moreno Valley Unified   Riverside   Moreno Valley Unified   Riverside   Hidden Springs Elementary   716724-00-004   1/30/2019   \$ 333,589   TBD   5/22/2019   Moreno Valley Unified   Riverside   Dura Elementary   7167850-00-004   1/30/2019   \$ 333,589   TBD   5/22		_						
Moreno Valley Unified   Riverside   Serea Elementary   7067124-00-006   1/30/2019   \$ 834,288   TBD   5/22/2019   Moreno Valley Unified   Riverside   Seraro Elementary   7067124-00-007   1/30/2019   \$ 8417,149   TBD   5/22/2019   Moreno Valley Unified   Riverside   Bear Valley Elementary   7067124-00-007   1/30/2019   \$ 417,140   TBD   5/22/2019   Rialto Unified   Riverside   Cloverdale Elementary   7067350-00-001   1/30/2019   \$ 417,140   TBD   5/22/2019   Rialto Unified   Riverside   Cloverdale Elementary   7067350-00-001   1/30/2019   \$ 417,140   TBD   5/22/2019   Rialto Unified   Riverside   LM Preston Elementary   7067350-00-001   1/30/2019   \$ 417,140   TBD   5/22/2019   Rialto Unified   Riverside   LM Preston Elementary   7067350-00-001   1/30/2019   \$ 417,140   TBD   5/22/2019   Rialto Unified   Riverside   Trapp Elementary   7067350-00-002   1/30/2019   \$ 417,140   TBD   5/22/2019   Rialto Unified   Riverside   Hendrick Ranch Elementary   71/67124-00-002   1/30/2019   \$ 431,530   TBD   5/22/2019   Roreno Valley Unified   Riverside   Hendrick Ranch Elementary   71/67124-00-001   1/30/2019   \$ 431,530   TBD   5/22/2019   Roreno Valley Unified   Riverside   Hendrick Ranch Elementary   71/67124-00-001   1/30/2019   \$ 431,530   TBD   5/22/2019   Roreno Valley Unified   Riverside   Hendrick Ranch Elementary   71/67124-00-001   1/30/2019   \$ 431,530   TBD   5/22/2019   Riverside   Hidden Riverside   Moreno Valley Unified   Riverside   Moreno Valley Unified   Riverside   Moreno Valley Unifi		_						
Moreno Valley Unified   Riverside   Bertanne Elementary   70/67124-00.006   1/30/2019   \$ 411,149   TBD   \$22/22019   Moreno Valley Unified   Riverside   Riverside   Riverside   Cloverdale Elementary   70/67124-00.006   1/30/2019   \$ 417,149   TBD   \$22/22019   Richot Unified   Riverside   Cloverdale Elementary   70/67850-00-001   1/30/2019   \$ 1,251,446   TBD   \$22/22019   Richot Unified   Riverside   Riverside   Cloverdale Elementary   70/67850-00-001   1/30/2019   \$ 417,149   TBD   \$22/22019   Richot Unified   Riverside   Tapp Elementary   70/67850-00-001   1/30/2019   \$ 417,149   TBD   \$22/22019   Richot Unified   Riverside   Tapp Elementary   70/68050-00-001   1/30/2019   \$ 417,149   TBD   \$22/22019   Richot Unified   Riverside   Tapp Elementary   70/68049-00-001   1/30/2019   \$ 417,149   TBD   \$22/2019   Richot Unified   Riverside   Tapp Elementary   70/68049-00-001   1/30/2019   \$ 841,758   TBD   \$22/2019   Richot Unified   Riverside   Riversi		_						
Moreno Valley Unified   Riverside   Reverside   Coverdate Elementary   7067124-00-000 1730/2019   \$ 417,149   TBD   52222019   Riabt Unified   Riverside   Riverside   Casey Elementary   7067850-00-001 1730/2019   \$ 1,251,446   TBD   52222019   Riabt Unified   Riverside   Miles   Riverside   Miles   Riverside   Miles   Riverside   Riversid								
Moren valley Unified   Riverside   Cloverdale Elementary   70/67124-00-006   1/30/2019   \$ 1,471,49   TBD   5/22/2019   Riato Unified   Riverside   Riverside   LM Preston Elementary   70/67850-00-000   1/30/2019   \$ 1,471,49   TBD   5/22/2019   Riato Unified   Riverside   Tarpe Elementary   70/67850-00-000   1/30/2019   \$ 4,471,49   TBD   5/22/2019   S 147,749   TBD   5/22/2019   TBD			Poor Volloy Flomentary					
Ralto Unified   Riverside   Casey Elementary   706/7850-00-001   1/30/2019   \$ 1,251,446   TBD   5/22/2019   Ralto Unified   Riverside   Riverside   Trapp Elementary   706/7850-00-002   1/30/2019   \$ 417,149   TBD   5/22/2019   Ralto Unified   Riverside   Trapp Elementary   706/7850-00-003   1/30/2019   \$ 417,149   TBD   5/22/2019   \$ 247,149   TBD   5/22/2019   \$ 247,149   TBD   5/22/2019   \$ 247,149   TBD   5/22/2019   \$ 247,149   TBD   5/22/2019   \$ 247,249   TBD   5/22/2019								
Raito Unified   Riverside   LM Priston Elementary   706/7850-00-002   1/30/2019   \$ 417,149   TBD   5/22/2019   Scale Principle   Trapp Elementary   706/7850-00-003   1/30/2019   \$ 417,149   TBD   5/22/2019   Scale Principle   Tapp Elementary   706/8049-00-001   1/30/2019   \$ 841,758   TBD   5/22/2019   Santee Elementary   706/8361-00-001   1/30/2019   \$ 841,758   TBD   5/22/2019   Santee Elementary   706/8361-00-002   1/30/2019   \$ 841,758   TBD   5/22/2019   Santee Elementary   706/8361-00-002   1/30/2019   \$ 841,758   TBD   5/22/2019   Sonora Elementary   706/8361-00-002   1/30/2019   \$ 841,758   TBD   5/22/2019   Sonora Elementary   706/8361-00-002   1/30/2019   \$ 841,758   TBD   5/22/2019   Sonora Elementary   706/8361-00-002   1/30/2019   \$ 841,578   TBD   5/22/2019   Sonora Elementary   71/67/24-00-002   1/30/2019   \$ 841,578   TBD   5/22/2019   Sonora Elementary   71/67/24-00-002   1/30/2019   \$ 363,589   TBD   5/22/2019   Sonora Elementary   71/67/24-00-002   1/30/2019   \$ 363,589   TBD   5/22/2019   Sonora Elementary   71/67/24-00-004   1/30/2019   \$ 363,589   TBD   5/22/2019   Sonora Elementary   71/67/24-00-004   1/30/2019   \$ 363,589   TBD   5/22/2019   Sonora Elementary   71/67/24-00-005   1/30/2019   \$ 363,589   TBD   5/22/2019   Sonora Elementary   71/67/24-00-005   1/30/2019   \$ 363,589   TBD   5/22/2019   Sonora Elementary   71/67/24-00-005   1/30/2019   \$ 363,589   TBD   5/22/2019   Sonora Elementary   71/67/85-00-0002   1/30/2019   \$				70/07124-00-000				
Right Unified								
Dehesa Elementary								
Sante Elementary   San Diego   Sycamore Caryon Elementary   70/88361-00-001   13/0/2019   \$ 844,288   TBD   5/22/2019   Sante Elementary   San Diego   PRIDE Academy   70/88361-00-002   13/0/2019   \$ 844,048   TBD   5/22/2019   Sante Elementary   Toulumne   Sonora Elementary   70/72371-00-001   13/0/2019   \$ 824,048   TBD   5/22/2019   Moreno Valley Unified   Riverside   Butterfield Elementary   71/67124-00-002   13/0/2019   \$ 242,333   TBD   5/22/2019   Moreno Valley Unified   Riverside   Bear Valley Elementary   71/67124-00-003   13/0/2019   \$ 363,589   TBD   5/22/2019   Moreno Valley Unified   Riverside   Cloversiale Elementary   71/67124-00-004   13/0/2019   \$ 363,589   TBD   5/22/2019   Moreno Valley Unified   Riverside   Creekside Elementary   71/67124-00-004   13/0/2019   \$ 481,530   TBD   5/22/2019   Moreno Valley Unified   Riverside   Hendrick Ranch Elementary   71/67124-00-004   13/0/2019   \$ 481,530   TBD   5/22/2019   Moreno Valley Unified   Riverside   Hendrick Ranch Elementary   71/67124-00-004   13/0/2019   \$ 481,530   TBD   5/22/2019   Moreno Valley Unified   Riverside   Hidden Springs Elementary   71/67124-00-006   13/0/2019   \$ 321,0/20   TBD   5/22/2019   Riable Unified   Riverside   Hidden Springs Elementary   71/67850-00-006   13/0/2019   \$ 363,589   TBD   5/22/2019   Riable Unified   Riverside   Dollahan Elementary   71/67850-00-002   13/0/2019   \$ 363,589   TBD   5/22/2019   Riable Unified   Riverside   Dollahan Elementary   71/67850-00-002   13/0/2019   \$ 363,589   TBD   5/22/2019   Riable Unified   Riverside   Dunn Elementary   71/67850-00-003   13/0/2019   \$ 363,589   TBD   5/22/2019   Riable Unified   Riverside   J.C. Boyd   71/67850-00-008   13/0/2019   \$ 363,589   TBD   5/22/2019   Riable Unified   Riverside   J.C. Boyd   71/67850-00-008   13/0/2019   \$ 363,589   TBD   5/22/2019   Riable Unified   Riverside   J.C. Boyd   71/67850-00-008   13/0/2019   \$ 363,589   TBD   5/22/2019   Riable Unified   Riverside   J.C. Boyd   71/67850-00-008   13/0/2019   \$ 363,589   TBD   5/22/2019   Ri								
Santoe Elementary   San Diego   PRIDE Academy   70/68851-00-002   1/30/2019   \$ 841,758   TBD   5/22/2019   Sonora Elementary   Toulumne   Sonora Elementary   Toulumne   Sonora Elementary   71/67124-00-002   1/30/2019   \$ 242,333   TBD   5/22/2019   Moreno Valley Unified   Riverside   Butterfield Elementary   71/67124-00-002   1/30/2019   \$ 242,333   TBD   5/22/2019   Moreno Valley Unified   Riverside   Riverside   Cloverdale Elementary   71/67124-00-003   1/30/2019   \$ 363,589   TBD   5/22/2019   Moreno Valley Unified   Riverside   Cloverdale Elementary   71/67124-00-004   1/30/2019   \$ 363,589   TBD   5/22/2019   Moreno Valley Unified   Riverside   Hendrick Ranch Elementary   71/67124-00-005   1/30/2019   \$ 481,530   TBD   5/22/2019   Moreno Valley Unified   Riverside   Hendrick Ranch Elementary   71/67124-00-005   1/30/2019   \$ 481,530   TBD   5/22/2019   Moreno Valley Unified   Riverside   Hendrick Ranch Elementary   71/67124-00-005   1/30/2019   \$ 363,589   TBD   5/22/2019   Moreno Valley Unified   Riverside   LM Preston Elementary   71/67860-00-002   1/30/2019   \$ 363,589   TBD   5/22/2019   Riato Unified   Riverside   Dollahan Elementary   71/67860-00-002   1/30/2019   \$ 363,589   TBD   5/22/2019   Riato Unified   Riverside   Morris Elementary   71/67860-00-003   1/30/2019   \$ 363,589   TBD   5/22/2019   Riato Unified   Riverside   Dunn Elementary   71/67860-00-003   1/30/2019   \$ 363,589   TBD   5/22/2019   Riato Unified   Riverside   Dunn Elementary   71/67860-00-005   1/30/2019   \$ 363,589   TBD   5/22/2019   Riato Unified   Riverside   J.C. Boyd   71/67860-00-006   1/30/2019   \$ 363,589   TBD   5/22/2019   Riato Unified   Riverside   J.C. Boyd   71/67860-00-006   1/30/2019   \$ 242,393   TBD   5/22/2019   Riato Unified   Riverside   J.C. Boyd   71/67860-00-006   1/30/2019   \$ 242,393   TBD   5/22/2019   Riato Unified   Riverside   J.C. Boyd   71/67860-00-006   1/30/2019   \$ 363,589   TBD   5/22/2019   Riato Unified   Riverside   J.C. Boyd   71/67860-00-006   1/30/2019   \$ 242,393   TBD   5/22/2019								
Sonora Elementary   Toulumne   Sonora Elementary   70/72371-00-001   1/30/2019   \$ 824,048   TBD   5/22/2019   Riverside   Riverside   Butterfield Elementary   71/67124-00-002   1/30/2019   \$ 363,589   TBD   5/22/2019   Riverside   Riverside   Sear Valley Elementary   71/67124-00-004   1/30/2019   \$ 363,589   TBD   5/22/2019   Riverside   Croekside Elementary   71/67124-00-004   1/30/2019   \$ 363,589   TBD   5/22/2019   Riverside   Riverside   Croekside Elementary   71/67124-00-004   1/30/2019   \$ 363,589   TBD   5/22/2019   Riverside   Riverside   Hendrick Ranch Elementary   71/67124-00-006   1/30/2019   \$ 481,530   TBD   5/22/2019   Riverside   Hendrick Ranch Elementary   71/67124-00-006   1/30/2019   \$ 321,020   TBD   5/22/2019   Riato Unified   Riverside   Lidden Springs Elementary   71/67124-00-006   1/30/2019   \$ 355,550   TBD   5/22/2019   Riato Unified   Riverside   Dollahan Elementary   71/67124-00-006   1/30/2019   \$ 355,550   TBD   5/22/2019   Riato Unified   Riverside   Morris Elementary   71/67124-00-002   1/30/2019   \$ 363,589   TBD   5/22/2019   Riato Unified   Riverside   Morris Elementary   71/67124-00-002   1/30/2019   \$ 363,589   TBD   5/22/2019   Riato Unified   Riverside   Morris Elementary   71/67124-00-002   1/30/2019   \$ 363,589   TBD   5/22/2019   Riato Unified   Riverside   Morris Elementary   71/67124-00-002   1/30/2019   \$ 363,589   TBD   5/22/2019   Riato Unified   Riverside   Dunn Elementary   71/67124-00-002   1/30/2019   \$ 363,589   TBD   5/22/2019   Riato Unified   Riverside   Dunn Elementary   71/67124-00-002   1/30/2019   \$ 242,393   TBD   5/22/2019   Riato Unified   Riverside   Dunn Elementary   71/67124-00-002   1/30/2019   \$ 242,393   TBD   5/22/2019   Riato Unified   Riverside   Dunn Elementary   71/67124-00-002   1/30/2019   \$ 242,393   TBD   5/22/2019   Riato Unified   Riverside   Dunn Elementary   71/67124-00-002   1/30/2019   \$ 242,393   TBD   5/22/2019   Riato Unified   Riverside   Dunn Elementary   71/67124-00-002   1/30/2019   \$ 242,393   TBD   5/22/2019   Riato U								
Moreno Valley Unified   Riverside   Butterfield Elementary   71,67124-00-002   1/30/2019   \$ 242,393   TBD   5/22/2019   Moreno Valley Unified   Riverside   Dear Valley Elementary   71,67124-00-004   1/30/2019   \$ 363,589   TBD   5/22/2019   Moreno Valley Unified   Riverside   Creekside Elementary   71,67124-00-004   1/30/2019   \$ 363,589   TBD   5/22/2019   Moreno Valley Unified   Riverside   Riverside   Hendrick Ranch Elementary   71,67124-00-005   1/30/2019   \$ 363,589   TBD   5/22/2019   Moreno Valley Unified   Riverside   Hendrick Ranch Elementary   71,67124-00-005   1/30/2019   \$ 341,530   TBD   5/22/2019   Moreno Valley Unified   Riverside   Hidden Springs Elementary   71,67124-00-006   1/30/2019   \$ 321,020   TBD   5/22/2019   Rialto Unified   Riverside   LM Preston Elementary   71,67850-00-002   1/30/2019   \$ 363,589   TBD   5/22/2019   Rialto Unified   Riverside   Norgan Elementary   71,67850-00-002   1/30/2019   \$ 363,589   TBD   5/22/2019   Rialto Unified   Riverside   Norgan Elementary   71,67850-00-003   1/30/2019   \$ 363,589   TBD   5/22/2019   Rialto Unified   Riverside   Norgan Elementary   71,67850-00-003   1/30/2019   \$ 363,589   TBD   5/22/2019   Rialto Unified   Riverside   Durn Elementary   71,67850-00-004   1/30/2019   \$ 363,589   TBD   5/22/2019   Rialto Unified   Riverside   Durn Elementary   71,67850-00-006   1/30/2019   \$ 363,589   TBD   5/22/2019   Rialto Unified   Riverside   Durn Elementary   71,67850-00-006   1/30/2019   \$ 242,393   TBD   5/22/2019   Rialto Unified   Riverside   Durn Elementary   71,67850-00-006   1/30/2019   \$ 242,393   TBD   5/22/2019   Rialto Unified   Riverside   Durn Elementary   71,67850-00-000   1/30/2019   \$ 242,393   TBD   5/22/2019   Rialto Unified   Riverside   Durn Elementary   71,67850-00-000   1/30/2019   \$ 34,298   TBD   5/22/2019   Rialto Unified   Riverside   Durn Elementary   71,67850-00-000   1/30/2019   \$ 34,298   TBD   5/22/2019   Rialto Unified   Riverside   Durn Elementary   71,67850-00-000   1/30/2019   \$ 34,298   TBD   5/22/2019   Rialto								
Moreno Valley Unified   Riverside   Bear Valley Elementary		Toulumne						
Moreno Valley Unified   Riverside   Cloverdale Elementary   71/67124-00-004   1/30/2019   \$ 4381,530   TBD   5/22/2019   Moreno Valley Unified   Riverside   Hendrick Ranch Elementary   71/67124-00-005   1/30/2019   \$ 481,530   TBD   5/22/2019   Moreno Valley Unified   Riverside   Hendrick Ranch Elementary   71/67124-00-006   1/30/2019   \$ 3481,530   TBD   5/22/2019   Moreno Valley Unified   Riverside   Hendrick Ranch Elementary   71/67124-00-006   1/30/2019   \$ 321,020   TBD   5/22/2019   Rialto Unified   Riverside   LM Preston Elementary   71/67850-00-002   1/30/2019   \$ 355,850   TBD   5/22/2019   Rialto Unified   Riverside   Morgan Elementary   71/67850-00-002   1/30/2019   \$ 363,589   TBD   5/22/2019   Rialto Unified   Riverside   Morgan Elementary   71/67850-00-002   1/30/2019   \$ 363,589   TBD   5/22/2019   Rialto Unified   Riverside   Morgan Elementary   71/67850-00-004   1/30/2019   \$ 363,589   TBD   5/22/2019   Rialto Unified   Riverside   Dunn Elementary   71/67850-00-004   1/30/2019   \$ 363,589   TBD   5/22/2019   Rialto Unified   Riverside   Dunn Elementary   71/67850-00-004   1/30/2019   \$ 242,333   TBD   5/22/2019   Rialto Unified   Riverside   Dunn Elementary   71/67850-00-006   1/30/2019   \$ 242,333   TBD   5/22/2019   Rialto Unified   Riverside   Lida M Henry Elementary   71/67850-00-007   1/30/2019   \$ 242,333   TBD   5/22/2019   Rialto Unified   Riverside   Lida M Henry Elementary   71/67850-00-007   1/30/2019   \$ 363,589   TBD   5/22/2019   Rialto Unified   Riverside   Lida M Henry Elementary   71/67850-00-007   1/30/2019   \$ 363,589   TBD   5/22/2019   Rialto Unified   Riverside   Lida M Henry Elementary   71/67850-00-007   1/30/2019   \$ 363,589   TBD   5/22/2019   Rialto Unified   Riverside   Lida M Henry Elementary   71/67850-00-007   1/30/2019   \$ 363,589   TBD   5/22/2019   Rialto Unified   Riverside   Lida M Henry Elementary   71/67850-00-007   1/30/2019   \$ 363,589   TBD   5/22/2019   Rialto Unified   Riverside   Lida M Henry Elementary   71/67850-00-007   1/31/2019   \$ 363,589   TB								
Moreno Valley Unified   Riverside   Creekside Elementary   71/67124-00-004   1/30/2019   \$ 481,530   TBD   5/22/2019   Moreno Valley Unified   Riverside   Hendrick Ranch Elementary   71/67124-00-006   1/30/2019   \$ 481,530   TBD   5/22/2019   Moreno Valley Unified   Riverside   Hidden Springs Elementary   71/67850-00-002   1/30/2019   \$ 321,020   TBD   5/22/2019   Rialto Unified   Riverside   Liden Springs Elementary   71/67850-00-002   1/30/2019   \$ 335,850   TBD   5/22/2019   Rialto Unified   Riverside   Norgan Elementary   71/67850-00-002   1/30/2019   \$ 335,850   TBD   5/22/2019   Rialto Unified   Riverside   Morgan Elementary   71/67850-00-003   1/30/2019   \$ 335,850   TBD   5/22/2019   Rialto Unified   Riverside   Morgan Elementary   71/67850-00-003   1/30/2019   \$ 335,850   TBD   5/22/2019   Rialto Unified   Riverside   Morgan Elementary   71/67850-00-003   1/30/2019   \$ 335,850   TBD   5/22/2019   Rialto Unified   Riverside   Morgan Elementary   71/67850-00-003   1/30/2019   \$ 335,850   TBD   5/22/2019   Rialto Unified   Riverside   Morgan Elementary   71/67850-00-003   1/30/2019   \$ 335,850   TBD   5/22/2019   Rialto Unified   Riverside   J.C. Boyd   71/67850-00-005   1/30/2019   \$ 335,850   TBD   5/22/2019   Rialto Unified   Riverside   J.C. Boyd   71/67850-00-005   1/30/2019   \$ 242,333   TBD   5/22/2019   Rialto Unified   Riverside   J.C. Boyd   71/67850-00-005   1/30/2019   \$ 242,333   TBD   5/22/2019   Rialto Unified   Riverside   J.C. Boyd   71/67850-00-007   1/30/2019   \$ 242,333   TBD   5/22/2019   Rialto Unified   Riverside   Lida M Henry Elementary   71/67850-00-007   1/30/2019   \$ 343,498   TBD   5/22/2019   Rialto Unified   Riverside   Lida M Henry Elementary   71/67850-00-007   1/30/2019   \$ 343,498   TBD   5/22/2019   Rialto Unified   Riverside   Lida M Henry Elementary   70/63123-00-002   1/31/2019   \$ 834,298   TBD   5/22/2019   Rialto Unified   Riverside   Lida M Henry Elementary   70/63123-00-002   1/31/2019   \$ 834,298   TBD   5/22/2019   Rialto Unified   Riverside   Lida M Henry E		Riverside						
Moreno Valley Unified   Riverside   Hendrick Ranch Elementary   71/67124-00-006   1/30/2019   \$ 481,530   TBD   5/22/2019   Riato Unified   Riverside   Hidden Springs Elementary   71/67850-00-002   1/30/2019   \$ 321,020   TBD   5/22/2019   Riato Unified   Riverside   LM Preston Elementary   71/67850-00-002   1/30/2019   \$ 363,589   TBD   5/22/2019   Riato Unified   Riverside   Morga Elementary   71/67850-00-002   1/30/2019   \$ 363,589   TBD   5/22/2019   Riato Unified   Riverside   Morga Elementary   71/67850-00-003   1/30/2019   \$ 363,589   TBD   5/22/2019   Riato Unified   Riverside   Morga Elementary   71/67850-00-004   1/30/2019   \$ 363,589   TBD   5/22/2019   Riato Unified   Riverside   Dunn Elementary   71/67850-00-004   1/30/2019   \$ 363,589   TBD   5/22/2019   Riato Unified   Riverside   Dunn Elementary   71/67850-00-005   1/30/2019   \$ 363,589   TBD   5/22/2019   Riato Unified   Riverside   J.C. Boyd   71/67850-00-005   1/30/2019   \$ 242,393   TBD   5/22/2019   Riato Unified   Riverside   J.C. Boyd   71/67850-00-005   1/30/2019   \$ 242,393   TBD   5/22/2019   Riato Unified   Riverside   Lida M Henry Elementary   71/67850-00-006   1/30/2019   \$ 242,393   TBD   5/22/2019   Riato Unified   Riverside   Lida M Henry Elementary   71/67850-00-007   1/30/2019   \$ 121,196   TBD   5/22/2019   Riato Unified   Riverside   Lida M Henry Elementary   71/67850-00-007   1/30/2019   \$ 363,589   TBD   5/22/2019   Riato Unified   Riverside   Lida M Henry Elementary   71/67850-00-007   1/30/2019   \$ 363,589   TBD   5/22/2019   Riato Unified   Riverside   Lida M Henry Elementary   71/67850-00-000   1/30/2019   \$ 363,589   TBD   5/22/2019   Riato Unified   Riverside   Lida M Henry Elementary   71/67850-00-000   1/30/2019   \$ 363,589   TBD   5/22/2019   Riato Unified   Riverside   Lida M Henry Elementary   70/63123-00-000   1/30/2019   \$ 363,589   TBD   5/22/2019   Riato Unified   Riverside   Lida M Henry Elementary   70/63123-00-000   1/30/2019   \$ 363,589   TBD   5/22/2019   Riato Unified   Riverside   Riverside   Riversi	Moreno Valley Unified	Riverside	Cloverdale Elementary	71/67124-00-004	1/30/2019	\$ 363,589	TBD	5/22/2019
Moreno Valley Unified   Riverside   Hidden Springs Elementary   71/67124-00-006   1/30/2019   \$ 321,020   TBD   5/22/2019   Riato Unified   Riverside   LM Preston Elementary   71/67850-00-002   1/30/2019   \$ 355,850   TBD   5/22/2019   Riato Unified   Riverside   Dollahan Elementary   71/67850-00-002   1/30/2019   \$ 363,589   TBD   5/22/2019   Riato Unified   Riverside   Morgan Elementary   71/67850-00-003   1/30/2019   \$ 363,589   TBD   5/22/2019   Riato Unified   Riverside   Morgan Elementary   71/67850-00-004   1/30/2019   \$ 363,589   TBD   5/22/2019   Riato Unified   Riverside   Morgan Elementary   71/67850-00-004   1/30/2019   \$ 363,589   TBD   5/22/2019   Riato Unified   Riverside   Dunn Elementary   71/67850-00-004   1/30/2019   \$ 242,393   TBD   5/22/2019   Riato Unified   Riverside   J.C. Boyd   71/67850-00-005   1/30/2019   \$ 242,393   TBD   5/22/2019   Riato Unified   Riverside   J.C. Boyd   71/67850-00-005   1/30/2019   \$ 242,393   TBD   5/22/2019   Riato Unified   Riverside   Lida M Henry Elementary   71/67850-00-006   1/30/2019   \$ 242,393   TBD   5/22/2019   Riato Unified   Riverside   Lida M Henry Elementary   71/67850-00-007   1/30/2019   \$ 363,589   TBD   5/22/2019   Riato Unified   Riverside   Lida M Henry Elementary   71/67850-00-007   1/30/2019   \$ 363,589   TBD   5/22/2019   Riato Unified   Riverside   Lida M Henry Elementary   71/67850-00-007   1/30/2019   \$ 363,589   TBD   5/22/2019   Riato Unified   Riverside   Lida M Henry Elementary   71/67850-00-007   1/30/2019   \$ 363,589   TBD   5/22/2019   Ricato Elementary   Riverside   Lida M Henry Elementary   71/67850-00-007   1/30/2019   \$ 363,589   TBD   5/22/2019   Ricato Elementary   Riverside   Lida M Henry Elementary   71/67850-00-007   1/30/2019   \$ 363,589   TBD   5/22/2019   Riverside   Lida M Henry Elementary   71/67850-00-007   1/30/2019   \$ 363,589   TBD   5/22/2019   Riverside   Lida M Henry Elementary   71/67850-00-007   1/30/2019   \$ 363,589   TBD   5/22/2019   Riverside   Riverside   Riverside   Riverside   Riverside   Rivers	Moreno Valley Unified	Riverside	Creekside Elementary	71/67124-00-004	1/30/2019	\$ 481,530	TBD	5/22/2019
Riatio Unified   Riverside   LM Preston Elementary   71/67850-00-002   1/30/2019   \$ 355,850   TBD   5/22/2019   Riatio Unified   Riverside   Dollahan Elementary   71/67850-00-002   1/30/2019   \$ 363,589   TBD   5/22/2019   Riatio Unified   Riverside   Morgan Elementary   71/67850-00-003   1/30/2019   \$ 363,589   TBD   5/22/2019   Riatio Unified   Riverside   Morgan Elementary   71/67850-00-004   1/30/2019   \$ 363,589   TBD   5/22/2019   Riatio Unified   Riverside   Morgan Elementary   71/67850-00-004   1/30/2019   \$ 363,589   TBD   5/22/2019   Riatio Unified   Riverside   Dunn Elementary   71/67850-00-006   1/30/2019   \$ 242,393   TBD   5/22/2019   Riatio Unified   Riverside   J.C. Boyd   71/67850-00-006   1/30/2019   \$ 242,393   TBD   5/22/2019   Riatio Unified   Riverside   Lida M Henry Elementary   71/67850-00-007   1/30/2019   \$ 242,393   TBD   5/22/2019   San Diego   Sycamore Canyon Elementary   71/67850-00-007   1/30/2019   \$ 363,589   TBD   5/22/2019   San Diego   Sycamore Canyon Elementary   71/67850-00-007   1/30/2019   \$ 363,589   TBD   5/22/2019   El Centro Elementary   Imperial   Lincoln Elementary   70/63123-00-001   1/30/2019   \$ 363,589   TBD   5/22/2019   El Centro Elementary   Imperial   Lincoln Elementary   70/63123-00-001   1/30/2019   \$ 363,589   TBD   5/22/2019   El Centro Elementary   Imperial   Hardin Elementary   70/63123-00-001   1/30/2019   \$ 363,589   TBD   5/22/2019   El Centro Elementary   Imperial   Hardin Elementary   70/63123-00-001   1/30/2019   \$ 363,589   TBD   5/22/2019   El Centro Elementary   Imperial   Hardin Elementary   70/63123-00-001   1/30/2019   \$ 363,589   TBD   5/22/2019   El Centro Elementary   Imperial   Hardin Elementary   70/63123-00-001   1/30/2019   \$ 363,589   TBD   5/22/2019   El Centro Elementary   San Benito   Calaveras Elementary   70/63123-00-001   1/30/2019   \$ 363,589   TBD   5/22/2019   El Centro Elementary   San Benito   Calaveras Elementary   70/67470-00-001   1/31/2019   \$ 363,289   TBD   5/22/2019   El Centro Elementary   70/67470-00-001   1/3	Moreno Valley Unified	Riverside	Hendrick Ranch Elementary	71/67124-00-005	1/30/2019	\$ 481,530	TBD	5/22/2019
Riatio Unified   Riverside   LM Preston Elementary   71/67850-00-002   1/30/2019   \$ 355,850   TBD   5/22/2019   Riatio Unified   Riverside   Riverside   Morgan Elementary   71/67850-00-002   1/30/2019   \$ 363,589   TBD   5/22/2019   Riatio Unified   Riverside   Morgan Elementary   71/67850-00-003   1/30/2019   \$ 363,589   TBD   5/22/2019   Riatio Unified   Riverside   Morgan Elementary   71/67850-00-004   1/30/2019   \$ 363,589   TBD   5/22/2019   Riatio Unified   Riverside   Morgan Elementary   71/67850-00-004   1/30/2019   \$ 363,589   TBD   5/22/2019   Riatio Unified   Riverside   Dun Elementary   71/67850-00-005   1/30/2019   \$ 242,393   TBD   5/22/2019   Riatio Unified   Riverside   J.C. Boyd   71/67850-00-005   1/30/2019   \$ 242,393   TBD   5/22/2019   Riatio Unified   Riverside   Lida M Henry Elementary   71/67850-00-007   1/30/2019   \$ 242,393   TBD   5/22/2019   Riatio Unified   Riverside   Lida M Henry Elementary   71/67850-00-0007   1/30/2019   \$ 242,393   TBD   5/22/2019   Riatio Unified   Riverside   Lida M Henry Elementary   71/67850-00-0007   1/30/2019   \$ 363,589   TBD   5/22/2019   Riatio Unified   Riverside   Lida M Henry Elementary   71/67850-00-0007   1/30/2019   \$ 363,589   TBD   5/22/2019   Riatio Unified   Riverside   Lida M Henry Elementary   70/63123-00-001   1/30/2019   \$ 363,589   TBD   5/22/2019   Riatio Unified   Riverside   Lida M Henry Elementary   70/63123-00-001   1/30/2019   \$ 363,589   TBD   5/22/2019   Riatio Unified   Riverside   Lida M Henry Elementary   70/63123-00-001   1/30/2019   \$ 363,589   TBD   5/22/2019   Riatio Unified   Riverside   Lida M Henry Elementary   70/63123-00-001   1/30/2019   \$ 363,589   TBD   5/22/2019   Riatio Unified   Riverside   Lida M Henry Elementary   70/63123-00-001   1/30/2019   \$ 363,589   TBD   5/22/2019   Riatio Unified   Riverside   River	Moreno Valley Unified	Riverside	Hidden Springs Elementary	71/67124-00-006	1/30/2019	\$ 321,020	TBD	5/22/2019
Riatio Unified   Riverside   Dollahan Elementary   71/67850-00-002   1/30/2019   \$ 363,589   TBD   5/22/2019   \$ 8136,589	Rialto Unified	Riverside	LM Preston Elementary	71/67850-00-002	1/30/2019	\$ 355,850	TBD	5/22/2019
Rialto Unified   Riverside   Morgan Elementary   71/67850-00-003   1/30/2019   \$ 363,589   TBD   5/22/2019   Rialto Unified   Riverside   Morris Elementary   71/67850-00-004   1/30/2019   \$ 363,589   TBD   5/22/2019   Rialto Unified   Riverside   Dunn Elementary   71/67850-00-005   1/30/2019   \$ 242,393   TBD   5/22/2019   Rialto Unified   Riverside   J.C. Boyd   71/67850-00-006   1/30/2019   \$ 242,393   TBD   5/22/2019   Rialto Unified   Riverside   J.C. Boyd   71/67850-00-006   1/30/2019   \$ 242,393   TBD   5/22/2019   Santee Elementary   Riverside   Lida M Henry Elementary   71/67850-00-000   1/30/2019   \$ 242,393   TBD   5/22/2019   Santee Elementary   San Diego   Sycamore Canyon Elementary   71/67850-00-000   1/30/2019   \$ 363,589   TBD   5/22/2019   Santee Elementary   San Diego   Sycamore Canyon Elementary   71/68361-00-002   1/30/2019   \$ 363,589   TBD   5/22/2019   Santee Elementary   Imperial   Lincoln Elementary   70/63123-00-000   1/31/2019   \$ 342,98   TBD   5/22/2019   Santee Elementary   Imperial   Hedrick Elementary   70/63123-00-001   1/31/2019   \$ 834,298   TBD   5/22/2019   Santee Elementary   Imperial   Hardin Elementary   70/63123-00-003   1/31/2019   \$ 834,298   TBD   5/22/2019   Santee Elementary   San Benito   Calaveras Elementary   70/67470-00-001   1/31/2019   \$ 1,668,595   TBD   5/22/2019   Santee Elementary   San Benito   RO Hardin Elementary   70/67470-00-002   1/31/2019   \$ 1,668,595   TBD   5/22/2019   Santee Elementary   San Benito   Gabilan Hills Elementary   70/67470-00-002   1/31/2019   \$ 2,085,744   TBD   5/22/2019   Santee Elementary   70/67470-00-001   1/31/2019   \$ 1,668,595   TBD   5/22/2019   Santee Elementary   70/67470-00-001   1/31/2019   \$ 1,6		Riverside	Dollahan Elementary		1/30/2019		TBD	
Rialto Unified   Riverside   Morris Elementary   71/67850-00-004   1/30/2019   \$ 363,589   TBD   5/22/2019   Rialto Unified   Riverside   Dunn Elementary   71/67850-00-005   1/30/2019   \$ 242,393   TBD   5/22/2019   Rialto Unified   Riverside	Rialto Unified							
Rialto Unified   Riverside   Dum Elementary   71/67850-00-005   1/30/2019   \$ 242,393   TBD   5/22/2019								
Rialto Unified								
Rialto Unified   Riverside   Lida M Henry Elementary   71/67850-00-007   1/30/2019   \$ 121,106   TBD   5/22/2019		_						
Santee Elementary         San Diego         Sycamore Canyon Elementary         71/68361-00-002         1/30/2019         \$ 363,589         TBD         5/22/2019           El Centro Elementary         Imperial         Lincoln Elementary         70/63123-00-001         1/31/2019         \$ 834,298         TBD         5/22/2019           El Centro Elementary         Imperial         Hedrick Elementary         70/63123-00-002         1/31/2019         \$ 834,298         TBD         5/22/2019           El Centro Elementary         Imperial         Hardin Elementary         70/63123-00-003         1/31/2019         \$ 834,298         TBD         5/22/2019           Hollister Elementary         Imperial         Hardin Elementary         70/63123-00-003         1/31/2019         \$ 1,668,595         TBD         5/22/2019           Hollister Elementary         San Benito         Calaveras Elementary         70/67470-00-001         1/31/2019         \$ 1,668,595         TBD         5/22/2019           Hollister Elementary         San Benito         Gabian Hills Elementary         70/67470-00-002         1/31/2019         \$ 1,668,595         TBD         5/22/2019           Hollister Elementary         San Benito         Cerra Vista Elementary         70/67470-00-004         1/31/2019         \$ 2,085,744         TBD         5/22/201								
El Centro Elementary   Imperial   Lincoln Elementary   70/63123-00-001   1/31/2019   \$ 834,298   TBD   5/22/2019   El Centro Elementary   Imperial   Hedrick Elementary   70/63123-00-002   1/31/2019   \$ 834,298   TBD   5/22/2019   Foliana Unified   San Bernadino   Diorothy Grant Elementary   70/67710-00-005   1/31/2019   \$ 834,298   TBD   5/22/2019   Fontana Unified   San Bernadino   San Bernadino   Dieander Elementary   70/67710-00-008   1/31/2019   \$ 834,298   TBD   5/22/2019   \$ 1,668,595   TBD   5/22								
El Centro Elementary								
El Centro Elementary   Imperial   Hardin Elementary   70/63123-00-003   1/31/2019   \$ 834,298   TBD   5/22/2019     Hollister Elementary   San Benito   Calaveras Elementary   70/67470-00-001   1/31/2019   \$ 1,668,595   TBD   5/22/2019     Hollister Elementary   San Benito   RO Hardin Elementary   70/67470-00-002   1/31/2019   \$ 1,668,595   TBD   5/22/2019     Hollister Elementary   San Benito   Gabilan Hills Elementary   70/67470-00-003   1/31/2019   \$ 2,085,744   TBD   5/22/2019     Hollister Elementary   San Benito   Cerra Vista Elementary   70/67470-00-004   1/31/2019   \$ 2,085,744   TBD   5/22/2019     Hollister Elementary   San Benito   Cerra Vista Elementary   70/67470-00-004   1/31/2019   \$ 2,085,744   TBD   5/22/2019     Fontana Unified   San Bernadino   Kathy Binks Elementary   70/67710-00-001   1/31/2019   \$ 1,668,595   TBD   5/22/2019     Fontana Unified   San Bernadino   Locust Elementary   70/67710-00-002   1/31/2019   \$ 417,149   TBD   5/22/2019     Fontana Unified   San Bernadino   Drothy Grant Elementary   70/67710-00-003   1/31/2019   \$ 834,298   TBD   5/22/2019     Fontana Unified   San Bernadino   Hemlock Elementary   70/67710-00-005   1/31/2019   \$ 834,298   TBD   5/22/2019     Fontana Unified   San Bernadino   Poplar Elementary   70/67710-00-006   1/31/2019   \$ 834,298   TBD   5/22/2019     Fontana Unified   San Bernadino   Sierra Lakes Elementary   70/67710-00-007   1/31/2019   \$ 834,298   TBD   5/22/2019     Fontana Unified   San Bernadino   Oleander Elementary   70/67710-00-008   1/31/2019   \$ 1,668,595   TBD   5/22/2019     Fontana Unified   San Bernadino   Porter Elementary   70/67710-00-008   1/31/2019   \$ 1,668,595   TBD   5/22/2019     Fontana Unified   San Bernadino   Porter Elementary   70/67710-00-009   1/31/2019   \$ 1,251,446   TBD   5/22/2019     Fontana Unified   San Bernadino   Palmetto Elementary   70/67710-00-011   1/31/2019   \$ 3,251,446   TBD   5/22/2019     Fontana Unified   San Bernadino   Palmetto Elementary   70/67710-00-011   1/31/2019   \$ 1,251,446   TBD   5/22/20			Hedrick Flementary					
Hollister Elementary   San Benito   Calaveras Elementary   70/67470-00-001   1/31/2019   \$ 1,668,595   TBD   5/22/2019   Hollister Elementary   San Benito   RO Hardin Elementary   70/67470-00-002   1/31/2019   \$ 1,668,595   TBD   5/22/2019   Hollister Elementary   San Benito   Capital Hills Elementary   70/67470-00-003   1/31/2019   \$ 2,085,744   TBD   5/22/2019   Hollister Elementary   San Benito   Cerra Vista Elementary   70/67470-00-004   1/31/2019   \$ 2,085,744   TBD   5/22/2019   Fontana Unified   San Bernadino   Kathy Binks Elementary   70/677470-00-004   1/31/2019   \$ 2,085,744   TBD   5/22/2019   Fontana Unified   San Bernadino   Locust Elementary   70/67710-00-001   1/31/2019   \$ 1,668,595   TBD   5/22/2019   Fontana Unified   San Bernadino   Locust Elementary   70/67710-00-002   1/31/2019   \$ 1417,149   TBD   5/22/2019   Fontana Unified   San Bernadino   Primrose Elementary   70/67710-00-003   1/31/2019   \$ 834,298   TBD   5/22/2019   Fontana Unified   San Bernadino   Hemlock Elementary   70/67710-00-005   1/31/2019   \$ 834,298   TBD   5/22/2019   Fontana Unified   San Bernadino   Poplar Elementary   70/67710-00-006   1/31/2019   \$ 834,298   TBD   5/22/2019   Fontana Unified   San Bernadino   Sierra Lakes Elementary   70/67710-00-006   1/31/2019   \$ 834,298   TBD   5/22/2019   Fontana Unified   San Bernadino   Sierra Lakes Elementary   70/67710-00-007   1/31/2019   \$ 834,298   TBD   5/22/2019   Fontana Unified   San Bernadino   Oleander Elementary   70/67710-00-008   1/31/2019   \$ 1,668,595   TBD   5/22/2019   Fontana Unified   San Bernadino   Poptar Elementary   70/67710-00-008   1/31/2019   \$ 1,668,595   TBD   5/22/2019   Fontana Unified   San Bernadino   Poptar Elementary   70/67710-00-009   1/31/2019   \$ 1,251,446   TBD   5/22/2019   Fontana Unified   San Bernadino   Beech Elementary   70/67710-00-001   1/31/2019   \$ 1,251,446   TBD   5/22/2019   Fontana Unified   San Bernadino   Palmetto Elementary   70/67710-00-011   1/31/2019   \$ 1,251,446   TBD   5/22/2019   Fontana Unified   San Bernadino	El Centro Elementary							
Hollister Elementary   San Benito   RO Hardin Elementary   70/67470-00-002   1/31/2019   \$ 1,668,595   TBD   5/22/2019     Hollister Elementary   San Benito   Gabilan Hills Elementary   70/67470-00-003   1/31/2019   \$ 2,085,744   TBD   5/22/2019     Hollister Elementary   San Benito   Cerra Vista Elementary   70/67470-00-004   1/31/2019   \$ 2,085,744   TBD   5/22/2019     Fontana Unified   San Bernadino   Kathy Binks Elementary   70/67710-00-001   1/31/2019   \$ 1,668,595   TBD   5/22/2019     Fontana Unified   San Bernadino   Locust Elementary   70/67710-00-001   1/31/2019   \$ 417,149   TBD   5/22/2019     Fontana Unified   San Bernadino   Dorothy Grant Elementary   70/67710-00-002   1/31/2019   \$ 834,298   TBD   5/22/2019     Fontana Unified   San Bernadino   Dorothy Grant Elementary   70/67710-00-004   1/31/2019   \$ 834,298   TBD   5/22/2019     Fontana Unified   San Bernadino   Hemlock Elementary   70/67710-00-005   1/31/2019   \$ 834,298   TBD   5/22/2019     Fontana Unified   San Bernadino   Poplar Elementary   70/67710-00-006   1/31/2019   \$ 834,298   TBD   5/22/2019     Fontana Unified   San Bernadino   Sierra Lakes Elementary   70/67710-00-007   1/31/2019   \$ 834,298   TBD   5/22/2019     Fontana Unified   San Bernadino   Oleander Elementary   70/67710-00-007   1/31/2019   \$ 417,149   TBD   5/22/2019     Fontana Unified   San Bernadino   Oleander Elementary   70/67710-00-007   1/31/2019   \$ 1,251,446   TBD   5/22/2019     Fontana Unified   San Bernadino   Beech Elementary   70/67710-00-010   1/31/2019   \$ 1,251,446   TBD   5/22/2019     Fontana Unified   San Bernadino   Palmetto Elementary   70/67710-00-011   1/31/2019   \$ 1,251,446   TBD   5/22/2019     Fontana Unified   San Bernadino   Palmetto Elementary   70/67710-00-011   1/31/2019   \$ 1,251,446   TBD   5/22/2019     Fontana Unified   San Bernadino   Palmetto Elementary   70/67710-00-011   1/31/2019   \$ 1,251,446   TBD   5/22/2019								
Hollister Elementary   San Benito   Gabilan Hills Elementary   70/67470-00-003   1/31/2019   \$ 2,085,744   TBD   5/22/2019     Hollister Elementary   San Benito   Cerra Vista Elementary   70/67470-00-004   1/31/2019   \$ 2,085,744   TBD   5/22/2019     Fontana Unified   San Bernadino   Kathy Binks Elementary   70/67710-00-001   1/31/2019   \$ 1,668,595   TBD   5/22/2019     Fontana Unified   San Bernadino   Locust Elementary   70/67710-00-002   1/31/2019   \$ 417,149   TBD   5/22/2019     Fontana Unified   San Bernadino   Primrose Elementary   70/67710-00-003   1/31/2019   \$ 834,298   TBD   5/22/2019     Fontana Unified   San Bernadino   Dorothy Grant Elementary   70/67710-00-004   1/31/2019   \$ 417,149   TBD   5/22/2019     Fontana Unified   San Bernadino   Hemlock Elementary   70/67710-00-005   1/31/2019   \$ 834,298   TBD   5/22/2019     Fontana Unified   San Bernadino   Poplar Elementary   70/67710-00-006   1/31/2019   \$ 834,298   TBD   5/22/2019     Fontana Unified   San Bernadino   Sierra Lakes Elementary   70/67710-00-006   1/31/2019   \$ 834,298   TBD   5/22/2019     Fontana Unified   San Bernadino   Oleander Elementary   70/67710-00-007   1/31/2019   \$ 417,149   TBD   5/22/2019     Fontana Unified   San Bernadino   Oleander Elementary   70/67710-00-008   1/31/2019   \$ 417,149   TBD   5/22/2019     Fontana Unified   San Bernadino   Porter Elementary   70/67710-00-008   1/31/2019   \$ 1,251,446   TBD   5/22/2019     Fontana Unified   San Bernadino   Beech Elementary   70/67710-00-011   1/31/2019   \$ 834,298   TBD   5/22/2019     Fontana Unified   San Bernadino   Porter Elementary   70/67710-00-010   1/31/2019   \$ 834,298   TBD   5/22/2019     Fontana Unified   San Bernadino   Porter Elementary   70/67710-00-010   1/31/2019   \$ 834,298   TBD   5/22/2019     Fontana Unified   San Bernadino   Porter Elementary   70/67710-00-010   1/31/2019   \$ 834,298   TBD   5/22/2019     Fontana Unified   San Bernadino   Porter Elementary   70/67710-00-010   1/31/2019   \$ 834,298   TBD   5/22/2019     Fontana Unified   San Be	Hollister Elementary		DO Hardin Elementary					
Hollister Elementary   San Benito   Cerra Vista Elementary   70/67470-00-004   1/31/2019   \$ 2,085,744   TBD   5/22/2019								
Fontana Unified         San Bernadino         Kathy Binks Elementary         70/67710-00-001         1/31/2019         \$ 1,668,595         TBD         5/22/2019           Fontana Unified         San Bernadino         Locust Elementary         70/67710-00-002         1/31/2019         \$ 417,149         TBD         5/22/2019           Fontana Unified         San Bernadino         Primrose Elementary         70/67710-00-003         1/31/2019         \$ 834,298         TBD         5/22/2019           Fontana Unified         San Bernadino         Dorothy Grant Elementary         70/67710-00-004         1/31/2019         \$ 417,149         TBD         5/22/2019           Fontana Unified         San Bernadino         Hemlock Elementary         70/67710-00-005         1/31/2019         \$ 834,298         TBD         5/22/2019           Fontana Unified         San Bernadino         Poplar Elementary         70/67710-00-005         1/31/2019         \$ 834,298         TBD         5/22/2019           Fontana Unified         San Bernadino         Sierra Lakes Elementary         70/67710-00-006         1/31/2019         \$ 417,149         TBD         5/22/2019           Fontana Unified         San Bernadino         Oleander Elementary         70/67710-00-008         1/31/2019         \$ 1,251,446         TBD         5/22/2019								
Fontana Unified         San Bernadino         Locust Elementary         70/67710-00-002         1/31/2019         \$ 417,149         TBD         5/22/2019           Fontana Unified         San Bernadino         Primrose Elementary         70/67710-00-003         1/31/2019         \$ 834,298         TBD         5/22/2019           Fontana Unified         San Bernadino         Dorothy Grant Elementary         70/67710-00-004         1/31/2019         \$ 417,149         TBD         5/22/2019           Fontana Unified         San Bernadino         Hemlock Elementary         70/67710-00-005         1/31/2019         \$ 834,298         TBD         5/22/2019           Fontana Unified         San Bernadino         Poplar Elementary         70/67710-00-005         1/31/2019         \$ 834,298         TBD         5/22/2019           Fontana Unified         San Bernadino         Sierra Lakes Elementary         70/67710-00-006         1/31/2019         \$ 417,149         TBD         5/22/2019           Fontana Unified         San Bernadino         Oleander Elementary         70/67710-00-007         1/31/2019         \$ 1,668,595         TBD         5/22/2019           Fontana Unified         San Bernadino         Porter Elementary         70/67710-00-009         1/31/2019         \$ 1,251,446         TBD         5/22/2019 <td></td> <td></td> <td></td> <td></td> <td></td> <td></td> <td></td> <td></td>								
Fontana Unified         San Bernadino         Primrose Elementary         70/67710-00-003         1/31/2019         \$ 834,298         TBD         5/22/2019           Fontana Unified         San Bernadino         Dorothy Grant Elementary         70/67710-00-004         1/31/2019         \$ 417,149         TBD         5/22/2019           Fontana Unified         San Bernadino         Hemlock Elementary         70/67710-00-005         1/31/2019         \$ 834,298         TBD         5/22/2019           Fontana Unified         San Bernadino         Poplar Elementary         70/67710-00-006         1/31/2019         \$ 834,298         TBD         5/22/2019           Fontana Unified         San Bernadino         Sierra Lakes Elementary         70/67710-00-007         1/31/2019         \$ 417,149         TBD         5/22/2019           Fontana Unified         San Bernadino         Oleander Elementary         70/67710-00-007         1/31/2019         \$ 1,668,595         TBD         5/22/2019           Fontana Unified         San Bernadino         Porter Elementary         70/67710-00-009         1/31/2019         \$ 1,251,446         TBD         5/22/2019           Fontana Unified         San Bernadino         Beech Elementary         70/67710-00-010         1/31/2019         \$ 834,298         TBD         5/22/2019						·		
Fontana Unified         San Bernadino         Dorothy Grant Elementary         70/67710-00-004         1/31/2019         \$ 417,149         TBD         5/22/2019           Fontana Unified         San Bernadino         Hemlock Elementary         70/67710-00-005         1/31/2019         \$ 834,298         TBD         5/22/2019           Fontana Unified         San Bernadino         Poplar Elementary         70/67710-00-006         1/31/2019         \$ 834,298         TBD         5/22/2019           Fontana Unified         San Bernadino         Sierra Lakes Elementary         70/67710-00-007         1/31/2019         \$ 417,149         TBD         5/22/2019           Fontana Unified         San Bernadino         Oleander Elementary         70/67710-00-008         1/31/2019         \$ 1,668,595         TBD         5/22/2019           Fontana Unified         San Bernadino         Porter Elementary         70/67710-00-009         1/31/2019         \$ 1,251,446         TBD         5/22/2019           Fontana Unified         San Bernadino         Beech Elementary         70/67710-00-010         1/31/2019         \$ 834,298         TBD         5/22/2019           Fontana Unified         San Bernadino         Pelmetto Elementary         70/67710-00-011         1/31/2019         \$ 34,298         TBD         5/22/2019								
Fontana Unified         San Bernadino         Hemlock Elementary         70/67710-00-005         1/31/2019         \$ 834,298         TBD         5/22/2019           Fontana Unified         San Bernadino         Poplar Elementary         70/67710-00-006         1/31/2019         \$ 834,298         TBD         5/22/2019           Fontana Unified         San Bernadino         Sierra Lakes Elementary         70/67710-00-007         1/31/2019         \$ 417,149         TBD         5/22/2019           Fontana Unified         San Bernadino         Oleander Elementary         70/67710-00-008         1/31/2019         \$ 1,668,595         TBD         5/22/2019           Fontana Unified         San Bernadino         Porter Elementary         70/67710-00-009         1/31/2019         \$ 1,251,446         TBD         5/22/2019           Fontana Unified         San Bernadino         Beech Elementary         70/67710-00-010         1/31/2019         \$ 834,298         TBD         5/22/2019           Fontana Unified         San Bernadino         Palmetto Elementary         70/67710-00-011         1/31/2019         \$ 1,251,446         TBD         5/22/2019           Fontana Unified         San Bernadino         Palmetto Elementary         70/67710-00-011         1/31/2019         \$ 1,251,446         TBD         5/22/2019								
Fontana Unified         San Bernadino         Poplar Elementary         70/67710-00-006         1/31/2019         \$ 834,298         TBD         5/22/2019           Fontana Unified         San Bernadino         Sierra Lakes Elementary         70/67710-00-007         1/31/2019         \$ 417,149         TBD         5/22/2019           Fontana Unified         San Bernadino         Oleander Elementary         70/67710-00-008         1/31/2019         \$ 1,668,595         TBD         5/22/2019           Fontana Unified         San Bernadino         Porter Elementary         70/67710-00-009         1/31/2019         \$ 1,251,446         TBD         5/22/2019           Fontana Unified         San Bernadino         Beech Elementary         70/67710-00-010         1/31/2019         \$ 834,298         TBD         5/22/2019           Fontana Unified         San Bernadino         Palmetto Elementary         70/67710-00-011         1/31/2019         \$ 1,251,446         TBD         5/22/2019								
Fontana Unified         San Bernadino         Sierra Lakes Elementary         70/67710-00-007         1/31/2019         \$417,149         TBD         5/22/2019           Fontana Unified         San Bernadino         Oleander Elementary         70/67710-00-008         1/31/2019         \$1,668,595         TBD         5/22/2019           Fontana Unified         San Bernadino         Porter Elementary         70/67710-00-009         1/31/2019         \$1,251,446         TBD         5/22/2019           Fontana Unified         San Bernadino         Beech Elementary         70/67710-00-010         1/31/2019         \$834,298         TBD         5/22/2019           Fontana Unified         San Bernadino         Palmetto Elementary         70/67710-00-011         1/31/2019         \$1,251,446         TBD         5/22/2019						·		
Fontana Unified         San Bernadino         Oleander Elementary         70/67710-00-008         1/31/2019         \$ 1,668,595         TBD         5/22/2019           Fontana Unified         San Bernadino         Porter Elementary         70/67710-00-009         1/31/2019         \$ 1,251,446         TBD         5/22/2019           Fontana Unified         San Bernadino         Beech Elementary         70/67710-00-010         1/31/2019         \$ 834,298         TBD         5/22/2019           Fontana Unified         San Bernadino         Palmetto Elementary         70/67710-00-011         1/31/2019         \$ 1,251,446         TBD         5/22/2019		San Bernadino						
Fontana Unified         San Bernadino         Porter Elementary         70/67710-00-009         1/31/2019         \$ 1,251,446         TBD         5/22/2019           Fontana Unified         San Bernadino         Beech Elementary         70/67710-00-010         1/31/2019         \$ 834,298         TBD         5/22/2019           Fontana Unified         San Bernadino         Palmetto Elementary         70/67710-00-011         1/31/2019         \$ 1,251,446         TBD         5/22/2019	Fontana Unified	San Bernadino	Sierra Lakes Elementary	70/67710-00-007		\$ 417,149	TBD	5/22/2019
Fontana Unified         San Bernadino         Porter Elementary         70/67710-00-009         1/31/2019         \$ 1,251,446         TBD         5/22/2019           Fontana Unified         San Bernadino         Beech Elementary         70/67710-00-010         1/31/2019         \$ 834,298         TBD         5/22/2019           Fontana Unified         San Bernadino         Palmetto Elementary         70/67710-00-011         1/31/2019         \$ 1,251,446         TBD         5/22/2019	Fontana Unified	San Bernadino	Oleander Elementary	70/67710-00-008	1/31/2019	\$ 1,668,595	TBD	5/22/2019
Fontana Unified         San Bernadino         Palmetto Elementary         70/67710-00-011         1/31/2019         \$ 1,251,446         TBD         5/22/2019	Fontana Unified	San Bernadino	Porter Elementary	70/67710-00-009			TBD	5/22/2019
Fontana Unified         San Bernadino         Palmetto Elementary         70/67710-00-011         1/31/2019         \$ 1,251,446         TBD         5/22/2019	Fontana Unified	San Bernadino	Beech Elementary	70/67710-00-010	1/31/2019	\$ 834,298	TBD	5/22/2019
		San Bernadino						
	Fontana Unified	San Bernadino	Date Elementary	70/67710-00-012			TBD	5/22/2019

Full-Day Kindergarten Facilities Grant Program
- Workload as of February 28, 2019 -

			Application	OPSC Date	Estimated State	Financial	Estimated
District	County	Site Name	Number	Received	Grant (a)	Hardship (b)	SAB Date
Fontana Unified	San Bernadino	Randall Pepper Elementary	70/67710-00-013	1/31/2019	\$ 834,298	TBD	5/22/2019
Fontana Unified	San Bernadino	Citrus Elementary	70/67710-00-014	1/31/2019	\$ 834,298	TBD	5/22/2019
Fontana Unified	San Bernadino	Cypress Elementary	70/67710-00-015	1/31/2019	\$ 1,251,446	TBD	5/22/2019
Fontana Unified	San Bernadino	Canyon Crest Elementary	70/67710-00-016	1/31/2019	\$ 834,298	TBD	5/22/2019
Fontana Unified	San Bernadino	Live Oak Elementary	70/67710-00-017	1/31/2019	\$ 834,298	TBD	5/22/2019
Fontana Unified	San Bernadino	West Randall Elementary	70/67710-00-018	1/31/2019	\$ 417,149	TBD	5/22/2019
Fontana Unified	San Bernadino	N. Tamarind Elementary	70/67710-00-019	1/31/2019	\$ 417,149	TBD	5/22/2019
Mountain Empire Elementary	San Diego	Campo Elementary	70/68213-00-001	1/31/2019	\$ 609,850	TBD	5/22/2019
Mountain Empire Elementary	San Diego	Clover Flat Elementary	70/68213-00-002	1/31/2019	\$ 304,925	TBD	5/22/2019
Mountain Empire Elementary	San Diego	Descanso Elementary	70/68213-00-003	1/31/2019	\$ 304,925	TBD	5/22/2019
Mountain Empire Elementary	San Diego	Potrero Elementary	70/68213-00-004	1/31/2019	\$ 609,850	TBD	5/22/2019
Santee Elementary	San Diego	Chet F. Harritt Elementary	70/68361-00-003	1/31/2019	\$ 834,298	TBD	5/22/2019
Santee Elementary	San Diego	Carlton Hills Elementary	70/68361-00-004	1/31/2019	\$ 417,149	TBD	5/22/2019
Santee Elementary	San Diego	Cajon Park Elementary	70/68361-00-005	1/31/2019	\$ 417,149	TBD	5/22/2019
Guadalupe Union Elementary	Santa Barbara	May Buren Elementary	70/69203-00-001	1/31/2019	\$ 2,920,041	TBD	5/22/2019
Vacaville Unified	Solano	Edwin Markham Elementary	70/70573-00-001	1/31/2019	\$ 2,060,119	TBD	5/22/2019
Burton Elementary	Tulare	Summit Charter Academy Mathew	70/71837-00-001	1/31/2019	\$ 609,850	TBD	5/22/2019
Tulare City Elementary	Tulare	Roosevelt Elementary	70/72231-00-001	1/31/2019	\$ 1,829,550	TBD	5/22/2019
Visalia Unified	Tulare	Goshen Elementary	70/72256-00-001	1/31/2019	\$ 1,219,700	TBD	5/22/2019
Farmersville Unified	Tulare	Hester Elementary	70/75325-00-001	1/31/2019	\$ 1,524,625	TBD	5/22/2019
Porterville Unified	Tulare	Santa Fe Elementary	70/75523-00-001	1/31/2019	\$ 1,219,700	TBD	5/22/2019
Whittier City	Los Angeles	Jackson Elementary	71/65110-00-001	1/31/2019	\$ 242,393	TBD	5/22/2019
Whittier City	Los Angeles	Mill Elementary	71/65110-00-002	1/31/2019	\$ 121,196	TBD	5/22/2019
Fontana Unified	San Bernadino	Locust Elementary	71/67710-00-001	1/31/2019	\$ 242,393	TBD	5/22/2019
Fontana Unified	San Bernadino	Primrose Elementary	71/67710-00-002	1/31/2019	\$ 242,393	TBD	5/22/2019
Fontana Unified	San Bernadino	Juniper Elementary	71/67710-00-003	1/31/2019	\$ 355,850	TBD	5/22/2019
Fontana Unified	San Bernadino	Oak Park Elementary	71/67710-00-004	1/31/2019	\$ 121,196	TBD	5/22/2019
Fontana Unified	San Bernadino	Tokay Elementary	71/67710-00-005	1/31/2019	\$ 355,850	TBD	5/22/2019
Fontana Unified	San Bernadino	Randall Pepper Elementary	71/67710-00-006	1/31/2019	\$ 242,393	TBD	5/22/2019
Fontana Unified	San Bernadino	South Tamarind Elementary	71/67710-00-007	1/31/2019	\$ 533,775	TBD	5/22/2019
Fontana Unified	San Bernadino	Chaparral Elementary	71/67710-00-008	1/31/2019	\$ 121,196	TBD	5/22/2019
Fontana Unified	San Bernadino	Shadow Hills Elementary	71/67710-00-009	1/31/2019	\$ 121,196	TBD	5/22/2019
Fontana Unified	San Bernadino	Maple Elementary	71/67710-00-010	1/31/2019	\$ 533,775	TBD	5/22/2019
Fontana Unified	San Bernadino	Almond Elementary	71/67710-00-011	1/31/2019	\$ 121,196	TBD	5/22/2019
Santee Elementary	San Diego	Chet F. Harritt Elementary	71/68361-00-002	1/31/2019	\$ 355,850	TBD	5/22/2019
Santee Elementary	San Diego	Carlton Hills Elementary	71/68361-00-003	1/31/2019	\$ 355,850	TBD	5/22/2019
Santee Elementary	San Diego	Carlton Oaks Elementary	71/68361-00-004	1/31/2019	\$ 889,625	TBD	5/22/2019
Santee Elementary	San Diego	Cajon Park Elementary	71/68361-00-005	1/31/2019	\$ 355,850	TBD	5/22/2019
Santee Elementary	San Diego	Hill Creek Elementary	71/68361-00-006	1/31/2019	\$ 889,625	TBD	5/22/2019
Santee Elementary	San Diego	Rio Seco Elementary	71/68361-00-007	1/31/2019		TBD	5/22/2019

NEW CONSTRUCTION	\$ 234,260,213	\$ -
RETROFIT	\$ 23,988,403	\$ -
FULL-DAY KINDERGARTEN TOTAL*	\$	258,248,616

<sup>\*</sup> Full-Day Kindergarten Facilities Grant Program applications received by OPSC for the January 2019 Filing Round. OPSC has not yet reviewed the total grant requested and the total number of projects may exceed available expenditure authority. Placement on this list does not confirm funding.

#### **INFORMATION ITEM**

## SCHOOL FACILITY PROGRAM APPLICATIONS RECEIVED BEYOND BOND AUTHORITY LIST

(as of February 28, 2019)

The applications on this list represent School Facility Program (SFP) New Construction and Modernization projects in date order received that were received on or after September 13, 2018 through February 28, 2019. These applications have been received, but not reviewed, by the Office of Public School Construction (OPSC). This list is presented to the State Allocation Board for acknowledgement, but not approval pursuant to SFP Regulation Section 1859.95.1.

Published monthly in the SAB Agenda.

This report is also on the OPSC Web site at: www.dgs.ca.gov/opsc

New Construction Acknowledged Applications Received Past Existing Authority as of February 28, 2019

District							Estimated
District					50-04 Date	Estimated State	
Imperial County Office of Education	District	County	Site Name	DSA Number			
Winters Joint Unified							
Plaza Elementary   Glenn   Plaza Elementary   Q2-116764   O9/18/16   \$ 2,672.913   \$ 2,672.913   \$ 2,672.913   \$ 2,672.913   \$ 2,051.915   \$ 0.919/16   \$ 4,8114.849   \$ 3,4814.849   \$							
Gustine Unified   Merced   Gustine High   Q2-116135   Q9/19/18   \$ 1,4814,849   \$ 4,							
Corona-Norco Unified   Riverside   Roosevelt High   04-115480   09/21/18   \$ 15,085,368   \$ 1,700.00 Valley High   01-11777   09/24/18   \$ 2,353,745   \$ 2,353,745   \$ 2,353,745   \$ 2,353,745   \$ 2,353,745   \$ 2,353,745   \$ 2,353,745   \$ 2,353,745   \$ 2,353,745   \$ 2,353,745   \$ 2,353,745   \$ 2,353,745   \$ 2,353,745   \$ 2,353,745   \$ 2,353,745   \$ 2,353,745   \$ 2,353,745   \$ 2,253,75   \$ 2,253,75   \$ 2,253,75   \$ 2,253,75   \$ 2,253,75   \$ 2,253,75   \$ 2,253,75   \$ 2,253,75							
Round Valley Unified   Mendocinc   Round Valley High   01-117277   09/24/18   \$ 2,353,745   \$ 2,353,745   \$ 2,353,745   \$ 2,05							
Live Oak Unified							
Corona-Norco Unified							
Lammersville Joint Unified   San Joaquin   Cordes Elementary   02-116707   10/04/18   \$ 1.4.117,100   \$ San Benito High   San Benito High   O1-117136   10/08/18   \$ 6.418,818   \$   \$   \$   \$							
San Benito High							
Fairfield-Suisun Unified							
Crossmont Union High							
El Centro Elementary							
Wasco Union Elementary   Kern   James A Forrest Elementary   O3-117605   10/15/18   \$ 11,839,197   \$ 11,839,197   \$ 11,839,197   \$ 12,877   \$ Alview-Dairyland Union Elementary   Madera   Dairyland Elementary   Site/Design   10/16/18   \$ 122,877							
Alview-Dairyland Union Elementary   Madera   Alview Elementary   Site/Design   10/16/18   \$ 122,877   \$ 122,877   \$ 122,877   \$ Alview-Dairyland Union Elementary   Madera   Dairyland Elementary   Site/Design   10/16/18   \$ 1,28,877   \$ 122,877							
Abriew-Dairyland Union Elementary   Madera   Dairyland Elementary   Site/Design   10/16/18   \$ 1,22,877   \$ 122,877   \$ 1,000   \$ 1,00							
Kings River Union Elementary   Tulare   Kings River Elementary   Site/Design   10/16/18   \$ 1,869,396   \$ 1,869,396   Fremont Union High   Santa Clara   Homestead High   O1-116560   10/23/18   \$ 3,186,692   \$ -							
Fremont Union High							
Fremont Unified							
Orange Unified         Orange         Orange High         04-116859         10/25/18         \$ 1,543,988         \$ -           Grossmont Union High         San Diego         El Capitan High         04-116979         10/25/18         \$ 2,379,500         \$ -           Corning Union High         Tehama         Corning High         02-116489         10/26/18         \$ 3,546,223         \$ -           Castro Valley Unified         Alameda         Castro Valley High         01-116720         10/29/18         \$ 1,380,830         \$ -           Castro Valley Unified         Alameda         Castro Valley High         01-116816         10/29/18         \$ 1,625,897         \$ -           Grossmont Union High         San Diego         Monte Vista High         04-116978         10/29/18         \$ 1,625,897         \$ -           Grossmont Union High         San Diego         Monte Vista High         01-116971         10/29/18         \$ 1,625,897         \$ -           Grossmont Union High         Osan Diego         Monte Vista High         01-116971         10/29/18         \$ 1,625,897         \$ -           Grossmont Union High         Osan Diego         Monte Vista High         01-11771         10/30/18         \$ 1,625,897         \$ -           Grossmont Union High         Osan Diego							
Grossmont Union High		Orange					
Corning Union High							
Castro Valley Unified         Alameda         Castro Valley High         01-116720         10/29/18         \$ 1,380,830         \$ -           Castro Valley Unified         Alameda         Castro Valley High         01-116816         10/29/18         \$ 1,625,897         \$ -           Grossmont Union High         San Diego         Monte Vista High         04-116978         10/29/18         \$ 1,536,016         \$ -           West Park Elementary         02-116848         10/30/18         \$ 3,948,406	Corning Union High			02-116489	10/26/18		
Castro Valley Unified         Alameda         Castro Valley High         01-116816         10/29/18         \$ 1,625,897         \$ -           Grossmont Union High         San Diego         Monte Vista High         04-116978         10/29/18         \$ 1,536,016         \$ -           West Park Elementary         Fresno         West Park Elementary         02-116848         10/30/18         \$ 3,948,406         \$ 3,948,406           Campbell Union High         Santa Clara         Leigh High         01-117171         10/30/18         \$ 4,203,090         \$ -           Central Union High         D4-116825         10/31/18         \$ 11,738,874         \$ 11,738,874           Pajaro Valley Unified         Santa Cruz         Pajaro Valley High         01-116514         10/31/18         \$ 1,905,424         \$ -           Fairfield-Suisun Unified         Solano         E Ruth Sheldon Academy of Innovative Learning         02-116436         10/31/18         \$ 4,711,065         \$ -           Fresno County Office of Education         Fresno         Selma High         02-116799         11/06/18         \$ 295,279         \$ -           Jurupa Unified         Riverside         West Riverside Elementary         04-115786         11/09/18         4,338,436         \$ -           Sunnyside Union Elementary         T		Alameda		01-116720	10/29/18	\$ 1,380,830	\$ -
Grossmont Union High         San Diego         Monte Vista High         04-116978         10/29/18         \$ 1,536,016         \$ -           West Park Elementary         Fresno         West Park Elementary         02-116848         10/30/18         \$ 3,948,406         \$ 3,948,406           Campbell Union High         Santa Clara         Leigh High         01-117171         10/30/18         \$ 4,203,090         \$ -           Central Union High         Imperial         Central Union High         04-116825         10/31/18         \$ 11,738,874         \$ 11,		Alameda		01-116816	10/29/18		
West Park Elementary         Fresno         West Park Elementary         02-116848         10/30/18         \$ 3,948,406         \$ 3,948,406           Campbell Union High         Santa Clara         Leigh High         01-117171         10/30/18         \$ 4,203,090         \$ -           Central Union High         Imperial         Central Union High         04-116825         10/31/18         \$ 11,738,874         \$ 11,738,874           Pajaro Valley Unified         Santa Cruz         Pajaro Valley High         01-116514         10/31/18         \$ 11,738,874         \$ -           Fairfield-Suisun Unified         Solano         E Ruth Sheldon Academy of Innovative Learning         02-116436         10/31/18         \$ 4,711,065         \$ -           Fresno County Office of Education         Fresno         Selma High         02-116439         11/06/18         \$ 295,279         \$ -           Jurupa Unified         Riverside         West Riverside Elementary         04-115786         11/09/18         \$ 4,338,436         \$ -           Sunnyside Union Elementary         Tulare         Sunnyside Elementary         Site/Design         11/14/18         \$ 4,562,914         \$ 4,562,914           Santa Maria-Bonita         Santa Barbara         Measure T Elementary         03-118839         11/16/18         11,29,282	Grossmont Union High	San Diego	Monte Vista High	04-116978	10/29/18	\$ 1,536,016	\$ -
Campbell Union High         Santa Clara         Leigh High         01-117171         10/30/18         \$ 4,203,090         \$ -           Central Union High         Imperial         Central Union High         04-116825         10/31/18         \$ 11,738,874         \$ 11,738,874           Pajaro Valley Unified         Santa Cruz         Pajaro Valley High         01-116514         10/31/18         \$ 1,905,424         \$ -           Fairfield-Suisun Unified         Solano         E Ruth Sheldon Academy of Innovative Learning         02-116436         10/31/18         \$ 4,711,065         \$ -           Fresno County Office of Education         Fresno         Selma High         02-116799         11/06/18         \$ 295,279         \$ -           Jurupa Unified         Riverside         West Riverside Elementary         04-115786         11/09/18         \$ 4,338,436         \$ -           Sunnyside Union Elementary         Tulare         Sunnyside Elementary         Site/Design         11/14/18         \$ 4,562,914         \$ 4,562,914           Santa Barbara         Measure T Elementary         03-118839         11/16/18         11,229,282         \$ -           Williams Unified         Colusa         Williams Elementary         Site/Design         11/19/18         867,525         867,525           William				02-116848			
Central Union High         Imperial         Central Union High         04-116825         10/31/18         \$ 11,738,874         \$ 11,738,874           Pajaro Valley Unified         Santa Cruz         Pajaro Valley High         01-116514         10/31/18         \$ 1,905,424         \$ -           Fairfield-Suisun Unified         Solano         E Ruth Sheldon Academy of Innovative Learning         02-116436         10/31/18         \$ 4,711,065         \$ -           Fresno County Office of Education         Fresno         Selma High         02-116799         11/06/18         \$ 295,279         \$ -           Jurupa Unified         Riverside         West Riverside Elementary         04-115786         11/09/18         \$ 4,338,436         \$ -           Sunnyside Union Elementary         Tulare         Sunnyside Elementary         Site/Design         11/14/18         \$ 4,562,914         \$ 4,562,914           Santa Maria-Bonita         Santa Barbara         Measure T Elementary         03-118839         11/16/18         \$ 11,229,282         \$ -           Williams Unified         Colusa         Williams Elementary         Site/Design         11/19/18         \$ 667,525         \$ 867,525           Williams Unified         Colusa         Williams High         Site/Design         11/19/18         1,429,051         \$ 1,429,05	·	Santa Clara					
Pajaro Valley Unified         Santa Cruz         Pajaro Valley High         01-116514         10/31/18         \$ 1,905,424         \$ -           Fairfield-Suisun Unified         Solano         E Ruth Sheldon Academy of Innovative Learning         02-116436         10/31/18         \$ 4,711,065         \$ -           Fresno County Office of Education         Fresno         Selma High         02-116799         11/06/18         \$ 295,279         \$ -           Jurupa Unified         Riverside         West Riverside Elementary         04-115786         11/09/18         \$ 4,338,436         \$ -           Sunnyside Union Elementary         Tulare         Sunnyside Elementary         Site/Design         11/14/18         \$ 4,562,914         \$ 4,562,914           Santa Maria-Bonita         Santa Barbara         Measure T Elementary         03-118839         11/16/18         11,229,282         \$ -           Williams Unified         Colusa         Williams Elementary         Site/Design         11/19/18         867,525         867,525           Williams Unified         Colusa         Williams High         Site/Design         11/19/18         1,429,051         1,429,051           Pierce Joint Unified         Colusa         Arbuckle Elementary         02-116802         11/20/18         1,941,453         \$ -		Imperial		04-116825	10/31/18	\$ 11,738,874	\$ 11,738,874
Fairfield-Suisun Unified         Solano         E Ruth Sheldon Academy of Innovative Learning         02-116436         10/31/18         \$ 4,711,065         \$ -           Fresno County Office of Education         Fresno         Selma High         02-116799         11/06/18         \$ 295,279         \$ -           Jurupa Unified         Riverside         West Riverside Elementary         04-115786         11/09/18         \$ 4,338,436         \$ -           Sunnyside Union Elementary         Tulare         Sunnyside Elementary         Site/Design         11/14/18         \$ 4,562,914         \$ 4,562,914           Santa Maria-Bonita         Santa Barbara         Measure T Elementary         03-118839         11/16/18         \$ 11,229,282         \$ -           Williams Unified         Colusa         Williams Elementary         Site/Design         11/19/18         \$ 867,525         \$ 867,525           Williams Unified         Colusa         Williams High         Site/Design         11/19/18         1,429,051         \$ 1,429,051           Pierce Joint Unified         Colusa         Arbuckle Elementary         02-116802         11/20/18         1,941,453         \$ -           Los Angeles         International Studies Learning Center         03-117730         11/26/18         8,212,769         \$ -							
Fresno County Office of Education         Fresno         Selma High         02-116799         11/06/18         \$ 295,279         \$ -           Jurupa Unified         Riverside         West Riverside Elementary         04-115786         11/09/18         \$ 4,338,436         \$ -           Sunnyside Union Elementary         Tulare         Sunnyside Elementary         Site/Design         11/14/18         \$ 4,562,914         \$ 4,562,914           Santa Maria-Bonita         Santa Barbara         Measure T Elementary         03-118839         11/16/18         \$ 11,229,282         \$ -           Williams Unified         Colusa         Williams Elementary         Site/Design         11/19/18         \$ 867,525         \$ 867,525           Williams Unified         Colusa         Williams High         Site/Design         11/19/18         \$ 1,429,051         \$ 1,429,051           Pierce Joint Unified         Colusa         Arbuckle Elementary         02-116802         11/20/18         \$ 1,941,453         \$ -           Los Angeles Unified         Los Angeles         International Studies Learning Center         03-118530         11/29/18         \$ 9,813,917         \$ -           William S. Hart Union High         Los Angeles         Williams S. Hart High         03-118530         11/29/18         \$ 9,813,917         \$ -		Solano		02-116436	10/31/18	\$ 4,711,065	\$ -
Sunnyside Union Elementary         Tulare         Sunnyside Elementary         Site/Design         11/14/18         \$ 4,562,914         \$ 4,562,914           Santa Maria-Bonita         Santa Barbara         Measure T Elementary         03-118839         11/16/18         \$ 11,229,282         \$ -           Williams Unified         Colusa         Williams Elementary         Site/Design         11/19/18         \$ 867,525         \$ 867,525           Williams Unified         Colusa         Williams High         Site/Design         11/19/18         \$ 1,429,051         \$ 1,429,051           Pierce Joint Unified         Colusa         Arbuckle Elementary         02-116802         11/20/18         \$ 1,941,453         \$ -           Los Angeles Unified         Los Angeles         International Studies Learning Center         03-117730         11/26/18         \$ 8,212,769         \$ -           William S. Hart Union High         Los Angeles         William S Hart High         03-118530         11/29/18         \$ 9,813,917         \$ -	Fresno County Office of Education	Fresno		02-116799	11/06/18		
Sunnyside Union Elementary         Tulare         Sunnyside Elementary         Site/Design         11/14/18         \$ 4,562,914         \$ 4,562,914           Santa Maria-Bonita         Santa Barbara         Measure T Elementary         03-118839         11/16/18         \$ 11,229,282         \$ -           Williams Unified         Colusa         Williams Elementary         Site/Design         11/19/18         \$ 867,525         \$ 867,525           Williams Unified         Colusa         Williams High         Site/Design         11/19/18         \$ 1,429,051         \$ 1,429,051           Pierce Joint Unified         Colusa         Arbuckle Elementary         02-116802         11/20/18         \$ 1,941,453         \$ -           Los Angeles Unified         Los Angeles         International Studies Learning Center         03-117730         11/26/18         \$ 8,212,769         \$ -           William S. Hart Union High         Los Angeles         William S Hart High         03-118530         11/29/18         \$ 9,813,917         \$ -		Riverside	West Riverside Elementary	04-115786	11/09/18	\$ 4,338,436	\$ -
Santa Maria-Bonita         Santa Barbara         Measure T Elementary         03-118839         11/16/18         \$ 11,229,282         \$ -           Williams Unified         Colusa         Williams Elementary         Site/Design         11/19/18         \$ 867,525         \$ 867,525           Williams Unified         Colusa         Williams High         Site/Design         11/19/18         \$ 1,429,051         \$ 1,429,051           Pierce Joint Unified         Colusa         Arbuckle Elementary         02-116802         11/20/18         \$ 1,941,453         \$ -           Los Angeles Unified         Los Angeles         International Studies Learning Center         03-117730         11/26/18         \$ 8,212,769         \$ -           William S. Hart Union High         Los Angeles         William S Hart High         03-118530         11/29/18         \$ 9,813,917         \$ -	Sunnyside Union Elementary	Tulare		Site/Design	11/14/18		
Williams Unified         Colusa         Williams Elementary         Site/Design         11/19/18         \$ 867,525         \$ 867,525           Williams Unified         Colusa         Williams High         Site/Design         11/19/18         \$ 1,429,051         \$ 1,429,051           Pierce Joint Unified         Colusa         Arbuckle Elementary         02-116802         11/20/18         \$ 1,941,453         \$ -           Los Angeles Unified         Los Angeles         International Studies Learning Center         03-117730         11/26/18         \$ 8,212,769         \$ -           William S. Hart Union High         Los Angeles         William S Hart High         03-118530         11/29/18         \$ 9,813,917         \$ -		Santa Barbara			11/16/18		
Williams Unified         Colusa         Williams High         Site/Design         11/19/18         \$ 1,429,051         \$ 1,429,051           Pierce Joint Unified         Colusa         Arbuckle Elementary         02-116802         11/20/18         \$ 1,941,453         \$ -           Los Angeles Unified         Los Angeles         International Studies Learning Center         03-117730         11/26/18         \$ 8,212,769         \$ -           William S. Hart Union High         Los Angeles         William S Hart High         03-118530         11/29/18         \$ 9,813,917         \$ -	Williams Unified	Colusa	Williams Elementary	Site/Design	11/19/18		
Los Angeles Unified         Los Angeles         International Studies Learning Center         03-117730         11/26/18         \$ 8,212,769         \$ -           William S. Hart Union High         Los Angeles         William S Hart High         03-118530         11/29/18         \$ 9,813,917         \$ -	Williams Unified	Colusa	Williams High	Site/Design	11/19/18	\$ 1,429,051	\$ 1,429,051
Los Angeles Unified         Los Angeles         International Studies Learning Center         03-117730         11/26/18         \$ 8,212,769         \$ -           William S. Hart Union High         Los Angeles         William S Hart High         03-118530         11/29/18         \$ 9,813,917         \$ -	Pierce Joint Unified	Colusa	·	02-116802	11/20/18	\$ 1,941,453	\$ -
William S. Hart Union High         Los Angeles         William S Hart High         03-118530         11/29/18         \$ 9,813,917         \$ -							
Oxnaru   ventura   Seabhuge ⊏ierhentary   U5-118072   12/U7/18   \$ 13,517,344   \$ -	Oxnard	Ventura	Seabridge Elementary	03-118672	12/07/18	\$ 13,517,344	
Oxnard Ventura Seabridge Elementary 03-118672 12/07/18 \$ 786,556 \$ -							
Porterville Unified Tulare Porterville Military Academy 02-115851 12/07/18 \$ 2,092,468 \$ -							
Arvin Union         Kern         Bear Mountain Elementary         03-119081         12/14/18         \$ 3,118,320         \$ -			· · · · · · · · · · · · · · · · · · ·				

SFP APPLICATIONS

New Construction Acknowledged Applications Received Past Existing Authority as of February 28, 2019

						Estimated
				50-04 Date	<b>Estimated State</b>	Financial
District	County	Site Name	DSA Number	Received	Grant (a)	Hardship (b)
Meadows Union Elementary	Imperial	Meadows Elementary	04-116690	12/20/18	\$ 2,874,742	\$ -
Blochman Union Elementary	Santa Barbara	Benjamin Foxen Elementary	03-119221	12/21/18	\$ 1,308,316	\$ -
Sanger Unified	Fresno	Washington Academic Middle	02-117046	12/24/18	\$ 560,664	\$ -
Etiwanda Elementary	San Bernardino	John L Golden Elementary	04-116718	01/15/19	\$ 1,331,474	\$ -
Tulare Joint Union High	Tulare	Tulare Union High	02-116884	01/15/19	\$ 4,426,098	\$ -
Lemoore Union High	Kings	Lemoore High	02-116535	01/18/19	\$ 5,710,055	\$ -
South Pasadena Unified	Los Angeles	South Pasadena Senior High	03-117509	01/18/19	\$ 1,814,372	\$ -
South Pasadena Unified	Los Angeles	South Pasadena Senior High	03-118006	01/18/19	\$ 478,063	\$ -
Etiwanda Elementary	San Bernardino	David W Long Elementary	04-117113	01/18/19	\$ 1,296,904	\$ -
Hope Elementary	Tulare	Hope Elementary	Site/Design	01/18/19	\$ 885,316	\$ 885,316
Kings Canyon Joint Unified	Fresno	Reedley Middle College High	02-115465	01/28/19	\$ 3,851,979	\$ -
Etiwanda Elementary	San Bernardino	Caryn Elementary	04-117369	02/12/19	\$ 1,366,064	\$ -
Hanford Elementary	Kings	Lincoln Elementary	02-117050	02/27/19	\$ 1,641,316	\$ -
Ceres Unified	Stanislaus	Caswell Elementary	02-116128	02/27/19	\$ 1,519,834	\$ -
Ceres Unified	Stanislaus	Caswell Elementary	02-116128	02/27/19	\$ 714,666	\$ -
		·			\$ 214,135,460	\$ 48,670,591
					\$	262,806,051

### **INFORMATION ITEM**

## FACILITY HARDSHIP/REHABILITATION APPROVALS WITHOUT FUNDING

As of February 27, 2019

#### FACILITY HARDSHIP/REHABILITATION APPROVALS WITHOUT FUNDING

As of February 27, 2019 State Allocation Board

#### **FACILITY HARDSHIP**

School District	County	Program	Application Number	School Site Name	SAB Approval Date	Funding Application Due Date	Estimated State Grant
Muroc JUSD	Kern	Facility Hardship	51/63685-00-001	Desert Junior-Senior High	6/23/2018	11/25/2019	\$5,955,850 *
				Estimated To	tal Need (State	e Share)	\$ 5,955,850

#### REHABILITATION

School District	County	Program	Application Number	School Site Name	SAB Approval Date	Funding Application Due Date	Estim	ated State Grant	
Muroc JUSD	Kern	Seismic Mitigation	58/63685-00-001	Desert Junior-Senior High	6/23/2018	11/25/2019	\$	961,580 *	
	Estimated Total Need (State Share)								

Facility Hardship and Rehabilitation Estimated Total Need (State Share)	\$ 6,917,430

<sup>\*</sup>These projects have received design apportionments which are included in the Estimated State Grant amount.

Section 1859.81. Financial Hardship.

Except for Joint-Use Projects and Career Technical Education Facilities Projects, a district is eligible for financial hardship to fund all or a portion of its matching share requirement after demonstrating the requirements of (a), (c), and (d) below:

(a) The district is financially unable to provide all necessary matching funds for an eligible project. To determine this, an analysis shall be made of the district's financial records by the OPSC including data and records maintained by the CDE and the County Office of Education. The analysis shall consist of a review of the district's latest Independent Audit regarding funds available from all capital facility accounts, including, but not limited to, developer fees, funds generated from capital facility certificates of participation, federal grants, redevelopment funds, sale proceeds from surplus property, the appraised value of facilities approved for replacement pursuant to Section 1859.82, bond funds either encumbered, unencumbered or authorized but unsold, and savings from other SFP projects. All funds thus identified that have not been expended or encumbered by a contractual agreement for a specific capital outlay purpose prior to the initial request for financial hardship status shall be deemed available as a matching contribution.

After the initial request for financial hardship status is granted, no further encumbrances will be approved by the OPSC and all prospective revenue made available to the district's capital facility accounts shall be deemed available as matching contribution on the subsequent financial hardship review, with the exception of:

- (1) Approved interim housing expenditures.
- (2) Funding to pay for previously recognized multi-year encumbrances approved at the initial financial hardship approval.
- (3) Funding that is transferred into a Special Reserve Fund and is used for the express purpose of the Federal Renovation Program when the amount expended out of that fund does not exceed the maximum Federal Renovation Grant amount.
- (4) Funding that is transferred into a Special Reserve Fund and is used for the express purpose of the School Facilities Needs Assessment Grant Program or Emergency Repair Program when the amount expended out of that fund does not exceed the maximum grant amount apportioned.
- (5) Funding that is transferred into a Special Reserve Fund and is used for the express purpose of the Career Technical Education Facilities Program when the amount expended out of that fund does not exceed the applicant's share of the maximum grant amount apportioned.
- (6) Funding that is transferred into a Special Reserve Fund and used for the express purpose of the Overcrowding Relief Grant when the amount expended out of that fund does not exceed the amount of the site acquisition and design costs of the project and the district has submitted an approved Form SAB 50-11.
- (7) Funding that is used for the express purpose of reimbursing the State a proportionate share of financial hardship received when there has been a transfer of a special education program and title to the facility. In addition, the funding was used within five years of the title transfer.
- (8) Funding to pay for obtaining a structural report pursuant to Section 1859.82 for an approvable and funded seismic mitigation project.
- (9) All other capital facility funding for a period of three years when no subsequent financial hardship request is made during this period, with the exception of the funding identified in (6). The three-year period begins with the date of the most recent financial hardship new construction or modernization adjusted grant funding apportionment.

When Overcrowding Relief Grant funding is set aside pursuant to (6) and the School District has not submitted, or the OPSC has not accepted, a Form SAB 50-04 for an Overcrowding Relief Grant within three years from the date of deposit into the Special Reserve Fund, or the School District has not met the requirements in Sections 1859.90 or 1859.105, remaining funds plus interest accrued at the Pooled Money Investment Board rate at that time period shall be deemed available as matching contribution on a subsequent financial hardship project or be captured through an audit adjustment pursuant to Section 1859.106.

The financial hardship analysis is subject to approval by the Board.

- (b) From the funds deemed available as a matching contribution, the district may retain \$19,776 per classroom in each enrollment reporting period for the cost to provide interim housing for the currently unhoused pupils of the district. The amount shown shall be adjusted annually in the manner prescribed in Section 1859.71. The number of classrooms needed for interim housing for the currently unhoused pupils shall be the sum of the positive numbers determined in (b)(7) as follows:
- (1) Determine the current enrollment of the district by grade level as shown on the latest Form SAB 50-01.
- (2) Determine the New Construction Grants apportioned by grade level for all SFP projects and LPP funded under the provisions of Sections 1859.12 or 1859.13 where the district has submitted Form SAB 50-06 indicating that the project is 100 percent complete.
- (3) Subtract (b)(2) from (b)(1).
- (4) Determine the number of classrooms by grade level reported in Part 1, Line 8 on Form SAB 50-02.
- (5) Multiply the classrooms determined in (b)(4) by 25 for K-6, 27 for 7-12, 13 for Non-Severe and 9 for Severe.
- (6) Subtract the product determined in (b)(5) from the difference determined in (b)(3) by grade level.
- (7) Divide the difference by grade level determined in (b)(6) by 25 for K-6, 27 for 7-12, 13 for Non-Severe and 9 for Severe and round up to the nearest whole number.

From the funds deemed available as a matching contribution, the district may also retain \$19,776 per portable toilet unit in each reporting period for the cost to provide necessary interim toilet facilities for the currently unhoused pupils of the district. The amount shown shall be adjusted annually in the manner prescribed in Section 1859.71. The number of toilet facilities needed for interim housing shall be the sum of the positive numbers determined in (b)(7) divided by eight rounded up to the nearest whole number.

From the funds deemed available as a matching contribution, the district may also retain \$19,776 per classroom in each reporting period for the cost to provide necessary interim housing for the currently unhoused pupils displaced as a result of a SAB approved seismic mitigation project pursuant to Section 1859.82. The amount shown shall be adjusted annually in the manner prescribed in Section 1859.71. The number of classrooms needed for interim housing shall be the quotient of the displaced pupils by 25 for K-6, 27 for 7-12, 13 for Non-Severe and 9 for Severe and round up to the nearest whole number.

If the district's available funds, as determined by the OPSC analysis less costs for interim housing, is less than its matching share, the district will be deemed to have met the requirements of this Subsection.

- (c) The district has made all reasonable efforts to fund its matching share of the project by demonstrating it is levying the developer fee justified under law or an alternative revenue source equal to or greater than the developer fee otherwise justified under law at the time of request for hardship and the district meets at least one of the following:
- (1) The current outstanding bonded indebtedness of the district issued for the purpose of constructing school facilities in accordance with Education Code Section 17072.35 or 17074.25 as appropriate, at the time of request for financial hardship status, is at least 60 percent of the district's total bonding capacity. Outstanding bonded indebtedness includes that part of general obligation bonds, Mello-Roos Bonds, School Facility Improvement District Bonds and certificates of participation which the district is paying a debt service that was issued for capital outlay school facility purposes.
- (2) The district had a successful registered voter bond election for at least the maximum amount allowed under Proposition 39 within the previous two years from the date of request for financial hardship status. The proceeds from the bond election that represent the maximum amount allowed under the provisions of Proposition 39 must be used to fund the district's matching share requirement for SFP project(s).
- (3) It is a County Superintendent of Schools.
- (4) The district's total bonding capacity at the time of the request for financial hardship status is \$5 million or less.
- (5) Other evidence of reasonable effort as approved by the SAB.

If the district's request for financial hardship status is denied by the Board, the district may be deemed eligible for rental payments of \$2,000 per year per classroom under the Emergency School Classroom Law of 1979 for a two year period when

relocatable classroom buildings are available and the district provides financial documentation that it is unable to afford the full rental amount and any other information satisfactory to the Board that the rental reduction is necessary. The number of classrooms eligible for the \$2,000 rental payments shall be the sum of the numbers determined in (c)(5)(B) as follows:

- (A) Determine the number of pupils by grade level that the district requested a New Construction Grant on the Form SAB 50-04 that were denied financial hardship status.
- (B) Divide the number by grade level determined in (c)(5)(A) by 25 for K-6, 27 for 7-12, 13 for Non-Severe and 9 for Severe and round up to the nearest whole number.
- (d) The district has not signed a contract for acquisition or construction of classrooms that replace existing facility(ies), which were included in the determination of the district's new construction eligibility pursuant to Education Code Section 17071.75, in a locally funded project during the five-year period immediately preceding the district's application for financial hardship assistance. This restriction may be lifted if the Board finds that unforeseen and extenuating circumstances existed that required the district to use local funds to replace the facility(ies).
- (e) If the district meets the financial hardship requirements in this Section, the amount of financial hardship is equal to the district's matching share less funds deemed available in (a).
- (1) Once a district has been notified by OPSC that it meets the requirements of financial hardship in this Section, the district may file Form SAB 50-04 under the provisions of financial hardship anytime within a period of 180 calendar days from the date of the OPSC notification.
- (2) If the district does not submit Form SAB 50-04 under the provisions of financial hardship within 180 calendar days of the OPSC notification of approval of financial hardship status, the district must re-qualify for financial hardship status under the provisions of this Section by submittal of a new request for financial hardship status.
- (3) If the project(s) has been included on an unfunded list for more than 180 calendar days, a review of the district's funds pursuant to (a) will be made to determine if additional district funds are available to fund the district's matching share of the project(s).

Financial hardship approval status by the OPSC for a separate design and/or site apportionment does not apply to any subsequent funding for the project(s).

- (f) If the district submits Form SAB 50-04 within 180 calendar days of the OPSC notification of approval of financial hardship and the project(s) has been included on the "Unfunded List (Lack of AB 55 Loans)" for more than 180 calendar days as a result of the State of California's inability to provide interim financing from the Pooled Money Investment Account (AB 55 loans), the Board may suspend the unfunded review requirement as defined in Regulation Section 1859.81(e). Projects added to any other unfunded list shall be subject to the review detailed in Regulation Section 1859.81(e). Regulation Section 1859.81(f) shall become inoperative July 1, 2011.
- (g) A project added to an unfunded list on or after July 1, 2011 will be subject to the review detailed in section (e)(3). For projects added to an unfunded list between February 25, 2009 and June 30, 2011, only the district's financial records on or after July 1, 2011 will be considered in calculating any adjustment to the district's matching share.
- (h) On or after September 22, 2017, a district may submit a request for funding in advance of obtaining a determination of Financial Hardship.
- (1) To be considered for Financial Hardship, the district must check the box on the Form SAB 50-04 requesting Financial Hardship pursuant to this subsection when submitting a request for funding.
- (2) Prior to processing an application OPSC will notify the district in writing to submit the necessary documentation for a Financial Hardship analysis pursuant to (a), (b), (c) and (d). OPSC will not accept any documents for a Financial Hardship analysis in advance of the notification. Failure to submit the requested documentation within 60 calendar days of OPSC's notification will result in either a. or b.:
- a. District may amend their Form SAB 50-04 to exclude the request for Financial Hardship determination.
- b. OPSC will return the request for funding and related materials to the district.
- (3) Upon notification of Financial Hardship approval, any Form SAB 50-04 processed within 180 calendar days of the approval date will be included in the approval.
- (4) For any Form SAB 50-04 processed more than 180 calendar days after the date of the Financial Hardship approval the district shall re-qualify for Financial Hardship status.

 $Note: \ Authority\ cited:\ Sections\ 17070.35,\ 17075.15,\ 17078.72\ and\ 17592.73,\ Education\ Code.$ 

Reference: Sections 17071.75, 17075.10, 17075.15, and 17079.20, Education Code.