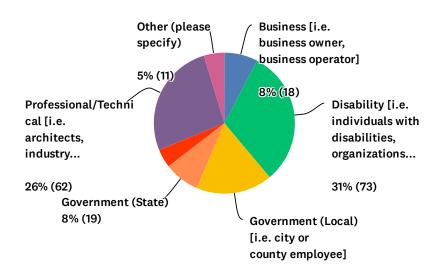
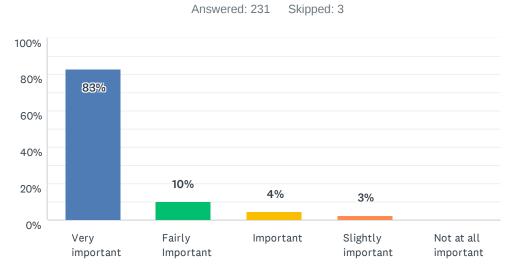
Q1 Which category best describes the stakeholder community/group you represent?

Answered: 234 Skipped: 0



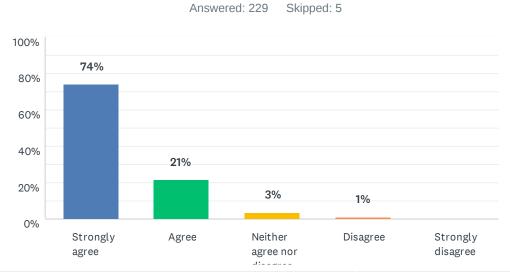
ANSWER CHOICES	RESPO	NSES
Business [i.e. business owner, business operator]	8%	18
Disability [i.e. individuals with disabilities, organizations serving individuals with disabilities]	31%	73
Government (Local) [i.e. city or county employee]	18%	41
Government (State)	8%	19
Legal [i.e. attorney, law firm staff]	4%	10
Professional/Technical [i.e. architects, industry professionals and associations, Chambers of Commerce, certified access specialist]	26%	62
Other (please specify)	5%	11
TOTAL		234

Q2 Goal 1: Increase disability access awareness. This goal seeks to raise awareness of access issues and the availability of tools to support accessibility in the built environment. Please indicate how important it is to increase disability access awareness (goal 1).



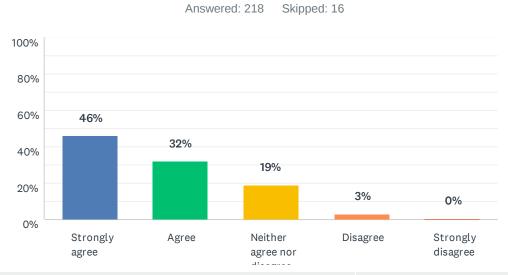
ANSWER CHOICES	RESPONSES	
Very important	83%	192
Fairly Important	10%	23
Important	4%	10
Slightly important	3%	6
Not at all important	0%	0
TOTAL		231

Q3 Goal 2: Continue to provide training programs and toolkits for targeted stakeholders. This goal seeks to address the need for providers of places of public accommodation to learn about access issues, including available resources and supports to make disability access modifications. Do you agree that we should continue to provide training programs and toolkits for targeted stakeholders (goal 2)?



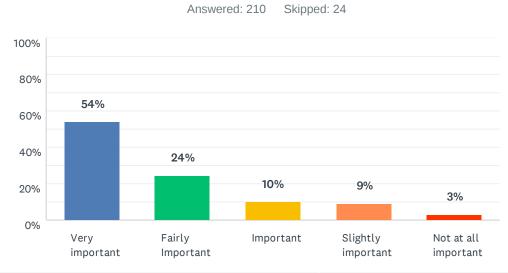
ANSWER CHOICES	RESPONSES	
Strongly agree	74%	170
Agree	21%	49
Neither agree nor disagree	3%	8
Disagree	1%	2
Strongly disagree	0%	0
TOTAL		229

Q5 Goal 3: Identify and promote revenue streams to fund physical access compliance. This goal speaks to the need to identify available programs that support efforts to mitigate accommodation costs and incentivize access compliance. Do you agree that we should identify and promote revenue streams to fund physical access compliance (goal 3)?



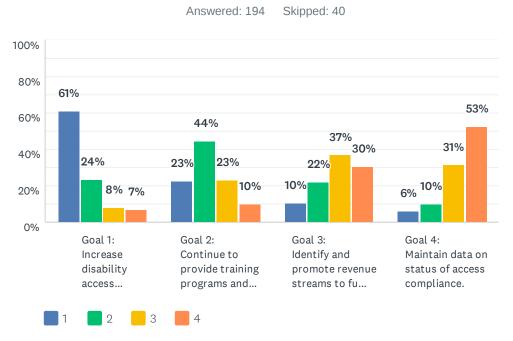
ANSWER CHOICES	RESPONSES
Strongly agree	46% 100
Agree	32% 70
Neither agree nor disagree	19% 41
Disagree	3% 6
Strongly disagree	0% 1
TOTAL	218

Q7 Goal 4: Maintain data on status of access compliance. The purpose of this goal is to provide relevant information and data on the status of access compliance throughout California. Please indicate how important it is to maintain data on status of access compliance (goal 4).



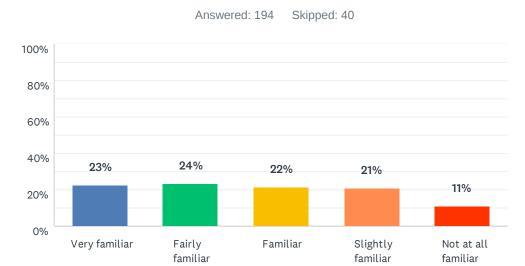
ANSWER CHOICES	RESPONSES
Very important	54% 113
Fairly Important	24% 51
Important	10% 21
Slightly important	9% 19
Not at all important	3% 6
TOTAL	210

Q9 Please rank each of the following goals in order of importance to you (1 being the most important and 4 being the least important):



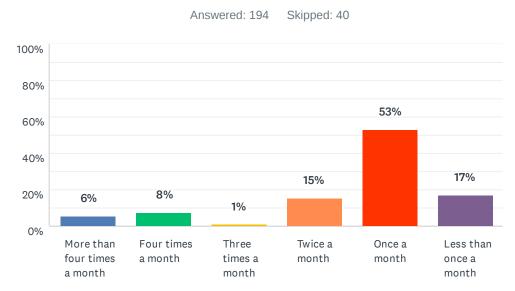
	1	2	3	4	TOTAL	SCORE
Goal 1: Increase disability access awareness.	61% 118	24% 46	8% 16	7% 14	194	3.38
Goal 2: Continue to provide training programs and toolkits for targeted stakeholders.	23% 44	44% 86	23% 45	10% 19	194	2.80
Goal 3: Identify and promote revenue streams to fund physical access compliance.	10% 20	22% 43	37% 72	30% 59	194	2.12
Goal 4: Maintain data on status of access compliance.	6% 12	10% 19	31% 61	53% 102	194	1.70

Q10 Please tell us how familiar you are with the California Commission on Disability Access mission.



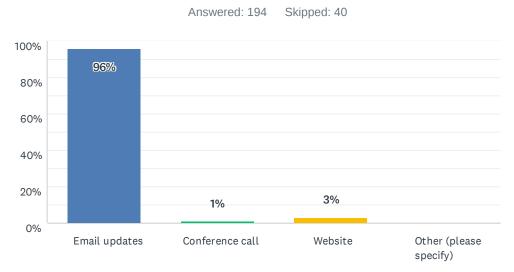
ANSWER CHOICES	RESPONSES	
Very familiar	23%	44
Fairly familiar	24%	46
Familiar	22%	42
Slightly familiar	21%	41
Not at all familiar	11%	21
TOTAL		194

Q11 Please tell us how often you would like to get updates about the California Commission on Disability Access.



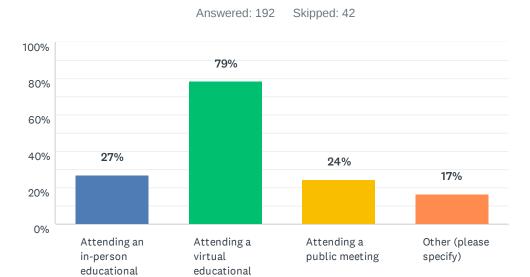
ANSWER CHOICES	RESPONSES
More than four times a month	6% 11
Four times a month	8% 15
Three times a month	1% 2
Twice a month	15% 30
Once a month	53% 103
Less than once a month	17% 33
TOTAL	194

Q12 Which communication method do you most prefer to receive updates?



ANSWER CHOICES	RESPONSES	
Email updates	96%	186
Conference call	1%	2
Website	3%	6
Other (please specify)	0%	0
TOTAL		194

Q13 Please tell us how you would like to interact with the California Commission on Disability Access. Please check all that apply.



ANSWER CHOICES	RESPONSES	
Attending an in-person educational outreach event	27%	52
Attending a virtual educational outreach event	79%	151
Attending a public meeting	24%	47
Other (please specify)	17%	32
Total Respondents: 192		