# State Allocation Board Meeting Notice and Agenda



Rebecca Kirk, Executive Officer Office of Public School Construction 707 3rd Street, 4<sup>th</sup> Floor West Sacramento, CA 95605

Hybrid Public Meeting Wednesday, April 3, 2024 East End Complex 1500 Capitol Avenue, Auditorium\* Sacramento, CA 95814 4:00 p.m.\*

The upcoming meeting of the State Allocation Board will be in person and also conducted by way of Zoom meeting. This is consistent with Senate Bill 544 (Chapter 216, Statutes of 2023). The physical, publicly accessible in person location from which members of the public may observe and offer public comment is reflected above.

Interested persons may observe the meeting by going to Zoom Meeting at:

Join from a PC, Mac, iPad, iPhone or Android device: <a href="https://us06web.zoom.us/j/87071631301?pwd=NHSO2w6TE6LN8GpSv8NBzNtsetq5nl.1">https://us06web.zoom.us/j/87071631301?pwd=NHSO2w6TE6LN8GpSv8NBzNtsetq5nl.1</a>

Passcode: 598759

Or Telephone:

Dial:

USA 213 787 0529 US Toll USA 888 808 6929 US Toll-free

Conference code: 991990

The Board will meet in Closed Session pursuant to Government Code Section 11126(e)(1).

General Information (916) 376-1771

For further information, please contact your Project Manager.

\*Meeting location and time subject to change.

Individuals who need auxiliary aids for effective participation are invited to make their requests and preferences known to Ms. Lisa Jones at (916) 376-1771 or <a href="mailto:oPSCCommunications@dgs.ca.gov">OPSCCommunications@dgs.ca.gov</a> five days prior to the meeting.

A copy of the 10-Day Meeting Notice can be found on OPSC's website.

### **CLOSED SESSION**

Pursuant to Government Code Section 11126(e)(1), the State Allocation Board will meet in Closed Session for the purpose of conferring with and receiving advice from legal counsel regarding pending litigation.

SUBJECT	PRESENTER	<u>PAGE</u>		
Call Meeting to Order	Chair			
Roll Call	Secretary			
Table of Contents		i - ii		
Alphabetical Listing		iii - v		
Minutes of February 28, 2024		1 - 12		
Executive Officer Statement		13 - 14		
CONSENT AGENDA				
SCHOOL FACILITY PROGRAM				
Resolution Eligibility Approvals Funding Charter School Facilities Program Extension to Conversion Deadline Career Technical Education Facilities Program Amended Approval Facility Hardship/Rehabilitation Program		15 16 - 32 33 - 70 71 - 74 75 – 159 160 - 195		
CALIFORNIA PRESCHOOL, TRANSITIONAL KINDERGARTEN AND FULL-DAY KINDERGARTEN FACILITIES GRANT PROGRAM				
Resolution Rescission		196 197		

NEXT MONTHLY STATE ALLOCATION BOARD MEETING - MAY 22, 2024

SUBJECT	<u>PAGE</u>
FINANCIAL REPORTS	198 – 236
APPEAL ITEMS	
LASSEN VIEW UNION ELEMENTARY/TEHAMA 50/71563-00-002 AND 57/71563-00-001	237 – 262
To present the District's request for approval of Financial Hardship status based upon "other evidence of reasonable effort as approved by the State Allocation Board."	
PIONEER UNION ELEMENTARY/BUTTE 50/73379-00-002	263 – 293
To present the District's request for accelerated processing and funding of a School Facility Program application for New Construction funding based on an alternative eligibility methodology.	
REPORTS, DISCUSSION ITEMS, AND INFORMATION ITEMS	
State Allocation Board Three-Month Projected Workload Dates for 2024 State Allocation Board Meetings School Facility Program Unfunded List (Regulation Section 1859.95) School Facility Program Workload List California Preschool, Transitional Kindergarten and Full-Day Kindergarten Facilities Grant Program Workload List School Facility Program Applications Received Beyond Bond Authority List (Regulation Section 1859.95.1) Facility Hardship/Rehabilitation Approvals Without Funding Financial Hardship Regulation Section 1859.81	294 - 295 296 297 - 299 300 - 308 309 - 317 318 - 337 338 - 339 340 - 343
Financial Hardship Regulation Section 1859.81	340 – 34

School District	County	Category	Page No.
BUCKEYE UNION ELEMENTARY	EL DORADO	SFP - New Constr.	Consent 33
BUCKEYE UNION ELEMENTARY	EL DORADO	SFP - New Constr.	Consent 19
CHICO UNIFIED	BUTTE	SFP - Charter	Consent 71
CHICO UNIFIED	BUTTE	SFP – Charter	Consent 71
CLOVIS UNIFIED	FRESNO	SFP - Mod.	Consent 33
CLOVIS UNIFIED	FRESNO	SFP - Mod.	Consent 19
DESERT SANDS UNIFIED	RIVERSIDE	SFP - Mod.	Consent 16
DESERT SANDS UNIFIED	RIVERSIDE	SFP - Mod.	Consent 19
DESERT SANDS UNIFIED	RIVERSIDE	SFP - Mod.	Consent 33
DOWNEY UNIFIED	LOS ANGELES	SFP - New Constr.	Consent 33
DOWNEY UNIFIED	LOS ANGELES	SFP - New Constr.	Consent 19
DOWNEY UNIFIED	LOS ANGELES	SFP - Mod.	Consent 19
HEMET UNIFIED	RIVERSIDE	SFP - New Constr.	Consent 33
HEMET UNIFIED	RIVERSIDE	SFP - New Constr.	Consent 19
HESPERIA UNIFIED	SAN BERNARDINO	SFP - New Constr.	Consent 33
HESPERIA UNIFIED	SAN BERNARDINO	SFP - New Constr.	Consent 33
IRVINE UNIFIED	ORANGE	SFP - New Constr.	Consent 16
IRVINE UNIFIED	ORANGE	SFP - New Constr.	Consent 19
IRVINE UNIFIED	ORANGE	SFP - New Constr.	Consent 33
IRVINE UNIFIED	ORANGE	SFP - New Constr.	Consent 33
KONOCTI UNIFIED	LAKE	SFP - Mod.	Consent 33
LAS LOMITAS ELEMENTARY	SAN MATEO	SFP - Mod.	Consent 33
LAS LOMITAS ELEMENTARY	SAN MATEO	SFP - Mod.	Consent 33
LAS LOMITAS ELEMENTARY	SAN MATEO	SFP - Mod.	Consent 19
LIVERMORE VALLEY JT. UNIFIED	ALAMEDA	SFP - Mod.	Consent 19
LOS ANGELES UNIFIED	LOS ANGELES	SFP - Mod.	Consent 19
LOS ANGELES UNIFIED	LOS ANGELES	SFP - Mod.	Consent 33
LOS ANGELES UNIFIED	LOS ANGELES	SFP - New Constr.	Consent 160
LOS ANGELES UNIFIED	LOS ANGELES	SFP - New Constr.	Consent 166
LOS ANGELES UNIFIED	LOS ANGELES	SFP - New Constr.	Consent 172
LOS ANGELES UNIFIED	LOS ANGELES	SFP - New Constr.	Consent 178
LOS ANGELES UNIFIED	LOS ANGELES	SFP - New Constr.	Consent 184
LOS ANGELES UNIFIED	LOS ANGELES	SFP - New Constr.	Consent 190
LOS ANGELES UNIFIED	LOS ANGELES	SFP - Career Tech	Consent 75
MARTINEZ UNIFIED	CONTRA COSTA	SFP - New Constr.	Consent 33

School District	County	Category	Page No.
MCFARLAND UNIFIED	KERN	SFP - New Constr.	Consent 33
NATOMAS UNIFIED	SACRAMENTO	SFP - Mod.	Consent 33
NATOMAS UNIFIED	SACRAMENTO	SFP - New Constr.	Consent 33
NATOMAS UNIFIED	SACRAMENTO	SFP - Mod.	Consent 33
NATOMAS UNIFIED	SACRAMENTO	SFP - New Constr.	Consent 33
NATOMAS UNIFIED	SACRAMENTO	SFP - Mod.	Consent 16
NATOMAS UNIFIED	SACRAMENTO	SFP - Mod.	Consent 19
PARAMOUNT UNIFIED	LOS ANGELES	SFP - Mod.	Consent 16
PARAMOUNT UNIFIED	LOS ANGELES	SFP - Mod.	Consent 33
POMONA UNIFIED	LOS ANGELES	SFP - Mod.	Consent 33
POMONA UNIFIED	LOS ANGELES	SFP - Mod.	Consent 33
POMONA UNIFIED	LOS ANGELES	SFP - Mod.	Consent 16
POMONA UNIFIED	LOS ANGELES	SFP - Mod.	Consent 19
REEF-SUNSET UNIFIED	KINGS	SFP - Mod.	Consent 33
RIO DELL ELEMENTARY	HUMBOLDT	SFP - New Constr.	Consent 16
RIO ELEMENTARY	VENTURA	SFP - New Constr.	Consent 33
RIVERSIDE CO. OFFICE OF ED.	RIVERSIDE	SFP - Mod.	Consent 16
RIVERSIDE CO. OFFICE OF ED.	RIVERSIDE	SFP - Mod.	Consent 33
RIVERSIDE UNIFIED	RIVERSIDE	SFP - New Constr.	Consent 33
RIVERSIDE UNIFIED	RIVERSIDE	SFP - Mod.	Consent 33
RIVERSIDE UNIFIED	RIVERSIDE	SFP - Mod.	Consent 16
RIVERSIDE UNIFIED	RIVERSIDE	SFP - Mod.	Consent 19
ROSEVILLE JOINT UNION HIGH	PLACER	SFP - New Constr.	Consent 33
ROSEVILLE JOINT UNION HIGH	PLACER	SFP - New Constr.	Consent 19
SAN BERNARDINO CITY UNIFIED	SAN BERNARDINO	SFP - Mod.	Consent 33
SAN BERNARDINO CITY UNIFIED	SAN BERNARDINO	SFP - Mod.	Consent 19
SAN LEANDRO UNIFIED	ALAMEDA	SFP - Mod.	Consent 19
SAN LEANDRO UNIFIED	ALAMEDA	SFP - Mod.	Consent 33
SAN LEANDRO UNIFIED	ALAMEDA	SFP - Mod.	Consent 33
SAN LUIS COASTAL UNIFIED	SAN LUIS OBISPO	SFP - Mod.	Consent 19
SAN LUIS OBISPO CO. OFC. OF ED.	SAN LUIS OBISPO	FDK – Retrofit	Consent 197
SANTA MONICA-MALIBU UNIFIED	LOS ANGELES	SFP - Mod.	Consent 33
TRAVER JOINT ELEMENTARY	TULARE	SFP - Mod.	Consent 33
TURLOCK UNIFIED	STANISLAUS	SFP - New Constr.	Consent 19
TURLOCK UNIFIED	STANISLAUS	SFP - New Constr.	Consent 33

School District	County	Category	Page No.
VISALIA UNIFIED	TULARE	SFP - Mod.	Consent 16
VISALIA UNIFIED	TULARE	SFP - Mod.	Consent 33

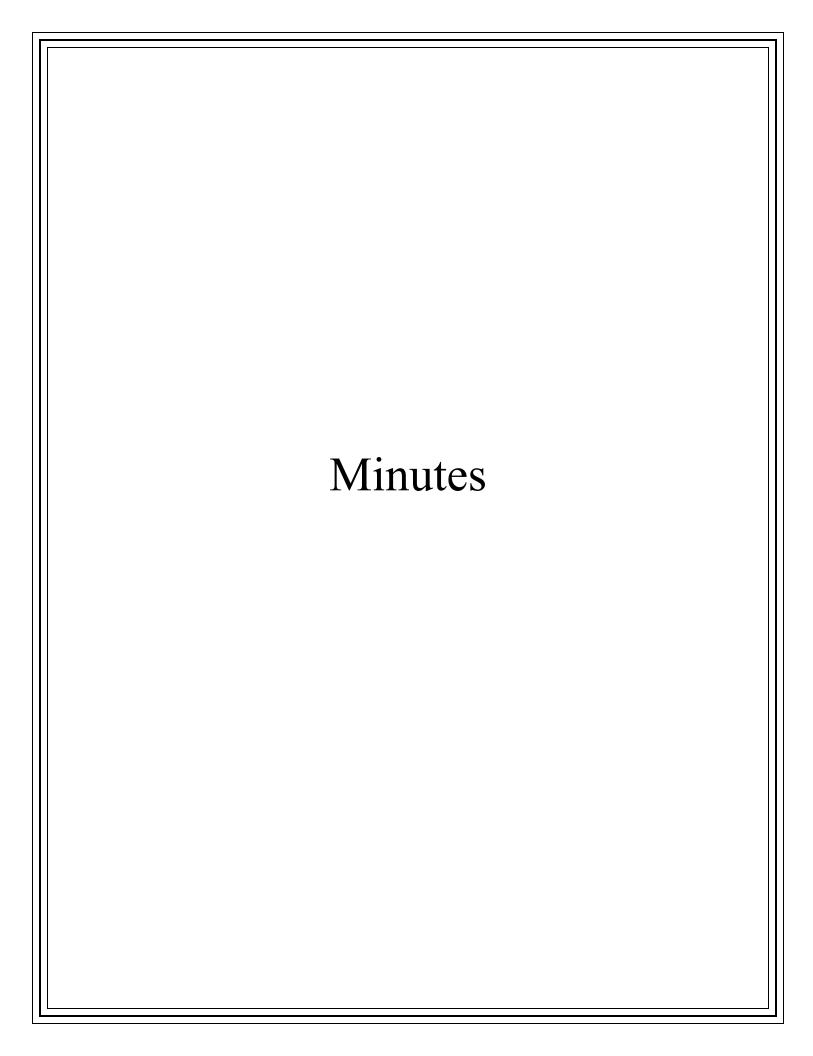
### **OPSC PROGRAM CODES**

### SCHOOL FACILITY PROGRAM (SFP)

- 50 NEW CONSTRUCTION
- 51 FACILITY HARDSHIP NEW CONSTRUCTION
- 52 SFP JOINT-USE
- 53 CRITICALLY OVERCROWDED SCHOOLS
- 54 CHARTER SCHOOL FACILITIES PROGRAM
- 55 CAREER TECH NEW CONSTRUCTION
- 56 OVERCROWDING RELIEF GRANT PROGRAM
- 57 MODERNIZATION
- 58 FACILITY HARDSHIP MODERNIZATION
- 59 CAREER TECH MODERNIZATION

### OTHER PROGRAMS

- 25 STATE RELOCATABLE CLASSROOM PROGRAM
- 34 AIR CONDITIONING AND/OR INSULATION PROGRAM
- 40 DEFERRED MAINTENANCE PROGRAM
- 61 EMERGENCY REPAIR PROGRAM
- 64 -- MEMBER REQUEST
- 70 CALIFORNIA PRESCHOOL, TRANSITIONAL KINDERGARTEN AND FULL-DAY KINDERGARTEN FACILITIES GRANT PROGRAM (NEW CONSTRUCTION)
- 71 CALIFORNIA PRESCHOOL, TRANSITIONAL KINDERGARTEN AND FULL-DAY KINDERGARTEN FACILITIES GRANT PROGRAM (RETROFIT)



# MINUTES State Allocation Board February 28, 2024

Upon notice duly given, the meeting of the State Allocation Board (SAB) was held at the Department of Healthcare Services, located at 1500 Capitol Mall, in the Auditorium, in Sacramento, California on February 28, 2024 at 4:00 p.m.

Mr. Chris Ferguson, the SAB Chair, announced that this meeting was being held in person for anyone who would like to provide public comment in person. This meeting was also conducted by way of Zoom meeting for members of the public participating remotely. The meeting was physically webcast from the Department of Healthcare Services, located at 1500 Capitol Mall, in the Auditorium, in Sacramento.

Members of the SAB were present in order to establish a quorum for the meeting as follows:

- Chris Ferguson, Program Budget Manager, Department of Finance (DOF), designated representative for Joe Stephenshaw, Director, DOF
- Ana Lasso, Director, Department of General Services
- Juan Mireles, Director, School Facilities and Transportation Services Division, California Department of Education, designated representative for Tony Thurmond, Superintendent of Public Instruction
- > Jeremy Smith, Governor's appointee
- Senator Scott Wilk
- Assembly Member Al Muratsuchi
- Assembly Member Laurie Davies

Members of the SAB absent were as follows:

- Senator John Laird
- Senator Josh Newman
- Assembly Member David Alvarez

Representative of the State Allocation Board/Office of Public School Construction (OPSC), was as follows:

Rebecca Kirk, Executive Officer

Representative of the Department of General Services, OPSC, was as follows:

- Rebecca Kirk, Executive Officer
- Michael Watanabe, Deputy Executive Officer

Representative of the Department of General Services, Office of Legal Services, was as follows:

Ephraim Egan, Staff Counsel

With a quorum present, Mr. Ferguson, Chair, called the meeting to order at 4:16 p.m. The Chair announced that the former SAB Chair, Gayle Miller, was departing from state service and that he would serve as the SAB Chair until a permanent designee was appointed by DOF.

#### **PRIOR MINUTES**

A motion was made, and seconded, to approve the January 24, 2024 meeting Minutes. The Chair called for a roll-call vote and the motion carried per the following votes:

MEMBER	AYE	NAY	ABSTAIN	ABSENT
Senator Wilk	X			
Senator Laird				Χ
Senator Newman				Χ
Assembly Member Muratsuchi	X			
<b>Assembly Member Davies</b>	X			
Assembly Member Alvarez				Χ
Juan Mireles	X			
Jeremy Smith			X	
Ana Lasso	X			
Chris Ferguson	X			
Total	6		1	3

Motion:	
Carried	Χ
Failed	

### **DELEGATION OF AUTHORITY**

A motion was made, and seconded, to approve the Delegation of Authority for Rebecca Kirk. This action allows Ms. Kirk the ability to sign contracts authorized by the SAB and file regulations on behalf of the SAB. The Chair called for a roll-call vote and the motion carried per the following votes:

MEMBER	AYE	NAY	ABSTAIN	ABSENT
Senator Wilk	Х			
Senator Laird				X
Senator Newman				X
Assembly Member Muratsuchi	X			
Assembly Member Davies	X			
Assembly Member Alvarez				X
Juan Mireles	X			
Jeremy Smith	X			
Ana Lasso	X			
Chris Ferguson	X			
Total	7			3

N/	lo		n	
IV	ıv	u	••	

Carried	Χ_	
Failed		

#### **EXECUTIVE OFFICER'S STATEMENT**

The Executive Officer informed the SAB of the following:

#### Construction Cost Indices Updates

At its January 24, 2024 meeting, the SAB directed staff to research alternative construction cost indices that could be used for the annual adjustment to School Facility Program (SFP) grants.

#### **EXECUTIVE OFFICER'S STATEMENT (cont.)**

### <u>Construction Cost Indices Updates</u> (cont.)

The SAB requested that its legal counsel provide an opinion on the SAB's ability to make an additional adjustment to SFP grants later in the year, and directed staff to provide updates on these efforts as well as updates related to a potential statewide school facilities bond.

The February 28, 2024 SAB agenda included the requested legal analysis from counsel. In response to the SAB's direction, staff met with stakeholders and have begun to evaluate and compare several indices. An item presenting the results of staff's research will be presented at a future SAB meeting.

#### Statewide School Facilities Bond Update

#### Proposed Legislation

The Governor stated that the Administration expects to enter into negotiations with the Legislature on education facilities bond proposals to reach agreement on a bond proposal to be considered in the November 2024 election. There are two such bond bills pending in the Legislature, and staff will provide updates over the coming months:

- Assembly Bill 247 Education finance: school facilities: Transitional Kindergarten through Community College Public Education Facilities Bond Act of 2024 (Muratsuchi, Fong, Wilson, et al.)
- Senate Bill 28 Education finance: school facilities: Public Preschool, K-12, and College Health and Safety Bond Act of 2024 (Glazer)

#### Processing Timelines and Status of Funds

OPSC has been processing approximately \$1.5 billion in SFP projects annually. If project processing continues at this rate, the currently authorized funding for New Construction and Modernization projects (after Unfunded Approvals) may be exhausted by January 2025.

In the Information section of each Agenda, the list of Applications Received Beyond Bond Authority is published and represents applications received, but not reviewed, by OPSC. As of January 31, 2024, there is approximately \$1.05 billion in requests for New Construction and \$1.84 billion in requests for Modernization on this list.

The Executive Officer indicated that there was a high-level overview of the three levels of developer fees and the conditions under which they could be assessed by school districts, included in the Executive Officer's Statement in the February 28, 2024 SAB Agenda.

#### School Districts Impacted by Recent Storms

OPSC is available to meet with school districts that experienced damage to their school sites as a result of the recent storms and severe flooding. The costs may be beyond what is covered by insurance, the Governor's Office of Emergency Services (CalOES), and the Federal Emergency Management Agency (FEMA). OPSC encourages school districts impacted by the recent storms to reach out to OPSC's Facility Hardship Program Team to discuss potential funding options. More information about the Facility Hardship Program may be found on OPSC's website.

#### **EXECUTIVE OFFICER'S STATEMENT (cont.)**

#### Next Meeting

The next meeting originally scheduled for Wednesday, March 27, 2024, was rescheduled to Wednesday, April 3, 2024. The time and location of the meeting will be determined and announced at a later date. In addition, there will be no meeting held on Wednesday, April 24, 2024.

#### **CONSENT ITEMS**

A motion was made, and seconded, to approve the Consent calendar, with the exception of the grant adjustments to the two Jacoby Creek Elementary School District projects. These projects, on stamped pages 103 and 104 of the Agenda, were withdrawn by OPSC. The Chair called for a roll-call vote and the motion carried per the following votes:

MEMBER	AYE	NAY	ABSTAIN	ABSENT
Senator Wilk	X			
Senator Laird				X
Senator Newman				X
Assembly Member Muratsuchi	X			
Assembly Member Davies	X			
Assembly Member Alvarez				Χ
Juan Mireles	X			
Jeremy Smith	X			
Ana Lasso	X			
Chris Ferguson	X			
Total	7			3

Motion:		
Carried	Χ	
Failed		

#### FINANCIAL REPORTS

The SAB accepted the Financial Reports as presented.

#### REPORTS, DISCUSSION ITEMS, AND INFORMATION ITEMS

Legal Analysis Regarding Adjustments to SFP Grants

The SAB's counsel, Mr. Egan, presented the legal analysis based on the two questions raised at the January 24, 2024 SAB meeting:

- 1. Can the Board adopt an additional adjustment to the SFP grants later in the year, in addition to the adjustment adopted by the Board on January 24, 2024?
- 2. If the Board does adopt an additional adjustment to the SFP grants later in the year, could the Board retroactively apply that additional adjustment to projects previously approved with the adjustment adopted by the Board on January 24, 2024?

He explained in detail his legal opinion that the SAB does not have the ability to adopt an additional adjustment to the SFP grants later in the same year. Mr. Egan further concluded that since the SAB

### REPORTS, DISCUSSION ITEMS, AND INFORMATION ITEMS (cont.)

<u>Legal Analysis Regarding Adjustments to SFP Grants</u> (cont.)

does not have the ability to adopt an additional adjustment to the SFP grants later in the same year, the second question was moot. The SAB accepted the report.

The SAB acknowledged the following reports:

- Local Audits Update Report
- State Allocation Board Three-Month Projected Workload
- State Allocation Board Meeting Dates for the 2024 Calendar Year
- School Facility Program Unfunded List as of January 24, 2024
- School Facility Program Workload List of Applications Received Through January 31, 2024
- California Preschool, Transitional Kindergarten and Full-Day Kindergarten Facilities Grant Program Workload List of Applications Received Through January 31, 2024
- School Facility Program Applications Received Beyond Bond Authority List as of January 31, 2024
- Facility Hardship/Rehabilitation Approvals Without Funding as of January 24, 2024

#### **ADJOURNMENT**

There being no further business to come before the SAB, the Chair adjourned the meeting at 4:39 p.m.



Program	Application No.	School District	County Name
SFP - Mod.	57/61119-00-024	ALAMEDA CITY UNIFIED	ALAMEDA
SFP – Mod.	57/61119-00-000	ALAMEDA CITY UNIFIED	ALAMEDA
SFP – New Constr.	50/61994-00-001	ALVINA ELEMENTARY	FRESNO
SFP – New Constr.	50/61655-00-013	BRENTWOOD UNION	CONTRA COSTA
SFP – New Constr.	50/61655-00-000	BRENTWOOD UNION	CONTRA COSTA
SFP – Mod.	57/61671-00-000	CANYON ELEMENTARY	CONTRA COSTA
SFP – Mod.	57/61671-00-001	CANYON ELEMENTARY	CONTRA COSTA
SFP – Mod.	57/71043-00-017	CERES UNIFIED	STANISLAUS
SFP – Mod.	57/71043-00-018	CERES UNIFIED	STANISLAUS
SFP – Mod.	57/71043-00-000	CERES UNIFIED	STANISLAUS
SFP – New Constr.	50/64378-00-000	CHARTER OAK UNIFIED	LOS ANGELES
SFP – Mod.	57/61424-00-000	CHICO UNIFIED	BUTTE
SFP – Mod.	57/61424-00-010	CHICO UNIFIED	BUTTE
SFP – Mod.	57/67678-00-033	CHINO VALLEY UNIFIED	SAN BERNARDINO
SFP – Mod.	57/67678-00-000	CHINO VALLEY UNIFIED	SAN BERNARDINO
SFP – New Constr.	50/67678-00-000	CHINO VALLEY UNIFIED	SAN BERNARDINO
SFP – Mod.	57/64444-00-021	CULVER CITY UNIFIED	LOS ANGELES
SFP – Mod.	57/64451-00-039	DOWNEY UNIFIED	LOS ANGELES

Program	Application No.	School District	County Name
SFP – Mod.	57/64451-00-000	DOWNEY UNIFIED	LOS ANGELES
SFP – New Constr.	50/68098-00-011	ESCONDIDO UNION ELEMENTARY	SAN DIEGO
SFP – New Constr.	50/70540-00-033	FAIRFIELD-SUISUN UNIFIED	SOLANO
SFP - Mod.	57/66522-00-108	GARDEN GROVE UNIFIED	ORANGE
SFP – Mod.	57/66522-00-109	GARDEN GROVE UNIFIED	ORANGE
SFP – Mod.	57/66522-00-111	GARDEN GROVE UNIFIED	ORANGE
SFP – Mod.	57/66522-00-010	GARDEN GROVE UNIFIED	ORANGE
SFP – Mod.	57/66522-00-000	GARDEN GROVE UNIFIED	ORANGE
FDK – New Constr.	70/66035-00-001	GREENFIELD UNION ELEMENTARY	MONTEREY
SFP – Mod.	57/67082-00-011	HEMET UNIFIED	RIVERSIDE
SFP – Mod.	57/67082-00-000	HEMET UNIFIED	RIVERSIDE
SFP – Mod.	57/64634-00-000	INGLEWOOD UNIFIED	LOS ANGELES
SFP – Mod.	57/64634-00-006	INGLEWOOD UNIFIED	LOS ANGELES
SFP – Mod.	57/64634-00-007	INGLEWOOD UNIFIED	LOS ANGELES
SFP – Mod.	57/64634-00-005	INGLEWOOD UNIFIED	LOS ANGELES
SFP – New Constr.	50/64634-00-000	INGLEWOOD UNIFIED	LOS ANGELES
SFP Mod.	<del>57/62893 00 002</del>	JACOBY CREEK ELEMENTARY	HUMBOLDT Withdrawn

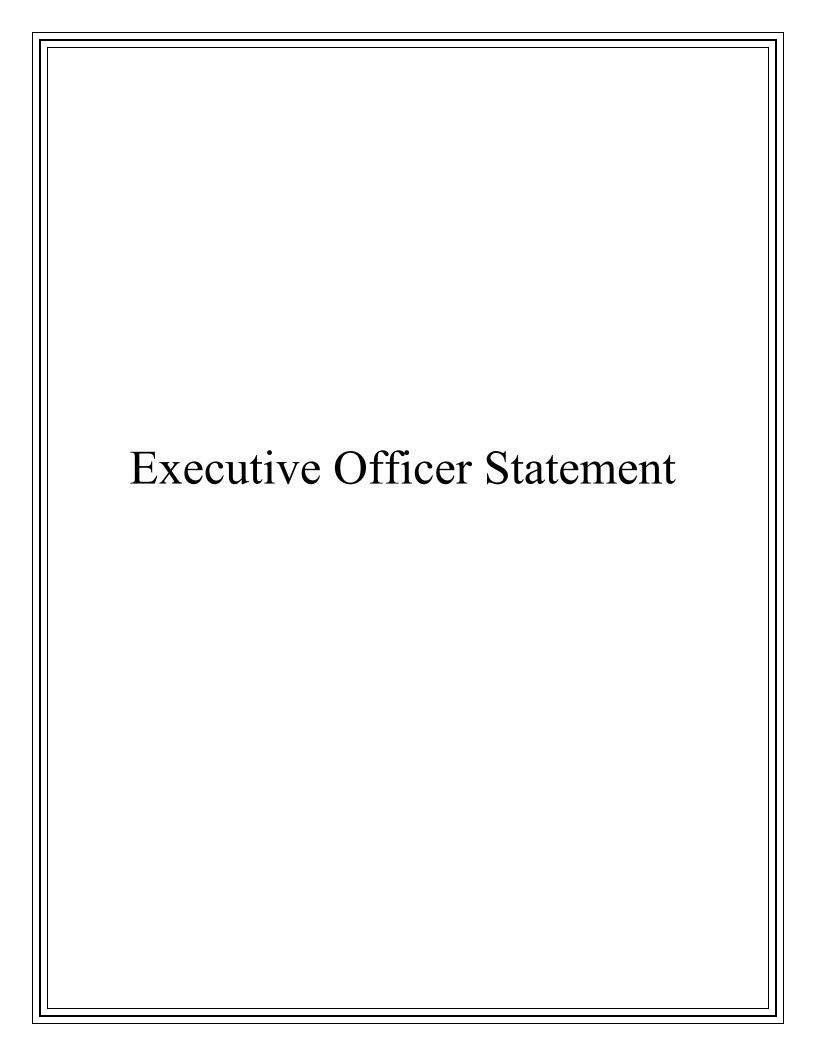
Program	Application No.	School District	County Name
SFP New Constr.	50/62893-00-001	JACOBY CREEK ELEMENTARY	HUMBOLDT Withdrawn
SFP – New Constr.	50/67090-00-018	JURUPA UNIFIED	RIVERSIDE
SFP – Mod.	57/66555-00-005	LAGUNA BEACH UNIFIED	ORANGE
SFP - Mod.	57/66555-00-000	LAGUNA BEACH UNIFIED	ORANGE
SFP – New Constr.	50/66555-00-000	LAGUNA BEACH UNIFIED	ORANGE
SFP – New Constr.	50/75176-00-022	LAKE ELSINORE UNIFIED	RIVERISDE
SFP - Mod.	57/68957-00-000	LAS LOMITAS ELEMENTARY	SAN MATEO
SFP - Mod.	57/71563-00-000	LASSEN VIEW UNION ELEMENTARY	TEHAMA
SFP – New Constr.	50/71563-00-000	LASSEN VIEW UNION ELEMENTARY	TEHAMA
SFP – New Constr.	50/63974-00-006	LEMOORE UNION ELEMENTARY	KINGS
SFP – New Constr.	50/71985-00-005	LIBERTY ELEMENTARY	TULARE
SFP - Mod.	57/61721-00-005	LIBERTY UNION HIGH	CONTRA COSTA
SFP - Mod.	57/71993-00-010	LINDSAY UNIFIED	TULARE
SFP - Mod.	57/71993-00-000	LINDSAY UNIFIED	TULARE
SFP - Mod.	57/68585-00-000	LODI UNIFIED	SAN JOAQUIN
SFP – New Constr.	50/68585-00-000	LODI UNIFIED	SAN JOAQUIN
SFP – Mod.	57/68585-00-017	LODI UNIFIED	SAN JOAQUIN
SFP – New Constr.	50/68585-00-029	LODI UNIFIED	SAN JOAQUIN

Program	Application No.	School District	County Name	
SFP – Mod.	57/68585-00-018	LODI UNIFIED	SAN JOAQUIN	
SFP – Mod.	57/73924-00-020	LOS ALAMITOS UNIFIED	ORANGE	
SFP – Mod.	57/73924-00-000	LOS ALAMITOS UNIFIED	ORANGE	
SFP – Mod.	57/75333-00-012	MANHATTAN BEACH UNIFIED	LOS ANGELES	
SFP – Mod.	57/75333-00-000	MANHATTAN BEACH UNIFIED	LOS ANGELES	
SFP – New Constr.	50/73908-00-000	MCFARLAND UNIFIED	KERN	
SFP – Mod.	57/67116-00-000	MENIFEE UNION ELEMENTARY	RIVERSIDE	
SFP – New Constr.	50/67116-00-018	MENIFEE UNION ELEMENTARY	RIVERSIDE	
SFP – Mod.	57/67116-00-002	MENIFEE UNION ELEMENTARY	RIVERSIDE	
SFP – Mod.	57/75200-00-000	MURRIETA VALLEY UNIFIED	RIVERSIDE	
SFP – New Constr.	50/75200-00-000	MURREITA VALLEY UNIFIED	RIVERSIDE	
SFP – New Constr.	50/75200-00-027	MURRIETA VALLEY UNIFIED	RIVERSIDE	
SFP – Mod.	57/75200-00-012	MURRIETA VALLEY UNIFIED	RIVERSIDE	
SFP – New Constr.	50/70078-00-001	NORTH COW CREEK ELEMENTARY	SHASTA	
SFP – New Constr.	50/65417-02-001	NOVATO UNIFIED	MARIN	
SFP – New Constr.	50/65417-00-000	NOVATO UNIFIED	MARIN	
SFP – Mod.	57/73569-00-000	OCEANSIDE CITY UNIFIED	SAN DIEGO	
SFP – Mod.	57/64907-00-042	POMONA UNIFIED	LOS ANGELES	

Program	Application No.	School District	County Name
SFP – Mod.	57/64907-00-039	POMONA UNIFIED	LOS ANGELES
SFP – Mod.	57/64907-00-038	POMONA UNIFIED	LOS ANGELES
SFP – Mod.	57/64907-00-000	POMONA UNIFIED	LOS ANGELES
SFP – Mod.	57/70110-00-008	REDDING ELEMENTARY	SHASTA
SFP – Mod.	57/69005-00-014	REDWOOD CITY ELEMENTARY	SAN MATEO
SFP – Mod.	57/69005-00-013	REDWOOD CITY ELEMENTARY	SAN MATEO
SFP – Mod.	57/69005-00-016	REDWOOD CITY ELEMENTARY	SAN MATEO
SFP – Mod.	57/69005-00-000	REDWOOD CITY ELEMENTARY	SAN MATEO
SFP – Mod.	57/69005-00-015	REDWOOD CITY ELEMENTARY	SAN MATEO
SFP – Mod.	57/69005-00-012	REDWOOD CITY ELEMENTARY	SAN MATEO
SFP – New Constr.	50/69005-00-000	REDWOOD CITY ELEMENTARY	SAN MATEO
SFP – Mod.	57/73932-00-000	REEF-SUNSET UNIFIED	KINGS
SFP – New Constr.	50/71233-00-002	ROBERTS FERRY UNION ELEMENTARY	STANISLAUS
SFP – Mod.	57/71233-00-002	ROBERTS FERRY UNION ELEMENTARY	STANISLAUS
SFP – Mod.	57/67876-00-000	SAN BERNARDINO CITY UNIFIED	SAN BERNARDINO
SFP – Mod.	57/67876-00-112	SAN BERNARDINO CITY UNIFIED	SAN BERNARDINO
SFP – Mod.	57/68478-00-066	SAN FRANCISCO UNIFIED	SAN FRANCISCO
SFP – Mod.	57/68478-00-000	SAN FRANCISCO UNIFIED	SAN FRANCISCO

Program	Application No.	School District	County Name
SFP – New Constr.	50/68478-00-000	SAN FRANCISCO UNIFIED	SAN FRANCISCO
SFP – Mod.	57/61291-00-000	SAN LEANDRO UNIFIED	ALAMEDA
SFP – Mod.	57/61804-00-045	SAN RAMON VALLEY UNIFIED	CONTRA COSTA
SFP – New Constr.	50/61804-00-000	SAN RAMON VALLEY UNIFIED	CONTRA COSTA
SFP – Mod.	57/76786-00-018	SANTA BARBARA UNIFIED	SANTA BARBARA
SFP – Mod.	57/64980-00-000	SANTA MONICA-MALIBU UNIFIED	LOS ANGELES
SFP – Mod.	57/64980-00-022	SANTA MONICA-MALIBU UNIFIED	LOS ANGELES
SFP – Mod.	57/69062-00-040	SEQUOIA UNION HIGH	SAN MATEO
SFP - Mod.	57/69062-00-041	SEQUOIA UNION HIGH	SAN MATEO
SFP – Mod.	57/63032-00-003	SOUTH BAY UNINO ELEMENTARY	HUMBOLDT
SFP – New Constr.	50/65045-00-011	SULPHUR SPRINGS UNION ELEMENTARY	LOS ANGELES
SFP – New Constr.	50/65045-00-000	SULPHUR SPRINGS UNION ELEMENTARY	LOS ANGELES
SFP – Mod.	57/75192-00-000	TEMECULA VALLEY UNIFIED	RIVERSIDE
SFP – Mod.	57/75192-00-019	TEMECULA VALLEY UNIFIED	RIVERSIDE
SFP – Mod.	57/75499-00-000	TRACY JOINT UNIFIED	SAN JOAQUIN
SFP – Mod.	57/75499-00-013	TRACY JOINT UNIFIED	SAN JOAQUIN
SFP – New Constr.	50/75499-00-021	TRACY JOINT UNIFIED	SAN JOAQUIN
SFP – New Constr.	50/75499-00-000	TRACY JOINT UNIFIED	SAN JOAQUIN

Program	Application No.	School District	County Name
SFP – Mod.	57/72223-00-000	TRAVER JOINT ELEMENTARY	TULARE
SFP – Mod.	57/72231-00-013	TULARE CITY ELEMENTARY	TULARE
SFP – Mod.	57/10546-00-006	TULARE COUNTY OFFICE OF EDUCATION	TULARE
SFP – Mod.	57/75739-00-000	TURLOCK UNIFIED	STANISLAUS
SFP – Mod.	57/75739-00-017	TURLOCK UNIFIED	STANISLAUS
SFP - Charter	54/76505-00-009	TWIN RIVERS UNIFIED	SACRAMENTO
SFP – Mod.	57/70573-00-015	VACAVILLE UNIFIED	SOLANO
SFP – New Constr.	50/70573-00-002	VACAVILLE UNIFIED	SOLANO
SFP – Mod.	57/70573-00-014	VACAVILLE UNIFIED	SOLANO
SFP – Mod.	57/70573-00-000	VACAVILLE UNIFIED	SOLANO
SFP – New Constr.	50/70573-00-000	VACAVILLE UNIFIED	SOLANO
SFP – Mod.	57/61580-00-000	VALLECITO UNION ELEMENTARY	CALAVERAS
SFP - Mod.	57/61580-00-003	VALLECITO UNION ELEMENTARY	CALAVERAS



### EXECUTIVE OFFICER STATEMENT State Allocation Board Meeting, April 3, 2024

### <u>UPCOMING PRIORITY FUNDING ROUND</u>

The State Treasurer's Office opened a bond sale on March 26. The Office of Public School Construction (OPSC) anticipates receiving proceeds of the bond sale. As such, OPSC anticipates presenting projects on the Unfunded List (Lack of AB 55 Loans) at the May State Allocation Board (Board) meeting for Priority Funding apportionments. OPSC will notice the apportionments prior to the May meeting after the State Treasurer's Office provides confirmation to OPSC of the amounts to be received.

### **CONSTRUCTION COST INDICES UPDATES**

At the January 24, 2024 Board meeting, the Board directed staff to research alternative construction cost indices that could be used for the annual adjustment to School Facility Program (SFP) grants and directed staff to provide updates on these efforts as well as updates related to a potential statewide school facilities bond.

In response to the Board's direction for staff to research alternative construction cost indices, staff has continued to meet with stakeholders and research is still underway to evaluate and compare several indices. An item presenting the results of staff's research will be presented at a future Board meeting.

### STATEWIDE SCHOOL FACILITIES BOND UPDATES

#### Proposed Legislation

The Governor has stated that this spring, the Administration expects to enter into negotiations with the Legislature on their education facilities bond proposals to reach agreement on a bond proposal to be considered in the November 2024 election.

Currently, there are two education facilities bond bills pending in the Legislature. Staff continues to monitor these bills and will provide further updates over the coming months.

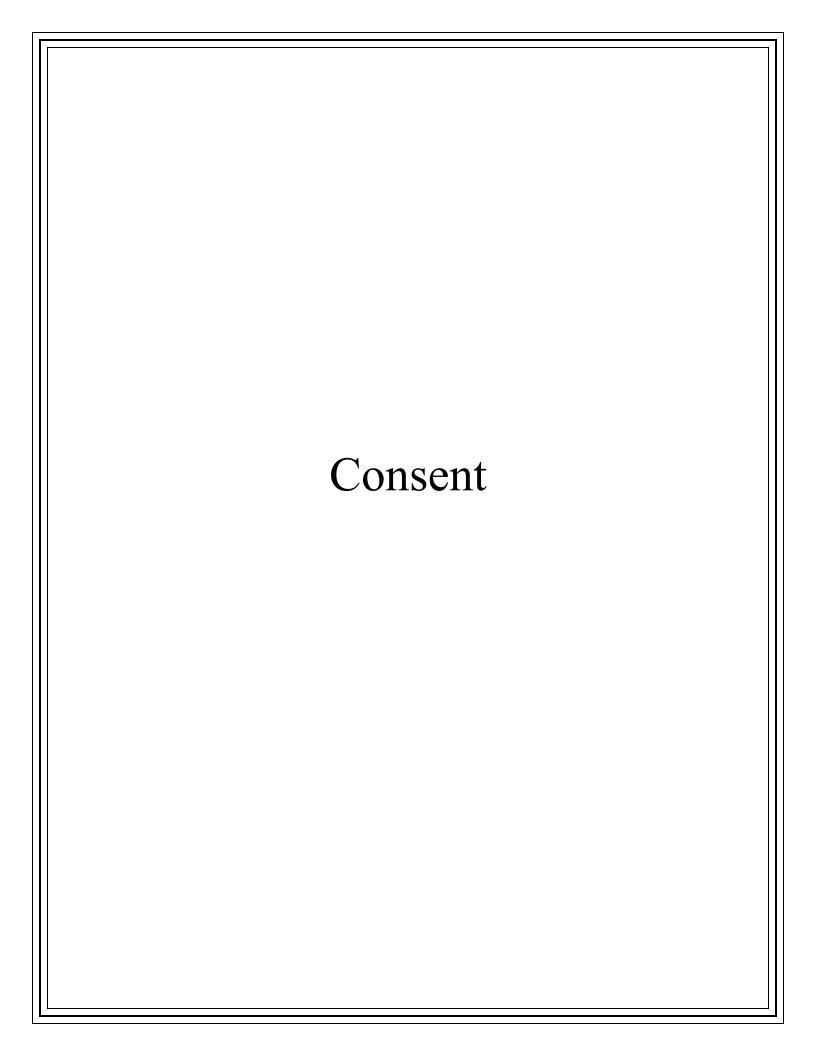
Assembly Bill 247 – Education finance: school facilities: Transitional Kindergarten Through Community College Public Education Facilities Bond Act of 2024 (Muratsuchi, Fong, Wilson, et al.)

Senate Bill 28 – Education finance: school facilities: Public Preschool, K-12, and College Health and Safety Bond Act of 2024 (Glazer)

#### **NEXT MEETING**

There will be no meeting on Wednesday, April 24, 2024. The next meeting is scheduled for Wednesday, May 22, 2024. The time and location of the meeting will be determined and announced at a later date.

This page was intentionally left blank



Resolution: 2024-04-06

### State of California State Allocation Board School Facility Program

This Resolution of the State Allocation Board (hereafter referred to as the "Board") is applicable to the appropriate sections of the Education Code and is described and filed in the office of the Executive Officer and will be made available to all interested parties as the Resolution pertains to the documents attached hereto. Said documents were acted upon by the Board at its meeting on April 3, 2024.

WHEREAS, the Board has previously approved or determined to be approvable a number of projects for construction or modernization eligibility of facilities for school districts and is making apportionments and/or unfunded approvals for the grant amounts for projects that meet the Board's criteria for the apportionment of grants pursuant to Education Code Sections 17072.10, 17078.52, 17078.70, 17079 or 17074.10 or Board Regulations 1859.81.1 or 1859.83;

WHEREAS, Treasury Regulations Section 1.150-2 require the State (on whose behalf the Board is acting) to declare its reasonable intent to provide grant funding to school districts, in accordance with Board policy and law, for costs of the projects with proceeds of State bonds;

#### NOW THEREFORE, BE IT RESOLVED:

- This Resolution is adopted by the Board for the purposes of establishing compliance with Treasury Regulations Section 1.150-2, and this Resolution does not bind the Board to make any additional apportionment, or bind the State to incur any indebtedness.
- 2. The Board anticipates that some or all of the school districts listed on the list of "Projects" referred to in this Resolution will pay certain capital expenditures in connection with some or all of the project costs prior to the issuance of bonds by the State to pay for the grants for the projects. The reimbursement of such costs is consistent with the State's budgetary and financial circumstances, and in accordance with Board policy, as no other funds or accounts of the State have been budgeted or are available to pay the costs of the projects on either a short-term or a long-term basis.
- 3. The Board, acting on behalf of the State, hereby declares that it is the State's official intent to use proceeds of general obligation bonds and/or General Fund proceeds that may become available for such purpose, consistent with the requirements of law that are in effect at the time the funds are available, to provide grants, in accordance with applicable laws and regulations.
- 4. This Resolution shall be continuously available for inspection by the general public during normal business hours at the offices of the Board at 707 3<sup>rd</sup> Street, 4th Floor, West Sacramento, California, commencing within one week after the date of enactment of this Resolution.
- 5. Any eligibility determination does not constitute a commitment of future funding by the Board.

Rebucca Lin

I, the undersigned, duly authorized as the Executive Officer of the State Allocation Board, do hereby certify the foregoing to be true and correct, and that this Resolution was adopted at a meeting of said Board on April 3, 2024 at Sacramento, California.

Rebecca Kirk Executive Officer State Allocation Board

### REPORT OF THE EXECUTIVE OFFICER State Allocation Board Meeting, April 3, 2024

## SCHOOL FACILITY PROGRAM ELIGIBILITY ESTABLISHMENTS

### **PURPOSE OF REPORT**

To present the Districts' requests for School Facility Program (SFP) eligibility approval.

#### **DESCRIPTION**

The school districts shown in the following sections have complied with State Allocation Board (Board) regulations regarding new construction or modernization eligibility determinations for the projects listed.

#### **RECOMMENDATIONS**

- 1. Approve the eligibility determinations for the districts/projects shown on the Attachment.
- 2. Provide that this approval of eligibility determination for the districts/projects listed does not constitute a commitment for future funding by the Board.
- 3. For purposes of any application for funding, provide that the district must comply with all requirements of law and regulations pertaining to the SFP.

# ELIGIBILITY APPROVALS NEW CONSTRUCTION

<u>District</u>	High School	County	<b>Application</b>	<u>Justification</u>	Site Baseline				
	<u>Attendance</u>		<u>Number</u>	<u>Document</u>	<b>Eligibility</b>	<b>Eligibility</b>	<b>Eligibility</b>	<b>Eligibility</b>	<u>Eligibility</u>
	<u>Area</u>		<u>50/</u>	<u>Date</u>	<u>K-6</u>	<u>7-8</u>	<u>9-12</u>	Non-Severe	<u>Severe</u>
Irvine Unified	HSAA 01 -	Orange	73650-01-000	01/03/2024	809	-540	236	-5	119
	Woodbridge	_							
Irvine Unified	HSAA 02 - Irvine	Orange	73650-02-000	01/03/2024	1,359	1,743	664	-50	87
Irvine Unified	HSAA 03 -	Orange	73650-03-000	01/03/2024	1,451	684	576	-46	60
	University								
Irvine Unified	Super HSAA 04 -	Orange	73650-04-000	01/03/2024	11,228	2,874	5,772	-41	231
	Northwood/Portol								
Rio Dell Elem.	District-Wide	Humboldt	63008-00-000	01/11/2024	28	-41	0	6	0

# ELIGIBILITY APPROVALS MODERNIZATION

<u>District</u>	School Name	County	Application Number	Justification Document	Site Baseline Eligibility	Site Baseline Eligibility	Site Baseline Eligibility	Site Baseline Eligibility	Site Baseline Eligibility
			<u>57/</u>	<u>Date</u>	<u>K-6</u>	<u>7-8</u>	<u>9-12</u>	Non Severe	<u>Severe</u>
Desert Sands Unified	Ford (Gerald R.) Elementary	Riverside	67058-00-000	02/07/2024	717	0	0	26	0
Natomas Unified	Bannon Creek Elementary	Sacramento	75283-00-000	01/23/2024	491	0	0	0	17
Paramount Unified	Frank J. Zambon Middle (Aka Orange Avenue)	Los Angeles	64873-00-000	01/10/2024	0	486	0	13	0
Pomona Unified	Vejar Elementary	Los Angeles	64907-00-000	01/18/2024	450	180	0	26	0
Riverside County Office Of Education	Menifee Valley Middle School	Riverside	10330-00-000	02/03/2020	0	0	0	0	22
Riverside Unified	Monroe Elementary	Riverside	67215-00-000	10/14/2016	75	0	0	0	0
Visalia Unified	Hurley Elementar	Tulare	72256-00-000	04/06/2021	570	0	0	0	0

### REPORT OF THE EXECUTIVE OFFICER State Allocation Board Meeting, April 3, 2024

# SCHOOL FACILITY PROGRAM ELIGIBILITY ADJUSTMENTS

### PURPOSE OF REPORT

To adjust the baseline eligibility for new construction and modernization projects under the Leroy F. Greene School Facilities Act of 1998.

#### **DESCRIPTION**

The districts listed on Attachment A have received eligibility approval for new construction. There has been a change in their baseline in accordance with the California Code of Regulations relating to the Leroy F. Greene School Facilities Act of 1998, Section 1859.51.

The districts listed on Attachment B have received eligibility approval for modernization. There has been a change in their baseline in accordance with the California Code of Regulations relating to the Leroy F. Greene School Facilities Act of 1998, Section 1859.61.

### **RECOMMENDATIONS**

- 1. Approve an adjustment to the new construction eligibility baseline determination as shown on Attachment A.
- 2. Approve an adjustment to the modernization eligibility baseline determination as shown on Attachment B.
- 3. Provide that this approval of adjusted eligibility determination does not constitute a commitment for future funding by the State Allocation Board.

### **KEY TO ADJUSTMENTS**

#### **NEW CONSTRUCTION ONLY**

- (a) Reduced by the number of pupils provided grants in a new construction School Facility Program (SFP) project and by the number of pupils that received a Preliminary Apportionment pursuant to Section 1859.140 or a Preliminary Charter School Apportionment pursuant to Regulation Section 1859.162.2.
- (b) Reduced by the number of pupils housed, based on the loading standards pursuant to Ed. Code Section 17071.25(a)(2)(A), in a new construction LPP project funded under the provisions of the LPP pursuant to Regulation Section 1859.12 or 1859.13.
- (c) Reduced by the number of pupils housed in additional classrooms constructed or purchased based on the loading standards, pursuant to Ed. Code Section 17071.25(a)(2)(A), in a modernization SFP project.
- (d) Adjusted as a result of audit findings made pursuant to Regulation Sections 1859.90 and 1859.105.
- (e) Increased/decreased by changes in projected enrollment in subsequent enrollment reporting years, except as provided in (j) below.
- (f) Adjusted as a result of errors or omissions by the district or by the Office of Public School Construction (OPSC).
- (g) Adjusted as result of amendments to the SFP Regulations that affect the eligibility.
- (h) Increased by the number of pupils eligible for grants pursuant to Regulation Section 1859.82.1(b)(4)(A) or 1859.82.2(b)(4)(A).
- (i) Reduced by the number of pupils housed in classrooms provided after the baseline eligibility was determined by the State Allocation Board, with 12 exceptions at Regulation Section 1859.51(i).
- (j) For Small School Districts, following a 3-year period after the district's eligibility was approved by the Board, decreased by any reduction in projected enrollment, and by any increase in pupils in the latest CDE operational grant report per Ed. Code Sec. 42268.
- (k) Adjusted for any changes in classroom inventory as a result of a reorganization election.
- (I) For classroom loading standards adopted by the Board for non-severely and severely disabled individuals with exceptional needs.
- (m) As directed by the SAB due to finding a Material Inaccuracy pursuant to Section 1859.104.1.
- (n) Increased by the number of pupils that received a Preliminary Apportionment that was rescinded pursuant to Section 1859.148 or a Preliminary Charter School Apportionment that was rescinded pursuant to Section 1859.166.
- (o) Adjusted for operational grant changes as determined/provided by the California Department of Education.
- (p) For High School Attendance Area (HSAA) districts with Preliminary Apportionments within the 2002 or 2004 Critically Overcrowded School Facilities Account, adjusted in accordance with Regulation Section 1859.51(p)(1), (2), or (3).
- (q) Adjusted by the difference between the Alternative Enrollment Projection for the current enrollment reporting year and the projected enrollment determined pursuant to Section 1859.42 for the current enrollment reporting year, or by the eligibility remaining from this calculation that can no longer be utilized if the funds made available pursuant to EC Section 17071.75(a)(1)(A) have been exhausted.
- (r) Adjusted per Ed. Code Sec. 17071.75(b)(2) by the number of pupils housed, based on the loading standards per Ed. Code Sec. 17071.25(a)(2)(A), in any classroom(s) where title was relinquished to the School District receiving the transferred classrooms.
- (s) Increased by the capacity of classrooms included in an approved application, with two qualifiers that must be met in Regulation Section 1859.51(s).

### **KEY TO ADJUSTMENTS**

#### MODERNIZATION ONLY

- (a) Reduced by the number of pupils provided grants in a modernization SFP project or CSFP Rehabilitation project at the specific site.
- (b) Reduced by the number of pupils housed, based on the loading standard pursuant to EC Section 17071.25(a)(2), in a modernization LPP project funded under the LPP pursuant to Regulation Section 1859.14 and 1859.15.
- (c) Increased by changes in projected enrollment in subsequent enrollment reporting years.
- (d) (1) Increased for additional facilities not previously modernized with State funds, that become 25 years old, if permanent, or 20 years old, if portable or, (2) as a result of audit findings made pursuant to Regulation Sections 1859.90 and 1859.105.
- (e) Adjusted as a result of errors or omissions by the district or by the OPSC.
- (f) Adjusted as result of amendments to the Subgroup 5.5 Regulations that affect the eligibility.
- (g) For classroom loading standards adopted by the Board for non-severely and severely disabled individuals with exceptional needs.
- (h) As directed by the SAB due to finding a Material Inaccuracy pursuant to Regulation Section 1859.104.1.
- (i) Increased for facilities previously modernized with State funds, which qualify for an additional modernization apportionment pursuant to Regulation Section 1859.78.8.
- (j) Adjusted as a result of the Reconfiguration of an existing high school under the Small High School Program.
- (k) Decreased for facilities that were deemed eligible for modernization pursuant to Regulation Sections 1859.60 and 1859.61(d) and subsequently replaced, or will be replaced under a signed contract for construction or acquisition of facilities, in a project funded by the district without participation from the State.
- (I) Adjusted as a result of replaced eligible portables funded with the Overcrowding Relief Grant, per Ed. Code Section 17079 et seq.
- (m) Adjusted upon Board approval of the local school board resolution acknowledging that the buildings have been removed from K-12 use.

District: <u>Buckeye Union Elementary</u> Attendance Area: <u>District-Wide</u>

County: El Dorado

Application Number: <u>50/61838-00-000</u>

Adj	ustment Type	K-6	7-8	9-12	Non-Severe	Severe
Current Baseline Eligibility		-515	0	0	-65	-21
Adjustment Per This Item	е	-128	-54	0	-11	-15
Adjustment Per This Item	f	398	96	0	45	15
Net Baseline Eligibility	_	-245	42	0	-31	-21

District: **Downey Unified** 

Attendance Area: District-Wide

County: Los Angeles

Application Number: <u>50/64451-00-000</u>

Ad	iustment Type	K-6	<i>7-8</i>	9-12	Non-Severe	Severe
Current Baseline Eligibility		1,520	704	431	1,045	-616
Adjustment Per This Item	е	-787	-93	341	-117	16
Net Baseline Eligibility		733	611	772	928	-600

District: Hemet Unified

Attendance Area: District-Wide

County: Riverside

Application Number: <u>50/67082-00-000</u>

Adj	ustment Type	K-6	7-8	9-12	Non-Severe	Severe
Current Baseline Eligibility		3,677	-512	794	4	291
Adjustment Per This Item	е	-927	-175	-668	138	125
Net Baseline Eligibility	_	2,750	-687	126	142	416

District: <u>Irvine Unified</u>

Attendance Area: HSAA 01 - Woodbridge

County: Orange

Application Number: <u>50/73650-01-000</u>

Adjı	ıstment Type	K-6	7-8	9-12	Non-Severe	Severe
Current Baseline Eligibility		809	-540	236	-5	119
Adjustment Per This Item	f	-263	0	0	0	0
Adjustment Per This Item	f	0	0	-702	0	0
Adjustment Per This Item	f	-25	0	0	0	0
Adjustment Per This Item	f	0	-258	-273	-39	0
Adjustment Per This Item	f	-25	0	0	0	0
Adjustment Per This Item	f	-8	0	0	0	0
Adjustment Per This Item	f	0	0	-324	0	0
Adjustment Per This Item	f	0	0	-27	0	0
Adjustment Per This Item	f	-50	0	0	0	0
Adjustment Per This Item	f	0	0	-54	0	0
Adjustment Per This Item	f	-50	0	0	0	0
Adjustment Per This Item	f	0	0	-81	0	0
Adjustment Per This Item	f	-75	0	0	0	0
Adjustment Per This Item	f	-75	0	0	0	0
Adjustment Per This Item	f	0	0	37	0	0
Net Baseline Eligibility		238	-798	-1,188	-44	119

District: <u>Irvine Unified</u>

Attendance Area: HSAA 02 - Irvine

County: Orange

Application Number: <u>50/73650-02-000</u>

Adju	ustment Type	K-6	7-8	9-12	Non-Severe	Severe
Current Baseline Eligibility		1,359	1,743	664	-50	87
Adjustment Per This Item	f	-175	0	0	0	0
Adjustment Per This Item	f	-575	0	0	0	-36
Adjustment Per This Item	f	0	0	-324	0	0
Adjustment Per This Item	f	-79	0	0	0	0
Adjustment Per This Item	f	-75	0	0	0	0
Adjustment Per This Item	f	0	-135	0	0	0
Adjustment Per This Item	f	-90	0	0	0	0
Adjustment Per This Item	f	0	0	38	0	0
Net Baseline Eligibility	_	365	1,608	378	-50	51

District: <u>Irvine Unified</u>

Attendance Area: HSAA 03 - University

County: Orange

Application Number: <u>50/73650-03-000</u>

Adj	ustment Type	K-6	7-8	9-12	Non-Severe	Severe
Current Baseline Eligibility		1,451	684	576	-46	60
Adjustment Per This Item	f	0	0	38	0	0
Adjustment Per This Item	f	14	-18	0	0	0
Adjustment Per This Item	f	-14	-36	0	0	0
Adjustment Per This Item	f	0	-54	0	0	0
Adjustment Per This Item	f	0	-27	0	0	0
Adjustment Per This Item	f	-46	0	0	0	0
Adjustment Per This Item	f	0	0	-324	0	0
Adjustment Per This Item	f	-260	214	0	-13	0
Adjustment Per This Item	f	0	-322	0	-39	0
Net Baseline Eligibility		1,145	441	290	-98	60

District: <u>Irvine Unified</u>

Attendance Area: <u>Super HSAA 04 - Northwood/Portola</u>

County: Orange

Application Number: <u>50/73650-04-000</u>

Adju	ıstment Type	K-6	7-8	9-12	Non-Severe	Severe
Current Baseline Eligibility		11,228	2,874	5,772	-41	231
Adjustment Per This Item	f	-825	0	0	0	0
Adjustment Per This Item	f	-50	0	0	0	0
Adjustment Per This Item	f	334	-334	0	0	0
Adjustment Per This Item	f	0	0	-189	0	-27
Adjustment Per This Item	f	0	0	-27	0	0
Adjustment Per This Item	f	-625	0	0	0	0
Adjustment Per This Item	f	0	-108	0	0	0
Adjustment Per This Item	f	-75	0	0	0	0
Adjustment Per This Item	f	-414	0	0	-19	0
Adjustment Per This Item	f	0	0	0	-13	0
Adjustment Per This Item	f	0	-783	0	0	-9
Adjustment Per This Item	f	-725	0	0	0	0
Adjustment Per This Item	f	-50	0	0	0	0
Adjustment Per This Item	f	-60	0	0	0	0
Adjustment Per This Item	f	0	0	-2,349	0	-18
Adjustment Per This Item	f	-550	0	0	0	-27
Adjustment Per This Item	f	0	0	0	-13	0
Adjustment Per This Item	f	-450	-351	0	0	-9
Adjustment Per This Item	f	0	-78	0	0	0
Adjustment Per This Item	f	-81	0	0	0	0
Adjustment Per This Item	f	-75	0	0	0	0
Adjustment Per This Item	f	-550	-324	0	0	0
Adjustment Per This Item	f	0	0	0	-26	0
Adjustment Per This Item	f	-625	0	0	0	0
Adjustment Per This Item	f	-90	0	0	0	0
Adjustment Per This Item	f	0	0	76	0	0
Net Baseline Eligibility		6,317	896	3,283	-112	141

District: Roseville Joint Union High

Attendance Area: Woodcreek/Challenge

County: Placer

Application Number: <u>50/66928-01-000</u>

Adjustment Type		K-6	<i>7-</i> 8	9-12	Non-Severe	Severe
Current Baseline Eligibility		0	0	1,532	-24	83
Adjustment Per This Item	е	0	0	644	8	-44
Net Baseline Eligibility		0	0	2,176	-16	39

District: Roseville Joint Union High

Attendance Area: Roseville/Independent/Adelanto

County: Placer

Application Number: <u>50/66928-02-000</u>

Adju	ustment Type	K-6	7-8	9-12	Non-Severe	Severe
Current Baseline Eligibility		0	0	-1,442	-23	15
Adjustment Per This Item	е	0	0	-447	2	-6
Net Baseline Eligibility		0	0	-1,889	-21	9

District: Roseville Joint Union High Attendance Area: Granite Bay

County: Placer

Application Number: <u>50/66928-03-000</u>

Adj	ustment Type	K-6	7-8	9-12	Non-Severe	Severe
Current Baseline Eligibility		0	0	-710	-24	6
Adjustment Per This Item	е	0	0	582	-1	4
Net Baseline Eligibility	_	0	0	-128	-25	10

District: Roseville Joint Union High Attendance Area: Oakmont/Success

County: Placer

Application Number: <u>50/66928-04-000</u>

Adj	ustment Type	K-6	7-8	9-12	Non-Severe	Severe
Current Baseline Eligibility		0	0	-355	-24	28
Adjustment Per This Item	е	0	0	-43	3	-13
Net Baseline Eligibility		0	0	-398	-21	15

District: Roseville Joint Union High

Attendance Area: Antelope

County: Placer

Application Number: <u>50/66928-05-000</u>

Adj	ustment Type	K-6	7-8	9-12	Non-Severe	Severe
Current Baseline Eligibility		0	0	-161	1	-9
Adjustment Per This Item	е	0	0	-309	3	-2
Net Baseline Eligibility		0	0	-470	4	-11

District: <u>Turlock Unified</u> Attendance Area: <u>District-Wide</u>

County: Stanislaus
Application Number: 50/75739-00-000

Adjı	ustment Type	K-6	7-8	9-12	Non-Severe	Severe
Current Baseline Eligibility		1,876	690	420	80	263
Adjustment Per This Item	е	567	-212	17	45	-233
Adjustment Per This Item	f	-1,713	-433	-1,023	-7	-8
Net Baseline Eligibility		730	45	-586	118	22

District: Clovis Unified

School Name: Maple Creek Elementary

County: Fresno

Application Number: <u>57/62117-00-000</u>

Adju	ustment Type	K-6	7-8	9-12	Non-Severe	Severe
Current Baseline Eligibility		175	0	0	0	9
Adjustment Per This Item	d1	522	0	0	0	6
Net Baseline Eligibility	_	697	0	0	0	15

District: Clovis Unified

School Name: Nelson Elementary

County: Fresno

Application Number: <u>57/62117-00-000</u>

Adj	ustment Type	K-6	7-8	9-12	Non-Severe	Severe
Current Baseline Eligibility		0	0	0	0	0
Adjustment Per This Item	d1	0	0	0	0	0
Adjustment Per This Item	d1	0	0	0	0	0
Adjustment Per This Item	С	-86	0	0	0	10
Net Baseline Eligibility		-86	0	0	0	10

District: Desert Sands Unified

School Name: Ford (Gerald R.) Elementary

County: Riverside

Application Number: <u>57/67058-00-000</u>

Adju	ustment Type	K-6	7-8	9-12	Non-Severe	Severe
Current Baseline Eligibility		717	0	0	26	0
Adjustment Per This Item	d1	0	0	0	3	0
Net Baseline Eligibility	_	717	0	0	29	0

District: Downey Unified

School Name: Sussman (Edward A.) Middle (Aka South Middle)

County: Los Angeles

Application Number: <u>57/64451-00-000</u>

Adj	ustment Type	K-6	7-8	9-12	Non-Severe	Severe
Current Baseline Eligibility		0	87	0	-35	8
Adjustment Per This Item	е	0	52	0	11	-8
Adjustment Per This Item	d1	0	172	0	6	0
Net Baseline Eligibility		0	311	0	-18	0

District: Las Lomitas Elementary

School Name: Las Lomitas Elementary

County: San Mateo

Application Number: <u>57/68957-00-000</u>

Adj	ustment Type	K-6	7-8	9-12	Non-Severe	Severe
Current Baseline Eligibility		0	0	0	0	0
Adjustment Per This Item	g	-14	0	0	4	9
Adjustment Per This Item	f	14	0	0	-4	-9
Adjustment Per This Item	С	2	0	0	0	0
Adjustment Per This Item	d1	90	0	0	0	0
Net Baseline Eligibility	_	92	0	0	0	0

District: <u>Livermore Valley Joint Unified</u> School Name: <u>Michell (Joe) Elementary</u>

County: Alameda

Application Number: <u>57/61200-00-000</u>

Adj	ustment Type	K-6	7-8	9-12	Non-Severe	Severe
Current Baseline Eligibility		0	0	0	0	0
Adjustment Per This Item	С	109	0	0	0	0
Adjustment Per This Item	С	29	170	0	22	13
Adjustment Per This Item	С	5	10	0	18	-13
Adjustment Per This Item	С	-120	80	0	-40	39
Adjustment Per This Item	d1	15	0	0	0	0
Net Baseline Eligibility		38	260	0	0	39

District: Los Angeles Unified

School Name: Arroyo Seco Alternative

County: Los Angeles

Application Number: <u>57/64733-00-000</u>

Adju	ustment Type	K-6	7-8	9-12	Non-Severe	Severe
Current Baseline Eligibility		338	8	0	0	0
Adjustment Per This Item	d1	19	10	0	0	0
Net Baseline Eligibility	_	357	18	0	0	0

District: <u>Los Angeles Unified</u> School Name: <u>Bell Senior High</u>

County: Los Angeles

Application Number: <u>57/64733-00-000</u>

Adj	K-6	7-8	9-12	Non-Severe	Severe	
Current Baseline Eligibility		0	0	3,337	94	0
Adjustment Per This Item	е	0	0	54	2	0
Adjustment Per This Item	е	0	0	-58	-2	0
Net Baseline Eligibility	_	0	0	3,333	94	0

District: Los Angeles Unified

School Name: <u>Erwin Street Elementary</u>

County: Los Angeles

Application Number: <u>57/64733-00-000</u>

Adj	K-6	7-8	9-12	Non-Severe	Severe	
Current Baseline Eligibility		228	0	0	2	7
Adjustment Per This Item	е	0	0	0	0	-7
Net Baseline Eligibility		228	0	0	2	0

District: Los Angeles Unified

School Name: O Melveny Elementary

County: Los Angeles

Application Number: <u>57/64733-28-000</u>

Adju	K-6	7-8	9-12	Non-Severe	Severe	
Current Baseline Eligibility		109	0	0	0	0
Adjustment Per This Item	е	8	0	0	0	0
Net Baseline Eligibility		117	0	0	0	0

District: Natomas Unified

School Name: <u>Jefferson Elementary</u>

County: Sacramento

Application Number: <u>57/75283-00-000</u>

Adju	K-6	<i>7-</i> 8	9-12	Non-Severe	Severe	
Current Baseline Eligibility		0	0	0	0	0
Adjustment Per This Item	С	61	151	0	-9	0
Net Baseline Eligibility		61	151	0	-9	0

District: Pomona Unified

School Name: Vejar Elementary

County: Los Angeles

Application Number: <u>57/64907-00-000</u>

Adj	K-6	7-8	9-12	Non-Severe	Severe	
Current Baseline Eligibility		450	180	0	26	0
Adjustment Per This Item	С	0	9	0	19	0
Adjustment Per This Item	d1	250	0	0	0	0
Adjustment Per This Item	С	0	0	0	0	0
Adjustment Per This Item d1		36	8	0	21	0
Net Baseline Eligibility		736	197	0	66	0

District: Riverside Unified

School Name: Monroe Elementary

County: Riverside

Application Number: <u>57/67215-00-000</u>

Adj	K-6	7-8	9-12	Non-Severe	Severe	
Current Baseline Eligibility	Current Baseline Eligibility		0	0	0	0
Adjustment Per This Item	d1	25	0	0	13	0
Adjustment Per This Item	d1	25	0	0	13	0
Adjustment Per This Item	С	0	0	0	0	0
Net Baseline Eligibility		125	0	0	26	0

District: San Bernardino City Unified

School Name: Pacific High County: San Bernardino

Application Number: <u>57/67876-00-000</u>

Adj	K-6	7-8	9-12	Non-Severe	Severe	
Current Baseline Eligibility		0	0	0	0	0
Adjustment Per This Item	d1	0	0	2,047	0	0
Net Baseline Eligibility		0	0	2,047	0	0

District: <u>San Leandro Unified</u> School Name: <u>Garfield Elementary</u>

County: Alameda

Application Number: <u>57/61291-00-000</u>

Adj	Adjustment Type			9-12	Non-Severe	Severe
Current Baseline Eligibility	Current Baseline Eligibility		0	0	4	0
Adjustment Per This Item	е	0	0	0	0	0
Adjustment Per This Item	Adjustment Per This Item d1		0	0	0	0
Net Baseline Eligibility		108	0	0	4	0

District: San Luis Coastal Unified School Name: Bishops Peak County: San Luis Obispo

Application Number: <u>57/68809-00-000</u>

Adj	Adjustment Type			9-12	Non-Severe	Severe
Current Baseline Eligibility		0	0	0	0	0
Adjustment Per This Item	С	86	0	0	0	0
Adjustment Per This Item	d1	0	0	0	0	0
Adjustment Per This Item	g	0	0	0	0	0
Adjustment Per This Item	d1	0	0	0	11	13
Net Baseline Eligibility		86	0	0	11	13

## REPORT OF THE EXECUTIVE OFFICER State Allocation Board Meeting, April 3, 2024

## SCHOOL FACILITY PROGRAM APPORTIONMENTS

## **PURPOSE OF REPORT**

To present to the State Allocation Board (Board) a list of School Facility Program (SFP) applications for Apportionment.

## **DESCRIPTION**

On September 21, 2022, the Board took action, due to the availability of General Fund proceeds, to return to making direct Apportionments while keeping the same benefits of the quick distribution of funds, as the priority funding system, by adopting proposed emergency regulations that revised the fund release deadlines from 18 months to either 180 calendar days for non-financial hardship school districts or 365 calendar days for school districts that qualify for financial hardship. The SFP new construction and modernization projects presented on the Attachment are in date order of a complete application being received by the Office of Public School Construction (OPSC) and are Ready for Apportionment. The list also includes health and safety facility hardship applications for funding that have been processed and are ready for approval regardless of received date.

## <u>AUTHORITY</u>

SFP Regulation Section 1859.90 states:

- "(a) With the exception of an apportionment made pursuant to Sections 1859.81.1(e) or 1859.81.2, apportionments provided through the Priority Funding Process and subject to 1859.90.2, or of an Inactive Apportionment subject to Section 1859.96, the OPSC will release State funds that the Board has apportioned to the district after submittal, by the district, of the Form SAB 50-05 and a Grant Agreement, pursuant to Section 1859.90.4.
- (b) With the exception of an apportionment made for a Type II Joint-Use Project, not part of a qualifying SFP Modernization project, pursuant to Article 12 of these Regulations, a district must submit the Form SAB 50-05 and Grant Agreement, within 180 calendar days of the Apportionment of the SFP grant for the project or within 365 calendar days for Apportionments that include financial hardship assistance. If the district does not submit the Form SAB 50-05 and Grant Agreement within the above specified time, the entire New Construction Adjusted Grant, or Modernization Adjusted Grant or Type I or II, part of a qualifying SFP Modernization, or Joint-Use Project apportionment shall be rescinded without further Board action, and the pupils housed in the project, if applicable, will be

added back to the district's baseline eligibility. The district may refile a new application for the project subject to district eligibility and available State funds at the time of resubmittal.

. . . . "

## **BACKGROUND**

As part of the Governor's approved Budget Act for the 2022-2023 fiscal year, one-time General Fund dollars were appropriated to the Board in the amount of \$1.3 billion for new construction and modernization projects under the SFP, as well as \$1,960.5 million was appropriated from the Governor's approved Budget Act for the 2023-2024 fiscal year. As a result of receiving funding for the SFP that is not contingent on bond sales, the Board was able to return to using an existing regulatory process that allows for Apportionments to be made on a flow basis outside the current Priority Funding process, which is designed to accommodate twice yearly bond sales. Making Apportionments on a flow basis will enable school districts to more quickly and efficiently access much needed cash for construction projects. In order to ensure that cash moves quickly once allocated to school districts, regulations were changed to shorten the deadlines for fund release from 18 months to either 180 calendar days or 365 calendar days for districts that qualify for financial hardship.

School districts must submit the Grant Agreement and a valid *Fund Release Authorization* (Form SAB 50-05) 180 calendar days from Board approval for non-financial hardship projects and 365 calendar days from Board approval for financial hardship projects.

## **RECOMMENDATIONS**

- 1. Approve the SFP applications as presented on the Attachment.
- Specify that the projects are subject to the fund release deadlines as outlined in SFP Regulation Section 1859.90.

## ATTACHMENT School Facility Program Apportionments State Allocation Board Meeting, April 3, 2024

County	District	School Site	Application Number	Received Date	Grant Amount
ORANGE	IRVINE UNIFIED	HERITAGE FIELD K-8	50/73650-04-001	2/20/2020	\$53,094,937.84
STANISLAUS	TURLOCK UNIFIED	TURLOCK HIGH	50/75739-00-006	12/1/2020	\$3,317,371.00
RIVERSIDE	HEMET UNIFIED	WINCHESTER ELEMENTARY	50/67082-00-017	1/11/2021	\$4,411,153.00
LOS ANGELES	POMONA UNIFIED	DECKER ELEMENTARY	57/64907-00-040	2/2/2021	\$827,279.00
LOS ANGELES	POMONA UNIFIED	VEJAR ELEMENTARY	57/64907-00-041	2/8/2021	\$2,388,789.00
TULARE	TRAVER JOINT ELEMENTARY	TRAVER ELEMENTARY	57/72223-00-002	2/9/2021	\$1,745,008.67
LOS ANGELES	SANTA MONICA-MALIBU UNIFIED	MUIR (JOHN) ELEMENTARY	57/64980-00-021	2/27/2021	\$3,819,521.00
PLACER	ROSEVILLE JOINT UNION HIGH	WEST PARK HIGH (AKA NEW HIGH SCHOOL #6)	50/66928-01-002	3/23/2021	\$26,428,267.00
SAN BERNARDINO	SAN BERNARDINO CITY UNIFIED	PACIFIC HIGH	57/67876-00-113	3/23/2021	\$18,646,979.00
LOS ANGELES	DOWNEY UNIFIED	GRIFFITHS MIDDLE	50/64451-00-018	3/25/2021	\$8,327,667.00
SACRAMENTO	NATOMAS UNIFIED	BANNON CREEK ELEMENTARY	50/75283-00-026	3/26/2021	\$2,071,242.00
SACRAMENTO	NATOMAS UNIFIED	JEFFERSON ELEMENTARY	50/75283-00-027	3/26/2021	\$8,459,974.00
SACRAMENTO	NATOMAS UNIFIED	BANNON CREEK ELEMENTARY	57/75283-00-006	3/26/2021	\$1,867,915.00
SACRAMENTO	NATOMAS UNIFIED	JEFFERSON ELEMENTARY	57/75283-00-007	3/26/2021	\$816,567.00
LOS ANGELES	PARAMOUNT UNIFIED	FRANK J. ZAMBONI MIDDLE (AKA ORANGE AVENUE)	57/64873-00-013	3/30/2021	\$4,170,613.00
SAN BERNARDINO	HESPERIA UNIFIED	JOSHUA CIRCLE ELEMENTARY	50/75044-00-037	3/31/2021	\$894,792.00
SAN BERNARDINO	HESPERIA UNIFIED	KRYSTAL SCHOOL OF SCIENCE, MATH & TECHNOLOGY	50/75044-00-038	3/31/2021	\$909,822.00
KINGS	REEF-SUNSET UNIFIED	AVENAL ELEMENTARY	57/73932-00-014	3/31/2021	\$4,492,717.00
RIVERSIDE	RIVERSIDE UNIFIED	MONROE ELEMENTARY	50/67215-00-040	4/1/2021	\$3,395,083.00
RIVERSIDE	RIVERSIDE COUNTY OFFICE OF EDUCATION	MENIFEE VALLEY MIDDLE	57/10330-00-001	4/1/2021	\$501,150.00
VENTURA	RIO ELEMENTARY	RIO DEL SOL	50/72561-00-007	4/2/2021	\$5,383,620.00
RIVERSIDE	RIVERSIDE UNIFIED	MONROE ELEMENTARY	57/67215-00-048	4/2/2021	\$1,193,111.00
SAN MATEO	LAS LOMITAS ELEMENTARY	LA ENTRADA MIDDLE	57/68957-00-003	4/6/2021	\$2,384,544.00
SAN MATEO	LAS LOMITAS ELEMENTARY	LAS LOMITAS ELEMENTARY	57/68957-00-004	4/6/2021	\$1,066,098.00
TULARE	VISALIA UNIFIED	HURLEY ELEMENTARY	57/72256-00-032	4/6/2021	\$2,807,266.00
FRESNO	CLOVIS UNIFIED	NELSON ELEMENTARY	57/62117-00-064	4/7/2021	\$225,457.00
ORANGE	IRVINE UNIFIED	TURTLE ROCK ELEMENTARY	50/73650-03-001	4/7/2021	\$1,776,256.00
LAKE	KONOCTI UNIFIED	LOWER LAKE HIGH	57/64022-00-015	4/13/2021	\$1,031,804.00
LOS ANGELES	LOS ANGELES UNIFIED	BLYTHE STREET ELEMENTARY	57/64733-00-732	4/16/2021	\$1,776,191.00
KERN	MCFARLAND UNIFIED	MCFARLAND HIGH	50/73908-00-011	4/16/2021	\$2,606,986.00
EL DORADO	BUCKEYE UNION ELEMENTARY	VALLEY VIEW ELEMENTARY	50/61838-00-009	5/5/2021	\$418,451.00
ALAMEDA	SAN LEANDRO UNIFIED	GARFIELD ELEMENTARY	57/61291-00-022	5/6/2021	\$1,026,112.00
ALAMEDA	SAN LEANDRO UNIFIED	WILSON ELEMENTARY	57/61291-00-023	5/6/2021	\$1,249,569.00
RIVERSIDE	DESERT SANDS UNIFIED	FORD (GERALD R.) ELEMENTARY	57/67058-00-023	5/10/2021	\$5,195,739.00
CONTRA COSTA	MARTINEZ UNIFIED	LAS JUNTAS ELEMENTARY	50/61739-00-005	5/10/2021	\$4,404,010.00

Program		Amount (in Dollars)
	New Construction	\$125,899,631.84
	Modernization	\$57,232,429.67
	Total	\$183,132,061.51

 Applicant:
 Irvine Unified
 PTN:
 73650 - 250

 Application No:
 50/73650-04-001
 County:
 Orange

School Name: Heritage Field K-8 Filing Basis: Super HSAA 04 - Northwood/Portola

## HISTORY OF PROJECT FUNDING

						State
	Fund	Proposition	Previously		Authorized	Apportionment
	Code		<b>Authorized</b>		This Action	<b>This Action</b>
State Share						
NC/Add. Grant	001-2324	GF	\$	\$	53,094,937.84 \$	53,094,937.84
<b>Applicant Share</b>						
<b>District Contribution</b>					53,094,937.84	
Total			\$ 0	.00 \$	106,189,875.68 \$	53,094,937.84
Funding Source:	Ganaral Fund	c 2022/2024				

Funding Source: General Funds 2023/2024

	rai Funds 2023/2024				
APPLICATION	DATA	PROGRAM GRANT DATA			
Type of Project:	Elementary School	2% of Appraised or Actual Value	\$	1,249,000.00	
Pupils Assigned:	<b>K-6</b> : 600	Automatic Sprinkler System	\$	288,540.00	
	<b>7-8:</b> 270	Base Grant	\$	16,358,286.00	
	Severe: 54	DTSC Fees	\$	11,644.84	
Number of Classrooms:	41	Fire Detection	\$	22,416.00	
Addition to Existing Site:	No	General Site	\$	979,448.00	
Master Plan Acres:	20.5	NC Site Acquisition	\$	31,225,000.00	
Recommended Acres:	16.5	Off Site	\$	136,610.00	
Proposed Acres:	13.36	Service Site Development	\$	2,426,194.00	
Therapy/Other Area	579.0 Sq. Ft	Therapy/Other Area	\$	149,961.00	
Therapy/Toilet Area	332.0 Sq. Ft	Therapy/Toilet Area	\$	154,048.00	
		Utilities	\$	93,790.00	
		Total State Share (50%)		53,094,937.84	
		Applicant Share (50%)		53,094,937.84	
		Total Project Cost	\$	106,189,875.68	

## STIPULATED TERMS & NEXT STEPS

A valid Fund Release Authorization (Form SAB 50-05) must be signed by the designated District Representative and must be received by the Office of Public School Construction prior to 11:59 p.m. within 180 calendar days of SAB approval of the Apportionment for this project. The form may be submitted electronically via OPSC Online or via email to OPSCApplicationReviewTeam@dgs.ca.gov.

The Applicant shall ensure that it is in compliance with all applicable laws, regulations and certifications it made on the program forms.

The Applicant is required to submit a signed Grant Agreement for the project prior to or concurrent with a valid Fund Release Authorization (Form SAB 50-05). Failure to submit an executed Grant Agreement and valid Form SAB 50-05 prior to the deadline shall result in the Apportionment being rescinded without further board action.

The Applicant is responsible for ensuring that the project is compliant with Prevailing Wage Monitoring and/or Labor Compliance Program requirements at the time construction contracts are executed and/or construction commenced.

STATE ALLOCATION BOARD APPROVAL \* \* \*

APPLICANT DATA	
----------------	--

Applicant:Turlock UnifiedPTN:75739 - 72Application No:50/75739-00-006County:StanislausSchool Name:Turlock HighFiling Basis:District-wide

## HISTORY OF PROJECT FUNDING

						State
	Fund	Proposition	Previously		Authorized	<b>Apportionment</b>
	Code		Authorized		This Action	This Action
State Share						
NC/Add. Grant	001-2324	GF	\$	\$	3,317,371.00 \$	3,317,371.00
<b>Applicant Share</b>						
<b>District Contribution</b>					3,317,371.00	
Total			\$	0.00 \$	6,634,742.00 \$	3,317,371.00
F!! C						

Funding Source: General Funds 2023/2024

APPLICATION DA	ΤΑ	PROGRAM G	PROGRAM GRANT DATA			
Type of Project:	High School	Automatic Sprinkler System	\$	42,768.00		
Pupils Assigned:	<b>K-6</b> : 162	Base Grant	\$	2,554,740.00		
Number of Classrooms:	6	Fire Detection	\$	3,078.00		
Addition to Existing Site:	No	Off Site	\$	71,407.00		
Use of Grants 1859.77.3(a):	No	Service Site Development	\$	623,683.00		
Use of Grants 1859.77.3(b):	Yes	Utilities	\$	21,695.00		
Master Plan Acres:	63.4	Total State Share (50%)		3,317,371.00		
Recommended Acres:	63.4	Applicant Share (50%)		3,317,371.00		
Existing Acres:	39.97	Total Project Cost	\$	6,634,742.00		

## STIPULATED TERMS & NEXT STEPS

A valid Fund Release Authorization (Form SAB 50-05) must be signed by the designated District Representative and must be received by the Office of Public School Construction prior to 11:59 p.m. within 180 calendar days of SAB approval of the Apportionment for this project. The form may be submitted electronically via OPSC Online or via email to OPSCApplicationReviewTeam@dgs.ca.gov.

The Applicant shall ensure that it is in compliance with all applicable laws, regulations and certifications it made on the program forms.

The Applicant is required to submit a signed Grant Agreement for the project prior to or concurrent with a valid Fund Release Authorization (Form SAB 50-05). Failure to submit an executed Grant Agreement and valid Form SAB 50-05 prior to the deadline shall result in the Apportionment being rescinded without further board action.

_		-			
ΛО	PΙ	$1 \sim \Lambda$	NΤ	DV.	ТΛ

Applicant:Hemet UnifiedPTN:67082 - 182Application No:50/67082-00-017County:RiversideSchool Name:Winchester ElementaryFiling Basis:District-wide

		HISTORY	OF P	ROJECT FUNDING	G			
	Fund Code	Proposition		Previously Authorized		Authorized This Action	State Apportionment This Action	
State Share								
NC/Add. Grant	001-2324	GF	\$		\$	4,411,153.00 \$	4,411,153.00	
Applicant Share								
<b>District Contribution</b>						4,411,153.00		
Total			\$	0	.00 \$	8,822,306.00 \$	4,411,153.00	
F				•			·	

Funding Source: General Funds 2023/2024

APPLICATION	DATA	PROGRAM G	GRAM GRANT DATA			
Type of Project:	Elementary School	Automatic Sprinkler System	\$	52,800.00		
Pupils Assigned:	<b>K-6:</b> 200	Base Grant	\$	3,154,000.00		
Number of Classrooms:	8	Fire Detection	\$	3,800.00		
Addition to Existing Site:	No	Off Site	\$	36,213.00		
Master Plan Acres:	11.1	Service Site Development	\$	1,038,180.00		
Recommended Acres:	11.1	Small Size Project	\$	126,160.00		
Existing Acres:	9.77	Total State Share (50%)		4,411,153.00		
Proposed Acres:	0.0	Applicant Share (50%)		4,411,153.00		
		Total Project Cost	\$	8,822,306.00		

#### STIPULATED TERMS & NEXT STEPS

A valid Fund Release Authorization (Form SAB 50-05) must be signed by the designated District Representative and must be received by the Office of Public School Construction prior to 11:59 p.m. within 180 calendar days of SAB approval of the Apportionment for this project. The form may be submitted electronically via OPSC Online or via email to OPSCApplicationReviewTeam@dgs.ca.gov.

The Applicant shall ensure that it is in compliance with all applicable laws, regulations and certifications it made on the program forms.

The Applicant is required to submit a signed Grant Agreement for the project prior to or concurrent with a valid Fund Release Authorization (Form SAB 50-05). Failure to submit an executed Grant Agreement and valid Form SAB 50-05 prior to the deadline shall result in the Apportionment being rescinded without further board action.

**School Name:** 

A DDI	<b>ICANT</b>	DATA
APPL	ILAN I	DAIA

 Applicant:
 Pomona Unified
 PTN:
 64907 - 207

 Application No:
 57/64907-00-040
 County:
 Los Angeles

HISTORY OF PROJECT FUNDING

						State
	Fund	Proposition		Previously	Authorized	<b>Apportionment</b>
	Code			Authorized	This Action	This Action
State Share						
Mod/Add. Grant	001-2324	GF	\$	\$	827,279.00 \$	827,279.00
<b>Applicant Share</b>						
<b>District Contribution</b>					551,519.33	
Total			\$ _	0.00 \$	1,378,798.33 \$	827,279.00
E	0	000/0004	_			

Funding Source: General Funds 2023/2024

**Decker Elementary** 

APPLICATION D	ATA		PROGRAM GRANT DATA		
Type of Project:	t: Elementary School Accessibility Fire Grant		entary School Accessibility Fire Grant \$		21,581.00
Pupils Assigned Under 50 Yrs:	K-6:	73	Base Grant - Under 50Yr	\$	719,373.00
Non	-Severe:	7	Small Size Project	\$	86,325.00
	Severe:	10	Total State Share (60%)		827,279.00
			Applicant Share (40%)		551,519.33
			Total Project Cost	\$	1,378,798.33

Recommended Acres: 9.5
Existing Acres: 9.8

## STIPULATED TERMS & NEXT STEPS

A valid Fund Release Authorization (Form SAB 50-05) must be signed by the designated District Representative and must be received by the Office of Public School Construction prior to 11:59 p.m. within 180 calendar days of SAB approval of the Apportionment for this project. The form may be submitted electronically via OPSC Online or via email to OPSCApplicationReviewTeam@dgs.ca.gov.

The Applicant shall ensure that it is in compliance with all applicable laws, regulations and certifications it made on the program forms.

The Applicant is required to submit a signed Grant Agreement for the project prior to or concurrent with a valid Fund Release Authorization (Form SAB 50-05). Failure to submit an executed Grant Agreement and valid Form SAB 50-05 prior to the deadline shall result in the Apportionment being rescinded without further board action.

ΔPDI	ICANT	DATA

Applicant:Pomona UnifiedPTN:64907 - 224Application No:57/64907-00-041County:Los AngelesSchool Name:Vejar Elementary

HISTORY OF PROJECT FUNDING	CT FUNDING	PROJECT	HISTORY O
----------------------------	------------	---------	-----------

	Fund Code	Proposition	Previously Authorized	Authorized This Action	State Apportionment This Action
State Share					
Mod/Add. Grant	001-2324	GF	\$ \$	2,388,789.00 \$	2,388,789.00
<b>Applicant Share</b>					
<b>District Contribution</b>				1,592,526.00	
Total			\$ 0.00 \$	3,981,315.00 \$	2,388,789.00
Funding Source:	General Funds 20	023/2024			
APP	LICATION DATA		PRO	GRAM GRANT DATA	A
	Fi	, , ,	 		50, 450, 00

APPLICATION DATA			PROGRAM GRANT DATA				
Type of Project:	Eleme	ntary School	Accessibility Fire Grant	\$	59,450.00		
Pupils Assigned Under 50 Yrs:	K-6:	330	Base Grant - Under 50Yr	\$	1,981,650.00		
			Urban / Security / Impacted Site	\$	347,689.00		
			Total State Share (60%)		2,388,789.00		
			Applicant Share (40%)		1,592,526.00		
Recommended Acres:		19.1	Total Project Cost	\$	3,981,315.00		
Existing Acres:		10.0					

## STIPULATED TERMS & NEXT STEPS

A valid Fund Release Authorization (Form SAB 50-05) must be signed by the designated District Representative and must be received by the Office of Public School Construction prior to 11:59 p.m. within 180 calendar days of SAB approval of the Apportionment for this project. The form may be submitted electronically via OPSC Online or via email to OPSCApplicationReviewTeam@dgs.ca.gov.

The Applicant shall ensure that it is in compliance with all applicable laws, regulations and certifications it made on the program forms.

The Applicant is required to submit a signed Grant Agreement for the project prior to or concurrent with a valid Fund Release Authorization (Form SAB 50-05). Failure to submit an executed Grant Agreement and valid Form SAB 50-05 prior to the deadline shall result in the Apportionment being rescinded without further board action.

Applicant:Traver Joint ElementaryPTN:72223 - 5Application No:57/72223-00-002County:TulareSchool Name:Traver Elementary

#### HISTORY OF PROJECT FUNDING

	Fund Code	Proposition		Previously Authorized	Authorized This Action	State Apportionment This Action
State Share						
Mod/Add. Grant	001-2324	GF		\$	1,057,470.00 \$	1,057,470.00
Mod Design Grant	051-570	51	\$	115,489.00		
<b>Applicant Share</b>						
<b>District Contribution</b>				1,015.00	18,457.00	
Financial Hardship	001-2324	GF			687,538.67	687,538.67
Financial Hardship	051-570	51		75,977.00		
Total			\$ _	192,481.00 \$	1,763,465.67 \$	1,745,008.67

Funding Sources: Proposition 51 Bonds/2016-Nov.; General Funds 2023/2024

APPLICATION DATA			PROGRAM GRANT DATA			
Type of Project:	Eleme	ntary School	Accessibility Fire Grant	\$	31,791.00	
Pupils Assigned Under 50 Yrs:	K-6:	131	Base Grant - Under 50Yr	\$	1,059,705.00	
	7-8:	43	Fire Detection	\$	33,930.00	
			Project Assistance	\$	5,145.00	
			Small Size Project	\$	42,388.00	
			Total State Share (60%)		1,172,959.00	
Recommended Acres:		7.1	Applicant Share (40%)		782,987.67	
Existing Acres:		14.8	Total Project Cost	\$	1,955,946.67	

## STIPULATED TERMS & NEXT STEPS

A valid Fund Release Authorization (Form SAB 50-05) must be signed by the designated District Representative and must be received by the Office of Public School Construction prior to 11:59 p.m. within 365 calendar days of SAB approval of the Apportionment for this project. The form may be submitted electronically via OPSC Online or via email to OPSCApplicationReviewTeam@dgs.ca.gov.

The Applicant shall ensure that it is in compliance with all applicable laws, regulations and certifications it made on the program forms.

The Applicant is required to submit a signed Grant Agreement for the project prior to or concurrent with a valid Fund Release Authorization (Form SAB 50-05). Failure to submit an executed Grant Agreement and valid Form SAB 50-05 prior to the deadline shall result in the Apportionment being rescinded without further board action.

The Applicant is responsible for ensuring that the project is compliant with Prevailing Wage Monitoring and/or Labor Compliance Program requirements at the time construction contracts are executed and/or construction commenced.

On 12/09/2019, the Board approved a design Apportionment for the District for 133 pupil grants at the K-6 grade level and 31 pupil grants at the 7-8 grade level. With this item, the District is decreasing its request to 131 pupil grants at the K-6 grade level and increasing its request to 43 pupil grants at the 7-8 grade level, and the District's Modernization baseline eligibility will be adjusted by an increase of 2 pupil grants at the K-6 grade level and a decrease of -12 pupil grants at the 7-8 grade level upon approval by the Board.

The Applicant qualifies for financial hardship pursuant to School Facility Program Regulation Section 1859.81(c)(4). The Applicant's total bonding capacity as of January 30, 2024 is \$5 million or less.

Santa Monica-Malibu Unified PTN: Applicant:

64980 - 111 57/64980-00-021 **Application No:** County: Los Angeles

**School Name:** Muir (John) Elementary

### HISTORY OF PROJECT FUNDING

	Fund Code	Proposition		Previously Authorized		Authorized This Action	State Apportionment This Action
State Share							
Mod/Add. Grant	001-2324	GF	\$	\$	5	3,819,521.00 \$	3,819,521.00
<b>Applicant Share</b>							
<b>District Contribution</b>						2,546,347.33	
Total			\$ _	0.00 \$	<u> </u>	6,365,868.33 \$	3,819,521.00
Funding Source:	Gonoral Funds 20	022/2024	_				

Funding Source: General Funds 2023/2024

APPLICATION DATA			PROGRAM GRANT DATA			
Type of Project:	Eleme	ntary School	Accessibility Fire Grant	\$	94,407.00	
Pupils Assigned Under 50 Yrs:	K-6:	434	Base Grant - Under 50Yr	\$	3,146,888.00	
	7-8:	52	Fire Detection	\$	100,677.00	
	Severe:	11	Urban / Security / Impacted Site	\$	477,549.00	
			Total State Share (60%)		3,819,521.00	
			Applicant Share (40%)		2,546,347.33	
			Total Project Cost	\$	6,365,868.33	

**Recommended Acres:** 9.5 **Existing Acres:** 5.65

#### STIPULATED TERMS & NEXT STEPS

A valid Fund Release Authorization (Form SAB 50-05) must be signed by the designated District Representative and must be received by the Office of Public School Construction prior to 11:59 p.m. within 180 calendar days of SAB approval of the Apportionment for this project. The form may be submitted electronically via OPSC Online or via email to OPSCApplicationReviewTeam@dgs.ca.gov.

The Applicant shall ensure that it is in compliance with all applicable laws, regulations and certifications it made on the program forms.

The Applicant is required to submit a signed Grant Agreement for the project prior to or concurrent with a valid Fund Release Authorization (Form SAB 50-05). Failure to submit an executed Grant Agreement and valid Form SAB 50-05 prior to the deadline shall result in the Apportionment being rescinded without further board action.

Applicant:Roseville Joint Union HighPTN:66928 - 162Application No:50/66928-01-002County:Placer

School Name: West Park High (Aka Filing Basis: Woodcreek/Challenge

New High School #6)

#### HISTORY OF PROJECT FUNDING

	Fund Code	Proposition	1	Previously Authorized		Authorized This Action	State Apportionment This Action
State Share							
NC/Add. Grant	001-2324	GF	\$		\$	26,428,267.00 \$	26,428,267.00
<b>Applicant Share</b>							
<b>District Contribution</b>						26,428,267.00	
Total			\$	C	0.00 \$	52,856,534.00 \$	26,428,267.00
Funding Courses	C	I- 2022/2024					

Funding Source: General Funds 2023/2024

APPLICATION DA	ATA .	PROGRAM G	RANT DATA	
Type of Project:	High School	Automatic Sprinkler System	\$	370,818.00
Pupils Assigned:		Base Grant	\$	24,066,882.00
	<b>9-12:</b> 1134	Fire Detection	\$	47,628.00
Number of Classrooms:	42	Service Site Development	\$	1,749,207.00
Addition to Existing Site:	No	Utilities	\$	193,732.00
Master Plan Acres:	60.8	Total State Share (50%)		26,428,267.00
Recommended Acres:	54.7	Applicant Share (50%)		26,428,267.00
Existing Acres:	52.86	Total Project Cost	\$	52,856,534.00

## STIPULATED TERMS & NEXT STEPS

A valid Fund Release Authorization (Form SAB 50-05) must be signed by the designated District Representative and must be received by the Office of Public School Construction prior to 11:59 p.m. within 180 calendar days of SAB approval of the Apportionment for this project. The form may be submitted electronically via OPSC Online or via email to OPSCApplicationReviewTeam@dgs.ca.gov.

The Applicant shall ensure that it is in compliance with all applicable laws, regulations and certifications it made on the program forms.

The Applicant is required to submit a signed Grant Agreement for the project prior to or concurrent with a valid Fund Release Authorization (Form SAB 50-05). Failure to submit an executed Grant Agreement and valid Form SAB 50-05 prior to the deadline shall result in the Apportionment being rescinded without further board action.

V DDI	IC A NIT	
APPL	ICANT	DAIA

San Bernardino City Unified PTN: 67876 - 332 Applicant:

57/67876-00-113 **Application No:** County: San Bernardino

Pacific High **School Name:** 

#### HISTORY OF PROJECT FUNDING

						State
	Fund	Proposition		Previously	Authorized	Apportionment
	Code			Authorized	This Action	<b>This Action</b>
State Share						
Mod/Add. Grant	001-2324	GF	\$	\$	18,646,979.00 \$	18,646,979.00
<b>Applicant Share</b>						
<b>District Contribution</b>					12,431,319.33	
Total			\$ _	0.00 \$	31,078,298.33 \$	18,646,979.00
Funding Course.	Canaral Funda 2	000/0004	_			

**Funding Source:** General Funds 2023/2024

APPLICATION DAT	ГА		PROGRAM	GRANT DATA	
Type of Project:		High School	Accessibility Fire Grant	\$	522,946.00
Pupils Assigned Under 50 Yrs:			Base Grant - Over 50Yr	\$	17,431,523.00
	9-12	1920	Fire Detection	\$	399,165.00
			Utilities	\$	293,345.00
Pupils Assigned Over 50 Yrs:			Total State Share (60%)		18,646,979.00
	9-12	127	Applicant Share (40%)		12,431,319.33
			Total Project Cost	\$	31,078,298.33

39.0 **Recommended Acres:** 49.34 **Existing Acres:** 

## STIPULATED TERMS & NEXT STEPS

A valid Fund Release Authorization (Form SAB 50-05) must be signed by the designated District Representative and must be received by the Office of Public School Construction prior to 11:59 p.m. within 180 calendar days of SAB approval of the Apportionment for this project. The form may be submitted electronically via OPSC Online or via email to OPSCApplicationReviewTeam@dgs.ca.gov.

The Applicant shall ensure that it is in compliance with all applicable laws, regulations and certifications it made on the program forms.

The Applicant is required to submit a signed Grant Agreement for the project prior to or concurrent with a valid Fund Release Authorization (Form SAB 50-05). Failure to submit an executed Grant Agreement and valid Form SAB 50-05 prior to the deadline shall result in the Apportionment being rescinded without further board action.

<b>APPLICANT DATA</b>	
-----------------------	--

Applicant:Downey UnifiedPTN:64451 - 58Application No:50/64451-00-018County:Los AngelesSchool Name:Griffiths MiddleFiling Basis:District-wide

			_		_		
							State
	Fund	Proposition		Previously		Authorized	Apportionment
	Code			<b>Authorized</b>		This Action	This Action
State Share							
NC/Add. Grant	001-2324	GF	\$		\$	5,935,849.00 \$	5,935,849.00
NC/Add. Grant	001-2223	GF				2,391,818.00	2,391,818.00
<b>Applicant Share</b>							
<b>District Contribution</b>						8,327,667.00	

HISTORY OF PROJECT FUNDING

Total \$ 0.00 \$ 16,655,334.00 \$ 8,327,667.00

Funding Source: General Funds 2023/2024

APPLICATION D	DATA	PROGRAM GRANT DATA			
Type of Project:	Middle School	Automatic Sprinkler System	\$	102,060.00	
Pupils Assigned:		Base Grant	\$	5,403,996.00	
	<b>7-8</b> : 324	Fire Detection	\$	8,100.00	
Number of Classrooms:	12	Service Site Development	\$	2,772,905.00	
Addition to Existing Site:	No	Utilities	\$	40,606.00	
Master Plan Acres:	22.8	Total State Share (50%)		8,327,667.00	
Recommended Acres:	22.8	Applicant Share (50%)		8,327,667.00	
Existing Acres:	22.2	Total Project Cost	\$	16,655,334.00	

## STIPULATED TERMS & NEXT STEPS

A valid Fund Release Authorization (Form SAB 50-05) must be signed by the designated District Representative and must be received by the Office of Public School Construction prior to 11:59 p.m. within 180 calendar days of SAB approval of the Apportionment for this project. The form may be submitted electronically via OPSC Online or via email to OPSCApplicationReviewTeam@dgs.ca.gov.

The Applicant shall ensure that it is in compliance with all applicable laws, regulations and certifications it made on the program forms.

The Applicant is required to submit a signed Grant Agreement for the project prior to or concurrent with a valid Fund Release Authorization (Form SAB 50-05). Failure to submit an executed Grant Agreement and valid Form SAB 50-05 prior to the deadline shall result in the Apportionment being rescinded without further board action.

	<b>APPL</b>	<b>ICANT</b>	DATA
--	-------------	--------------	------

Applicant:Natomas UnifiedPTN:75283 - 136Application No:50/75283-00-026County:SacramentoSchool Name:Bannon Creek ElementaryFiling Basis:District-wide

## HISTORY OF PROJECT FUNDING

	Fund Code	Proposition		Previously Authorized		Authorized This Action	State Apportionment This Action
State Share							
NC/Add. Grant	001-2324	GF	\$		\$	2,071,242.00 \$	2,071,242.00
<b>Applicant Share</b>							
<b>District Contribution</b>						2,071,242.00	
Total			\$		0.00 \$	4,142,484.00 \$	2,071,242.00
F I' 0			_				

Funding Source: General Funds 2023/2024

APPLICATION DATA		PROGRAM GRANT DATA			
Type of Project:	Middle School	Automatic Sprinkler System	\$	14,256.00	
Pupils Assigned:	<b>K-6</b> : 54	Base Grant	\$	851,580.00	
Number of Classrooms:	2	Fire Detection	\$	1,026.00	
Addition to Existing Site:	No	Service Site Development	\$	1,097,042.00	
Use of Grants 1859.77.3(a):	No	Small Size Project	\$	102,190.00	
Use of Grants 1859.77.3(b):	Yes	Utilities	\$	5,148.00	
Master Plan Acres:	16.2	Total State Share (50%)		2,071,242.00	
Recommended Acres:	16.2	Applicant Share (50%)		2,071,242.00	
Existing Acres:	10.2	Total Project Cost	\$	4,142,484.00	

#### STIPULATED TERMS & NEXT STEPS

A valid Fund Release Authorization (Form SAB 50-05) must be signed by the designated District Representative and must be received by the Office of Public School Construction prior to 11:59 p.m. within 180 calendar days of SAB approval of the Apportionment for this project. The form may be submitted electronically via OPSC Online or via email to OPSCApplicationReviewTeam@dgs.ca.gov.

The Applicant shall ensure that it is in compliance with all applicable laws, regulations and certifications it made on the program forms.

The Applicant is required to submit a signed Grant Agreement for the project prior to or concurrent with a valid Fund Release Authorization (Form SAB 50-05). Failure to submit an executed Grant Agreement and valid Form SAB 50-05 prior to the deadline shall result in the Apportionment being rescinded without further board action.

APPLICANT DATA	
----------------	--

Applicant:Natomas UnifiedPTN:75283 - 137Application No:50/75283-00-027County:SacramentoSchool Name:Jefferson ElementaryFiling Basis:District-wide

## HISTORY OF PROJECT FUNDING

						State
	Fund	Proposition	Previously		Authorized	Apportionment
	Code		Authorized		This Action	<b>This Action</b>
State Share						
NC/Add. Grant	001-2324	GF	\$	\$	8,459,974.00 \$	8,459,974.00
<b>Applicant Share</b>						
<b>District Contribution</b>					8,459,974.00	
Total			\$	0.00 \$	16,919,948.00 \$	8,459,974.00
Funding Course		2022/2024				

Funding Source: General Funds 2023/2024

APPLICATION DATA		PROGRAM GRANT DATA				
Type of Project:	Middle School	Automatic Sprinkler System	\$	92,835.00		
Pupils Assigned:	<b>K-6</b> : 68	Base Grant	\$	5,932,427.00		
	<b>9-12</b> : 229	Fire Detection	\$	10,910.00		
Number of Classrooms:	11	Off Site	\$	2,876.00		
Addition to Existing Site:	No	Service Site Development	\$	2,395,565.00		
Use of Grants 1859.77.3(a):	No	Utilities	\$	25,361.00		
Use of Grants 1859.77.3(b):	Yes	Total State Share (50%)		8,459,974.00		
Master Plan Acres:	16.2	Applicant Share (50%)		8,459,974.00		
Recommended Acres:	16.8	Total Project Cost	\$	16,919,948.00		
Existing Acres:	9.28	-		·		

## STIPULATED TERMS & NEXT STEPS

A valid Fund Release Authorization (Form SAB 50-05) must be signed by the designated District Representative and must be received by the Office of Public School Construction prior to 11:59 p.m. within 180 calendar days of SAB approval of the Apportionment for this project. The form may be submitted electronically via OPSC Online or via email to OPSCApplicationReviewTeam@dgs.ca.gov.

The Applicant shall ensure that it is in compliance with all applicable laws, regulations and certifications it made on the program forms.

The Applicant is required to submit a signed Grant Agreement for the project prior to or concurrent with a valid Fund Release Authorization (Form SAB 50-05). Failure to submit an executed Grant Agreement and valid Form SAB 50-05 prior to the deadline shall result in the Apportionment being rescinded without further board action.

Applicant:Natomas UnifiedPTN:75283 - 136Application No:57/75283-00-006County:Sacramento

School Name: Bannon Creek Elementary

					State
Fund	Proposition		Previously	Authorized	Apportionment
Code			Authorized	This Action	This Action
001-2324	GF	\$	\$	1,867,915.00	\$ 1,867,915.00
				1,245,276.67	
		\$ _	0.00 \$	3,113,191.67	1,867,915.00
	Code	Code	Code	Code Authorized  001-2324 GF \$ \$	Code         Authorized         This Action           001-2324         GF         \$ 1,867,915.00

Funding Source: General Funds 2023/2024

APPLICATION DATA			PROGRAM GRANT DATA			
Eleme	ntary School	Accessibility Fire Grant	\$	54,405.00		
K-6:	302	Base Grant - Under 50Yr	\$	1,813,510.00		
		Total State Share (60%)		1,867,915.00		
		Applicant Share (40%)		1,245,276.67		
		Total Project Cost	\$	3,113,191.67		
	Eleme	Elementary School	K-6: 302  Base Grant - Under 50Yr Total State Share (60%) Applicant Share (40%)	K-6: 302 Accessibility Fire Grant \$  K-6: 402 Base Grant - Under 50Yr  Total State Share (60%)  Applicant Share (40%)		

Recommended Acres: 16.2 Existing Acres: 10.2

#### **STIPULATED TERMS & NEXT STEPS**

A valid Fund Release Authorization (Form SAB 50-05) must be signed by the designated District Representative and must be received by the Office of Public School Construction prior to 11:59 p.m. within 180 calendar days of SAB approval of the Apportionment for this project. The form may be submitted electronically via OPSC Online or via email to OPSCApplicationReviewTeam@dgs.ca.gov.

The Applicant shall ensure that it is in compliance with all applicable laws, regulations and certifications it made on the program forms.

The Applicant is required to submit a signed Grant Agreement for the project prior to or concurrent with a valid Fund Release Authorization (Form SAB 50-05). Failure to submit an executed Grant Agreement and valid Form SAB 50-05 prior to the deadline shall result in the Apportionment being rescinded without further board action.

A DDI	7	TIA	7	T ^
APPI	11 . 4	7 I V I	114	

Applicant:Natomas UnifiedPTN:75283 - 137Application No:57/75283-00-007County:Sacramento

School Name: Jefferson Elementary

HISIC	JKY	OF F	'KUJ	JECI	FUNDIN	G

						State
	Fund	Proposition		Previously	Authorized	Apportionment
	Code			Authorized	This Action	<b>This Action</b>
State Share						
Mod/Add. Grant	001-2324	GF	\$	\$	816,567.00 \$	816,567.00
<b>Applicant Share</b>						
<b>District Contribution</b>					544,378.00	
Total			\$	0.00 \$	1,360,945.00 \$	816,567.00
F	O   F   - 00	202/2024	=			

Funding Source: General Funds 2023/2024

APPLICATION D	ATA		PROGRAM GRANT DATA			
Type of Project:	Elementary School		Accessibility Fire Grant	\$	19,241.00	
Pupils Assigned Under 50 Yrs:			Base Grant - Under 50Yr	\$	641,350.00	
	7-8:	101	Fire Detection	\$	19,695.00	
			Small Size Project	\$	25,654.00	
			Urban / Security / Impacted Site	\$	110,627.00	
			Total State Share (60%)		816,567.00	
Recommended Acres:		16.8	Applicant Share (40%)		544,378.00	
Existing Acres:		9.28	Total Project Cost	\$	1,360,945.00	

## STIPULATED TERMS & NEXT STEPS

A valid Fund Release Authorization (Form SAB 50-05) must be signed by the designated District Representative and must be received by the Office of Public School Construction prior to 11:59 p.m. within 180 calendar days of SAB approval of the Apportionment for this project. The form may be submitted electronically via OPSC Online or via email to OPSCApplicationReviewTeam@dgs.ca.gov.

The Applicant shall ensure that it is in compliance with all applicable laws, regulations and certifications it made on the program forms.

The Applicant is required to submit a signed Grant Agreement for the project prior to or concurrent with a valid Fund Release Authorization (Form SAB 50-05). Failure to submit an executed Grant Agreement and valid Form SAB 50-05 prior to the deadline shall result in the Apportionment being rescinded without further board action.

Applicant:Paramount UnifiedPTN:64873 - 51Application No:57/64873-00-013County:Los Angeles

School Name: Frank J. Zamboni Middle (Aka Orange Avenue)

HISTORY OF PROJECT FUNDING	HISTORY	OF PROJECT	FUNDING
----------------------------	---------	------------	---------

						State
	Fund	Proposition		Previously	Authorized	Apportionment
	Code			Authorized	This Action	<b>This Action</b>
State Share						
Mod/Add. Grant	001-2324	GF	\$	\$	4,170,613.00 \$	4,170,613.00
<b>Applicant Share</b>						
<b>District Contribution</b>					2,780,408.67	
Total			\$	0.00 \$	6,951,021.67 \$	4,170,613.00
Funding Source:	General Funds 20	23/2024	=			

APPLICATION DAT	Α		PROGRAM GRA	NT DATA	
Type of Project:		Middle School	2 Stop Elevator	\$	160,429.00
Pupils Assigned Under 50 Yrs:			Accessibility Fire Grant	\$	97,577.00
	7-8:	486	Base Grant - Under 50Yr	\$	3,252,552.00
Non-Se	evere:	13	Fire Detection	\$	99,450.00
			Urban / Security / Impacted Site	\$	560,605.00
			Total State Share (60%)		4,170,613.00
			Applicant Share (40%)		2,780,408.67
Recommended Acres:		14.0	Total Project Cost	\$	6,951,021.67
Existing Acres:		7.46			

## STIPULATED TERMS & NEXT STEPS

A valid Fund Release Authorization (Form SAB 50-05) must be signed by the designated District Representative and must be received by the Office of Public School Construction prior to 11:59 p.m. within 180 calendar days of SAB approval of the Apportionment for this project. The form may be submitted electronically via OPSC Online or via email to OPSCApplicationReviewTeam@dgs.ca.gov.

The Applicant shall ensure that it is in compliance with all applicable laws, regulations and certifications it made on the program forms.

The Applicant is required to submit a signed Grant Agreement for the project prior to or concurrent with a valid Fund Release Authorization (Form SAB 50-05). Failure to submit an executed Grant Agreement and valid Form SAB 50-05 prior to the deadline shall result in the Apportionment being rescinded without further board action.

APPLICANT DATA	
----------------	--

Applicant:Hesperia UnifiedPTN:75044 - 144Application No:50/75044-00-037County:San BernardinoSchool Name:Joshua Circle ElementaryFiling Basis:District-wide

10.0

HISTORY OF PROJECT FUNDING
----------------------------

	Fund Code	Proposition	Previously Authorized		Authorized This Action	State Apportionment This Action
State Share						
NC/Add. Grant	001-2324	GF	\$	\$	894,792.00 \$	894,792.00
<b>Applicant Share</b>						
<b>District Contribution</b>					894,792.00	
Total			\$ (	0.00 \$	1,789,584.00 \$	894,792.00
Funding Source:	Canaval Fund	- 2022/2024				

Funding Source: General Funds 2023/2024

APPLICATION	DATA	PROGRAM GRANT DATA			
Type of Project:	Elementary School	Base Grant	\$	797,652.00	
Pupils Assigned:		Fire Detection	\$	1,422.00	
	Severe: 18	Small Size Project	\$	95,718.00	
Number of Classrooms:	2	Total State Share (50%)		894,792.00	
Addition to Existing Site:	No	Applicant Share (50%)		894,792.00	
Master Plan Acres:	18.9	Total Project Cost	\$	1,789,584.00	
Recommended Acres:	10.1				

Existing Acres:

#### STIPULATED TERMS & NEXT STEPS

A valid Fund Release Authorization (Form SAB 50-05) must be signed by the designated District Representative and must be received by the Office of Public School Construction prior to 11:59 p.m. within 180 calendar days of SAB approval of the Apportionment for this project. The form may be submitted electronically via OPSC Online or via email to OPSCApplicationReviewTeam@dgs.ca.gov.

The Applicant shall ensure that it is in compliance with all applicable laws, regulations and certifications it made on the program forms.

The Applicant is required to submit a signed Grant Agreement for the project prior to or concurrent with a valid Fund Release Authorization (Form SAB 50-05). Failure to submit an executed Grant Agreement and valid Form SAB 50-05 prior to the deadline shall result in the Apportionment being rescinded without further board action.

Δ	PI	TN	DΔ.	ГΔ
$\Delta$	$\Gamma$	/I W I	$\boldsymbol{\nu}$	

Applicant:Hesperia UnifiedPTN:75044 - 145Application No:50/75044-00-038County:San BernardinoSchool Name:Krystal School Of Science,Filing Basis:District-wide

Math & Technology

#### HISTORY OF PROJECT FUNDING

							State
	Fund	Proposition		Previously		Authorized	Apportionment
	Code			Authorized		This Action	This Action
State Share							
NC/Add. Grant	001-2324	GF	\$		\$	909,822.00 \$	909,822.00
Applicant Share							
District Contribution						909,822.00	
Total			<b>\$</b>		0.00 \$	1,819,644.00 \$	909,822.00
Funding Source:	Conoral Fund	- 2022/2024					

Funding Source: General Funds 2023/2024

APPLICATION	DATA	PROGRAM GRANT DATA				
Type of Project:	Elementary School	Automatic Sprinkler System	\$	15,030.00		
Pupils Assigned:		Base Grant	\$	797,652.00		
	Severe: 18	Fire Detection	\$	1,422.00		
Number of Classrooms:	2	Small Size Project	\$	95,718.00		
Addition to Existing Site:	No	Total State Share (50%)		909,822.00		
Master Plan Acres:	15.3	Applicant Share (50%)		909,822.00		
Recommended Acres:	14.7	Total Project Cost	\$	1,819,644.00		
Existing Acres:	17.6					

#### STIPULATED TERMS & NEXT STEPS

A valid Fund Release Authorization (Form SAB 50-05) must be signed by the designated District Representative and must be received by the Office of Public School Construction prior to 11:59 p.m. within 180 calendar days of SAB approval of the Apportionment for this project. The form may be submitted electronically via OPSC Online or via email to OPSCApplicationReviewTeam@dgs.ca.gov.

The Applicant shall ensure that it is in compliance with all applicable laws, regulations and certifications it made on the program forms.

The Applicant is required to submit a signed Grant Agreement for the project prior to or concurrent with a valid Fund Release Authorization (Form SAB 50-05). Failure to submit an executed Grant Agreement and valid Form SAB 50-05 prior to the deadline shall result in the Apportionment being rescinded without further board action.

APPLICANT DATA
----------------

 Applicant:
 Reef-Sunset Unified
 PTN:
 73932 - 37

 Application No:
 57/73932-00-014
 County:
 Kings

School Name: Avenal Elementary

#### HISTORY OF PROJECT FUNDING

						State
	Fund	Proposition		Previously	Authorized	Apportionment
	Code			Authorized	<b>This Action</b>	This Action
State Share						
Mod/Add. Grant	001-2324	GF	\$	\$	4,492,717.00 \$	4,492,717.00
<b>Applicant Share</b>						
<b>District Contribution</b>					2,995,144.67	
Total			\$	0.00 \$	7,487,861.67 \$	4,492,717.00
Funding Source:	General Funds 20	023/2024	=			

**APPLICATION DATA PROGRAM GRANT DATA** Type of Project: **Elementary School Accessibility Fire Grant** \$ 127,176.00 4,239,196.00 **Pupils Assigned Under 50 Yrs:** K-6: 483 Base Grant - Over 50Yr \$ 17 \$ Non-Severe: Fire Detection 126,345.00 4,492,717.00 **Total State Share (60%) Pupils Assigned Over 50 Yrs:** K-6: 128 2,995,144.67 Applicant Share (40%) 3 **Total Project Cost** 7,487,861.67 Non-Severe:

Recommended Acres: 11.7
Existing Acres: 19.26

## STIPULATED TERMS & NEXT STEPS

A valid Fund Release Authorization (Form SAB 50-05) must be signed by the designated District Representative and must be received by the Office of Public School Construction prior to 11:59 p.m. within 180 calendar days of SAB approval of the Apportionment for this project. The form may be submitted electronically via OPSC Online or via email to OPSCApplicationReviewTeam@dgs.ca.gov.

The Applicant shall ensure that it is in compliance with all applicable laws, regulations and certifications it made on the program forms.

The Applicant is required to submit a signed Grant Agreement for the project prior to or concurrent with a valid Fund Release Authorization (Form SAB 50-05). Failure to submit an executed Grant Agreement and valid Form SAB 50-05 prior to the deadline shall result in the Apportionment being rescinded without further board action.

Applicant:Riverside UnifiedPTN:67215 - 264Application No:50/67215-00-040County:RiversideSchool Name:Monroe ElementaryFiling Basis:District-wide

HISTORY OF PROJECT FUNDING							
	Fund Code	Proposition		Previously Authorized		Authorized This Action	State Apportionment This Action
State Share							
NC/Add. Grant Applicant Share	001-2324	GF	\$		\$	3,395,083.00 \$	3,395,083.00
District Contribution						3,395,083.00	
Total			<b>\$</b>	O	0.00 \$	6,790,166.00 \$	3,395,083.00
Funding Source:	Gonoral Fund	lc 2022/2024	_		=	<del></del>	

Funding Source: General Funds 2023/2024

APPLICATION	DATA	PROGRAM GRANT DATA				
Type of Project:	Elementary School	Automatic Sprinkler System	\$	33,000.00		
Pupils Assigned:	<b>K-6</b> : 125	Base Grant	\$	1,971,250.00		
Number of Classrooms:	5	Fire Detection	\$	2,375.00		
Addition to Existing Site:	No	Service Site Development	\$	1,165,291.00		
Master Plan Acres:	9.9	Small Size Project	\$	78,850.00		
Recommended Acres:	10.1	Utilities	\$	144,317.00		
Existing Acres:	10.0	Total State Share (50%)		3,395,083.00		
		Applicant Share (50%)		3,395,083.00		
		Total Project Cost	\$	6,790,166.00		

## STIPULATED TERMS & NEXT STEPS

A valid Fund Release Authorization (Form SAB 50-05) must be signed by the designated District Representative and must be received by the Office of Public School Construction prior to 11:59 p.m. within 180 calendar days of SAB approval of the Apportionment for this project. The form may be submitted electronically via OPSC Online or via email to OPSCApplicationReviewTeam@dgs.ca.gov.

The Applicant shall ensure that it is in compliance with all applicable laws, regulations and certifications it made on the program forms.

The Applicant is required to submit a signed Grant Agreement for the project prior to or concurrent with a valid Fund Release Authorization (Form SAB 50-05). Failure to submit an executed Grant Agreement and valid Form SAB 50-05 prior to the deadline shall result in the Apportionment being rescinded without further board action.

Applicant:Riverside County Office Of EducationPTN:10330 - 83Application No:57/10330-00-001County:Riverside

School Name: Menifee Valley Middle

		HISTORY OF	PF	ROJECT FUNDING				
							State	
	Fund	Proposition		Previously	Authorized		Apportionment	
	Code			Authorized	This Action		<b>This Action</b>	
State Share								
Mod/Add. Grant	001-2324	GF	\$	\$	501,150.00	\$	501,150.00	
Applicant Share								
District Contribution					334,100.00			
Total			\$	0.00 \$	835,250.00	\$	501,150.00	
Funding Source: Gen	eral Funds 20	23/2024	_					
APPLICATI	ON DATA			PROGRAM GRANT DATA				
Type of Project:		Middle School		Accessibility Fire Gran	t \$		12,631.00	
Pupils Assigned Under 50 Yrs	s:			Base Grant - Under 50	Yr \$		421,036.00	
	Severe:	22		Fire Detection	\$		11,814.00	
				Project Assistance	\$		5,145.00	
				Small Size Project	\$		50,524.00	
				Total State Share (60%	5)		501,150.00	
Recommended Acres:		0.0		Applicant Share (40%)			334,100.00	
<b>Existing Acres:</b>		19.3		<b>Total Project Cost</b>	\$		835,250.00	

## STIPULATED TERMS & NEXT STEPS

A valid Fund Release Authorization (Form SAB 50-05) must be signed by the designated District Representative and must be received by the Office of Public School Construction prior to 11:59 p.m. within 180 calendar days of SAB approval of the Apportionment for this project. The form may be submitted electronically via OPSC Online or via email to OPSCApplicationReviewTeam@dgs.ca.gov.

The Applicant shall ensure that it is in compliance with all applicable laws, regulations and certifications it made on the program forms.

The Applicant is required to submit a signed Grant Agreement for the project prior to or concurrent with a valid Fund Release Authorization (Form SAB 50-05). Failure to submit an executed Grant Agreement and valid Form SAB 50-05 prior to the deadline shall result in the Apportionment being rescinded without further board action.

Applicant:Rio ElementaryPTN:72561 - 32,61Application No:50/72561-00-007County:VenturaSchool Name:Rio Del SolFiling Basis:District-wide

HISTORY OF PRO	JECT FUNDING
----------------	--------------

	Fund Code	Proposition	Previously Authorized		Authorized This Action	State Apportionment This Action
State Share						
NC/Add. Grant	001-2324	GF	\$	\$	5,383,620.00 \$	5,383,620.00
<b>Applicant Share</b>						
<b>District Contribution</b>					5,383,620.00	
Total			\$	0.00 \$	10,767,240.00 \$	5,383,620.00
F!! O						

Funding Source: General Funds 2023/2024

APPLICATION	DATA	PROGRAM GRANT DATA				
Type of Project:	Elementary School	Automatic Sprinkler System	\$	79,200.00		
Pupils Assigned:	<b>K-6:</b> 300	Base Grant	\$	4,731,000.00		
Number of Classrooms:	12	Fire Detection	\$	5,700.00		
Addition to Existing Site:	No	Multi Level Construction	\$	567,720.00		
Master Plan Acres:	17.8	Total State Share (50%)		5,383,620.00		
Recommended Acres:	14.8	Applicant Share (50%)		5,383,620.00		
Existing Acres:	11.54	Total Project Cost	\$	10,767,240.00		
Proposed Acres:	0.0		-			

#### STIPULATED TERMS & NEXT STEPS

A valid Fund Release Authorization (Form SAB 50-05) must be signed by the designated District Representative and must be received by the Office of Public School Construction prior to 11:59 p.m. within 180 calendar days of SAB approval of the Apportionment for this project. The form may be submitted electronically via OPSC Online or via email to OPSCApplicationReviewTeam@dgs.ca.gov.

The Applicant shall ensure that it is in compliance with all applicable laws, regulations and certifications it made on the program forms.

The Applicant is required to submit a signed Grant Agreement for the project prior to or concurrent with a valid Fund Release Authorization (Form SAB 50-05). Failure to submit an executed Grant Agreement and valid Form SAB 50-05 prior to the deadline shall result in the Apportionment being rescinded without further board action.

Applicant:Riverside UnifiedPTN:67215 - 264Application No:57/67215-00-048County:Riverside

School Name: Monroe Elementary

HISTORT OF PR	OJECT FUNDING

							State
	Fund	Proposition	Previously		Authorized		Apportionment
	Code		Authorized		<b>This Action</b>		<b>This Action</b>
State Share							
Mod/Add. Grant	001-2324	GF	\$ \$	5	1,193,111.00	\$	1,193,111.00
<b>Applicant Share</b>							
<b>District Contribution</b>					795,407.33		
Total			\$ 0.00 \$	<u> </u>	1,988,518.33	\$	1,193,111.00
Funding Course.	Canaral Funda 20	122/2024				=	

Funding Source: General Funds 2023/2024

APPLICATION D	ATA		PROGRAM O	RANT DATA	
Type of Project:	Eleme	ntary School	Accessibility Fire Grant	\$	32,506.00
Pupils Assigned Under 50 Yrs:	K-6:	125	Base Grant - Under 50Yr	\$	1,083,529.00
Non-Severe:		26	Fire Detection	\$	33,735.00
			Small Size Project	\$	43,341.00
			Total State Share (60%)		1,193,111.00
			Applicant Share (40%)		795,407.33
Recommended Acres:		10.1	Total Project Cost	\$	1,988,518.33
Existing Acres:		10.0			

#### STIPULATED TERMS & NEXT STEPS

A valid Fund Release Authorization (Form SAB 50-05) must be signed by the designated District Representative and must be received by the Office of Public School Construction prior to 11:59 p.m. within 180 calendar days of SAB approval of the Apportionment for this project. The form may be submitted electronically via OPSC Online or via email to OPSCApplicationReviewTeam@dgs.ca.gov.

The Applicant shall ensure that it is in compliance with all applicable laws, regulations and certifications it made on the program forms.

The Applicant is required to submit a signed Grant Agreement for the project prior to or concurrent with a valid Fund Release Authorization (Form SAB 50-05). Failure to submit an executed Grant Agreement and valid Form SAB 50-05 prior to the deadline shall result in the Apportionment being rescinded without further board action.

**Existing Acres:** 

## APPLICANT DATA

Applicant:Las Lomitas ElementaryPTN:68957 - 20Application No:57/68957-00-003County:San Mateo

School Name: La Entrada Middle

#### HISTORY OF PROJECT FUNDING

	Fund Code	Proposition		Previously Authorized		Authorized This Action	State Apportionment This Action
State Share							
Mod/Add. Grant	001-2324	GF	\$	,	\$	2,384,544.00 \$	2,384,544.00
<b>Applicant Share</b>							
<b>District Contribution</b>						1,589,696.00	
Total			\$ _	0.00	<b>\$</b> —	3,974,240.00 \$	2,384,544.00
Funding Source:	General Funds 20	23/2024	_				
APP	LICATION DATA		1 [	Р	RO	GRAM GRANT DATA	Ą

APPLICATION	DATA		PROGRAM (	GRANT DATA	
Type of Project:	N	Middle School	2 Stop Elevator	\$	160,429.00
Pupils Assigned Under 50 Yrs:	K-6:	0	Accessibility Fire Grant	\$	63,236.00
	7-8:	0	Base Grant - Over 50Yr	\$	2,107,857.00
	Severe:	0	Fire Detection	\$	47,877.00
			Project Assistance	\$	5,145.00
Pupils Assigned Over 50 Yrs:	K-6:	150	Total State Share (60%)		2,384,544.00
	7-8:	79	Applicant Share (40%)		1,589,696.00
	Severe:	6	Total Project Cost	\$	3,974,240.00
Recommended Acres:		14.9			

#### STIPULATED TERMS & NEXT STEPS

A valid Fund Release Authorization (Form SAB 50-05) must be signed by the designated District Representative and must be received by the Office of Public School Construction prior to 11:59 p.m. within 180 calendar days of SAB approval of the Apportionment for this project. The form may be submitted electronically via OPSC Online or via email to OPSCApplicationReviewTeam@dgs.ca.gov.

13.58

The Applicant shall ensure that it is in compliance with all applicable laws, regulations and certifications it made on the program forms.

The Applicant is required to submit a signed Grant Agreement for the project prior to or concurrent with a valid Fund Release Authorization (Form SAB 50-05). Failure to submit an executed Grant Agreement and valid Form SAB 50-05 prior to the deadline shall result in the Apportionment being rescinded without further board action.

-		T D 4 T 4	
ΔΡΡΙ	ICAN	ΤΙΝΔΤΔ	١.

Applicant:Las Lomitas ElementaryPTN:68957 - 21Application No:57/68957-00-004County:San Mateo

School Name: Las Lomitas Elementary

## HISTORY OF PROJECT FUNDING

_						State
	Fund	Proposition		Previously	Authorized	<b>Apportionment</b>
	Code			Authorized	This Action	This Action
State Share						
Mod/Add. Grant	001-2324	GF	\$	\$	1,066,098.00 \$	1,066,098.00
<b>Applicant Share</b>						
<b>District Contribution</b>					710,732.00	
Total			\$ _	0.00 \$	1,776,830.00 \$	1,066,098.00
Funding Source:	General Funds 20	123/2024	_			

Funding Source: General Funds 2023/2024

APPLICATION D	ATA		PROGRAM (	GRANT DATA	
Type of Project:	Elemer	ntary School	2 Stop Elevator	\$	160,429.00
Pupils Assigned Under 50 Yrs:	K-6:	0	Accessibility Fire Grant	\$	23,024.00
			Base Grant - Over 50Yr	\$	767,464.00
Pupils Assigned Over 50 Yrs:	K-6:	92	Fire Detection	\$	17,940.00
			Project Assistance	\$	5,145.00
			Small Size Project	\$	92,096.00
Recommended Acres:		6.2	Total State Share (60%)		1,066,098.00
Existing Acres:		9.09	Applicant Share (40%)		710,732.00
			Total Project Cost	\$	1,776,830.00

#### STIPULATED TERMS & NEXT STEPS

A valid Fund Release Authorization (Form SAB 50-05) must be signed by the designated District Representative and must be received by the Office of Public School Construction prior to 11:59 p.m. within 180 calendar days of SAB approval of the Apportionment for this project. The form may be submitted electronically via OPSC Online or via email to OPSCApplicationReviewTeam@dgs.ca.gov.

The Applicant shall ensure that it is in compliance with all applicable laws, regulations and certifications it made on the program forms.

The Applicant is required to submit a signed Grant Agreement for the project prior to or concurrent with a valid Fund Release Authorization (Form SAB 50-05). Failure to submit an executed Grant Agreement and valid Form SAB 50-05 prior to the deadline shall result in the Apportionment being rescinded without further board action.

 Applicant:
 Visalia Unified
 PTN:
 72256 - 200

 Application No:
 57/72256-00-032
 County:
 Tulare

School Name: Hurley Elementary

HISTORY	OF PRO	JECT	FUNDING
---------	--------	------	---------

						State
	Fund	Proposition	)	Previously	Authorized	Apportionment
	Code			Authorized	This Action	<b>This Action</b>
State Share						
Mod/Add. Grant	001-2324	GF	\$	\$	2,807,266.00	\$ 2,807,266.00
<b>Applicant Share</b>						
<b>District Contribution</b>					1,871,510.67	
Total			\$ _	0.00 \$	4,678,776.67	\$ 2,807,266.00
Funding Source:	General Funds 20	23/2024	_			

APPLICATION D	ATA		PROGRAM C	RANT DATA	
Type of Project:	Eleme	ntary School	Accessibility Fire Grant	\$	79,266.00
Pupils Assigned Under 50 Yrs:	K-6:	440	Base Grant - Under 50Yr	\$	2,642,200.00
			Fire Detection	\$	85,800.00
			Total State Share (60%)		2,807,266.00
			Applicant Share (40%)		1,871,510.67
Recommended Acres:		9.8	Total Project Cost	\$	4,678,776.67
Existing Acres:		10.4			

### STIPULATED TERMS & NEXT STEPS

A valid Fund Release Authorization (Form SAB 50-05) must be signed by the designated District Representative and must be received by the Office of Public School Construction prior to 11:59 p.m. within 180 calendar days of SAB approval of the Apportionment for this project. The form may be submitted electronically via OPSC Online or via email to OPSCApplicationReviewTeam@dgs.ca.gov.

The Applicant shall ensure that it is in compliance with all applicable laws, regulations and certifications it made on the program forms.

The Applicant is required to submit a signed Grant Agreement for the project prior to or concurrent with a valid Fund Release Authorization (Form SAB 50-05). Failure to submit an executed Grant Agreement and valid Form SAB 50-05 prior to the deadline shall result in the Apportionment being rescinded without further board action.

 Applicant:
 Clovis Unified
 PTN:
 62117 - 230

 Application No:
 57/62117-00-064
 County:
 Fresno

School Name: Nelson Elementary

HISTORY	OF PRO	LIFCT	FUNDING

						State
	Fund	Proposition		Previously	Authorized	Apportionment
	Code			Authorized	This Action	This Action
State Share						
Mod/Add. Grant	001-2324	GF	\$	\$	225,457.00 \$	225,457.00
<b>Applicant Share</b>						
<b>District Contribution</b>					150,304.67	
Total			\$ _	0.00 \$	375,761.67 \$	225,457.00
Funding Source:	General Funds 20	023/2024	_			
APP	LICATION DATA		1 [	PR	OGRAM GRANT DAT	Α

7 · = · . · . · . · . · . · . · .					
Type of Project:	Eleme	ntary School	Accessibility Fire Grant	\$	5,741.00
Pupils Assigned Under 50 Yrs:			Base Grant - Under 50Yr	\$	191,380.00
	Severe:	10	Fire Detection	\$	5,370.00
			Small Size Project	\$	22,966.00
			Total State Share (60%)		225,457.00
			Applicant Share (40%)		150,304.67
Recommended Acres:		9.6	Total Project Cost	\$	375,761.67
Existing Acres:		15.0			

## STIPULATED TERMS & NEXT STEPS

A valid Fund Release Authorization (Form SAB 50-05) must be signed by the designated District Representative and must be received by the Office of Public School Construction prior to 11:59 p.m. within 180 calendar days of SAB approval of the Apportionment for this project. The form may be submitted electronically via OPSC Online or via email to OPSCApplicationReviewTeam@dgs.ca.gov.

The Applicant shall ensure that it is in compliance with all applicable laws, regulations and certifications it made on the program forms.

The Applicant is required to submit a signed Grant Agreement for the project prior to or concurrent with a valid Fund Release Authorization (Form SAB 50-05). Failure to submit an executed Grant Agreement and valid Form SAB 50-05 prior to the deadline shall result in the Apportionment being rescinded without further board action.

#### APPLICANT DATA

 Applicant:
 Irvine Unified
 PTN:
 73650 - 263

 Application No:
 50/73650-03-001
 County:
 Orange

School Name: Turtle Rock Elementary Filing Basis: HSAA 03 - University

#### HISTORY OF PROJECT FUNDING

						State
	Fund Code	Proposition	Previously Authorized		Authorized This Action	Apportionment This Action
State Share						
NC/Add. Grant	001-2324	GF	\$	\$	1,776,256.00 \$	1,776,256.00
Applicant Share						
<b>District Contribution</b>					1,776,256.00	
Total			\$	0.00 \$	3,552,512.00 \$	1,776,256.00

Funding Source: General Funds 2023/2024

APPLICATION	DATA	PROGRAM GRANT DATA			
Type of Project:	Elementary School	Base Grant	\$	1,182,750.00	
Pupils Assigned:	<b>K-6:</b> 75	Fire Detection	\$	1,425.00	
Number of Classrooms:	3	Service Site Development	\$	317,152.00	
Addition to Existing Site:	No	Small Size Project	\$	141,930.00	
Master Plan Acres:	13.7	Utilities	\$	132,999.00	
Recommended Acres:	13.7	Total State Share (50%)		1,776,256.00	
Existing Acres:	7.56	Applicant Share (50%)		1,776,256.00	
		Total Project Cost	\$	3,552,512.00	

#### STIPULATED TERMS & NEXT STEPS

A valid Fund Release Authorization (Form SAB 50-05) must be signed by the designated District Representative and must be received by the Office of Public School Construction prior to 11:59 p.m. within 180 calendar days of SAB approval of the Apportionment for this project. The form may be submitted electronically via OPSC Online or via email to OPSCApplicationReviewTeam@dgs.ca.gov.

The Applicant shall ensure that it is in compliance with all applicable laws, regulations and certifications it made on the program forms.

The Applicant is required to submit a signed Grant Agreement for the project prior to or concurrent with a valid Fund Release Authorization (Form SAB 50-05). Failure to submit an executed Grant Agreement and valid Form SAB 50-05 prior to the deadline shall result in the Apportionment being rescinded without further board action.

-		_			
ΛD	оі і	$rac{1}{2}$	NT	$\mathbf{D}\mathbf{A}$	ГΛ

 Applicant:
 Konocti Unified
 PTN:
 64022 - 70

 Application No:
 57/64022-00-015
 County:
 Lake

School Name: Lower Lake High

HISTORY OF PROJECT FUNDING	G
----------------------------	---

							State
	Fund	Proposition		Previously	Authorized		Apportionment
	Code			Authorized	This Action		<b>This Action</b>
State Share							
Mod/Add. Grant	001-2324	GF	\$	\$	1,031,804.00	\$	1,031,804.00
<b>Applicant Share</b>							
<b>District Contribution</b>					687,869.33		
Total			\$ _	0.00 \$	1,719,673.33	\$	1,031,804.00
Funding Source:	General Funds 20	023/2024	_			_	

APPLICATION DATA	4	PROGRAM GRA	NT DATA	
Type of Project:	High Scho	Base Grant - Under 50Yr	\$	839,815.00
Pupils Assigned Under 50 Yrs:		Fire Detection	\$	19,695.00
	<b>9-12</b> 101	Small Size Project	\$	33,593.00
		Urban / Security / Impacted Site	\$	138,701.00
		Total State Share (60%)		1,031,804.00
		Applicant Share (40%)		687,869.33
Recommended Acres:	38.2	Total Project Cost	\$	1,719,673.33
Existing Acres:	21.91			

#### STIPULATED TERMS & NEXT STEPS

A valid Fund Release Authorization (Form SAB 50-05) must be signed by the designated District Representative and must be received by the Office of Public School Construction prior to 11:59 p.m. within 180 calendar days of SAB approval of the Apportionment for this project. The form may be submitted electronically via OPSC Online or via email to OPSCApplicationReviewTeam@dgs.ca.gov.

The Applicant shall ensure that it is in compliance with all applicable laws, regulations and certifications it made on the program forms.

The Applicant is required to submit a signed Grant Agreement for the project prior to or concurrent with a valid Fund Release Authorization (Form SAB 50-05). Failure to submit an executed Grant Agreement and valid Form SAB 50-05 prior to the deadline shall result in the Apportionment being rescinded without further board action.

#### APPLICANT DATA

 Applicant:
 Los Angeles Unified
 PTN:
 64733 - 5278,5716

 Application No:
 57/64733-00-732
 County:
 Los Angeles

School Name: Blythe Street Elementary

HISTORY (	OF PROJEC	CT FUNDING
-----------	-----------	------------

					State
	Fund	Proposition	Previously	Authorized	Apportionment
	Code		Authorized	This Action	This Action
State Share					
Mod/Add. Grant	001-2324	GF	\$ \$	1,776,191.00 \$	1,776,191.00
<b>Applicant Share</b>					
<b>District Contribution</b>				1,184,127.33	
Total			\$ 0.00 \$	2,960,318.33 \$	1,776,191.00
Funding Source:	General Funds 20	023/2024			

APPLICATION DATA			PROGRAM GRANT DATA			
Type of Project:	Eleme	ntary School	Accessibility Fire Grant	\$	51,734.00	
Pupils Assigned Under 50 Yrs:	K-6:	1	Base Grant - Over 50Yr	\$	1,724,457.00	
			Total State Share (60%)		1,776,191.00	
Pupils Assigned Over 50 Yrs:	K-6:	206	Applicant Share (40%)		1,184,127.33	
			Total Project Cost	\$	2,960,318.33	

Recommended Acres: 7.2 Existing Acres: 6.0

#### STIPULATED TERMS & NEXT STEPS

A valid Fund Release Authorization (Form SAB 50-05) must be signed by the designated District Representative and must be received by the Office of Public School Construction prior to 11:59 p.m. within 180 calendar days of SAB approval of the Apportionment for this project. The form may be submitted electronically via OPSC Online or via email to OPSCApplicationReviewTeam@dgs.ca.gov.

The Applicant shall ensure that it is in compliance with all applicable laws, regulations and certifications it made on the program forms.

The Applicant is required to submit a signed Grant Agreement for the project prior to or concurrent with a valid Fund Release Authorization (Form SAB 50-05). Failure to submit an executed Grant Agreement and valid Form SAB 50-05 prior to the deadline shall result in the Apportionment being rescinded without further board action.

**Proposed Acres:** 

API	РΙΙ	$C\Delta$	NT	DΔ	ТΔ
$\Delta \Gamma$		-		$\boldsymbol{\nu}$	

Applicant:McFarland UnifiedPTN:73908 - 52Application No:50/73908-00-011County:Kern

School Name: McFarland High Filing Basis: District-wide

0.0

HISTORY	OF PROJE	CT FUNDING

							State
	Fund	Proposition		Previously		Authorized	Apportionment
	Code			<b>Authorized</b>		This Action	<b>This Action</b>
State Share							
NC/Add. Grant	001-2324	GF	\$		\$	2,606,986.00 \$	2,606,986.00
<b>Applicant Share</b>							
<b>District Contribution</b>						2,606,986.00	
Total			<b>\$</b>		0.00 \$	5,213,972.00 \$	2,606,986.00
Funding Source:	<b>General Fund</b>	s 2023/2024					

APPLICATION DA	TA	PROGRAM GRANT DATA					
Type of Project: High School		Automatic Sprinkler System	\$	35,316.00			
Pupils Assigned:		Base Grant	\$	2,292,084.00			
	<b>9-12</b> : 108	Fire Detection	\$	4,536.00			
Number of Classrooms:	4	Multi Level Construction	\$	275,050.00			
Addition to Existing Site:	No	Total State Share (50%)		2,606,986.00			
Master Plan Acres:	41.3	Applicant Share (50%)		2,606,986.00			
Recommended Acres:	36.1	Total Project Cost	\$	5,213,972.00			
Existing Acres:	23.65						

#### STIPULATED TERMS & NEXT STEPS

A valid Fund Release Authorization (Form SAB 50-05) must be signed by the designated District Representative and must be received by the Office of Public School Construction prior to 11:59 p.m. within 180 calendar days of SAB approval of the Apportionment for this project. The form may be submitted electronically via OPSC Online or via email to OPSCApplicationReviewTeam@dgs.ca.gov.

The Applicant shall ensure that it is in compliance with all applicable laws, regulations and certifications it made on the program forms.

The Applicant is required to submit a signed Grant Agreement for the project prior to or concurrent with a valid Fund Release Authorization (Form SAB 50-05). Failure to submit an executed Grant Agreement and valid Form SAB 50-05 prior to the deadline shall result in the Apportionment being rescinded without further board action.

Applicant:Buckeye Union ElementaryPTN:61838 - 40Application No:50/61838-00-009County:El DoradoSchool Name:Valley View ElementaryFiling Basis:District-wide

	HISTORY OF PROJECT FUNDING								
	Fund Code	Proposition		Previously Authorized		Authorized This Action	State Apportionment This Action		
State Share NC/Add. Grant Applicant Share District Contribution	001-2324	GF	\$		\$	418,451.00 <b>\$</b> 418,451.00	418,451.00		
Total			\$	0.00	\$	836,902.00 \$	418,451.00		

Funding Source: General Funds 2023/2024

APPLICATION DA	<b>NTA</b>	PROGRAM GRANT DATA			
Type of Project: Middle School		Automatic Sprinkler System	\$	6,930.00	
Pupils Assigned:		Base Grant	\$	366,938.00	
	<b>7-8</b> : 22	Fire Detection	\$	550.00	
Number of Classrooms:	1	Small Size Project	\$	44,033.00	
Addition to Existing Site:	No	Total State Share (50%)		418,451.00	
Master Plan Acres:	14.3	Applicant Share (50%)		418,451.00	
Recommended Acres:	14.6	Total Project Cost	\$	836,902.00	
Existing Acres:	10.5				

#### STIPULATED TERMS & NEXT STEPS

A valid Fund Release Authorization (Form SAB 50-05) must be signed by the designated District Representative and must be received by the Office of Public School Construction prior to 11:59 p.m. within 180 calendar days of SAB approval of the Apportionment for this project. The form may be submitted electronically via OPSC Online or via email to OPSCApplicationReviewTeam@dgs.ca.gov.

The Applicant shall ensure that it is in compliance with all applicable laws, regulations and certifications it made on the program forms.

The Applicant is required to submit a signed Grant Agreement for the project prior to or concurrent with a valid Fund Release Authorization (Form SAB 50-05). Failure to submit an executed Grant Agreement and valid Form SAB 50-05 prior to the deadline shall result in the Apportionment being rescinded without further board action.

Applicant:San Leandro UnifiedPTN:61291 - 156Application No:57/61291-00-022County:Alameda

School Name: Garfield Elementary

#### HISTORY OF PROJECT FUNDING

7		mentary School	┚┕	accessibility Fire Grant		28,161.00
APPI	LICATION DATA			PROC	RAM GRANT DATA	1
Funding Source:	General Funds 20	23/2024				
Total			\$	0.00 \$	1,710,186.67 \$	1,026,112.00
<b>District Contribution</b>					684,074.67	
<b>Applicant Share</b>						
Mod/Add. Grant	001-2324	GF	\$	\$	1,026,112.00 \$	1,026,112.00
State Share						
	Code			Authorized	This Action	This Action
	Fund	Proposition		Previously	Authorized	State Apportionment

APPLICATION I	JAIA		PROGRAM GRANT DATA			
Type of Project:	Eleme	ntary School	Accessibility Fire Grant	\$	28,161.00	
Pupils Assigned Under 50 Yrs:	K-6:	0	Base Grant - Over 50Yr	\$	938,684.00	
Nor	n-Severe:	0	Fire Detection	\$	21,720.00	
			Small Size Project	\$	37,547.00	
Pupils Assigned Over 50 Yrs:	K-6:	104	Total State Share (60%)		1,026,112.00	
Non-Severe:		4	Applicant Share (40%)		684,074.67	
			Total Project Cost	<u> </u>	1.710.186.67	

Recommended Acres: 9.5
Existing Acres: 6.5

#### **STIPULATED TERMS & NEXT STEPS**

A valid Fund Release Authorization (Form SAB 50-05) must be signed by the designated District Representative and must be received by the Office of Public School Construction prior to 11:59 p.m. within 180 calendar days of SAB approval of the Apportionment for this project. The form may be submitted electronically via OPSC Online or via email to OPSCApplicationReviewTeam@dgs.ca.gov.

The Applicant shall ensure that it is in compliance with all applicable laws, regulations and certifications it made on the program forms.

The Applicant is required to submit a signed Grant Agreement for the project prior to or concurrent with a valid Fund Release Authorization (Form SAB 50-05). Failure to submit an executed Grant Agreement and valid Form SAB 50-05 prior to the deadline shall result in the Apportionment being rescinded without further board action.

**Recommended Acres:** 

**Existing Acres:** 

SAB weeting:		April 3, 2024				iodernization - Adjusted Grant Approvar			
			APPL	LIC	ANT DATA				
Applicant:	San Leand	dro Unifie	ed		P	ΓN:	61291 - 157		
Application No:	57/61291-	00-023			Ce	ounty:	Alameda		
School Name:	Wilson Ele	ementary							
			HISTORY OF	· PI	ROJECT FUNDING				
							State		
	F	und	Proposition		Previously	Authorized	Apportionment		
	C	ode			Authorized	This Action	This Action		
State Share									
Mod/Add. Grant	001	-2324	GF	\$	\$	1,249,569.00 \$	1,249,569.00		
Applicant Share									
<b>District Contribution</b>						833,046.00			
Total				\$	0.00 \$	2,082,615.00 \$	1,249,569.00		
Funding Source:	General F	unds 20	23/2024			_			
AP	PLICATION D	ATA			PRO	GRAM GRANT DAT	Ά		
Type of Project:		Eler	nentary School	-	Accessibility Fire Grant	\$	34,286.00		
Pupils Assigned Und	er 50 Yrs:	K-6:	0		Base Grant - Over 50Yr	\$	1,142,854.00		
					Fire Detection	\$	26,715.00		
Pupils Assigned Ove	r 50 Yrs:	K-6:	137		Small Size Project	\$	45,714.00		
					Total State Share (60%)		1,249,569.00		

#### STIPULATED TERMS & NEXT STEPS

**Applicant Share (40%)** 

**Total Project Cost** 

A valid Fund Release Authorization (Form SAB 50-05) must be signed by the designated District Representative and must be received by the Office of Public School Construction prior to 11:59 p.m. within 180 calendar days of SAB approval of the Apportionment for this project. The form may be submitted electronically via OPSC Online or via email to OPSCApplicationReviewTeam@dgs.ca.gov.

11.7

10.0

The Applicant shall ensure that it is in compliance with all applicable laws, regulations and certifications it made on the program forms

The Applicant is required to submit a signed Grant Agreement for the project prior to or concurrent with a valid Fund Release Authorization (Form SAB 50-05). Failure to submit an executed Grant Agreement and valid Form SAB 50-05 prior to the deadline shall result in the Apportionment being rescinded without further board action.

The Applicant is responsible for ensuring that the project is compliant with Prevailing Wage Monitoring and/or Labor Compliance Program requirements at the time construction contracts are executed and/or construction commenced.

833,046.00

2,082,615.00

#### APPLICANT DATA

HISTORY OF PROJECT FUNDING

Applicant:Desert Sands UnifiedPTN:67058 - 177Application No:57/67058-00-023County:Riverside

**School Name:** Ford (Gerald R.) Elementary

							State
	Fund	Proposition		Previously		Authorized	Apportionment
	Code			Authorized		This Action	This Action
State Share							
Mod/Add. Grant	001-2324	GF	\$		\$	5,195,739.00 \$	5,195,739.00
Applicant Share							

Applicant Share
District Contribution 3,463,826.00

Total \$ 0.00 \$ 8,659,565.00 \$ 5,195,739.00

Funding Source: General Funds 2023/2024

APPLICATION DATA			PROGRAM GRANT DATA			
Type of Project:	Eleme	ntary School	Accessibility Fire Grant	\$	139,767.00	
Pupils Assigned Under 50 Yrs:	K-6:	714	Base Grant - Under 50Yr	\$	4,658,886.00	
Non	-Severe:	29	Fire Detection	\$	149,670.00	
			Geographic Location	\$	247,416.00	
			Total State Share (60%)		5,195,739.00	
			Applicant Share (40%)		3,463,826.00	
Recommended Acres:		12.0	Total Project Cost	\$	8,659,565.00	
Existing Acres:		11.58				

#### STIPULATED TERMS & NEXT STEPS

A valid Fund Release Authorization (Form SAB 50-05) must be signed by the designated District Representative and must be received by the Office of Public School Construction prior to 11:59 p.m. within 180 calendar days of SAB approval of the Apportionment for this project. The form may be submitted electronically via OPSC Online or via email to OPSCApplicationReviewTeam@dgs.ca.gov.

The Applicant shall ensure that it is in compliance with all applicable laws, regulations and certifications it made on the program forms.

The Applicant is required to submit a signed Grant Agreement for the project prior to or concurrent with a valid Fund Release Authorization (Form SAB 50-05). Failure to submit an executed Grant Agreement and valid Form SAB 50-05 prior to the deadline shall result in the Apportionment being rescinded without further board action.

	<b>APPL</b>	<b>ICANT</b>	DATA
--	-------------	--------------	------

Applicant:Martinez UnifiedPTN:61739 - 36Application No:50/61739-00-005County:Contra CostaSchool Name:Las Juntas ElementaryFiling Basis:District-wide

#### HISTORY OF PROJECT FUNDING

					State
	Fund	Proposition	Previously	Authorized	Apportionment
	Code		Authorized	This Action	This Action
State Share					
NC/Add. Grant	001-2324	GF	\$	\$ 4,404,010.00 \$	4,404,010.00
<b>Applicant Share</b>					
<b>District Contribution</b>				4,404,010.00	
Total			\$ 0.00	\$ 8,808,020.00 \$	4,404,010.00

Funding Source: General Funds 2023/2024

APPLICATION DATA		PROGRAM GRANT DATA					
Type of Project:	Elementary School	Automatic Sprinkler System	\$	27,475.00			
Pupils Assigned:	<b>K-6</b> : 25	Base Grant	\$	1,502,100.00			
	Severe: 25	Fire Detection	\$	2,450.00			
Number of Classrooms:	4	Off Site	\$	91,331.00			
Addition to Existing Site:	No	Service Site Development	\$	2,367,602.00			
Master Plan Acres:	9.9	Small Size Project	\$	180,252.00			
Recommended Acres:	7.9	Utilities	\$	232,800.00			
Existing Acres:	9.38	Total State Share (50%)		4,404,010.00			
Proposed Acres:	0.0	Applicant Share (50%)		4,404,010.00			
		Total Project Cost	\$	8,808,020.00			

#### STIPULATED TERMS & NEXT STEPS

A valid Fund Release Authorization (Form SAB 50-05) must be signed by the designated District Representative and must be received by the Office of Public School Construction prior to 11:59 p.m. within 180 calendar days of SAB approval of the Apportionment for this project. The form may be submitted electronically via OPSC Online or via email to OPSCApplicationReviewTeam@dgs.ca.gov.

The Applicant shall ensure that it is in compliance with all applicable laws, regulations and certifications it made on the program forms.

The Applicant is required to submit a signed Grant Agreement for the project prior to or concurrent with a valid Fund Release Authorization (Form SAB 50-05). Failure to submit an executed Grant Agreement and valid Form SAB 50-05 prior to the deadline shall result in the Apportionment being rescinded without further board action.

# REPORT OF THE EXECUTIVE OFFICER State Allocation Board Meeting, April 3, 2024

# CHARTER SCHOOL FACILITIES PROGRAM EXTENSION TO CONVERSION DEADLINE

#### PURPOSE OF REPORT

To present Chico Unified School District's (Applicant) request for a one-year extension to the conversion deadline for its Charter School Facilities Program (CSFP) hybrid new construction and rehabilitation project.

#### **DESCRIPTION**

Applicants participating in the CSFP must convert a Preliminary Charter School Apportionment (PSCA) to an adjusted grant apportionment within a four-year period pursuant to School Facility Program (SFP) Regulation Section 1859.166. This item requests a one-year extension to the conversion deadline for the Applicant's hybrid new construction and rehabilitation project, application numbers 54/61424-00-006 and 007, pursuant to SFP Regulation Section 1859.166.1.

#### **AUTHORITY**

See Attachment A.

#### **BACKGROUND**

The CSFP provides PCSAs (reservations of bond authority) for new construction and rehabilitation projects. The PCSA for a CSFP project must be converted within a four-year period to an adjusted grant apportionment meeting all the SFP Regulation requirements, unless a single one-year extension is granted by the State Allocation Board (Board).

Applicants may request the Board to approve a single one-year extension. The request will be approved when the Applicant meets the criteria in (a) or (b):

- a) The charter school has provided evidence of both of the following:
- The California Department of Education (CDE) has made a contingent or final approval of the proposed site; and,
- The Division of the State Architect (DSA) has confirmed that the final plans for the project have been submitted to the DSA for review and approval.
- b) Other evidence satisfactory to the Board justifying the extension.

## **STAFF ANALYSIS/COMMENTS**

The project will consist of rehabilitating district-owned facilities at a site owned by the Chico Unified School District and constructing additional facilities that will add capacity to the site. The project has been delayed due to the pandemic and cashflow issues. The Applicant has received final plan approval from the Division of the State Architect

and anticipates receiving final plan approval from the California Department of Education in March 2024. The Applicant plans to submit a complete conversion application after the November 2024 election, which will provide bond funding for the Applicant match. The current conversion deadline for the project was February 26, 2024. The request for the one-time, one-year extension was received by OPSC on January 19, 2024. If approved, the new deadline will be February 26, 2025.

Staff has reviewed the Applicant's request (Attachment B) and determined that it provides satisfactory evidence to justify the extension. Staff supports the Applicant's request for a one-year extension to the conversion deadline.

#### **RECOMMENDATION**

Approve the Applicant's request for a one-year extension to the conversion deadline. Require that the PCSAs for application numbers 54/61424-00-006 and 007 be converted to final apportionments by February 26, 2025, or the PCSAs will be rescinded, and the bond authority returned to the CSFP.

#### ATTACHMENT A

#### <u>AUTHORITY</u>

School Facility Program (SFP) Section 1859.166. Time Limit on Preliminary Charter School Apportionment.

- (a) A complete request to convert a Preliminary Charter School Apportionment to a Final Charter School Apportionment pursuant to Section 1859.165 shall be made within four years of the date of the Preliminary Charter School Apportionment unless the Charter School received approval of an extension pursuant to Section 1859.166.1.
- (b) If (a) is not met, and the Charter School has not received an advance release of funds as provided in Section 1859.164.2, the following will occur:
- (1) the Preliminary Charter School Apportionment shall be rescinded and any remaining Preliminary Charter School Apportionment, not released to the Charter School, shall be transferred to the Unrestricted Charter School Fund within the appropriate Charter School Facility Account, and;
- (2) the SFP New Construction Eligibility will be increased by the number of unhoused pupils pursuant to Section 1859.162.2 for the school district that physically contains the Charter School within its geographical boundaries.
- (c) If (a) is not met, and the Charter School has received an advance release of funds as provided in Section 1859.164.2, the following will occur:
- (1) The Preliminary Charter School Apportionment shall be rescinded and any remaining Preliminary Charter School Apportionment, not released to the Charter School, shall be transferred to the Unrestricted Charter School Fund within the appropriate Charter School Facility Account, and;
- (2) Funds released pursuant to Section 1859.164.2(a) shall be reduced to cost incurred and closed-out pursuant to Section 1859.106 with a corresponding SFP new construction baseline eligibility adjustment for the pupils assigned to the Preliminary Charter School Application. The adjustment to the baseline eligibility shall be based on the ratio of the number of unhoused pupils pursuant to Section 1859.162.2 and the project capacity which generated the project funding to the eligible expenditures. Any funds released are subject to the fifty percent local matching share requirement as required by EC 17078.54(d). Funds returned pursuant to Section 1859.106 shall be transferred to the Unrestricted Charter School Fund within the appropriate Charter School Facility Account, and;
- (3) Funds released pursuant to Section 1859.164.2(b) shall be subject to the provisions of Section 1859.171.

SFP Section 1859.166.1. Preliminary Charter School Apportionment Time Limit Extension.

A Charter School that has received a Preliminary Charter School Apportionment may request a single one-year extension of the time limit prescribed in Section 1859.166(a). The Board shall approve the request provided the criteria in (a) or (b) are met:

- (a) The Charter School has provided evidence of both of the following:
- (1) The CDE has made a contingent or final approval of the proposed site; and,
- (2) The DSA has confirmed that the final plans for the project have been submitted to the DSA for review and approval.
- (b) Other evidence satisfactory to the Board justifying the extension.



Erin Cunneen
Program Analyst
Office of Public School Construction
State of California, Department of General Services
707 Third Street, West Sacramento, CA 95605

RE: Charter School Facilities Program
OPSC Application Number 54/61424-00-006 and 54/61424-00-007
Extension Request

January 19, 2023

Dear Ms. Cunneen,

Pursuant to School Facility (SFP) Program Regulation Section 1859.166.1, this letter serves as a formal request for a one (1) year extension of the time limit prescribed in 1859.166(a) for the Charter School Facility Program applications 54/61424-00-006 and 54/61424-00-007 at Inspire School of Arts and Sciences.

The project received Division of State architect approval on 11/19/2021 and Preliminary Plan Approval from the California Department of Education on 10/26/2022, and we anticipate receiving final CDE plan approval by March 2024.

The project has been delayed due to the pandemic and cashflow issues. We do anticipate submitting the full conversion application to OPSC following the November 2024 election, as the project is dependent on a local bond to match State funding.

Should you have any questions, please do not hesitate to contact our facility consultant, Jamie King-Iseman of King Consulting, at 916-505-6149 or at <a href="mailto:jamie@kinginc.com">jamie@kinginc.com</a>.

Sincerely,

Julia M. Kistle

Director, Facilities & Construction

ulia M. Kistle

## REPORT OF THE EXECUTIVE OFFICER State Allocation Board Meeting, April 3, 2024

## SCHOOL DISTRICT APPEAL REQUEST

#### **SCHOOL DISTRICT DATA**

School District: <u>Los Angeles Unified</u> Application Number: <u>55/64733-00-022</u> Total District Enrollment: 538,295

County: Los Angeles

School Name: <u>Ulysses S. Grant Senior High</u>

Project Grade Level: <u>9-12</u> Financial Hardship: <u>No</u>

#### **PURPOSE OF REPORT**

To present the District's request to amend the equipment list of a previously approved Career Technical Education Facilities Program (CTEFP) funding application.

#### **DESCRIPTION**

At the April 28, 2021, meeting, the State Allocation Board (Board) approved an apportionment for \$3 million for this CTEFP project that included \$316,566 in grants for equipment. After that approval, the District submitted a *School District Appeal Request* (Attachment A) to amend the originally approved equipment list associated with the project. Staff has reviewed the District's request and supports the change of equipment items.

#### <u>AUTHORITY</u>

School Facilities Program Regulation Section 1859.193 states, in part "Equipment purchased under the Career Technical Education Facilities Program must have an average useful life expectancy of at least ten years pursuant to Education Code 17078.72(a)."

#### BACKGROUND

The CTEFP provides a maximum of \$3 million in grants for new construction projects and \$1.5 million for modernization projects, inclusive of equipment. Statute requires that equipment has an average useful life expectancy of ten years. To be complete, grant applications must include a detailed cost estimate of construction, site development, and an itemized equipment list.

The District submitted a CTEFP Funding Application during Cycle 5 for new CTE facilities in the Arts, Media, and Entertainment Industry Sector on February 14, 2019. The project was approved for placement on the Unfunded List (Lack of AB 55 Loans) on May 22, 2019 and received an Apportionment as a reservation of funds May 27, 2020 (Attachment B). The \$3 million awarded for the project was the maximum grant allowed by statute, which included grants for construction of a new facility and equipment for the program. As a reservation of funds, the District was provided 12 months from the Apportionment date to submit the required California Department of Education and Division of the State Architect plan approvals to the Office of Public School Construction (OPSC). Following these approvals, and due to previously approved equipment items being no longer available for purchase, the District determined that it needed to amend the originally approved equipment list. Thus, on October 23, 2023, the District submitted the attached *School District Appeal Request* (Form SAB 189), which is included as Attachment A.

#### STAFF ANALYSIS/STATEMENTS

#### **DISTRICT POSITION**

As noted in its Form SAB 189, the District requests "equipment substitutions for an SAB-approved Production Managerial Arts funding application."

District states that "the equipment substitutions found in this equipment scope revision are attributed to discontinued models that can no longer be purchased" and that "the vendor who quoted the equipment in the original application has provided recommendations for these discontinued models."

Request Adjustment to Eligible Cost Categories:

The District is submitting a revised Form SAB 50-10 to adjust the Eligible Costs (Section 9). The previously approved SAB 50-10 had a 50 Percent Equipment cost of \$316,566.48 and a 50 Percent Construction cost of \$2,683,433.52 for a total Eligible Project Cost (50%) of \$3,000,000.00. The District is requesting to decrease the 50 percent equipment cost to \$234,515.08 to reflect the current cost of equipment, equipment substitutions, and quantity reductions. Accordingly, the District is requesting to increase the 50 Percent Construction cost to \$2,765,484.92 so that the Eligible Project Cost (50%) and CTEFP grant continues to total \$3,000,000.00.

In support of its request, the District has submitted the following documentation:

- 1. Complete list of previously SAB Approved Items.
- 2. Original Vendor Quote.
- 3. Proposed Substitute Items.
- 4. Updated Vendor quote.
- 5. Approval of Substituted Items by Grant High School Video Production Academy Collaborative.
- 6. Substantiation of 10-year average life expectancy: No additional documentation is provided with this appeal because the District requested that OPSC consider the prior acceptance of the 10-year average useful life of the original items (which are no longer available) to apply to the proposed equipment substitute items.

The full text of the District's appeal request is included as Attachment A.

#### **STAFF POSITION**

The District requests to amend the originally approved equipment item list of its CTEFP funding application (55/64733-00-022) and to adjust the previously approved eligible costs to align the funding allocations with the proposed equipment list. OPSC staff reviewed the District's request and determined that all items on the District's proposed list of replacement items could be approved as presented. In addition, if the Board were to approve the proposed equipment list, the total funding amount would remain the same, but the allocations for construction and equipment would be adjusted commensurate with the newly approved equipment list.

#### **STAFF ANALYSIS/STATEMENTS** (cont.)

The District advised OPSC that the proposed equipment list is not an expansion of the originally approved list. The District demonstrates in the attachment that the original items were kits that included multiple items, and are now broken out into their individual components and discontinued items are being replaced with the more current models. Some quantities are changed to meet these changes as well. The proposed equipment list itemizes the replacement components for the original items as recommended by the vendor and approved by the Grant High School Video Production Academy Collaborative.

In order to satisfy the average 10-year life expectancy substantiation requirement, in the Form SAB 189 the District requests OPSC consider the prior acceptance of the 10-year average useful life of the original items (which are no longer available) to apply to the proposed new equipment substitute items. Given the substitute items directly replace the discontinued models/kits contained on the original approved equipment list, OPSC accepted the District's prior 10-year average useful lifespan substantiation for the new proposed equipment items.

The proposed amended list represents a reduction in the total equipment allocation. Because the project was awarded the maximum amount allowed by statute of \$3 million, the change in equipment requested would not have altered the Apportionment if it had been done prior to approval. The original Apportionment is included as Attachment A for reference. Due to the lesser cost of the proposed equipment items, the District is requesting that the project allocations between construction and equipment be adjusted so that the funds not spent on equipment be applied to the construction costs, because the combined total with both state and district matching share exceeds the program cap of \$6 million. The change in allocations is represented in Attachment C. OPSC supports the District's request.

#### Conclusion

Staff supports the District's request to substitute the proposed equipment items from the originally approved list.

#### **RECOMMENDATION**

1. Approve the District's amended request listed below.

Previously Approved Equipment Item	Quantity	Proposed Equipment Item	Quantity
Acebil 2 STG 100mm Ball Trpd	5	Acebil Tripod Legs (100mm Bowl)	5
BW XS-PRO 30.5mm	5	BW XS-PRO 30.5mm	5
Heliopan 30.5 Neutral Density 0.3	5	Heliopan 30.5 Neutral Density 0.3	4
Heliopan 30.5 Neutral Density 1.2	5	Heliopan 30.5 Neutral Density 1.2	2

## **RECOMMENDATION** (cont).

Previously Approved Equipment Item	Quantity	Proposed Equipment Item	Quantity
Beachtek DXA-SLR Adapter	5	Beachtek DXA-MICRO-PRO Audio Adapter	5
SENSEI 82mm Step Up Ring Bundle	5	SENSEI 82mm Step Up Ring Kit	5
Kinotechnik PLT SMRT LED	5	Kinotechnik PLT SMRT LED	2
TUITOLECTIFIIK I ET OWITT EED	3	Kinotehnik Practilite 632 Bi-Color LED	3
Atomos Sumo 19" Master Caddy	5	Atomos Sumo 19" SE HDR Monitor, Recorder, and Switcher	5
Core Quad FLT MCR Kit	3	Core Quad Charger Kit	3
		SmallHD 702 TOUCH - 7" On-Camera Monitor	5
		SmallHD Screen Protector	5
		SmallHD Thin Gauge HDMI Cable - 12"	5
Small HD 702 Bright Full HD Field Monitor Kit	5	SmallHD 12" Thin and Short BNC CABLE - 12"	5
		Axler Articulating Arm 7"	5
		SmallHD D-TAP to Barrel Cable 36"	5
		Orca Hard-Shell Bag for 7" Monitors	5
		Hoodman Sun Hood for 7" Camera	5
		Monitors	
Benro Aero Travel Tripod	5	Benro C3883 Aero Travel Tripod	5
DJI Ronin Stabilizer	3	DJI Ronin 2 3-Axis Stabilizer	3
ZOOM H6	15	ZOOM H6 All Black Handy Audio Recorder	15
Sony RXO Camera	3	SONY RX0II Camera	3
Lexar Pro Workflow CR1	1	Lexar Pro Workflow CR2	1
Sony Alpha A7S2 Digital Camera	3	Sony Alpha A7S III Digital Camera	3
		Red Komodo 6K Camera Starter Pack RED Digital Cinema Komodo 6K Camera Starter Pack	5
Red Raven 4K Start Up Kit	5	Red Komodo 6K Camera Starter Pack RED Digital Cinema D-Tap-to-Power Cable 6'	5
' '		Core SWX Battery Plate	5
		Core 98WH V-Mount Battery Kit with Charger	5
		Red Sidewinder Multi-Tool	5
		Red Work Mat - 18" x 24"	5

## **RECOMMENDATION** (cont).

Previously Approved Equipment Item	Quantity	Proposed Equipment Item	Quantity
Sony Compact 4K XDCAM	3	Sony PXW-FX9 XDCAM 6K Full-Frame Camera System	3
		Canon EOS 5D Mark IV Digital Camera	10
Canon EOS Mark IV Digital Kit	10	SanDisk Extreme PRO SDXC 64GB Memory Card	10
Kit		Ruggard Journey 34 DSLR Shoulder Bag	10
		Watson Lithium-Ion Battery Pack	10
OBEN Alum Tripod	10	OBEN AT3565 Alum Tripod with BZ217T Head	10
Vello Freewave Remote	3	Vello Freewave Remote	3
MEFOTO Quick Release Plate	10	OBEN Quick Release Plate	10
MEFOTO Tripod Kit	10	BENRO Tripster Travel Tripod	10
American-DJ Controller	1	American-DJ 3.0 DMX Controller	1
Audio-Technica Podcasting Bundle	1	Audio-Technica TWO PERSON Podcast Kit	1
Rode NT1Kit Mic	1	Rode NT1A Recording Kit	1
Samson Speaker	1	Samson Speaker	1
Ruggard IPAD Bag	1	Ruggard 11" Tablet/Notebook Sling Bag (Black)	1
Senal Shotgun Mic	10	Azden Powered Shotgun Video Mic	10
Canon XA30 Camcorder	8	Canon XA60 4K HD Professional Camcorder	8
Travel Stepladder/Handcart	3	Norris Model 700 Super Cart	1
Glidecam Tru-Horizon	3	Letus35 Helix JR. 1 AXIS - Aluminum	3
Revo Video Shoulder Support	10	Revo Video Shoulder Support (Black)	10
		Canon EOS 5D Mark IV DSLR Camera w/ Lens	10
Canon EOS Mark IV Kit with Lens	10	SanDisk Extreme PRO SDXC 64GB Memory Card	10
		Ruggard Journey 34 DSLR Shoulder Bag	10
		Watson Lithium-Ion Battery Pack	10
Pick Pico Dolly	1	Vidpro Skate Dolly Kit	1
Revo Scaled Skater Dolly &	1	Cinetics CineSkates Pro Tabletop Camera Dolly	1
Articulating Arm Kit		Pearstone 7.5" Articulating Arm	1
IMPAC 100W 2 Light Kit	3	IMPAC 2x-100w Monolight Kit	3
Wescott LED Photo Lighting Kit	1	Westcott Ulite LED Green Screen Photo Light Kit	1

## **RECOMMENDATION** (cont).

Previously Approved Equipment Item	Quantity	, , , ,	
Pearstone PSL3S 3-Step Ladder	1	Telesteps Folding Double Sided Stik Ladder 7'	1
Impact 22" Reflector	1	Impact 22" Collapsible Reflector	1
Balt Fly High Back Chair	25	Balt Ergo Ex Ergonomic Chair (Black)	25
Ikan On-Camera Monitor	3	FeelWorld FW568 V2 5.5" IPS 500 cd/m <sup>2</sup> On-Camera Monitor	3
Canon 70-200mm Lens	3	Canon 70-200mm Lens	3

2. Approve the amended funding item included as Attachment C.



#### LOS ANGELES UNIFIED SCHOOL DISTRICT

**Facilities Services Division** 

October 23, 2023

Tracy Sharp, Supervisor, Program Services Office of Public School Construction 707 Third Street, Fourth Floor West Sacramento, CA 95605

SAB 189 SCHOOL DISTRICT APPEAL REQUEST
LOS ANGELES UNIFIED SCHOOL DISTRICT: ULYSSES S. GRANT HIGH SCHOOL
CAREER TECHNICAL EDUCATION FACILITIES PROGRAM (CTEFP)
PRODUCTION MANAGERIAL ARTS APPLICATION EQUIPMENT SUBSTITUTION

SCHOOL FACILITY PROGRAM FUNDING APPLICATION NO. 55/64733-00-022 PROJECT TRACKING NUMBER 64733-5543; 64733-5955 LAUSD PROJECT 10366801

Dear Ms. Sharp:

The Los Angeles Unified School District (LAUSD) provides the attached SAB 189 School District Appeal Request for processing. Please find attached:

- Form SAB 189 School District Appeal Request
- SAB Approved Equipment List
- Original Vendor Quote
- 4. Substitute Equipment List
- Updated Vendor Quote
- 6. CTE Advisory Committee Approval of Equipment Substitution
- 7. Form SAB 50-10 Application for CTEFP Funding
- 8. CDE Equipment Substitution Confirmation Email

If you have questions or require additional information regarding this submittal, please contact Amy Meenan at amy.meenan@lausd.net or (213) 973-2412.

Sincerely,

Karen Lee Digitally signed by Karen Lee DN: cn=Karen Lee, o=LAUSD, ou=FLGF, email=karen Lee@lausd.net, c=US Date: 2023.10.23 07.03.11-07'00'

Karen Lee, Interim Director Facilities Legislation, Grants and Funding

**Enclosures** 

cc: LADOCS # only - Meenan, SFP Project File

STATE ALLOCATION BOARD OFFICE OF PUBLIC SCHOOL CONSTRUCTION

STATE OF CALIFORNIA

#### **SCHOOL DISTRICT APPEAL REQUEST**

SAB 189 (REV 10/09) Page 2 of 2

SCHOOL DISTRICT	APPLICATION NUMBER
Los Angeles Unified School District	55/64733-00-022
SCHOOL NAME	COUNTY
Ulysses S. Grant High School	Los Angeles
DISTRICT REPRESENTATIVE	E-MAIL ADDRESS
Karen Lee, Interim Director, Facilities Legislation, Grants and Funding	karen.lee@lausd.net

#### **Purpose of Request:**

The purpose of this SAB 189 appeal is to request equipment substitutions, equipment item quantity reduction, and adjustment to the eligible cost categories for an SAB approved CTEFP Production Managerial Arts funding application.

#### Request Equipment Substitution:

The District is requesting to substitute equipment items that have been discontinued and can no longer be purchased. The Substitute Equipment List provides information on which items have been discontinued and the vendor recommended substitute for these discontinued items.

#### Request Equipment Item Quantity Reduction:

The District is requesting to reduce the quantity of SAB-approved equipment items "Heliopan 30.5 Neutral Density 0.3" and "Heliopan 30.5 Neutral Density 1.2" due to lack of inventory and the vendor being unable to recommend substitute items.

#### Request Adjustment to Eligible Cost Categories:

The District is submitting a revised Form SAB 50-10 to adjust the Eligible Costs (Section 9). The previously approved SAB 50-10 had a 50 Percent Equipment cost of \$316,566.48 and a 50 Percent Construction cost of \$2,683,433.52 for a total Eligible Project Cost (50%) of \$3,000,000.00. The District is requesting to decrease the 50 percent equipment cost to \$234,515.08 to reflect the current cost of equipment, equipment substitutions, and quantity reductions. Accordingly, the District is requesting to increase the 50 Percent Construction cost to \$2,765,484.92 so that the Eligible Project Cost (50%) and CTEFP grant continues to total \$3,000,000.00.

Basis of Request:	
Law (Statute)	
Regulation	
Other (specify)	

#### **Description:**

Please find attached documents:

- SAB Approved Equipment List
- Original Vendor Quote
- Substitute Equipment List
- Updated Vendor Quote
- CTE Advisory Committee Approval of Substitute Equipment
- Form SAB 50-10
- CDE Confirmation Email

SIGNATURE OF AUTHORIZED DISTRICT REPRES		DATE	
Karen Lee	Digitally signed by Karen Lee	10/23/23	

#### SAB APPROVED EQUIPMENT LIST

## GRANT HIGH SCHOOL Application Number 55/64733-00-022

The project at Grant Senior High school consists of equipment and the construction of three Film/Video Production Program classrooms (one multi-media lab, one video production and broadcasting space, and one media/filmmaking classroom) for the Arts, Media, and Entertainment sector in the Production and Managerial Arts pathway.

## **EQUIPMENT LIST (ALLOWED AND DISALLOWED)**

						ALLOWED		
	EQUIPMENT DESCRIPTION		INIT COST	QUANTITY	′	ITEM	DISALLOWED ITEM	
1	Dana Dolly Track System	\$	1,149.00		\$	3,447.00	DISALLOWED ITEM	
2	Heliopan ND 0.6 Filter	\$	42.41		\$	212.05		
3	Heliopan ND 0.9 Filter	\$	61.46		\$	307.30		
4	Manfroto 75mm to 100mm Bowl Adapter	\$	32.88		\$	164.40		
5	Manfrotto Pro Fluid Video Head	\$	729.00		\$	3,645.00		
6	Acebill 2 STG 100mm	\$	390.00	5	\$	1,950.00		
7	Matthews the Slider Stand	\$	260.00	5	\$	1,300.00		
8	BW XS-PRO 30.5 mm	\$	61.58	5	\$	307.90		
9	Heliopan 30.5 Neutral Density 0.3	\$	42.41	5	\$	212.05		
10	Helipoan 30.5 Neutral Density 1.2	\$	79.99	5	\$	399.95		
11	B+W XS PRO 82mm	\$	272.85	5	\$	1,364.25		
12	Beachtek DXA-SLR Adapter	\$	290.00	5	\$	1,450.00		
13	IKAN 3 Point Light Kit	\$	1,425.00	5	\$	7,125.00		
14	SENSEI 82mm Step Up Ring Bundle	\$	34.85	5	\$	174.25		
15	Kinotechnik PLT SMRT LED	\$	3,099.00	5	\$	15,495.00		
16	Atomos Sumo 19" Master Caddy	\$	1,899.00	5	\$	9,495.00		
17	Core Quad FLT MCR Kit	\$	1,999.00	3	\$	5,997.00		
18	Small HD 702 Bright Full HD Field Monitor	\$	1,699.00	5	\$	8,495.00		
19	Sachtler ACE XL Fluid Head	\$	999.00	5	\$	4,995.00		
20	Benro Aero Travel Tripod	\$	550.00	5	\$	2,750.00		
21	DKI Ronin Stabilizer	\$	6,499.00	3	\$	19,497.00		
22	Benro BV10 Tripod Kit	\$	750.00	5	\$	3,750.00		
23	ZOOM H6	\$	319.00	15		4,785.00		
24	Tascam DR-60D	\$	180.00		\$	900.00		
25	Tascam DR-10L	\$	180.00	10		1,800.00		
26	Rycote Windshield Kit	\$	450.00	10	_	4,500.00		
27	Rode NTG-3 Deluxe Shotgun Kit	\$	1,049.00	10		10,490.00		
28	Sony RXO Camera	\$	660.00		\$	1,980.00		
29	Lexar Pro Workflow CR1	\$	36.95	1	\$ \$	36.95		
30 31	Canon 16-35 Lens	\$	1,949.00	5	\$	9,745.00 10,197.00		
32	Sony E Mount Lens Red Mini Mag 480GB	۶ \$	3,399.00 1,749.00	10		17,490.00		
33	Sony Alpha A752 Digital Camera	\$	2,549.00		\$	7,647.00		
34	Canon EOS Camera Body	\$	7,499.00		\$	37,495.00		
35	Red Raven 4K Start Up Kit	\$	12,299.00		\$	61,495.00		
36	Sony Compact 4K XDCAM	\$	8,499.00		\$	25,497.00		
37	Canon EOS Mark IV Digital Kit	\$	3,199.00	10		31,990.00		
38	OBEN Alum Tripod	\$	135.00	10		1,350.00		
39	OBEN Quick Release Plate	\$	22.99	10		229.90		
40	Vellow Freewave Remove	\$	59.95		\$	179.85		
41	Vellow Wired Remote	\$	7.95	10		79.50		
42	Sunwayfoto Bracket for Canion 5D	\$	59.95	10		599.50		
43	Manfrotto 190XPROS Tripod	\$	219.84	10		2,198.40		
44	MEFOTO Quick Release Plate	\$	28.00	10		280.00		

45	METOTO Tain and Mit	۲.	170.00	10	۲.	1 700 00	
45 46	MEFOTO Tripod Kit OBEN Ball Head	\$ \$	179.99 149.95	10 10	_	1,799.90	
-		\$ \$		10		1,499.50	
47	Ruggard Memory Case Card	\$	6.99			69.90	
48	Genaray 312 ON Camera Light	\$	189.00	4	\$	756.00	
49	Impact Large Clip Clamp	\$	44.95	4	\$	179.80	
50	ETC Lighting Console		1,599.00	1	\$	1,599.00	
51	American-DJ Male	\$	9.34	1	\$	9.34	
52	Hosa DMX Cable	\$ \$	62.95	1	\$	62.95	
53	American-DJ Controller		299.99	1	\$	299.99	
54	Photogenic Matrix Three Light Kit	\$	1,099.00	3	\$	3,297.00	
55	DEEJAY Mixer Case	\$	109.00	1	\$	109.00	
56	Pro Filter Pack	\$	22.95	1	\$	22.95	
57	Audio-Technic Podcasting Bundle	\$	429.95	1	\$	429.95	
58	Rode NT1KIT Mic	\$	290.00	1	\$	290.00	
59	Samson Speaker	\$	85.99	1	\$	85.99	
60	Kopul CBL	\$	9.95	1	\$	9.95	
61	Ruggard IPAD Bag	\$	9.95	1	\$	9.95	
62	Rode Cable for Video Mic	\$	10.99	10	_	109.90	
63	Senal Shotgun Mic	\$	79.00	10	_	790.00	
64	Pearstone Mini Male Cable	\$	6.99	1	\$	6.99	
65	Auray Mic Case	\$	12.99	1	\$	12.99	
66	Rode On Camera Mic	\$	72.00	10	_	720.00	
67	Rode Micro Boompole	\$	49.00	5	\$	245.00	
68	Rode On-Camerica Mic and Windbuster	\$ \$	299.00	10	_	2,990.00	
69 70	Rode Ext Cable	\$	30.00 8.99	5	\$	150.00 8.99	
71	XUMA USB Charger	\$ \$	9.99	1 1	\$ \$	9.99	
72	Rode XLR Adpater Audio Technical Pro Stud	\$ \$	134.00	20	-	2,680.00	
73	Kopul Headphone CBL	\$	14.95	1	۶ \$	14.95	
74	Hosa STR	\$	6.45	1	\$	6.45	
75	Canon XA30 Camcorder	\$	1,499.00	8	\$	11,992.00	
76	Rode Dead Cat Wind Muff	\$	37.17	1	\$	37.17	
77	Rode Videomic	\$	199.00	20	-	3,980.00	
78	Canon 24-70mm Lens	\$	1,649.00	3	\$	4,947.00	
79	Winstead File Cabinet	\$	417.95	8	\$	3,343.60	
80	Dana Dolly Kit	\$	1,149.00	3	\$	3,447.00	
81	Travel Stepladder/Handcart	\$	79.00	3	_	237.00	
82	Remin Tri-kart	\$	229.00	1	\$	229.00	
83	Impact C Stand	\$	104.95	1	\$	104.95	
84	Gildecam XR-PRO	\$	249.00	3	_	747.00	
85	Gildecam Docking Bracket	\$	89.00	3	_	267.00	
86	Gildecam Tru-Horizon	\$	549.00	3	_	1,647.00	
87	Gildecam Handheld Stabilizer	\$	749.00	3	_	2,247.00	
88	Revo Video Shoulder Support	\$	79.95	10		799.50	
89	Revo Hand Grip	\$	14.95	10		149.50	
90	Revo Shoe Adapter	\$	6.95	20		139.00	
91	Arco Video Dr. Bag	\$	134.00	5	_	670.00	
92	Arco Video Shoulder Support	\$	89.95	5	\$	449.75	
93	Ruggard DSLR Backpack	\$	149.00	3	\$	447.00	
94	Canon EOS Mark IV Kit with lens	\$	4,099.00	10	\$	40,990.00	
95	Dot-line Medium Ball Head	\$	25.95	5	\$	129.75	
96	Pick Pico Dolly	\$	54.99	1	\$	54.99	
97	Oben Reducer	\$	2.49	1	\$	2.49	
98	Vello Cold Shoe Ball head	\$	19.95	1	\$	19.95	
99	Revo Saled Skater Dolly	\$	68.90	1	\$	68.90	
100	Glide SYL Track Dolly	\$	149.00	3	\$	447.00	

<b>101</b> G	Glide 12' Aluminum Track	\$	149.00	2	\$	447.00		1
	MPAC 100W 2 Light Kit	\$	303.85	3		911.55	<b>—</b>	
	Raya Reflector	\$	23.95	10		239.50		
	Elvid Dry Erase Clopper Set	\$	49.50	10		495.00	<b>—</b>	
	Wescott LED Photo Lighting Kit	\$	279.00	10	\$	279.00		
	Pearstone PSL35 3-Step Ladder	\$	279.00	1	\$	279.00		
	mpact 22" Reflector	\$	12.95	1	\$	12.95	<b>—</b>	
	Smith Victor 3 Three Light Shooting Table	\$	589.95	1	\$	589.95		
	Balt Fly High Back Chair	\$	119.37	25	\$	2,984.25		
	Eiko 3200K Lamp	\$	4.99	1	\$	4.99		
	kan On-Camera Monitor	\$	279.00	3	\$	837.00		
-	Canon 70-200mm Lens	\$	1,849.00	3	\$	5,547.00	<b>—</b>	
	Mac Pro	\$	6,339.00	45	٦	3,347.00	\$	285,255.00
	Bundle Ipad Pro	\$	459.00	45			\$	20,655.00
	Magic Trackpad	\$	116.00	45			\$	5,220.00
	Magic Keyboard	\$	116.00	45			\$	5,220.00
	Smart Keyboard Ipad	\$	152.00	45			\$	
	Smart Reyboard Ipad Smart Cover Ipad	\$	53.00	45	$\vdash$		\$	6,840.00 2,385.00
-	Pro Apps Bundle for Education	\$	199.99	45	$\vdash$		\$	8,999.55
	Belkin HDMI Cable	\$	27.00	1	$\vdash$		\$	27.00
	Remote Loop	\$	11.70	1	$\vdash$		\$	11.70
	Sony Rechargeable Battery Pack for RXO Camera	\$	39.99	4	$\vdash$		\$	159.96
	Sony 64 GB Micro SDHC	\$	59.95	10			\$	599.50
	Song USB TRVL Charger and Battery Kit	\$	49.95	10			\$	499.50
	exar Multi-card USB	\$	25.58	10			\$	255.80
	DJI Phantom 4 Pro Quadcopter	\$	1,699.00	2			\$	3,398.00
+	OJI INSPR Flight Battery	\$	150.00	4			\$	600.00
-	Sony 256GB Card	\$	399.95	10			\$	3,999.50
	Sandisk Extremepro	\$	349.95	10			\$	3,499.50
	Sandisk Extreme Pro	\$	66.95	20			\$	1,339.00
	Sony 128GB Card	\$	189.95	15			\$	2,849.25
	Sandisk 32GB	\$	20.97	20			\$	419.40
	exar Pro 1000X Memory Card	\$	97.22	20			\$	1,944.40
	Sandisk 32GB - 90MBS	\$	18.99	20			\$	379.80
	Sandisk 16GB	\$	10.99	20			\$	219.80
	Watson Battery Pack	\$	59.99	20			\$	1,199.80
	Duracell AA 4PK	Ś	4.95	30			Ś	148.50
	Squaretrade 3 Year Cam Warranty	\$	304.19	3			\$	912.57
	Squaretrade 3 Year Cam Warranty	\$	710.99	5			\$	3,554.95
	Squaretrade 3 Year Cam Warranty	\$	800.99	3			\$	2,402.97
	Squaretrade 3 Year Cam Warranty	\$	399.51	10			\$	3,995.10
	Squaretrade 3 Year Cam Warranty	\$	205.19	8			\$	1,641.52
	Duracell AAA 24 Pack	\$	18.95	30			\$	568.50
	Duracell AAA 2 pack	\$	2.95	1			\$	2.95
	Duracell 9V Battery	\$	2.99	1			\$	2.99
	Duracell AA 24 Pack	\$	17.95	30			\$	538.50
<b>147</b> S	Swit Replacement Battery	\$	46.00	4			\$	184.00
<b>148</b> S	Sandisk Extreme Pro Kit	\$	99.99	10			\$	999.90
<b>149</b> V	/ictorinox Multi Tool	\$	91.00	1			\$	91.00
<b>150</b> S	Setwear Hot Hand Glove	\$	46.99	1			\$	46.99
<b>151</b> G	Garfield Belt Tape Roll Bungee	\$	10.40	1			\$	10.40
<b>152</b> Ir	mpact Gaffer Tape Yellow	\$	16.95	25			\$	423.75
<b>153</b> Ir	mpact Gaffer Tape Black	\$	15.95	25			\$	398.75
<b>154</b> S	Sandisk 64GB USB	\$	21.95	20			\$	439.00
				-	1		,	F 00
	Sensei Cleaning Cloth	\$	5.00	3			\$ \$	5.00 119.85

.57	Field Spray Bottle \$	3	.99	3	\$	11.97
	•		•	•	•	
	Subtotal			\$ 431,	,995.42 \$	372,475.62
	Tax (9.5%)			\$ 41,	,039.56 \$	35,385.18
	Shipping and Handling (10%)			\$ 43,	,199.54 \$	37,247.50
	Anchoring, Installation & Set-Up (30%)			\$ 129,	,598.63 \$	111,742.69
	SUBTOTAL OF EACH SECTI	ON		\$ 645,	833.15 \$	556,851.0
				-	•	
	TOTAL EQUIPMENT COST (ALLOWED AN	D DIG V	LLOWED	) \$		1,202,684.20



For Pricing Requests, Purchase Orders, and Customer Service:

800-947-8003 212-239-7503





Federal Government: gsa@bhphoto.com

The Professional's Source

420 Ninth Avenue, New York City, NY 10001 • www.bhphotovideo.com

**Prices Are Valid Until:** 

11/24/17

**Bid No.:** 702276880

Sold To:

Lausd M&O Central Office 333 S Beaudry Ave 22Nd Floor **Attn: Accounts Pavable** LOS ANGELES, CA 90017

Ship To: **Grant High School** 

13000 Oxnard Blvd. **Attn: David Guest NORTH HOLLYWOOD, CA 91602** 

(818)257-4384

Bill Phone: (213)241-1121

Fax Phone: (213)241-8948

Date			Ship Via				
11/09/	17	73613652	N/A	10C	MULTIPLI	Ε	
Qty Ord		lte	em Description	1	SKU# MFR#	Item Price	Amount
3	DANA	A DANA DOLLY UNIVERSAL	RENTAL KIT/RE	EG .	DADDURK1 (DDURK1)	1,149.00	3,447.00
5		DPAN 30.5mm ND 0.6 (4x) FIL s Is A Special Order Item, An		able.	HEND.630.5 (730536)	42.41	212.05
5		DPAN 30.5mm ND 0.9 (8x) FIL s Is A Special Order Item, An		able.	HEND.930.5 (730537)	61.46	307.30
5	MANE	ROTTO ADAPTER 75mm BA	ALL TO 100mm I	BOWL/REG	MA319 (319)	32.88	164.40
5	MANFROTTO 509HD PRO FLUID VIDEO HEAD/REG				MA509HD (509HD)	729.00	3,645.00
5	ACEB	BIL 2 STG 100mm BALL TRPI	D/MS-5 SPRDR/0	CASE/REG	ACT1002M (T1002M)	390.00	1,950.00
4	SONY	RECHARGEABLE BATTER	Y PACK f/RX0 C	AMERA/REG	SONPBJ1 (NPBJ1)	39.99	159.96
5	MATT	HEWS THE SLIDER STAND	REG		MASSLIDER (249561)	260.00	1,300.00
10	SONY	64GB MICRO SDHC UHS-1	MEMORY CARD	)/REG	SOMSD64GBU1 (SR64UXATQ)	59.95	599.50
5	B+W	B+W XS-PRO/ 30.5mm (NANO-MC) #806 ND1.8/REG			BW80630.5 (1089214)	61.58	307.90

**Continued on Next Page ...** 

For Pricing Requests, Purchase Orders, and Customer Service:

800-947-8003 212-239-7503





Federal Government: gsa@bhphoto.com

The Professional's Source

420 Ninth Avenue, New York City, NY 10001 • www.bhphotovideo.com

Date			Ship Via	-		
11/09/1	7 73613652	N/A	Slsm	MULTIPLE	Ξ	
Qty Ord	Ite	m Description		SKU# MFR#	Item Price	Amount
10	SONY USB TRVL CHRGR & BATT	ERY KIT f/RX0 C	AM/REG	SOACCTRDCJ (ACCTRDCJ)	49.95	499.50
5	HELIOPAN 30.5mm NEUTRAL DEI This Is A Special Order Item, An	HEND.330.5 (730535)	42.41	212.05		
5	HELIOPAN 30.5mm NEUTRAL DEI This Is A Special Order Item, An	HEND1.230.5 (730583)	79.99	399.95		
10	LEXAR MULTI-CARD 25-IN-1 USB	LECR251 (LRW025URBNA)	25.58	255.80		
5	B+W XS PRO/ 82mm (NANO-MC) N	BWNDVXSP82 (661075252)	272.85	1,364.25		
5	BEACHTEK DXA-SLR ACTIVE DSI	BEDXASLRULTR (DXASLRULTRA)	290.00	1,450.00		
5	IKAN IB508-V2 3-POINT LIGHT KIT	IKIB508V2KIT (IB508V2KIT)	1,425.00	7,125.00		
5	SENSEI 82mm STEP UP RING BUI	NDLE/REG		SESUR5282K	34.85	174.25
	CONSISTS OF:					
	5 SENSEI 52-82mm STEP	UP RING/REG		SESUR5282 (SUR5282)		
	5 SENSEI 58-82mm STEP	UP RING/REG		SESUR5882 (SUR5882)		
	5 SENSEI 62-82mm STEP	UP RING/REG		SESUR6282 (SUR6282)		
	5 SENSEI 67-82mm STEP	UP RING/REG		SESUR6782 (SUR6782)		
	5 SENSEI 72-82mm STEP	UP RING/REG		SESUR7282 (SUR7282)		
	5 SENSEI 77-82mm STEP	UP RING/REG		SESUR7782 (SUR7782)		
5	KINOTEHNIK PLT 602 BI-CLR SMF	RT LED FRSNL/A	ACC-3EA/REG	KIPRACT602K4 (PRACT602K4)	3,099.00	15,495.00
2	DJI PHANTOM 4 PRO+ OBSIDIAN	ED QUADCOPT	ER/REG	DJP4PPOE (CPPT00002301)	1,699.00	3,398.00



For Pricing Requests, Purchase Orders, and Customer Service:







Federal Government: gsa@bhphoto.com

The Professional's Source

420 Ninth Avenue, New York City, NY 10001 • www.bhphotovideo.com

Date	:	Customer Code	stomer Code Terms Salesperson S		Ship V	Ship Via		
11/09/1	17	73613652	N/A	Slsm	MULTIP	LE		
Qty Ord		lt	em Description		SKU# MFR#	Item Price	Amount	
5	АТОМО	OS SUMO 19" MNTR MAST	TER CADDY IIx1 A	AC P/S/REG	ATOMSUMO19M (ATOMSUMO19M)	1,899.00	9,495.00	
10	TENBA	HDSLR/VIDEO BACKPAC	CK 22" BLACK/RE	EG .	TE22HDSLRVBB (638319)	330.00	3,300.00	
10	ARCO \	VIDEO DR. BAG 40/REG			ARCSD40B (CSD40B)	180.00	1,800.00	
4	DJI INS	PR 2 PT05 TB50 INTLGNT	FLIGHT BATT./R	DJI2P5TIFB (CPBX000202)	150.00	600.00		
3	CORE	QUAD FLT MCR V-MNT KI	T/HYPRCR SLM8	RED/REG	COFLEETQM4SC	1,999.00	5,997.00	
	CO	NSISTS OF:						
		CORE DIGITAL FOUR P	OSITION V-MT	FAST CHARGR/REG	COFLEETQM4S (FLEETQM4S)			
	12	CORE SWTRNX HYPE	RCORE SLIM H	COHC8R (HC8R)				
5	SMALL	HD 702 BRIGHT FULL HD	FIELD MONITOR	/KIT/REG	SMMON702KIT1 (MON702KIT1)	1,699.00	8,495.00	
	CO	NSISTS OF:						
		SMALLHD 702 BRIGHT	FULL HD FIELD	MONITOR/REG	SMMON702 (MON702)			
	5 \$	SMALLHD MICROFIBER	R CLEANING CL	_OTH/REG	SMCLOTHSMALL (LOTHSMALLHD)			
	5 8	SMALLHD 700 ACRYLIC	SCREEN PRO	TECTOR/REG	SMACCSP700AP (ACCSP700ACR)			
	5 8	SMALLHD THIN GAUGE	HDMI MALE C	ABLE - 12"/REG	SMSGLHDMIT12 (CBSGLHDMIT12)			
	5 5	SMALLHD 12" THIN and	SHORT SDI BI	NC CABLE - 12"/REG	SMSGLBNCMT12 (CSGLBNC2T12)			
	5 \$	SMALLHD 7" ARTICULA	ATING ARM MO	UNT/REG	SMACCMTARM7 (ACCMTARM7)			
	5 5	SMALLHD DCA5+DTAP	TO BARREL C	ONNECTOR CBL-36"/REG	SMPADPDCA5KT (PWRADPDCA5KT)			
	5 SMALLHD MONITOR CASE f/500 SRIES MONITR-MED/REG				SMHCSHSE300 (ACCCASESE300)			



For Pricing Requests, Purchase Orders, and Customer Service:

800-947-8003 212-239-7503





Federal Government: gsa@bhphoto.com

The Professional's Source

420 Ninth Avenue, New York City, NY 10001 • www.bhphotovideo.com

**Bid No.:** 702276880

Date		Customer Code	Terms	Salesperson		Ship Via		
11/09/1	7	73613652	N/A	Slsm		MULTIPLI	Ε	
Qty Ord		lte	em Description	1		SKU# MFR#	Item Price	Amount
	5	SMALLHD WRLSS RMT	CNTRL f/501/5	02/701/702 MNTR/REG		SMACCRMTBT1 (ACCREMOTEBT1)		
	5	SMALLHD 700 SUNHOO	D/REG			SMACCHD700 (ACCHOOD700)		
5	SACHT	TLER ACE XL FLUID HEAD/		SA1018C (1018C)	999.00	4,995.00		
5	5 BENRO AERO 7 TRAVEL VIDEO CABON FIBER TRIPOD/REG						550.00	2,750.00
3	DJI DJ	I RONIN 2 3-AXIS HANDHEI	DJRONIN2 (CPZM00000801)	6,499.00	19,497.00			
5	BENRO BV10 VIDEO TRIPOD KIT/REG					BEBV10 (BV10)	750.00	3,750.00
15	ZOOM H6 HANDY AUDIO RECORDER/REG					ZOH6 (H6)	319.00	4,785.00
5	TASCA	AM DR-60D MKII PORTABLE	E RECORDER FO	OR DSLR/REG		TADR60DMKII (DR60DMKII)	180.00	900.00
10	TASCA	M DR-10L MINI PORTABL	RECORDER w/L	AV MIC/REG		TADR10L (DR10L)	180.00	1,800.00
10	RYCOT	TE WINDSHIELD 4 KIT/REG				RYWSK4 (086001)	450.00	4,500.00
10	RODE	NTG-3 DELUXE SHOTGUN	KIT/REG			RONTG3DK	1,049.00	10,490.00
		NSISTS OF: RODE NTG-3 PRECISIO	ON RF-BIASED	SHOTGUN MIC/REG		RONTG3 (NTG3)		
	10	AURAY UNIV.SHOCK-N	INT f/CAMERA	SHOES/BOOM PLS/REG	i	AUDUSM1 (DUSM1)		
	10	RODE WS7 DELUXE W	INDSHIELD F/I	NTG3/REG		ROWS7 (WS7)		
	10	K-TEK 8'9" BOOM POL	E/WIRED/XLR	- GRAPHITE/REG		KTKEG100CC (KEG100CC)		
	10	KOPUL PREMIUM CBL	XLR/M to /F R	R/A NT-20'/BK/REG		KOM3020R (M3020R)		
	10	KOPUL PREMIUM CBL	XLR/M to /F R	/A -1.5'/BLK/REG		KOM3001.5R (M30015R)		

**Continued on Next Page ...** 



For Pricing Requests, Purchase Orders, and Customer Service:

800-947-8003 212-239-7503





Federal Government: gsa@bhphoto.com

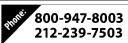
The Professional's Source

420 Ninth Avenue, New York City, NY 10001 • www.bhphotovideo.com

	e Customer Code							
11/09/1	73613652	N/A	Slsm	MULTIPL	MULTIPLE			
Qty Ord	lt	em Descriptio	n	SKU# MFR#	Item Price	Amount		
	10 AURAY BOOM POLE E	BAG f/34"CLO	SED BOOMS/S-GUN/REG	AUBPB34 (BPB34)				
	10 TY TY FORD'S AUDIO	BOOTCAMP F	FIELD GUIDE/REG	TYTFABCFG (978160643676)				
	10 AURAY GRIP - UNIVER	RSAL MIC HAN	ND GRIP/REG	AUGRIP (GRIP)				
3	SONY RX0 CAMERA/REG			SORX0 (DSCRX0)	660.00	1,980.		
1	LEXAR PRO WORKFLOW CR1 (C	EXAR PRO WORKFLOW CR1 (CFAST TB READER)/REG				36.		
5	CANON 16-35mm f/2.8L III (USM)	ANON 16-35mm f/2.8L III (USM) LENS/REG				9,745.		
3	SONY E MOUNT LENS/REG	SOSELP18110G (SELP18110G)	3,399.00	10,197.				
10	SONY 256GB XQD-G-E-J MEMOR	SONY 256GB XQD-G-E-J MEMORY CARD/REG				3,999.		
10	RED RED MINI-MAG 480GB/REG			REMM480G (7500090)	1,749.00	17,490.		
3	SONY ALPHA A7S2 DIGITAL CAN	MERA/REG		SOA7S2 (ILCE7SM2B)	2,549.00	7,647.		
10	SANDISK EXTREMEPRO CFAST	128GB 515R/44	0W RTLAM/REG	SAEPC128GBD (SDCFSP128GA4)	349.95	3,499.		
5	CANON EOS C200 EF CAMERA E	BODY/REG		CAC200EF	7,499.00	37,495.		
	This Is A Special Order Item, A	nd Is Not Returi	nable.	(2215C002)				
5	RED RAVEN 4K START-UP KIT (C	CANON EF MOU	INT)/REG	RERSUKEF	12,299.00	61,495.		
	CONSISTS OF:							
	5 RED RED RAVEN BRAII	N/REG		RERAVEN				
	This Is A Special Order Item, A	nd Is Not Returi	nable.	(7100223)				
	5 RED DSMC2 RED TOUC	CH 4.7" LCD/R	EG	REDSMC2RT47L (7300019)				
	5 RED DSMC2 V-LOCK BA	ATTERY MOD	ULE/REG	REDSMC2VLBM (7200049)				



For Pricing Requests, Purchase Orders, and Customer Service:







Federal Government: gsa@bhphoto.com

The Professional's Source

420 Ninth Avenue, New York City, NY 10001 • www.bhphotovideo.com

Date		Customer Code	Terms	Salesperson		Ship Via MULTIPLE			
11/09/1	17	73613652	N/A	Slsm	SI/		E		
Qty Ord		lte	em Description	n	SK MF		Item Price	Amount	
	10	CORE HYPERCORE SL	IM 14.8V BAT	TRY BRICK HC7R/REG	COHC7R (HC7R)				
	5	CORE TWO POSITION V	-TYPE CHARG	GER/REG	COGP2LS (GP2LSJ)	SJ			
	5	RED RED MINI-MAG 120	GB/REG		REMM120 (7500075)	OG			
	5	RED RED STATION RED	MINI-MAG - U	JSB 3.1/REG	RERSRM (7500084)	MU31			
	5	RED SIDEWINDER POCH	KET-SIZED MU	JLTI-TOOL/REG	RESWPS (7900440)	MT			
	5	RED WORK MAT - 18 x 2	4"/REG		RE1824W (0200001)	<b>M</b>			
3	SONY	COMPACT 4K XDCAM W/S	UPR 35 CMOS S	SENSOR/REG	SOPXWF (PXWFS72)	S7II	8,499.00	25,497.00	
10	CANO	N EOS 5D MARK IV DIGITAI	T/REG	CAE5D4J		3,199.00	31,990.00		
		ONSISTS OF: CANON EOS 5D MARK	IV DIGITAL C	CAE5D4 (1483C002)					
	Pr	ice After \$200.00 Instant	Rebate Exp.	11/18/17					
	Ma	anufacturer's Conditiona	l Rebate See (	Coupon					
	Ma	anufacturer's Conditiona	l Rebate See (	Coupon					
	Ma	anufacturer's Rebate Fre	e Item						
	10	SANDISK EXTREMEPR	O SDHC 64GE	3 - 95MB/s V30 CARD/RE	SAEPSD6 (DXXG064G6				
	10	RUGGARD JOURNEY 3	4 DSLR SHOU	JLDER BAG/REG	RUPSB13 (PSB134B)	34B			
			Con	tinued on Next Page	•••			92	
								92	



For Pricing Requests, Purchase Orders, and Customer Service:

800-947-8003 212-239-7503





Federal Government: gsa@bhphoto.com

The Professional's Source

420 Ninth Avenue, New York City, NY 10001 • www.bhphotovideo.com

Date			Ship Via			
11/09/1	7 73613652	N/A	Slsm	MULTIPI	E	
Qty Ord		Item Description		SKU# MFR#	Item Price	Amount
	10 WATSON LP-E6N V2	REPLACEMENT B	BATTERY f/CANON/REG	WALPE6NV2 (B15442)		
10	OBEN 5SEC FOLD ALUM TRPE	O w/BC-217T BAL HE	AD/REG	OBAT3565BC21 (AT3565BC217T)	135.00	1,350.00
10	OBEN QR-10 QUICK RELEASE	PLATE/REG		OBQR10 (QR10)	22.99	229.90
3	VELLO FREEWAVE PLUS REM	IOTE f/CANON 2.4 GH	HZ/REG	VERWIIC (RWIIC)	59.95	179.85
10	VELLO WIRED REMOTE f/CAN	ON SUBMINI II/REG	VERSC1II (RSC1II)	7.95	79.50	
10	SUNWAYFOTO L BRACKET FO	DR CANON 5D MARK	SUPCL5DIIIR (PCL5DIIIR)	59.95	599.50	
10	MANFROTTO 190XPRO4 COM	MA190XPRO4 (MT190XPRO4)	219.84	2,198.40		
10	MEFOTO QUICK RLSE PLT f/B	MEPMU50 (PMU50)	28.00	280.00		
10	MEFOTO MEFOTO TRIPOD KIT	- RED/REG		MEA1350Q1R (A1350Q1R)	179.99	1,799.90
20	SANDISK EXTREME PRO SDH	C 128GB - 95MBS/ V3	80/REG	SAEPSD128GV3 (SDSDXXG128AN)	66.95	1,339.00
10	OBEN BALL HEAD - 2-KNOB W	/ITH FRICTION/REG		OBBC126 (BC126)	149.95	1,499.50
15	SONY 128GB XQD-G-E MEMOR	RY CARD/REG		SOXQD128GBGE (QDG128E)	189.95	2,849.25
		Conti	nued on Next Page			



For Pricing Requests, Purchase Orders, and Customer Service:

800-947-8003 212-239-7503





Federal Government: gsa@bhphoto.com

The Professional's Source

420 Ninth Avenue, New York City, NY 10001 • www.bhphotovideo.com

11/09/		Customer Code 73613652	Terms N/A	Salesperson Slsm	Ship Via MULTIPI		
Qty Ord		lte	em Description		SKU# MFR#	Item Price	Amount
20	SAND	DISK EXTREMEPRO SDHC 32	2GB - 95MB/s V30	CARD/REG	SAEPSD32GV3G (DXXG032GGN4)	20.97	419.40
20	LEXA	R PRO 1000X UHS 2 MEM C	LESD1000X64P (LSD64GC10002)	97.22	1,944.40		
20	SAND	DISK EXTREME SDHC 32GB	SAESD32GBV3G (SDSDXVE032GN)	18.99	379.80		
20	SAND	DISK EXTREME 16GB SDHC	SAESD16GBC (SDXNE16GNCIN)	10.99	219.80		
20	WATS	SON NP-F975 BATTERY PAC	WANPF975 (B4206)	59.99	1,199.80		
10	RUGG	GARD MEMORY CARD CASE	RUMCTSD4BL (MCTSD4BL)	6.99	69.90		
4	GENARAY 312 LAMP VARIABLE CLR ON-CAMERA LIGHT/REG				GELEDP312T (LED7100T)	189.00	756.00
4	IMPA	CT LARGE CLIP CLAMP w/B	ALL HEAD SHOE	IMCC102 (CC102)	44.95	179.80	
1		CS20 COLORSOURCE 20 LIG s Is A Special Order Item, An			ETCS20 (7225A1000US)	1,599.00	1,599.00
1	AMER	RICAN-DJ MALE 3 + 5 PIN DN	IX TERMINATOR	SET/REG	AMDMXTPACK (DMXTPACK)	9.34	9.34
1	HOSA	A DMX XLR-5P/M to XLR-5P/F	F CABLE - 100'/RI	EG	HODX5MX5F100 (DMX5100)	62.95	62.95
			Cont	inued on Next Page .	••		0.4
				Customer Conv			94 Page 8 of 13



For Pricing Requests, Purchase Orders, and Customer Service:

800-947-8003 212-239-7503





Federal Government: gsa@bhphoto.com

The Professional's Source

420 Ninth Avenue, New York City, NY 10001 • www.bhphotovideo.com

Date	Customer Code	Terms	Salesperson	Ship Via		
11/09/1	7 73613652	N/A	Slsm	MULTIPL	E	
Qty Ord		em Description		SKU# MFR#	Item Price	Amount
1	AMERICAN-DJ MYDMX 2.1 DMX		FTWARE/REG	AMMYDMX2.1 (MYDMX21)	299,99	299.99
3	PHOTOGENIC MATRIX MCD400R	MONOLIGHT 3-LT	CASE KIT/REG	PHMCD400R3LK (907006)	1,099.00	3,297.00
1	DEEJAY 19" MIXER CASE w/8U 1	TOP SPACE RACK	MNT/REG	DETBHM800E (TBHM800E)	109.00	109.00
1	PRO 12x12" VARIETY (12-PC) FIL	TER PACK/REG		PRPG12209 (PG12209)	22.95	22.95
1	AUDIO-TECHNICA TWO MAN PO	DCASTING BUNDL	<b>AUAT2020K</b> 0	429.95	429.95	
	CONSISTS OF: 2 AUDIO-TECHNICA AT20	020 CARDIOID C	ONDENSER MICROPHO/REG	AUAT2020 (AT2020)		
	1 BEHRINGER XENYX Q8	1 BEHRINGER XENYX Q802USB MIXER/REG				
	2 AURAY TRIPOD TABLE	TOP MIC STAN	D/REG	AUTT6240 (TT6240)		
	1 POLSEN STEREO 4CH	HEADPHONE AM	IP 1/4" TRS IN/REG	POHMA41 (HMA41)		
	2 POLSEN HPC-A30 CLO	SEDBACK CIRCU	JMAURAL HEADPHN/REG	POHPCA30 (HPCA30)		
	2 KOPUL PREMIUM CBL/	XLR/M to XLR/F	NTK-15'/BK/REG	KOM3015 (M3015)		
		Conti	nued on Next Page			05



For Pricing Requests, Purchase Orders, and Customer Service:

800-947-8003 212-239-7503





Federal Government: gsa@bhphoto.com

The Professional's Source

420 Ninth Avenue, New York City, NY 10001 • www.bhphotovideo.com •

Date	Customer Code	Terms	Salesperson	Ship Vi	1	
11/09/1	73613652	N/A	Slsm	MULTIPI	E	
Qty Ord		Item Description		SKU# MFR#	Item Price	Amount
	1 PEARSTONE PM SER	RIES TRS/M TO TRS	S/M CABLE 6'/REG	PEPMTRS06 (PMTRS06)		
	2 AURAY PFSS-55 SNG	GL SCREEN POP FI	LTER/13.5GN/REG	AUPFSS55 (PFSS55)		
1	RODE NT1KIT MIC - SCARLET	T STUDIO RCRDNG F	PK/REG	RONT1KITSS	290.00	290.00
	CONSISTS OF: 1 RODE 1"CARD CONE	) MIC/4.5DBA NOIS	E /NT1 /SMR/REG	RONT1KIT (NT1KIT)		
	1 FOCUSRITE SCARLE	TT SOLO USB AUI	O INTRFACE-2ND GEN/RI	FOSS2G (SCARLTSOLO2G)		
	1 POLSEN HPC-A30 CL	OSEDBACK CIRC	UMAURAL HEADPHN/RE	POHPCA30 (HPCA30)		
	1 AURAY MS-5230F TR	IPOD w/FIXED BOO	AUMS5230F (MS5230F)			
	1 KOPUL STUDIO CAB	LE/ XLR/M to XLR/I	F NT-10'/BK/REG	KOM4010 (M4010)		
1	SAMSON MEDIAONE BT3 2-W	/3"ACTV BTOOTH SP	PK/1PR/REG	SAMBT3 (SAMBT3)	85.99	85.99
1	KOPUL PREM INST CBL 1/4" N	/I TO 1/4" M 10'/REG		KOI3010 (I3010)	9.95	9.95
1	RUGGARD iPAD/TABLET & NE	ETBOOK SLING BAG/	/REG	RUTGB110B (TGB110B)	9.95	9.95
		Conti	nued on Next Page			
			Customer Conv			96 Page 10 of 13



For Pricing Requests, Purchase Orders, and Customer Service:

800-947-8003 212-239-7503





Federal Government: gsa@bhphoto.com


The Professional's Source

420 Ninth Avenue, New York City, NY 10001 • www.bhphotovideo.com

Date		Terms	Salesperson	Ship Via		
11/09/1	73613652	N/A	Slsm	MULTIPLE	3	
Qty Ord		Item Description		SKU# MFR#	Item Price	Amount
10	RODE EXT. CABLE f/VIDEOMIC	- VXLR (10')/REG		ROVC1 (VC1)	10.99	109.90
10	SENAL DSLR/VIDEO SHOTGUN	I MIC/+10dB/HPF/SM	M/WS/REG	SECS88 (CS88)	79.00	790.00
1	PEARSTONE ST MINI MALE-ST	MINI FEMALE CBL	-25'/BK/REG	PEMMSB125B (MMSB125B)	6.99	6.99
30	DURACELL AA DURALOCK AL This Is A Special Order Item, A			DUMN15004 (MN15004)	4.95	148.50
1	AURAY WIDE MOUTH MIC CAS	E/REG	AUWMC100 (WMC100)	12.99	12.99	
10	RODE VIDEOMIC-GO LIGHT WE	EIGHT ON CAMERA	ROVMG (VIDEOMICGO)	72.00	720.00	
5	RODE MICRO-BOOMPOLE 3-SE	ECTION to 6.75'/REG	ROMICROBOOMP (MICROBOOMPOL)	49.00	245.00	
10	RODE VIDMIC PRO+ ON-CAME	R SG MIC/WINDBUS	STER/REG	ROVMPPWB	299.00	2,990.00
	CONSISTS OF: 10 RODE VIDEOMIC PRO	O+ ON-CAMERA S	SHOTGUN MIC/REG	ROVMPP (VIDEOMICPP)		
	10 AURAY WNDBSTR f/	RODE VIDMICPRO	O w/RYCOTE LYRE/REG	AUWSWVMPR (WSWVMPR)		
5	RODE 20'/6m TRS/M to TRS/M E	EXT CABLE/REG		ROSC8 (SC8)	30.00	150.00
		Conti	inued on Next Page			
						<del>97</del>



For Pricing Requests, Purchase Orders, and Customer Service:







Federal Government: gsa@bhphoto.com

The Professional's Source

420 Ninth Avenue, New York City, NY 10001 • www.bhphotovideo.com

Date	e	Customer Code	Terms	Salesperson	Ship V	Ship Via	
11/09/	17	73613652	N/A	Slsm	MULTIF	LE	
Qty Ord		Ite	em Description		SKU# MFR#	Item Price	Amount
1	XUMA	A SINGLE 2.4A USB CHRGER	R w/FOLDBL PRO	DNGS/REG	XUCAC124 (UCAC124)	8.99	8.99
1	RODE	EXLR ADAPTER F/VIDEOMIC	C - MINI/F-XLR/M	/REG	ROVXLR (VXLR)	9.99	9.99
20	AUDI	O-TECHNICA ATH-M50X CLC	OSED-BACK PRO	STUD H/P-/REG	AUATHM50XB (ATHM50X)	134.00	2,680.00
1	КОРС	JL HEADPHONE SPLT CBL/S	ST PHN M-2 ST P	HN F/REG	KOHPSSP (HPSSP)	14.95	14.95
1	HOSA	STR PHN/M to STR PHN/F (	STRAIGHT)- 10'/	REG	HOSPMSPF10 (HPE310)	6.45	6.45
8	CANC	ON XA30 HD PROFESSIONAL	_ CAMCORDER/F	CAXA30 (1004C002)	1,499.00	11,992.00	
1	RODE	E DEAD CAT WIND MUFF f/VI	IDEOMIC PRO-RA	RODEADCTVMPF (DEADCATVMPR)	37.17	37.17	
3	FIELD	SOLUTION SPRAY BOTTLE	E (2 OZ.)/REG		FIP003 (P003)	3.99	11.97
20	RODE	E VIDEOMIC PRO W/RYCOTE	ELYRE SUSPENS	SN MT/REG	ROVMPR (VIDEOMICPROR)	199.00	3,980.00
3	CANC	ON 24-70mm f/2.8L EF II (USN	I) LENS/USA		CA247028LII (5175B002)	1,649.00	4,947.00
3	FIELD	SOLUTION SPRAY BOTTLE	E (2 OZ.)/REG		FIP003 (P003)	3.99	11.97
	F	ree item when purchased with CA247028LII					-11.97
			Cont	inued on Next Page	•••		08



For Pricing Requests, Purchase Orders, and Customer Service:

800-947-8003 212-239-7503





Federal Government: gsa@bhphoto.com

The Professional's Source

420 Ninth Avenue, New York City, NY 10001 • www.bhphotovideo.com •

Date	Customer Code	Terms	Salesperson	Ship Via	1	
11/09/1	73613652	N/A	Slsm	MULTIPI	Æ	
Qty Ord		Item Description	1	SKU# MFR#	Item Price	Amount
3	SQUARETRADE 3-YR NEW CAM			SQDC2749N3A (RDDC2749N3A)	304.19	912.57
5	SQUARETRADE 3-YR NEW CAM	/I ADH WRNTY \$70	000-7999.99/REG	SQDC7999N3A (RDDC7999N3A)	710.99	3,554.95
3	SQUARETRADE 3-YR NEW CAM	I ADH WRNTY \$80	000-8999.99/REG	SQDC8999N3A (RDDC8999N3A)	800.99	2,402.97
10	SQUARETRADE 3-YR NEW CAM	/I ADH WRNTY \$30	000-3499.99/REG	SQDC3499N3A (RDDC3499N3A)	399.51	3,995.10
8	SQUARETRADE 3-YR NEW CAM	/I ADH WRNTY \$12	250-1499.99/REG	SQDC1499N3A (RDDC1499N3A)	205.19	1,641.52
	PLEASE NOTE:					
	**** Please reference Certain items may be vendor-imposed price	enforced by ve	endor to sell at the			
Payment NO PAYN	: Type - MENT TYPE SELECTED			- Amount Sub-	Total:	401,861.64
NOTAIN	VIENT TITE SELECTED			Ship	ping:	Free STND
				Tota	l:	401.861.64

For Pricing Requests, Purchase Orders, and Customer Service:







Federal Government: gsa@bhphoto.com

The Professional's Source

420 Ninth Avenue, New York City, NY 10001 • www.bhphotovideo.com

**Prices Are Valid Until:** 

Ship To:

11/24/17

**Bid No.:** 702286380

Sold To:

**Lausd M&O Central Office** 333 S Beaudry Ave 22Nd Floor **Attn: Accounts Payable** 

LOS ANGELES, CA 90017

**Grant High School** 13000 Oxnard Blvd. **Attn: David Guest** 

**NORTH HOLLYWOOD, CA 91602** 

Bill Phone: (213)241-1121 Fax Phone: (213)241-8948 (818)257-4384

Date		Terms	Salesperson	Ship Via		
11/09/1	73613652	N/A	10C	MULTIPL	E	
Qty Ord	lte	em Description	1	SKU# MFR#	Item Price	Amount
8	WINSTED 3-DRAWER FILE CABIN This Is A Special Order Item, An	IET 27x15x17.5"	(BLK)/REG	WI10765 (10765)	417.95	3,343.60
3	DANA DANA DOLLY UNIVERSAL	RENTAL KIT/RE	E <b>G</b>	DADDURK1 (DDURK1)	1,149.00	3,447.00
30	DURACELL AAA COPPERTOP AL	K BATTRY 1.5V	(24-PK)/REG	DUAAACAB1524 (MN2400B24)	18.95	568.50
1	DURACELL AAA COPPERTOP AL	DUAAAC2 (MN2400B2)	2.95	2.95		
30	DURACELL (DURACELL) 9V ALKA	DU9V (MN1604)	2.99	89.70		
30	DURACELL AA COPPERTOP ALK	ILN BATTERY (1	.5V) 24PK/REG	DUAACAB24 (MN1500B24)	17.95	538.50
3	TRAVEL TS32HT/LADDERKART S	TEPLADDER/H	AND CART/REG	TRLSHC32 (TS32LHT)	79.00	237.00
		Con	tinued on Next Page			
						<del>100</del>



For Pricing Requests, Purchase Orders, and Customer Service:

800-947-8003 212-239-7503





Federal Government: gsa@bhphoto.com

The Professional's Source

420 Ninth Avenue, New York City, NY 10001 • www.bhphotovideo.com •

Date		Customer Code	Terms	Salesperson		Ship Via			
11/09/	17	73613652	N/A	Slsm	MULTI	PLE			
Qty Ord		Ite	m Description		SKU# MFR#	Item Price	Amount		
1	GB 24	" BUNGEE CORD 2-PACK/R	EG		GBBST242 (BUNST242)	2.49	2.49		
1	REMII	N TRI-KART 800 CART/REG			RETK800 (TK800)	229.00	229.00		
1	IMPA	CT 10.75' C STAND QR w/TU	RTLE BASE- CH	RM/REG	IMLSCT40M (LSCT40M)	104.95	104.95		
3	GLIDE	ECAM GLDCM XR-PRO/REG	GLXRPRO (GLXRPRO)	249.00	747.00				
3	GLIDE	ECAM DOCKING BRACKET F	GLGLHDSDB (GLHDSDB)	89.00	267.00				
3	GLIDE	ECAM TRU-HORIZON/REG	GLTRUHRZ (GLTRU)	549.00	1,647.00				
3	GLIDE	ECAM DEVIN GRAHAM SIG S	GLDGSSHHS (GLDGSS)	749.00	2,247.00				
10	REVO	VIDEO SHOULDER SUPPOI	RESR1000 (SR1000)	79.95	799.50				
10	REVO	5" HAND GRIP f/DSLR/VIDE	O CAMERA-BLA	ACK/REG	REVB120B (VB120B)	14.95	149.50		
20	REVO	SHOE ADAPTER w/1/4"-20	STUD CONNECT	FOR/REG	RESACS14M (SACS14M)	6.95	139.00		
5	ARCC	VIDEO DR. BAG 30/REG			ARCSD30B (CSD30B)	134.00	670.00		
5	REVO	VIDEO SHOULDER SUPPOI	RT (BLACK)/REG	3	RESR1000B (SR1000B)	89.95	449.75		
			Cont	tinued on Next Page .	•••		101		
				Customer Conv			Page 2 of 9		



For Pricing Requests, Purchase Orders, and Customer Service:







Federal Government: gsa@bhphoto.com

The Professional's Source

420 Ninth Avenue, New York City, NY 10001 • www.bhphotovideo.com

Date		Terms	Salesperson	Ship Via		
11/09/1	7 73613652	N/A	Slsm	MULTIPLE	3	
Qty Ord		Item Description		SKU# MFR#	Item Price	Amount
4	SWIT REPLACEMENT BATTERY	/ f/CANON LP-E6/RI	EG	SWS8PE6 (S8PE6)	46.00	184.00
3	RUGGARD THUNDERHEAD 75 I	OSLR CAMERA BAC	CKPACK/REG	RUPBB275B (PBB275B)	149.00	447.00
10	SANDISK EXTREME PRO CF/SE	0 64 GB KIT/REG		SAEPCFSD64GP	99.99	999.90
	CONSISTS OF: 10 SANDISK 64GB EXTR	RM PRO CMPCT F	LSH CRD(160MB/s)/REG	SAEPCF64GBQ (SDCFXPS064GA)		
	10 SANDISK EXTREMEP	PRO SDHC 64GB -	95MB/s V30 CARD/REG	SAEPSD64GV3G (DXXG064GGN4)		
10	CANON EOS 5D MRK IV CAM/24	1-105 LNS/FREE AC	C./REG	CAE5D424105J	4,099.00	40,990.00
	CONSISTS OF: 10 CANON EOS 5D MAR Price After \$400.00 Instar			CAE5D424105 (1483C010)		
	Manufacturer's Condition	•				
	Manufacturer's Rebate F	ree Item				
	10 SANDISK EXTREMEP	PRO SDHC 64GB -	- 95MB/s V30 CARD/REG	SAEPSD64GV3G (DXXG064GGN4)		
	10 RUGGARD JOURNEY	34 DSLR SHOUL	DER BAG/REG	RUPSB134B (PSB134B)		
		Conti	nued on Next Page			102



For Pricing Requests, Purchase Orders, and Customer Service:

800-947-8003 212-239-7503





Federal Government: gsa@bhphoto.com


The Professional's Source

420 Ninth Avenue, New York City, NY 10001 • www.bhphotovideo.com •

Date		Terms	Salesperson	Ship Via		
11/09/1	7 73613652	N/A	Slsm	MULTIPI	Æ	
Qty Ord		Item Description		SKU# MFR#	Item Price	Amount
	10 WATSON LP-E6N V2		BATTERY f/CANON/REG	WALPE6NV2 (B15442)		
5	DOT-LINE DLC MEDIUM BALL H	HEAD/REG		DOBHM (DL0611)	25.95	129.75
1	PICK PICO DOLLY/REG			PIPCPD1 (PCPD1)	54.99	54.99
1	OBEN 3/8-1/4-20 REDUCER BUS	SHING/REG		OB1039 (OB1039)	2.49	2.49
1	VELLO COLD SHOE BALL HEA	D (LARGE)/REG		VECSBH2 (CSBH2)	19.95	19.95
1	REVO SCALED SKTER DLY W 4	WHLS/4.2" ARM/R	EG	REDS4K (DS4K)	68.90	68.90
	CONSISTS OF: 1 REVO SCALED SKATE	ER DOLLY WITH 4	WHEELS/REG	REDS4 (DS4)		
	1 PEARSTONE 7.5" ART	ICULATING ARM	w/SHOE ADAPTER/REG	PEAA42 (9041670)		
3	GLIDE SYL 960 VID CAMERA TE	RACK DOLLY-HYBR	RID/REG	GLSYL960 (SYL960)	149.00	447.00
3	GLIDE 12' ALUMINUM TRACK/R	EG		GLSYL101 (SYL101)	149.00	447.00
3	IMPAC 100w MONOLIGHT 2-LT	KIT w/SOFTBOX/BA	AG/REG	IMEX100A2LK (EX100A2KI)	303.85	911.55
		Conti	nued on Next Page	•		
						103



For Pricing Requests, Purchase Orders, and Customer Service:







Federal Government: gsa@bhphoto.com


The Professional's Source

420 Ninth Avenue, New York City, NY 10001 • www.bhphotovideo.com •

Date		Customer Code	Terms	Salesperson		Ship Via	
11/09/1	17	73613652	N/A	Slsm	MULTIP	LE	
Qty Ord		Ite	m Description	1	SKU# MFR#	Item Price	Amount
1	VICTO	DRINOX SWISSTOOL SPIRIT	MULTI-TOOL W	/ITH POUCH/REG	VI56800 (56800)	91.00	91.00
1	SETW	/EAR HOT HAND GLOVE - SI	MALL-BLACK/R	EG	SESHH05008 (SHH05008)	46.99	46.99
1	GARF	FIELD BELT TAPE ROLL BUN	IGEE/REG		GABTRB (SGARBUN2)	10.40	10.40
25	IMPA	CT GAFFER TAPE 2" X 55YD	YELLOW/REG		IMGT10255Y (GT10255Y)	16.95	423.75
25	IMPA	CT GAFFER TAPE 2" X 55YD	BLACK/REG		IMGT10255B (GT10255B)	15.95	398.75
1	IMPA	CT MULTI BOOM LIGHTSTAN	IMLSRH (3218)	79.95	79.95		
10	RAYA	42" 5-in-1 COLLAPS REFLE	RAR5142 (CR5142)	23.95	239.50		
10	ELVIC	9x11 ACRYLIC DRY ERAS (	CLR CLPR/SFT	ELPS911CSCK (PS911CK)	49.50	495.00	
		ONSISTS OF: ) ELVID 9x11 ACRYLIC D	RY ERASE CO	DLOR CLAPPER/REG	ELPS911C (PS911C)		
	10	ELVID 10.5x12"SOFT C	ASE f/PRODU	CTION SLATES/REG	ELPSC1210B (PSC1210B)		
20	SAND	NSK 64GB ULTRA USB 3.0 F	LASH DRIVE/RE	EG	SAUUD64GB (SDCZ48064GA4)	21.95	439.00
			Con	tinued on Next Page .			
				Customer Conv			104 Page 5 of 9



For Pricing Requests, Purchase Orders, and Customer Service:







Federal Government: gsa@bhphoto.com


The Professional's Source

420 Ninth Avenue, New York City, NY 10001 • www.bhphotovideo.com

Date		Terms	Salesperson	Ship Vi						
11/09/	73613652	N/A	Slsm	MULTIPI						
Qty Ord	lte	em Description		SKU# MFR#	Item Price	Amount				
1	IOGEAR USB-C TO 4-PORT USB-A	A HUB/REG		IOGUH3C14 (GUH3C14)	17.17	17.17				
1	DOTZ REUSABLE HOOK/LOOP C	ORD STRAPS-6 C	CT/CL/REG	DORHLS221MC (RHLS221MCC)	4.95	4.95				
1	PEARSTONE USB 3.0 A/MALE to	A/FEMALE CABL	E - 3'/REG	PEUSB3AA3 (USB3AA3)	4.49	4.49				
10	LACIE RUGGED 2TB THUNDERBI	LT/U3 PORT HD/G	GEN 2/REG	LASTEV200040 (STEV2000400)	169.00	1,690.00				
1	TRENDNET TU3-H4E 4PORT USB	3.0 MINI HUB/REG	3	TRTU3H4E (TU3H4E)	13.99	13.99				
1	MANFROTTO 128RC QR MICRO F	LUID HEAD (3130	MA128RC (128RC)	89.88	89.88					
1	G-TECHNOLOGY G-DRIVE USB G	1 6TB SILVER PA	GT0G03674 (0G03674)	199.95	199.95					
1	MANFROTTO 528XB HEAVY DUT	Y CINE TRIPOD/R	MA528XB (528XB)	749.00	749.00					
1	IFOOTAGE MINI CRANE/REG			IFM1III (M1III)	450.00	450.00				
1	REVO VIDEO REMOTE FOR SON	/ CAMERAS w/LA	NC/REG	REVRSCL (VRSLANC)	24.99	24.99				
1	VARIZOOM EXTENSION CABLE 1	0' f/CONTROL L/F	REG	VAVZEXTL10 (VZEXTL10)	19.63	19.63				
50	MANFROTTO SET 2 VITI 1/4"/REG	3		MAR116.138 (R116138)	7.49	374.50				
	Continued on Next Page									
	Customer Conv. Page 6 of 9									



For Pricing Requests, Purchase Orders, and Customer Service:







Federal Government: gsa@bhphoto.com


The Professional's Source

420 Ninth Avenue, New York City, NY 10001 • www.bhphotovideo.com

Date		Terms	Salesperson	Ship Via		
11/09/1	73613652	N/A	Slsm	MULTIPL	E	
Qtv Ord	ŀ	tem Description		SKU# MFR#	Item Price	Amount
1	ACEBIL READY JIB MINI/CARRY This Is A Special Order Item, A			ACREADYJIBMK (READYJIBMINK)	5,999.00	5,999.00
1	CARTONI FOCUS 8 w/SLIDNG Q	R PLT 75MM 2 STG-	-ALM/REG	CAKF082AM (KF082AM)	900.00	900.00
1	AXLER 501 QUICK RELEASE AS	SEMBLY STANDAR	RD/REG	AXQRA501S (QRA501S)	37.95	37.95
1	VARIZOOM CRBN FBR JIB/TRAG	CK DOLLY/SLIDER/1	FRIPOD/REG	VALOJIBCFKIT (SOLOJIBCFKIT)	799.00	799.00
5	ODYSSEY DJ WORK TABLE w/A	DJUSTABLE LEGS	/REG	ODCTBC2060 (CTBC2060)	149.99	749.95
3	BALT BISTRO FOLDING TABLE/ This Is A Special Order Item, A	_	BA90354 (90354)	229.95	689.85	
3	KINO-FLO BALLAST & CABLE O	RATE w/LID/REG	KIBCCL (KASKFC)	23.00	69.00	
1	DIGITAL 30 lbs SANDBAG EMPT	Y 6-PAK PRO KIT/R	EG	DISB30EPK (SANDBAG16PAK)	99.95	99.95
30	WATSON 25' AC POWER EXTEN	SION CABLE BLAC	K/REG	WAACE1625B (ACE1625B)	14.95	448.50
1	PROTAPES PRO GAFF TAPE 2":	x50yd(FLR GREEN)/	/REG	PRGT50FG (UPCG250MFLGR)	19.95	19.95
1	RAYA BACKGROUND SUPPORT	SET - SMALL/REG		RABGSS10 (BGSS10)	29.96	29.96
		Conti	nued on Next Page			
		Conti				106



For Pricing Requests, Purchase Orders, and Customer Service:







Federal Government: gsa@bhphoto.com

The Professional's Source

420 Ninth Avenue, New York City, NY 10001 • www.bhphotovideo.com •

Date	e   C	Date Customer Code Terms Salesperson Ship					
11/09/1	17	73613652	N/A	Slsm	MULT	IPLE	
Qty Ord		ı	tem Description		SKU# MFR#	Item Price	Amount
1	WESTCOTT LI	ED GREEN SCREE	N PHOTO LIGHTIN	IG KIT/REG	WE401NL (401NL)	279.00	279.00
1	PEARSTONE I	PSL3S 3-STEP HD	PHTGRPHRS LDR	w/WHEELS/REG	PEPSL3SK (PSL3S)	74.95	74.95
	CONSIST 1 PEARS		STEP HD PHOTO	OGRAPHERS LADDER/	REG PEPSL3S (PSL3S)		
	1 PEARS	STONE WHEELS	f/PSL3S LADDE	R (Set of 2)/REG	PEPSL3SW (PSL3SW)		
1	IMPACT 22" R	EFLECTOR DISC S	SILVER/WHITE/REG	3	IMRD22SW (R1622)	12.95	12.95
1	SMITH-VICTO	R 3 LIGHT 1250w F	PHOTOFLD SHOTN	SMTSTP2 (402054)	589.95	589.95	
25			LK w/ADJ ARMS/R	BA34740 (34740)	119.37	2,984.25	
1	SENSEI MICR-	FIBER CLEANING	CLOTH 7-7/7X8 w/	/GR/REG	SECCMF77G (CCMF77G)	5.00	5.00
1	EIKO ECT (500	)w/120v) 3200K LA	MP/REG		EIECT (ECT)	4.99	4.99
3	IKAN DH5e 5"	HDMI ON-CAMER	A MONITOR/REG		IKDH5E (DH5E)	279.00	837.00
3	IKAN CANON	DSLR COMPATIBI	LE BATTERY/REG		IKIBCE6Q (IBCE6)	39.95	119.85
			Cont	inued on Next Page			
			Conti	on rione i age			<del>- 107 -</del>



For Pricing Requests, Purchase Orders, and Customer Service:

800-947-8003 212-239-7503

800-858-5517 212-239-7759



Federal Government: gsa@bhphoto.com

The Professional's Source

420 Ninth Avenue, New York City, NY 10001 • www.bhphotovideo.com •

Date	Customer Code	Terms	Salesperson	Ship Vi		
11/09/1	7 73613652	N/A	Slsm	MULTIPI	E	
Qty Ord		tem Description		SKU# MFR#	Item Price	Amount
	Free item when purchase with IKDH5E	ed				-119.85
3	CANON 70-200mm f/2.8L IS EF I	I USM LENS/USA		CA7020028LIQ (2751B002)	1,849.00	5,547.0
3	FIELD SOLUTION SPRAY BOTT	LE (2 OZ.)/REG		FIP003 (P003)	3.99	11.9
	Free item when purchase with CA7020028LIQ	ed				-11.9
3	IKAN CANON DSLR COMPATIB	LE BATTERY/REG		IKIBCE6Q (IBCE6)	39.95	119.8
3	FIELD SOLUTION SPRAY BOTTLE (2 OZ.)/REG				3.99	11.9
10	SQUARETRADE 3-YR NEW CAM	I ADH WRNTY \$400	00-4499.99/REG	SQDC4499N3A (RDDC4499N3A)	464.39	4,643.9
	PLEASE NOTE:	e your BID numb enforced by ver	per on all PO's ****  ndor to sell at the			
Payment NO PAYM	Type - MENT TYPE SELECTED			- Amount	Total:	91,198.73 455.14
				Tota	l:	91.65 <u>3.9</u> 108

Discontinued Item

Vendor proposed replacement for the discontinued item

Quantity Change Due to Limited Inventory

			201	17 B&H Quote			
#	Equipment Description	Quantity	Unit Cost	Item Subtotal	Allowed	SKU#	MFR# in the quote
1	Dana Dolly Track System	3	\$ 1,149.00	\$ 3,447.00	\$ 3,447.00	DADDURK1	DDURK1
2	Heliopan ND 0.6 Filter	5	\$ 42.41	\$ 212.05	\$ 212.05	HEND.630.5	730536
3	Heliopan ND 0.9 Filter	5	\$ 61.46	\$ 307.30	\$ 307.30	HEND.930.5	730537
4	Manfrotto 75mm to 100mm Bowl Adapter	5	\$ 32.88	\$ 164.40	\$ 164.40	MA319	319
5	Manfrotto Pro Fluid Video Head	5	\$ 729.00	\$ 3,645.00	\$ 3,645.00	MA509HD	509HD
6	Acebil 2 STG 100mm Ball Trpd	5	\$ 390.00	\$ 1,950.00	\$ 1,950.00	ACT1002M	T1002M
7	Matthews the Slider Stand	5	\$ 260.00	\$ 1,300.00	\$ 1,300.00	MASSLIDER	249561
8	BW XS-PRO 30.5mm	5	\$ 61.58	\$ 307.90	\$ 307.90	BW80630.5	1089214
9	Heliopan 30.5 Neutral Density 0.3	5	\$ 42.41	\$ 212.05	\$ 212.05	HEND.330.5	730535
10	Heliopan 30.5 Neutral Density 1.2	5	\$ 79.99	\$ 399.95	\$ 399.95	HEND1.230.5	730583
11	B+W XS PRO 82mm	5	\$ 272.85	\$ 1,364.25	\$ 1,364.25	BWNDVXSP82	661075252
12	Beachtek DXA-SLR Adapter	5	\$ 290.00	\$ 1,450.00	\$ 1,450.00	BEDXASLRULTR	DXASLRULTRA
13	IKAN 3 Point Light Kit	5	\$ 1,425.00	\$ 7,125.00	\$ 7,125.00	IKIB508V2Kit	IB508V2Kit
14	SENSEI 82mm Step Up Ring Bundle	5	\$ 34.85	\$ 174.25	\$ 174.25	SESUR5282K	Kit - refer to 2017 quote
15	Kinotechnik PLT SMRT LED	5	\$ 3,099.00	\$ 15,495.00	\$ 15,495.00	KIPRACT602K4	PRACT602K4
16	Atomos Sumo 19" Master Caddy	5	\$ 1,899.00	\$ 9,495.00	\$ 9,495.00	ATOMSUMO19M	ATOMSUMO19M
17	Core Quad FLT MCR Kit	3	\$ 1,999.00	\$ 5,997.00	\$ 5,997.00	COFLEETQM4SC (COFLEETQM4S COHC8R)	(FLEETQM4S HC8R)
18	Small HD 702 Bright Full HD Field Monitor Kit	5	\$ 1,699.00	\$ 8,495.00	\$ 8,495.00	SMMON702Kit1 (SMMON702 SMCLOTHSMALL SMACCSP700AP SMSGLHDMIT12 SMSGLWTASMY SMACDMARMY SMACDMARMY SMACCHD700)	MON702Kit1 (MON702 LOTHSMALLHD ACCSP'00ACR CBSGLHDMIT12 CSGLBNC2T12 ACCMTARM7 PWRADPOCASKT ACCCASESE300 ACCREMOTEBT1 ACCHOOD700)
19	Sachtler Ace XL Fluid Head	5	\$ 999.00	\$ 4,995.00	\$ 4,995.00	SA1018C	1018C
20	Benro Aero Travel Tripod	5	\$ 550.00	\$ 2,750.00	\$ 2,750.00	BEC3883TS7	C3883TS7
21	DJI Ronin Stabilizer	3	\$ 6,499.00	\$ 19,497.00	\$ 19,497.00	DJRONIN2	CPZM00000801
22	Benro BV10 Tripod Kit	5	\$ 750.00	\$ 3,750.00	\$ 3,750.00	BEBV10	BV10
23	ZOOM H6	15	\$ 319.00	\$ 4,785.00	\$ 4,785.00	ZOH6	Н6
24	Tascam DR-60D	5	\$ 180.00	\$ 900.00	\$ 900.00	TADR60DMKII	DR60DMKII
25	Tascam DR-10L	10	\$ 180.00	\$ 1,800.00	\$ 1,800.00	TADR10L	DR10L
26	Rycote Windshield Kit	10	\$ 450.00	\$ 4,500.00	\$ 4,500.00	RYWSK4	086001
27	Rode NTG-3 Deluxe Shotgun Kit	10	\$ 1,049.00	\$ 10,490.00	\$ 10,490.00	RONTG3DK	Kit - refer to 2017 quote
28	Sony RXO Camera	3	\$ 660.00	\$ 1,980.00	\$ 1,980.00	SORXO	DSCRXO
29	Lexar Pro Workflow CR1	1	\$ 36.95	\$ 36.95	\$ 36.95	LERWCR1TBNA	LRWCR1TBNA
30	Canon 16-35 Lens	5	\$ 1,949.00	\$ 9,745.00	\$ 9,745.00	CA163528LEF3	0573C002
31	Sony E Mount Lens	3	\$ 3,399.00	\$ 10,197.00	\$ 10,197.00	SOSELP18110G	SELP18110G
32	Red Mini Mag 480GB	10	\$ 1,749.00	\$ 17,490.00	\$ 17,490.00	REMM480G	7500090
33	Sony Alpha A7S2 Digital Camera	3	\$ 2,549.00	\$ 7,647.00	\$ 7,647.00	SOA7S2	ILCE7SM2B
34	Canon EOS Camera Body	5	\$ 7,499.00	\$ 37,495.00	\$ 37,495.00	CAC200EF	2215C002
35	Red Raven 4K Start Up Kit	5	\$ 12,299.00	\$ 61,495.00	\$ 61,495.00	RERSUKEF (RERAVEN REDSMC2VLBM COHCTR COGP2LSI REMM120G RERSRMMU31 RESSWPSMT	(7100223 730019 7200049 HC7R GP2LSJ 7500075 7500084 7900440
						RE1824WM)	0200001)

			B8	B&H Photo-Vide		& 899682888 (First Order) 7126 (Second Order) e# 0-33008				Notes
İ	Equipment Description	Quantity Unit Cost	Item Subtotal	SKU#	MFR# in the quote	MFR#	B&H Photo-Video Quote #896234248 & 899682888 (First Order)	B&H Photo-Video Quote #897757126 (Second Order)	Hot Rod Cameras Quote# O-33008	
ľ	ana Dolly Track System	3 \$ 1,074.00	\$ 3,222.00	DADDURK1	DDURK1	DDURK1	Line Item #1			
Ì	eliopan ND 0.6 Filter	5 \$ 35.44	\$ 177.20	HEND.630.5	730536	730536		Line Item #1		
İ	eliopan ND 0.9 Filter	5 \$ 51.34	\$ 256.70	HEND.930.5	730537	730537		Line Item #2		
İ	lanfrotto 75mm to 100mm Bowl Adapter	5 \$ 44.07	\$ 220.35	MA319	319	319	Line Item #2			
İ	lanfrotto Pro Fluid Video Head	5 \$ 994.72	\$ 4,973.60	MA509HD	509HD	509HD	Line Item #3			
	cebil Tripod Legs (100mm Bowl)	5 \$ 358.05	\$ 1,790.25	ACT1002G	T1002G	T1002G		Line Item #3		Vendor proposed replacement for the discontinued item
İ	latthews the Slider Stand	5 \$ 295.85	\$ 1,479.25	MASSLIDER	249561	249561	Line Item #4			
	W XS-PRO 30.5mm	5 \$ 52.02	\$ 260.10	BW806M30.5	661101568	661101568	Line Item #5			Vendor proposed replacement for the discontinued item 5/19/23
	eliopan 30.5 Neutral Density 0.3	4 \$ 35.44	\$ 141.76	HEND.330.5	730535	730535		Line Item #4		Ordered 5 but only 4 delivered because this item was discontinued and vendor was not able to find any remaining inventory 8/22/23
	eliopan 30.5 Neutral Density 1.2	2 \$ 56.22	\$ 112.44	HEND1.230.5	730583	730583		Line Item #5		Ordered 5 but only 2 delivered because this item was discontinued and vendor was not able to find any remaining inventory 8/22/23
	+W XS PRO 82mm	5 \$ 279.39	\$ 1,396.95	BWNDVXSP82	661075252	66-1075252	Line Item #6			
	eachtek DXA-MICRO-PRO Audio Adapter	5 \$ 173.60	\$ 868.00	BEDXAMICROPP	DXAMICROPROP	DXA-MICRO PRO+	Line Item #51			Vendor proposed replacement for the discontinued item
	CAN 3 Point Light Kit	5 \$ 1,090.00	\$ 5,450.00	IKIB508V2KIT	IB508V2Kit	IB508-V2-KIT	Line Item #7			
	ENSEI 82mm Step Up Ring Kit	5 \$ 32.95	\$ 164.75	SESUR5282K		B&H Kit - use SKU# SESUR5282K	Line Item #8			Vendor proposed new replacement kit. (6-ring kit from 2017 is no longer available so vendor proposes to replace it with the 7-ring kit)
ĺ	inotechnik PLT SMRT LED	2 \$ 3,133.48	\$ 6,266.96	KIPRACT602K4	PRACT602K4	PRACT602K4	Line Item #9			Received qrt. 2 but the kit went discontinued.
Ī	inotehnik Practilite 632 Bi-Color LED	3 \$ 3,133.48	\$ 9,400.44	KIPRACT632K4	PRACT632K4	PRACT632K4	Line Item #1 (899682888)			Vendor proposed replacement for the discontinued item
	t <del>omos 19"On-Set Monitor Recorder/Switcher</del> tomos Sumo 19" SE HDR Monitor, Recorder, and Switcher	5 \$ 1,731.66	\$ 8,658.30	ATSUMO ATSUMO19SE	ATOMSUMO19 ATOMSUMSE1	ATOMSUMO19 ATOMSUMSE1	Line Item #46			1/20/22 - Vendor proposed replacement for the discontinued item - ATOMSUMO19> discontinued 11/8/22 - Vendor proposed replacement for the discontinued item - ATOMSUMSE1
	ore Quad Charger Kit	3 \$ 1,986.90	\$ 5,960.70	COFLEETQM44K (COFLEETQM4S CONEO9S)	(FLEETQM4S NEO9S)	B&H Kit - use SKU# COFLEETQM44K	Line Item #47			The 2017 kit is no longer available. Vendor proposed new replacement.
	mallHD 702 TOUCH - 7" On-Camera Monitor	5 \$ 1,345.90	\$ 6,729.50	SMMON702T	MON702TOUCH	MON-702-TOUCH		Line Item #34		The 2017 kit is no longer available. Vendor proposed replacements for the discontinued items and they are listed separately in the 2022 quote.
	mallHD Screen Protector	5 \$ 34.71	\$ 173.55	SMSP702TCHUC	SP702TCHULCL	ACC-SP-702TOUCH-ULTRACLEAR	Line Item #77			Replacement items are in RED (see below explanation)
	mallHD Thin Gauge HDMI Cable - 12"	5 \$ 10.41	\$ 52.05	SMSGLHDMIT12	CBSGLHDMIT12	CBL-SGL-HDMI-HDMI-THIN-12	Line Item #78			smmon702 = Smmon702T
	mallHD 12" Thin and Short BNC CABLE - 12"	5 \$ 10.41	\$ 52.05	SMSGLBNCMT12	CSGLBNC2T12	CBL-SGL-BNC-BNC-MM-THIN-12	Line Item #83			SMCLOTHSMALL (cleaning cloth) = comes with SMMON702T
	xler Articulating Arm 7"	5 \$ 26.21	\$ 131.05	AXAA7	AA7	AA-7	Line Item #79			SMACCSP700AP (screen protector) = SMSP702TCHUC SMSGLHDMIT12 (hdmi cable) = same cable, no change
	mallHD D-TAP to Barrel Cable 36"	5 \$ 121.51	\$ 607.55	SMPADPDCA5KT	PWRADPDCA5KT	PWR-ADP-DCA5-Kit	Line Item #82			SMSGLBNCMT12 (bnc cable) = same cable, no change SMACCMTARM7 (articulating arm) = AXAA7
	rca Hard-Shell Bag for 7" Monitors	5 \$ 114.00	\$ 570.00	OR142	OR142	OR-142	Line Item #80			SMPADPDCASKT (d-tap to barrel) = same item, no change SMHCSHSE300 (case for monitor) = OR142
ĺ	oodman Sun Hood for 7" Camera Monitors	5 \$ 53.17	\$ 265.85	HOTL74	TL74	TL74	Line Item #81			SMACCRMBT1 (remote) = discontinued, no replacement available SMACCHD700 (sun hood) = HOTL74
	achtler Ace XL Fluid Head	5 \$ 1,194.46	\$ 5,972.30	SA1018C	1018C	1018C	Line Item #10			
	enro C3883 Aero Travel Tripod	5 \$ 511.52	\$ 2,557.60	BEC3883TS6P	C3883TS6PRO	C3883TS6PRO		Line Item #17		Vendor proposed replacement for the discontinued item
	JI Ronin 2 3-Axis Stabilizer	3 \$ 6,299.25	\$ 18,897.75	DJRONIN2	CPZM00000802	CP.ZM.00000008.02	Line Item #11			Vendor proposed replacement for the discontinued item
	enro BV10 Tripod Kit	5 \$ 684.60	\$ 3,423.00	BEBV10	BV10	BV10		Line Item #6		
	OOM H6 All Black Handy Audio Recorder	15 \$ 279.40	\$ 4,191.00	<b>ZOH6B</b>	ZH6AB	ZH6AB		Line Item #7		Vendor proposed replacement for the discontinued item
	ascam DR-60D	5 \$ 148.09	\$ 740.45	TADR60DMKII	DR60DMKII	DR-60DMKII	Line Item #12			
	ascam DR-10L	10 \$ 146.36	\$ 1,463.60	TADR10L	DR10L	DR-10L	Line Item #13			
	ycote Windshield Kit	10 \$ 459.99	\$ 4,599.90	RYWSK4	086001	086001	Line Item #14			
	ode NTG-3 Deluxe Shotgun Kit	10 \$ 999.99	\$ 9,999.90	RONTG3DK	Kit - refer to current quote	B&H Kit - use SKU# RONTG3DK	Line Item #15			
	ONY RX0II Camera	3 \$ 612.37	\$ 1,837.11	SORX02	DSCRX0M2B	DSCRX0M2/B	Line Item #16			Vendor proposed replacement for the discontinued item
	exar Pro Workflow CR2	1 \$ 99.75	\$ 99.75	LERWCR2TBNA	LRWCR2TBNA	LRWCR2TBNA	Line Item #17			Vendor proposed replacement for the discontinued item
	anon 16-35 Lens	5 \$ 1,995.00	\$ 9,975.00	CA163528LEF3	0573C002	0573C002		Line Item #8		
	ony E Mount Lens	3 \$ 3,320.00	\$ 9,960.00	SOSELP18110G	SELP18110G	SELP18110G	Line Item #18			
	ed Mini Mag 480GB	10 \$ 1,320.00	\$ 13,200.00	REMM480G	7500090	750-0090	Line Item #19			
	ony Alpha A7S III Digital Camera	3 \$ 3,108.24	\$ 9,324.72	SOA7S3	ILCE7SM3B	ILCE7SM3/B	Line Item #48			Vendor proposed replacement for the discontinued item
	anon EOS Camera Body	5 \$ 4,999.00	\$ 24,995.00	CAC200EF	2215C002	2215C002		Line Item #9		
ľ	<del>ed Komodo 6K Camera Starter Pack</del> ED Digital Cinema Komodo 6K Camera Starter Pack	5 \$ 6,580.00	\$ 32,900.00	REKOMSP	<del>710-0339</del> 710-0360	<del>710-0339</del> 710-0360			Line Item #1	The 2017 kit is no longer available. Vendor proposed replacements for the discontinued items and they are listed separately in the 2022 quote.
ļ	ed Komodo 6K Camera Starter Pack	5 \$ 120.00	\$ 600.00	REKOMSP	710-0339	710-0339			Line Item #2	Replacement items are in RED (see below explanation)
ŀ	ED Digital Cinema D-Tap-to-Power Cable 6'				790-0676	790-0676				1/20/22 - Vendor proposed replacement for the discontinued item RERAVEN = REKOMSP (SKU# for KOMODO Kit)
	ore SWX Battery Plate	5 \$ 174.69	\$ 873.45	COCXVKOMU	CXVKOMU	CXV-KOMU	Line Item #73			<ul> <li>Discontinued</li> <li>Inj0/26/22 - Vendor proposed replacement for the discontinued item - 710-0360 and 790-0676 (Order through Hot Rod Cameras)</li> </ul>
	ore 98WH V-Mount Battery Kit with Charger	5 \$ 494.80	\$ 2,474.00	CONANOV98K	NANOV98K	NANO-V98K	Line Item #74			REDSMC2RT47L (touchscreen) = N/A (touchscreen built-in on KOMODO) REDSMC2VLBM (v-lock batt module) = COCXVKOMU
	ed Sidewinder Multi-Tool	5 \$ 25.82	\$ 129.10	RESIDEWINDER	7900678	790-0678	Line Item #75			REDWINGACTORN (VICE OR MIT INDICE) = CONTINUOUS (COHOR) (AS WESTER) & COGRESS (CHARGE) = CONANOV98K (batteries and charger combined) REMM120G (memory) = REPCFAST512G (included in REKOMSP - no need to order separately)

t Rod Cameras Quote# O-33008

RERSRMMU31 (card reader) = REPCFASTCR (included in REKOMSP - no need to order separately)
RESWPSMT (multi-tool) = RESIDEWINDER
RE1824WM (work mat) = no change, same item

The 2017 kit is no longer available. Vendor proposed replacements for the discontinued items and they are listed separately in the 2022 quote.

Vendor proposed replacement for the discontinued item

Vendor proposed replacement for the discontinued item

Vendor proposed replacement for the discontinued item

Vendor proposed replacement for the discontinued item

Vendor proposed replacement for the discontinued item

Vendor proposed replacement for the discontinued item

Vendor proposed replacement for the discontinued item

Vendor proposed replacement for the discontinued item

Vendor proposed replacement for the discontinued item

The 2017 kit is no longer available. Vendor proposed new replacement.

The 2017 kit is no longer available. Vendor proposed new replacement.

Vendor proposed replacement for the discontinued item

Discontinued Item

Vendor proposed replacement for the discontinued item

Quantity Change Due to Limited Inventory

			20:	17 B&H Quote			
#	Equipment Description	Quantity	Unit Cost	Item Subtotal	Allowed	SKU#	MFR# in the quote
26			4 0 400 00	A 25 407 00	4 25 407 00	CODMUSTOR	0141456330
36	Sony Compact 4K XDCAM	3	\$ 8,499.00	\$ 25,497.00	\$ 25,497.00	SOPXWFS7II	PXWFS72
37	Canon EOS Mark IV Digital Kit	10	\$ 3,199.00	\$ 31,990.00	\$ 31,990.00	CAE5D4J (CAE5D4 SAEPSD64GV3G RUPSB134B WALPE6NV2)	(1483C002 DXXG064GGN4 PSB134B B15442)
38	OBEN Alum Tripod	10	\$ 135.00	\$ 1,350.00	\$ 1,350.00	OBAT3565BC21	AT3565BC217T
39	OBEN Quick Release Plate	10	\$ 22.99	\$ 229.90	\$ 229.90	OBQR10	QR10
40	Vello Freewave Remote	3	\$ 59.95	\$ 179.85	\$ 179.85	VERWIIC	RWIIC
41	Vello Wired Remote	10	\$ 7.95	\$ 79.50	\$ 79.50	VERSC1II	RSC1II
42	Sunwayfoto Bracket for Canion 5D	10	\$ 59.95	\$ 599.50	\$ 599.50	SUPCL5DIIIR	PCL5DIIIR
43	Manfrotto 190XPRO\$ Tripod	10	\$ 219.84	\$ 2,198.40	\$ 2,198.40	MA190XPRO4	MT190XPRO4
44	MEFOTO Quick Release Plate	10	\$ 28.00	\$ 280.00	\$ 280.00	MEPMU50	PMU50
45	MEFOTO Tripod Kit	10	\$ 179.99	\$ 1,799.90	\$ 1,799.90	MEA1350Q1R	A1350Q1R
46	OBEN Ball Head	10	\$ 149.95	\$ 1,499.50	\$ 1,499.50	OBBC126	BC126
47	Ruggard Memory Card Case	10	\$ 6.99	\$ 69.90	\$ 69.90	RUMCTSD4BL	MCTSD4BL
48	Genaray 312 On Camera Light	4	\$ 189.00	\$ 756.00	\$ 756.00	GELEDP312T	LED7100T
49	Impact Large Clip Clamp	4	\$ 44.95	\$ 179.80	\$ 179.80	IMCC102	CC102
50	ETC Lighting Console	1	\$ 1,599.00	\$ 1,599.00	\$ 1,599.00	ETCS20	7225A1000US
51	American-DJ Male	1	\$ 9.34	\$ 9.34	\$ 9.34	AMDMXTPACK	DMXTPACK
52	Hosa DMX Cable	1	\$ 62.95	\$ 62.95	\$ 62.95	HODX5MX5F100	DMX5100
53	American-DJ Controller	1	\$ 299.99	\$ 299.99	\$ 299.99	AMMYDMX2.1	MYDMX21
54	Photogenic Matrix Three Light Kit	3	\$ 1,099.00	\$ 3,297.00	\$ 3,297.00	PHMCD400R3LK	907006
55	DEEJAY Mixer Case	1	\$ 109.00	\$ 109.00	\$ 109.00	DETBHM800E	ТВНМ800Е
56	Pro Filter Pack	1	\$ 22.95	\$ 22.95	\$ 22.95	PRPG12209	PG12209
57	Audio-Technica Podcasting Bundle	1	\$ 429.95	\$ 429.95	\$ 429.95	AUAT2020K	Kit - refer to 2017 quote
58	Rode NT1Kit Mic	1	\$ 290.00	\$ 290.00	\$ 290.00	RONT1KITSS	Kit - refer to 2017 quote
59	Samson Speaker	1	\$ 85.99	\$ 85.99	\$ 85.99	SAMBT3	SAMBT3
60	Kopul CBL	1	\$ 9.95	\$ 9.95	\$ 9.95	KOI3010	13010
61	Ruggard IPAD Bag	1	\$ 9.95	\$ 9.95	\$ 9.95	RUTGB110B	TGB110B
62	Rode Cable for Video Mic	10	\$ 10.99	\$ 109.90	\$ 109.90	ROVC1	VC1
63	Senal Shotgun Mic	10	\$ 79.00	\$ 790.00	\$ 790.00	SECS88	CS88
64	Pearstone Mini Male Cable	1	\$ 6.99	\$ 6.99	\$ 6.99	PEMMSB125B	MMSB125B
65	Auray Mic Case	1	\$ 12.99	\$ 12.99	\$ 12.99	AUWMC100	WMC100
66	Rode on Camera Mic	10	\$ 72.00	\$ 720.00	\$ 720.00	ROVMG	VIDEOMICGO
67	Rode Micro Boompole	5	\$ 49.00	\$ 245.00	\$ 245.00	ROMICROBOOMP	MICROBOOMPOL
68	Rode On-Camera Mic and Windbuster	10	\$ 299.00	\$ 2,990.00	\$ 2,990.00	ROVMPPWB (ROVMPP AUWSWVMPR)	(VIDEOMICPP WSWVMPR)
69	Rode Ext Cable	5	\$ 30.00	\$ 150.00	\$ 150.00	ROSC8	SC8
70	XUMA USB Charger	1	\$ 8.99	\$ 8.99	\$ 8.99	XUCAC124	UCAC124
71	Rode XLR Adapter	1	\$ 9.99	\$ 9.99		ROVXLR	VXLR
72	Audio Technica Pro Stud	20	\$ 134.00	\$ 2,680.00		AUATHM50XB	ATHM50X
73	Kopul Headphone CBL	1	\$ 14.95	\$ 14.95	\$ 14.95	KOHPSSP	HPSSP
74	Hosa STR	1	\$ 6.45	\$ 6.45	\$ 6.45	HOSPMSPF10	HPE310
75	Canon XA30 Camcorder	8	\$ 1,499.00	\$ 11,992.00		CAXA30	1004C002
76	Rode Dead Cat Wind Muff	1	\$ 37.17	\$ 37.17	\$ 37.17	RODEADCTVMPR	DEADCATVMPR
77	Rode Videomic	20	\$ 199.00	\$ 3,980.00		ROVMPR	VIDEOMICPROR
78	Canon 24-70mm Lens	3	\$ 1,649.00	\$ 4,947.00		CA247028LII	5175B002
79	Winstead File Cabinet	8	\$ 417.95	\$ 3,343.60		WI10765	10765
80	Dana Dolly Kit	3	\$ 1,149.00	\$ 3,447.00	\$ 3,447.00	DADDURK1	DDURK1

				B8	B&H Photo-Vid		& 899682888 (First Order) 7126 (Second Order) e# O-33008		
e quote	Equipment Description	Quantity	Unit Cost	Item Subtotal	SKU#	MFR# in the quote	MFR#	B&H Photo-Video Quote #896234248 & 899682888 (First Order)	B&H Photo-Video Quote #897757126 (Second Order)
	Red Work Mat - 18" x 24"	5	\$ 23.06	\$ 115.30	RE1824WM	0200001	020-0001	Line Item #76	
PXWFS72	Sony PXW-FX9 XDCAM 6K Full-Frame Camera System	3	\$ 9,898.20	\$ 29,694.60	SOPXWFX9	PXWFX9V	PXW-FX9V	Line Item #86	
	Canon EOS 5D Mark IV Digital Camera	10	\$ 2,494.00	\$ 24,940.00	CAE5D4	1483C002	1483C002		Line Item #18
.483C002 064GGN4	SanDisk Extreme PRO SDXC 64GB Memory Card	10	\$ 14.96	\$ 149.60	SAEPSD64GBG SA64GBEPSD	SDSDXXY064GG SDSDXXU064GA	SDSDXXY-064G-GN4IN SDSDXXU-064G-ANCIN	Line Item #70	
PSB134B B15442)	Ruggard Journey 34 DSLR Shoulder Bag	10	\$ 31.47	\$ 314.70	RUPSB134B	PSB134B	PSB-134B	Line Item #71	
	Watson Lithium-Ion Battery Pack	10	\$ 39.95	\$ 399.50	WALPE6NH	B1548	B-1548	Line Item #72	
5BC217T	OBEN AT3565 Alum Tripod with BZ217T Head	10	\$ 97.46	\$ 974.60	OBAT3565BZ21	AT3565BZ217T	AT-3565/BZ-217T		Line Item #10
QR10	OBEN Quick Release Plate	10	\$ 13.00	\$ 130.00	OBQR10	QR10	QR-10	Line Item #20	
RWIIC	Vello Freewave Remote	3	\$ 29.96	\$ 89.88	VEFWPC	FWPC	FWP-C	Line Item #21	
RSC1II	Vello Wired Remote	10	\$ 5.50	\$ 55.00	VERSC1II	RSC1II	RS-C1II	Line Item #22	
CL5DIIIR	Sunwayfoto Bracket for Canion 5D	10	\$ 37.46	\$ 374.60	SUPCL5DIIIR	PCL5DIIIR	PCL-5DIIIR	Line Item #23	
00XPRO4	Manfrotto 190XPRO\$ Tripod	10	\$ 268.40	\$ 2,684.00	MA190XPRO4	MT190XPRO4	MT190XPRO4		Line Item #11
PMU50	OBEN Quick Release Plate	10	\$ 13.00	\$ 130.00	OBQR10	QR10	QR-10	Line Item #20	
1350Q1R	BENRO Tripster Travel Tripod	10	\$ 125.21	\$ 1,252.10	BETRTTP1SBKA	FTR19AB0GBLK	FTR19AB0GBLK		Line Item #12
BC126	BENRO Tripster Travel Tripod	10	\$ 74.96	\$ 749.60	OBBC126	BC126	BC-126	Line Item #49	
CTSD4BL	Ruggard Memory Card Case	10	\$ 4.99	\$ 49.90	RUMCTSD4BL	MCTSD4BL	MCT-SD4BL		Line Item #13
ED7100T	Genaray 312 On Camera Light	4	\$ 107.74	\$ 430.96	GELEDP312T	LED7100T	LED-7100T		Line Item #14
CC102	Impact Large Clip Clamp	4	\$ 26.00	\$ 104.00	IMCC102	CC102	CC-102	Line Item #24	
1000US	ETC Lighting Console	1	\$ 1,550.68	\$ 1,550.68	ETCS20	7225A1000US	7225A1000-US	Line Item #25	
XTPACK	American-DJ Male	1	\$ 8.24	\$ 8.24	AMDMXTPACK	DMXTPACK	DMX T PACK	Line Item #26	
MX5100	Hosa DMX Cable	1	\$ 55.09	\$ 55.09	HODX5MX5F100	DMX5100	DMX-5100	Line Item #27	
DMX21	American-DJ 3.0 DMX Controller	1	\$ 234.08	\$ 234.08	AMMYDMX30	MYDMX30	MYDMX 3.0	Line Item #50	
907006	Photogenic Matrix Three Light Kit	3	\$ 916.83	\$ 2,750.49	PHMCD400R3LK	907006	907006	Line Item #28	
1M800E	DEEJAY Mixer Case	1	\$ 104.25	\$ 104.25	DETBHM800E	TBHM800E	TBHM800E	Line Item #29	
G12209	Pro Filter Pack	1	\$ 16.50	\$ 16.50	PRPG12209	PG12209	PG12-209	Line Item #30	
refer to	Audio-Technica TWO PERSON Podcast Kit	1	\$ 612.00	\$ 612.00	AUAT2020K2	Kit - refer to	B&H Kit - use SKU#	Line Item #31	
7 quote refer to	Rode NT1A Recording Kit	1	\$ 348.98	\$ 348.98	RONT1ACRSABK	current quote Kit - refer to	AUAT2020K2 B&H Kit - use SKU#	Line Item #69	
7 quote SAMBT3	Samson Speaker	1	\$ 84.38	\$ 84.38	SAM30BT	current quote SAM30BT	RONT1ACRSABK SAM30BT	Line Item #88	
13010	Kopul CBL	1	\$ 6.71	\$ 6.71	KOI3010	13010	I-3010	Line Item #32	
GB110B	Ruggard 11" Tablet/Notebook Sling Bag (Black)	1	\$ 11.99	\$ 11.99	RUSB11B	SB11B	SB-11B	Line Item #52	
VC1	Rode Cable for Video Mic	10	\$ 13.50	\$ 135.00	ROVC1	VC1	VC1		Line Item #15
CS88	Azden Powered Shotgun Video Mic	10	\$ 162.75	\$ 1,627.50	AZSMX15	SMX15	SMX-15	Line Item #53	
SB125B	Pearstone Mini Male Cable		\$ 4.99		PEMMSB125B	MMSB125B		Line Item #33	
/MC100	Auray Mic Case		\$ 9.74	\$ 9.74	AUWMC100	WMC100		Line Item #34	
MICGO	Rode on Camera Mic	10		\$ 602.80	ROVMG	VIDEOMICGO	VIDEOMIC-GO	Line Item #35	
OMPOL	Rode Micro Boompole	5	\$ 36.75	\$ 183.75	ROMICROBOOMP	MICROBOOMPOL	MICRO BOOMPOLE	Line Item #36	
ОМІСРР	Rode On-Camera Mic and Windbuster	10	\$ 259.99	\$ 2,599.90	ROVMPPWB (ROVMPP	(VIDEOMICPP	B&H Kit - use SKU#	Line Item #37	
VVMPR)		5			AUWSWVMPR)	WSWVMPR)	ROVMPPWB		
SC8	Rode Ext Cable			-	ROSC8	SC8		Line Item #38	
ICAC124	XUMA USB Charger		\$ 6.74	\$ 6.74	XUCAC124	UCAC124	UCAC-124	Line Item #39	
VXLR	Rode XLR Adapter		\$ 7.49	\$ 7.49	ROVXLR	VXLR	VXLR	Line Item #40	
ГНМ50Х	Audio Technica Pro Stud	20			AUATHM50XB	ATHM50X	ATH-M50X		Line Item #16
HPSSP	Kopul Headphone CBL		\$ 9.71	\$ 9.71	KOHPSSP	HPSSP	HPS-SP	Line Item #41	
HPE310	Hosa STR <del>Canon XA40 HD Professional Camcorder</del>		\$ 7.46	\$ 7.46	HOSPMSPF10	HPE310	HPE-310 3666C002	Line Item #42	
004C002	Canon XA60 4K HD Professional Camcorder	8	\$ 1,564.00		CAXA60	5733C002	5733C002		Line Item #36
TVMPR	Rode Dead Cat Wind Muff	1	\$ 28.64	\$ 28.64	RODEADCTVMPR	DEADCATVMPR		Line Item #43	
ICPROR	Rode Videomic	20		\$ 3,462.40	ROVMPR	VIDEOMICPROR	VIDEOMIC PRO-R	Line Item #44	
.75B002	Canon 24-70mm Lens	3	\$ 1,695.60	\$ 5,086.80	CA247028LII	5175B002	51758002	Line Item #45	
10765	Winstead File Cabinet	8	\$ 449.19	\$ 3,593.52	WI10765	10765	10765		Line Item #19
DDURK1	Dana Dolly Kit	3	\$ 1,074.00	\$ 3,222.00	DADDURK1	DDURK1	DDURK1		Line Item #33

Discontinued Item

Vendor proposed replacement for the discontinued item

Quantity Change Due to Limited Inventory

			201	17 B&H Quote			
#	Equipment Description	Quantity	Unit Cost	Item Subtotal	Allowed	SKU#	MFR# in the quote
81	Travel Stepladder/Handcart	3	\$ 79.00	\$ 237.00	\$ 237.00	TRLSHC32	TS32LHT
82	Remin Tri-kart	1	\$ 229.00	\$ 229.00	\$ 229.00	RETK800	TK800
83	Impact C Stand	1	\$ 104.95	\$ 104.95	\$ 104.95	IMLSCT40M	LSCT40M
84	Glidecam XR-PRO	3	\$ 249.00	\$ 747.00	\$ 747.00	GLXRPRO	GLXRPRO
85	Glidecam Docking Bracket	3	\$ 89.00	\$ 267.00	\$ 267.00	GLGLHDSDB	GLHDSDB
86	Glidecam Tru-Horizon	3	\$ 549.00	\$ 1,647.00	\$ 1,647.00	GLTRUHRZ	GLTRU
87	Glidecam Handheld Stabilizer	3	\$ 749.00	\$ 2,247.00	\$ 2,247.00	GLDGSSHHS	GLDGSS
88	Revo Video Shoulder Support	10	\$ 79.95	\$ 799.50	\$ 799.50	RESR1000	SR1000
89	Revo Hand Grip	10	\$ 14.95	\$ 149.50	\$ 149.50	REVB120B	VB120B
90	Revo Shoe Adapter	20	\$ 6.95	\$ 139.00	\$ 139.00	RESACS14M	SACS14M
91	Arco Video Dr. Bag	5	\$ 134.00	\$ 670.00	\$ 670.00	ARCSD30B	CSD30B
92	Revo Video Shoulder Support	5	\$ 89.95	\$ 449.75	\$ 449.75	RESR1000B	SR1000B
93	Ruggard DSLR Backpack	3	\$ 149.00	\$ 447.00	\$ 447.00	RUPBB275B	PBB275B
94	Canon EOS Mark IV Kit with Lens	10	\$ 4,099.00	\$ 40,990.00	\$ 40,990.00	CAE5D424105J (CAE5D424105 SAEPSD64GV3G RUPSB134B WALPEGNV2)	(1483C010 DXXG064GGN4 PSB134B B15442)
95	Dot-line Medium Ball Head	5	\$ 25.95	\$ 129.75	\$ 129.75	DOBHM	DL0611
96	Pick Pico Dolly	1	\$ 54.99	\$ 54.99	\$ 54.99	PIPCPD1	PCPD1
97	Oben Reducer	1	\$ 2.49	\$ 2.49	\$ 2.49	OB1039	OB1039
98	Vello Cold Shoe Ball Head	1	\$ 19.95	\$ 19.95	\$ 19.95	VECSBH2	CSBH2
99	Revo Scaled Skater Dolly & Articulating Arm Kit	1	\$ 68.90	\$ 68.90	\$ 68.90	REDS4K (REDS4 PEAA42)	DS4K (DS4 9041670)
100	Glide SYL Track Dolly	3	\$ 149.00	\$ 447.00	\$ 447.00	GLSYL960	SYL960
101	Glide 12' Aluminum Track	3	\$ 149.00	\$ 447.00	\$ 447.00	GLSYL101	SYL101
102	IMPAC 100W 2 Light Kit	3	\$ 303.85	\$ 911.55	\$ 911.55	IMEX100A2LK	EX100A2KI
103	Raya Reflector	10	\$ 23.95	\$ 239.50	\$ 239.50	RAR5142	CR5142
104	Elvid Dry Erase Clapper Set	10	\$ 49.50	\$ 495.00	\$ 495.00	ELPS911CSCK (ELPS911C ELPSC1210B)	PS911CK (PS911C PSC1210B)
105	Wescott LED Photo Lighting Kit	1	\$ 279.00	\$ 279.00	\$ 279.00	WE401NL	401NL
106	Pearstone PSL3S 3-Step Ladder	1	\$ 279.00	\$ 279.00	\$ 279.00	PEPSL3SK (PEPSL3S	PSL3S (PSL3S
107	Impact 22" Reflector	1	\$ 12.95	\$ 12.95	\$ 12.95	PEPSL3SW) IMRD22SW	PSL3SW) R1622
108	Smith Victor 3 Three Light Shooting Table	1	\$ 589.95	\$ 589.95		SMTSTP2	402054
109	Balt Fly High Back Chair	25	\$ 119.37	\$ 2,984.25		BA34740	34740
110	Eiko 3200K Lamp		\$ 4.99	\$ 4.99		EIECT	ECT
111	Ikan On-Camera Monitor	3	\$ 279.00	\$ 837.00		IKDH5E	DHSE
112	Canon 70-200mm Lens	3	\$ 1,849.00	\$ 5,547.00	\$ 5,547.00	CA7020028LIQ	2751B002
	Subtotal			\$ 431,995.42	\$ 431,995.42		
	Sales Tax	9.5%		\$ 41,039.56	\$ 41,039.56		

		B&			& 899682888 (First Order)				
				o Quote #897757 d Cameras Quote	'126 (Second Order) # 0-33008				Notes
Equipment Description	Quantity Unit Cost	Item Subtotal	SKU# N	MFR# in the quote	MFR#	B&H Photo-Video Quote #896234248 & 899682888 (First Order)	B&H Photo-Video Quote #897757126 (Second Order)	Hot Rod Cameras Quote# O-33008	
Norris Model 700 Super Cart	1 \$ 182.57	\$ 182.57	NOM700BK	CLP700HDBK	CLP700HDBK		Line Item #38		Vendor was not able to find exact replacement and proposed a similar item. Change qty. to 1 per teacher
Remin Tri-kart	1 \$ 256.13	\$ 256.13	RETK800	ТК800	TK800	Line Item #54			
Impact C Stand	1 \$ 82.46	\$ 82.46	IMLSCT40M	LSCT40M	LS-CT40M	Line Item #55			
Glidecam XR-PRO	3 \$ 210.27	\$ 630.81	GLXRPRO	GLXRPRO	GLXRPRO		Line Item #20		
Glidecam Docking Bracket	3 \$ 80.29	\$ 240.87	GLGLHDSDB	GLHDSDB	GLHDSDB		Line Item #21		
Letus35 Helix JR. 1 AXIS - Aluminum	3 \$ 921.33	\$ 2,763.99	LELTHXJRAL1A	LTHXJRAL1AXS	LT-HXJRAL-1AXIS		Line Item #32		Vendor proposed replacement for the discontinued item
Glidecam Handheld Stabilizer	3 \$ 799.00	\$ 2,397.00	GLDGSSHHS	GLDGSS	GLDGSS		Line Item #22		
Revo Video Shoulder Support (Black)	10 \$ 67.46	\$ 674.60	RESR1000B	SR1000B	SR-1000B		Line Item #23		Vendor proposed replacement for the discontinued item
Revo Hand Grip	10 \$ 11.21	\$ 112.10	REVB120B	VB120B	VB-120B	Line Item #56			
Revo Shoe Adapter	20 \$ 5.21	\$ 104.20	RESACS14M	SACS14M	SA-CS-14M	Line Item #57			
Arco Video Dr. Bag	5 \$ 111.75	\$ 558.75	ARCSD30B	CSD30B	CS-D30B	Line Item #58			
Revo Video Shoulder Support	5 \$ 67.46	\$ 337.30	RESR1000B	SR1000B	SR-1000B		Line Item #23		
Ruggard DSLR Backpack	3 \$ 89.96	\$ 269.88	RUPBB275B	PBB275B	PBB-275B	Line Item #59			
Canon EOS 5D Mark IV DSLR Camera w/ Lens	10 \$ 3,591.80	\$ 35,918.00	CAE5D424105	1483C010	1483C010		Line Item #24		
SanDisk Extreme PRO SDXC 64GB Memory Card	10 \$ 14.96	\$ 149.60	SAEPSD64GBG SA64GBEPSD	SDSDXXY064GG SDSDXXU064GA	SDSDXXY-064G-GN4IN SDSDXXU-064G-ANCIN	Line Item #70			The 2017 kit is no longer available. Vendor proposed replacements for the discontinued items and they are listed
Ruggard Journey 34 DSLR Shoulder Bag	10 \$ 31.47	\$ 314.70	RUPSB134B	PSB134B	PSB-134B	Line Item #71			separately in the 2022 quote.
Watson Lithium-Ion Battery Pack	10 \$ 39.95	\$ 399.50	WALPE6NH	B1548	B-1548	Line Item #72			
Dot-line Medium Ball Head	5 \$ 20.96	\$ 104.80	DOBHM	DL0611	DL-0611	Line Item #60			
<del>Kamerar Pico Dolly Kit</del> Vidpro Skate Dolly Kit	1 \$ 30.75	\$ 30.75	KAMPDK VISK22	KAMPDK SK-22	KAMPDK SK-22		Line Item #25		1/20/22 - Vendor proposed replacement for the discontinued item - KAMPDK> discontinued 11/8/22 - Vendor proposed replacement for the discontinued item - SK-22
Oben Reducer	1 \$ 1.87	\$ 1.87	OB1039	OB1039	OB-1039	Line Item #61			
Vello Cold Shoe Ball Head	1 \$ 14.96	\$ 14.96	VECSBH2	CSBH2	CS-BH2	Line Item #62			
Cinetics CineSkates Pro Tabletop Camera Dolly	1 \$ 113.91	\$ 113.91	CICD1	CD-1	CD-1	Line Item #84			The 2017 kit is no longer available. Vendor proposed replacements for the discontinued items and they are listed separately in the 2022 quote.
Pearstone 7.5" Articulating Arm	1 \$ 26.21	\$ 26.21	PEAA42	9041670	9041670	Line Item #85			
Glide SYL Track Dolly  Glide 12' Aluminum Track	3 \$ 126.71 3 \$ 134.25		GLSYL960 GLSYL101	SYL960 SYL101	SYL 960 SYL 101	Line Item #63			
IMPAC 2x-100w Monolight Kit	3 \$ 258.70		IMEX100AKQ	Kit - refer to	B&H Kit - use SKU#	Lille Itelii #04	Line Item #26		The 2017 kit is no longer available. Vendor proposed new replacement.
Raya Reflector	10 \$ 17.96		RAR5142	current quote CR5142	IMEX100AKQ CR-51-42		Line Item #27		The 2017 Att is no longer available. Vendor proposed new replacement.
			ELPS911CSCK	PS911CK	PS-911-CK		Line item #27		
Elvid Dry Erase Clapper Set	10 \$ 49.50	\$ 495.00	(ELPS911C ELPSC1210B)	(PS911C PSC1210B)	(PS-911-C PSC-1210B)	Line Item #65			
Westcott Ulite LED Green Screen Photo Light Kit	1 \$ 244.07	\$ 244.07	WE401NLC	401NLC	401NL-C		Line Item #28		Vendor proposed replacement for the discontinued item
Telesteps Folding Double Sided Stik Ladder 7'	1 \$ 210.61	\$ 210.61	TE700FLD	700FLD	700FLD		Line Item #37		Vendor was not able to find exact replacement and proposed a similar item
Impact 22" Collapsible Reflector	1 \$ 9.71	\$ 9.71	IMR2522SW	R2522SW	R2522-SW		Line Item #29		Vendor proposed replacement for the discontinued item
Smith Victor 3 Three Light Shooting Table	1 \$ 564.75	\$ 564.75	SMTSTP2	402054	402054		Line Item #30		
Balt Ergo Ex Ergonomic Chair (Black)	25 \$ 545.90	\$ 13,647.50	BA34434	34434	34434	Line Item #66			Vendor proposed replacement for the discontinued item
Eiko 3200K Lamp	1 \$ 4.94	\$ 4.94	EIECT	ECT	ECT		Line Item #31		
FeelWorld 5.3- 4K Un Lamera Monitor FeelWorld FW568 V2 5.5" IPS 500 cd/m² On-Camera Monitor Canon 70-200mm Lens	3 \$ 101.99 3 \$ 1,895.20		FEFW568 FEFW568V2 CA7020028L3	FW568 FW568 V2 3044C002	FW568 V2 3044C002	Line Item #67			Vendor proposed replacement for the discontinued item  Vendor proposed replacement for the discontinued item
Unpacking, Installation/ Set-Up & Removal of Dunnage	J	\$ 20,839.18	BHONSITE	30.44002	30440002	Line Item #87			The state of the s
Subtotal		\$ 225,858.77							
Sales Tax	9.5%	\$ 21,456.58							
Shipping		\$ 1,339.25							
E-Waste		\$ 37.00							
B&H - Quote #896234248 & 899682888 (First Order) Total		\$ 248,691.60							
Unpacking, Installation/ Set-Up & Removal of Dunnage		\$ 15,415.54	BHONSITE				Line Item #35		
Subtotal		\$ 167,279.94							
Sales Tax	9.5%	\$ 15,891.59							
Shipping		\$ 464.52							
E-Waste		\$ 20.00							
B&H - Quote #897757126 (Second Order) Total		\$ 183,656.05							
Subtotal		\$ 33,500.00							
								1	

LAUSD GRANT HS PRODUCTION MANAGERIAL ARTS ALLOWED EQUIPMENT BUDGET

Discontinued Item Vendor proposed replacement for the discontinued Item Quantity Change Due to Limited Inventory

			201	17 B&H Quote			
#	Equipment Description	Quantity	Unit Cost	Item Subtotal	Allowed	SKU#	MFR# in the quote
	Shipping and Handling	10.0%		\$ 43,199.54	\$ 43,199.54		
	Anchoring, Installation & Set-Up	30.0%		\$ 129,598.63	\$ 129,598.63		
	TOTAL			\$ 645,833.15	\$ 645,833.15		

	Equipment Description         Quantity         Unit Cost         Item Subtotal         SKU#         M           9.5%         \$ 3,182.50					& 899682888 (First Order) 7126 (Second Order) e# 0-33008			Notes	
Equipment Description Quantity Unit Cost Item Subtotal SKU#					MFR# in the quote	MFR#	B&H Photo-Video Quote #896234248 & 899682888 (First Order)	B&H Photo-Video Quote #897757126 (Second Order)	Hot Rod Cameras Quote# O-33008	
ales Tax	9.5%		\$ 3,182.50							
lot Rod Cameras - Quote #0-33008 Total			\$ 36,682.50							
TOTAL			\$ 469,030.16							



For Pricing Requests, Purchase Orders, and Customer Service:

800-947-8003 212-239-7503





Fed Gov: federalsales@bhphoto.com State and Local: biddept@bhphoto.com

The Professional's Source

420 Ninth Avenue, New York City, NY 10001 • www.bhphotovideo.com

**Prices Are Valid Until:** 

12/07/22

**Quote No.:** 896234248

Reference No.: R201202

Sold To:

Ship To:

Los Angeles Usd Pob 54306

Los Angeles Unified

Attn: Accounts Payable LOS ANGELES, CA 90054

LOS ANGELES, CA 90001

Bill Phone: (213)241-4800

Work Phone: (213)241-4800 Ext.:2796

(213)241-4800

Fax Phone: (213)241-8913

Date 11/03/2		Terms	Salesperson 4H1	Ship Vi MULTIP		
11/03/2	2 1650067	N/A	4HI	SKU#	LE CONTRACTOR OF THE PARTY OF T	
Qtv Ord		Item Description		MFR#	Item Price	Amount
3	DANA DANA DOLLY UNIVERS  Country of Origin: U		3	DADDURK1 (DDURK1)	1,074.00	3,222.00
	In Stock - while supplies la	st.				
5	MANFROTTO ADAPTER 75mm Country of Origin: I'		OWL/REG	MA319 (319)	44.07	220.35
	In Stock - while supplies la	st.				
5	MANFROTTO 509HD PRO FLU Country of Origin: I'		3	MA509HD (509HD)	994.72	4,973.60
	In Stock - while supplies la	st.				
5	MATTHEWS THE SLIDER STAI Country of Origin: U			MASSLIDER (249561)	295.85	1,479.25
		Cont	inued on Next Page			



800-947-8003 212-239-7503





Fed Gov: federalsales@bhphoto.com

The Professional's Source

420 Ninth Avenue, New York City, NY 10001 • www.bhphotovideo.com

Date 11/03/2	2 Customer Code 2 1650067	Terms N/A	Salesperson Sism	Ship Via		
Qty Ord		em Description		SKU# MFR#	Item Price	Amount
	In Stock - while supplies I	ast.				
5	B+W- 30.5mm #806/ND1.8 (MRC Country of Origin: GE		G	BW806M30.5 (66-1101568)	52.02	260.10
	Special Order. 7-14 busine	ess days				
5	B+W XS PRO/ 82mm (NANO-MC) Country of Origin: GE		r/REG	BWNDVXSP82 (66-1075252)	279.39	1,396.95
	Please Note; Qty Limits & Resi	rictions May Apply	<i>'</i> .			
	In Stock - while supplies I	ast.				
5	IKAN IB508-V2 3-POINT LIGHT K Country of Origin: CH			IKIB508V2KIT (IB508-V2-KIT)	1,090.00	5,450.00
	Temporarily Out of Stock.	No ETA Availab	le at this time			
5	SENSEI 82mm STEP-UP RING BU	JNDLE/REG		SESUR5282K	32.95	164.75
	CONSISTS OF: 5 SENSEI 52-82mm STEP Country of Origin: CH			SESUR5282 (SUR-5282)		
	In Stock - while supplies I	ast.				
	5 SENSEI 62-82mm STEP Country of Origin: CH			SESUR6282 (SUR-6282)		
	-					
		Conti	nued on Next Page			
		001101				44



800-947-8003 212-239-7503



Fed Gov: federalsales@bhphoto.com

The Professional's Source

420 Ninth Avenue, New York City, NY 10001 • www.bhphotovideo.com

Date 11/03/22	Customer Code 1650067	Terms N/A	Salesperson Slsm	Ship Via MULTIPL		
		A PRINCIPAL OF THE PRIN		SKU#	三.从上被	
Ord		tem Description	Appendix 1 - 200	MFR#	Item Price	Amount
	In Stock - while supplies	last.				
	5 SENSEI 67-82mm STE Country of Origin: Ch			SESUR6782 (SUR-6782)		
	In Stock - while supplies	last.				
	5 SENSEI 72-82mm STE Country of Origin: Ch			SESUR7282 (SUR-7282)		
	Please Note; Qty Limits & Res					
	In Stock - while supplies	last.				
	5 SENSEI 77-82mm STE	P-UP RING/REG		SESUR7782		
	Country of Origin: Ch			(SUR-7782)		
	In Stock - while supplies	last.				
	5 SENSEI 55-82mm STE	P-UP RING/REG		SESUR5582		
	Country of Origin: Ch	IINA		(SUR-5582)		
	In Stock - while supplies	last.				
	5 SENSEI 58-82mm STE			SESUR5882 (SUR-5882)		
	Country of Origin: Cl	IINA		(6511 3502)		
	In Stock - while supplies	last.				
5	KINOTEHNIK PLT 602 BI-CLR S		C-3EA/REG	KIPRACT602K4 (PRACT602K4)	3,133.48	15,667.4
	Country of Origin: ES	TONIA		(		
		Conti	nued on Next Page			-
		Conti	indu dir i tolle i uge			Page 1 d



For Pricing Requests, Purchase Orders, and Customer Service:

800-947-8003 212-239-7503





Fed Gov: federalsales@bhphoto.com

The Professional's Source

420 Ninth Avenue, New York City, NY 10001 • www.bhphotovideo.com

	22 1650067	N/A	Slsm	MULTIPL	E	
Qtv Ord		Item Description		SKU# MFR#	Item Price	Amount
5	Discontinued. No ETA A	D/CF TRPD w/MID L		SA1018C (1018C)	1,194.46	5,972.30
	Country of Origin: Country of Or			(10160)		
3	DJI DJI RONIN 2 3-AXIS HANDH Country of Origin: Cl	HINA	REG	DJRONIN2 (CP.ZM.00000008.02)	6,299.25	18,897.75
5	In Stock - while supplies  TASCAM DR-60D MKII PORTAB  Country of Origin: Cl	LE RECORDER FOI	R DSLR/REG	TADR60DMKII (DR-60DMKII)	148.09	740.4
10	In Stock - while supplies  TASCAM DR-10L MINI PORTAB  Country of Origin: Cl	L RECORDER w/LA HINA		TADR10L (DR-10L)	146.36	1,463.60
	This item currently has a	price of \$149.00				
10	RYCOTE WINDSHIELD 4 KIT/RE  Country of Origin: Ut  In Stock - while supplies	NITED KINGDOM		RYWSK4 (086001)	459.99	4,599.9
		Conti	inued on Next Page	_		

For Pricing Requests, Purchase Orders, and Customer Service:



Fed Gov: federalsales@bhphoto.com

The Professional's Source

420 Ninth Avenue, New York City, NY 10001 • www.bhphotovideo.com

Date 11/03/2	2 Customer Code 2 1650067	Terms N/A	Salesperson Slam	Ship Vi MULTIP		
v Ord		tem Description		SKU# MFR#	Item Price	Amount
10	RODE NTG-3 DELUXE SHOTGU			RONTG3DK	999,99	9,999.9
	CONSISTS OF:  10 RODE NTG-3 PRECIS  Country of Origin: AU		SHOTGUN MIC/REG	RONTG3 (NTG3)		
	In Stock - while supplies  10 AURAY UNIV.SHOCK		SHOES/BOOM PLS/BEG	AUDUOM		
	Country of Origin: CF Please Note; Qty Limits & Res	IINA trictions May Appl	AUDUSM1 (DUSM-1)			
	In Stock - while supplies  10 RODE WS7 DELUXE N		ROWS7			
	Country of Origin: CF		(WS7)			
	10 K-TEK 8'9" BOOM PO Country of Origin: Ut		KTKEG100CC (KEG-100CC)			
	In Stock - while supplies	last.				
	enes - de					
		Cont	inued on Next Page			

For Pricing Requests, Purchase Orders, and Customer Service:

800-947-8003 212-239-7503

212-239-7759




Fed Gov: federalsales@bhphoto.com

The Professional's Source

420 Ninth Avenue, New York City, NY 10001 • www.bhphotovideo.com

Date 11/03/22	Customer Code 1650067	Terms N/A	Salesperson Sism	Ship V MULTIP		
v Ord	<b>全体型类型流移</b>	em Description	The state of the s	SKU# MFR#	Item Price	Amount
10	Country of Origin: CH  Stock - while supplies I	J XLR/M to /F R/	A NT-20'/BK/REG	KOM3020R (M3020R)	nem -nce	Alliouni
10	Country of Origin: CH	JXLR/M to /F R/A	A -1.5'/BLK/REG	KOM3001.5R (M3001.5R)		
Plea	O AURAY BOOM POLE I Country of Origin: VIE ase Note; Qty Limits & Rest	TNAM rictions May Apply		AUBPB34 (BPB-34)		
10	O TY TY FORD'S AUDIO  Country of Origin: UN  Stock - while supplies I	BOOTCAMP FIE	LD GUIDE/REG	TYTFABCFG (978160643676)		
	O AURAY GRIP - UNIVER Country of Origin: CH Stock - while supplies I	INA	GRIP/REG	AUGRIP (GRIP)		
		Conti	nued on Next Page	- 0		

800-947-8003 212-239-7503





The Professional's Source

420 Ninth Avenue, New York City, NY 10001 • www.bhphotovideo.com •

	Date 11/03/2		Customer Code	Terms N/A	Salesperson Slsm		Ship Via MULTIPLE		
C	aty Ord	·····································	TO 建筑等 COMPANIES NO COMP	Item Description		SKU# MFR#	Item Price	Amount	
á	3	SONY R	XOII CAMERA/REG  Country of Origin: C			SORX02 (DSCRX0M2/B)	612.37	1,837.11	
F	1		rock - while supplies  PRO WORKFLOW CR2  Country of Origin: T	(CFAST TB READER	R)/REG	LERWCR2TBNA (LRWCR2TBNA)	99.75	99.7	
		Disc	continued. No ETA A	vailable at this tim	ne				
3	3		PZ 18-110MM F/4 G OS Country of Origin: C	HINA		SOSELP18110G (SELP18110G)	3,320.00	9,960.00	
	10		tock - while supplies D MINI-MAG 480GB/RE			REMM480G	1,320.00	13,200.0	
	10		Country of Origin: U	NITED STATES		(750-0090)	1,520:00	13,200.0	
	20	OBEN Q	R-10 QUICK RELEASE Country of Origin: C			OBQR10 (QR-10)	13.00	260.0	
		In S	tock - while supplies	s last.					
				Conti	inued on Next Pag	ge			



For Pricing Requests, Purchase Orders, and Customer Service:

800-947-8003 212-239-7503





Fed Gov: federalsales@bhphoto.com

The Professional's Source

22

- 420 Ninth Avenue, New York City, NY 10001 • www.bhphotovideo.com

F	Date 11/03/2		Customer Code 1650067	Terms N/A	Salesperson Slsm	Ship Vi		
	Qtv Ord	The second		tem Description		SKU# MFR#	Item Price	Amount
	3	VELLO	FREEWAVE PLUS WIRE Country of Origin: CF	LESS REMOTE f/C	ANON/REG	VEFWPC (FWP-C)	29.96	89.88
		ln :	Stock - while supplies	last.				
	10	VELLO	WIRED REMOTE f/CANO Country of Origin: CF			VERSC1II (RS-C1II)	5.50	55.00
		In S	Stock - while supplies	last.		-		
	10	SUNWA	AYFOTO L BRACKET FOR Country of Origin: CH		( III/REG	SUPCL5DIIIR (PCL-5DIIIR)	37.46	374.60
		Tei	mporarily Out of Stock	. No ETA Availab	le at this time			
	4	IMPAC	T LARGE CLIP CLAMP w. Country of Origin: CF		MNT/REG	IMCC102 (CC-102)	26.00	104.00
			is item currently has a Stock - while supplies	-	while supplies last.		1 1	
	1	ETC CS	S20 COLORSOURCE 20 L Country of Origin; UN		E/REG	ETCS20 (7225A1000-US)	1,550.68	1,550.68
		Tei	mporarily Out of Stock	. No ETA Availab	le at this time			
				Conti	inued on Next Page .			
-					Customer Conv			Dogg 9 1/2



800-947-8003 212-239-7503

800-858-5517 212-239-7759



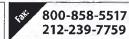
The Professional's Source

- 420 Ninth Avenue, New York City, NY 10001 · www.bhphotovideo.com ·

F	Date 11/03/2		Customer Code 1650067	Terms N/A	Salesperson Slsm	Ship Via MULTIPLE		
c	tv Ord			tem Description		SKU# MFR#	Item Price	Amount
	1	AMER	ICAN-DJ MALE 3 + 5 PIN C	DMX TERMINATOR	SET/REG	AMDMXTPACK (DMX T PACK)	8,24	8.2
		ln	Stock - while supplies	last.				
	1	HOSA	DMX XLR-5P/M to XLR-5P Country of Origin: TA		<b>EG</b>	HODX5MX5F100 (DMX-5100)	55.09	55.0
		Sį	pecial Order. 2-4 weeks					
	3	PHOT	OGENIC MATRIX MCD4001 Country of Origin: CH		T CASE KIT/REG	PHMCD400R3LK (907006)	916.83	2,750.4
		S	pecial Order. 3-7 busine	ss days				
	1		AY 19" MIXER CASE w/8U  Country of Origin: CH  Is A Special Order Item, A	IINA		<b>DETBHM800E</b> (ТВНМ800E)	104.25	104.2
			pecial Order. 3-4 months					
	1	PRO 12x12" VARIETY (12-PC) FILTER PACK/REG  Country of Origin: UNITED KINGDOM				PRPG12209 (PG12-209)	16.50	16.5
		ln	Stock - while supplies	last.				
				Conti	inued on Next Page			



800-947-8003 212-239-7503





Fed Gov: federalsales@bhphoto.com

The Professional's Source

31

420 Ninth Avenue, New York City, NY 10001 • www.bhphotovideo.com

Date 11/03/22	Customer Code 1650067	Terms N/A	Salesperson	Ship Via MULTIPL		
ty Ord	表 · 也 / ( ) 年 大小関加四	em Description		SKU# MFR#	Item Price	Amount
NOW YOU WANTED	IDIO-TECHNICA TWO PRSN P	DCSTNG KT w/LNI	AUAT2020K2	612.00	612.0	
	CONSISTS OF:  2 AUDIO-TECHNICA AT20 Country of Origin: CH.  This item currently has a plin Stock - while supplies I	NA price of \$79.00	ONDENSER MICROPHO/REG while supplies last.	AUAT2020 (AT2020)		
	1 SAMSON MXP124FX - 1 Country of Origin: CH	SAMXP124FX (SAMXP124FX)				
	In Stock - while supplies I	ast.				
		JK AUTO HYBRID TELEPHONE AUDIO INTERFACE/REG Country of Origin: UNITED STATES				
	In Stock - while supplies I	ast.				
	1 PEARSTONE MINI HEAD Country of Origin: CHI		CHANNEL STEREO/REG	PEHBOX4000 (HBOX-4000)		
		Conti	nued on Next Page			

For Pricing Requests, Purchase Orders, and Customer Service:

800-947-8003 212-239-7503

800-858-5517 Education: emailbids@bhphoto.com Corporate: corporatesales@bhphoto. 

Fed Gov: federalsales@bhphoto.com

The Professional's Source

420 Ninth Avenue, New York City, NY 10001 • www.bhphotovideo.com

Date 11/03/22	Customer Code 1650067	Terms N/A	Salesperson Slsm	Ship Via MULTIPL			
	"大","一""惊"			SKU#	1 - 1	A SHOULD	
/ Ord	In Stock - while supplies	tem Description last.		MFR#	Item Price	Amount	
	2 POLSEN CLOSED-BAC Country of Origin: CF		TOR HEADPHONES/REG	POPCA30MK2 (HPC-A30-MK2)			
	In Stock - while supplies	last.					
	1 PEARSTONE PM SERI Country of Origin: CF		R/M CABLE - 15'/REG	PEPMTRSXM15 (PM-TRSXM15)			
	In Stock - while supplies	last.					
	2 KOPUL PREMIUM CBL Country of Origin: CR		· NTK-20'/BK/REG	KOM3020 (M3020)			
	In Stock - while supplies last.						
	1 PEARSTONE PM SERI Country of Origin: CI		R/M CABLE - 3'/REG	PEPMTRSXM03 (PM-TRSXM03)			
	In Stock - while supplies	last.					
	1 KOPUL PREMIUM CBL Country of Origin: Cl		FNTRK-3'/BK/REG	KOM3003 (M3003)			
EV AUE							
		Cont	inued on Next Page				

For Pricing Requests, Purchase Orders, and Customer Service:

800-947-8003 212-239-7503



Fed Gov: federalsales@bhphoto.com

Faderal IDe: 13-2768077

The Professional's Source

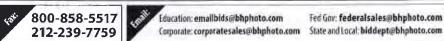
420 Ninth Avenue, New York City, NY 10001 • www.bhphotovideo.com

Date 11/03/22	Customer Code 1650067	Terms N/A	Salesperson Sism	Ship Via MULTIPLE		
ty Ord		Item Description	NOTE THE RESERVE TO THE RESERVE TO THE RESERVE TO THE RESERVE TO THE RESERVE TO THE RESERVE TO THE RESERVE TO	SKU# MFR#	Item Price	Amount
	In Stock - while supplies  2 AURAY TELESCOPING  Country of Origin: Cou	last. G TABLE TOP MI		AUTT6220B (TT-6220)		
	In Stock - while supplies  2 AURAY PFSS-55 SNG		FILTER/13.5GN/REG	AUPFSS55		
	Country of Origin: Cl			(PFSS-55)		
1	BUZZSPROUT PREMIUM PODC Country of Origin: Ui This Is A Special Order Item, I In Stock - while supplies	NITED STATES <b>And Is Not Returna</b>		BUPODCHOST6M (PODCAST-HOSTING-6M)	144.00	144.0
	Free item when purchase with AUAT2020K2	ed				-144.0
1	KOPUL PREM INST CBL 1/4" M  Country of Origin: Cl  In Stock - while supplies	HINA		KOI3010 (I-3010)	6.71	6.7
	in stock - wille supplies	iast.				
		Cont	inued on Next Page .			



For Pricing Requests, Purchase Orders, and Customer Service:

800-947-8003 212-239-7503



Fed Gov: federalsales@bhphoto.com

The Professional's Source

420 Ninth Avenue, New York City, NY 10001 • www.bhphotovideo.com

**Quote No.:** 896234248

Date 11/03/2		Terms N/A	Salesperson Sism	Ship Via MULTIPLE		
Qtv Ord		Item Description		SKU# MFR# I	tem Price	Amount
1	PEARSTONE ST MINI MALE-S Country of Origin: 0	T MINI FEMALE CBL	-25'/BK/REG	PEMMSB125B (MMSB-125B)	4.99	4.99
	In Stock - while supplie	s last.				
1	AURAY WIDE MOUTH MIC CA  Country of Origin: 6			AUWMC100 (WMC-100)	9.74	9.74
	In Stock - while supplie	s last.				
10	RODE VIDEOMIC-GO LIGHT W		MIC/REG	ROVMG (VIDEOMIC-GO)	60.28	602.80
	In Stock - while supplie	s last.				
5	RODE MICRO-BOOMPOLE 3-5 Country of Origin: 6	ROMICROBOOMP (MICRO BOOMPOLE)	36.75	183.75		
	In Stock - while supplie	s last.				
10	RODE VIDMIC PRO+ ON-CAM	ER SG MIC/WINDBUS	STER/REG	ROVMPPWB	259.99	2,599.90
	CONSISTS OF: 10 RODE VIDEOMIC PI	RO+ ON-CAMERA :	SHOTGUN MIC/REG			
	CS CONTRACT					
		Cont	inued on Next Page			
						Daga 11.25

36



For Pricing Requests, Purchase Orders, and Customer Service:

800-947-8003 212-239-7503

800-858-5517 212-239-7759



Fed Gov: federalsales@bhphoto.com

The Professional's Source

40

420 Ninth Avenue, New York City, NY 10001 • www.bhphotovideo.com

Date 11/03/22	Customer Code 1650067	Terms N/A	Salesperson Slsm	Ship Vi MULTIP		
EM TO	£**	d Marine Marine		SKU#	NAME OF THE PARTY	A CONTRACTOR OF THE CONTRACTOR
v Ord	Country of Origin: AU  In Stock - while supplies			ROVMPP (VMP+)	Item Price	Amount
	10 AURAY WNDBSTR f/F Country of Origin: CH	IINA	O w/RYCOTE LYRE/REG	AUWSWVMPR (WSW-VMP-R)		
	In Stock - while supplies	iast.				
	DDE 20'/6m TRS/M to TRS/M E Country of Origin: CH Please Note; Qty Limits & Res	IINA	у.	ROSC8 (SC8)	23.99	119.9
	In Stock - while supplies	last.				
1 XU	JMA SINGLE 2.4A USB CHRGE Country of Origin: CH		NGS/REG	XUCAC124 (UCAC-124)	6.74	6.7
	In Stock - while supplies	last.				
	DDE XLR ADAPTER F/VIDEOM Country of Origin: CH Please Note; Qty Limits & Res	IINA		ROVXLR (VXLR)	7.49	<b>7.</b> 4
	In Stock - while supplies	last.				
		Cont	inued on Next Page			

800-947-8003 212-239-7503





Fed Gov: federalsales@bhphoto.com

The Professional's Source

42

420 Ninth Avenue, New York City, NY 10001 • www.bhphotovideo.com

Date	#P20500000000000000000000000000000000000	Terms N/A	Salesperson Slsm	Ship Via MULTIPLE			
400000				SKU#		String	
Qty Ord	KOPUL HEADPHONE SPLT Cl Country of Origin: (		IN F/REG	MFR# KOHPSSP (HPS-SP)	Item Price 9.71	Amount 9.71	
	In Stock - while supplie						
1	HOSA STR PHN/M to STR PHN Country of Origin:	ΓAIWAN	REG	HOSPMSPF10 (HPE-310)	7.46	7.46	
	In Stock - while supplie		250		20.74	20.44	
1	RODE DEAD CAT WIND MUFF Country of Origin: Please Note; Qty Limits & R.	CHINA		RODEADCTVMPR (DEADCAT VMPR)	28.64	28.64	
	In Stock - while supplie	s last.					
20	RODE VIDEOMIC PRO W/RYC  Country of Origin:		N MT/REG	ROVMPR (VIDEOMIC PRO-R)	173.12	3,462.40	
	In Stock - while supplie	s last.					
3	CANON 24-70mm f/2.8L EF II (  Country of Origin:			CA247028LII (5175B002)	1,695.60	5,086.80	
	This item currently has In Stock - while supplie		) while supplies last.				
		Cont	inued on Next Page .				
			9			- 42	







Fed Gov. federalsales@bhphoto.com

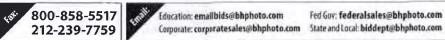
The Professional's Source

420 Ninth Avenue, New York City, NY 10001 • www.bhphotovideo.com •

Date 11/03/22	Customer Code 1650067					
Ord	10/2 5 TO 15 15 15 15 15 15 15 15 15 15 15 15 15	tem Description		SKU# MFR#	Item Price	Amount
	ATOMOS SUMO 19 SE 19" HDR Country of Origin: CH	MONITR RCRDR/SV	VTCHR/REG	ATSUMO19SE (ATOMSUMSE1)	1,731.66	8,658.3
	In Stock - while supplies	ast.				
	The item listed above has	an E-waste Fee o	of \$5.00			
3	CORE DGTL 4 PSTN V-MT CHRG	R/4x NEO-9S BATT	/REG	COFLEETQM44K	1,986.90	5,960.7
	CONSISTS OF: 3 CORE DIGITAL FOUR F  Country of Origin: UN		AST CHARGR/REG	COFLEETQM4S (FLEET-QM4S)		
	In Stock - while supplies I	ast.				
	12 CORE 98WH HOP V-M Country of Origin; CH		TTERY BRICK/REG	CONEO9S (NEO-9S)		
	This item currently has a In Stock - while supplies I		while supplies last.			
3	SONY ALPHA A7S III DIGITAL CA			SOA7S3 (ILCE7SM3/B)	3,108.24	9,324.7
	In Stock - while supplies	ast.				
		Conti	nued on Next Page			
			Customer Copy			Page 16 of



800-947-8003 212-239-7503



The Professional's Source

50

51

420 Ninth Avenue, New York City, NY 10001 • www.bhphotovideo.com

Date 11/03/2		Terms N/A	Salesperson Slsm	Ship Via MULTIPLE		
Qty Ord		Item Description	X-100 - Comment	SKU# MFR#	Item Price	Amount
10	OBEN BALL HEAD - 2-KNOB V	WITH FRICTION/REG		OBBC126 (BC-126)	74.96	749.60
	In Stock - while supplie	s last.				
1	AMERICAN-DJ MYDMX 3.0 DM Country of Origin:		DFTWARE/REG	AMMYDMX30 (MYDMX 3.0)	234.08	234.08
	In Stock - while supplie	s last.				
5		ITEK DSLR&CAMCRDR AUDIO ADPTR-INTERMEDIATE+/REG  Country of Origin: CHINA  BEDXAMICROPP (DXA-MICRO PRO+)				
	In Stock - while supplie	s last.				
1	BEACHTEK QUICK RELEASE Country of Origin:		MERA ACCS/REG	BEVCLIK (V-CLIK)		
	In Stock - while supplie	s last.				
	Free item when purcha with BEDXAMICROF					-59.6
1	RUGGARD 11" TABLET/NOTE Country of Origin:		BLACK)/REG	RUSB11B (SB-11B)	11.99	11.9
	In Stock - while supplie	es last.				
		Cont	inued on Next Page			



800-947-8003 212-239-7503 800-858-5517 212-239-7759



Fed Gov: federalsales@bhphoto.com

The Professional's Source

420 Ninth Avenue, New York City, NY 10001 • www.bhphotovideo.com

Date 11/03/22	1650067	ustomer Code         Terms         Salesperson           1650067         N/A         Slsm			Ship Via MULTIPLE		
Ord		Item Description		SKU# MFR#	Item Price	Amount	
	AZDEN POWERED SHOTGUN VIDEO MICROPHONE/REG  Country of Origin: JAPAN  In Stock - while supplies last.			AZSMX15 (SMX-15)	162.75	Amount 1,627.5	
1 RE	MIN TRI-KART 800 CART/REC Country of Origin: UN			RETK800 (TK800)	256.13	256.1	
1 IMF	In Stock - while supplies last.  IMPACT 10.75' C STAND QR w/TURTLE BASE- CHRM/REG  Country of Origin: CHINA  In Stock - while supplies last.			IMLSCT40M (LS-CT40M)	82.46	82.4	
10 RE	REVO 5" HAND GRIP f/DSLR/VIDEO CAMERA-BLACK/REG  Country of Origin: CHINA  In Stock - while supplies last.			REVB120B (VB-120B)	11,21	112.1	
20 RE	VO SHOE ADAPTER w/1/4"-2 Country of Origin: CF In Stock - while supplies	O STUD CONNECT	ror/reg	RESACS14M (SA-CS-14M)	5.21	104.2	



For Pricing Requests, Purchase Orders, and Customer Service:

nure: 800-947-8003 212-239-7503



Fed Gov: federalsales@bhphoto.com

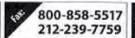
The Professional's Source

420 Ninth Avenue, New York City, NY 10001 · www.bhphotovideo.com

Date   Customer Code   Terms   Salesperso		Salesperson Slam	Ship Via MULTIPLE				
Qtv O	the met		tem Description		SKU# MFR#	Item Price	Amount
5	ARC	ARCO VIDEO DR. BAG 30/REG  Country of Origin: CHINA			ARCSD30B (CS-D30B)	111.75	558.75
	B RUG	n Stock - while supplies  GARD THUNDERHEAD 75 I  Country of Origin: Ch	RUPBB275B (PBB-275B)	89.96	269.8		
Ę	5 DOT	-LINE DLC MEDIUM BALL H  Country of Origin: CF	EAD/REG		DOBHM (DL-0611)	20.96	104.8
	I OBE	N 3/8-1/4-20 REDUCER BUS Country of Origin: CF n Stock - while supplies	IINA		OB1039 (OB-1039)	1.87	1.8
		LO COLD SHOE BALL HEA Country of Origin: CF	O (LARGE)/REG		VECSBH2 (CS-BH2)	14.96	14.9
	'	n Stock - while supplies	last.				
			Cont	inued on Next Page	•••		



800-947-8003 212-239-7503





Fed Gov: federalsales@bhphoto.com

The Professional's Source

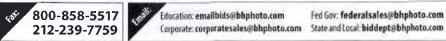
420 Ninth Avenue, New York City, NY 10001 • www.bhphotovideo.com

Date 11/03/2		Terms N/A	Salesperson Slsm	Ship Via MULTIPLE			
tv Ord		tem Description	A PART TO THE	SKU# MFR#	Item Price	Amount	
3	GLIDE SYL 960 VID CAMERA TRACK DOLLY-HYBRID/REG  Country of Origin: CHINA			GLSYL960 (SYL 960)	126.71	380.13	
	In Stock - while supplies	last.					
3	GLIDE 12' ALUMINUM TRACK/RI Country of Origin: CH			GLSYL101 (SYL 101)	134,25	402.75	
	In Stock - while supplies	ast.					
10	ELVID 9x11 ACRYLIC DRY ERAS	ELPS911CSCK (PS-911-CK)	49.50	495.00			
	CONSISTS OF:  10 ELVID 9x11 ACRYLIC  Country of Origin: CH	ELPS911C (PS-911-C)					
	In Stock - while supplies I	ast.					
	10 ELVID 10.5x12"SOFT ( Country of Origin: CH		TION SLATES/REG	ELPSC1210B (PSC-1210B)			
	In Stock - while supplies I	ast.					
		Conti	nued on Next Page			n 00 1/3	



800-947-8003 212-239-7503





Fed Gov: federalsales@bhphoto.com

The Professional's Source


420 Ninth Avenue, New York City, NY 10001 • www.bhphotovideo.com

Date 11/03/2	and the second s	Terms N/A	Ship Via MULTIPLE			
Qtv Ord	空床 三韓 東京市 三山	tem Description	Slsm	SKU# MFR#	Item Price	Amount
25	BALT ERGO EX CHAIR (BLACK)  Country of Origin: TA  This Is A Special Order Item, A  Special Order. 6-10 weeks	BA34434 (34434)	545.90	13,647.50		
3	FEELWORLD 5.5" FHD HDMI ON Country of Origin: CH	FEFW568V2 (FW568 V2)	101.99	305.97		
	The item listed above has		of \$4.00			
3	CANON 70-200mm f/2.8L IS EF II Country of Origin: JA	CA7020028L3 (3044C002)	1,895.20	5,685.60		
	This item currently has a In Stock - while supplies		) while supplies last.			
1	RODE NT1A CMPLT VCL RCRD/	RONT1ACRSABK	348.98	348.98		
	Instant Savings 80.00 \$					
	This item currently has a	price of \$348.98	write supplies last.			
	CONSISTS OF: 1 RODE NT1-A COMPLE	TE RECORDING	SOLUTION SET/REG			
	10					
		Cont	inued on Next Page			
		Cont	Customer Copy		-	Page 21 363

For Pricing Requests, Purchase Orders, and Customer Service:

800-947-8003 212-239-7503





Fed Gov: federalsales@bhphoto.com

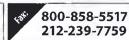
The Professional's Source

420 Ninth Avenue, New York City, NY 10001 • www.bhphotovideo.com

Date 11/03/22	Customer Code 1650067	Terms N/A	Salesperson Slsm	Ship Via MULTIPLE			
STEEL STEEL		F- 765 ()		SKU#		7-15	
	Country of Origin: AU	STRALIA	MFR# RONT1ACRS (NT1-A)	Item Price	Amount		
1	n Stock - while supplies I PRESONUS AUDIOBOX Country of Origin: CH. n Stock - while supplies I	<b>STUDIO ARTIS</b> NA	PRSOA25A (AUDIOBOX 96K 25TH)				
1	SHURE SRH240A PROF	SHSRH240ABK (SRH240A-BK)					
l l	n Stock - while supplies l	ast.					
1	AURAY MS-5230F TRIP Country of Origin: CH		AUMS5230F (MS-5230F)				
1	n Stock - while supplies I	ast.					
1	AURAY HEADPHONE H Country of Origin: CH		AUCOHH1 (COHH-1)				
1	n Stock - while supplies I	ast.					
		Cont	inued on Next Page				



800-947-8003 212-239-7503





Fed Gov: federalsales@bhphoto.com

The Professional's Source

72

420 Ninth Avenue, New York City, NY 10001 • www.bhphotovideo.com

Date 11/03/		Ship Via MULTIPLE				
Qty Ord		Item Description		SKU# MFR#	Item Price	Amount
1	BUZZSPROUT PREMIUM POD  Country of Origin; I  This Is A Special Order Item,  In Stock - while supplie	JNITED STATES  And Is Not Returnal		BUPODCHOST3M (PODCAST-HOSTING-3M)	72.00	72.00
	Free item when purchas with RONT1ACRSAE					-72.00
20	SANDISK 64GB EXTREME PRO Country of Origin: C		/ CARD/REG	SA64GBEPSD (SDSDXXU-064G-ANCIN)	14.96	299.20
	This item currently has In Stock - while supplie		while supplies last.			
20	RUGGARD JOURNEY 34 DSLF Country of Origin: \( \)	RUPSB134B (PSB-134B)	31,47	629.40		
	In Stock - while supplie	s last.				
20	WATSON LP-E6NH LI-ION BAT Country of Origin: C		H)/REG	WALPE6NH (B-1548)	39.95	799.00
	In Stock - while supplie	s last.				
5	CORE SWX BATTERY PLATE  Country of Origin: 0		OUNT/REG	COCXVKOMU (CXV-KOMU)	174.69	873,45
		Conti	inved on Nevt Dage			
		Conti	inued on Next Page			Dags 22134

For Pricing Requests, Purchase Orders, and Customer Service:

800-947-8003 212-239-7503

800-858-5517 212-239-7759

Education: email bids@bhphoto.com Corporate: corporatesales@bhphoto.com State and Local: blddept@bhphoto.com

Fed Gov: federalsales@bhphoto.com

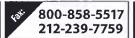
The Professional's Source

420 Ninth Avenue, New York City, NY 10001 • www.bhphotovideo.com

Date 11/03/22	Customer Code 1650067	Terms N/A	Salesperson Slam	Ship Via MULTIPL		
/ Ord	<b>第一次,在1000000000000000000000000000000000000</b>	Item Description	en de de dissi	SKU# MFR#	Item Price	Amount
	Back-Ordered. More on t			WERF	item Filce	Amount
5 C	ORE 98wh MCR V-MNT SMRT Country of Origin: Ch		n/REG	CONANOV98K (NANO-V98K)	494.80	2,474.00
	In Stock - while supplies	last.				
5 R	ED SIDEWINDER/REG  Country of Origin: TA	AIWAN		RESIDEWINDER (790-0678)	25.82	129.10
	In Stock - while supplies	last.		1.01		
5   R	RED WORK MAT - 18 x 24"/REG  Country of Origin: CHINA			RE1824WM (020-0001)	23.06	115.30
1	In Stock - while supplies	last.				
5 SI	MALLHD ULCLR SCRN PRTC1 Country of Origin: Cl		MONS/REG	SMSP702TCHUC (SP702TCHULCL)	34.71	173.5
	In Stock - while supplies	last.				
5 SI	MALLHD THIN GAUGE HDMI N Country of Origin: CF		REG	SMSGLHDMIT12 (CBSGLHDMIT12)	10.41	52.0
		Conti	nued on Next Page			



800-947-8003 212-239-7503





The Professional's Source

- 420 Ninth Avenue, New York City, NY 10001 • www.bhphotovideo.com

Date 11/03/		ner Code 0067	Terms N/A	Salesperson Slsm	Ship Via MULTIPLI		
Qtv Ord		STEWART	tem Description	THE PROPERTY OF	SKU# MFR#	Item Price	Amount
	In Stock - whi	ile supplies	last.				
5	AXLER ARTICULA  Countr	TING ARM 7"/ ry of Origin: CF			AXAA7 (AA-7)	26,21	131.05
	In Stock - whi	ile supplies	last.				
5	ORCA HARD-SHEL	L BAG w/HO		S/REG	OR142 (OR-142)	114.00	570.00
	In Stock - whi	ile supplies	last.				
5	HOODMAN HOODM		C HOODS 7"/REG	HOTL74 (TL74)	53.17	265.85	
	In Stock - whi	ile supplies	last.				
5	SMALLHD DCA5+D	OTAP TO BAF		CBL-36"/REG	SMPADPDCA5KT (PWR-ADP-DCA5-KIT)	121.51	607.55
	In Stock - whi	ile supplies	last.				
5	SMALLHD 12" THII	<b>N and SHORT</b> ry of Origin: CF		12"/REG	SMSGLBNCMT12 (CSGLBNC2T12)	10.41	52.05
					1		
			Cont	inued on Next Pag	e		



800-947-8003 212-239-7503





Fed Gov: federalsales@bhphoto.com

The Professional's Source

420 Ninth Avenue, New York City, NY 10001 • www.bhphotovideo.com •

**Quote No.:** 896234248

Date 11/03/22	Customer Code 2 1650067	Terms N/A	Salesperson Slam	Ship V MULTH		
tv Ord		tem Description		SKU# MFR#	Item Price	Amount
	In Stock - while supplies					
1	CINETICS CINEDOLLY CINEMA  Country of Origin: CH		DOLLY/REG	CICD1 (CD1)	113.91	113.9
	Temporarily Out of Stock	. No ETA Availat	ole at this time			
1	PEARSTONE 7.5" ARTICULATIN  Country of Origin: CH		DAPTER/REG	PEAA42 (9041670)	26.21	26.2
	In Stock - while supplies	last.				
3	SONY PXW-FX9 XDCAM FULL FRAME CAMERA SYSTEM/STUD  Country of Origin: JAPAN  This Item Has a Student Special Price.			SOPXWFX9 (PXW-FX9V)	9,898.20	29,694.6
	In Stock - while supplies	last.				
1	B&H-PHOTO ON SITE INSTALLA Country of Origin: UN		RATION/REG	BHONSITE 0	20,839.18	20,839.1
	In Stock - while supplies	ast.				
1	SAMSON MEDIAONE M30BT PO  Country of Origin: CH		ONITORx2/REG	SAM30BT (SAM30BT)	84.38	84.3
		Cont	inued on Next Page .	••		

83

800-947-8003 212-239-7503

800-858-5517 Education: emailbids@bhphoto.com Corporate; corporatesales@bhphoto.com 

Fed Gov: federalsales@bhphoto.com

The Professional's Source

420 Ninth Avenue, New York City, NY 10001 • www.bhphotovideo.com •

	Customer Code 1650067	Terms N/A	Salesperson Slsm		hip Via JUTIPLE	
11/03/22	10,50007	100	PAGE WELL SEL	SKU#		( - 700 )
Ord In	Stock - while supplies	tem Description		MFR#	Item Price	Amount
	ASE NOTE:  *** Please reference  **** ALL PRICES ARE I  Certain items may be  vendor-imposed price	e your quote num ISTED IN USD *** enforced by vend	** dor to sell at the			
						205.050
ivment Type - D PAYMENT T	TYPE SELECTED			- Amount	Sub-Total: Shipping: E-Waste: Tax:	225,858 1,339 37 21,456

800-947-8003 212-239-7503





Fed Gov: federalsales@bhphoto.com

The Professional's Source

420 Ninth Avenue, New York City, NY 10001 • www.bhphotovideo.com

**Prices Are Valid Until:** 

06/14/23

Quote No.: 899682888

Reference No.: R201202

Sold To: Accounts.Payabl

Los Angeles Usd Pob 54306

Attn: Accounts Payable LOS ANGELES, CA 90054 Ship To:

**Calltanny Logistics** 1689 E. Mission Blvd.

Unit D Attn: Lausd

POMONA, CA 91766

Bill Phone: (213)241-4800

Work Phone: (213)241-4800 Ext.:2796

Fax Phone: (213)241-8913

(909)461-6144

Date		Terms	Salesperson	Ship V		
05/15/2	3 1650067	N/A	356	FDX GRO	JND	
Oty Ord 3	KINOTEHNIK PRACTILTE 63 Country of Origin Temporarily Out of Stoc	: ESTONIA		SKU# MFR# KIPRACT632K4 (PRACT632K4)	1tem Price 3,133.48	Amount 9,400.4
	**** Please refer	rence your quote n RE LISTED IN USD * be enforced by ve	endor to sell at the			
ayment O PAYM	Type - HENT TYPE SELECTED			Amount	-Total: oping:	9,400.4 Free STN 963.5
				Tot	.1.	10,363.9

For Pricing Requests, Purchase Orders, and Customer Service:

800-947-8003 212-239-7503

800-858-5517 212-239-7759

Education: emailbids@bhphoto.com 

Fed Gov: federalsales@bhphoto.com

The Professional's Source

420 Ninth Avenue, New York City, NY 10001 • www.bhphotovideo.com

**Prices Are Valid Until:** 

03/07/23

Quote No.: 897757126

Reference No.: R201202

Sold To:

Los Angeles Usd

Pob 54306 Attn: Ap

LOS ANGELES, CA 90054

Ship To:

Los Angeles Unified

LOS ANGELES, CA 90001

(213)241-4800

Bill Phone: (213)241-4800

Work Phone: (213)241-4800 Ext.:2796

Fax Phone: (213)241-8913

	Customer Code 23 1650067	Terms N/A	Salesperson 4H1	Ship Via MULTIPLE				
01/18/2	1630007	N/A	401	SKU#	The same of	- N. C.		
tv Ord 5	HELIOPAN 30.5mm ND 0.6 (4x)	Item Description FILTER/REG		MFR# HEND.630.5 (730536)	Item Price 35.44	Amount 177.2		
5	Special Order. 4-6 weeks HELIOPAN 30.5mm ND 0.9 (8x) Special Order. 4-6 weeks	FILTER/REG		HEND.930.5 (730537)	51.34	256.7		
5	ACEBIL 2 STG 100mm BALL TF Special Order. 7-14 busines		ACT1002G (T1002G)	358.05	1,790.2			
5	HELIOPAN 30.5mm NEUTRAL ( Special Order. 4-6 weeks	TER/REG	HEND.330.5 (730535)	35.44	177.2			
5 [	HELIOPAN 30.5mm NEUTRAL I	DENSITY 1.2 (4x) FIL	TER/REG	HEND1.230.5 (730583)	56.22	281.1		
		Conti	inued on Next Page					



For Pricing Requests, Purchase Orders, and Customer Service:

800-947-8003 212-239-7503



The Professional's Source

420 Ninth Avenue, New York City, NY 10001 • www.bhphotovideo.com

Date 01/18/2		Salesperson Slsm	Ship Via MULTIPLE			
		N/A	<b>多表现在是他对</b>	SKU#	W. Street	CONTRACTOR MANAGES
v Ord	Special Order. 4-6 weeks	tem Description	1122 T 121 215	MFR#	Item Price	Amount
5	BENRO BV10 VIDEO TRIPOD KI		ole at this time	BEBV10 (BV10)	684.60	3,423.0
15	ZOOM H6 ALL BLACK HANDY A		/REG	ZOH6B (ZH6AB)	279.40	4,191.0
5	CANON 16-35mm f/2.8L III (USM) LENS/REG  Instant Savings 400.00 \$400.00 Instant Savings Exp. 02/12/23  This item currently has a price of \$1799.00 while supplies last. In Stock - while supplies last.			CA163528LEF3 (0573C002)	1,995.00	9,975.0
5 [		last.	0 while supplies last.	CAC200EF (2215C002)	4,999.00 [	24,995.0
	In Stock - while supplies This Is A "Special Order" Item		nable.			
10	OBEN AT3565 ALUM TRIPOD W This item currently has a In Stock - while supplies	price of \$114.95		OBAT3565BZ21 (AT-3565/BZ-217T)	97.46	974.6
		Cont	inued on Next Page .			



For Pricing Requests, Purchase Orders, and Customer Service:

800-947-8003 212-239-7503

800-858-5517 212-239-7759



Fed Gov: federalsales@bhphoto.com

The Professional's Source

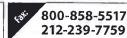
- 420 Ninth Avenue, New York City, NY 10001 · www.bhphotovideo.com ·

01/1	400	Customer Code 1650067	Terms N/A	Salesperson Sism	Ship Via MULTIPLE		
Qty Ord			tem Description	The The Division of	SKU# MFR#	Item Price	Amount
10		ROTTO 190XPRO4 COMPA		UM TRIPOD/REG	MA190XPRO4 (MT190XPRO4)	268.40	2,684.0
	In	Stock - while supplies	last.				
10	BENR	O TRPSTR TRVL TRIPD/M	ONOPOD-1 SRS-BI	_K AL/REG	BETRTTP1SBKA (FTR19AB0GBLK)	125.21	1,252.1
	Te	emporarily Out of Stock	. No ETA Availab	le at this time			
10		GARD MEMORY CARD CAS		RN BLUE/REG	RUMCTSD4BL (MCT-SD4BL)	4.99	49.9
	In	Stock - while supplies	last.				
4	,,,,,,,	RAY 312 LAMP VARIABLE			GELEDP312T (LED-7100T)	107.74	430.9
	in	stant Savings 30.00 \$	30.00 Instant Sav	rings Exp. 02/12/23			
		his item currently has a Stock - while supplies	•	while supplies last.			
10	10 RODE EXT. CABLE f/VIDEOMI	EXT. CABLE f/VIDEOMIC	- VXLR (10')/REG		ROVC1 (VC1)	13.50	135.0
	In	Stock - while supplies	last.				
20	AUDI	O-TECHNICA ATH-M50X C	OSED-BACK PRO	STUD H/P-/REG	AUATHM50XB (ATH-M50X)	127.76	2,555.2
	In	Stock - while supplies	last.				
5	BENF	RO C3883 AERO TRIPOD K	IT w/S6PRO HEAD/	REG	BEC3883TS6P (C3883TS6PRO)	511.52	2,557.6
	Т	emporarily Out of Stock	. No ETA Availab	ole at this time			
			Cont	inued on Next Page			
				Customer Copy			Page134



For Pricing Requests, Purchase Orders, and Customer Service:

800-947-8003 212-239-7503





Fed Gov. federalsales@bhphoto.com

The Professional's Source

18

21

22

23

420 Ninth Avenue, New York City, NY 10001 • www.bhphotovideo.com •

Date 01/18/2	The state of the s	Terms N/A	Salesperson SIsm	Ship Vi MULTIP		
v Ord		Item Description		SKU# MFR#	Item Price	Amount
10	CANON EOS 5D MARK IV DI Instant Savings 400. This item currently ha In Stock - while suppl	GITAL CAM BODY ON 00 \$400.00 Instant S s a price of \$2299.0	ILY/REG Savings Exp. 02/26/23	CAE5D4 (1483C002)	2,494.00	24,940.0
8	WINSTED 3-DRAWER FILE O		BLK)/REG	WI10765 (10765)	449.19	3,593.5
3	GLIDECAM GLDCM XR-PRO		GLXRPRO (GLXRPRO)	210.27	630.8	
3		IN Stock - While supplies last.  DECAM DOCKING BRACKET F/HD1000/2000/4000/REG  Special Order. 7-14 business days			80.29	240.8
3 [	GLIDECAM DEVIN GRAHAM  This item currently ha In Stock - while suppli	s a price of \$499.00		GLDGSSHHS (GLDGSS)	799.00	2,397.0
15	REVO VIDEO SHOULDER SU		à	RESR1000B (SR-1000B)	67.46	1,011.9
		Cont	inued on Next Page			



800-947-8003 212-239-7503

800-858-5517 212-239-7759



Fed Gov: federalsales@bhphoto.com

The Professional's Source

420 Ninth Avenue, New York City, NY 10001 • www.bhphotovideo.com

01/18/	ate         Customer Code         Terms         Salesperson         Ship Via           18/23         1650067         N/A         Sism         MULTIPLE						
ty Ord			tem Description		SKU# MFR#	Item Price	Amount
10	Ins Thi	I EOS 5D MARK IV CAM water that Savings 400.00 \$ is item currently has a Stock - while supplies I	400.00 Instant Sa price of \$3399.00	avings Exp. 02/26/23	CAE5D424105 (1483C010)	3,591.80	35,918.0
1		O SKATER DOLLY KIT/7A Stock - while supplies		DLE/REG	VISK22 (SK-22)	30.75	30.7
3	IMPAC 2x-100w MONOLT KIT/2x-8' LHT STND/BAG/REG  Instant Savings 50.25 \$50.25 Instant Savings Exp. 12/31/23  This item currently has a price of \$258.70 while supplies last.				IMEX100AKQ	258.70	776.1
	6 I	NSISTS OF: MPAC 100w MONOLIG is item currently has a ck-Ordered. More on th	price of \$99.90		IMEX100AK (EX100A-KI)		
		IMPACT 8' LIGHT STAN Stock - while supplies		.UM-BLACK/REG	IMLS8AI (LS-8AI)		
	3	IMPACT LIGHT KIT BA	G #3 (36"x8.5"x8.	5")/REG	IMLKB3 (WB1119)		



800-947-8003 212-239-7503

212-239-7759



Fed Gov: federalsales@bhphoto.com

The Professional's Source

420 Ninth Avenue, New York City, NY 10001 • www.bhphotovideo.com

Date 01/18/23		Customer Code 1650067	Terms N/A	Ship Via MULTIPLE				
Qtv Or	d		tem Description		SKU# MFR#	Item Price	Amount	
	In	Stock - while supplies	last.					
10		42" 5-in-1 COLLAPS REFL		G	RAR5142 (CR-51-42)	17.96	179.6	
	In	Stock - while supplies	last.					
1	WEST	COTT ULITE LED GREEN S	SCREEN PHOTO LI	GHT KIT/REG	WE401NLC (401NL-C)	244.07	244.0	
	In	Stock - while supplies I	ast.					
1	IMPAG	CT 22" COLLAPS TRIANG I	REFLECT - SLVR/W	/HT/REG	IMR2522SW (R2522-SW)	9.71	9.7	
	In	Stock - while supplies I	last.					
1	SMITH	H-VICTOR 3 LIGHT 1250w P	PHOTOFLD SHOTN	G TABL K/REG	SMTSTP2 (402054)	564.75	564.7	
	Si	pecial Order. 3-7 busine	ss days					
1	EIKO	ECT (500w/120v) 3200K LA	MP/REG		EIECT (ECT)	4.94	4,9	
	In	Stock - while supplies I	last.					
3	LETUS	S35 HELIX JR. 1 AXIS - ALI	JMINUM/REG		LELTHXJRAL1A (LT-HXJRAL-1AXIS)	921.33	2,763.9	
	Sı	pecial Order. 7-14 busin	ess days					
3	DANA	DANA DOLLY UNIVERSAL	L RENTAL KIT/REG	i	DADDURK1 (DDURK1)	1,074.00	3,222.0	
					(OBONKI)			
			Conti	nued on Next Page .			_	
				Customer Conv			Pane 61	



800-947-8003 212-239-7503





The Professional's Source

420 Ninth Avenue, New York City, NY 10001 • www.bhphotovideo.com

**Quote No.:** 897757126

	TVIA.	Slsm	MULTIPI	EK.	
3 1650067	N/A	STERNING TO STATE OF THE STATE	SKU#	1	
		"	MFR#	Item Price	Amount
		t/REG	SMMON702T (MON-702-TOUCH)	1,345.90	6,729.5
B&H-PHOTO ON SITE INSTALL	ATION & CONFIGU		BHONSITE 0	15,415.54	15,415.5
CANON XA60 4K HD PROFESSI	ONAL CAMCORDE	:R/REG	CAXA60 (5733C002)	1,564.00	12,512.0
		SIDED/REG	TE700FLD (700FLD)	210.61	210.6
			NOM700BK (CLP700HDBK)	182.57	182.5
	In Stock - while supplies  SMALLHD 702 TOUCH - 7" ON-O  In Stock - while supplies  The item listed above has  B&H-PHOTO ON SITE INSTALLA  In Stock - while supplies  CANON XA60 4K HD PROFESSI  In Stock - while supplies  TELESTEPS 7' FOLDING STEP II  In Stock - while supplies  NORRIS MODEL 700 CART - BL	In Stock - while supplies last.  SMALLHD 702 TOUCH - 7" ON-CAMERA MONITOR In Stock - while supplies last.  The item listed above has an E-waste Fee B&H-PHOTO ON SITE INSTALLATION & CONFIGU In Stock - while supplies last.  CANON XA60 4K HD PROFESSIONAL CAMCORDE In Stock - while supplies last.  TELESTEPS 7' FOLDING STEP LADDER-DOUBLE In Stock - while supplies last.  NORRIS MODEL 700 CART - BLACK/REG In Stock - while supplies last.	SMALLHD 702 TOUCH - 7" ON-CAMERA MONITOR/REG In Stock - while supplies last.  The item listed above has an E-waste Fee of \$4.00  B&H-PHOTO ON SITE INSTALLATION & CONFIGURATION/REG In Stock - while supplies last.  CANON XA60 4K HD PROFESSIONAL CAMCORDER/REG In Stock - while supplies last.  TELESTEPS 7' FOLDING STEP LADDER-DOUBLE SIDED/REG In Stock - while supplies last.  NORRIS MODEL 700 CART - BLACK/REG In Stock - while supplies last.	Item Description In Stock - while supplies last.  SMALLHD 702 TOUCH - 7" ON-CAMERA MONITOR/REG In Stock - while supplies last.  The item listed above has an E-waste Fee of \$4.00  B&H-PHOTO ON SITE INSTALLATION & CONFIGURATION/REG In Stock - while supplies last.  CANON XA60 4K HD PROFESSIONAL CAMCORDER/REG In Stock - while supplies last.  TELESTEPS 7" FOLDING STEP LADDER-DOUBLE SIDED/REG In Stock - while supplies last.  NORRIS MODEL 700 CART - BLACK/REG  NOM700BK (CLP700HDBK)	In Stock - while supplies last.  SMALLHD 702 TOUCH - 7" ON-CAMERA MONITOR/REG In Stock - while supplies last.  The item listed above has an E-waste Fee of \$4.00  B&H-PHOTO ON SITE INSTALLATION & CONFIGURATION/REG In Stock - while supplies last.  CANON XA60 4K HD PROFESSIONAL CAMCORDER/REG In Stock - while supplies last.  TELESTEPS 7" FOLDING STEP LADDER-DOUBLE SIDED/REG In Stock - while supplies last.  NORRIS MODEL 700 CART - BLACK/REG In Stock - while supplies last.


35

38

For Pricing Requests, Purchase Orders, and Customer Service:

800-947-8003 212-239-7503

212-239-7759



Fed Gov: federalsales@bhphoto.com

The Professional's Source

420 Ninth Avenue, New York City, NY 10001 • www.bhphotovideo.com

Date 01/18/23	Customer Code 1650067	Terms N/A	Salesperson Slsm		hip Via JLTIPLE	
	31-1	New York		SKU#		
Ord		tem Description		MFR#	Item Prid	e Amount
	ASE NOTE:  **** Please referenc  **** ALL PRICES ARE L Certain items may be vendor-imposed price	e your quote nu ISTED IN USD ** enforced by ven	mber on all PO's ****  **  dor to sell at the	*************		
ayment Type -	YPE SELECTED			- Amount	Sub-Total: Shipping:	167,484.0
J PAYMENT T					E-Waste: Tax:	464.5 20.0 15,910.5



Quote No.

05/18/2022

4500704306

**Customer Reference** 

**Required By Date** 

O-33008

Date

Terms Net 30

## QUOTE

Name:

**LAUSD** 

Accounts Payable - P.O. Box 54306 Los Angeles CA 90054 United States

213-660-1591

Ship To:

Jessica Yang

Location: 8683 LAUSD Code LAUSD Company

Code GRANT HS 13000 OXNARD ST VAN NUYS CA 91401 United States **Hot Rod Cameras** 

Address

722 N. Mariposa St. Burbank CA 91506

Phone

323-230-3589

Fax

**Email** 

email@hotrodcameras.com

Web

#	Code	Product Description	Unit	Quantity	Price	Amount
1	710-0360	RED DIGITAL CINEMA KOMODO 6K Camera Starter Pack	Item	5.00	6,580.00	32,900.00
2	790-0676	RED DIGITAL CINEMA D-Tap-to-Power Cable (6')	Item	5.00	120.00	600.00

Quot	e Lines	Additiona	Cost	Tota	Quote
Before Tax	33,500.00	Before Tax	0.00	Before Tax	33,500.00
Tax	3,182.50	Tax	0.00	Tax	3,182.50
Total	36,682.50	Total	0.00	Total	36,682.50

#### Notes:



# Grant High School Video Production Academy Collaborative Meeting

Tuesday, September 19 6:00 PM

Zoom Link:

https://lausd.zoom.us/j/4882797090?

## pwd=am5iVGUzSDVadmxDQkx4QXdyV1Zqdz09

#### SIGN IN

Name	Role	Email Address	Company Name	Initials
David Guest	Teacher & Academy Teacher	dmg1557@I ausd.net	Grant High School	DMG
Rebecca McMurrin	Principal	rlm9245@la usd.net	Grant High School	RM
David Schwep	Director of Photography Fox/HBO	david@drea msequences .com	Dream Sequences	DS

Marc Klasfeld	Director (Commercial s, Videos, Television)	marc@rhfilm s.com	Rock Hard Films	мк
Jin Lee	CTE Teacher	jhl9640@lau sd.net	Grant High School	J Lee

## Agenda - Minutes

- 1. Welcome and Introductions: 6:01 PM David Guest welcomes the group. Everyone says hello.
- 2. Discussion of discontinued items and proposed replacements from the LAUSD Furniture and Interior Group. Discussion of the reduced quantity of Heliopan 30.5 Neutral Density 0.3 and the Heliopan 30-5 Neutral Density 1.2 6:05 PM

- 3. Entertainment and Professional Feedback 6:11 PM David Schwep and Marc Klasfeld give their professional opinion of the replacement items. Comments are favorable and accepting of the reduced quantity of the Helipan items. The group votes for approval. Replacement items approved.
- 4. Discussion of the Grant High School Winter Film & Art Festival, set for Thursday evening, December 7, 2023. The theme for the art, music, live performances and movies will be "Joy." The group discusses creative ideas and concepts to enhance the event for our students and community.
- 5. Questions and Open Forum 6:43 PM. The group discusses the use of the new facilities for the CTE video classes and Film & Art Festival.
- 6. David Guest thanks everyone for their attendance. Meeting adjourned. 6:51 PM

STATE OF CALIFORNIA

#### **APPLICATION FOR CAREER TECHNICAL EDUCATION FACILITIES FUNDING**

STATE ALLOCATION BOARD OFFICE OF PUBLIC SCHOOL CONSTRUCTION

SCHOOL FACILITY PROGRAM

SAB 50-10 (REV 10/14) Page 3 of 4

The school district/JPA named below applies to the State Allocation Board via the Office of Public School Construction for a grant under the provisions of Article 13, Chapter 12.5, Part 10, Division 1, commencing with Section 17078.70, et seq, of the Education Code and the Regulations thereto.

	strict/Joint powers authority  Angeles Unified School District		APPLICATION NUMBER 55/64733-00-022
SCHOOL NA			PROJECT TRACKING NUMBER
Ulyss	ses S. Grant High School		64733-5543
COUNTY		LOCALE	HIGH SCHOOL ATTENDANCE AREA (HSAA) (IF APPLICABLE)
Los A	Angeles	Urban	00
1 Tun	o of Application Charle Only One		13. Dualost Duaguage Datas
	<b>e of Application—Check Only One</b> New Construction Project—construct new school bu	ildings and/or equipment	a. Construction Contract signed on:
_	Nodernization Project—reconfigure existing school by		b. Notice to Proceed issued on:
_	arate HPI grant request [Section 1859.107]	andings and/or equipment	(If the space provided is not sufficient for all applicable contract dates, please list a
_			dates on a separate attachment to this form.)
=	Add the HPI Grant		dates on a separate ditacimient to this form,
L R	Remove the HPI Grant		13. Prevailing Wage Monitoring and Enforcement Costs
			If the Construction Contract(s) was awarded on January 1, 2012 through June 19,
2. CTE	Industry:		2014, please indicate which method was or is being used to meet the prevailing
Sect	tor: Arts, Media, and Entertainment		wage monitoring requirements, pursuant to Labor Code Section 1771.3 in effect on
	hway(s): Production and Manag	erial Arts	January 1, 2012 through June 19, 2014:
Pati	nway(s):		DIR Public Works administration and enforcement
			DIR Approved Internal LCP
			Collective bargaining agreement, pursuant to Labor Code Section 1771.3(b)(3)
			in effect on January 1, 2012 through June 19, 2014
3. Rese	ervation of Funds:	✓ Yes No	,
			14. High Performance Incentive Additional Grant Request
4. Loai	n Request:	Yes ✓ No	HPI - If the district has received the necessary approvals of the plans and
			specifications from the DSA, indicate HPI points:
5. Nun	nber of CTE Classrooms in the CTEFP application	3	
			15. Certification
6. Qua	lifying SFP Project Application Number		I certify, as the Representative for the School District or JPA, that the information
	lication Number:	#	reported on this form is true and correct and that: I am the authorized representative
Proj	ect Tracking Number:	#	of the District or JPA as authorized by the governing board of the district or JPA; and
7. CDE	Application Overall Score:	129.50	$\bullet \ \ \text{A resolution or other appropriate documentation supporting this application}$
	imum Score:	105	under Article 13, Chapter 12.5, Part 10, Division 1, commencing with Sec-
			tion 17078.70, et. seq., of the Education Code was adopted by the applicant's
8. CTE	Facility Square Footage:	8,032	Governing board on10/02/2018; and,
			<ul> <li>The district has established a "Restricted Maintenance Account" for the exclusive</li> </ul>
9. Elig	ible Costs		purpose of providing ongoing and major maintenance of school buildings and
a. :	50 Percent Construction:	\$2,765,484.92	has developed an ongoing and major maintenance plan that complies with and
b.	50 Percent Equipment:	\$ 234,515.08_	is implemented under the provisions of Education Code Sections 17070.75 and
С.	50 Percent Site Development:	\$	17070.77 (refer to Sections 1859.100 through 1859.102); if the applicant is a joint
d.	50 Percent SFP Allowance (New Construction Only)	\$	powers authority that is not required to establish a "Restricted Maintenance
e. ·	Total (a+b+c-d):	\$3,000,000.@	Account" under the provisions of Education Code Section 17070.75, the applicant
			certifies that it can maintain its facilities with a lesser annual deposit (refer to
10. Cost	: Per Square Foot:	\$	Section 1859.101); and,  The matching funds required pursuant to Section 1859.194 has either been
			received and expended by the district, deposited in the County School Facility
	ect Assistance		Fund or will be received and expended by the district prior to the notice of
	TTE Project Only—not part of a qualifying SFP projec	t	completion for the project; and,
			completion to the project, and,

• The participant has or will receive the necessary approval of the plans and

155

specifications from the Division of the State Architect; and,

STATE OF CALIFORNIA

## **APPLICATION FOR CAREER TECHNICAL EDUCATION FACILITIES FUNDING**SCHOOL FACILITY PROGRAM

STATE ALLOCATION BOARD
OFFICE OF PUBLIC SCHOOL CONSTRUCTION

SAB 50-10 (REV 10/14) Page 4 of 4

- The participant has or will receive the necessary approval of the plans and specifications from the CDE; and,
- The participant has complied with the provisions of Section 1859.76 and that the
  portion of the project funded by the State does not contain work specifically
  prohibited in that section; and,
- If the SFP grants will be used for a CTEFP project on school facilities on leased land, the participant has entered into a lease agreement for the leased property that meets the requirements of Section 1859.22; and,
- The participant has complied with the CTEFP eligibility criteria as outlined in Section 1859.192; and,
- The participant will comply with all laws pertaining to the construction of its CTE school building; and,
- The participant understands that funds not released within 18 months of apportionment shall be rescinded and the application shall be denied (refer to Section 1859.197); and,
- The participant understands that by reserving funds, the applicant must submit
  the necessary approvals and/or Plans and Specifications within one year of
  apportionment; otherwise the funds will be rescinded without further Board
  action (refer to Section 1859.197); and,
- The participant understands that the lack of substantial progress within 18 months of receipt of any funding shall be cause for the rescission of the unexpended funds (refer to Section 1859.198); and,
- The participant understands that some or all of the State funding for the
  project must be returned to the State as a result of an audit pursuant to Sections 1859.105 and 1859.106, and that the portion of the project funded by the
  State does not contain work specifically prohibited; and,
- All contracts for the service of any architect structural engineer or other design
  professional for any work under the project have been obtained pursuant to a
  competitive process that is consistent with the requirements of Chapter 10 (commencing with Section 4525) of Division 5, of Title 1, of the Government Code; and,
- The participant has or will comply with the Public Contract Code regarding all laws governing the use of force account labor; and,
- If this request is for modernization of CTE facilities, contracts for construction were executed on or after May 20, 2006; and,

- All equipment was purchased on or after May 20, 2006, unless the project is combined with a qualifying SFP new construction project pursuant to Section 1859.193.1; and,
- If this request is for new construction projects, the CTE classrooms constructed were not occupied prior to May 20, 2006; and,
- If the applicant is requesting a loan for the matching share, a CTEFP Loan Agreement will be executed pursuant to the requirements in Section 1859.194; and,
- The district has contracted with the DIR for Prevailing Wage Monitoring and Enforcement, pursuant to Labor Code Section 1771.3(a) in effect on January 1, 2012 through June 19, 2014, if the construction contract was awarded on January 1, 2012 through June 19, 2014 and the district has not obtained a waiver for the requirement, pursuant to Labor Code Section 1771.3(b) in effect on January 1, 2012 through June 19, 2014. The district understands that if it fails to meet this requirement, it will be required to repay all state bond funds received including interest: and.
- The applicant has or will comply with Education Code Section 17076.11 regarding at least a 3 percent expenditure goal for disabled veteran business enterprises; and,
- Funds reserved pursuant to Subdivision (I) of Education Code Section 17078.72 shall be rescinded if, when the necessary Plans and Specifications are submitted, the district has not attained the necessary points pursuant to Section 1859.71.6 or 1859.77.4, as applicable; and,
- The district has considered the feasibility of using designs and materials for the
  new construction or modernization project that promote the efficient use of
  energy and water, maximum use of natural light and indoor air quality, the use of
  recycled materials and materials that emit a minimum of toxic substances, the use
  of acoustics conducive to teaching and learning, and the other characteristics of
  high performance schools; and,
- If the district is requesting an additional grant for high performance incentive
  funding, the school district governing board must have a resolution on file that
  demonstrates support for the high performance incentive grant request and the
  intent to incorporate high performance features in future facilities projects; and,
- This form is an exact duplicate (verbatim) of the form provided by the OPSC. In the event a conflict should exist, the language in the OPSC form will prevail; and,
- The statements set forth in this application and supporting documents are true and correct to the best of my knowledge and belief.

SIGNATURE OF DISTRICT OR JPA REPRESENTATIVE Digitally signed by Karen Lee		DATE	
Karen Lee  Dix:-n:Karen Lee, o=LAUSD.ou=FLGF, email=karen Lee; 0=LAUSD.ou=FLGF, email=karen Lee; 0=LAUSD.ou=			10/23/2023
NAME OF DISTRICT OR JPA REPRESENTATIVE (PRINT)	TITLE	TELEPHONE	
Karen Lee	Interim Director, Facilities Legislation, Grants and Funding		(213) 241-4911
E-MAIL ADDRESS			

#### Albania, Christopher

From: Angel Doughty <ADoughty@cde.ca.gov>

**Sent:** Friday, October 20, 2023 8:06 AM

**To:** Albania, Christopher **Cc:** Meenan, Amy

Subject: Re: [EXTERNAL] Grant HS - CTEFP Equipment Substitution

Follow Up Flag: Follow up Flag Status: Flagged

**CAUTION: EXTERNAL EMAIL** 

Good morning,

Please consider this email as confirmation for the requested equipment changes.

Best, Angel

From: Albania, Christopher <christopher.albania@lausd.net>

**Sent:** Friday, October 20, 2023 6:51 AM **To:** Angel Doughty <ADoughty@cde.ca.gov> **Cc:** Meenan, Amy <amy.meenan@lausd.net>

Subject: RE: [EXTERNAL] Grant HS - CTEFP Equipment Substitution

Sounds good. Thank you Angel.

Best,

#### **Christopher Albania**

Los Angeles Unified School District Facilities Legislation, Grants and Funding 333 South Beaudry Avenue, 21st Floor Los Angeles, CA 90017

Email: christopher.albania@lausd.net

Phone: 213-241-4940

From: Angel Doughty < ADoughty@cde.ca.gov> Sent: Thursday, October 19, 2023 5:56 PM

To: Albania, Christopher <christopher.albania@lausd.net>

Cc: Meenan, Amy <amy.meenan@lausd.net>

Subject: RE: [EXTERNAL] Grant HS - CTEFP Equipment Substitution

**CAUTION: EXTERNAL EMAIL** 

Good evening,

I followed up with our Arts/Media subject matter expert and she has asked for additional information to review. I had all the information that she requested. As soon as they get back to me, I will let you know.

Best,

#### SAB Meeting: May 27, 2020 Career Technical Education Facilities Program – Grant Approval

#### **APPLICANT DATA**

Application No:55/64733-00-022Site Name:Grant (Ulysses S.) Senior HighCounty:Los AngelesIndustry Sector:Arts, Media, and EntertainmentApplicant:Los Angeles UnifiedPathway:Production and Managerial Arts

PROJECT DATA GRANT DATA

Type of Project: New Construction Eligible Project Costs (50%)

Reservation of Funds:YesConstruction:\$2,683,434.00Loan Requested:NoEquipment:316,566.00Qualifying SFP Project:Not ApplicableSite Development:0.00

Number of CTE Classrooms: 3

SFP Classroom Allowance SFP Deduction:

 Deduction:
 Not Applicable
 Total State Share (50%)
 3,000,000.00

 District Share (50%)
 3,000,000.00

Total Project Costs \$6,000,000.00

#### **HISTORY OF PROJECT COST AND APPORTIONMENT**

	Fund Code	Proposition	Previously Authorized	Authorized This Action	State Apportionment This Action
State Share (50%)					
This Project	951-600	51	\$3,000,000.00	\$(3,000,000.00)	
This Project	051-600	51		3,000,000.00	\$3,000,000.00
District Share (50%)					
Cash Contribution			3,000,000.00		
<b>Total Project Cost</b>		_	\$6,000,000.00	\$0.00	\$3,000,000.00

#### Funding Source: Proposition 51 Bonds/2016-Nov.

This application is approved as a Reservation of Funds. Pursuant to School Facility Program Regulation Section 1859.197, the Applicant is required to submit the necessary California Department of Education plan approval and the Division of the State Architect approved plans and specifications to the Office of Public School Construction by April 21, 2021. If the required documents are not physically received by this date, the Apportionment shall be rescinded without further Board action.

The applicant must submit a valid, complete Fund Release Authorization (Form SAB 50-05) within 90 days of the Office of Public School Construction's receipt of the Division of the State Architect approved plans and specifications and the California Department of Education plan approval. The Form SAB 50-05 submittal must contain an original signature from an authorized District Representative and must be physically received by the Office of Public School Construction at 707 Third Street, West Sacramento, CA 95605 prior to the close of business on the 90th day.

Pursuant to School Facility Program Regulation Section 1859.90.4, the applicant is required to submit a signed Grant Agreement for the project prior to or concurrent with a request for the release of funds.

Pursuant to School Facility Program Regulation Section 1859.199, the State portion of any and all project savings realized from the funding of a Career Technical Education Facilities Program project must be returned to the State.

The Applicant shall ensure that it is in compliance with all applicable laws, regulations and certifications it made on the program forms.

The Applicant is responsible for ensuring that the project is compliant with Prevailing Wage Monitoring and/or Labor Compliance Program requirements at the time construction contracts are executed and/or construction commenced.

0.00

SAB Meeting: April 3, 2024 Career Technical Education Facilities Program – Amended Grant Approval

#### **APPLICANT DATA**

Application No:55/64733-00-022Site Name:Grant (Ulysses S.) Senior HighCounty:Los AngelesIndustry Sector:Arts, Media, and EntertainmentApplicant:Los Angeles UnifiedPathway:Production and Managerial Arts

PROJECT DATA GRANT DATA

Type of Project: New Construction Eligible Project Costs (50%)

Reservation of Funds:YesConstruction:\$2,765,485.00Loan Requested:NoEquipment:234,515.00Qualifying SFP Project:Not ApplicableSite Development:0.00

Number of CTE Classrooms: 3

SFP Classroom Allowance SFP Deduction: 0.00

Deduction: Not Applicable Total State Share (50%) 3,000,000.00

District Share (50%) 3,000,000.00

Total Project Costs \$6,000,000.00

#### HISTORY OF PROJECT COST AND APPORTIONMENT

	Fund Code	Proposition	Previously Authorized	Authorized This Action	State Apportionment This Action
State Share (50%) This Project	051-600	51	\$3,000,000.00	\$0.00	\$0.00
<u>District Share (50%)</u> Cash Contribution			3,000,000.00		
<b>Total Project Cost</b>			\$6,000,000.00	\$0.00	\$0.00

#### Funding Source: Proposition 51 Bonds/2016-Nov.

This application was previously apportioned on May 27, 2020. The total amount apportioned remains the same. The change reflected on this funding item is an adjustment of the total funds allocated to the construction and equipment categories as a result of the School District Appeal Request to change the list of previously approved equipment. The total cost of the equipment decreased and the cost of construction increased

A valid, signed Grant Agreement for the project has been previously submitted to the Office of Public School Construction and funds have already been released to the District. No changes to the grant agreement are required for the above action.

The Applicant shall ensure that it is in compliance with all applicable laws, regulations and certifications it made on the program forms.

The Applicant is responsible for ensuring that the project is compliant with Prevailing Wage Monitoring and/or Labor Compliance Program requirements at the time construction contracts are executed and/or construction commenced.

## REPORT OF THE EXECUTIVE OFFICER State Allocation Board Meeting, April 3, 2024

## FACILITY HARDSHIP / REHABILITATION PROGRAM

#### SCHOOL DISTRICT DATA

School District: Los Angeles Unified School Name: North Hollywood Senior High

Application Number: <u>51/64733-22-001</u> Project Grade Level: <u>9-12</u> Total District Enrollment: <u>538,295</u> Financial Hardship: <u>No</u>

County: Los Angeles

#### **TYPE OF REQUEST**

State Allocation Board (Board) approval for Apportionment for a School Facility Program (SFP) Seismic Mitigation Program (SMP) Replacement Project.

Total Project Cost: \$22,571,322.00 Cost to the State: \$11,285,661.00

#### **DESCRIPTION**

#### **DESCRIPTION OF HEALTH AND SAFETY THREAT**

A report by Costa & Associates, dated April 27, 2018, identifies several structural deficiencies in the Auditorium and Gymnasium Building located at the North Hollywood Senior High School site. The reports reference material insufficiencies such as with the wall anchorage, cross ties, spans, and shear walls. All the material insufficiencies identified in the report renders the Auditorium and Gymnasium Building at high risk of collapse in the event of seismic activity. The building qualifies for the SMP based on the qualifying criteria in Education Code Section 17075.10 and SFP Regulation Section 1859.82.2.

#### SCOPE OF PROJECT

The scope of this project includes the demolition and replacement of the Auditorium and Gymnasium Building at the North Hollywood Senior High School site. This scope of work is part of a comprehensive modernization project in which many of the buildings on the site will be demolished and replaced.

#### STATUS OF SCHOOL SITE

The District anticipates completing construction of the comprehensive modernization project in April 2026.

#### **QUALIFYING CRITERIA**

#### **GOVERNMENT/STATE LEVEL CONCURRENCE**

The Auditorium and Gymnasium Building was classified as a Most Vulnerable Category 2 Building type as defined in SFP regulations and has met qualifying criteria of the SMP. The Division of the State Architect (DSA) has approved the District for Phase One (Eligibility Evaluation) and Phase Two (Replacement Option Analysis and Design Criteria) as well as providing final plan approval. These approvals enable the District to apply for funding from the Board.

Staff Supports the District's Request: Yes

#### SITE VISIT COMPLETED BY STAFF

Staff accepted detailed reports from industry specialists and DSA approval in lieu of a site visit.

#### **AUTHORITY**

See Attachment A.

#### **RECOMMENDATIONS**

- 1. Approve the District's request for an Apportionment for Replacement funding for the replacement of the Auditorium and Gymnasium Building at the North Hollywood Senior High School site, pursuant to SFP Regulation Section 1859.82.2(b) as shown on Attachment B.
- 2. Provide that the District's Modernization eligibility will be reset for the Auditorium and Gymnasium Building to the date of Apportionment for this project.

#### **AUTHORITY**

#### Seismic Mitigation Program – Replacement Projects

(as of August 31, 2020)

Education Code (EC) Section 17075.10(a) states:

A school district may apply for hardship assistance in cases of extraordinary circumstances. Extraordinary circumstances may include, but are not limited to, the need to repair, reconstruct, or replace the most vulnerable school facilities that are identified as a Category 2 building, as defined in the report submitted pursuant to Section 17317, determined by the department to pose an unacceptable risk of injury to its occupants in the event of a seismic event.

SFP Regulation Section 1859.82 states, "A school district may apply for Facility Hardship, including Seismic Mitigation, Program assistance in cases of extraordinary circumstances that have caused an imminent health and safety threat."

SFP Regulation Section 1859.82.2 states that "A school district is eligible for funding to repair, reconstruct, or replace the Most Vulnerable Category 2 Buildings which were originally constructed to be used as School Facilities and pose an unacceptable risk of injury to its occupants in the event of seismic activity. Program eligibility is determined by the Division of the State Architect while determination of grant funding is determined by the Board based on the following criteria.

Notwithstanding Sections 1859.93 and 1859.93.1, all applications for the seismic mitigation of the Most Vulnerable Category 2 Buildings shall be funded in the order of receipt of an Approved Application for funding. Any grants provided for the purpose of this section shall be provided as a new construction project and allocated on a 50 percent state share basis."

SFP Regulation Section 1859.82.2(a) states,

- (a) Seismic mitigation projects must meet all of the following requirements:
- (1) The construction contract was executed on or after May 20, 2006:
- (2) The project funding provided shall be for the minimum work necessary to obtain DSA approval;
- (3) The School Building is designed for occupancy by students and staff; and
- (4) The DSA concurs with a report by a structural engineer, which identifies structural deficiencies that pose an unacceptable risk of injury to its occupants in a seismic event. The structural engineers report shall conform to the guidelines prepared by the DSA, in accordance with Education Code Section 17310.

If the unacceptable risk of injury is due to the presence of faulting, liquefaction or landslide, these hazards must be documented by a geological hazards report prepared by an engineering geologist in accordance with California Building Code, Part 2, Chapter 18, section 1803A and with concurrence of the California Geological Survey

SFP Regulation Section 1859.82.2(b) states in part, "To qualify for replacement funding for School Buildings, the district must submit an Approved Application for funding and either (1) or (2) below:

- (1) For School Buildings that are lost, destroyed, or unable to be repaired, ... (2) For School Buildings with interior square footage to be mitigated ...."

Facility	Elementary	Middle School	High School
	School Pupils	Pupils	Pupils
Multi-Purpose (includes food service)	5.3 sq. ft. per	5.3 sq. ft. per	6.3 sq. ft. per
	pupil minimum	pupil minimum	pupil minimum
	4,000 sq. ft.	5,000 sq. ft.	8,200 sq. ft.
Toilet	3 sq. ft. per	4 sq. ft. per pupil	5 sq. ft. per pupil
	pupil minimum	minimum 300 sq.	minimum 300 sq.
	300 sq. ft.	ft.	ft.
Gymnasium (includes shower/locker area)	N/A	12.9 sq. ft. per pupil minimum 6,828 sq. ft. maximum 16,000 sq. ft.	15.3 sq. ft. per pupil minimum 8,380 sq. ft. maximum 18,000 sq. ft.
School Administration	3 sq. ft. per	3 sq. ft. per pupil	4 sq. ft. per pupil
	pupil minimum	minimum 600 sq.	minimum 800 sq.
	600 sq. ft.	ft.	ft.
Library/Media Center	2.3 sq. ft. per	3.3 sq. ft. per	4.3 sq. ft. per
	pupil plus 600	pupil plus 600 sq.	pupil plus 600 sq.
	sq. ft.,	ft.	ft.
	minimum 960	minimum 960 sq.	minimum 960 sq.
	sq. ft.	ft.	ft.
Kindergarten Classrooms (including Transitional Kindergarten)	1,350 sq. ft. for each replacement classroom.	NA	NA
Classrooms (1st-12th grade)	960 sq. ft. for each replacement classroom	960 sq. ft. for each replacement classroom	960 sq. ft. for each replacement classroom
Computer instructional support area, Industrial and Technology/Education Laboratory	960 sq. ft. for each replacement classroom.	960 sq. ft. for each replacement classroom.	960 sq. ft. for each replacement classroom.
Laboratory Classrooms (including science and consumer home economics. (Does not include Industrial and Technology/Education Laboratory)	1,300 sq. ft. for each replacement classroom.	1,300 sq. ft. for each replacement classroom.	1,300 sq. ft. for each replacement classroom.

Section 1859.61. Adjustments to the Modernization Baseline Eligibility.

- (I) Adjusted upon Board receipt of the local school board resolution acknowledging that the buildings have been removed from K-12 classroom use, as follows:
- (1) School Buildings and/or classrooms that receive replacement funding via the New Construction Grant or the Facility Hardship Square Footage Grant pursuant to Section 1859.82.1 or Section 1859.82.2.
- (2) School Buildings and/or classrooms that were originally included in the district's baseline eligibility and were later demolished or removed from classroom use due to health and/or safety concerns that meet the requirements of Regulation Section 1859.82.1 or 1859.82.2 as verified by OPSC, except the district did not have the current enrollment to support the replacement and funding of those School Buildings and/or classrooms.—School-Buildings and/or classrooms removed from K-12 classroom use that remain on the school site will be identified on a list published on OPSC's website.

For (I)(1) the building age shall be reset to the date of the Apportionment for the corresponding project. For (I)(2) the building shall be removed from the classroom inventory used to establish modernization eligibility at the site.

Seismic Mitigation Replacement - Adjusted Grant

SAB Meeting: April 3, 2024

Applicant: Los Angeles Unified PTN: 64733 - 5897,5907

Application No: 51/64733-22-001 County: Los Angeles

School Name: North Hollywood Senior High Filing Basis: North Hollywood

#### HISTORY OF PROJECT FUNDING

							State
	Fund	Proposition		Previously		Authorized	Apportionment
	Code			Authorized		This Action	This Action
State Share							
Seismic Mitigation Grant	001-2324	GF	\$		\$	11,285,661.00 \$	11,285,661.00
Applicant Share							
<b>District Contribution</b>						11,285,661.00	
Total			\$	0.00	\$	22,571,322.00 \$	11,285,661.00
		_	=		: =		

Funding Source: General Funds 2023/2024

APPLICATION DATA		PROGRAM GRANT DATA			
Type of Project:	High School	Facility Hardship Replacement Other	\$	5,622,631.00	
		Facility Hardship Replacement Toilets	\$	184,672.00	
Number of Classrooms:	2	Multi Level Construction	\$	696,876.00	
Addition to Existing Site:	No	Off Site	\$	27,104.00	
Master Plan Acres:	62.8	Service Site Development	\$	2,335,960.00	
Recommended Acres:	62.8	Urban / Security / Impacted Site	\$	2,230,750.00	
<b>Existing Acres:</b>	25.07	Utilities	\$	187,668.00	
Fac. Hardship Replacement	398.00	Total State Share (50%)	_	11,285,661.00	
Toilet (sq. ft.):		Applicant Share (50%)		11,285,661.00	
Fac. Hardship Replacement Other (sq.ft.):	21,709.00	Total Project Cost	\$_	22,571,322.00	

#### STIPULATED TERMS & NEXT STEPS

A valid Fund Release Authorization (Form SAB 50-05) must be signed by the designated District Representative and must be received by the Office of Public School Construction prior to 11:59 p.m. within 180 calendar days of SAB approval of the Apportionment for this project. The form may be submitted electronically via OPSC Online or via email to OPSCApplicationReviewTeam@dgs.ca.gov.

The Applicant shall ensure that it is in compliance with all applicable laws, regulations and certifications it made on the program forms.

The Applicant is required to submit a signed Grant Agreement for the project prior to or concurrent with a valid Fund Release Authorization (Form SAB 50-05). Failure to submit an executed Grant Agreement and valid Form SAB 50-05 prior to the deadline shall result in the Apportionment being rescinded without further board action.

The Applicant is responsible for ensuring that the project is compliant with Prevailing Wage Monitoring and/or Labor Compliance Program requirements at the time construction contracts are executed and/or construction commenced.

STATE ALLOCATION BOARD

APPROVAL

\* \* \*

## REPORT OF THE EXECUTIVE OFFICER State Allocation Board Meeting, April 3, 2024

## FACILITY HARDSHIP / REHABILITATION PROGRAM

#### SCHOOL DISTRICT DATA

School District: Los Angeles Unified School Name: North Hollywood Senior High

Application Number: <u>51/64733-22-002</u> Project Grade Level: <u>9-12</u> Total District Enrollment: <u>538,295</u> Financial Hardship: <u>No</u>

County: Los Angeles

#### **TYPE OF REQUEST**

State Allocation Board (Board) approval for Apportionment for a School Facility Program (SFP) Seismic Mitigation Program (SMP) Replacement Project.

Total Project Cost: \$3,403,368.00 Cost to the State: \$1,701,684.00

#### **DESCRIPTION**

#### DESCRIPTION OF HEALTH AND SAFETY THREAT

A report by Costa & Associates, dated May 4, 2018, identifies several structural deficiencies in the Wood Shop Building Addition located at the North Hollywood Senior High School site. Only the Addition to the Wood Shop Building is included in this SMP application, while the main body of the Wood Shop Building to which the Addition is connected is not included in this application. The reports reference material insufficiencies such as with the wall anchorage, cross ties, and shear walls. All the material insufficiencies identified in the report renders the Wood Shop Building Addition at high risk of collapse in the event of seismic activity. The building qualifies for the SMP based on the qualifying criteria in Education Code Section 17075.10 and SFP Regulation Section 1859.82.2.

#### SCOPE OF PROJECT

The scope of this project includes the demolition and replacement of the Wood Shop Building Addition at the North Hollywood Senior High School site. This scope of work is part of a comprehensive modernization project in which many of the buildings on the site will be demolished and replaced.

#### STATUS OF SCHOOL SITE

The District anticipates completing construction of the comprehensive modernization project in April 2026.

#### **QUALIFYING CRITERIA**

#### **GOVERNMENT/STATE LEVEL CONCURRENCE**

The Wood Shop Building Addition was classified as a Most Vulnerable Category 2 Building type as defined in SFP regulations and has met qualifying criteria of the SMP. The Division of the State Architect (DSA) has approved the District for Phase One (Eligibility Evaluation) and Phase Two (Replacement Option Analysis and Design Criteria) as well as providing final plan approval. These approvals enable the District to apply for funding from the Board.

Staff Supports the District's Request: Yes

#### SITE VISIT COMPLETED BY STAFF

Staff accepted detailed reports from industry specialists and DSA approval in lieu of a site visit.

#### <u>AUTHORITY</u>

See Attachment A.

#### **RECOMMENDATIONS**

- 1. Approve the District's request for an Apportionment for Replacement funding for the replacement of the Wood Shop Building Addition at the North Hollywood Senior High School site, pursuant to SFP Regulation Section 1859.82.2(b) as shown on Attachment B.
- 2. Provide that the District's Modernization eligibility will be reset for the Wood Shop Building Addition to the date of Apportionment for this project.

#### **AUTHORITY**

#### Seismic Mitigation Program - Replacement Projects

(as of August 31, 2020)

Education Code (EC) Section 17075.10(a) states:

A school district may apply for hardship assistance in cases of extraordinary circumstances. Extraordinary circumstances may include, but are not limited to, the need to repair, reconstruct, or replace the most vulnerable school facilities that are identified as a Category 2 building, as defined in the report submitted pursuant to Section 17317, determined by the department to pose an unacceptable risk of injury to its occupants in the event of a seismic event.

SFP Regulation Section 1859.82 states, "A school district may apply for Facility Hardship, including Seismic Mitigation, Program assistance in cases of extraordinary circumstances that have caused an imminent health and safety threat."

SFP Regulation Section 1859.82.2 states that "A school district is eligible for funding to repair, reconstruct, or replace the Most Vulnerable Category 2 Buildings which were originally constructed to be used as School Facilities and pose an unacceptable risk of injury to its occupants in the event of seismic activity. Program eligibility is determined by the Division of the State Architect while determination of grant funding is determined by the Board based on the following criteria.

Notwithstanding Sections 1859.93 and 1859.93.1, all applications for the seismic mitigation of the Most Vulnerable Category 2 Buildings shall be funded in the order of receipt of an Approved Application for funding. Any grants provided for the purpose of this section shall be provided as a new construction project and allocated on a 50 percent state share basis."

SFP Regulation Section 1859.82.2(a) states,

- (a) Seismic mitigation projects must meet all of the following requirements:
- (1) The construction contract was executed on or after May 20, 2006;
- (2) The project funding provided shall be for the minimum work necessary to obtain DSA approval;
- (3) The School Building is designed for occupancy by students and staff; and
- (4) The DSA concurs with a report by a structural engineer, which identifies structural deficiencies that pose an unacceptable risk of injury to its occupants in a seismic event. The structural engineers report shall conform to the guidelines prepared by the DSA, in accordance with Education Code Section 17310.

If the unacceptable risk of injury is due to the presence of faulting, liquefaction or landslide, these hazards must be documented by a geological hazards report prepared by an engineering geologist in accordance with California Building Code, Part 2, Chapter 18, section 1803A and with concurrence of the California Geological Survey

SFP Regulation Section 1859.82.2(b) states in part, "To qualify for replacement funding for School Buildings, the district must submit an Approved Application for funding and either (1) or (2) below:

- (1) For School Buildings that are lost, destroyed, or unable to be repaired, ...
  (2) For School Buildings with interior square footage to be mitigated ...."

Facility	Elementary	Middle School	High School
	School Pupils	Pupils	Pupils
Multi-Purpose (includes food service)	5.3 sq. ft. per	5.3 sq. ft. per	6.3 sq. ft. per
	pupil minimum	pupil minimum	pupil minimum
	4,000 sq. ft.	5,000 sq. ft.	8,200 sq. ft.
Toilet	3 sq. ft. per	4 sq. ft. per pupil	5 sq. ft. per pupil
	pupil minimum	minimum 300 sq.	minimum 300 sq.
	300 sq. ft.	ft.	ft.
Gymnasium (includes shower/locker area)	N/A	12.9 sq. ft. per pupil minimum 6,828 sq. ft. maximum 16,000 sq. ft.	15.3 sq. ft. per pupil minimum 8,380 sq. ft. maximum 18,000 sq. ft.
School Administration	3 sq. ft. per	3 sq. ft. per pupil	4 sq. ft. per pupil
	pupil minimum	minimum 600 sq.	minimum 800 sq.
	600 sq. ft.	ft.	ft.
Library/Media Center	2.3 sq. ft. per	3.3 sq. ft. per	4.3 sq. ft. per
	pupil plus 600	pupil plus 600 sq.	pupil plus 600 sq.
	sq. ft.,	ft.	ft.
	minimum 960	minimum 960 sq.	minimum 960 sq.
	sq. ft.	ft.	ft.
Kindergarten Classrooms (including Transitional Kindergarten)	1,350 sq. ft. for each replacement classroom.	NA	NA
Classrooms (1st-12th grade)	960 sq. ft. for each replacement classroom	960 sq. ft. for each replacement classroom	960 sq. ft. for each replacement classroom
Computer instructional support area, Industrial and Technology/Education Laboratory	960 sq. ft. for each replacement classroom.	960 sq. ft. for each replacement classroom.	960 sq. ft. for each replacement classroom.
Laboratory Classrooms (including science and consumer home economics. (Does not include Industrial and Technology/Education Laboratory)	1,300 sq. ft. for each replacement classroom.	1,300 sq. ft. for each replacement classroom.	1,300 sq. ft. for each replacement classroom.

Section 1859.61. Adjustments to the Modernization Baseline Eligibility.

- (I) Adjusted upon Board receipt of the local school board resolution acknowledging that the buildings have been removed from K-12 classroom use, as follows:
- (1) School Buildings and/or classrooms that receive replacement funding via the New Construction Grant or the Facility Hardship Square Footage Grant pursuant to Section 1859.82.1 or Section 1859.82.2.
- (2) School Buildings and/or classrooms that were originally included in the district's baseline eligibility and were later demolished or removed from classroom use due to health and/or safety concerns that meet the requirements of Regulation Section 1859.82.1 or 1859.82.2 as verified by OPSC, except the district did not have the current enrollment to support the replacement and funding of those School Buildings and/or classrooms.—School-Buildings and/or classrooms removed from K-12 classroom use that remain on the school site will be identified on a list published on OPSC's website.

For (I)(1) the building age shall be reset to the date of the Apportionment for the corresponding project. For (I)(2) the building shall be removed from the classroom inventory used to establish modernization eligibility at the site.

SAB Meeting: April 3, 2024 Seismic Mitigation Replacement - Adjusted Grant

_	D	DI	7	Λk	IT	7	AΤ	^	
-		ᆫ	ı,	ΑI	41	IJ.	AΙ	A	

Los Angeles Unified PTN: 64733 - 5896,5906 Applicant:

Los Angeles **Application No:** 51/64733-22-002 County:

North Hollywood School Name: North Hollywood Senior High Filing Basis:

#### HISTORY OF PROJECT FUNDING

						State
Fund	Proposition		Previously		Authorized	Apportionment
Code			Authorized		This Action	This Action
001-2324	GF	\$		\$	1,701,684.00 \$	1,701,684.00
					1,701,684.00	
		\$	0.00	\$	3,403,368.00 \$	1,701,684.00
	Code	Code	Code 001-2324 GF \$	Code Authorized  001-2324 GF \$	Code Authorized  001-2324 GF \$ \$	Code         Authorized         This Action           001-2324         GF         \$ 1,701,684.00 \$           1,701,684.00         \$ 1,701,684.00

**Funding Source:** General Funds 2023/2024

APPLICATION DAT	ΓΑ	PROGRAM GRANT DATA				
Type of Project:	High School	Facility Hardship Replacement Other	\$	872,830.00		
		Multi Level Construction	\$	104,740.00		
Number of Classrooms:	2	Off Site	\$	4,132.00		
Addition to Existing Site:	No	Service Site Development	\$	356,095.00		
Master Plan Acres:	62.8	Urban / Security / Impacted Site	\$	335,279.00		
Recommended Acres:	62.8	Utilities	\$	28,608.00		
<b>Existing Acres:</b>	25.07	Total State Share (50%)	_	1,701,684.00		
Fac. Hardship Replacement	0.00	Applicant Share (50%)		1,701,684.00		
Toilet (sq. ft.):		Total Project Cost	\$	3,403,368.00		
Fac. Hardship Replacement	3,370.00					

Other (sq.ft.):

STIPULATED TERMS & NEXT STEPS

A valid Fund Release Authorization (Form SAB 50-05) must be signed by the designated District Representative and must be received by the Office of Public School Construction prior to 11:59 p.m. within 180 calendar days of SAB approval of the Apportionment for this project. The form may be submitted electronically via OPSC Online or via email to OPSCApplicationReviewTeam@dgs.ca.gov.

The Applicant shall ensure that it is in compliance with all applicable laws, regulations and certifications it made on the program forms.

The Applicant is required to submit a signed Grant Agreement for the project prior to or concurrent with a valid Fund Release Authorization (Form SAB 50-05). Failure to submit an executed Grant Agreement and valid Form SAB 50-05 prior to the deadline shall result in the Apportionment being rescinded without further board action.

The Applicant is responsible for ensuring that the project is compliant with Prevailing Wage Monitoring and/or Labor Compliance Program requirements at the time construction contracts are executed and/or construction commenced.

# REPORT OF THE EXECUTIVE OFFICER State Allocation Board Meeting, April 3, 2024

## FACILITY HARDSHIP / REHABILITATION PROGRAM

#### SCHOOL DISTRICT DATA

School District: <u>Los Angeles Unified</u> School Name: <u>Venice Senior High</u>
Application Number: 51/64733-00-005 Project Grade Level: 9-12

Application Number: <u>51/64733-00-005</u> Project Grade Level: <u>9-12</u> Total District Enrollment: <u>538,295</u> Financial Hardship: <u>No</u>

County: Los Angeles

#### TYPE OF REQUEST

State Allocation Board (Board) approval for Apportionment for a School Facility Program (SFP) Seismic Mitigation Program (SMP) Replacement Project.

Total Project Cost: \$21,759,368.00 Cost to the State: \$10,879,684.00

#### **DESCRIPTION**

#### DESCRIPTION OF HEALTH AND SAFETY THREAT

A report by Saiful/Bouquet Structural Engineers, dated May 11, 2020, identifies several structural deficiencies in the Physical Education (PE) West Building located at the Venice Senior High School site. The reports reference material insufficiencies with the load path, diaphragm continuity, and wall anchorage and support systems. All the material insufficiencies identified in the report renders the PE West Building at high risk of collapse in the event of seismic activity. The building qualifies for the SMP based on the qualifying criteria in Education Code Section 17075.10 and SFP Regulation Section 1859.82.2.

#### SCOPE OF PROJECT

The scope of this project includes the demolition and replacement of the PE West Building at the Venice Senior High School site. This scope of work is part of a comprehensive modernization project in which many of the buildings on the site will be demolished and replaced.

#### STATUS OF SCHOOL SITE

The District completed construction of the comprehensive modernization project in October 2023.

#### **QUALIFYING CRITERIA**

#### GOVERNMENT/STATE LEVEL CONCURRENCE

The PE West Building was classified as a Most Vulnerable Category 2 Building type as defined in SFP regulations and has met qualifying criteria of the SMP. The Division of the State Architect (DSA) has approved the District for Phase One (Eligibility Evaluation) and Phase Two (Replacement Option Analysis and Design Criteria) as well as providing final plan approval. These approvals enable the District to apply for funding from the Board.

Staff Supports the District's Request: Yes

#### SITE VISIT COMPLETED BY STAFF

Staff accepted detailed reports from industry specialists and DSA approval in lieu of a site visit.

#### <u>AUTHORITY</u>

See Attachment A

#### **RECOMMENDATIONS**

- Approve the District's request for an Apportionment for Replacement funding for the replacement of the PE West Building at the Venice Senior High School site, pursuant to SFP Regulation Section 1859.82.2(b) as shown on Attachment B.
- 2. Provide that the District's Modernization eligibility will be reset for the PE West Building to the date of Apportionment for this project.

#### **AUTHORITY**

#### **Seismic Mitigation Program – Replacement Projects**

(as of August 31, 2020)

Education Code (EC) Section 17075.10(a) states:

A school district may apply for hardship assistance in cases of extraordinary circumstances. Extraordinary circumstances may include, but are not limited to, the need to repair, reconstruct, or replace the most vulnerable school facilities that are identified as a Category 2 building, as defined in the report submitted pursuant to Section 17317, determined by the department to pose an unacceptable risk of injury to its occupants in the event of a seismic event.

SFP Regulation Section 1859.82 states, "A school district may apply for Facility Hardship, including Seismic Mitigation, Program assistance in cases of extraordinary circumstances that have caused an imminent health and safety threat."

SFP Regulation Section 1859.82.2 states that "A school district is eligible for funding to repair, reconstruct, or replace the Most Vulnerable Category 2 Buildings which were originally constructed to be used as School Facilities and pose an unacceptable risk of injury to its occupants in the event of seismic activity. Program eligibility is determined by the Division of the State Architect while determination of grant funding is determined by the Board based on the following criteria.

Notwithstanding Sections 1859.93 and 1859.93.1, all applications for the seismic mitigation of the Most Vulnerable Category 2 Buildings shall be funded in the order of receipt of an Approved Application for funding. Any grants provided for the purpose of this section shall be provided as a new construction project and allocated on a 50 percent state share basis."

SFP Regulation Section 1859.82.2(a) states,

- (a) Seismic mitigation projects must meet all of the following requirements:
- (1) The construction contract was executed on or after May 20, 2006;
- (2) The project funding provided shall be for the minimum work necessary to obtain DSA approval;
- (3) The School Building is designed for occupancy by students and staff; and
- (4) The DSA concurs with a report by a structural engineer, which identifies structural deficiencies that pose an unacceptable risk of injury to its occupants in a seismic event. The structural engineers report shall conform to the guidelines prepared by the DSA, in accordance with Education Code Section 17310.

If the unacceptable risk of injury is due to the presence of faulting, liquefaction or landslide, these hazards must be documented by a geological hazards report prepared by an engineering geologist in accordance with California Building Code, Part 2, Chapter 18, section 1803A and with concurrence of the California Geological Survey

SFP Regulation Section 1859.82.2(b) states in part, "To qualify for replacement funding for School Buildings, the district must submit an Approved Application for funding and either (1) or (2) below:

- (1) For School Buildings that are lost, destroyed, or unable to be repaired, ...
  (2) For School Buildings with interior square footage to be mitigated ...."

Facility	Elementary	Middle School	High School
	School Pupils	Pupils	Pupils
Multi-Purpose (includes food service)	5.3 sq. ft. per	5.3 sq. ft. per	6.3 sq. ft. per
	pupil minimum	pupil minimum	pupil minimum
	4,000 sq. ft.	5,000 sq. ft.	8,200 sq. ft.
Toilet	3 sq. ft. per	4 sq. ft. per pupil	5 sq. ft. per pupil
	pupil minimum	minimum 300 sq.	minimum 300 sq.
	300 sq. ft.	ft.	ft.
Gymnasium (includes shower/locker area)	N/A	12.9 sq. ft. per pupil minimum 6,828 sq. ft. maximum 16,000 sq. ft.	15.3 sq. ft. per pupil minimum 8,380 sq. ft. maximum 18,000 sq. ft.
School Administration	3 sq. ft. per	3 sq. ft. per pupil	4 sq. ft. per pupil
	pupil minimum	minimum 600 sq.	minimum 800 sq.
	600 sq. ft.	ft.	ft.
Library/Media Center	2.3 sq. ft. per	3.3 sq. ft. per	4.3 sq. ft. per
	pupil plus 600	pupil plus 600 sq.	pupil plus 600 sq.
	sq. ft.,	ft.	ft.
	minimum 960	minimum 960 sq.	minimum 960 sq.
	sq. ft.	ft.	ft.
Kindergarten Classrooms (including Transitional Kindergarten)	1,350 sq. ft. for each replacement classroom.	NA	NA
Classrooms (1st-12th grade)	960 sq. ft. for each replacement classroom	960 sq. ft. for each replacement classroom	960 sq. ft. for each replacement classroom
Computer instructional support area, Industrial and Technology/Education Laboratory	960 sq. ft. for each replacement classroom.	960 sq. ft. for each replacement classroom.	960 sq. ft. for each replacement classroom.
Laboratory Classrooms (including science and consumer home economics. (Does not include Industrial and Technology/Education Laboratory)	1,300 sq. ft. for each replacement classroom.	1,300 sq. ft. for each replacement classroom.	1,300 sq. ft. for each replacement classroom.

Section 1859.61. Adjustments to the Modernization Baseline Eligibility.

- (I) Adjusted upon Board receipt of the local school board resolution acknowledging that the buildings have been removed from K-12 classroom use, as follows:
- (1) School Buildings and/or classrooms that receive replacement funding via the New Construction Grant or the Facility Hardship Square Footage Grant pursuant to Section 1859.82.1 or Section 1859.82.2.
- (2) School Buildings and/or classrooms that were originally included in the district's baseline eligibility and were later demolished or removed from classroom use due to health and/or safety concerns that meet the requirements of Regulation Section 1859.82.1 or 1859.82.2 as verified by OPSC, except the district did not have the current enrollment to support the replacement and funding of those School Buildings and/or classrooms.—School-Buildings and/or classrooms removed from K-12 classroom use that remain on the school site will be identified on a list published on OPSC's website.

For (I)(1) the building age shall be reset to the date of the Apportionment for the corresponding project. For (I)(2) the building shall be removed from the classroom inventory used to establish modernization eligibility at the site.

SAB Meeting: April 3, 2024 Seismic Mitigation Replacement - Adjusted Grant

ΔΡΡΙ	<b>ICANT</b>	DATA	

Applicant:	Los Angeles Unified	PTN:	64733 - 5712,6041

Application No:51/64733-00-005County:Los AngelesSchool Name:Venice Senior HighFiling Basis:District-wide

#### HISTORY OF PROJECT FUNDING

					State
	Fund	Proposition	Previously	Authorized	Apportionment
	Code		Authorized	This Action	This Action
State Share					
Seismic Mitigation Grant	001-2324	GF	\$	\$ 10,879,684.00 \$	10,879,684.00
Applicant Share					
<b>District Contribution</b>				10,879,684.00	
Total			\$ 0.00	\$ 21,759,368.00 \$	10,879,684.00

Funding Source: General Funds 2023/2024

APPLICATION DA	TA	PROGRAM GRANT DATA				
Type of Project: High School		Facility Hardship Replacement Other		5,437,705.00		
		Facility Hardship Replacement Toilets	\$	1,889,408.00		
Number of Classrooms:	1	Off Site	\$	34,861.00		
Addition to Existing Site:	No	Service Site Development	\$	3,385,298.00		
Master Plan Acres:	52.6	Utilities	\$	132,412.00		
Recommended Acres:	52.6	Total State Share (50%)	_	10,879,684.00		
Existing Acres:	28.14	Applicant Share (50%)		10,879,684.00		
Fac. Hardship Replacement Toilet (sq. ft.):	4,072.00	Total Project Cost	\$_	21,759,368.00		

Fac. Hardship Replacement

Other (sq.ft.):

20,995.00

#### STIPULATED TERMS & NEXT STEPS

A valid Fund Release Authorization (Form SAB 50-05) must be signed by the designated District Representative and must be received by the Office of Public School Construction prior to 11:59 p.m. within 180 calendar days of SAB approval of the Apportionment for this project. The form may be submitted electronically via OPSC Online or via email to OPSCApplicationReviewTeam@dgs.ca.gov.

The Applicant shall ensure that it is in compliance with all applicable laws, regulations and certifications it made on the program forms.

The Applicant is required to submit a signed Grant Agreement for the project prior to or concurrent with a valid Fund Release Authorization (Form SAB 50-05). Failure to submit an executed Grant Agreement and valid Form SAB 50-05 prior to the deadline shall result in the Apportionment being rescinded without further board action.

The Applicant is responsible for ensuring that the project is compliant with Prevailing Wage Monitoring and/or Labor Compliance Program requirements at the time construction contracts are executed and/or construction commenced.

# REPORT OF THE EXECUTIVE OFFICER State Allocation Board Meeting, April 3, 2024

## FACILITY HARDSHIP / REHABILITATION PROGRAM

#### SCHOOL DISTRICT DATA

School District: <u>Los Angeles Unified</u>
Application Number: 51/64733-00-006

Total District Enrollment: 538,295

County: Los Angeles

School Name: Venice Senior High

Project Grade Level: <u>9-12</u> Financial Hardship: <u>No</u>

#### TYPE OF REQUEST

State Allocation Board (Board) approval for Apportionment for a School Facility Program (SFP) Seismic Mitigation Program (SMP) Replacement Project.

Total Project Cost: \$4,343,838.00 Cost to the State: \$2,171,919.00

#### **DESCRIPTION**

#### DESCRIPTION OF HEALTH AND SAFETY THREAT

A report by Saiful/Bouquet Structural Engineers, dated May 11, 2020, identifies several structural deficiencies in the Physical Education (PE) East Building located at the Venice Senior High School site. The reports reference material insufficiencies with the load path, coupling beams, and wall anchorage and support systems. All the material insufficiencies identified in the report renders the PE East Building at high risk of collapse in the event of seismic activity. The building qualifies for the SMP based on the qualifying criteria in Education Code Section 17075.10 and SFP Regulation Section 1859.82.2.

#### SCOPE OF PROJECT

The scope of this project includes the demolition and replacement of the PE East Building at the Venice Senior High School site. This scope of work is part of a comprehensive modernization project in which many of the buildings on the site will be demolished and replaced.

#### STATUS OF SCHOOL SITE

The District completed construction of the comprehensive modernization project in October 2023.

#### **QUALIFYING CRITERIA**

#### GOVERNMENT/STATE LEVEL CONCURRENCE

The PE East Building was classified as a Most Vulnerable Category 2 Building type as defined in SFP regulations and has met qualifying criteria of the SMP. The Division of the State Architect (DSA) has approved the District for Phase One (Eligibility Evaluation) and Phase Two (Replacement Option Analysis and Design Criteria) as well as providing final plan approval. These approvals enable the District to apply for funding from the Board.

Staff Supports the District's Request: Yes

#### SITE VISIT COMPLETED BY STAFF

Staff accepted detailed reports from industry specialists and DSA approval in lieu of a site visit.

#### <u>AUTHORITY</u>

See Attachment A

#### **RECOMMENDATIONS**

- Approve the District's request for an Apportionment for Replacement funding for the replacement of the PE East Building at the Venice Senior High School site, pursuant to SFP Regulation Section 1859.82.2(b) as shown on Attachment B.
- 2. Provide that the District's Modernization eligibility will be reset for the PE East Building to the date of Apportionment for this project.

#### **AUTHORITY**

#### Seismic Mitigation Program – Replacement Projects

(as of August 31, 2020)

Education Code (EC) Section 17075.10(a) states:

A school district may apply for hardship assistance in cases of extraordinary circumstances. Extraordinary circumstances may include, but are not limited to, the need to repair, reconstruct, or replace the most vulnerable school facilities that are identified as a Category 2 building, as defined in the report submitted pursuant to Section 17317, determined by the department to pose an unacceptable risk of injury to its occupants in the event of a seismic event.

SFP Regulation Section 1859.82 states, "A school district may apply for Facility Hardship, including Seismic Mitigation, Program assistance in cases of extraordinary circumstances that have caused an imminent health and safety threat."

SFP Regulation Section 1859.82.2 states that "A school district is eligible for funding to repair, reconstruct, or replace the Most Vulnerable Category 2 Buildings which were originally constructed to be used as School Facilities and pose an unacceptable risk of injury to its occupants in the event of seismic activity. Program eligibility is determined by the Division of the State Architect while determination of grant funding is determined by the Board based on the following criteria.

Notwithstanding Sections 1859.93 and 1859.93.1, all applications for the seismic mitigation of the Most Vulnerable Category 2 Buildings shall be funded in the order of receipt of an Approved Application for funding. Any grants provided for the purpose of this section shall be provided as a new construction project and allocated on a 50 percent state share basis."

SFP Regulation Section 1859.82.2(a) states,

- (a) Seismic mitigation projects must meet all of the following requirements:
- (1) The construction contract was executed on or after May 20, 2006;
- (2) The project funding provided shall be for the minimum work necessary to obtain DSA approval;
- (3) The School Building is designed for occupancy by students and staff; and
- (4) The DSA concurs with a report by a structural engineer, which identifies structural deficiencies that pose an unacceptable risk of injury to its occupants in a seismic event. The structural engineers report shall conform to the guidelines prepared by the DSA, in accordance with Education Code Section 17310.

If the unacceptable risk of injury is due to the presence of faulting, liquefaction or landslide, these hazards must be documented by a geological hazards report prepared by an engineering geologist in accordance with California Building Code, Part 2, Chapter 18, section 1803A and with concurrence of the California Geological Survey

SFP Regulation Section 1859.82.2(b) states in part, "To qualify for replacement funding for School Buildings, the district must submit an Approved Application for funding and either (1) or (2) below:

- (1) For School Buildings that are lost, destroyed, or unable to be repaired, ...
  (2) For School Buildings with interior square footage to be mitigated ...."

Facility	Elementary School Pupils	Middle School Pupils	High School Pupils
Multi-Purpose (includes food service)	5.3 sq. ft. per pupil minimum 4,000 sq. ft.	5.3 sq. ft. per pupil minimum 5,000 sq. ft.	6.3 sq. ft. per pupil minimum 8,200 sq. ft.
Toilet	3 sq. ft. per pupil minimum 300 sq. ft.	4 sq. ft. per pupil minimum 300 sq. ft.	5 sq. ft. per pupil minimum 300 sq. ft.
Gymnasium (includes shower/locker area)	N/A	12.9 sq. ft. per pupil minimum 6,828 sq. ft. maximum 16,000 sq. ft.	15.3 sq. ft. per pupil minimum 8,380 sq. ft. maximum 18,000 sq. ft.
School Administration	3 sq. ft. per pupil minimum 600 sq. ft.	3 sq. ft. per pupil minimum 600 sq. ft.	4 sq. ft. per pupil minimum 800 sq. ft.
Library/Media Center	2.3 sq. ft. per pupil plus 600 sq. ft., minimum 960 sq. ft.	3.3 sq. ft. per pupil plus 600 sq. ft. minimum 960 sq. ft.	4.3 sq. ft. per pupil plus 600 sq. ft. minimum 960 sq. ft.
Kindergarten Classrooms (including Transitional Kindergarten)	1,350 sq. ft. for each replacement classroom.	NA	NA
Classrooms (1st-12th grade)	960 sq. ft. for each replacement classroom	960 sq. ft. for each replacement classroom	960 sq. ft. for each replacement classroom
Computer instructional support area, Industrial and Technology/Education Laboratory	960 sq. ft. for each replacement classroom.	960 sq. ft. for each replacement classroom.	960 sq. ft. for each replacement classroom.
Laboratory Classrooms (including science and consumer home economics. (Does not include Industrial and Technology/Education Laboratory)	1,300 sq. ft. for each replacement classroom.	1,300 sq. ft. for each replacement classroom.	1,300 sq. ft. for each replacement classroom.

Section 1859.61. Adjustments to the Modernization Baseline Eligibility.

- (I) Adjusted upon Board receipt of the local school board resolution acknowledging that the buildings have been removed from K-12 classroom use, as follows:
- (1) School Buildings and/or classrooms that receive replacement funding via the New Construction Grant or the Facility Hardship Square Footage Grant pursuant to Section 1859.82.1 or Section 1859.82.2.
- (2) School Buildings and/or classrooms that were originally included in the district's baseline eligibility and were later demolished or removed from classroom use due to health and/or safety concerns that meet the requirements of Regulation Section 1859.82.1 or 1859.82.2 as verified by OPSC, except the district did not have the current enrollment to support the replacement and funding of those School Buildings and/or classrooms.—School-Buildings and/or classrooms removed from K-12 classroom use that remain on the school site will be identified on a list published on OPSC's website.

For (I)(1) the building age shall be reset to the date of the Apportionment for the corresponding project. For (I)(2) the building shall be removed from the classroom inventory used to establish modernization eligibility at the site.

SAB Meeting: April 3, 2024 Seismic Mitigation Replacement - Adjusted Grant

A DDI	DVIV

64733 - 5712,6042 Applicant: Los Angeles Unified PTN:

51/64733-00-006 Application No: County: Los Angeles School Name: Venice Senior High Filing Basis: District-wide

#### HISTORY OF PROJECT FUNDING

					State
	Fund	Proposition	Previously	Authorized	Apportionment
	Code		Authorized	This Action	This Action
State Share					
Seismic Mitigation Grant	001-2324	GF	\$	\$ 2,171,919.00 \$	2,171,919.00
Applicant Share					
<b>District Contribution</b>				2,171,919.00	
Total			\$ 0.00	\$ 4,343,838.00 \$	2,171,919.00

**Funding Source:** General Funds 2023/2024

APPLICATION DA	TA	PROGRAM GRANT DATA				
Type of Project:	High School	Facility Hardship Replacement Other		1,403,780.00		
		Off Site	\$	7,538.00		
Number of Classrooms:	2	Service Site Development	\$	731,971.00		
Addition to Existing Site:	No	Utilities	\$	28,630.00		
Master Plan Acres:	52.6	Total State Share (50%)	_	2,171,919.00		
Recommended Acres:	52.6	Applicant Share (50%)		2,171,919.00		
Existing Acres:	28.14	Total Project Cost	\$	4,343,838.00		
Fac. Hardship Replacement	0.00					

Toilet (sq. ft.):

Fac. Hardship Replacement

Other (sq.ft.):

5,420.00

#### STIPULATED TERMS & NEXT STEPS

A valid Fund Release Authorization (Form SAB 50-05) must be signed by the designated District Representative and must be received by the Office of Public School Construction prior to 11:59 p.m. within 180 calendar days of SAB approval of the Apportionment for this project. The form may be submitted electronically via OPSC Online or via email to OPSCApplicationReviewTeam@dgs.ca.gov.

The Applicant shall ensure that it is in compliance with all applicable laws, regulations and certifications it made on the program forms.

The Applicant is required to submit a signed Grant Agreement for the project prior to or concurrent with a valid Fund Release Authorization (Form SAB 50-05). Failure to submit an executed Grant Agreement and valid Form SAB 50-05 prior to the deadline shall result in the Apportionment being rescinded without further board action.

The Applicant is responsible for ensuring that the project is compliant with Prevailing Wage Monitoring and/or Labor Compliance Program requirements at the time construction contracts are executed and/or construction commenced.

# REPORT OF THE EXECUTIVE OFFICER State Allocation Board Meeting, April 3, 2024

## FACILITY HARDSHIP / REHABILITATION PROGRAM

#### SCHOOL DISTRICT DATA

School District: <u>Los Angeles Unified</u> Application Number: <u>51/64733-00-007</u>

Total District Enrollment: 538,295

County: Los Angeles

School Name: Venice Senior High

Project Grade Level: <u>9-12</u> Financial Hardship: <u>No</u>

#### TYPE OF REQUEST

State Allocation Board (Board) approval for Apportionment for a School Facility Program (SFP) Seismic Mitigation Program (SMP) Replacement Project.

Total Project Cost: \$4,596,944.00 Cost to the State: \$2,298,472.00

#### **DESCRIPTION**

#### DESCRIPTION OF HEALTH AND SAFETY THREAT

A report by Saiful/Bouquet Structural Engineers, dated May 11, 2020, identifies several structural deficiencies in the Shop Building 2 located at the Venice Senior High School site. The reports reference material insufficiencies with the load path, wall anchorage and support systems, diaphragm spans, coupling beams, and foundation dowels. All the material insufficiencies identified in the report renders the Shop Building 2 at high risk of collapse in the event of seismic activity. The building qualifies for the SMP based on the qualifying criteria in Education Code Section 17075.10 and SFP Regulation Section 1859.82.2.

#### SCOPE OF PROJECT

The scope of this project includes the demolition and replacement of the Shop Building 2 at the Venice Senior High School site. This scope of work is part of a comprehensive modernization project in which many of the buildings on the site will be demolished and replaced.

#### STATUS OF SCHOOL SITE

The District completed construction of the comprehensive modernization project in October 2023.

#### **QUALIFYING CRITERIA**

#### GOVERNMENT/STATE LEVEL CONCURRENCE

The Shop Building 2 was classified as a Most Vulnerable Category 2 Building type as defined in SFP regulations and has met qualifying criteria of the SMP. The Division of the State Architect (DSA) has approved the District for Phase One (Eligibility Evaluation) and Phase Two (Replacement Option Analysis and Design Criteria) as well as providing final plan approval. These approvals enable the District to apply for funding from the Board.

Staff Supports the District's Request: Yes

#### SITE VISIT COMPLETED BY STAFF

Staff accepted detailed reports from industry specialists and DSA approval in lieu of a site visit.

#### <u>AUTHORITY</u>

See Attachment A

#### **RECOMMENDATIONS**

- 1. Approve the District's request for an Apportionment for Replacement funding for the replacement of the Shop Building 2 at the Venice Senior High School site, pursuant to SFP Regulation Section 1859.82.2(b) as shown on Attachment B.
- 2. Provide that the District's Modernization eligibility will be reset for the Shop Building 2 to the date of Apportionment for this project.

#### <u>AUTHORITY</u>

#### Seismic Mitigation Program – Replacement Projects

(as of August 31, 2020)

Education Code (EC) Section 17075.10(a) states:

A school district may apply for hardship assistance in cases of extraordinary circumstances. Extraordinary circumstances may include, but are not limited to, the need to repair, reconstruct, or replace the most vulnerable school facilities that are identified as a Category 2 building, as defined in the report submitted pursuant to Section 17317, determined by the department to pose an unacceptable risk of injury to its occupants in the event of a seismic event.

SFP Regulation Section 1859.82 states, "A school district may apply for Facility Hardship, including Seismic Mitigation, Program assistance in cases of extraordinary circumstances that have caused an imminent health and safety threat."

SFP Regulation Section 1859.82.2 states that "A school district is eligible for funding to repair, reconstruct, or replace the Most Vulnerable Category 2 Buildings which were originally constructed to be used as School Facilities and pose an unacceptable risk of injury to its occupants in the event of seismic activity. Program eligibility is determined by the Division of the State Architect while determination of grant funding is determined by the Board based on the following criteria.

Notwithstanding Sections 1859.93 and 1859.93.1, all applications for the seismic mitigation of the Most Vulnerable Category 2 Buildings shall be funded in the order of receipt of an Approved Application for funding. Any grants provided for the purpose of this section shall be provided as a new construction project and allocated on a 50 percent state share basis."

SFP Regulation Section 1859.82.2(a) states,

- (a) Seismic mitigation projects must meet all of the following requirements:
- (1) The construction contract was executed on or after May 20, 2006:
- (2) The project funding provided shall be for the minimum work necessary to obtain DSA approval;
- (3) The School Building is designed for occupancy by students and staff; and
- (4) The DSA concurs with a report by a structural engineer, which identifies structural deficiencies that pose an unacceptable risk of injury to its occupants in a seismic event. The structural engineers report shall conform to the guidelines prepared by the DSA, in accordance with Education Code Section 17310.

If the unacceptable risk of injury is due to the presence of faulting, liquefaction or landslide, these hazards must be documented by a geological hazards report prepared by an engineering geologist in accordance with California Building Code, Part 2, Chapter 18, section 1803A and with concurrence of the California Geological Survey

SFP Regulation Section 1859.82.2(b) states in part, "To qualify for replacement funding for School Buildings, the district must submit an Approved Application for funding and either (1) or (2) below:

- (1) For School Buildings that are lost, destroyed, or unable to be repaired, ...
  (2) For School Buildings with interior square footage to be mitigated ...."

Facility	Elementary School Pupils	Middle School Pupils	High School Pupils
Multi-Purpose (includes food service)	5.3 sq. ft. per pupil minimum 4,000 sq. ft.	5.3 sq. ft. per pupil minimum 5,000 sq. ft.	6.3 sq. ft. per pupil minimum 8,200 sq. ft.
Toilet	3 sq. ft. per pupil minimum 300 sq. ft.	4 sq. ft. per pupil minimum 300 sq. ft.	5 sq. ft. per pupil minimum 300 sq. ft.
Gymnasium (includes shower/locker area)	N/A	12.9 sq. ft. per pupil minimum 6,828 sq. ft. maximum 16,000 sq. ft.	15.3 sq. ft. per pupil minimum 8,380 sq. ft. maximum 18,000 sq. ft.
School Administration	3 sq. ft. per pupil minimum 600 sq. ft.	3 sq. ft. per pupil minimum 600 sq. ft.	4 sq. ft. per pupil minimum 800 sq. ft.
Library/Media Center	2.3 sq. ft. per pupil plus 600 sq. ft., minimum 960 sq. ft.	3.3 sq. ft. per pupil plus 600 sq. ft. minimum 960 sq. ft.	4.3 sq. ft. per pupil plus 600 sq. ft. minimum 960 sq. ft.
Kindergarten Classrooms (including Transitional Kindergarten)	1,350 sq. ft. for each replacement classroom.	NA	NA
Classrooms (1st-12th grade)	960 sq. ft. for each replacement classroom	960 sq. ft. for each replacement classroom	960 sq. ft. for each replacement classroom
Computer instructional support area, Industrial and Technology/Education Laboratory	960 sq. ft. for each replacement classroom.	960 sq. ft. for each replacement classroom.	960 sq. ft. for each replacement classroom.
Laboratory Classrooms (including science and consumer home economics. (Does not include Industrial and Technology/Education Laboratory)	1,300 sq. ft. for each replacement classroom.	1,300 sq. ft. for each replacement classroom.	1,300 sq. ft. for each replacement classroom.

Section 1859.61. Adjustments to the Modernization Baseline Eligibility.

- (I) Adjusted upon Board receipt of the local school board resolution acknowledging that the buildings have been removed from K-12 classroom use, as follows:
- (1) School Buildings and/or classrooms that receive replacement funding via the New Construction Grant or the Facility Hardship Square Footage Grant pursuant to Section 1859.82.1 or Section 1859.82.2.
- (2) School Buildings and/or classrooms that were originally included in the district's baseline eligibility and were later demolished or removed from classroom use due to health and/or safety concerns that meet the requirements of Regulation Section 1859.82.1 or 1859.82.2 as verified by OPSC, except the district did not have the current enrollment to support the replacement and funding of those School Buildings and/or classrooms.—School-Buildings and/or classrooms removed from K-12 classroom use that remain on the school site will be identified on a list published on OPSC's website.

For (I)(1) the building age shall be reset to the date of the Apportionment for the corresponding project. For (I)(2) the building shall be removed from the classroom inventory used to establish modernization eligibility at the site.

SAB Meeting: April 3, 2024 Seismic Mitigation Replacement - Adjusted Grant

	APPLICANT DA	ATA	
Applicant:	Los Angeles Unified	PTN:	64733 - 5605,6043
Application No:	51/64733-00-007	County:	Los Angeles
School Name:	Venice Senior High	Filing Basis:	District-wide

							State
	Fund	Proposition		Previously		Authorized	Apportionment
	Code			Authorized		This Action	This Action
State Share							
Seismic Mitigation Grant	001-2324	GF	\$		\$	2,298,472.00 \$	2,298,472.00
Applicant Share							
<b>District Contribution</b>						2,298,472.00	
Total			\$	0.00	\$	4,596,944.00 \$	2,298,472.00
Funding Course. Consu	J F de 2022	10004	=		: =		

**Funding Source:** General Funds 2023/2024

APPLICATION DA	ΤΑ	PROGRAM GRANT DATA				
Type of Project:	High School	Facility Hardship Replacement Other	\$	1,214,192.00		
		Multi Level Construction	\$	145,703.00		
Number of Classrooms:	3	Off Site	\$	6,520.00		
Addition to Existing Site:	No	Service Site Development	\$	633,114.00		
Master Plan Acres:	52.6	Urban / Security / Impacted Site	\$	274,179.00		
Recommended Acres:	52.6	Utilities	\$	24,764.00		
<b>Existing Acres:</b>	28.14	Total State Share (50%)	_	2,298,472.00		
Fac. Hardship Replacement	0.00	Applicant Share (50%)		2,298,472.00		
Toilet (sq. ft.):		Total Project Cost	<b>\$</b>	4,596,944.00		
Fac. Hardship Replacement	4,688.00		_			

Fac. Hardship Replacement

Other (sq.ft.):

STIPULATED TERMS & NEXT STEPS

A valid Fund Release Authorization (Form SAB 50-05) must be signed by the designated District Representative and must be received by the Office of Public School Construction prior to 11:59 p.m. within 180 calendar days of SAB approval of the Apportionment for this project. The form may be submitted electronically via OPSC Online or via email to OPSCApplicationReviewTeam@dgs.ca.gov.

The Applicant shall ensure that it is in compliance with all applicable laws, regulations and certifications it made on the program forms.

The Applicant is required to submit a signed Grant Agreement for the project prior to or concurrent with a valid Fund Release Authorization (Form SAB 50-05). Failure to submit an executed Grant Agreement and valid Form SAB 50-05 prior to the deadline shall result in the Apportionment being rescinded without further board action.

The Applicant is responsible for ensuring that the project is compliant with Prevailing Wage Monitoring and/or Labor Compliance Program requirements at the time construction contracts are executed and/or construction commenced.

# REPORT OF THE EXECUTIVE OFFICER State Allocation Board Meeting, April 3, 2024

## FACILITY HARDSHIP / REHABILITATION PROGRAM

#### SCHOOL DISTRICT DATA

School District: <u>Los Angeles Unified</u>
Application Number: <u>51/64733-00-008</u>

Total District Enrollment: 538,295

County: Los Angeles

School Name: Venice Senior High

Project Grade Level: <u>9-12</u> Financial Hardship: <u>No</u>

#### TYPE OF REQUEST

State Allocation Board (Board) approval for Apportionment for a School Facility Program (SFP) Seismic Mitigation Program (SMP) Replacement Project.

Total Project Cost: \$7,799,508.00 Cost to the State: \$3,899,754.00

#### **DESCRIPTION**

#### DESCRIPTION OF HEALTH AND SAFETY THREAT

A report by Saiful/Bouquet Structural Engineers, dated May 11, 2020, identifies several structural deficiencies in the Shop Building 3 located at the Venice Senior High School site. The reports reference material insufficiencies with the load path, wall anchorage and support systems, diaphragm spans, coupling beams, and foundation dowels. All the material insufficiencies identified in the report renders the Shop Building 3 at high risk of collapse in the event of seismic activity. The building qualifies for the SMP based on the qualifying criteria in Education Code Section 17075.10 and SFP Regulation Section 1859.82.2.

#### SCOPE OF PROJECT

The scope of this project includes the demolition and replacement of the Shop Building 3 at the Venice Senior High School site. This scope of work is part of a comprehensive modernization project in which many of the buildings on the site will be demolished and replaced.

#### STATUS OF SCHOOL SITE

The District completed construction of the comprehensive modernization project in October 2023.

#### **QUALIFYING CRITERIA**

#### GOVERNMENT/STATE LEVEL CONCURRENCE

The Shop Building 3 was classified as a Most Vulnerable Category 2 Building type as defined in SFP regulations and has met qualifying criteria of the SMP. The Division of the State Architect (DSA) has approved the District for Phase One (Eligibility Evaluation) and Phase Two (Replacement Option Analysis and Design Criteria) as well as providing final plan approval. These approvals enable the District to apply for funding from the Board.

Staff Supports the District's Request: Yes

#### SITE VISIT COMPLETED BY STAFF

Staff accepted detailed reports from industry specialists and DSA approval in lieu of a site visit.

#### <u>AUTHORITY</u>

See Attachment A

#### **RECOMMENDATIONS**

- 1. Approve the District's request for an Apportionment for Replacement funding for the replacement of the Shop Building 3 at the Venice Senior High School site, pursuant to SFP Regulation Section 1859.82.2(b) as shown on Attachment B.
- 2. Provide that the District's Modernization eligibility will be reset for the Shop Building 3 to the date of Apportionment for this project.

#### <u>AUTHORITY</u>

#### Seismic Mitigation Program - Replacement Projects

(as of August 31, 2020)

Education Code (EC) Section 17075.10(a) states:

A school district may apply for hardship assistance in cases of extraordinary circumstances. Extraordinary circumstances may include, but are not limited to, the need to repair, reconstruct, or replace the most vulnerable school facilities that are identified as a Category 2 building, as defined in the report submitted pursuant to Section 17317, determined by the department to pose an unacceptable risk of injury to its occupants in the event of a seismic event.

SFP Regulation Section 1859.82 states, "A school district may apply for Facility Hardship, including Seismic Mitigation, Program assistance in cases of extraordinary circumstances that have caused an imminent health and safety threat."

SFP Regulation Section 1859.82.2 states that "A school district is eligible for funding to repair, reconstruct, or replace the Most Vulnerable Category 2 Buildings which were originally constructed to be used as School Facilities and pose an unacceptable risk of injury to its occupants in the event of seismic activity. Program eligibility is determined by the Division of the State Architect while determination of grant funding is determined by the Board based on the following criteria.

Notwithstanding Sections 1859.93 and 1859.93.1, all applications for the seismic mitigation of the Most Vulnerable Category 2 Buildings shall be funded in the order of receipt of an Approved Application for funding. Any grants provided for the purpose of this section shall be provided as a new construction project and allocated on a 50 percent state share basis."

SFP Regulation Section 1859.82.2(a) states,

- (a) Seismic mitigation projects must meet all of the following requirements:
- (1) The construction contract was executed on or after May 20, 2006;
- (2) The project funding provided shall be for the minimum work necessary to obtain DSA approval;
- (3) The School Building is designed for occupancy by students and staff; and
- (4) The DSA concurs with a report by a structural engineer, which identifies structural deficiencies that pose an unacceptable risk of injury to its occupants in a seismic event. The structural engineers report shall conform to the guidelines prepared by the DSA, in accordance with Education Code Section 17310.

If the unacceptable risk of injury is due to the presence of faulting, liquefaction or landslide, these hazards must be documented by a geological hazards report prepared by an engineering geologist in accordance with California Building Code, Part 2, Chapter 18, section 1803A and with concurrence of the California Geological Survey

SFP Regulation Section 1859.82.2(b) states in part, "To qualify for replacement funding for School Buildings, the district must submit an Approved Application for funding and either (1) or (2) below:

- (1) For School Buildings that are lost, destroyed, or unable to be repaired, ...
- (2) For School Buildings with interior square footage to be mitigated ...."

Facility	Elementary	Middle School	High School
	School Pupils	Pupils	Pupils
Multi-Purpose (includes food service)	5.3 sq. ft. per	5.3 sq. ft. per	6.3 sq. ft. per
	pupil minimum	pupil minimum	pupil minimum
	4,000 sq. ft.	5,000 sq. ft.	8,200 sq. ft.
Toilet	3 sq. ft. per	4 sq. ft. per pupil	5 sq. ft. per pupil
	pupil minimum	minimum 300 sq.	minimum 300 sq.
	300 sq. ft.	ft.	ft.
Gymnasium (includes shower/locker area)	N/A	12.9 sq. ft. per pupil minimum 6,828 sq. ft. maximum 16,000 sq. ft.	15.3 sq. ft. per pupil minimum 8,380 sq. ft. maximum 18,000 sq. ft.
School Administration	3 sq. ft. per	3 sq. ft. per pupil	4 sq. ft. per pupil
	pupil minimum	minimum 600 sq.	minimum 800 sq.
	600 sq. ft.	ft.	ft.
Library/Media Center	2.3 sq. ft. per	3.3 sq. ft. per	4.3 sq. ft. per
	pupil plus 600	pupil plus 600 sq.	pupil plus 600 sq.
	sq. ft.,	ft.	ft.
	minimum 960	minimum 960 sq.	minimum 960 sq.
	sq. ft.	ft.	ft.
Kindergarten Classrooms (including Transitional Kindergarten)	1,350 sq. ft. for each replacement classroom.	NA	NA
Classrooms (1st-12th grade)	960 sq. ft. for each replacement classroom	960 sq. ft. for each replacement classroom	960 sq. ft. for each replacement classroom
Computer instructional support area, Industrial and Technology/Education Laboratory	960 sq. ft. for each replacement classroom.	960 sq. ft. for each replacement classroom.	960 sq. ft. for each replacement classroom.
Laboratory Classrooms (including science and consumer home economics. (Does not include Industrial and Technology/Education Laboratory)	1,300 sq. ft. for each replacement classroom.	1,300 sq. ft. for each replacement classroom.	1,300 sq. ft. for each replacement classroom.

Section 1859.61. Adjustments to the Modernization Baseline Eligibility.

- (I) Adjusted upon Board receipt of the local school board resolution acknowledging that the buildings have been removed from K-12 classroom use, as follows:
- (1) School Buildings and/or classrooms that receive replacement funding via the New Construction Grant or the Facility Hardship Square Footage Grant pursuant to Section 1859.82.1 or Section 1859.82.2.
- (2) School Buildings and/or classrooms that were originally included in the district's baseline eligibility and were later demolished or removed from classroom use due to health and/or safety concerns that meet the requirements of Regulation Section 1859.82.1 or 1859.82.2 as verified by OPSC, except the district did not have the current enrollment to support the replacement and funding of those School Buildings and/or classrooms.—School-Buildings and/or classrooms removed from K-12 classroom use that remain on the school site will be identified on a list published on OPSC's website.

For (I)(1) the building age shall be reset to the date of the Apportionment for the corresponding project. For (I)(2) the building shall be removed from the classroom inventory used to establish modernization eligibility at the site.

SAB Meeting: April 3, 2024 Seismic Mitigation Replacement - Adjusted Grant

APPLICANT DATA

Applicant: Los Angeles Unified PTN: 64733 - 5605,6044

Application No:51/64733-00-008County:Los AngelesSchool Name:Venice Senior HighFiling Basis:District-wide

#### HISTORY OF PROJECT FUNDING

						State
	Fund	Proposition	Previously		Authorized	Apportionment
	Code		Authorized		This Action	This Action
State Share						
Seismic Mitigation Grant	001-2324	GF	\$	\$	3,899,754.00 \$	3,899,754.00
Applicant Share						
<b>District Contribution</b>					3,899,754.00	
Total			\$ 0.00	\$	7,799,508.00 \$	3,899,754.00
				=		

Funding Source: General Funds 2023/2024

APPLICATION DAT	ΓΑ	PROGRAM GRANT DATA				
Type of Project:	High School	Facility Hardship Replacement Other	\$	2,060,086.00		
		Multi Level Construction	\$	247,210.00		
Number of Classrooms:	4	Off Site	\$	11,062.00		
Addition to Existing Site:	No	Service Site Development	\$	1,074,188.00		
Master Plan Acres:	52.6	Urban / Security / Impacted Site	\$	465,192.00		
Recommended Acres:	52.6	Utilities	\$	42,016.00		
<b>Existing Acres:</b>	28.14	Total State Share (50%)	_	3,899,754.00		
Fac. Hardship Replacement	0.00	Applicant Share (50%)		3,899,754.00		
Toilet (sq. ft.):		Total Project Cost	\$	7,799,508.00		
Fac. Hardship Replacement	7.954.00					

Fac. Hardship Replacement 7,954

Other (sq.ft.):

#### STIPULATED TERMS & NEXT STEPS

A valid Fund Release Authorization (Form SAB 50-05) must be signed by the designated District Representative and must be received by the Office of Public School Construction prior to 11:59 p.m. within 180 calendar days of SAB approval of the Apportionment for this project. The form may be submitted electronically via OPSC Online or via email to OPSCApplicationReviewTeam@dgs.ca.gov.

The Applicant shall ensure that it is in compliance with all applicable laws, regulations and certifications it made on the program forms.

The Applicant is required to submit a signed Grant Agreement for the project prior to or concurrent with a valid Fund Release Authorization (Form SAB 50-05). Failure to submit an executed Grant Agreement and valid Form SAB 50-05 prior to the deadline shall result in the Apportionment being rescinded without further board action.

The Applicant is responsible for ensuring that the project is compliant with Prevailing Wage Monitoring and/or Labor Compliance Program requirements at the time construction contracts are executed and/or construction commenced.

Resolution: 2024-04-07

## State of California State Allocation Board

#### CALIFORNIA PRESCHOOL, TRANSITIONAL KINDERGARTEN AND FULL-DAY KINDERGARTEN FACILITIES GRANT PROGRAM

This Resolution of the State Allocation Board (hereafter referred to as the "Board") is applicable to the appropriate sections of the Education Code and is described and filed in the office of the Executive Officer and will be made available to all interested parties as the Resolution pertains to the documents attached hereto. Said documents were acted upon by the Board at its meeting on April 3, 2024.

WHEREAS, the Board has determined to be approvable a number of projects for new construction or retrofit eligibility of kindergarten facilities for school districts, it is making apportionments and/or adjustments for the grant amounts for projects that meet the Board's criteria for the apportionment of grants pursuant to Education Code Section 17375.

#### NOW THEREFORE, BE IT RESOLVED:

- 1. The Board anticipates that the school district(s) will pay certain capital expenditures in connection with some or all of the project(s) cost.
- The Board, acting on behalf of the State, hereby declares that it is the State's official
  intent to use General Fund proceeds that are available for such purpose, consistent
  with the requirements of law that are in effect at the time the funds are available, to
  provide grants, in accordance with applicable laws and regulations.
- 3. This Resolution shall be continuously available for inspection by the general public during normal business hours at the office of the Board at 707 3rd Street, 4<sup>th</sup> Floor, West Sacramento, California, commencing within one week after the date of enactment of this Resolution.

I, the undersigned, duly authorized as the Executive Officer of the State Allocation Board, do hereby certify the foregoing to be true and correct, and that this Resolution was adopted at a meeting of said Board on April 3, 2024 at Sacramento, California.

Rebucca Lin

Rebecca Kirk Executive Officer

State Allocation Board

# REPORT OF THE EXECUTIVE OFFICER State Allocation Board Meeting, April 3, 2024

# CALIFORNIA PRESCHOOL, TRANSITIONAL KINDERGARTEN AND FULL DAY KINDERGARTEN FACILITIES GRANT PROGRAM RESCISSION

#### **SCHOOL DISTRICT DATA**

School District: San Luis Obispo County of Application Number: 71/10405-00-001

Education School Name: Office Of County Schoolpo (aka

County: San Luis Obispo Learning Center)

#### **PURPOSE OF REPORT**

To present a California Preschool, Transitional Kindergarten and Full Day Kindergarten Facilities Grant Program (Program) project for rescission.

#### **DESCRIPTION**

In November 2022, the State Allocation Board (Board) approved 43 Program projects for the third funding round totaling \$131,866,135.49. The Board approved this project for Apportionment on November 28, 2022.

On December 19, 2023, the District submitted a request to the Office of Public School Construction to rescind the project. Therefore, it is presented for rescission as shown below:

Application No.	Apportionment Date	Apportionment Amount
71/10405-00-001	11/28/2022	\$491,222.00

Advance funds in the amount of \$69,600.00 were previously released to the District. The District submitted an *Expenditure Report* (Form SAB 70-03) on January 12, 2024 reporting zero expenditures. The total amount to be returned is \$72,537.88 which includes the design amount of \$69,600.00 plus interest earned in the amount of \$2,937.88.

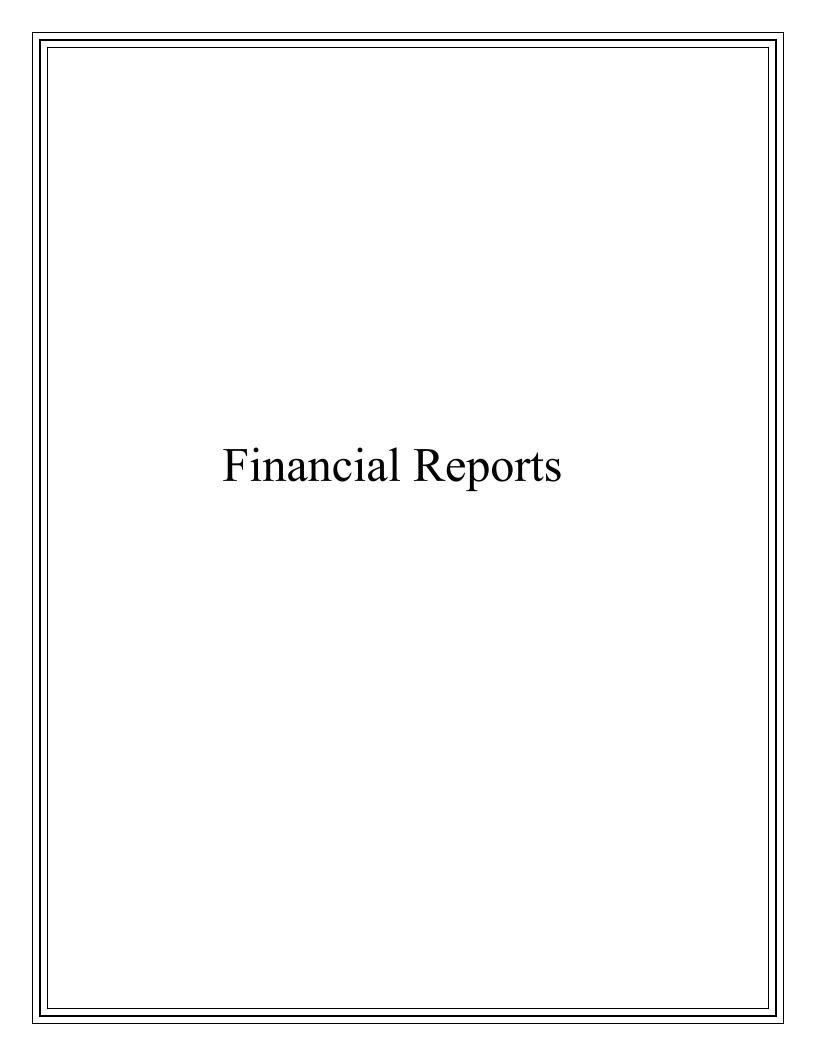
#### **AUTHORITY**

Program Regulation Section 1860.4(c)(1) states, in part, "Any funds that return on or before June 30, 2025, shall be returned to the California Preschool, Transitional Kindergarten and Full-Day Kindergarten Facilities Grant Program Account and may be used to provide additional Apportionments."

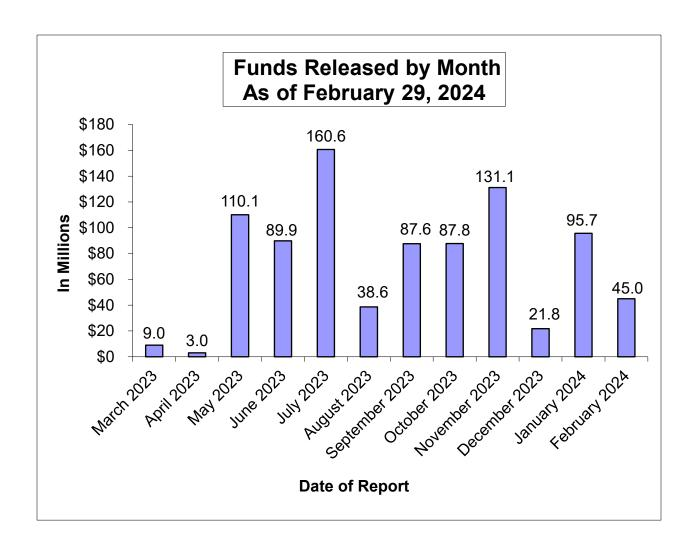
#### **RECOMMENDATIONS**

- 1. Rescind the District's application number 71/10405-00-001.
- 2. Approve a decrease of \$491,222.00 in the State Apportionment [General Fund California Preschool, Transitional Kindergarten and Full-Day Kindergarten Facilities Grant Program, 1027-2122] from \$491,222.00 to \$0.00.
- 3. Require the District to return State funds in the amount of \$69,600.00
- 4. Require the District to return interest in the amount of \$2,937.88.

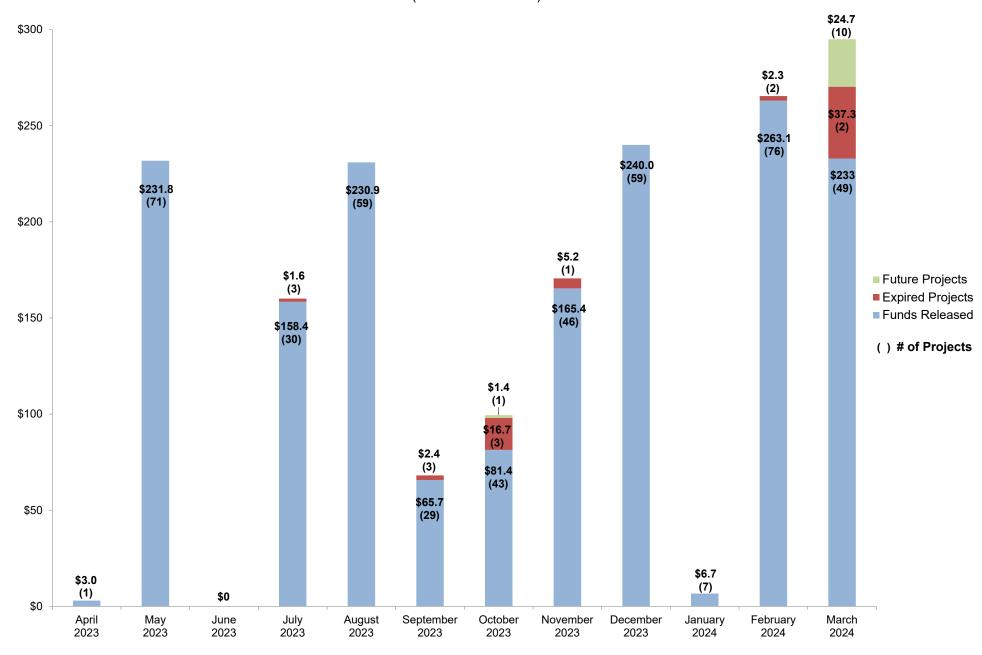
STATE ALLOCATION BOARD



## STATUS OF FUND RELEASES



Status of School Facility Program Apportionments Set to Expire due to Time Limit on Fund Release, as of February 28, 2024 SAB (in millions of dollars)



#### SCHOOL FACILITY PROGRAM

Available Funds (in Millions) As of April 03, 2024

	AB 181 - Leroy F. Greene School Facilities Act of 1998									
Program	Original Bond Allocation	Remaining Bond Authority as of February 28, 2024	Estimated Approvals for April 03, 2024	Special Items/PIF	Remaining Bond Authority as of April 03, 2024 (excludes Unfunded Approvals)	Accumulated Unfunded Approvals as of February 28, 2024	Estimated Unfunded Approvals for April 03, 2024	Special Items/PIF	Remaining Bond Authority as of April 03, 2024 (includes Unfunded Approvals)	
General Fund FY 22/23	\$1,300.0	\$2.6	-\$2.4		\$0.2				\$0.2	
General Fund FY 23/24	1,960.5	1,353.9	-213.0		1,140.9				1,140.9	
General Fund FY 24/25	375.0	375.0			375.0				375.0	
SUBTOTAL	\$3,635.5	\$1,731.5	-\$215.4	\$0.0	\$1,516.1	A \$0.0	\$0.0	\$0.0	\$1,516.1	
			Prop. 51 - \$7 Bi	llion - November 2010	6; General Fund - \$250 million	- 2021/2022				
Program	Original Bond Allocation	Remaining Bond Authority as of February 28, 2024	Estimated Approvals for April 03, 2024	Special Items/PIF	Remaining Bond Authority as of April 03, 2024 (excludes Unfunded Approvals)	Accumulated Unfunded Approvals as of February 28, 2024	Estimated Unfunded Approvals for April 03, 2024	Special Items/PIF	Remaining Bond Authority as of April 03, 2024 (includes Unfunded Approvals)	
New Construction	\$3,000.0	\$0.0			\$0.0				\$0.0	
Modernization	3,000.0	2.3			2.3				2.3	
Career Technical Education	500.0	7.4			7.4				7.4	
Charter School	500.0	147.1			147.1	-\$146.9	)	•	0.2	
General Fund FY 21/22	250.0	0.0			0.0		•	•	0.0	
SUBTOTAL	\$7,250.0	\$156.8	\$0.0	\$0.0	\$156.8	<sup>A</sup> -\$146.9	\$0.0	\$0.0	\$9.9	

Prop. 1D - \$7.3 Billion - November 2006										
Program	Original Bond Allocation	Remaining Bond Authority as of February 28, 2024	Estimated Approvals for April 03, 2024	Special Items/PIF	Remaining Bond Authority as of April 03, 2024 (excludes Unfunded Approvals)	Accumulated Unfunded Approvals as of February 28, 2024	Estimated Unfunded Approvals for April 03, 2024	Special Items/PIF	Remaining Bond Authority as of April 03, 2024 (includes Unfunded Approvals)	
New Construction	\$1,900.0	\$0.0			\$0.0				\$0.0	
Seismic Repair		0.0			0.0				0.0	
Modernization	3,300.0	0.0			0.0				0.0	
Career Technical Education	500.0	0.1			0.1				0.1	
High Performance Schools	100.0	0.0			0.0				0.0	
Overcrowding Relief	1,000.0	6.3			6.3				6.3	
Charter School	500.0	105.8			105.8	-\$104.8	}		1.0	
Joint Use	57.5	0.0			0.0				0.0	
SUBTOTAL	\$7,357.5	\$112.2	\$0.0	\$0.0	\$112.2	<sup>A</sup> -\$104.8	\$0.0	\$0.0	\$7.4	

	Prop. 55 - \$10 Billion - March 2004									
Program	Original Bond Allocation	Remaining Bond Authority as of February 28, 2024	Estimated Approvals for April 03, 2024	Special Items/PIF	Remaining Bond Authority as of April 03, 2024 (excludes Unfunded Approvals)	Accumulated Unfunded Approvals as of February 28, 2024	Estimated Unfunded Approvals for April 03, 2024	Special Items/PIF	Remaining Bond Authority as of April 03, 2024 (includes Unfunded Approvals)	
New Construction	\$4,965.8	\$1.7	D		\$1.7				\$1.7 <sup>G</sup>	
Modernization	2,250.0	0.0			0.0				0.0	
Critically Overcrowded Schools	2,440.0	0.0			0.0				0.0	
Charter School	300.0	39.3			39.3	-\$37.8	}		1.5 <sup>G</sup>	
Joint Use	66.7	0.0			0.0				0.0	
SUBTOTAL	\$10,022.5	\$41.0	\$0.0	\$0.0	\$41.0	A -\$37.8	\$0.0	\$0.0	\$3.2	
TOTAL PAGE 1	\$28,265.5	\$2,041.5	-\$215.4	\$0.0	\$1,826.1	-\$289.5	\$0.0	\$0.0	\$1,536.6	

- A. Balance of bonding authority excludes unfunded approvals.
- B. The original bond allocation of \$29 million augmented by \$21 million from Prior Bond Funds to Joint Use at the 06/27/07 SAB meeting and \$7.5 million at the 7/23/08 SAB meeting pursuant to Assembly Bill 127, Chapter 35, Statutes of 2006 (Perata/Nunez).
- C. The original bond allocation of \$4,960,000,000 augmented by \$5,831,911 from Prior Bonds at the 10/6/2010 SAB meeting.
- D. It includes the transfer of Critically Overcrowded School Facilities Program Funds to New Construction (transfers in Prop. 55 includes: \$268.8 million approved at the 1/25/2006 SAB meeting, \$318.3 million approved at the 9/23/2009 SAB meeting, \$225 million approved at the 8/4/2010 SAB meeting, \$211.7 million approved at the 12/15/2010 SAB meeting, \$145 million at the 4/25/2012 SAB meeting, \$30.4 million after the 3/20/2013 SAB meeting, and \$32,297 after the 3/26/2014 SAB meeting per SFP Regulation Sections 1859.154 (c)).
- E. Original bond allocation of \$50,000,000 augmented by \$15,547,233 from the State School Building Aid Fund at the 2/28/2007 SAB meeting and by \$1,232,224 from Prior Bonds at the 10/6/2010 SAB meeting.
- F. The January 2024 Governor's Budget proposes \$375 million in one-time General Fund for FY 2024-25. This amount and timing are subject to change in the enacted Budget.
- G. Total authority is not available at this time due to outstanding accounts receivable. General Fund FY 22/23 \$216,723. Proposition 1D \$24,497 for New Construction and \$96,533 for Charter. Proposition 55 \$1,461,909 for New Construction and \$361,576 for Charter School.

#### SCHOOL FACILITY PROGRAM

Available Funds (in Millions) As of April 03, 2024

Prop. 47 - \$11.4 Billion - November 2002									
Program	Original Bond Allocation	Remaining Bond Authority as of February 28, 2024	Estimated Approvals for April 03, 2024	Special Items/PIF	Remaining Bond Authority as of April 03, 2024 (excludes Unfunded Approvals)	• • • • • • • • • • • • • • • • • • • •	Estimated Unfunded Approvals for April 03, 2024		Remaining Bond Authority as of April 03, 2024 (includes Unfunded Approvals)
New Construction	\$6,250.0	\$0.0			\$0.0				\$0.0
Modernization	3,300.0	0.0			0.0				0.0
Critically Overcrowded Schools	1,700.0	0.0			0.0				0.0
Charter School	100.0	7.4			7.4	-\$6.7			0.7
Joint Use	50.0	0.0			0.0				0.0
SUBTOTAL	\$11,400.0	\$7.4	\$0.0	\$0.0	\$7.4	A -\$6.7	\$0.0	\$0.0	\$0.7

Prop. 1A - \$6.7 Billion - November 1998									
Program	Original Bond Allocation	Remaining Bond Authority as of February 28, 2024	Estimated Approvals for April 03, 2024		Remaining Bond Authority as of April 03, 2024 (excludes Unfunded Approvals)		Estimated Unfunded Approvals for April 03, 2024	Special Items/PIF	Remaining Bond Authority as of April 03, 2024 (includes Unfunded Approvals)
New Construction	\$2,900.0	\$0.0			\$0.0				\$0.0 D
Modernization	2,100.0	0.0			0.0				0.0
Hardship	1,000.0	0.0			0.0				0.0 D
Class Size Reduction	700.0	0.0			0.0				0.0
SUBTOTAL	\$6,700.0	\$0.0	\$0.0	\$0.0	\$0.0	A \$0.0	\$0.0	\$0.0	\$0.0
TOTAL PAGE 2	\$18,100.0	\$7.4	\$0.0	\$0.0	\$7.4	-\$6.7	\$0.0	\$0.0	\$0.7
TOTAL FROM PAGE 1	\$28,265.5	\$2,041.5	-\$215.4	\$0.0	\$1,826.1	-\$289.5	\$0.0	\$0.0	\$1,536.6
GRAND TOTAL	\$46,365.5	\$2,048.9	-\$215.4	\$0.0	\$1,833.5	-\$296.2	90.0	\$0.0	\$1,537.3

California Preschool, Transitional and Full-Day Kindergarten Facilities Grant Program

Gainerina	resonooi, mansinonai	ana i an-bay itin	acigaiteil i acilitic	3 Chant i rogian	•
Program	Appropriation	Remaining Authority as of February 28, 2024	Estimated Approvals for April 03, 2024	Miscellaneous Adjustments for April 03, 2024	Remaining Authority as of April 03, 2024
Chapter 32, Statutes of 2018 (AB 1808) - Full-Day Kindergarten FY 18/19	\$97.2	в \$0.0			\$0.0
Chapter 44, Statutes of 2021 (AB 130) California Preschool, Transitional and Full-Day Kindergarten FY 21-22	490.0	1.2	\$0.5		\$1.7
Chapter 52, Statutes of 2022 (AB 181) California Preschool, Transitional and Full-Day Kindergarten FY 22-23	100.0	0.0			\$0.0
California Preschool, Transitional and Full-Day Kindergarten FY 25-26	550.0	550.0			\$550.0
TOTAL	\$1,237.2	\$551.2	\$0.5	\$0.0	\$551.7

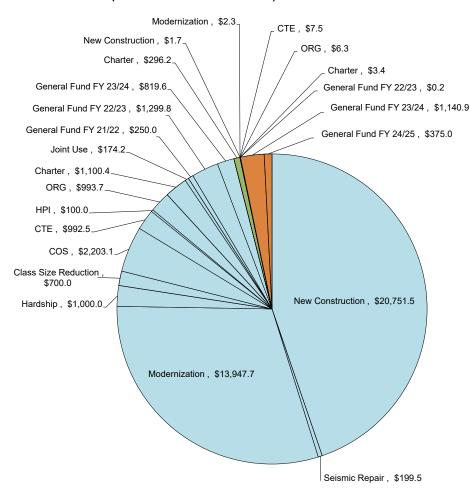
A. Balance of Bonding Authority Excludes Unfunded Approvals.

B. Full-Day Kindergarten FY 18/19 Appropriation reduced by \$2.8 million for unallocated funds that were reverted back to the General Fund.

C. The January 2024 Governor's Budget proposes \$550 million in one-time General Fund for the FDK Program in FY 2025-26. This amount and timing are subject to change in the enacted Budget.

D. Total authority is not available at this time due to outstanding accounts receivable. Proposition 1A \$48,474 for New Construction and \$15,463 for Hardship. FDK FY 21-22 \$69,600.

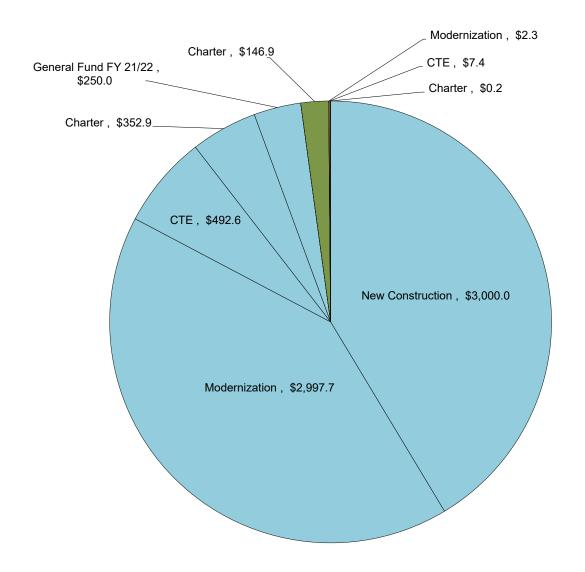
AB 181, Proposition 51,1D, 55, 47, and 1A Bond Authority - \$46.366 billion (in millions of dollars)



AB 181, Proposit	ion 51. 1D. 5	. 47.	and 1A Tota	ls
New Construction*	, , ,	\$	20.751.5	
Seismic Repair		\$	199.5	
Modernization		\$	13,947.7	
Hardship		\$	1,000.0	
Class Size Reduction		\$	700.0	
cos		\$	2,203.1	
CTE		\$	992.5	
HPI		\$	100.0	
ORG		\$	993.7	
Charter		\$ \$ \$ \$	1,100.4	
Joint Use		\$	174.2	
General Fund FY 21/22		\$	250.0	
General Fund FY 22/23		\$	1,299.8	
General Fund FY 23/24		\$	819.6	
General Fund FY 24/25		\$	-	
	Apportioned	\$	44,532.0	96.0%
New Construction		\$	-	
Seismic Repair		\$	-	
Modernization		\$	-	
Hardship		\$	-	
Class Size Reduction		\$	-	
cos		\$	-	
CTE		\$	-	
HPI		\$	-	
ORG		\$	-	
Charter		\$	296.2	
Joint Use		\$ \$	-	
General Fund FY 21/22		\$	-	
General Fund FY 22/23		\$	_	
General Fund FY 23/24		\$	_	
General Fund FY 24/25		Š	_	
Unfunde	d Approvals	\$	296.2	0.6%
New Construction		\$	1.7	
Seismic Repair		\$	-	
Modernization		\$	2.3	
		\$	-	
Hardship				
		\$		
Class Size Reduction		\$	-	
Class Size Reduction COS		\$ \$ \$	- - 7.5	
Class Size Reduction COS CTE		\$ \$ \$	- - 7.5 -	
Hardship Class Size Reduction COS CTE HPI ORG		\$ \$ \$	- 7.5 - 6.3	
Class Size Reduction COS CTE HPI ORG		\$ \$ \$ \$	- 1	
Class Size Reduction COS CTE HPI ORG Charter		\$ \$ \$ \$ \$ \$	- 6.3	
Class Size Reduction COS CTE HPI ORG Charter Joint Use		\$ \$ \$ \$ \$ \$ \$ \$	- 6.3	
Class Size Reduction COS CTE HPI ORG Charter Joint Use General Fund FY 21/22		\$ \$ \$ \$ \$ \$ \$	6.3 3.4 -	
Class Size Reduction COS CTE HPI ORG Charter Joint Use General Fund FY 21/22 General Fund FY 22/23		\$ \$ \$ \$ \$ \$ \$ \$ \$	6.3 3.4 - - 0.2	
Class Size Reduction COS CTE HPI ORG Charter Joint Use General Fund FY 21/22 General Fund FY 22/23 General Fund FY 23/24		\$ \$ \$ \$ \$ \$ \$	- 6.3 3.4 - - 0.2 1,140.9	
Class Size Reduction COS CTE HPI ORG Charter Joint Use General Fund FY 21/22	nd Authority	\$ \$ \$ \$ \$ \$ \$ \$ \$ \$ \$	6.3 3.4 - - 0.2	3,3%

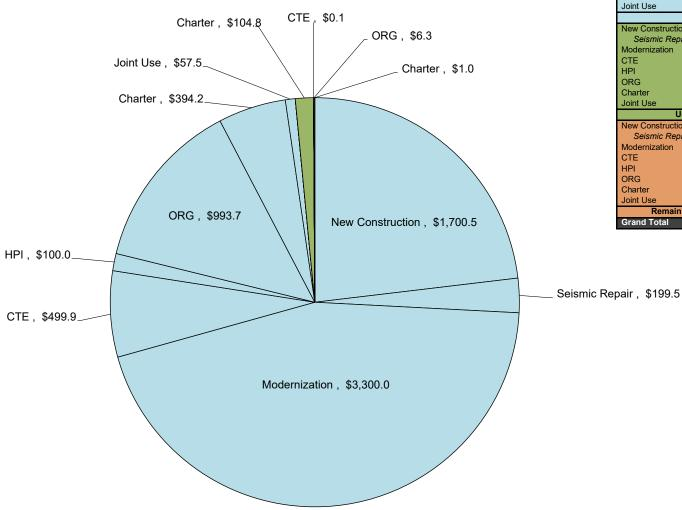
<sup>\*</sup>Includes Energy Efficiency, Small High Schools, Seismic Repair, and the transfer of Critically Overcrowded School Facilities Program Funds to New Construction (\$700 million and \$68.1 million from Prop. 47; \$268.8 million, \$318.3 million, \$225 million, \$211.7 million, \$145 million, and \$30.4 million from Prop. 55). Also, Prop 55 includes \$5.8 million from the Lease Purchase Program on October 6, 2010.

# Proposition 51 Bond Authority - \$7.250 billion (in millions of dollars)



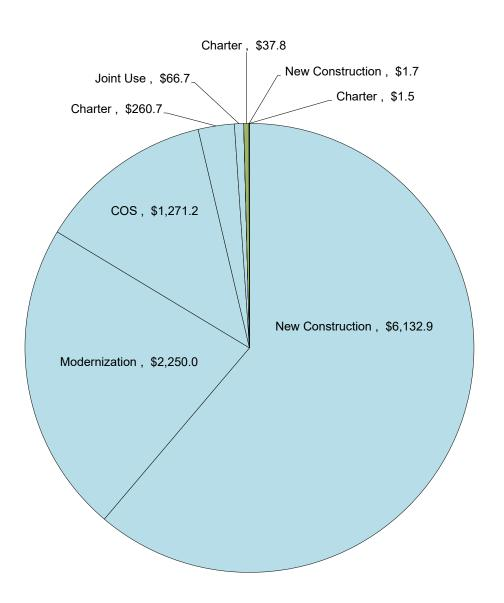
Proposition 51 To	otal	s	
New Construction	\$	3,000.0	
Modernization	\$	2,997.7	
CTE	\$	492.6	
Charter	\$	352.9	
General Fund FY 21/22	\$		
Apportioned	\$	7,093.2	97.8%
New Construction	\$	-	
Modernization	\$	-	
CTE	\$	-	
Charter	\$	146.9	
General Fund FY 21/22	\$	-	
Unfunded Approvals	\$	146.9	2.0%
New Construction	\$	-	
Modernization	\$	2.3	
CTE	\$	7.4	
Charter	\$	0.2	
General Fund FY 21/22	\$	-	
Remaining Bond Authority	\$	9.9	0.1%
Grand Total	\$	7,250	100.0%

# Proposition 1D Bond Authority - \$7.358 billion (in millions of dollars)



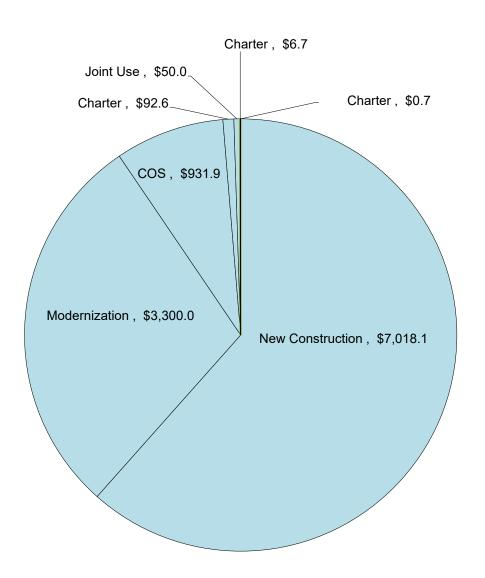
Propositi	on 1D Total	s	
New Construction	\$	1,700.5	
Seismic Repair	\$	199.5	
Modernization	\$	3,300.0	
CTE	\$ \$ \$	499.9	
HPI	\$	100.0	
ORG	\$	993.7	
Charter	\$	394.2	
Joint Use	\$	57.5	
Apportion		7,245.3	98.5%
New Construction	\$		
Seismic Repair	\$	-	
Modernization	\$	-	
CTE	\$ \$ \$ \$ \$ \$	-	
HPI	\$	-	
ORG	\$	-	
Charter		104.8	
Joint Use	\$	-	
Unfunded Appro		104.8	1.4%
New Construction	\$		
Seismic Repair	\$	-	
Modernization	\$ \$	-	
CTE	\$	0.1	
HPI	\$ \$ \$	-	
ORG	\$	6.3	
Charter	\$	1.0	
Joint Use	\$	-	
Remaining Bond Auth		7.4	0.1%
Grand Total	\$	7.358	100.0%

# Proposition 55 Bond Authority - \$10.023 billion (in millions of dollars)



B W								
Proposition 55	-							
New Construction	\$	6,132.9						
Modernization	\$	2,250.0						
COS	\$	1,271.2						
Charter	\$	260.7						
Joint Use	\$	66.7						
Apportioned	\$	9,981.5	99.6%					
New Construction	\$							
Modernization	\$	-						
cos	\$	-						
Charter	\$	37.8						
Joint Use	\$	-						
Unfunded Approvals	\$	37.8	0.4%					
New Construction	\$	1.7						
Modernization	\$	-						
COS	\$	-						
Charter	\$	1.5						
Joint Use	\$	-						
Remaining Bond Authority	\$	3.2	0.0%					
Grand Total	\$	10,023	100.0%					

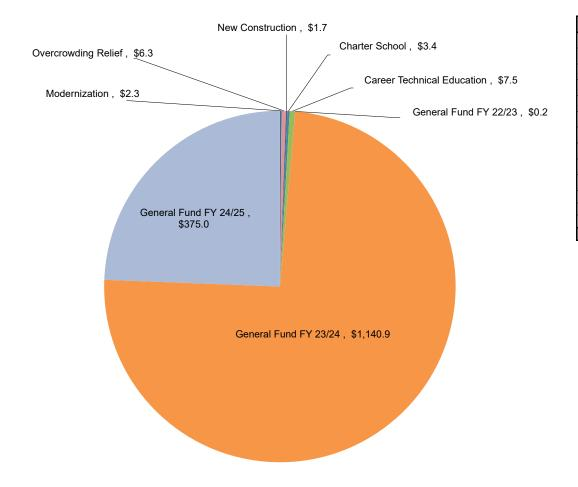
# Proposition 47 Bond Authority - \$11.400 billion (in millions of dollars)



Proposition 47	Tot	als	
New Construction	\$	7,018.1	
Modernization	\$	3,300.0	
cos	\$	931.9	
Charter	\$	92.6	
Joint Use	\$	50.0	
Apportioned	\$	11,392.6	99.9%
New Construction	\$		
Modernization	\$	-	
cos	\$	-	
Charter	\$	6.7	
Joint Use	\$	-	
Unfunded Approvals	\$	6.7	0.1%
New Construction	\$	-	
Modernization	\$	-	
cos	\$	-	
Charter	\$	0.7	
Joint Use	\$	-	
Remaining Bond Authority	\$	0.7	0.0%
Grand Total	\$	11,400	100.0%

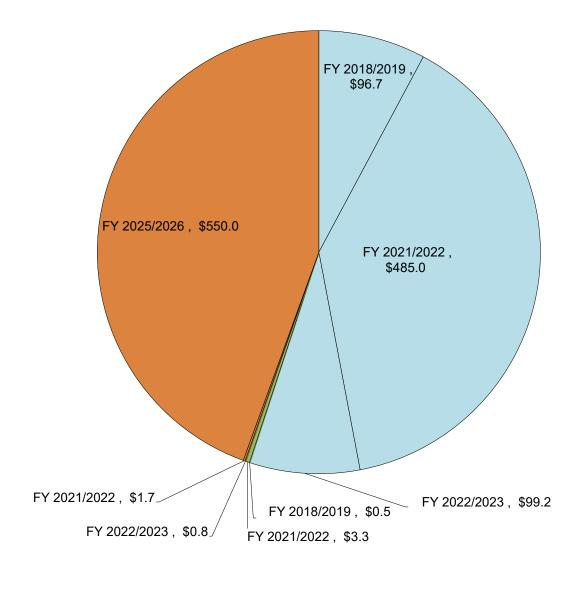
# Remaining Bond Authority - \$1,537.3 million (by program, in millions)

As of April 3, 2024 SAB



Remaining Bond Authority (in millions)							
Modernization	\$	2.3					
Overcrowding Relief	\$	6.3					
Seismic Repair	\$	-					
New Construction	\$	1.7					
Charter School	\$	3.4					
High Performance Schools	\$	-					
Critically Overcrowded Schools	\$	-					
Hardship	\$	-					
Career Technical Education	\$	7.5					
General Fund FY 21/22	\$	-					
General Fund FY 22/23	\$	0.2					
General Fund FY 23/24	\$	1,140.9					
General Fund FY 24/25	\$	375.0					
Grand Total	\$	1,537.3					

# California Preschool, Transitional and Full-Day Kindergarten Facilities Grant Program - \$1,237.2 million (in millions of dollars)

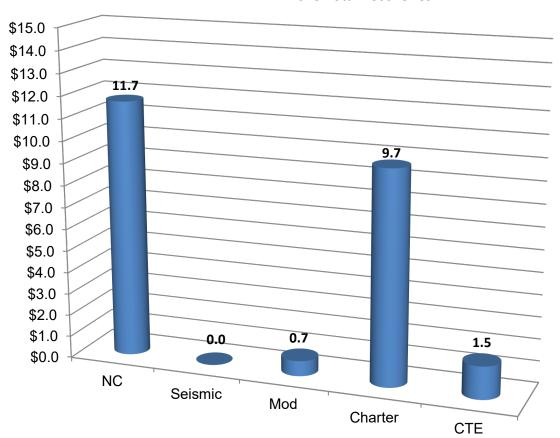


California Preschool, Transitional and Full-Day							
Kindergarten Facilities	Gra	ant Progr	am Totals				
FY 2018/2019	\$	96.7					
FY 2021/2022	\$	485.0					
FY 2022/2023	\$	99.2					
FY 2025/2026	\$	-					
Apportioned	\$	680.9	55.0%				
FY 2018/2019	\$	0.5					
FY 2021/2022	\$	3.3					
FY 2022/2023	\$	0.8					
FY 2025/2026	\$	-					
Administrative Costs	\$	4.6	0.4%				
FY 2018/2019	\$	-					
FY 2021/2022	\$	1.7					
FY 2022/2023	\$	-					
FY 2025/2026	\$	550.0					
Remaining Authority	\$	551.7	44.6%				
Grand Total	\$	1,237.2	100.0%				

### Fund Recoveries\* - 2023

(Totals represented in millions of dollars)

2023 Total Recoveries



■ 2023 Total Recoveries

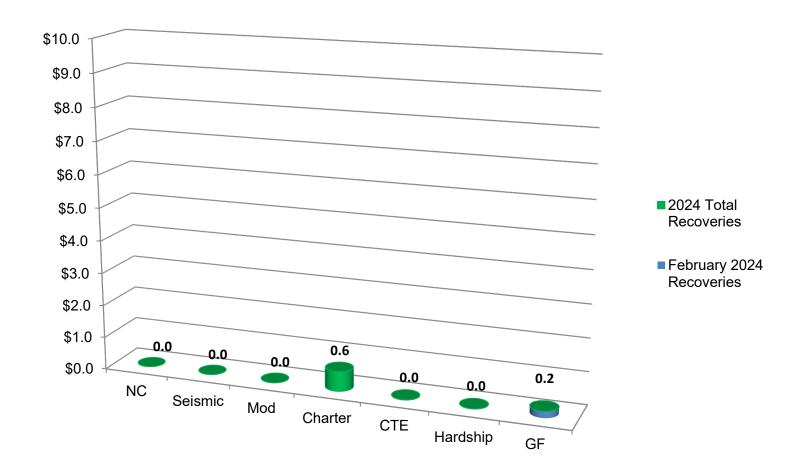
	2023 Totals**
NC	\$11,701,340
Seismic	\$48,279
Modernization	\$667,288
Charter	\$9,743,706
CTE	\$1,471,935
Total	\$23,632,548

<sup>\*</sup>Includes bond proceeds returned (authority may not be available) to the program through reductions to cost incurred, close-outs, loan repayments, rescissions, and special education local plan area transfers.

<sup>\*\* 2023</sup> Totals does not reflect any reallocation of authority. For current availability of bond authority, see Status of Funds.

### Fund Recoveries\* - as of February 28, 2024 SAB

(Chart totals represented in millions of dollars)



(Amounts below are whole dollars)

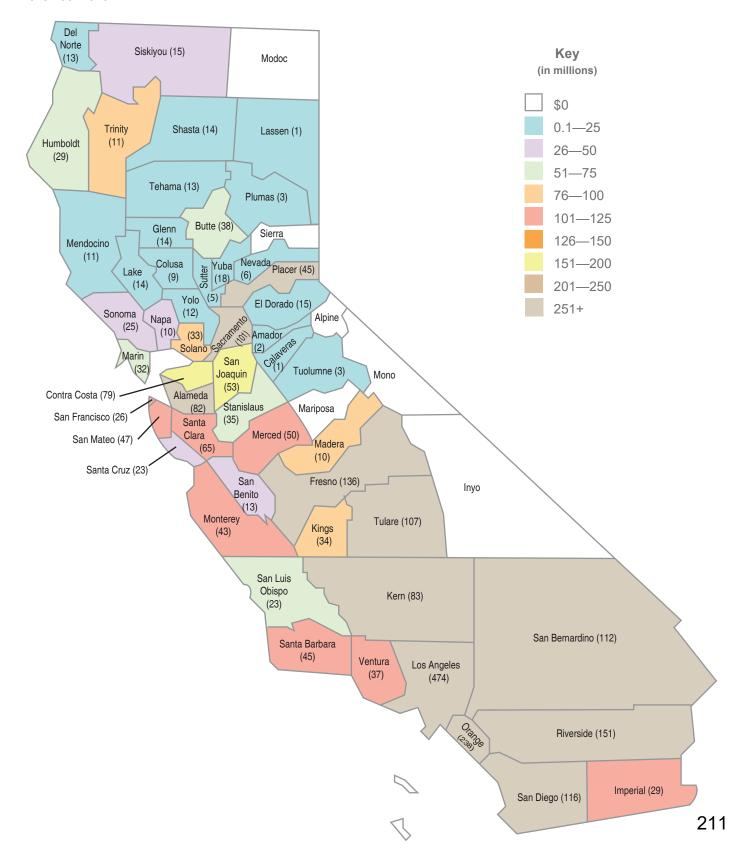
February	1A	47	55	1D	51	General	February	2024
2024						Fund	Totals	Totals**
NC	\$48,474	\$0	\$0	\$0	\$0	\$0	\$48,474	\$48,474
Seismic	\$0	\$0	\$0	\$0	\$0	\$0	\$0	\$0
Modernization	\$0	\$0	\$0	\$0	\$0	\$0	\$0	\$0
Charter	\$0	\$0	\$0	\$0	\$0	\$0	\$0	\$589,230
CTE	\$0	\$0	\$0	\$0	\$0	\$0	\$0	\$0
Hardship	\$15,463	\$0	\$0	\$0	\$0	\$0	\$15,463	\$15,463
General Fund	\$0	\$0	\$0	\$0	\$0	\$216,723	\$216,723	\$216,723
Total							\$280,660	\$869,890

<sup>\*</sup>Includes bond proceeds returned (authority may not be available) to the program through reductions to cost incurred, close-outs, loan repayments, rescissions, and special education local plan area transfers.

<sup>\*\* 2024</sup> Totals does not reflect any reallocation of authority. For current availability of bond authority, see Status of Funds.

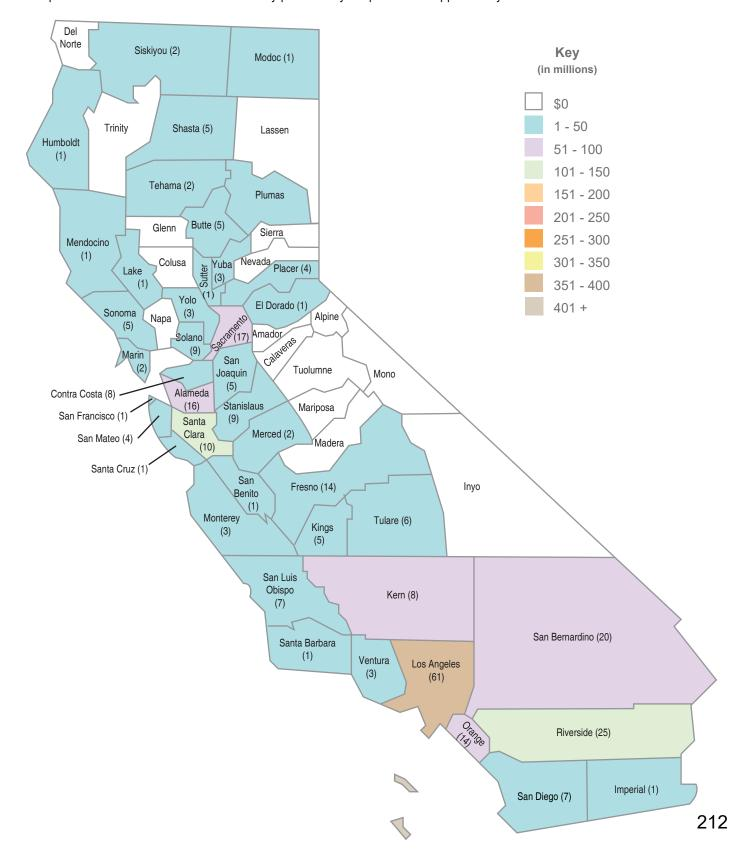
# School Facility Program Proposition 51 Apportionments by County

The graphic below displays the amount Apportioned (\$8.10 billion) for 2,605 School Facility Program projects from 491 school districts as of February 29, 2024. The data includes only bond authority provided by Proposition 51 approved by voters in November 2016.



# School Facility Program Proposition 51 Current Workload by County

The graphic below displays the Office of Public School Construction's Workload List for New Construction and Modernization (\$1.38 billion) for 290 School Facility Program projects from 132 school districts as of February 29, 2024. The projects are anticipated to be allocated from bond authority provided by Proposition 51 approved by voters in November 2016.



### Proposition 51 and General Fund Distribution As of 2/29/2024

	Арр	oortioned	Uı	nfunded	Workload List		
County	Project Count	Dollar Amount	Project Count	Dollar Amount	Project Count	Dollar Amount	
Alameda	83	\$ 334,828,439.51	0	\$ -	15	\$ 51,324,777.80	
Alpine	0	\$ -	0	\$ -	0	\$ -	
Amador	2	\$ 5,892,241.00	0	\$ -	0	\$ -	
Butte	38	\$ 78,105,680.20	0	\$ -	5	\$ 16,009,747.00	
Calaveras	1	\$ 1,221,410.00	0	\$ -	0	\$ -	
Colusa	9	\$ 15,560,906.33	0	\$ -	0	\$ -	
Contra Costa	79	\$ 188,202,434.12	0	\$ -	8	\$ 35,483,149.00	
Del Norte	13	\$ 6,145,589.60	0	\$ -	0	\$ -	
El Dorado	15	\$ 25,631,328.00	0	\$ -	1	\$ 436,875.00	
Fresno	136	\$ 374,766,513.10	0	\$ -	13	\$ 19,237,214.00	
Glenn	14	\$ 32,734,502.00	0	\$ -	0	\$ -	
Humboldt	29	\$ 62,055,889.09	0	\$ -	1	\$ 28,054,194.00	
Imperial	29	\$ 109,247,412.14	0	\$ -	1	\$ 1,465,576.00	
Inyo	0	\$ -	0	\$ -	0	\$ -	
Kern	83	\$ 329,643,072.90	0	\$ -	8	\$ 97,930,380.41	
Kings	34	\$ 93,047,634.79	0	\$ -	5	\$ 26,268,892.00	
Lake	14	\$ 21,700,405.00	0	\$ -	1	\$ 966,364.80	
Lassen	1	\$ 38,056.00	0	\$ -	0	\$ -	
Los Angeles	474	\$ 1,365,049,749.77	0	\$ -	61	\$ 349,618,100.40	
Madera	10	\$ 97,380,173.77	0	\$ -	0	\$ -	
Marin	32	\$ 56,307,366.00	0	\$ -	2	\$ 1,424,560.00	
Mariposa	0	\$ -	0	\$ -	0	\$ -	
Mendocino	11	\$ 9,658,928.63	0	\$ -	1	\$ 1,822,028.00	
Merced	50	\$ 105,958,728.36	0	\$ -	2	\$ 4,758,165.00	
Modoc	0	\$ -	0	\$ -	1	\$ 154,968.33	
Mono	0	\$ -	0	\$ -	0	\$ -	
Monterey	43	\$ 101,776,395.74	0	\$ -	3	\$ 6,490,621.33	
Napa	10	\$ 31,808,742.78	0	\$ -	0	\$ -	
Nevada	6	\$ 15,881,076.33	0	\$ -	0	\$ -	
Orange	238	\$ 898,636,970.42	0	\$ -	14	\$ 90,782,374.00	
Placer	45	\$ 264,427,481.45	0	\$ -	4	\$ 25,219,063.00	
Plumas	3	\$ 5,307,924.00	0	\$ -	0	\$ -	
Riverside	151	\$ 693,267,499.83	0	\$ -	25	\$ 123,660,760.69	
Sacramento	101	\$ 352,688,088.67	0	\$ -	17	\$ 55,208,440.00	
San Benito	13	\$ 45,251,691.57	0	\$ -	1	\$ 16,259,235.46	
San Bernardino	112	\$ 342,253,619.75	0	\$ -	20	\$ 93,437,212.67	
San Diego	116	\$ 443,970,645.52	0	\$ -	7	\$ 41,411,582.93	
San Francisco	26	\$ 113,061,096.11	0	\$ -	1	\$ 5,087,190.00	
San Joaquin	53	\$ 195,788,377.22	0	\$ -	5	\$ 42,476,827.00	
San Luis Obispo	23	\$ 58,597,344.32	0	\$ -	7	\$ 12,563,874.00	
San Mateo	47	\$ 124,179,484.77	0	\$ -	4	\$ 3,936,505.80	
Santa Barbara	45	\$ 111,673,550.21	0	\$ -	1	\$ 1,300,038.00	
Santa Clara	65	\$ 129,732,883.41	0	\$ -	10	\$ 103,058,311.62	
Santa Cruz	23	\$ 31,590,126.33	0	\$ -	1	\$ 1,097,306.00	
Shasta	14	\$ 16,597,968.66	0	\$ -	5	\$ 5,925,494.20	
Sierra	0	\$ -	0	\$ -	0	\$ -	
Siskiyou	15	\$ 34,064,988.83	0	\$ -	2	\$ 2,890,040.00	
Solano	33	\$ 77,848,309.00	0	\$ -	5	\$ 21,587,245.20	
Sonoma	25	\$ 30,667,318.15	0	\$ -	5	\$ 18,422,541.00	
Stanislaus	35	\$ 66,351,062.45	0	\$ -	9	\$ 17,202,326.33	
Sutter	5	\$ 6,965,413.00	0	\$ -	1	\$ 3,264,810.00	
Tehama	13	\$ 25,212,542.29	0	\$ -	2	\$ 2,859,616.60	
Trinity	11	\$ 89,535,642.59	0	\$ -	0	\$ -	
Tulare	107	\$ 329,998,693.29	0	\$ -	6	\$ 23,370,531.20	
Tuolumne	3	\$ 6,366,544.00	0	\$ -	0	\$ -	
Ventura	37	\$ 107,102,044.00	0	\$ -	3	\$ 13,396,327.00	
Yolo	12	\$ 22,820,696.00	0	\$ -	3	\$ 10,430,558.00	
Yuba	18	\$ 12,304,106.67	0	\$ -	4	\$ 3,183,069.00	
	10	7 22,304,200.07	· · · · · ·	I *		7 3,103,003.00	
Total	2,605	\$ 8,098,904,787.67	0	\$ -	290	\$ 1,379,476,892.77	
· Utui	_,003	+ 0,030,304,707.07		I *		+ 1,5,5,4,0,052.77	

### School Facility Program Bond Authority from Proposition 51 and General Fund

(in millions of dollars, as of February 29, 2024)

### **New Construction**

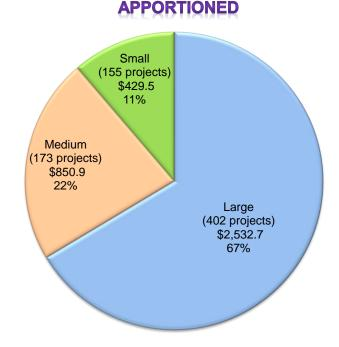
### Legend

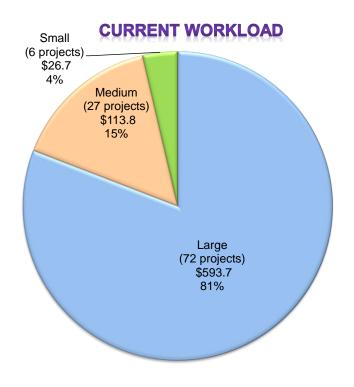
Small School Districts – ADA < 2,500 pupils

Medium School Districts – ADA > 2,500 pupils < 10,000 pupils

### Large School Districts – ADA > 10,000 pupils

District Size (based on 2022/23 Enrollment) (# of projects) (in millions)





### School Facility Program Bond Authority from Proposition 51 and General Fund

(in millions of dollars, as of February 29, 2024)

### **Modernization**

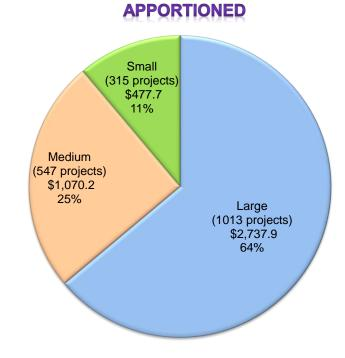
### Legend

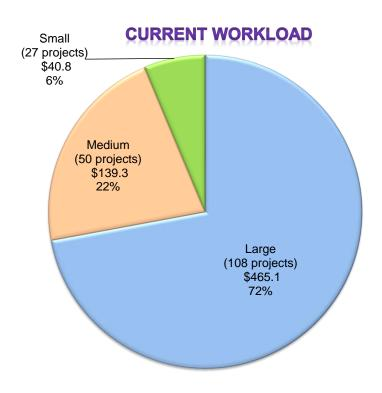
Small School Districts – ADA < 2,500 pupils

Medium School Districts – ADA > 2,500 pupils < 10,000 pupils

Large School Districts - ADA > 10,000 pupils

District Size (based on 2022/23 Enrollment) (# of projects) (in millions)





### Unique School Districts (USD) Receiving Proposition 51 and General Fund Funds

(As of February 29, 2024)

### **New Construction**

### **Modernization**

2022/23 Enrollment	School Districts Statewide			
	#	%	Enrollment	
Small – ADA < 2,500 pupils	581	57%	412,361	
Medium - ADA > 2,500 pupils < 10,000 pupils	275	27%	1,435,750	
Large - ADA > 10,000 pupils	162	16%	4,004,433	
	1,018	100%	5,852,544	

2022/23 Enrollment	School Districts Statewide		
	#	%	Enrollment
Small – ADA < 2,500 pupils	581	57%	412,361
Medium – ADA > 2,500 pupils < 10,000 pupils	275	27%	1,435,750
Large - ADA > 10,000 pupils	162	16%	4,004,433
	1,018	100%	5,852,544

Apportioned									
# of USD	Enrollment		\$ Amount	By Size*	Size vs. All**	Students***			
87	82,265	\$	429,516,611	32.5%	8.5%	1.4%			
88	477,871	\$	850,921,717	32.8%	8.6%	8.2%			
93	2,610,949	\$	2,532,675,944	34.7%	9.1%	44.6%			
268	3,171,085	\$	3,813,114,272	100.0%	26.3%	54.2%			

Apportioned									
# of USD	Enrollment		\$ Amount	By Size*	Size vs. All**	Students***			
169	158,471	\$	477,740,997	40.0%	16.6%	2.7%			
139	741,754	\$	1,070,179,823	32.9%	13.7%	12.7%			
115	3,284,570	\$	2,737,869,696	27.2%	11.3%	56.1%			
423	4,184,795	\$	4,285,790,516	100.0%	41.6%	71.5%			

Workload								
# of USD	Enrollment		\$ Amount	By Size*	Size vs. All**	Students***		
5	4,313	\$	26,735,695	8.3%	0.5%	0.1%		
19	121,398	\$	113,810,252	31.7%	1.9%	2.1%		
36	1,395,184	\$	593,715,615	60.0%	3.5%	23.8%		
60	1,520,895	\$	734,261,562	100.0%	5.9%	26.0%		

Workload						
# of USD	Enrollment		\$ Amount	By Size*	Size vs. All**	Students***
22	14,637	\$	40,827,907	23.2%	2.2%	0.3%
28	150,494	\$	139,275,696	29.5%	2.8%	2.6%
45	1,831,916	\$	465,111,728	47.4%	4.4%	31.3%
95	1,997,047	\$	645,215,331	100.0%	9.3%	34.1%

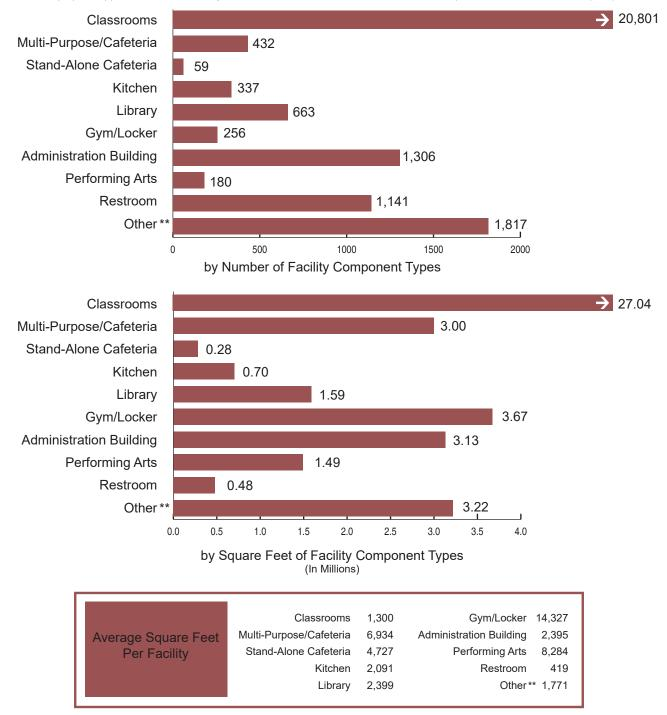
<sup>\*</sup>Percentage of funding to small, medium or large school districts

<sup>\*\*</sup> Percentage of funding to small, medium, and large school district vs. all school districts statewide

<sup>\*\*\*</sup>Percentage of students statewide

# School Facility Program Propositions 47, 55, 1D, 51 and General Fund New Construction Projects Built Project Information Worksheet As of December 31, 2023

The graphics below detail the number of facility components types constructed, including square footages for 1,595 School Facility Program new construction projects apportioned from January 2008 to December 31, 2023 and for which a Project Information Worksheet (PIW) was submitted.\*



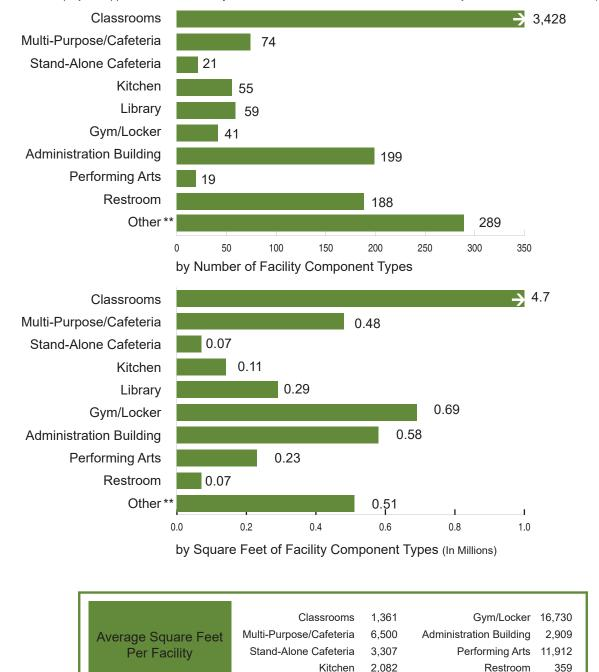
<sup>\*</sup> The submittal of a PIW is required at three times for a new construction project: 1) the full grant fund release; 2) the first annual expenditure report (one year following the fund release); and 3) the final expenditure report (when the project is deemed complete). This graphic does not include any apportioned project for which a fund release was not submitted when the data was compiled. The data includes the state apportionment, district match, any additional district funding, and excludes site acquisition amounts.

<sup>\*\*</sup> Other includes (but is not limited to) facilities such as staff rooms, conference rooms, and resource rooms.

### School Facility Program Proposition 47 New Construction Projects Built

Project Information Worksheet As of December 31, 2023

The graphics below detail the number of facility components types constructed, including square footages for 209 School Facility Program new construction projects apportioned from January 2008 to December 31, 2023 and for which a Project Information Worksheet (PIW) was submitted\*.



Library

4,861

Other\*\* 1,764

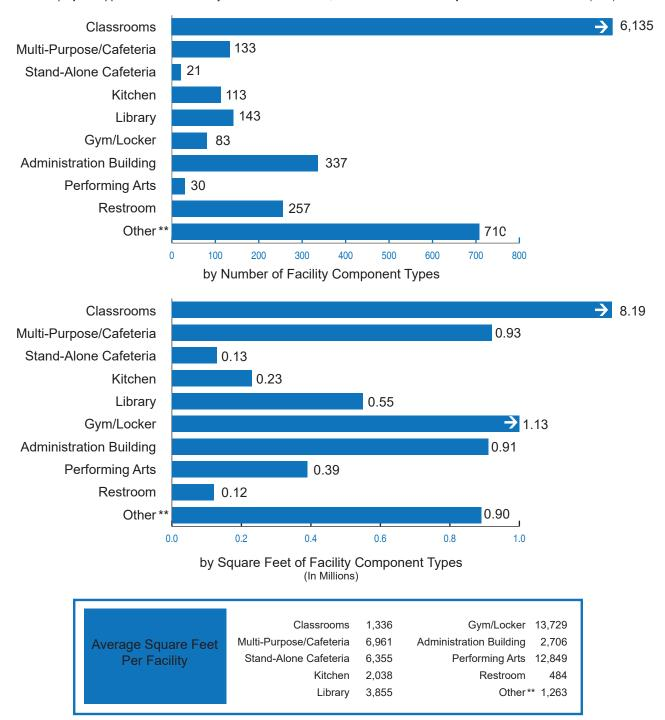
<sup>\*</sup> The submittal of a PIW is required at three times for a new construction project: 1) the full grant fund release; 2) the first annual expenditure report (one year following the fund release); and 3) the final expenditure report (when the project is deemed complete). This graphic does not include any apportioned project for which a fund release was not submitted when the data was compiled. The data includes the state apportionment, district match, any additional district funding, and excludes site acquisition amounts.

<sup>\*\*</sup> Other includes (but is not limited to) facilities such as staff rooms, conference rooms, and resource rooms.

## School Facility Program Proposition 55 New Construction Projects Built

Project Information Worksheet As of December 31, 2023

The graphics below detail the number of facility components types constructed, including square footages for 367 School Facility Program new construction projects apportioned from January 2008 to December 31, 2023 and for which a Project Information Worksheet (PIW) was submitted\*.



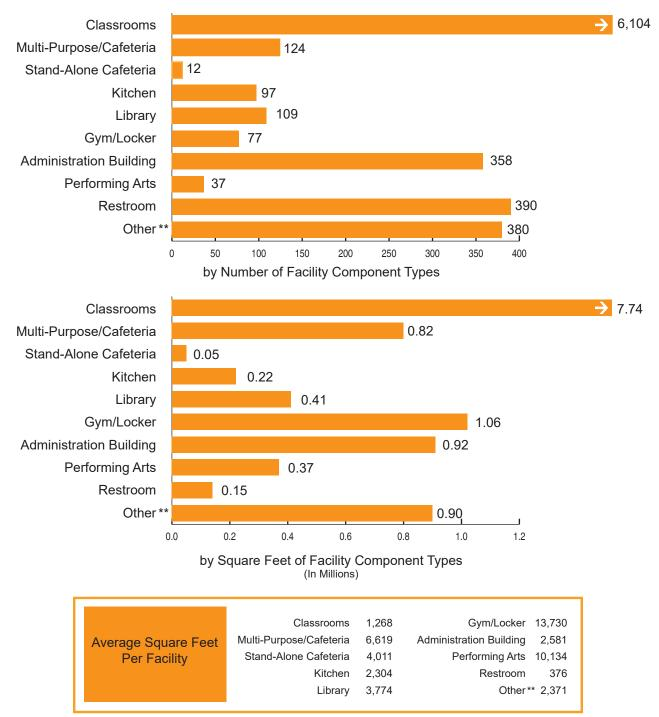
<sup>\*</sup> The submittal of a PIW is required at three times for a new construction project: 1) the full grant fund release; 2) the first annual expenditure report (one year following the fund release); and 3) the final expenditure report (when the project is deemed complete). This graphic does not include any apportioned project for which a fund release was not submitted when the data was compiled. The data includes the state apportionment, district match, any additional district funding, and excludes site acquisition amounts.

<sup>\*\*</sup> Other includes (but is not limited to) facilities such as staff rooms, conference rooms, and resource rooms.

### School Facility Program Proposition 1D New Construction Projects Built

Project Information Worksheet As of December 31, 2023

The graphics below detail the number of facility components types constructed, including square footages for 440 School Facility Program new construction projects apportioned from January 2008 to December 31, 2023 and for which a Project Information Worksheet (PIW) was submitted\*.



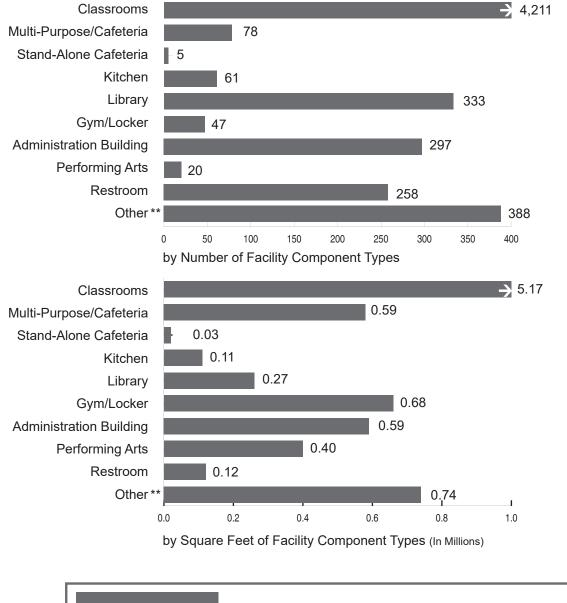
<sup>\*</sup> The submittal of a PIW is required at three times for a new construction project: 1) the full grant fund release; 2) the first annual expenditure report (one year following the fund release); and 3) the final expenditure report (when the project is deemed complete). This graphic does not include any apportioned project for which a fund release was not submitted when the data was compiled. The data includes the state apportionment, district match, any additional district funding, and excludes site acquisition amounts.

<sup>\*\*</sup> Other includes (but is not limited to) facilities such as staff rooms, conference rooms, and resource rooms.

### School Facility Program Proposition 51 New Construction Projects Built

Project Information Worksheet As of December 31, 2023

The graphics below detail the number of facility components types constructed, including square footages for 316 School Facility Program new construction projects apportioned from September 2017 to December 31, 2023 and for which a Project Information Worksheet (PIW) was submitted\*.



Average Square Feet Per Facility	Classrooms Multi-Purpose/Cafeteria Stand-Alone Cafeteria	1,228 7,588 5,569	Gym/Locker 14,379 Administration Building 1,999 Performing Arts 19,882
,	Kitchen	1,858	Restroom 468
	Library	803	Other** 1,920

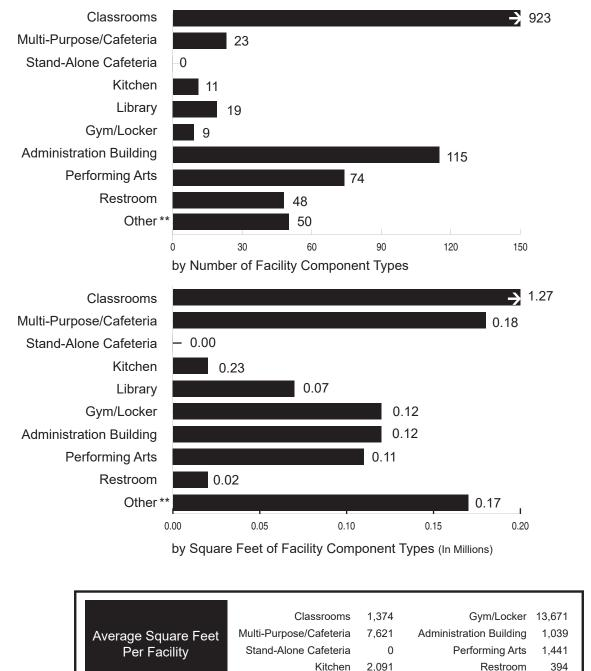
<sup>\*</sup> The submittal of a PIW is required at three times for a new construction project: 1) the full grant fund release; 2) the first annual expenditure report (one year following the fund release); and 3) the final expenditure report (when the project is deemed complete). This graphic does not include any apportioned project for which a fund release was not submitted when the data was compiled. The data includes the state apportionment, district match, any additional district funding, and excludes site acquisition amounts.

<sup>\*\*</sup> Other includes (but is not limited to) facilities such as staff rooms, conference rooms, and resource rooms.

# School Facility Program General Fund New Construction Projects Built

Project Information Worksheet As of December 31, 2023

The graphics below detail the number of facility components types constructed, including square footages for 99 School Facility Program new construction projects apportioned from January 2008 to December 31, 2023 and for which a Project Information Worksheet (PIW) was submitted\*.



Library

3,898

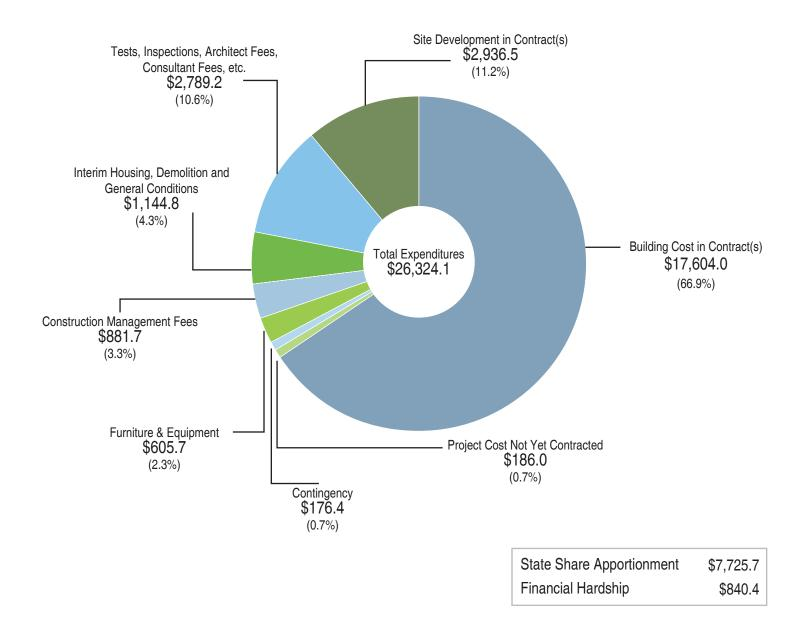
Other\*\* 3,316

<sup>\*</sup> The submittal of a PIW is required at three times for a new construction project: 1) the full grant fund release; 2) the first annual expenditure report (one year following the fund release); and 3) the final expenditure report (when the project is deemed complete). This graphic does not include any apportioned project for which a fund release was not submitted when the data was compiled. The data includes the state apportionment, district match, any additional district funding, and excludes site acquisition amounts.

<sup>\*\*</sup> Other includes (but is not limited to) facilities such as staff rooms, conference rooms, and resource rooms.

# School Facility Program Project Information Worksheet Expenditures: State and Local Contributions (in millions)

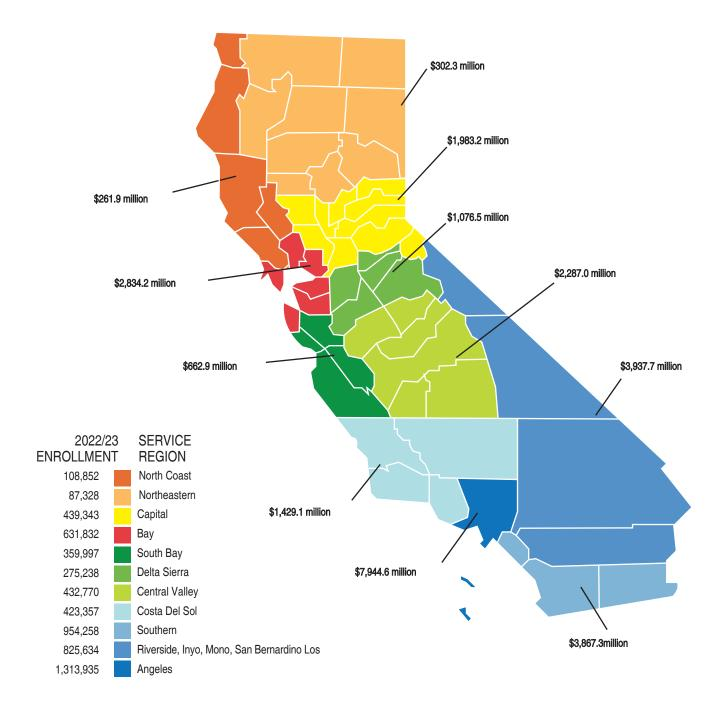
The chart below uses data from 1,594 new construction projects apportioned from January 2008 through December 31, 2023, that were required to submit a Project Information Worksheet (PIW) at the time this data was compiled.\* The data includes the state funding, required district match, and any additional district funding.



<sup>\*</sup> The submittal of a PIW is required at three times for a new construction project: 1) the full grant fund release; 2) the first annual expenditure report (one year following the fund release); and 3) the final expenditure report (when the project is deemed complete). This graphic does not include any apportioned project for which a fund release was not submitted when the data was compiled. The 1,594 projects include 209 financial hardship apportionments at the final adjusted grant funding stage.

# School Facility Program Gross Construction Expenditures by School Facility Program Service Region

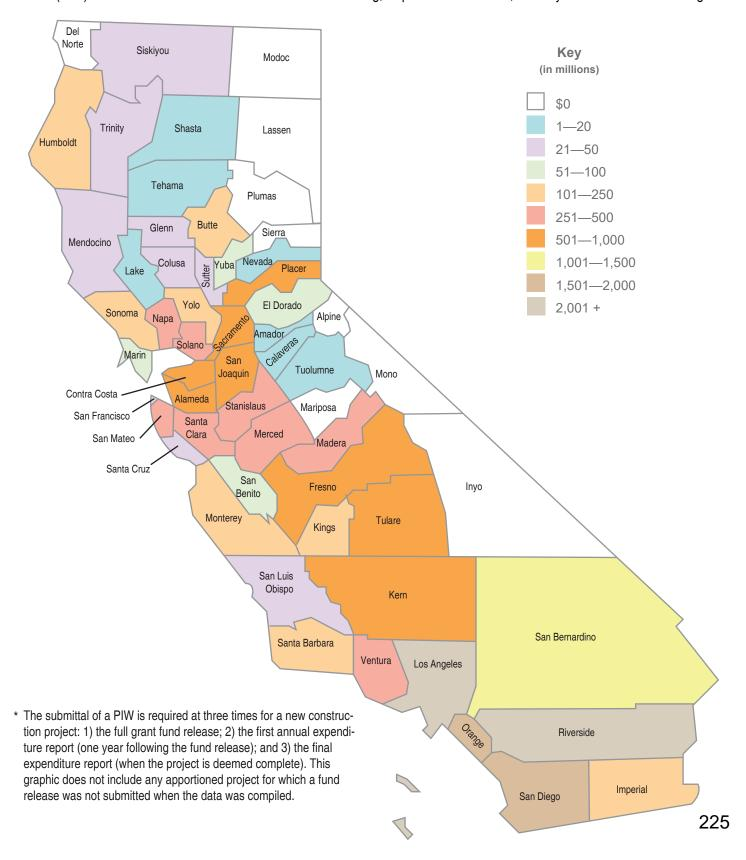
The graphic below displays the gross construction expenditures (\$26,586.8 million) for 1,594 School Facility Program new construction projects apportioned from January 2008 through December 31, 2023 and for which a Project Information Worksheet (PIW) was submitted.\* The data includes the state funding, required district match, and any additional district funding.



<sup>\*</sup>The submittal of a PIW is required at three times for a new construction project: 1) the full grant fund release; 2) the first annual expenditure report (one year following the fund release); and 3) the final expenditure report (when the project is deemed complete). This graphic does not include any apportioned project for which a fund release was not submitted when the data was compiled.

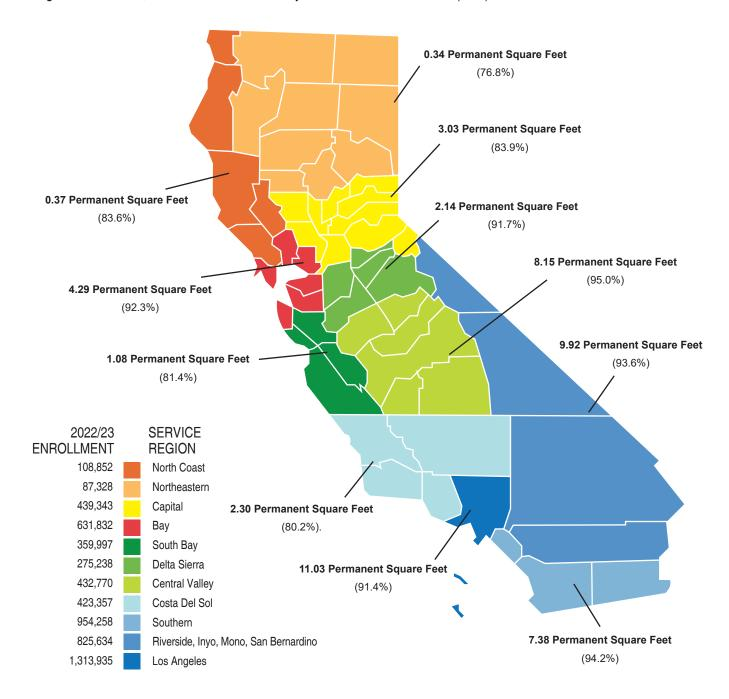
# School Facility Program Gross Construction Expenditures by County

The graphic below displays the gross construction expenditures (\$26,586.8 million) for 1,594 School Facility Program new construction projects apportioned from January 2008 through December 31, 2023 and for which a Project Information Worksheet (PIW) was submitted.\* The data includes the state funding, required district match, and any additional district funding.



# School Facility Program Project Information Worksheet Permanent Construction by School Facility Program Service Region (in millions)

The graphic displays the permanent square footage construction versus the total square footage construction (which includes modular and portable construction) for 1,594 new construction projects apportioned from January 2008 through December 31, 2023 and for which a Project Information Worksheet (PIW) was submitted.\*

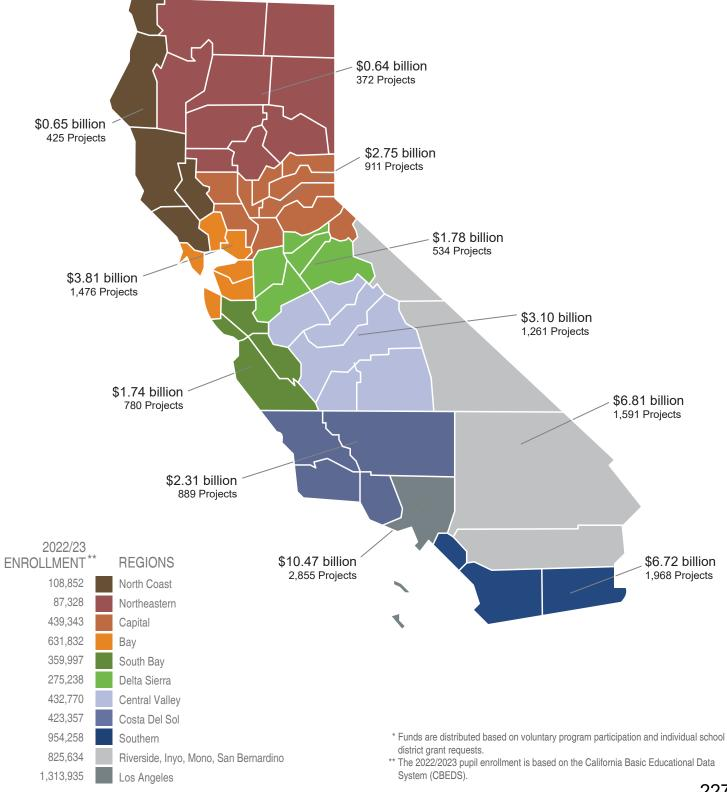


<sup>\*</sup> The submittal of a PIW is required at three times for a new construction project: 1) the full grant fund release; 2) the first annual expenditure report (one year following the fund release); and 3) the final expenditure report (when the project is deemed complete). This graphic does not include any apportioned project for which a fund release was not submitted when the data was compiled. The 1,594 projects include 209 financial hardship apportionments at the final adjusted grant funding stage.

### Funding by School Facility Program Service Region\*

### **Cumulative School Facility Program**

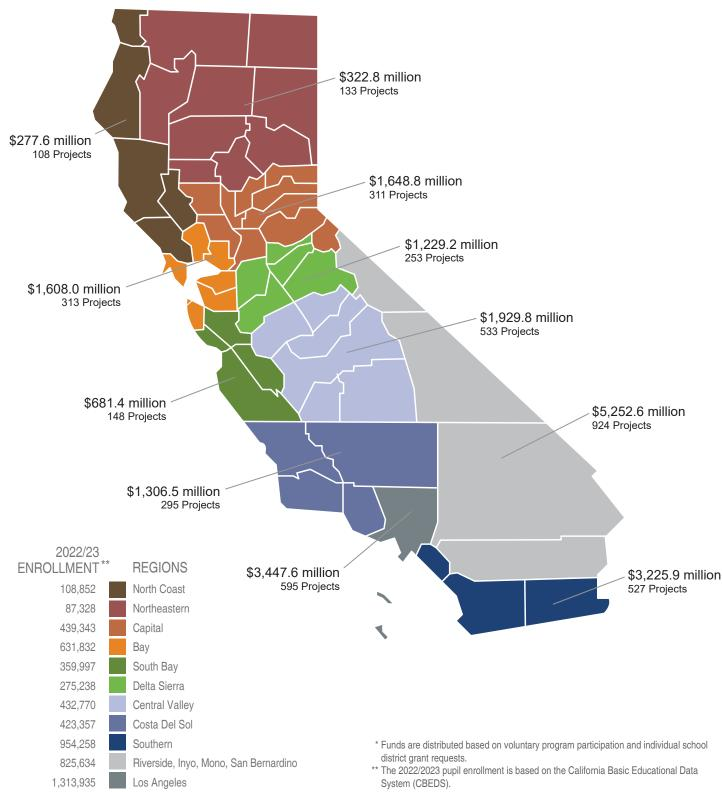
The below map illustrates the regional distribution of \$40.78 billion in school facility funding awarded by the State Allocation Board from 1998 to present. The map also shows the regional distribution of projects, classrooms and K-12 student enrollment for each region.



### Funding by School Facility Program Service Region\* As of December 31, 2023

### **New Construction Program**

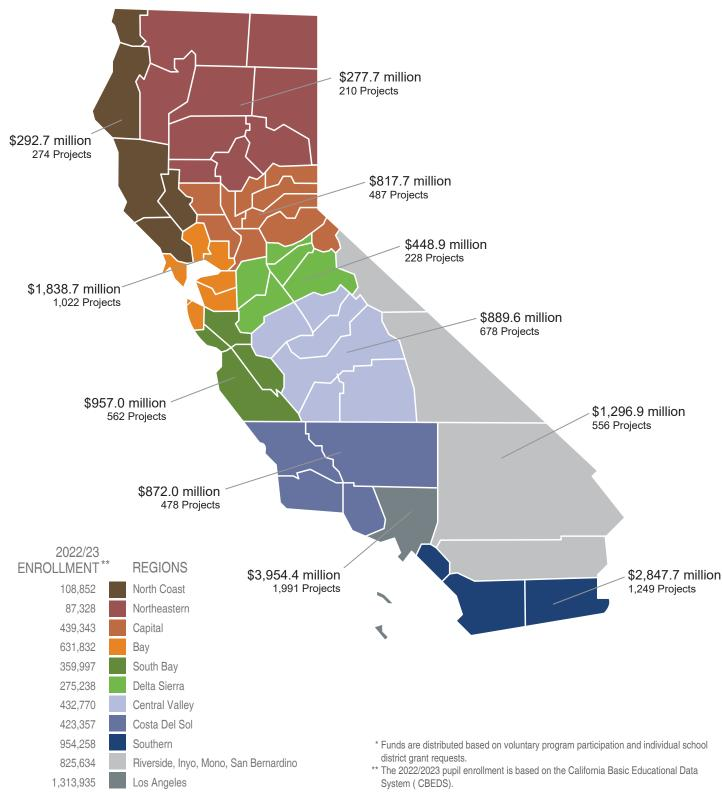
The below map illustrates the regional distribution of \$20.9 billion in New Construction school facility funding awarded by the State Allocation Board from 1998 to December 31, 2023. The map also shows the regional distribution of projects.



### Funding by School Facility Program Service Region\* As of December 31, 2023

### **Modernization Program**

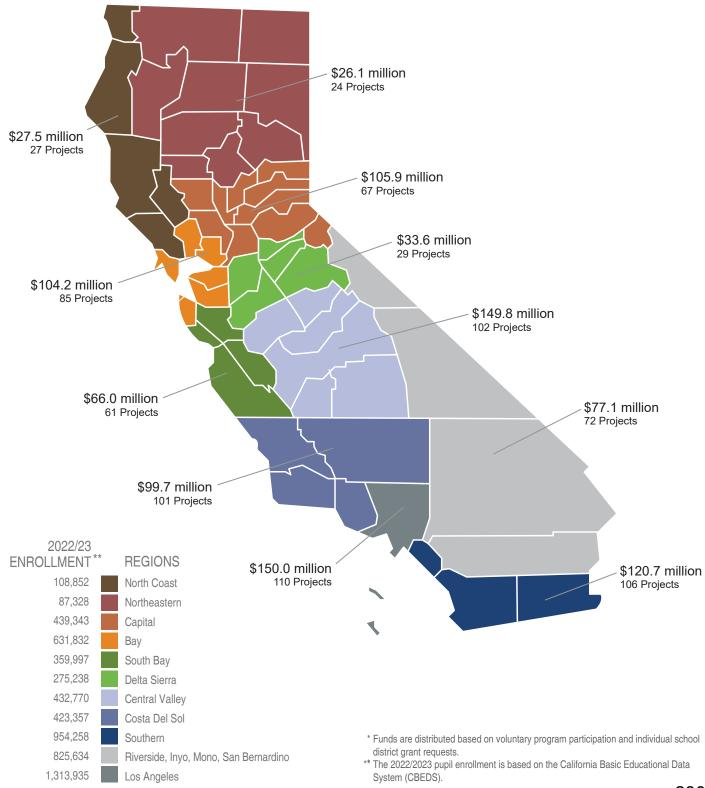
The below map illustrates the regional distribution of \$14.5 billion in Modernization school facility funding awarded by the State Allocation Board from 1998 to December 31, 2023. The map also shows the regional distribution of projects.



### Funding by School Facility Program Service Region\* As of December 31, 2023

### Career Technical Education Facilities Program

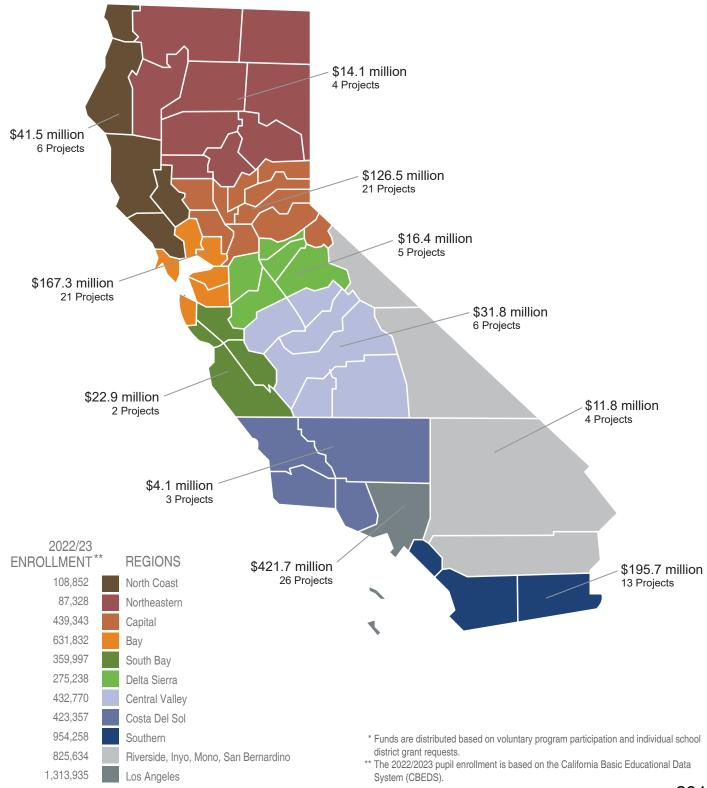
The below map illustrates the regional distribution of \$960.5 million in Career Technical Education Facilities Program school facility funding awarded by the State Allocation Board from 1998 to December 31, 2023. The map also shows the regional distribution of projects.



### Funding by School Facility Program Service Region\* As of December 31, 2023

### **Charter School Facilities Program**

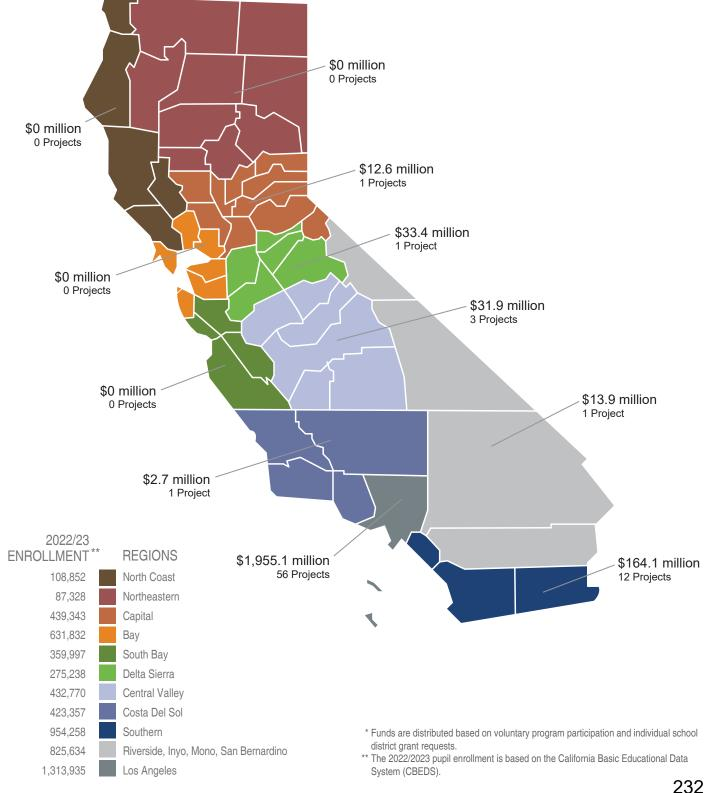
The below map illustrates the regional distribution of \$1,053.8 million in Charter School Facilities Program funding awarded by the State Allocation Board from 1998 to December 31, 2023. The map also shows the regional distribution of projects.



### Funding by School Facility Program Service Region\* As of December 31, 2023

### Critically Overcrowded Schools Program

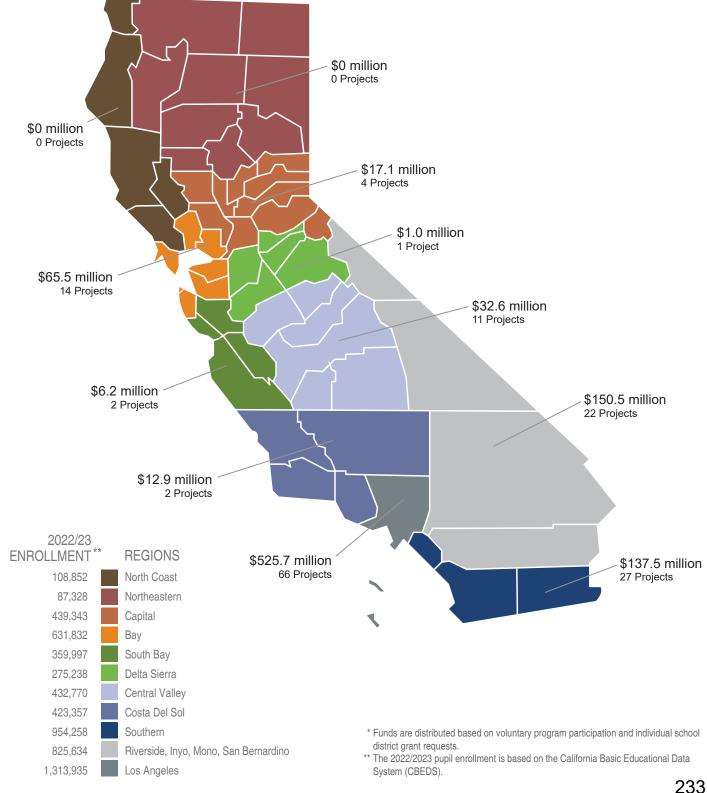
The below map illustrates the regional distribution of \$2,213.7 million in Critically Overcrowded Schools facility funding awarded by the State Allocation Board from 1998 to December 31, 2023. The map also shows the regional distribution of projects.



### Funding by School Facility Program Service Region\* As of December 31, 2023

### Overcrowding Relief Grant Program

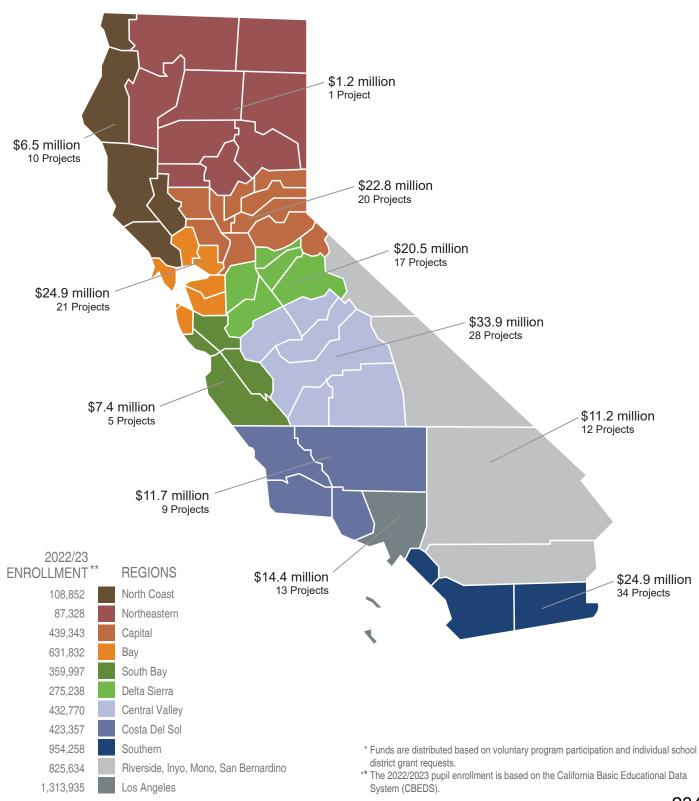
The below map illustrates the regional distribution of \$949.0 million in Overcrowding Relief Grant school facility funding awarded by the State Allocation Board from 1998 to December 31, 2023. The map also shows the regional distribution of projects.



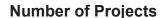
### Funding by School Facility Program Service Region\* As of December 31, 2023

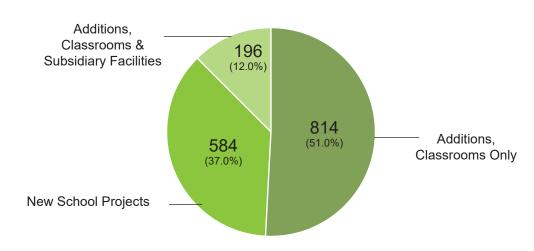
Joint-Use Program

The below map illustrates the regional distribution of \$179.4 million in Joint–Use school facility funding awarded by the State Allocation Board from 1998 to December 31, 2023. The map also shows the regional distribution of projects.

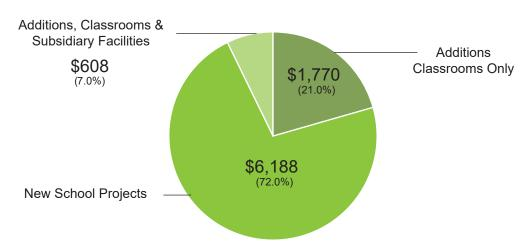


The charts below display data from 1,594 School Facility Program new construction projects apportioned from January 2008 through December 2023 and for which a Project Information Worksheet (PIW) was submitted\*. The top chart displays the number of apportioned projects by the following categories: new school, addition projects with classrooms only, and addition projects with classrooms and subsidiary facilities. The bottom chart displays the amount of state funding, \$8,566 million (excluding site acquisition) by category.





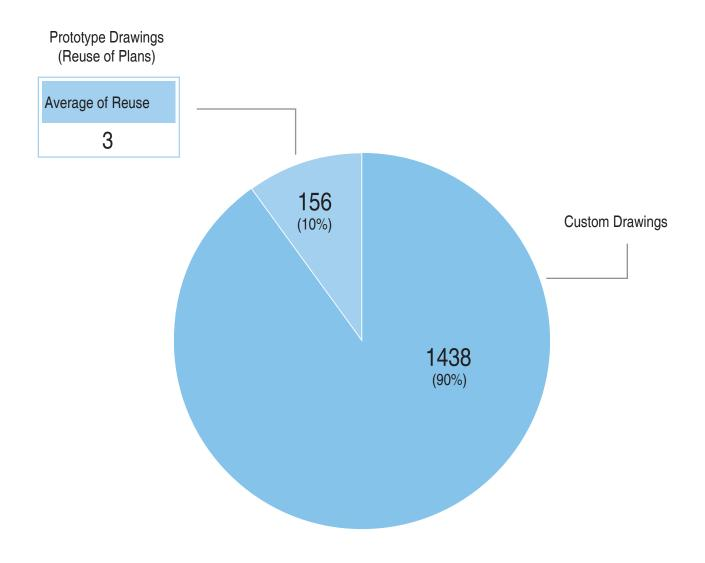
### **State Funding (in millions)**



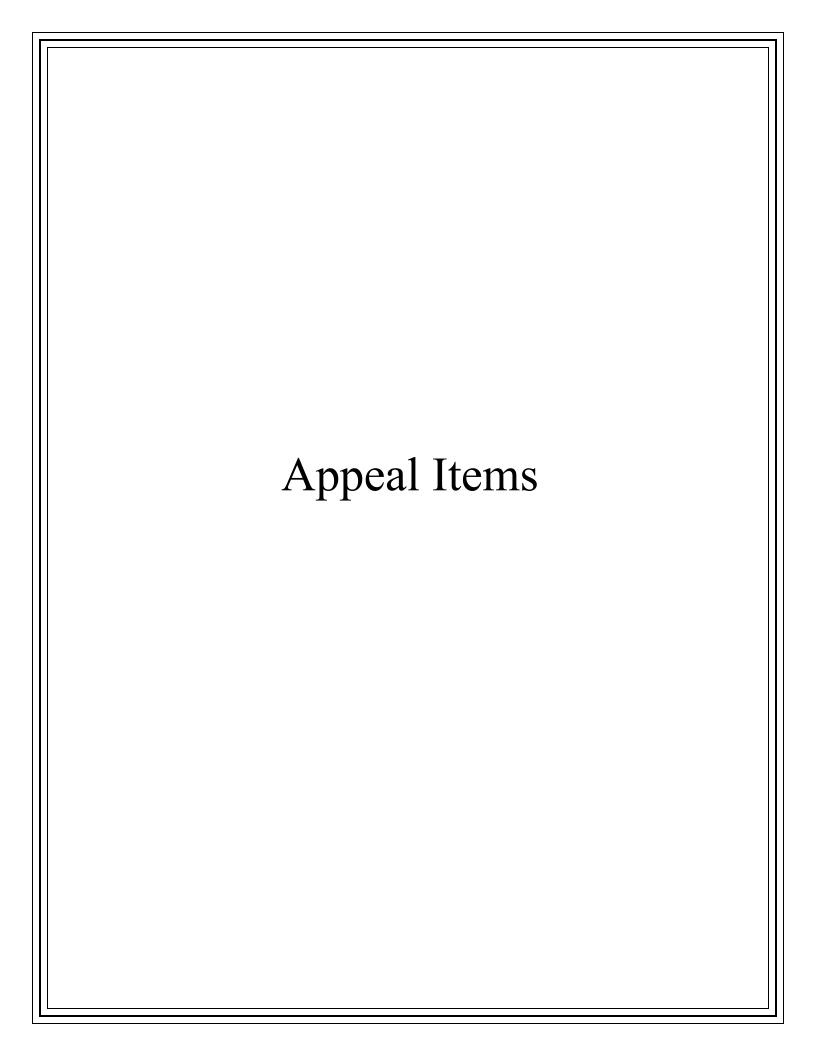
<sup>\*</sup> The submittal of a PIW is required at three times for a new construction project: 1) the full grant fund release; 2) the first annual expenditure report (one year following the fund release); and 3) the final expenditure report (when the project is deemed complete). This graphic does not include any apportioned project for which a fund release was not submitted when the data was compiled.

# School Facility Program Architectural Plans - Custom vs. Prototype Drawings

The chart below displays the number of projects utilizing custom architectural plans for 1,594 School Facility Program new construction projects apportioned from January 2008 through December 2023 and for which a Project Information Worksheet (PIW) was submitted\*.



<sup>\*</sup> The submittal of a PIW is required at three times for a new construction project: 1) the full grant fund release; 2) the first annual expenditure report (one year following the fund release); and 3) the final expenditure report (when the project is deemed complete). This graphic does not include any apportioned project for which a fund release was not submitted when the data was compiled.



### REPORT OF THE EXECUTIVE OFFICER State Allocation Board Meeting, April 3, 2024

### SCHOOL DISTRICT APPEAL REQUEST

### SCHOOL DISTRICT DATA

School District: <u>Lassen View Union Elementary</u>

Application Numbers: 50/71563-00-002 and

57/71563-00-001

Total District Enrollment: 358

County: Tehama

School Name: Lassen View Elementary

Project Grade Level: <u>K-8</u> Financial Hardship: TBD

### **PURPOSE OF REPORT**

To present the District's request for approval of Financial Hardship status based upon "other evidence of reasonable effort as approved by the State Allocation Board."

### **DESCRIPTION**

On November 17, 2023, the District submitted a *School District Appeal Request* (Form SAB 189) (Attachment A) for a Financial Hardship status request for Financial Hardship funding for their design funding requests for a New Construction project and a Modernization project at the Lassen View Elementary School site.

The Office of Public School Construction (OPSC) reviewed the request and determined the District is levying the maximum developer fee under the law, but does not meet the qualifying criteria for Financial Hardship funding for the following reasons:

- The District has long-term debt at zero percent of debt capacity, which is below the 60 percent threshold,
- The District has not passed a Proposition 39 bond measure within the last two years, and
- The District has a debt capacity of \$5,088,582, which is in excess of the \$5 million threshold.

As a result, the District is not eligible for Financial Hardship assistance under standard criteria. The District is therefore requesting consideration for Financial Hardship status based on "other evidence."

The total District matching share for the two applications is \$886,329.67. The District has \$29,134.00 available to contribute toward its projects and \$0.00 available as contribution due to expenditures. If the appeal request is approved, the total Financial Hardship grant would be \$857,195.67. If the appeal request is not approved, the District states that they would not be able to move forward with the projects.

### <u>AUTHORITY</u>

See Attachment B.

### **BACKGROUND**

### Application for Funding History

Lassen View Elementary School is an elementary school serving Kindergarten through Eighth Grade. This school is in Lassen View Union Elementary School District, which is a one-school school district located in the town of Los Molinos in Tehama County. The District currently serves a student population of 358. The District notes that the school site has a number of modernization needs, including but not limited to, an outdated fire alarm system, safety fences, aging facilities and site components.

On February 3, 2021, the District submitted a design funding request for a School Facility Program (SFP) new construction application (Application Number 50/71563-00-002) and a design funding request for a SFP modernization application (Application Number 57/71563-00-001) to OPSC. The District submitted design funding requests to obtain costs needed to develop plans and obtain required approvals from the Division of the State Architect, which is a requirement for full funding grant requests to be reviewed and approved.

### Attempts to Obtain Local Match

Since the establishment of the SFP in 1998, the District has attempted one bond initiative. This one attempt occurred on March 3, 2020 for a \$2.7 million bond that failed with 57 percent of the voters voting "no." The detailed results of the bond initiative attempted are listed below.

Election Date	Bond Amount	Yes	No	Percentage of Yes Votes Required to Pass	Passed?
March 3, 2020	\$2,700,000	42.57% (421 votes)	57.43% (568 votes)	55%	No

### STAFF ANALYSIS/STATEMENTS

#### **District's Position**

Lassen View Union Elementary School District is seeking Financial Hardship status under "other evidence." The District highlights the following points in their request for Financial Hardship under "other evidence:"

- The District's debt capacity is less than \$89,000 over the \$5 million threshold to be eligible for Financial Hardship assistance. The threshold of this eligibility criteria "is antiquated and in need of adjustment as inflation continues to increase."
- The District recently tried to obtain its local match by attempting a bond initiative in March 2020. The bond initiative failed when over 57 percent of voters voted "no."

### **STAFF ANALYSIS/STATEMENTS** (cont.)

- Proceeds from Developer Fees are minimal due to a lack of new development in the community due to county demographics. The Developer Fee funds that have been available will be depleted due to costs associated with installing new buildings.
- The District has significant facilities needs that cannot be fully addressed without state funds. The facilities needs listed include replacing an outdated fire alarm system, installing safety fences to protect the school site from traffic, improving air conditioning in the gymnasium, and modernizing aging portable and permanent buildings and school site components.

The full text of the District's appeal request is included as Attachment A.

#### Staff's Position

The District has requested consideration under the "other evidence" of reasonable effort provision in the Financial Hardship regulations, which requires Board approval. Staff is providing the following overview of the District's ability to meet the standard Financial Hardship criteria for the Board's consideration of its request and is seeking direction from the Board.

Financial Hardship Qualification and History of "Other Evidence" Appeals School districts may qualify for the Financial Hardship program by levying the maximum developer fees allowed by law and by meeting one of the four criteria outlined in regulation. The District is levying developer fees justified by their developer fee study and meets this qualifying criterion. However, the District does not meet any of the secondary criteria, as illustrated below:

Secondary Qualifying Criteria	District Status	Meets Criteria	Does Not Meet Criteria
District has successfully passed a Proposition 39 bond measure for the maximum amount allowed within two previous years	The District has not attempted a bond measure since 2020. The \$2.7 million bond attempted in 2020 failed with 57.43 percent of the voters voting "no.".		Х
Total district bonding capacity of less than \$5 million	The District's total bonding capacity is \$5,088,582, which is in excess of the \$5 million threshold set in statute.		Х
A bonded indebtedness of at least 60% of the district's total bonding capacity	The District's current bonded indebtedness is at 0%, which is below the 60% requirement in SFP regulations.		Х
Other evidence as approved by the Board	The District is currently appealing for approval under other evidence.	Under Appeal	

There have been 16 prior requests for Financial Hardship status under "other evidence" considered by the Board. There are no set criteria to qualify for Financial Hardship status under "other evidence." Each district presented unique circumstances surrounding its request. Of these requests, eight were approved as requested and three partially approved. The remaining five were not approved.

A full summary of all prior "other evidence" appeals and their outcomes is included as Attachment C.

#### District Funding Request

Based on the above criteria, OPSC has determined that the District does not meet the minimum qualifications for Financial Hardship status under the standard provisions in SFP Regulation Section 1859.81.

Because the District is appealing the decision of the initial Financial Hardship review, Staff proceeded with Phase II of the Financial Hardship review to determine the amount of local funds that would be potentially available for the project, and the amount of Financial Hardship assistance necessary should the Board grant the District's appeal.

Staff has confirmed that the District has \$29,134.00 available to contribute toward its projects and \$0.00 available as contribution due to expenditures to contribute towards the two applications. The total District's share for the new construction application and the modernization application is \$886,329.67. If the District's appeal is approved, the District would contribute \$29,134.00 towards the projects and the total Financial Hardship grant would be \$857,195.67. The projects are detailed in the table below.

Application Number	Estimated State Share	Estimated District Share	Estimated Project Cost
50/71563-00-002	\$653,233.00	\$653,233.00	\$1,306,466.00
57/71563-00-001	\$349,645.00	\$233,096.67	\$582,741.67

#### Summary

SFP Regulation Section 1859.81(c) states that "all reasonable efforts to fund its matching share of the project" must be made for a district to qualify for Financial Hardship status.

The District has a total bonding capacity of \$5,088,582, which is in excess of the \$5 million threshold set in statute. The \$5 million threshold has existed since the inception of the SFP and cannot be adjusted by the Board as it would require a statutory change. Provisions to increase the threshold and adjust it annually are currently included in the two bond bills proposed in the current Legislative session.

The District's current bonded indebtedness is at zero percent, below the 60 percent requirement of SFP Regulation Section 1859.81(c)(1). The District's low

indebtedness provides the District more flexibility in terms of utilizing long-term loan instruments in an effort to meet the District's match obligation for the two projects. However, the District does note in its appeal request that the District's entire budget for the 2023/2024 school year is approximately \$5,100,000. The District's budget may itself limit the District's ability to assume long-term debt while also maintaining its long-term financial stability.

The District has not passed a successful Proposition 39 bond within the past two years. In its appeal, the District notes that its attempt to pass a local bond in March 2020 failed with 57.43 percent of voters voting "no." The District's March 2020 effort was the District's only bond attempt since the establishment of the SFP in 1998. In its appeal, the District argues that it does not believe it is likely that the local community would pass a bond initiative due to the community's demographics and history, but that it will consider attempting another bond "if needed." By not attempting a bond initiative in three years and not currently planning on seeking one in the near future, this may not present a strong case that the District has made all reasonable efforts to obtain local funds and provide its matching share.

If the Board approves the District's request for Financial Hardship status, it may wish to consider pairing the approval with a requirement that the District attempt a bond initiative in an additional effort to fund its matching share for the future full funding grant requests. The District would use the design funding to demonstrate to the community what the bond funds would be used for and how local funds would allow the District to obtain state funding to cover a portion of the project's construction phase. This is consistent with past actions taken by the Board on previous appeals for Financial Hardship status under "other evidence" and would ensure that the District makes all reasonable efforts to fund its matching share of the project for the construction phase of the projects, as required in statute to qualify for Financial Hardship assistance.

#### Conclusion

Staff is unable to administratively approve the District's request. Typically, Staff only supports requests for Financial Hardship status under "other evidence" in unique or severe circumstances and is therefore seeking Board direction.

Consistent with past actions taken by the Board on several previous appeals seeking Financial Hardship status under "other evidence," the Board may consider approving the District's appeal request for the design funding requests only and require that the District must attempt to pass a local bond measure before the District would be approved for Financial Hardship status for future full funding requests for the projects. The ability to fund the District's future full funding requests will depend upon the availability of state funds for SFP applications.

Absent an approval of the District's appeal, the two design funding requests will have to be returned to the District due to the Financial Hardship review determination that the District did not meet at least one of the qualifying criteria in

SFP Regulation Section 1859.81(c), which is a requirement to be eligible to receive a separate apportionment for design costs.

#### **BOARD OPTIONS**

Pursuant to the Rules and Procedures of the State Allocation Board, "Staff is providing the following options for the Board's consideration. A positive vote by six members is required for the Board to take action that is an alternative to Staff's administrative action. Absent a positive vote by six members of the Board, Staff's administrative action will stand and the school district's appeal will be considered closed."

Board Option: Grant the District's appeal and approve the District's request for Financial Hardship status based on "other evidence" for two design funding requests. Approve the Apportionment for the new construction application (Application Number 50/71563-00-002), in the total amount of \$1,277,332, as shown on Attachment D1. Approve the Apportionment for the modernization application (Application Number 57/71563-00-001), in the total amount of \$582,741.67, as shown on Attachment D2.

If the Board grants the District's appeal for financial hardship based on other evidence for design funding only, Staff recommends the District be required to attempt to pass a local bond measure before the District could submit an appeal for Financial Hardship status for future full funding grant requests for the projects.

#### **BOARD ACTION**

In considering this Item, the Board granted the District's appeal and approved the District's request for Financial Hardship status based on "other evidence" for two design funding requests. An Apportionment was approved for the new construction application (Application #50/71563-00-002) in the total amount of \$1,277,332 as shown on Attachment D1. An Apportionment was approved for the modernization application (Application #57/71653-00-001) in the total amount of \$582,741.67 as shown on Attachment D2. In addition, the Board's approval included the requirement that the District must attempt to pass a local bond measure before submitting an appeal for Financial Hardship status for future construction funding for the two projects.

STATE ALLOCATION BOARD OFFICE OF PUBLIC SCHOOL CONSTRUCTION

### STATE OF CALIFORNIA SCHOOL DISTRICT APPEAL REQUEST

Page 2 of 2 SAB 189 (REV 10/09) SCHOOL DISTRICT APPLICATION NUMBER Lassen View Union Elementary 57/71563-00-001 and 50/71563-00-002 SCHOOL NAME COUNTY Lassen View Elementary Tehama DISTRICT REPRESENTATIVE E-MAIL ADDRESS Gerard Walker jwalker@lassenview.org **Purpose of Request:** Request for Financial Hardship assistance under other evidence. **Basis of Request:** \_\_\_\_\_Law (Statute) \_\_\_\_\_\_\_ Regulation 1859.81 Other (specify) \_\_\_\_\_\_

Description:

See attached Letter

SIGNATURE OF MOTHORIZED OTS YRICT REPRESENTATIVE 11/17/2023



#### Lassen View Union Elementary School District

10818 Hwy 99E Los Molinos, CA 96055 Phone (530) 527-5162 Fax (530) 527-2331

November 16, 2023

To: Mr. Daniel Flanagan; DGS Re: Financial Hardship

Dear Mr. Flanagan,

This letter is in regards to our application for Financial Hardship that you requested on October 11, 2023. We work with SchoolWorks as our consultant and in their process of filling out the application, it was determined that our bonding capacity is now over \$5,000,000. Since the capacity has reached that amount, it now disqualifies us for Modernization and New Construction unless we are able to match approximately \$1.6 million dollars.

I am requesting an appeal to this decision. While I understand that there are regulations, I also believe that small school districts like ours are going to be negatively and unfairly affected by these rules and regulations. Listed below are reasons I believe we should be able to request an appeal:

- 1. Our yearly budget to run our entire school district is under \$5,000,000.
- 2. Our Developer Fee funds will be depleted between the costs of new buildings that were just installed and new TK/K buildings that we are having built with the approval of a grant.
- 3. Our portable buildings are close to 30 years old and are in need of replacement. Without modernization, we do not have the funds to purchase and install new ones.
- 4. The school district tried to pass a Bond in 2018 and only received 37% of the vote so the measure did not pass.
- 5. Our district does not have much new construction so the amount of Developer Fee funds are extremely limited. There are no new housing projects expected at any future time in which I am aware.
- 6. The Developer Fees our district does receive are the result of a local farming business adding buildings or renovations for current homes. Again, we have almost no new construction happening within our district.
- Our district shares Developer Fee funds with the Red Bluff High School District so we receive even less money when fees are paid.
- 8. The \$5,000,000 threshold is antiquated and in need of adjustment as inflation continues to increase.

To summarize, if there is no way to appeal, our school, community, and students are going to be negatively impacted for many years to come. Some of our school buildings are 90 years old and we have many repair needs that we will never be able to afford without qualifying for modernization and new construction. I welcome the opportunity to plead our case with any person or entity in person. I strongly encourage DGS and OPSC to complete a review of our situation.

Respectfully submitted,

Jerry Walker Superintendent Lassen View Union Elementary School District



# Lassen View Union Elementary School District 10818 Hwy 99E Los Molinos, CA 96055 Phone (530) 527-5162 Fax (530) 527-2331

December 13, 2023

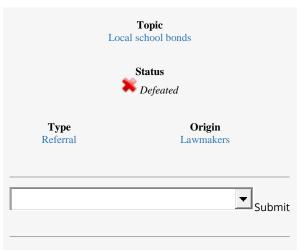
To: The Office of Public School Construction Re: Modernization and New Construction Appeal

I am writing this letter to support our appeal meeting for this Thursday, December 14, 2023. On November 9, 2023, our Net Total Assessed Value surpassed the \$5,000,000 bonding capacity at around \$5,088,000. The district is now responsible to match the lesser amount and that amount is \$1.6 million dollars. As a district, we do not have the funds to match so that makes us ineligible to receive state funding to modernize our school. This fact is going to negatively impact our school and community for many years to come. Here are the reasons we believe our appeal should be upheld:

1. Lassen View Union Elementary School District tried to pass a school bond in March of 2020 and were defeated. Our consultant was very confident we would win after his firm conducted a poll and as you can see, we were defeated easily (57% No). After the election, many of the agricultural business owners in the area told Board members that they would never support additional property taxes through a school bond. These business owners employ a large number of people in our area. I strongly believe our chance of passing a bond in our conservative and agricultural community is very low.

Lassen View Union Elementary School District, California, Measure F, Bond Issue (March 2020)





A **bond issue** was on the ballot for Lassen View Union Elementary School District voters in Tehama County, California, on March 3, 2020.<sup>[1]</sup> It was **defeated**.

A "yes" vote supported authorizing the district to issue up to \$2.7 million in bonds at an estimated tax rate of \$0.03 per \$100 in assessed value.

A "no" vote opposed authorizing the district to issue up to \$2.7 million in bonds at an estimated tax rate of \$0.03 per \$100 in assessed value.

A 55 percent supermajority vote was required for the approval of Measure F.

#### Election results

Lassen View Union Elementary School District Measure F					
Result	Votes	Percentage			
Yes	421	42.57%			
<b>≫</b> No	568	57.43%			

- 2. Red Bluff High School (2017) and Shasta College (2016), which are part of our same district boundaries but cover a much larger area than our school district alone, have passed school bonds and residents are already paying school bond fees for two districts.
- 3. Our budget for the 23/24 school year is just under \$5.1 million dollars. 81% of our funding is spent on staffing alone. We have had to increase our staffing due to the pandemic and the additional academic and emotional needs of students. I reached out to Rich DuVarney, our County Superintendent and fiscal oversight officer, for his thoughts and this was his response:

Jerry

Thanks for the conversation regarding the request from OPSC to provide a \$1.6 million dollar match for your facilities project.

Even if your district was flush with cash (which it isn't) and could afford to put up a \$1.6 million dollar match, I would be strongly opposed to spending that kind of money when your total annual budget is barely over \$5 million dollars. I don't believe any small school district should even be asked for a match of that magnitude. I know the district desperately needs those facilities. I just hope OPSC can understand that this is an impossible ask.

4. Of our 365 students, 103 are from outside of the district boundaries on an interdistrict transfer. These are non-voting members of our school community if we were to attempt another school bond. We

currently have 67 students on a waiting list to attend our school but do not have the facilities to enroll them.

- 5. Our list of projects for modernization is long.
  - a. Antiquated fire alarm- One of the first items that would need to be updated and upgraded is our fire alarm system. The estimated amount by our Architect and Engineering firm we use (Semingson A&E) is \$322,000 to upgrade when we receive modernization funding.



b. Our school is located directly on Highway 99. The speed limit at our entrance/exit is 55 miles per hour. We have had two car accident situations that could have been deadly where cars have come off the highway and onto our grass area. One car glanced off a pine tree and demolished our school sign. If this accident happened literally twenty-four hours later, our grass area would have been full of vehicles for Back-to-School Night. The second situation happened when a car was driving northbound and for reasons unknown, exited the highway onto the grass area, drove through our entrance/exit area and onto the other side of the grass area buffer between the highway and the school at 2:40pm (right between our two dismissal times of 2:15 and 3:00. If there was a car waiting to leave the school at the stop sign, it would have been t-boned by a car driving about 55 miles per hour.



The bark at the base of this pine tree was hit by a car that exited the highway, drove through our grass area about 100 yards, bounced off this tree and took out the sign next to it (that we have rebuilt obviously). If this accident were literally 24 hours later, the whole grass area would have been full of cars for Back to School Night.



This is the entrance/exit of our school onto Highway 99. If there were a car at the stop sign, it would have been t-boned at about 55 mph last spring by a car that lost control on the grass and skidded across this area.



A safety fence of some kind on the grass area near the highway would make it much safer.

Another concern with the highway so close is for our students who elope. We do not have safety fencing between our school and Highway 99 and students can easily get to the highway.

c. Air Conditioning in the Gym-We have heat and a swamp cooler in our gym. Los Molinos is located in the Sacramento Valley and temperatures during the summer months can get up to 110 degrees and most of the summer months are in the high 90's and 100's. A swamp cooler is completely ineffective when it is that hot. At the beginning and end of each school year, we have to limit our Physical Education classes due to the extreme heat outside and in the gym. With the Expanded Learning Opportunity Program funding, we are also now running a program through June and half of July. This last year, we could not use the gym in the afternoon for enrichment and exercise due to the temperature inside. Air conditioning is needed for the gym. In addition, we have a venting system that interferes with basketball and volleyball games and makes a lot of unwanted noise during our Christmas Program and Middle School graduation when the tube fills with air.



d. We have 5 portable classrooms that were placed here in the 1996-97 school year which makes them about 26 years old today. The exteriors are deteriorating and we had to jack up a building recently because the boards used to elevate the building eroded. We are also having issues with critters burrowing and getting under the portables.





e. Our gutters around the entire school need replacement and upgrade.



f. Our cafeteria refrigerator and freeze are having major safety issues. When the pad was poured in the early 1990's, it was not done well. Today, the foundation is failing. Without complete replacement, the door to the freezer is unsafe and closes automatically without propping something against it. The freezer condensation also causes the door safety to stick on the inside. Plus, the flooring inside the kitchen office has deteriorated substantially and needs replacement. The inside area of the refrigerator and freezer is also small. When we receive a shipment, both are impacted. With the shortages of certain foods, we would like to order more food when it is available but cannot due to the lack of freezer storage. When we fix the foundation, we would like to build a bigger pad for larger refrigerator and freezer room.



g. Our cafeteria-serving window is too small for our student enrollment. To be more efficient, a larger area is needed but would be a major project due to its location on a weight-bearing wall.




h. The walkway overhang in two of our wings are being destroyed by birds. Despite numerous attempts to repair and keep the birds out, they destroy the wood and nest each year. The whole structure needs to be replaced.



i. Restrooms-Our restrooms are in desperate need of modernization. The plumbing needs upgrading and the facilities need a major makeover. One of our bathrooms is a portable that is 26 years old. We are doing what we can to keep them functional but it is a challenge. The flooring has been cleaned and sealed but it does little good for aesthetics. I can't include the smell of the restrooms in pictures but I can guarantee that it is not pleasant.








j. Classroom windows and flooring- Our windows are single-paned throughout the school and need to be upgraded for energy efficiency. We did qualify for a grant through AB841 for HVAC and Plumbing but the funding will not be close to enough to bring them up to standard. We also have deterioration of the wood window base in some areas.



Classroom flooring- Many of our classroom floors are in need of replacement. We were able to replace our worst classroom floors with COVID-relief funds (and those funds are gone) but still have the

majority of two wings to replace (including the portables that need to be replaced). I do not want to spend money on flooring for rooms that will hopefully be replaced soon.





As you can see, there is quite a bit of need to modernize and update our school. With the assistance of SchoolWorks, Lassen View submitted new construction and modernization design funding applications in February of 2021. If the State had requested our financial hardship documents 4 months earlier we would have qualified for design funding.

As a small school district, with one school and 365 students, we do not have the capability of contributing \$1.3 million dollars for design funding let alone the matching funds for construction. No match at all would be needed if our bonding capacity were \$89,000 less than it is. We tried to pass a school bond and were unsuccessful in March of 2020 and it was not even close. Our chance of passing a school bond in the future is not very good but we will try again in 2024 if needed. The longer we wait for funding, the worse our facilities are going to get and the cost of doing projects is going to continue to increase. As superintendent of this school district, I appeal to you for our students, staff, and community. Thank you for your consideration.

Respectfully yours,

Jerry Walker Superintendent/Principal Lassen View Union Elementary School

#### **AUTHORITY**

Education Code (EC) Section 17075.10(b)(1)(B) states that "...the school district has made all reasonable efforts to impose all levels of local debt capacity and development fees, and that the school district is, therefore, unable to participate in the program pursuant to this chapter except as set forth in this article."

#### EC Section 17075.15(d) states:

Further, the regulations shall also specify a method for determining required levels of local effort to obtain matching funds. The regulations shall include consideration of at least all of the following factors:

- (1) Whether the school district has passed a bond measure within the two-year period immediately preceding the application for funding under this article, the proceeds of which are substantially available for use in the project to be funded under this chapter, but remains unable to provide the necessary matching share requirement.
- (2) Whether the principal amount of the current outstanding bonded indebtedness issued for the purpose of constructing school facilities for the school district and secured by property within the school district or by revenues of, or available to, the school district, which shall include general obligation bonds, Mello-Roos bonds, school facility improvement district bonds, certificates of participation, and other debt instruments issued for the purpose of constructing school facilities for the school district and for which owners of property within the school district or the school district are paying debt service is at least 60 percent of the school district's total bonding capacity, as determined by the board.
- (3) Whether the total bonding capacity, as defined in Section 15102 or 15106, as applicable, is five million dollars (\$5,000,000) or less, in which case, the school district shall be deemed eligible for financial hardship.
- (4) Whether the application for funding under this article is from a county superintendent of schools.
- (5) Whether the school district submits other evidence of substantial local effort acceptable to the board.
- (6) The value of any unused local general obligation debt capacity, and developer fees added to the needs analysis to reflect the district's financial hardship, available for the purposes of school facilities financing."

#### School Facility Program (SFP) Regulation Section 1859.81(c) states:

- (c) The district has made all reasonable efforts to fund its matching share of the project by demonstrating it is levying the developer fee justified under law or an alternative revenue source equal to or greater than the developer fee otherwise justified under law at the time of request for hardship and the district meets at least one of the following:
- (1)The current outstanding bonded indebtedness of the district issued for the purpose of constructing school facilities in accordance with Education Code Section 17072.35 or 17074.25 as appropriate, at the time of request for financial hardship status, is at least 60 percent of the district's total bonding capacity. Outstanding bonded indebtedness includes that part of general obligation bonds, Mello-Roos Bonds, School Facility Improvement District Bonds and certificates of participation which the district is paying a debt service that was issued for capital

outlay school facility purposes.

- (2) The district had a successful registered voter bond election for at least the maximum amount allowed under Proposition 39 within the previous two years from the date of request for financial hardship status. The proceeds from the bond election that represent the maximum amount allowed under the provisions of Proposition 39 must be used to fund the district's matching share requirement for SFP project(s).
- (3) It is a County Superintendent of Schools.
- (4) The district's total bonding capacity at the time of the request for financial hardship status is \$5 million or less.
- (5) Other evidence of reasonable effort as approved by the SAB.

SFP Regulation Section 1859.81.1 states, in part, the following:

A district that meets the financial hardship criteria in Section 1859.81 is eligible for the following: [...]

- (e) For new construction projects, the Board will apportion an amount not to exceed 40 percent of the new construction grant less any district funds available for the project pursuant to Section 1859.81(a), plus \$150,000 for new school projects and \$250,000 for new construction addition projects that will be pursuing high performance incentive grants as indicated on the school district governing board resolution that shall be submitted to the OPSC as part of a funding request pursuant to this Section. For modernization projects, the Board will apportion an amount not to exceed the following:
- (1) If the Approved Application is received on or before April 29, 2002, 20 percent of the modernization grant less any district funds available for the project pursuant to Section 1859.81(a).
- (2) If the Approved Application is received after April 29, 2002, 25 percent of the modernization grant less any district funds available for the project pursuant to Section 1859.81(a), plus \$250,000 for projects that will be pursuing high performance incentive grants as indicated on the school district governing board resolution that shall be submitted to the OPSC as part of a funding request pursuant to this Section.

The amount apportioned is an estimate of the funds needed for design, engineering, and other pre-construction project costs.

Qualifying districts may request a separate apportionment for the design and for site acquisition for the same new construction project. Those projects requesting an Overcrowding Relief Grant, pursuant to Section 1859.180, do not qualify for these separate apportionments.

The amount provided as a separate apportionment shall be offset from the New Construction Adjusted Grant or the Modernization Adjusted Grant amount the district would otherwise be eligible for pursuant to Sections 1859.70, 1859.71.6, 1859.77.4 and 1859.81 when the district submits Form SAB 50-04. A district seeking a separate apportionment for site acquisition or design costs shall submit Form SAB 50-04. If a new construction project received a previous design

apportionment, the district may request an additional design apportionment for that project up to the 40 percent maximum design apportionment allowed pursuant to this Section.

The Form SAB 50-04 that is subsequently submitted for the New Construction Adjusted Grant must be for at least 50 percent of the New Construction Grant the district requested as a separate design apportionment.

The Form SAB 50-04 that is subsequently submitted for the Modernization Adjusted Grant must be for at least 80 percent of the Modernization Grant the district requested as a separate design apportionment that was received on or before April 29, 2002.

The Form SAB 50-04 that is subsequently submitted for the Modernization Adjusted Grant must be for at least 60 percent of the Modernization Grant the district requested as a separate design apportionment that was received after April 29, 2002.

When the Board is accepting applications pursuant to Section 1859.95, the funding of the new construction or modernization grant may be made from funds set aside by the Board for financial hardship. The amount provided as a separate apportionment shall be adjusted at a future date to assure that hardship funding for the project does not exceed the amount the district was otherwise eligible to receive.

#### SFP Regulation Section 1859.90(b) states the following:

(b) With the exception of an apportionment made for a Type II Joint-Use Project, not part of a qualifying SFP Modernization project, pursuant to Article 12 of these Regulations, a district must submit the Form SAB 50-05 and Grant Agreement, within 180 calendar days of the Apportionment of the SFP grant for the project or within 365 calendar days for Apportionments that include financial hardship assistance. If the district does not submit the Form SAB 50-05 and Grant Agreement within the above specified time, the entire New Construction Adjusted Grant, or Modernization Adjusted Grant or Type I or II, part of a qualifying SFP Modernization project, or Joint-Use Project apportionment shall be rescinded without further Board action, and the pupils housed in the project, if applicable, will be added back to the district's baseline eligibility. The district may refile a new application for the project subject to district eligibility and available State funds at the time of resubmittal.

# ATTACHMENT C Districts Seeking Financial Hardship Status – Other Evidence

District	District FH Request	Unique Situation	SAB Meeting Date	Board Action
Monterey Peninsula	New construction project – full construction funding	Closure of Fort Ord     Loss of \$10 million in annual federal aid	January 22, 2003	FH status approved
Mariposa County Unified	Three modernization projects – full construction funding	<ul> <li>No bonded indebtedness</li> <li>Never attempted Prop. 39 bond</li> </ul>	February 26, 2003	FH status not approved
Galt Joint Union High	Two new construction projects – full construction funding	<ul> <li>Three failed bond measures</li> <li>Levying max. developer fees</li> <li>In danger of becoming AB 1200¹ district</li> </ul>	August 25, 2004	FH status approved
Needles Unified	New construction project – full construction funding	Facility Hardship project, school needed to be relocated because of hazardous transportation route to site and remote location	October 26, 2005	Approved Design grant only     Board directed District to     pass local bond before     seeking FH for construction     phase
Acton-Aqua Dulce Unified	New construction project – full construction funding	<ul> <li>Previously under State receivership</li> <li>Gym was non-Field Act compliant &amp; shut down by DSA</li> <li>No cafeteria</li> </ul>	October 26, 2005	<ul> <li>Board seeking further information</li> <li>Item was scheduled again for 3/22/06 SAB meeting</li> <li>District withdrew appeal with understanding that they needed to first seek a local bond measure</li> </ul>
Needles Unified	New construction project & two modernization projects – full construction funding	Facility Hardship project, entire school was relocated because of hazardous transportation route to site and remote location	January 24, 2007	<ul> <li>Approved new construction Parker Dam project only</li> <li>Modernization projects not approved</li> </ul>
Biggs Unified	New construction project – full construction funding	<ul> <li>Lacked matching funds to move forward</li> <li>Instability of District's fiscal situation</li> </ul>	January 27, 2010	<ul> <li>Approved for Design grant only</li> <li>Board directed District to seek local funding sources prior to requesting FH for construction phase</li> </ul>
Aromas- San Juan Unified	Facility Hardship project-Design Funding with Advance Funding for Evaluation and Response Action	Facility Hardship project involves buildings defined as "Most Vulnerable Category 2 Building"	March 28, 2012	Board took no action     FH status not approved
Sierra Plumas Joint Unified	Facility Hardship project- full construction funding	<ul> <li>Unable to pass a bond due to county demographics and history</li> <li>Requesting funding for health and safety related rehabilitation work</li> </ul>	March 20, 2013	FH status not approved

## ATTACHMENT C Districts Seeking Financial Hardship Status – Other Evidence

Mountain Valley Unified	Two Facility Hardship projects-full construction funding	Facility Hardship project, portions of a remotely located school were closed for mold mitigation	August 23, 2017	FH status approved     Approved for immediate apportionment
Central Union Elementary	One modernization project – full construction funding	<ul> <li>Unable to pass a bond due to county demographics</li> <li>State funding leveraged Federal Office of Economic Adjustment project funding</li> </ul>	December 11, 2018	<ul> <li>FH status approved</li> <li>Approved for an expedited Unfunded Approval</li> </ul>
Biggs Unified	Four modernization projects – full construction funding	<ul> <li>Unable to pass a local bond</li> <li>Impacted by students displaced by the Camp Fire</li> <li>Continual instability of District's fiscal situation</li> </ul>	June 26, 2019	FH status approved
Trinity Alps Unified	Facility Hardship project – Design funding plus advance approval for three future projects	District planned March     2020 bond but receipt of     proceeds would not be     quick enough to resolve     health and safety issue.     Bond would offset future     projects if approved	February 26, 2020	<ul> <li>FH status approved for project and three future projects</li> <li>Approved for immediate apportionment</li> </ul>
Lompoc Unified	Full Day Kindergarten Facilities project—full construction funding	Unable to pass a bond	May 27, 2020	FH status not approved
Central Union Elementary	One modernization project – Design funding	<ul> <li>Unable to pass a bond due to county demographics</li> <li>State funding leveraged Federal Office of Economic Adjustment project funding</li> </ul>	September 21, 2022	<ul> <li>FH status approved for the design application</li> <li>FH status approved for the future full grant application</li> <li>Approved for immediate apportionment</li> </ul>
Jacoby Creek Elementary	One new construction project – full construction funding and One new modernization project – full construction funding	County Office of Education did not support the District taking on more long-term debt due to concerns with long-term financial stability	January 24, 2024	FH status approved

<sup>1</sup>AB 1200 District – Law passed in 1991 that defined fiscal accountability for school districts and county offices of education to prevent bankruptcy. Districts are required to submit interim reports of their financial health to their county offices.

#### **New Construction - Separate Design**

71563 - 3

SAB Meeting: April 3, 2024

APPLICANT DATA

Applicant: Lassen View Union Elementary PTN:

Application No:50/71563-00-002County:TehamaSchool Name:Lassen View ElementaryFiling Basis:District-wide

		HISTORY	<b>7</b> OI	F PROJECT FUNDING			
							State
	Fund	Proposition		Previously		Authorized	Apportionment
	Code			Authorized		This Action	This Action
State Share							
NC Design Grant	001-2324	GF	\$		\$	653,233.00 \$	653,233.00
<b>Applicant Share</b>							
<b>District Contribution</b>						29,134.00	
Financial Hardship	001-2324	GF				624,099.00	624,099.00
Total			\$	0.00	\$	1,306,466.00 \$	1,277,332.00
Funding Source:	General Funds	s 2023/2024					
APPLIC	CATION DATA		1 [	PRC	)GI	RAM GRANT DATA	
Type of Project:	E	lementary School	ol :	Separate Design Grant			
Pupils Assigned:		<b>K-6:</b> 150	•	Total Design (40% of Bas	se	Grant) \$	1,306,466.00
		<b>7-8:</b> 54		Total State Share (50%)			653,233.00
Addition to Existing Sit	ie:	No	1	Applicant Share (50%)		\$	653,233.00

Pursuant to School Facility Program Regulation Section 1859.90, the Office of Public School Construction will release State funds to the District within 30 calendar days from the receipt of an executed Grant Agreement. The executed Grant Agreement must be signed by the designated District Representative and must be received by the Office of Public School Construction within 365 calendar days and prior to 11:59 p.m. of the board's approval of the Apportionment for this project. The form may be submitted electronically via OPSC Online or via email to OPSCApplicationReviewTeam@dgs.ca.gov.

The Applicant shall ensure that it is in compliance with all applicable laws, regulations and certifications it made on the program forms.

Failure to submit an executed Grant Agreement within 365 days of the Apportionment shall result in the Apportionment being rescinded without further board action.

The Applicant is responsible for ensuring that the project is compliant with Prevailing Wage Monitoring and/or Labor Compliance Program requirements at the time construction contracts are executed and/or construction commenced.

The Applicant qualifies for financial hardship pursuant to School Facility Program Regulation Section 1859.81(c)(5). The Applicant qualifies for financial hardship using other evidence of reasonable effort as approved by the Board on April 3, 2024.

SAB Meeting: April 3, 2024

**Modernization - Separate Design** 

APPLICANT DATA

Applicant:Lassen View Union ElementaryPTN:71563 - 2Application No:57/71563-00-001County:Tehama

School Name: Lassen View Elementary

HISTORY OF PROJECT FUNDING

		111010111		00201101101110		
						State
	Fund	Proposition		Previously	Authorized	Apportionment
	Code			Authorized	<b>This Action</b>	This Action
State Share						
Mod Design Grant	001-2324	GF	\$	\$	349,645.00 \$	349,645.00
<b>Applicant Share</b>						
<b>District Contribution</b>						
Financial Hardship	001-2324	GF			233,096.67	233,096.67
Total			\$ _	0.00 \$	582,741.67 \$	582,741.67
		200/2004	=		=	

Funding Source: General Funds 2023/2024

APPLICATION D	ATA		PROGRAM GRAI	NT DATA	
Type of Project:	Eleme	ntary School	Separate Design Grant		
Pupils Assigned Under 50 Yrs:	K-6:	293	Total Design (25% of Mod Grant)	\$	582,741.67
	7-8:	90	Total State Share (60%)		349,645.00
			Applicant Share (40%)		233,096.67

#### STIPULATED TERMS & NEXT STEPS

Pursuant to School Facility Program Regulation Section 1859.90, the Office of Public School Construction will release State funds to the District within 30 calendar days from the receipt of an executed Grant Agreement. The executed Grant Agreement must be signed by the designated District Representative and must be received by the Office of Public School Construction within 365 calendar days and prior to 11:59 p.m. of the board's approval of the Apportionment for this project. The form may be submitted electronically via OPSC Online or via email to OPSCApplicationReviewTeam@dgs.ca.gov.

The Applicant shall ensure that it is in compliance with all applicable laws, regulations and certifications it made on the program forms.

Failure to submit an executed Grant Agreement within 365 days of the Apportionment shall result in the Apportionment being rescinded without further board action.

The Applicant is responsible for ensuring that the project is compliant with Prevailing Wage Monitoring and/or Labor Compliance Program requirements at the time construction contracts are executed and/or construction commenced.

The Applicant qualifies for financial hardship pursuant to School Facility Program Regulation Section 1859.81(c)(5). The Applicant qualifies for financial hardship using other evidence of reasonable effort as approved by the Board on April 3, 2024.

### REPORT OF THE EXECUTIVE OFFICER State Allocation Board Meeting, April 3, 2024

### SCHOOL DISTRICT APPEAL REQUEST

#### SCHOOL DISTRICT DATA

School District: Pioneer Union Elementary

Application Number: 50/73379-00-002
Total District Enrollment (2019/2020): 56

County: Butte

School Name: Berry Creek Elementary

Project Grade Levels: <u>K-8</u> Financial Hardship: No

#### PURPOSE OF REPORT

To present the District's request for accelerated processing and funding of a School Facility Program (SFP) application for New Construction funding based on an alternative eligibility methodology.

#### **DESCRIPTION**

On September 8 and 9, 2020, the North Complex West Zone Fire destroyed the entirety of the District's Berry Creek Elementary School site, which contained all the facilities for the entire District. With no facilities to house its pupils, the District had to relocate its students to two neighboring districts.

On February 23, 2024, the District submitted a SFP application for New Construction funding at Berry Creek Elementary, Application Number 50/73379-00-002 and a *School District Appeal Request* (Form SAB 189) (Attachment A) for State Allocation Board (Board) approval of the following:

- 1. Request funding be based on the 2019/2020 enrollment year that was in effect at the time of the fire in early September 2020.
- 2. Request funding be based on the District's current need to house pupils displaced by the fire, rather than on the projected need to house new pupils.
- 3. Request approval to process and provide an expedited Apportionment for a SFP project at Berry Creek Elementary School, Application Number 50/73379-00-002, in advance of the current projects on the Workload List and the Applications Received Beyond Bond Authority (ARBBA) List.
- 4. Request exemption from the regulatory requirement to include any classroom(s) for which a contract was signed for the construction or acquisition of facilities in the District's gross classroom inventory.
- 5. Request that the design funding previously approved for the project under Application Number 51/73379-00-001 be offset from the approval of Application Number 50/73379-00-002, as the design made from the proceeds of that approval constitutes the work that will be completed in this application.

To date, the District has been authorized to receive approximately \$12.9 million in insurance proceeds to address the estimated reconstruction costs. Insurance proceeds are designed to cover costs to rebuild based on the facilities that were existing at the time of the loss. The District has indicated that this amount is not sufficient to cover the total project cost and that SFP funds are necessary to complete the rebuild of the site.

The District is requesting that the Board approve an alternative eligibility methodology for this application based on 2019/2020 enrollment and the District's lack of any facilities to house its displaced students, rather than the typical methodology used for SFP New Construction applications that is based on five or 10-year enrollment projections starting with the enrollment year when the Office of Public School Construction (OPSC) began processing the application.

#### **DESCRIPTION** (cont.)

Due to the unique circumstances brought about by the North Complex West Zone Fire and the District having no other facilities to house students, Staff supports approval of the District's requests to base funding on the current need to house pupils displaced during the 2019/2020 enrollment year and for expedited processing in advance of the current projects on the workload list and ARBBA List and an Apportionment for the District's SFP New Construction project, Application Number 50/73379-00-002.

Approval of the District's request would provide \$4,134,296.80 in additional state funding to the District.

#### **AUTHORITY**

See Attachment B.

#### **BACKGROUND**

#### **District and Project History**

Berry Creek Elementary School is an elementary school serving Kindergarten through Eighth Grade. This school is in Pioneer Union Elementary School District, which is a one-school school district located in Butte County.

On August 17, 2020, a lightning storm sparked several wildfires, one of which was called the Bear Fire. On September 5, 2020, the Bear Fire merged with several other wildfires into a complex known as the North Complex Fire. On September 8 and 9, 2020, the North Complex West Zone Fire, a part of the North Complex Fire, quickly spread throughout Butte County and destroyed the town of Berry Creek, including the Berry Creek Elementary School.

Being a one-school district, the District lost all facilities and had to relocate its students in neighboring school districts. The District's students were first relocated to Oroville Unified School District for two years and then were relocated to Bangor Unified School District to better accommodate its Transitional Kindergarten and Kindergarten needs. Both of these school districts are located more than 30 minutes away from the Berry Creek area. In their appeal, the District notes that its chronic absenteeism has increased "because of parents not feeling comfortable sending their children that far to school" when there are adverse weather conditions.

On January 11, 2021, the District submitted a design funding request for a SFP application for Facility Hardship Program Replacement funding (Application Number 51/73379-00-001) to access funds needed to begin the design process to rebuild the site. At the February 24, 2021 meeting, the Board approved an immediate Apportionment for design funding, providing \$239,755.20 in state funding. After obtaining all required plan approvals, the District submitted the full-funding phase of Application Number 51/73379-00-001 on October 23, 2023. During the course of processing this application, the District opted to pause the processing of the Facility Hardship Program application and, instead, submit a SFP application for New Construction funding (Application Number 50/73379-00-002) and an accompanying appeal request for immediate processing and funding of the new application.

To date, the District has been authorized to receive approximately \$12.9 million in insurance proceeds to address the estimated reconstruction costs. Insurance proceeds are designed to cover costs to rebuild based on the facilities that were existing at the time of the loss.

#### BACKGROUND (cont.)

#### Status of the Project

The District has obtained required plan approvals from the Division of the State Architect (DSA) and the California Department of Education (CDE). The District also awarded a lease-leaseback contract broken into three portions. To date, the Board of Education has only approved the portion of the contract for site work and superstructure because the District currently lacks the funding to cover the contract portions covering construction of the classroom building and the Administration building. The District hopes to begin site work in the near future and work toward having students occupy the classroom building for the 2024/2025 school year.

The SFP New Construction application was submitted on February 23, 2024 and is on the ARBBA List. If the Board approves the District's appeal, the application would be eligible to receive \$4,134,296.80 in additional state funding.

#### **New Construction Eligibility and Funding Overview**

The process to attain state funding for a New Construction project is a two-step process consisting of an application for eligibility and an application for funding. Applications for eligibility are approved by the Board to establish that the school district has met the criteria outlined in law and regulation to receive state funding assistance for the construction of new school facilities. Once the New Construction eligibility is determined, a "baseline" is created that remains in place as the basis of all future New Construction funding applications. New Construction eligibility then determines the number of pupil grants a school district has available and can request in a New Construction funding application.

Normally, the underlying concept behind eligibility for New Construction as established in statute is that a school district must demonstrate that existing school building capacity within the district is insufficient to house the district's anticipated future enrollment, five years or 10 years from now, by using three to 18 years of historical enrollment. Per Education Code (EC) Section 17071.10, a school district's school building capacity is calculated on a one-time basis. Statute requires that a school district's New Construction eligibility be updated in order to ensure that the district still has an unmet need for additional classroom capacity. The eligibility baseline is adjusted to account for enrollment changes, addition of facilities, and a few other exceptions enumerated in SFP Regulation Section 1859.51.

Upon passage of the Kindergarten Through Community College Public Education Facilities Bond Act of 2016 (Proposition 51), the Board endeavored to ensure that new bond funds were provided only for New Construction projects with current projected unhoused pupil needs at the time the applications were processed. At the June 5, 2017 meeting, the Board took action to require districts to update New Construction eligibility for the enrollment year in which the application is processed by OPSC to demonstrate a current need for additional classrooms. At the same meeting, the Board stated that it would consider appeals relating to eligibility on a case-by-case basis.

Pursuant to statute, small school districts with a districtwide enrollment of less than 2,501 pupils do have the ability to utilize a "three-year eligibility lock" wherein the district may lock its New Construction eligibility for a three-year period after the district's eligibility was last approved by the Board. The eligibility lock gives small districts stability because many may face erratic enrollment and even small fluctuations in enrollment may dramatically impact the district's eligibility due to the low enrollment numbers.

#### STAFF ANALYSIS/STATEMENTS

#### **District Position**

In its appeal request, the District states the following:

"The rebuilding project is crucial for the community's well-being, as the school is considered a "Necessary Small School" and plays a central role in community activities. The district is navigating a lease-leaseback contract and has received approval for site work and superstructure but lacks funding for classroom construction. Given the urgency and the community's need for a focal point, the district requests an expedited review to proceed with the rebuilding efforts."

The full text of the District's request is included as Attachment A.

#### **Staff Position**

The District is requesting accelerated processing and funding of the newly submitted SFP application for New Construction funding based on an alternative eligibility methodology. Staff agrees that the standard eligibility methodology does not adequately account for the unique circumstances brought about by the North Complex West Zone Fire and the District's lack of other facilities to house students. At the time of the fire in 2019-20, the District had enrollment of 56 students attending Berry Creek Elementary. Since the fire, the District has had no facilities to house students, impacting enrollment. Currently, 30 students are enrolled in the District, all of whom are temporarily housed in a neighboring school district's facilities. Due to these unique circumstances, the enrollment for the District cannot be accurately projected and Staff considers the District's request to provide funding based on the need to house the student enrollment at the site at the time when the fire occurred reasonable.

EC Section 17072.35 states that "[a] grant for new construction may be used for any and all costs necessary to adequately house *new pupils* [emphasis added] in any approved project...." Due to the District's unique circumstances in which all facilities were destroyed and no classroom space exists, the District's projected need to house "new pupils" cannot be accurately determined and the District has a new need to house pupils that currently do not have facilities in the District to house them.

#### District's Request - Alternative Eligibility Methodology

The District's first, second, and fourth requests seek approval of an alternative eligibility methodology on which to base funding for this SFP New Construction application. These requests are as follows:

- Request funding be based on the 2019/2020 enrollment period that was in effect at the time of the North Complex West Zone Fire, rather than the enrollment period in which the application was processed (2023/2024).
- Request funding be based on the District's current need to house pupils displaced by the fire, rather than on the projected need to house new pupils.
- Request exemption from the regulatory requirement to include any classroom(s) for which a contract was signed for the construction or acquisition of facilities in the District's gross classroom inventory.

New Construction funding is typically based on the concept of providing housing for a school district's projected need to house future students five or 10 years from now. A school district's school building housing capacity is determined on a one-time basis. The projected

need is determined using three to 18 years of enrollment history beginning with the enrollment year in which OPSC processes the application. As required in statute and regulations, a district's New Construction eligibility must be adjusted to account for changes in enrollment and facilities added, and may also be adjusted for other factors such as: errors, omissions or regulatory amendment changes to SFP. Through this requirement, districts are afforded an opportunity to demonstrate continued district-wide unhoused pupil need for additional classroom capacity, and the requirement also ensures continued district compliance with the intent and spirit of the statute and supporting regulations.

However, the unique circumstance that the District finds itself in was not accounted for in this standard methodology established by the Education Code and further developed in SFP Regulations.

Firstly, the requirement that the calculation of a school district's school building capacity be completed on a one-time basis does not account for a devasting scenario in which all facilities within a school district are destroyed by a natural disaster, leaving the school district with very few options and means to house its current pupils. Adjustments to a school district's eligibility baseline to account for changes to enrollment and facility capacity are incorporated in the SFP, but an adjustment to account for significant loss of facilities due to a natural disaster does not currently exist in SFP Regulations.

Secondly, an enrollment projection does not properly account for a scenario in which the District has no facilities but has <u>current</u> enrollment needs. Due to declining enrollment directly impacted by the District's total loss of school facilities in the fire and the relocation of its pupils in school districts more than 30 minutes away from Berry Creek, the standard eligibility methodology based upon a five or 10-year enrollment projection would cause the District's New Construction eligibility baseline to fall into the negative and would not support any New Construction funding request. The issue of adequately housing pupils displaced due to lack of any facilities was not considered in the establishment of the standard eligibility methodology. Education Code, SFP Regulations, and prior Board actions have consistently demonstrated an intention of funding projects based on current enrollment and facility needs at the time of application processing. The District's request conforms with this intention because the District currently has unhoused pupil needs at the time of application processing due to the loss of all school facilities districtwide during the fire.

Thirdly, the requirement to update New Construction eligibility with enrollment projections based on the enrollment period in which OPSC is processing the funding application may not be the most appropriate measure of the District's facility needs and need for New Construction funding, given the unique circumstances of the District. The District argues that the enrollment at the time of the fire is the most appropriate measure of the District's facility needs. The impact of the fire on the District's enrollment has been significant given the devastation of all school facilities and nearly all homes and other structures in the Berry Creek area, as well as the challenges presented with relocation of its pupils in school districts more than 30 minutes away. Using the enrollment period active at the time of the fire may provide a more useful indicator of the District's true facility needs absent the drastic impacts of the fire. Additionally, the District's request to use enrollment from the enrollment period active at the time of the fire is consistent with the Board's past action on two appeals from Paradise Unified School District, which similarly experienced devastating destruction from wildfire.

Lastly, the District's fourth request is for exemption from the requirements of SFP Regulation Section 1859.31(a), which requires school districts to include in their gross classroom inventory any classrooms "for which a contract was signed for the construction or acquisition of facilities or for which construction work has commenced at the time the SFP application for determination of eligibility is submitted to the OPSC." Typically, when a school district is establishing eligibility, all existing classrooms and classrooms already under construction contracts are considered part of the school district's gross classroom inventory. For purposes of this regulatory requirement, "acquisition of facilities" typically refers to the acquisition of portable and relocatable facilities, which are constructed offsite and then delivered to the school site; or modular facilities, which are largely constructed offsite and then assembled on site. In contrast, the District has purchased the facility superstructure through a California Multiple Award Schedule (CMAS) contract, which is more similar to purchasing equipment than acquiring portable, relocatable, or modular facilities. The District awarded a lease-leaseback contract with three parts, and to date, the local Board of Education has not approved the portion of the contract that includes the construction of the classroom building due to the current lack of funding. As the facility components are just sitting on the site, and approval of the construction portion of the contract has not yet occurred, Staff finds that a waiver of the requirements of Section 1859.31(a) is reasonable in the District's circumstance.

#### District's Request – Expedited processing and funding of an ARBBA List project

The District's third request is for the newly submitted SFP New Construction application that has been placed on the ARBBA List to be processed ahead of projects on OPSC's Workload List. Approving this request would mean funding this project ahead of other projects already submitted. This means some projects would no longer be funded within existing SFP resources. As of February 29, 2024, the ARBBA List currently has the following requests:

Types of Applications	Number of Applications	Total Request
New Construction	132	\$1,101,400,422
Modernization	630	\$1,976,965,090

SFP Regulations provides the ability for only health and safety projects to be funded ahead of other projects. Although the District's project qualifies based on the type of loss for the SFP Facility Hardship program, the District has chosen to submit an application seeking SFP New Construction funding.

Staff acknowledges the devastation experienced by the town of Berry Creek and agrees that school facilities are a cornerstone of communities. Expediting the SFP New Construction application is necessary to house the current students since the District currently has no school facilities and is relying upon a neighboring district to house the students. This request is also consistent with the Board's past actions for Paradise Unified School District in January 2019 and September 2021. Given these reasons and the District's unique circumstances, Staff supports the request to accelerate processing and provide an Apportionment for the SFP New Construction application recently added to the ARBBA List in advance of the current projects on the Workload List and ARBBA List.

#### District's Request – Offset Previous Design Funding

To ensure no duplicative funding is provided, the District's fifth and final request is to offset design funding previously approved for Application Number 51/73379-00-001 from the approval of this SFP New Construction application (Application Number 50/73379-00-002), as the design expenditures paid for by the proceeds of the former application constitute the work that will be completed in this SFP New Construction application. Staff supports this request and has accounted for this offset as shown in Attachment C.

#### Considerations and Conclusion

Staff notes that New Construction eligibility is typically not used in the manner proposed by the District. However, the District's very unique situation caused by the fire's destruction of all school facilities in the one-school district was not accounted for in the creation of the program and the methodology for the standard establishment of eligibility for New Construction projects. Staff agrees the District has a need to house pupils under unique circumstances which do not appear to have been contemplated previously.

Staff acknowledges the devastation experienced by the town of Berry Creek and the District. Staff agrees that school facilities are a cornerstone of communities and understands the unique challenge faced by the District.

#### **BOARD OPTION**

Pursuant to the Rules and Procedures of the State Allocation Board, "Staff is providing the following option for the Board's consideration. A positive vote by six members is required for the Board to take action that is an alternative to Staff's administrative action. Absent a positive vote by six members of the Board, Staff's administrative action will stand, and the school district's appeal will be considered closed."

Option: Approve the District's appeal request for the following and as reflected in Attachment C:

- 1. Request funding be based on the 2019/2020 enrollment year that was in effect at the time of the fire in early September 2020.
- 2. Request funding be based on the District's current need to house pupils displaced by the fire, rather than on the projected need to house new pupils.
- 3. Request approval to process and provide an expedited Apportionment for a SFP project at Berry Creek Elementary School, Application Number 50/73379-00-002, in advance of the current projects on the Workload List and ARBBA List.
- 4. Request exemption from the regulatory requirement to include any classroom(s) for which a contract was signed for the construction or acquisition of facilities in the District's gross classroom inventory.
- 5. Request that the design funding previously approved for the project under Application Number 51/73379-00-001 be offset from the approval of Application Number 50/73379-00-002, as the design made from the proceeds of that approval constitutes the work that will be completed in this application.

#### BOARD ACTION

In considering this Item, the Board approved the District's appeal request, including the following:

- 1. Request funding be based on the 2019/2020 enrollment year that was in effect at the time of the fire in early September 2020.
- 2. Request funding be based on the District's current need to house pupils displaced by the fire, rather than on the projected need to house new pupils.
- 3. Request approval to process and provide an expedited Apportionment for the Berry Creek Elementary School, Application #50/734379-00-002 as shown on Attachment C, in advance of the current projects on the SFP Workload List and Applications Received Beyond Bond Authority List.
- 4. Request exemption from the regulatory requirement to include any classroom(s) for which a contract was signed for the construction or acquisition of facilities in the District's gross classroom inventory.
- 5. Request that the design funding previously approved for the project under Application #51/73379-00-001 be offset from the approval of Application #50/73379-00-002, as the design made from the proceeds of that approval constitutes the work that will be completed in this application.

STATE OF CALIFORNIA
SCHOOL DISTRICT APPEAL REQUEST

STATE ALLOCATION BOARD
OFFICE OF PUBLIC SCHOOL CONSTRUCTION


SCHOOL DISTRICT APPEAL REQUEST	Of Fice of Fablic School constitute from
SAB 189 (REV 10/09)	Page 2 of 2
SCHOOL DISTRICT Pioneer Union School District	APPLICATION NUMBER 50/73379-00-001
SCHOOL HAME Berry Creek Elementary School	COUNTY Butte
DISTRICT REPRESENTATIVE Patsy Oxford	E-MAIL ADDRESS poxford@puesd.org
In the second second	
Purpose of Request:	
The Pioneer Union School District requests consideration	to appeal the following:
students, so a 5-year projection shows a massive downwa Therefore the request is that it should be based on need to 3. Request an expedited/immediate Apportionment, rather Authority List.  4. Request exemption from SFP Regulation Section 1859. count any classroom "for which a contract was signed for to commenced at the time the SFP application for determinat 5. Request that the design funding approved for the project.	than having the project be placed on the Applications Received Beyond Bond 31(a) which states that as part of the District's gross classroom inventory you the construction or acquisition of facilities or for which construction work has
Basis of Request:	
Law (Statute)	
Regulation	
Other (specify) Approval for Paradise USD - September 2021	SAB

Description:

Please see attached

Fatsy Osoford

2-20-24



#### **Patsy Oxford**

Superintendent poxford@puesd.org

#### Nicole Cardwell

Executive Assistant ncardwell@puesd.org

7549 Oro Bangor Hwy PO BOX 487 Bangor, CA 95914 (530) 589-1633 Fax (530) 589-5021 www.puesd.org

# **Berry Creek Elementary**

#### **Board of Education**

Will Cotter Tenisha Ferguson Melvin Hillier Reed Rankin Peggy Parker

An Equal Opportunity Employer

#### Pioneer Union Elementary School District Berry Creek Elementary School SAB 189 - School District Appeal Attachment

The Pioneer Union Elementary School District in Butte County is urgently seeking an expedited review and apportionment for New Construction funding to rebuild Berry Creek Elementary School. The school was destroyed in the North Complex West Zone Fire in 2020, and since then, students have been relocated twice, causing challenges for families and a rise in absenteeism. The district aims to construct classrooms to accommodate TK/K through 8th grade, with specialized spaces for various needs, including academic support and small group instruction. The rebuilding project is crucial for the community's well-being, as the school is considered a "Necessary Small School" and plays a central role in community activities. The district is navigating a lease-leaseback contract and has received approval for site work and superstructure but lacks funding for classroom construction. Given the urgency and the community's need for a focal point, the district requests an expedited review to proceed with the rebuilding efforts. On August 17, 2020 lightning strikes began multiple fires, one of which was named the Bear Fire. Later, on September 5, 2020 the Bear Fire merged with the Claremont Fire and became known as the North Complex Fire.

The North Complex West Zone Fire, is the portion of the North Complex Fire that burned in Butte County, and destroyed the town and school of Berry Creek. Berry Creek Elementary School was relocated to Oroville (approximately 30 minutes away) after the North Complex Fire destroyed the school site. As a "one school district" we did not have alternatives to move within our district. Due to previous disasters in the county and strong relationships between superintendents, other districts made space available for us. Two years later due to TK/K requirements for more classrooms in Oroville, we needed to relocate to our current site in Bangor which was even farther than Oroville, (40 minutes away). These last four years have been extremely difficult for everyone especially after the trauma of the fire. Parents are terrified to have their children 40 minutes away from them in case of an emergency and they have experienced a massive emergency. Our "Chronic Absenteeism" has risen significantly because of parents not feeling comfortable sending their children that far to school when there are storm warnings, high winds, planned power outages etc.... In addition, Berry Creek Elementary School is considered a "Necessary Small School" and is the center of the community. We have applied for a California Community Schools Partnership Program (CCSPP), which would expand the school to community services to our students in a very impactful way. In addition, we were recipients of a Literacy Grant which has a component of "Family Literacy". Our plan is to have ongoing access and events for our families

"THE GREATEST LITTLE MOUNTAIN SCHOOL FOR THE WORLD"

and students focused on Literacy Education. We cannot expect these events to happen if we are not in the community!

In rebuilding our site, we are planning on having 5 classrooms. Based on the new standards for TK and K we need one classroom that is devoted to their more active, experiential curriculum. The other classrooms will be 1-2, 3-5, and 6-8. We are the only one school district in our county that has three grades in a classroom. It is extremely difficult to teach three difficult curriculums in the same classroom at the same time. Each grade level needs their own visual supports and an area to learn their grade specific learning standards. Our teachers have done a fabulous job making this happen. We are also going to need a classroom for academic supports and small group instruction. We have a Resource Specialist, Psychologist, Counselor and Literacy Coach which need space to work with students on a daily basis. This has been our biggest issue for the last four years when we receive grants and programs, we don't have the space to implement them fully.

The North Complex Fires is referred to as the "Forgotten Fire" because it did not receive the funding or publicity of the Camp Fire. Berry Creek has a Post Office, a church, a store (which is rebuilding) and we need a school to bring the community together and have a place where they feel at home. The school will be the center of Community Meetings, Sporting Activities, Literacy Events, Parent Education Programs, Counseling Support, Celebration and Graduations. We are rebuilding the school with a vision of the future for our community.

Regarding Regulation Section 1859.31(a), the district purchased the superstructure of the building under a California Multiple Award contract, which is essentially an equipment purchase. Then, the district issued a Request for Proposals for a lease-leaseback (LLB) contract to place the building on the site. The LLB contract was broken down into 3 parts since there was not enough funding to complete the classrooms (LLB allows that type of flexibility). The classroom construction portion of the project has not been approved by the Board of Education because of the lack of funding. The site work and superstructure were approved so that we could continue working on the school with the goal of having students occupy the building for the 2024/25 school year starting in August, 2024. Thus, technically, a construction contract for the classrooms has not been issued.

The District is currently working with multiple agencies to rebuild their school. Due to the urgency of the District's situation, the District is requesting an expedited review and apportionment in order to rebuild their school.

- Osoford, 2-20-24

Patsy Oxford Superintendent

#### **AUTHORITY**

Education Code (EC) Section 17070.35 states:

- (a) In addition to all other powers and duties as are granted to the board by this chapter, other statutes, or the California Constitution, the board shall do all of the following:
- (1) Adopt rules and regulations, pursuant to the rulemaking provisions of the Administrative Procedure Act, Chapter 3.5 (commencing with Section 11340) of Part 1 of Division 3 of Title 2 of the Government Code, for the administration of this chapter. However, the board shall have no authority to set the level of the fees of any architect, structural engineer, or other design professional on any project. The initial regulations adopted pursuant to this chapter shall be adopted as emergency regulations, and the circumstances related to the initial adoption are hereby deemed to constitute an emergency for this purpose. The initial regulations adopted pursuant to this chapter shall be adopted by November 4, 1998. If the initial regulations are not adopted by that date, the board shall report to the Legislature by that date, explaining the reasons for the delay.
- (2) Establish and publish any procedures and policies in connection with the administration of this chapter as it deems necessary.
- (3) Determine the eligibility of school districts to receive apportionments under this chapter.
- (4) Apportion funds to eligible school districts under this chapter.
- (b) The board shall review and amend its regulations as necessary to adjust its administration of this chapter to conform with the act that amended this section to add this subdivision. Regulations adopted pursuant to this subdivision shall be adopted by November 5, 2002, and shall be adopted as emergency regulations in accordance with the rulemaking provisions of the Administrative Procedure Act (Chapter 3.5 (commencing with Section 11340) of Part 1 of Division 3 of Title 2 of the Government Code). The adoption of any emergency regulation pursuant to this subdivision filed with the Office of Administrative Law shall be deemed to be an emergency and necessary for the immediate preservation of the public peace, health and safety, or general welfare. Notwithstanding subdivision (e) of Section 11346.1 of the Government Code, any emergency regulation adopted pursuant to this section shall remain in effect for no more than 365 days unless the board has complied with Sections 11346.2 to 11348, inclusive, of the Government Code.

#### EC Section 17071.10 states:

- (a) The calculation determined by this article shall be made on a one-time basis, and will be used as the baseline for eligibility determinations pursuant to this chapter.
- (b) Each school district that elects to participate in the new construction program pursuant to this chapter shall submit to the board a one-time report of existing school building capacity.
- (c) Notwithstanding subdivisions (a) and (b), a school district newly formed, reorganized, or affected by reorganization, pursuant to an election that occurred on or after November 4, 1998, shall calculate or recalculate its existing school building capacity pursuant to regulations adopted by the State Allocation Board.

#### EC Section 17071.25 states:

- (a) The existing school building capacity in the applicant school district or, where appropriate, in the attendance area, at the time of initial application shall be calculated pursuant to the following formula:
- (1) Identify by grade level all permanent teaching stations existing in the school district or, where appropriate, the attendance area. For the purposes of this section, "teaching station" means any space that was constructed or reconstructed to serve as an area in which to provide pupil instruction, but shall not include portable buildings, except as provided in Section 17071.30.
- (2) (A) The assumed capacity of each calculated teaching station pursuant to paragraph (1) shall be 25 pupils for each teaching station used for kindergarten or for grades 1 to 6, inclusive, and 27 pupils for each teaching station used for grades 7 to 12, inclusive.
- (B) On or after January 1, 2000, the board may adopt or amend regulations adjusting the assumed capacity set forth in this subparagraph as appropriate for each teaching station used for nonsevere or severe special day class purposes after considering the recommendations of the Legislative Analyst pursuant to Section 17072.15. These special day class capacity adjustments and any adjustment of existing school capacity related to changes in the assumed capacity of special day class teaching stations shall be approved by the Director of Finance prior to implementation.
- (C) On or after January 1, 2001, the board may adopt regulations establishing assumed capacity standards after consideration of the recommendations developed by the Director of General Services for continuation high school, community day school, county community school, and county community day school, teaching stations pursuant to Section 17072.17. Teaching station assumed capacity adjustments pursuant to these regulations and any other adjustments of existing school capacity related to changes in the assumed capacity of continuation high school, community day school, county community school, and county community day school, teaching stations shall be approved by the Director of Finance prior to implementation.
- (3) Multiply the assumed capacity of each teaching station as specified in paragraph (2) by the number of teaching stations calculated under paragraph (1).
- (4) The result of this computation shall be the number of pupils housed by grade level in the existing school building capacity of the applicant school district.
- (b) The existing school building capacity of the applicant school district calculated under this section shall not include, in any school operated on a year-round schedule, any teaching station that has been in continuous use during the preceding five-year period primarily for the operation of a preschool program or programs.

#### EC Section 17071.75 states:

After a one-time initial report of existing school building capacity has been completed, the ongoing eligibility of a school district for new construction funding shall be determined by making all of the following calculations:

- (a) A school district that applies to receive funding for new construction shall use the following methods to determine projected enrollment:
- (1) A school district that has two or more schoolsites each with a pupil population density that is greater than 115 pupils per acre in kindergarten and grades 1 to 6,

inclusive, or a schoolsite pupil population density that is greater than 90 pupils per acre in grades 7 to 12, inclusive, as determined by the Superintendent using enrollment data from the California Basic Educational Data System for the 2004–05 school year, may submit an application for funding for projects that will relieve overcrowded conditions. That school district may also submit an alternative enrollment projection for the fifth year beyond the fiscal year in which the application is made using a methodology other than the cohort survival enrollment projection method as defined by the board pursuant to paragraph (2), to be reviewed by the Demographic Research Unit of the Department of Finance, in consultation with the department and the Office of Public School Construction. If the Office of Public School Construction and the Demographic Research Unit of the Department of Finance jointly determine that the alternative enrollment projection provides a reasonable estimate of expected enrollment demand, a recommendation shall be forwarded to the board to approve or disapprove the application, in accordance with all of the following:

- (A) Total funding for new construction projects using this method shall be limited to five hundred million dollars (\$500,000,000), from the Kindergarten-University Public Education Facilities Bond Act of 2004.
- (B) The eligibility amount for proposed projects that relieve overcrowding is the difference between the alternative enrollment projection method for the year the application is submitted and the cohort survival enrollment projection method, as defined by paragraph (2), for the same year, adjusted by the existing pupil capacity in excess of the projected enrollment according to the cohort survival enrollment projection method.
- (C) The Office of Public School Construction shall determine whether each proposed project will relieve overcrowding, including, but not limited to, the elimination of the use of Concept 6 calendars, four track year-round calendars, or busing in excess of 40 minutes, and recommend approval to the board. The number of unhoused pupil grants requested in the application for funding from the eligibility determined pursuant to this paragraph shall be limited to the number of seats necessary to relieve overcrowding, including, but not limited to, the elimination of the use of Concept 6 calendars, four track year-round calendars, or busing in excess of 40 minutes, less the number of unhoused pupil grants attributed to that school as a source school in an approved application pursuant to Section 17078.24.
- (D) A school district shall use the same alternative enrollment projection methodology for all applications submitted pursuant to this paragraph and shall calculate those projections in accordance with the same districtwide or high school attendance area used for the enrollment projection made pursuant to paragraph (2).
- (2) A school district shall calculate enrollment projections for the fifth year beyond the fiscal year in which the application is made. Projected enrollment shall be determined by utilizing the cohort survival enrollment projection system, as defined and approved by the board. The board may supplement the cohort survival enrollment projection with any of the following:
- (A) The number of unhoused pupils that are anticipated as a result of dwelling units proposed pursuant to approved and valid tentative subdivision maps.
- (B) Modified weighting mechanisms, if the board determines that they best represent the enrollment trends of the district. Mechanisms pursuant to this subparagraph shall be developed and applied in consultation with the

Demographic Research Unit of the Department of Finance.

- (C) An adjustment to reflect the effects on kindergarten and first grade enrollment of changes in birth rates within the school district or high school attendance area boundaries.
- (3) (A) A school district may submit an enrollment projection for either a 5th year or a 10th year beyond the fiscal year in which the application is made. A school district that bases its enrollment projection calculation on a high school attendance area may use pupil residence in that attendance area to calculate enrollment. A school district that utilizes pupil residence shall do so for all high school attendance areas within the district. A pupil shall not be included in a high school attendance area enrollment projection based on pupil residence unless that pupil was included in the California Basic Educational Data System (CBEDS) report of the district for the same enrollment year. The board may require a district to provide a reconciliation of the districtwide CBEDS and residency data. The board also may adopt regulations to specify the format and certification requirements for a school district that submits residency data. (b) (1) Add the number of pupils that may be adequately housed in the existing school building capacity of the applicant school district as determined pursuant to Article 2 (commencing with Section 17071.10) to the number of pupils for whom facilities were provided from any state or local funding source after the existing school building capacity was determined pursuant to Article 2 (commencing with Section 17071.10). For this purpose, the total number of pupils for whom facilities were provided shall be determined using the pupil loading formula set forth in Section 17071.25.
- (2) Subtract from the number of pupils calculated in paragraph (1) the number of pupils that were housed in facilities to which the school district or county office of education relinquished title as the result of a transfer of a special education program between a school district and a county office of education or special education local plan area, if applicable. For this purpose, the total number of pupils that were housed in the facilities to which title was relinquished shall be determined using the pupil loading formula adopted by the board pursuant to subparagraph (B) of paragraph (2) of subdivision (a) of Section 17071.25. For purposes of this paragraph, title also includes any lease interest with a duration of greater than five years.
- (c) Subtract the number of pupils pursuant to subdivision (b) from the number of pupils determined pursuant to paragraph (2) of subdivision (a).
- (d) The calculations required to establish eligibility under this article shall result in a distinction between the number of existing unhoused pupils and the number of projected unhoused pupils.
- (e) Apply the increase or decrease resulting from the difference between the most recent report made pursuant to Section 42268, and the report used in determining the baseline capacity of the school district pursuant to subdivision (a) of Section 17071.25.
- (f) For purposes of calculating projected enrollment pursuant to subdivision (a), the board may adopt regulations to ensure that the enrollment calculation of individuals with exceptional needs receiving special education services is adjusted in the enrollment reporting period in which the transfer occurs and three previous school years as a result of a transfer of a special education program between a school district and a county office of education or a special education local plan area. However, the projected enrollment calculation of a county office

of education shall only be adjusted if a transfer of title for the special education program facilities has occurred. The regulations, if adopted, shall ensure that if a transfer of title to special education program facilities constructed with state funds occurs within 10 years after initial occupancy of the facility, the receiving school district or school districts shall remit to the state a proportionate share of any financial hardship assistance provided for the project pursuant to Section 17075.10, if applicable.

(g) For a school district with an enrollment of 2,500 or less, an adjustment in enrollment projections shall not result in a loss of ongoing eligibility to that school district for a period of three years from the date of the approval of eligibility by the board.

#### EC Section 17072.10 states:

- (a) The board shall determine the maximum total new construction grant eligibility of an applicant by multiplying the number of unhoused pupils calculated pursuant to Article 3 (commencing with Section 17071.75) in each school district with an approved application for new construction, by the per-unhoused-pupil grant as follows:
- (1) Five thousand two hundred dollars (\$5,200) for elementary school pupils.
- (2) Five thousand five hundred dollars (\$5,500) for middle school pupils.
- (3) Seven thousand two hundred dollars (\$7,200) for high school pupils.
- (b) The board annually shall adjust the per-unhoused-pupil apportionment to reflect construction cost changes, as set forth in the statewide cost index for class B construction as determined by the board.
- (c) Regulations adopted by the board prior to July 1, 2000, that adjust the amounts identified in this section for qualifying individuals with exceptional needs, as defined in Section 56026, as amended after July 1, 2000, in consideration of the recommendations provided pursuant to Section 17072.15, shall continue in effect. An increase made to the per-unhoused-pupil grant amounts set forth in subdivision (a), on or after January 1, 2010, including, but not limited to, those made pursuant to Section 17072.11 on or after January 1, 2010, also shall be made to the per-unhoused-pupil who is a qualifying individual with exceptional needs grant amounts established pursuant to this subdivision. If an increase to the per-unhoused-pupil grant amounts differentiates among the pupil groups based on whether the pupils are elementary, middle, or high school pupils, the Office of Public School Construction shall recommend to the board, within 60 days of that increase, a methodology to adjust the per-unhoused-pupil grant amount for pupils who are qualifying individuals with exceptional needs so that those adjustments appropriately reflect the increases.
- (d) The board may establish a single supplemental per-unhoused-pupil grant in addition to the amounts specified in subdivision (a) based on the statewide average marginal difference in costs in instances where a project requires multilevel school facilities due to limited acreage. The application of a school district shall demonstrate that a practical alternative site is not available.
- (e) For a school district having an enrollment of 2,500 or less for the prior fiscal year, the board may approve a supplemental apportionment of up to seven thousand five hundred dollars (\$7,500) for any new construction project assistance. The amount of the supplemental apportionment authorized pursuant to this subdivision shall be adjusted in 2008 and every year thereafter by an amount equal to the percentage adjustment for class B construction.

#### EC Section 17072.20 states:

- (a) An applicant school district that has been determined by the board to meet the eligibility requirements for new construction funding set forth in Article 2 (commencing with Section 17071.10) or Article 3 (commencing with Section 17071.75) may submit at any time a request to the board for a project apportionment for all or a portion of the funding for which the school district is eligible.
- (b) The application shall include, but shall not be limited to, the school district's determination of the amount of state funding that the district is otherwise eligible for relating to site acquisition, site development, new construction, and hardship funding provided pursuant to Article 8 (commencing with Section 17075.10), if any. The amount shall be reduced by the amount of the alternative fee collected pursuant to subdivision (a) of Section 65995.7 of the Government Code if a reimbursement election or agreement pursuant to Section 65995.7 of the Government Code is not in effect.
- (c) The board shall verify and adjust, as necessary, and approve the district's application.

# EC Section 17072.30(a) states:

(a) Subject to the availability of funds, and to the determination of priority pursuant to Section 17072.25, if applicable, the board shall apportion funds to an eligible school district only upon the approval of the project by the Department of General Services pursuant to the Field Act, as defined in Section 17281, and certification by the school district that the required 50 percent matching funds from local sources have been expended by the district for the project, or have been deposited in the county fund, or will be expended by the district by the time the project is completed, in an amount at least equal to the proposed apportionment pursuant to this chapter, prior to release of the state funds.

# EC Section 17072.32(a) states:

(a) For any project that has received an apportionment pursuant to Section 17072.30, funding shall be released in amounts equal to the amount of the local match upon certification by the school district that the school district has entered into a binding contract for completion of the approved project.

#### EC Section 17072.35 states:

A grant for new construction may be used for any and all costs necessary to adequately house new pupils in any approved project, and those costs may only include the cost of design, engineering, testing, inspection, plan checking, construction management, site acquisition and development, evaluation and response action costs relating to hazardous substances at a new or existing schoolsite, demolition, construction, acquisition and installation of portable classrooms, landscaping, necessary utility costs, utility connections and other fees, equipment including telecommunication equipment to increase school security, furnishings, and the upgrading of electrical systems or the wiring or cabling of classrooms in order to accommodate educational technology. A grant for new construction may also be used to acquire an existing government or privately owned building, or a privately financed school building, and for the necessary costs of converting the government or privately owned building for

public school use. A grant for new construction may also be used for the costs of designs and materials that promote the efficient use of energy and water, the maximum use of natural lighting and indoor air quality, the use of recycled materials and materials that emit a minimum of toxic substances, the use of acoustics conducive to teaching and learning, and other characteristics of high performance schools.

School Facility Program (SFP) Regulation Section 1895.2 defines the following:

"Application" means a request pursuant to the Act to receive an eligibility determination and/or funding for a school project.

"Existing School Building Capacity" means the district's total capacity to house pupils as calculated pursuant to Sections 1859.30 through 1859.33.

Form SAB 50-01" means the Enrollment Certification/Projection, Form SAB 50-01 (Revised 05/09), and, when utilizing HSAA residency reporting, the High School Attendance Area Residency Reporting Worksheet (New 06/08), which are incorporated by reference.

"Form SAB 50-02" means the Existing School Building Capacity, Form SAB 50-02 (Revised 05/09), which is incorporated by reference.

"Form SAB 50-03" means the Eligibility Determination, Form SAB 50-03 (Revised 03/09), which is incorporated by reference.

"New Construction Adjusted Grant" means the New Construction Grant, plus any other funding provided by these Regulations. "New Construction Eligibility" means the result of the calculation determined in Education Code Section 17071.75.

"New Construction Grant" means the funding provided pursuant to Education Code Section 17072.10(a) and Sections 1859.71 and 1859.71.1.

"Pupil" means a student enrolled in any grade Kindergarten through grade twelve.

"School Building Capacity" shall have the meaning set forth in Education Code Section 17070.15(I).

# SFP Regulation Section 1589.20

A School District seeking a determination of eligibility for a SFP project shall complete and file the following documents with the OPSC:

- (a) For new construction, either districtwide, HSAA, or Super HSAA, or for modernization projects, the Form SAB 50-03.
- (b) For new construction projects, either districtwide, HSAA or Super HSAA, the Form SAB 50-01.
- (c) For new construction projects, the Form SAB 50-02.

#### SFP Regulation Section 1859.21

A School District seeking funding for a modernization or new construction project shall complete and file with the OPSC, the Form SAB 50-04.

#### SFP Regulation Section 1859.30

For new construction projects the district shall complete, on a one-time basis, the classroom inventory pursuant to Sections 1859.31 and 1859.32 and report that inventory on the Form SAB 50-02. Completion of the calculations made on this Form shall represent the district's new construction Existing School Building Capacity.

# SFP Regulation Section 1859.31

The district shall prepare a gross inventory consisting of all classrooms owned or leased in the district, the HSAA or Super HSAA as appropriate. For the purpose of this gross classroom inventory, the following shall be considered a classroom. Any classroom:

- (a) for which a contract was signed for the construction or acquisition of facilities or for which construction work has commenced at the time the SFP application for determination of eligibility is submitted to the OPSC;
- (b) constructed with funds from the LPP;
- (c) used for Special Day Class or Resource Specialist Programs;
- (d) that are standard classrooms, shops, science laboratories, computer laboratories, or computer classrooms;
- (e) acquired or created for Class Size Reduction purposes;
- (f) used for preschool programs;
- (g) converted to any non-classroom purpose including use by others;
- (h) with Housing and Community Development or Department of Housing insignia;
- (i) acquired for interim housing for a modernization project;
- (j) leased or purchased under the State Relocatable Program pursuant to Chapter 14 of Part 10 of the Education Code;
- (k) that have a waiver for continued use by the Board for Field Act exemptions;
- (I) used for Community School purposes;
- (m) included in a closed school.

# SFP Regulation Section 1859.32

After the gross classroom inventory has been prepared pursuant to Section 1859.31, it will be reduced by the following. Any classrooms:

- (a) abandoned and approved for replacement as a hardship under the provisions of the LPP:
- (b) at a school operated on a year-round schedule that has been used continuously for at least 50 percent of the time for preschool programs in the five years preceding the receipt of the application for determination of eligibility;
- (c) included in any new construction LPP project that has not received a Phase C apportionment;
- (d) that is portable and owned or leased by the district for 20 years or more that was approved for abandonment in a LPP project and the plans for the project had DSA approval prior to November 4, 1998;
- (e) that is a trailer and is transported/towed on its own wheels and axles;
- (f) used exclusively for regional occupational centers, regional occupational programs, child care, preschool and/or Adult Education Programs, and was built or acquired with funds specifically available for those purposes;
- (g) of less than 700 interior square feet;
- (h) originally built for instructional use, but converted to one of the following:
- (1) used continuously for school administration for at least five years prior to the submittal of the application to the OPSC for determination of eligibility.
- (2) used continuously for central or main district administration for at least five years prior to the submittal of the application to the OPSC for determination of eligibility.
- (3) used for school library purposes during the previous school year.
- (i) owned but leased to another district.

- (i) any portable classroom excluded by Education Code Section 17071.30.
- (k) that is permanent space and leased for less than five years.
- (I) any permanent classroom contained in a project for which the construction contract was signed between August 27, 1998 and November 18, 1998 and for which the district did not have full project eligibility under the LPP.
- (m) that was acquired with joint-use funds specifically available for that purpose.

# SFP Regulation Section 1859.33

The district shall identify by grade level, based on its most typical use for grades K-6, 7-8 or 9-12, or non-severe or severe Special Day Class education, each classroom included in the classroom inventory determined pursuant to Section 1859.31 and not excluded pursuant to Section 1859.32. These classrooms shall be reported on the Form SAB 50-02.

# SFP Regulation Section 1859.35

The district's existing school building capacity shall be determined by totaling the amount calculated in (a) and (b).

- (a) With the exception of classrooms for Special Day Class pupils for which the multiplier is indicated on the Form SAB 50-02, multiply the number of available classrooms in the district, the HSAA or the Super HSAA by the following: 25 for each K-6 classroom and 27 for each 7-12 classroom. Available classrooms shall be determined by the reduction of classrooms identified in Section 1859.32 from the gross classroom inventory prepared pursuant to Section 1859.31 and the inclusion of portable classrooms as provided pursuant to Education Code Section 17071.30 (a) or (b).
- (b) Multiply the K-6 pupil capacity of the elementary district, the unified district, the HSAA or the Super HSAA in a unified district as determined by the results of the calculations in (a) at the time of the initial determination of eligibility by six percent. When the elementary or unified district meets the Substantial Enrollment Requirement (SER) or qualifies for a waiver of the SER authorized by Education Code Sections 17017.6 and 17017.7(c), the amount reported in (b) shall be zero.

# SFP Regulation Section 1859.40

The district shall provide an enrollment Certification and report enrollment data, on the Form SAB 50-01. The information provided on this Form shall serve as the basis for determining a district's eligibility for New Construction funding. The enrollment projections generated by completing the Form SAB 50-01 shall be known as Cohort Projections for purposes of this section.

- (a) In addition, a School District that meets the eligibility criteria as specified in Education Code Section 17071.75(a)(1) and has applied for determination of eligibility pursuant to Section 1859.20, may submit a request for review of an Alternative Enrollment Projection to the OPSC and the DRU.
- (b) The request must contain all of the following to substantiate the Alternative Enrollment Projection methodology:
- (1) provide a description to the OPSC on how the district cannot adequately meet its housing needs at the impacted school sites, after considering all existing eligibility mechanisms available from the Cohort Projections;
- (2) a written explanation of the methodology for calculating the enrollment projections;

- (3) an electronic copy of the calculations used in determining the enrollment projections;
- (4) a disclosure of any assumptions that support the calculations of enrollment projections;
- (5) a minimum of three years or more, as determined necessary by the DRU, of historical data used in calculating the enrollment projections. The data must be verifiable, annually based, and geographically organized if the school district's boundaries have changed since the 2000 Census conducted by the United States Census Bureau.
- (6) a list of source(s) used to collect all applicable data with contact information for each data source:
- (7) a separate enrollment projection for each grade level;
- (8) a district-wide enrollment projection for any district that reports district-wide enrollment on the Form SAB 50-
- 01; or HSAA enrollment projection(s) for any district that reports enrollment for one or more HSAA(s) on the Form SAB 50-01; or Super HSAA enrollment projection(s) for any district that reports enrollment for one or more Super HSAA(s) on the Form SAB 50-01.

The eligibility generated by an Alternative Enrollment Projection shall be made available to eligible school districts pursuant to Education Code Section 17071.75(a)(1), that received the OPSC's and the DRU's approval of the Alternative Enrollment Projection, until the combined Apportionments for all funding requests utilizing eligibility available from the Alternative Enrollment Projection reaches \$500 million or the Board has no funds to apportion from the Kindergarten-University Public Education Facilities Bond Act of 2004.

# SFP Regulation Section 1859.42

- (a) Fifth-year projected enrollment with the exception of Special Day Class enrollment shall be calculated pursuant to the cohort survival enrollment projection system which is described as follows:
- (1) For all grades, using the current and three previous years of enrollment, determine the numerical change in enrollment between the current grade and the next lower grade in the previous year; determine the numerical change in enrollment between the previous year grade and the next lower grade in the second previous year; determine the numerical change in enrollment between the second previous year grade and the next lower grade in the third previous year. Determine the numerical change of kindergarten enrollment on the second previous and third previous year respectively. A district utilizing a fifth-year enrollment projection may calculate the kindergarten enrollment projection in accordance with Section 1859.42.1(b).
- (2) Compute the annual change in enrollment as explained in (1) for each grade. The annual change shall then be weighted by multiplying the most recent annual change in enrollment by three, the next most recent annual change by two, and the earliest annual change by one, and dividing the sum of the annual weighted changes for each grade by six. The result shall be the average annual change.
- (3) Calculate enrollment for each projection year by advancing the enrollment in each grade level through the five-year projection period, modifying the grade progression each year by the average annual change for each grade as computed in (2).

- (b) Tenth-year projected enrollment with the exception of Special Day Class enrollment shall be calculated pursuant to the cohort survival enrollment projection system which is described as follows:
- (1) For all grades, using the current and seven previous years of enrollment, determine the numerical change in enrollment between:
- (A) The current grade and the next lower grade in the first previous year;
- (B) The first previous year grade and the next lower grade in the second previous year;
- (C) The second previous year grade and the next lower grade in the third previous year;
- (D) The third previous year grade and the next lower grade in the fourth previous year;
- (E) The fourth previous year grade and the next lower grade in the fifth previous year:
- (F) The fifth previous year grade and the next lower grade in the sixth previous year:
- (G) The sixth previous year grade and the next lower grade in the seventh previous year;
- (H) Determine the numerical change of kindergarten enrollment using the previous year's kindergarten enrollment in place of the next lower grade in the previous year for each step in (A) through (G), respectively.
- (2) Compute the annual change in enrollment as explained in (1) for each grade. The annual change shall then be weighted by multiplying the most recent annual change in enrollment by seven, the next most recent annual change by six, the next most recent annual change by five, the next most recent annual change by four, the next most recent annual change by three, the next most recent annual change by two, and the earliest annual change by one, and dividing the sum of the annual weighted changes for each grade by 28. The result shall be the average annual change.
- (3) Calculate enrollment for each projection year by advancing the latest enrollment in each grade through the ten-year projection period, modifying the grade progression each year by the average annual change for each grade as computed in (2).
- (c) The projected enrollment of a HSAA or Super HSAA shall be computed in the same manner as that set forth in this section, except that the enrollment used in such computation shall be that of the HSAA or Super HSAA rather than the entire district.

### SFP Regulation Section 1859.42.1

A district utilizing a fifth-year enrollment projection pursuant to Section 1859.42(a), except when reporting on a HSAA or Super HSAA basis pursuant to Section 1859.41.1(b), may supplement the enrollment projection with any of the following:

- (a) The number of pupils as reported by the district on Form SAB 50-01, that will reside in dwelling units included in an approved and valid tentative or final subdivision map that exceed the number of pupils projected as a result of the cohort survival method for that tentative or final subdivision map. The augmentation shall be calculated as follows:
- (1) Calculate a first year projection by advancing the current enrollment as reported on Form SAB 50-01 by one year for each grade level without applying

the average annual change. For kindergarten, the first year projection shall be the same as the reported current enrollment.

- (2) Subtract the current enrollment progressed one year for each grade level as determined in (1) from the one-year projection of enrollment for each grade level as determined in Section 1859.42(a). If the computation results in a negative number, the number shall be zero.
- (3) Divide the current enrollment progressed one year for each grade level by the sum of the current enrollment progressed one year in all grade levels.
- (4) Multiply the number of housing units in the approved and valid tentative or final subdivision maps by the pupil yield factor provided on the Form SAB 50-01.
- (5) Multiply the number of pupils determined in (4) by the percentages determined in (3) for each grade.
- (6) Subtract five times the value determined in (2) from the value determined in
- (5). If the computation results in a negative number, the number shall be zero.
- (7) Add the value in (6) to the fifth year of projected enrollment as computed in Section 1859.42(a) to establish the augmented projection of enrollment.
- (8) For districts with HSAA reporting, the augmentation as provided in this section may include only dwelling units located in the HSAA or Super HSAA.
- (b) The number of children born as reported on the Form SAB 50-01 that will attend kindergarten within the district or HSAA in the enrollment year that begins during the fifth calendar year following the year in which the children were born, as determined through the birth-attendance rate. For the purposes of this section, children born in a given calendar year will be considered to all begin school in the same enrollment year. For the purposes of this section, the number of children born shall be referred to as births. The augmentation shall be calculated as follows:
- (1) For current and each of the three previous years of enrollment reported on the Form SAB 50-01, determine the yearly birth-attendance rate by dividing the kindergarten enrollment by the number of births from the fifth preceding calendar year. Add the four yearly birth-attendance rates together and divide by four. The result will be the average birth-attendance rate.
- (2) The number of births must be as reported by the Department of Health Services by place of residence. A district may utilize one of the following:
- (A) Births as reported by County.
- (B) Births as reported by Zip Code. The district must report the ZIP Codes the district or HSAA will serve for the current year and three previous years. If a district serves only a portion of a ZIP Code, and if less than 10 percent of the population of that ZIP Code resides within the portion served by the district, the district must report that ZIP Code, but may choose not to count the births within that ZIP Code for the purposes of this section.
- (3) Calculate the kindergarten enrollment projection by multiplying the average birth-attendance rate by the number of births five years prior to the applicable projected enrollment year.
- (4) For years in which the Department of Health Services has not yet reported the number of births, the number of births shall be determined by:
- (A) Adding the three previous years' number of births and dividing by three.
- (B) For years in which more than one year of births has not yet been reported, the first birth number shall be calculated per (A), and subsequent years shall be calculated using (A), with the previous averaged births acting as the previous year births.

- (c) Modified weighting that best represents the enrollment trends of the district to supplant the weighting method used to calculate the average annual change in Section 1859.42(a)(2). The modified weighting shall be calculated as follows:
- (1) A district choosing to utilize a modified weighting method must submit enrollment data from 14 years immediately prior to those included on the Form SAB 50-01. In total, 18 consecutive years of enrollment must be submitted. Any enrollment information submitted in addition to the Form SAB 50-01 must meet all the requirements as provided for Parts A and C on the Form SAB 50-01.
- (2) Utilizing the 18 years of enrollment data, calculate three sets of ten historical enrollment projections. These projections cannot be supplemented with (a) and (b) above and are made as follows:
- (A) For each of the ten enrollment projections determine the numerical change in enrollment utilizing the calculations in Section 1859.42(a)(1), starting with the 14th previous year as the current year, progressing one year for each of the projections with the tenth projection being made with the fifth previous year as the current year. When calculating the ten enrollment projections, the five most recent enrollment years shall not be used.
- (B) Compute the average annual change for each of the ten projections utilizing the calculations per Section 1859.42(a)(2). Calculate enrollment for each projection year by advancing the enrollment in each grade level through the five-year projection period, modifying the grade progression each year by the average annual change for each grade as computed in this paragraph. This set of ten projections shall be the "1-2-3" projections.
- (C) Repeat (A) above, but calculate the average annual change by multiplying the most recent annual change in the enrollment by one, the next most recent annual change by two, and the earliest annual change by three, and dividing the sum of the annual weight changes for each grade by six. Calculate enrollment for each projection year by advancing the enrollment in each grade level through the five-year projection period, modifying the grade progression each year by the average annual change for each grade as computed in this paragraph. This set of ten projections shall be the "3-2-1" projections.
- (D) Repeat (A) above, but calculate the average annual change by dividing the sum of the annual changes for each grade by three. Calculate enrollment for each projection year by advancing the enrollment in each grade level through the five-year projection period, modifying the grade progression each year by the average annual change for each grade as computed in this paragraph. This set of ten projections shall be the "1-1-1" projections.
- (3) For the ninth previous year through the current year as reported on the Form SAB 50-01 determine the actual enrollment for that year per grade category. For the purposes of this section, grade category shall mean kindergarten through sixth grade, seventh grade through eighth grade, and ninth grade through twelfth grade. Determine the actual enrollment for each grade category by totaling the enrollment from the grades within that grade category.
- (4) For each of the ten enrollment projections within each of the three projection types, "1-2-3", "3-2-1" and "1-1-1", determine the percentage of accuracy. The percentage of accuracy shall be the projected total enrollment for a grade category minus the actual total enrollment for that grade category five years after divided by the actual grade category total five years later and multiplied by 100, rounded to two significant figures.

- (5) Calculate the absolute value of the percentage of accuracy as determined in(4) above.
- (6) Determine the (x,y) coordinate for each percentage of accuracy as determined in (5), with x being the distance from the y-axis and representing time, and y being the distance from the x-axis and representing the percentage of accuracy, as follows:
- (A) The x coordinate shall be assigned based on 30 enrollment projections made in (2). Projections made with the fourteenth previous year as the current year shall have an x value of one, progressing one year for each of the projections with tenth projection being made with the fifth previous year as the current year and having an x value of ten.
- (B) The y coordinate shall be the distance from zero as calculated in (5), above.
- (7) Using Microsoft Office Excel 2003 or a similar tool, plot each point from (6) onto graphs. Districts must only generate graphs for the grade categories that are reported on the Form SAB 50-01. The points shall be graphed as follows:
- (A) Graph one shall be all kindergarten through sixth grade comparisons for "1-2-3" projections.
- (B) Graph two shall be all seventh grade through eighth grade comparisons for "1-2-3" projections.
- (C) Graph three shall be all ninth grade through twelfth grade comparisons for "1-2-3" projections.
- (D) Graph four shall be all kindergarten through sixth grade comparisons for "3-2-1" projections.
- (E) Graph five shall be all seventh grade through eighth grade comparisons for "3-2-1" projections.
- (F) Graph six shall be all ninth grade through twelfth grade comparisons for "3-2-1" projections.
- (G) Graph seven shall be all kindergarten through sixth grade comparisons for "1-1-1" projections.
- (H) Graph eight shall be all seventh grade through eighth grade comparisons for "1-1-1" projections.
- (I) Graph nine shall be all ninth grade through twelfth grade comparisons for "1-1-1" projections.
- (8) For each of the graphs in (7), using Microsoft Office Excel 2003 or a similar tool, determine the Linear Regression equation.
- (9) For each projection type, "1-2-3", "3-2-1" and "1-1-1", determine the average Linear Regression equation:
- (A) Each equation shall be in the format y = (m \* x) + b, where m is the slope and b is the y-axis intercept.
- (B) Determine the average m for each projection type by adding the m's together and dividing by the number of m's. The number should be one to three and equal to the number of grade categories a district reports on the Form SAB 50-01.
- (C) Determine the average b for each projection type by adding the b's together and dividing by the number of b's. The number should be one to three and equal to the number of grade categories a district reports on the Form SAB 50-01.
- (D) Generate the average Linear Regression equation as show in (A) above, for each projection type by creating three new equations using the average m and b from (B) and (C) above.
- (10) Determine the modified weighting that best represents the trends of the district by:

- (A) Calculate the three average Linear Regression equations by replacing the x variable with 15.
- (B) Determine the absolute value of y for the three results
- (C) The projection type with the result closest to zero, or the smallest number, shall be the modified weighting method that best represents the trends of the district. For the purposes of (c), this shall be the weighting method used when determining the district's projection in Section 1859.42(a)(2).
- (11) Additionally, a district may propose a fourth weighting method for consideration. The alternative weights shall be only positive whole numbers. The district must follow steps (2) through (10) in this Section using the proposed additional alternative weighting method and determine that the result of (10) is closer to zero than any of the three projection types, "1-2-3", "3-2-1" and "1-1-1".

# SFP Regulation Section 1859.43

The district enrollment, as reported on the Form SAB 50-01, shall be used to calculate the district's projected Special Day Class enrollment. The OPSC shall use the following methodology to determine the district's projected enrollment: (a) For the purposes of this section the final year shall refer to the fifth or tenth-year as determined in projection method used for projecting non-Special Day Class enrollment in Section 1859.42. The projected enrollment of Special Day Class students served by a school district shall be computed by multiplying the total reported enrollment of Special Day Class students by the final-year projection of the same grade level of students as determined by Section 1859.42. The resulting value shall be divided by the current enrollment of the same students as provided on Form SAB 50-01.

- (b) The projected enrollment of Special Day Class students served by a county office of education shall be computed using either (1) or (2). A county office of education that utilized a fifth-year projection when projecting non-Special Day Class enrollment per Section 1859.42 must utilize a fifth-year projection for projecting its Special Day Class enrollment. A county office of education that utilized a tenth-year projection when projecting its non-Special Day Class enrollment per Section 1859.42 must utilize a tenth-year projection for its Special Day Class enrollment.
- (1) Fifth-year projection enrollment shall be calculated as follows:
- (A) Determine the percentage change in total Special Day Class enrollment from the previous year to the current year; determine the percentage change in total Special Day Class enrollment in the second previous year to the previous year; determine the percentage change in total Special Day Class enrollment in the third previous year to the second previous year. To determine the average annual change, add the three percentage changes and divide by three.
- (B) The current Special Day Class enrollment provided by the county office of education as reported on Form SAB 50-01, shall be adjusted by the average annual percentage change in (A) for each year until the five-year projected enrollment has been determined.
- (2) Tenth-year enrollment projection shall be calculated as follows:
- (A) Calculate the average annual change as follows:
- 1. Determine the percentage change in total Special Day Class enrollment from the previous year to the current year;
- 2. Determine the percentage change in total Special Day Class enrollment in the second previous year to the previous year;

- 3. Determine the percentage change in total Special Day Class enrollment in the third previous year to the second previous year;
- 4. Determine the percentage change in total Special Day Class enrollment in the fourth previous year to the third previous year;
- 5. Determine the percentage change in total Special Day Class enrollment in the fifth previous year to the fourth previous year;
- 6. Determine the percentage change in total Special Day Class enrollment in the sixth previous year to the fifth previous year;
- 7. Determine the percentage change in total Special Day Class enrollment in the seventh previous year to the sixth previous year.
- 8. To determine the average annual change, add the seven percentage changes and divide by seven.
- (B) The current Special Day Class enrollment provided by the county office of education as reported on Form SAB 50-01, shall be adjusted by the average annual percentage change in 8. above, for each year until the tenth-year projected enrollment has been determined.

# SFP Regulation Section 1859.50

The district shall calculate its eligibility determination by completion of the Form SAB 50-03. Eligibility determination for New Construction Grant(s) may be requested on either a district-wide basis, a HSAA or Super HSAA basis. If a district requests to have its eligibility determination made on a district-wide basis, eligibility for future grants in the district must be filed on the same basis for a period of five years from the date the district received an apportionment that was justified by eligibility determined on a district-wide basis.

If a district requests to re-file its eligibility determination from district-wide to HSAA or Super HSAA after the five year time period has elapsed, the existing school building capacity in the HSAA or Super HSAA will be determined based on the classrooms available in the HSAA or Super HSAA at the time of the initial district-wide request for eligibility determination. Once the baseline eligibility has been determined for the HSAA or Super HSAA, it will be adjusted for classrooms constructed, funded or acquired in that HSAA or Super HSAA as provided by Section 1859.51.

If the district requests to have its eligibility determination made on a HSAA or Super HSAA, it must meet the criteria of Section 1859.41.

The calculated eligibility on the Form SAB 50-03, is the initial eligibility of the district, the HSAA or Super HSAA and shall be referenced as the baseline eligibility for future SFP funding. The baseline eligibility is the basis for filing Form SAB 50-04, for a new construction SFP grant.

If a special education program and the title to the related facilities is transferred between a school district and county office of education after the baseline eligibility was established by the Board, the following shall be required if the title transfer took place after January 1, 2007, or if requested by the school district and county office of education due to a title transfer that took place prior to January 1, 2007:

- (a) The sending School District's existing school building capacity shall be adjusted pursuant to Section 1859.51(r).
- (b) The receiving School District's existing school building capacity shall be adjusted pursuant to Section 1859.51(i).
- (c) The sending School District's enrollment projection shall be adjusted pursuant to Education Code Section 17071.75(f).
- (d) The receiving School District shall remit to the State a proportionate share of any financial hardship assistance provided for the project as described in Section 1859.106.

For purposes of this paragraph, the transfer of title to facilities shall also include:

- (1) A pre-existing lease, for the duration of more than five years whether in a single lease or cumulative total of several leases, of the receiving School District's facilities by the sending School District that is terminated after transfer of the special education program takes place.
- (2) A lease, for the duration of more than five years whether in a single lease or cumulative total of several leases, of the sending School District's facilities by the receiving School District.

There shall not be any further adjustments made as a result of any subsequent transfers of that program for a period of five years from the date of the initial transfer or before all applicable funds have been remitted to the State as a result of the initial transfer. Both School Districts shall submit a Form SAB 50-01 for enrollment changes immediately upon transfer of title.

A district affected by a reorganization election on or after November 4, 1998 may file an application for a determination of new construction baseline eligibility after a successful reorganization election.

#### SFP Regulation Section 1859.51

The baseline eligibility for new construction determined on the Form SAB 50-03 will be adjusted as follows:

- (a) Reduced by the number of pupils provided grants in a new construction SFP project and by the number of pupils that received a Preliminary Apportionment pursuant to Section 1859.140 or a Preliminary Charter School Apportionment pursuant to Section 1859.162.2.
- (b) Reduced by the number of pupils housed, based on the loading standards pursuant to Education Code Section 17071.25(a)(2)(A), in a new construction LPP project funded under the provisions of the LPP pursuant to Sections 1859.12 or 1859.13.
- (c) Reduced by the number of pupils housed in additional classrooms constructed or purchased based on the loading standards, pursuant to Education Code Section 17071.25(a)(2)(A), in a modernization SFP project.
- (d) Adjusted as a result of the audit findings made pursuant to Sections 1859.90, 1859.90.3 and 1859.105.
- (e) Increased/decreased by changes in projected enrollment in subsequent enrollment reporting years for all districts using a fifth-year projection or a tenth-year projection, except decreases as provided in (j) below.

For all funding requests received by OPSC on or after June 6, 2017, OPSC will notify the School District in writing that OPSC is scheduled to begin processing

the School District's Form SAB 50-04 and that the School District shall submit the Form SAB 50-01 based on school district enrollment data, as shown in the table below:

OPSC Received Date of Form SAB 50-01	Enrollment Reporting Year
July 1 through October 31	Submit Prior Fiscal Year Enrollment Data
November 1 through June 30	Submit Current Fiscal Year Enrollment Data

OPSC may return the Form SAB 50-04 to the School District for failure to submit the Form SAB 50-01 within 90 calendar days of OPSC's notification.

- (f) Adjusted as a result of errors or omissions by the district or by the OPSC.
- (g) Adjusted as a result of amendments to these Regulations that affect the eligibility.
- (h) Increased by the number of pupils eligible for grants pursuant to Section 1859.82.1(b)(4)(A) or 1859.82.2(b)(4)(A).
- (i) Reduced by the number of pupils housed, based on loading standards pursuant to Education Code Section 17071.25(a)(2)(A), in any Classroom Provided after the baseline eligibility was determined by the Board with the exception of those pupils housed or to be housed in a classroom:
- (1) That is a trailer and transportable/towed on its own wheels and axles.
- (2) Of less than 700 interior square feet.
- (3) That is a portable classroom, leased pursuant to Chapter 14 (commencing with Section 17085) of the Education Code.
- (4) That is a portable classroom leased for a period of less than five years, whether in a single lease or cumulative total of several leases.
- (5) That is a portable classroom that needs to be leased beyond five years to provide interim housing in a modernization or new construction project provided the cumulative lease term does not exceed a specified time period as determined by the SAB not to exceed three years on each qualifying project. For this purpose, a project means all work contained in a single set of construction plans.
- (6) Where the contract for the lease, lease-purchase, purchase, or construction of the classroom was made prior to January 1, 2000.
- (7) That is included in a SFP project where the district has funded a portion of the project beyond its required district contribution and the pupil capacity of the classroom does not exceed 150 percent of the number of pupils receiving a new construction grant (rounded up) for the SFP project.
- (8) That was acquired with joint-use funds specifically available for that purpose.
- (9) That was acquired with career technical education funds specifically available pursuant to Education Code Section 17078.72.
- (10) That was built or acquired exclusively for regional occupational centers, regional occupational programs, child care, preschool and/or Adult Education Programs, and with funds specifically available for those purposes.
- (11) That replaces a classroom, previously included in the determination of the district's new construction eligibility pursuant to Education Code Section 17071.75, in a project funded by the district without participation from the State and the district permanently removes the replaced facility from classroom use immediately after the replacement classroom is occupied.
- (12) That was constructed with Overcrowding Relief Grant funds specifically available for that purpose.
- (j) For Small School Districts:

- (1) Decreased by any reduction in projected enrollment that follows a three-year period after the district's eligibility was approved by the Board, and either (A) or (B), as applicable:
- (A) Increased/decreased by changes in projected enrollment in the 2016/2017 enrollment year using a fifth-year projection or a tenth-year projection if the Form SAB 50-01 was received at OPSC by October 31, 2017.
- (B) Increased/decreased by changes in projected enrollment in subsequent enrollment reporting years following 2016/2017 using a fifth-year projection or a tenth-year projection.
- (2) If the Small School District does not submit an adjustment under (A) or (B) prior to OPSC notification of its schedule to begin processing the School District's request for new construction funding that was received by OPSC on or after November 1, 2012, then the requirements of (e) shall apply.
- (k) Adjusted for any change in classroom inventory as a result of a reorganization election.
- (I) For classroom loading standards adopted by the Board for non-severely disabled individuals with exceptional needs and severely disabled individuals with exceptional needs.
- (m) As directed by the Board due to a finding of a Material Inaccuracy pursuant to Regulation Section 1859.104.1.
- (n) Increased by the number of pupils that received a Preliminary Apportionment that was rescinded pursuant to Section 1859.148 or a Preliminary Charter School Apportionment that was rescinded pursuant to Section 1859.166.
- (o) Adjusted for operational grant changes as determined/provided by the California Department of Education.
- (p) For a HSAA district with Preliminary Apportionments within the 2002 or 2004 Critically Overcrowded School Facilities Account as follows:
- (1) Decreased by the number of pupils that received a Preliminary Apportionment, distributed proportionately among HSAAs in which the pupils used to justify the conversion of the Preliminary Apportionment were enrolled but did not reside.
- (2) In the subsequent enrollment reporting year after verification of Occupancy of a project, increased by the number of pupils equal to the reduction due to Section 1859.51(p)(1), for the project which was occupied.
- (3) Increased by the number of pupils equal to the reduction due to Section 1859.51(p)(1), for a Preliminary Apportionment rescinded pursuant to the provisions of Section 1859.148.
- (q) Adjusted by the difference between the Alternative Enrollment Projection for the current enrollment reporting year and the projected enrollment determined pursuant to Section 1859.42 for the current enrollment reporting year, or by the eligibility remaining from this calculation that can no longer be utilized if the funds made available pursuant to Education Code Section 17071.75(a)(1)(A) have been exhausted.
- (r) Adjusted pursuant to Education Code Section 17071.75(b)(2) by the number of pupils housed, based on the loading standards pursuant to Education Code Section 17071.25(a)(2)(A), in any classroom(s) where title was relinquished to the School District receiving the transferred classroom(s).
- (s) Increased by the capacity of classrooms that meet all of the following:
- (1) The classrooms are included in an Approved Application that have a qualifying health and safety threat pursuant to Sections 1859.82.1 or 185.9.82.2

that were originally included in the district's baseline eligibility, except the district did not have the current enrollment to support the replacement and funding of those classrooms.

- (2) The classrooms are included in an Approved Application pursuant to Sections 1859.82.1 or 1859.82.2 and did not receive funding as part of that project and were demolished or removed from classroom use. Buildings removed from K-12 classroom use that remain on the school site will be identified on a list published on OPSC's website.
- (3) The Board shall approve the adjustment upon receiving the local school board resolution acknowledging that the buildings have been removed from K-12 classroom use.

### SFP Regulation Section 1859.51.1

For any pupils that were reduced from the district's New Construction Eligibility in accordance with Section 1859.51(i) due to the construction contract being signed prior to the submission of the Approved Application, the district may request an increase to the new construction baseline eligibility pursuant to one of the following:

- (a) By the number of pupils in which the district received a second reduction of pupils due to receiving State funding for classrooms included in a construction contract signed more than 180 days from the date the Approved Application was received by the OPSC. This request may be submitted in writing to the OPSC by the authorized District Representative no later than 120 days after this proposed regulation is in effect.
- (b) By the number of pupils previously reduced from the baseline due to the construction contract exceeding 180 days from filing an Approved Application for those classrooms in the project and that are included in a request for State funding pursuant to Section 1859.70.2.
- (c) By the number of pupils previously reduced from the baseline due to the District reporting the signing of contracts for construction or acquisition of classrooms prior to filing an Approved Application for those classrooms and where those classrooms are included in a current request for State funding pursuant to Section 1859.70.

April 3, 2024 **New Construction - Adjusted Grant Approval SAB Meeting:** 

#### APPLICANT DATA PTN: Pioneer Union Elementary 73379 - 001 County: Butte

District-wide

#### Filing Basis: HISTORY OF PROJECT FUNDING

	Fund Code	Proposition	Previously Authorized	Authorized This Action	State Apportionment This Action
State Share					
Fac Hrdshp Design Grant	051-500	51	\$ 150,757.60 \$	88,997.60	
NC/Add. Grant	001-2324	GF		4,134,296.80 \$	4,134,296.80
Applicant Share					
<b>District Contribution</b>			61,760.00	4,312,292.00	
Financial Hardship	051-500	51	88,997.60	(88,997.60)	
Total			\$ 301,515.20 \$	8,446,588.80 \$	4,134,296.80

Proposition 51 Bonds/2016-Nov.; General Funds 2023/2024 **Funding Sources:** 

50/73379-00-002

Berry Creek Elementary

Applicant:

**Application No:** 

School Name:

APPLICATION	DATA	PROGRAM GRANT DATA					
Type of Project:	Elementary School	Automatic Sprinkler System	\$	15,294.00			
Pupils Assigned:	<b>K-6</b> : 46	Base Grant	\$	892,210.00			
	<b>7-8</b> : 10	Fire Detection	\$	1,124.00			
Number of Classrooms:	5	Geographic Location	\$	142,716.00			
Addition to Existing Site:	No	Off Site	\$	34,076.00			
Master Plan Acres:	6.6	Project Assistance	\$	9,645.00			
Recommended Acres:	6.6	Service Site Development	\$	1,085,836.00			
Existing Acres:	5.29	Small Size Project	\$	35,688.00			
Geographic Location	5%	Utilities	\$	132,936.00			
		General Site	\$	168,048.00			
		New School Allowance	\$	1,856,479.00			
		Total State Share (50%)	\$	4,374,052.00			
		Applicant Share (50%)		4,374,052.00			
		Total Project Cost	\$	8,748,104.00			

A valid Fund Release Authorization (Form SAB 50-05) must be signed by the designated District Representative and must be received by the Office of Public School Construction prior to 11:59 p.m. within 180 calendar days of SAB approval of the Apportionment for this project. The form may be submitted electronically via OPSC Online or via email to OPSCApplicationReviewTeam@dgs.ca.gov.

STIPULATED TERMS & NEXT STEPS

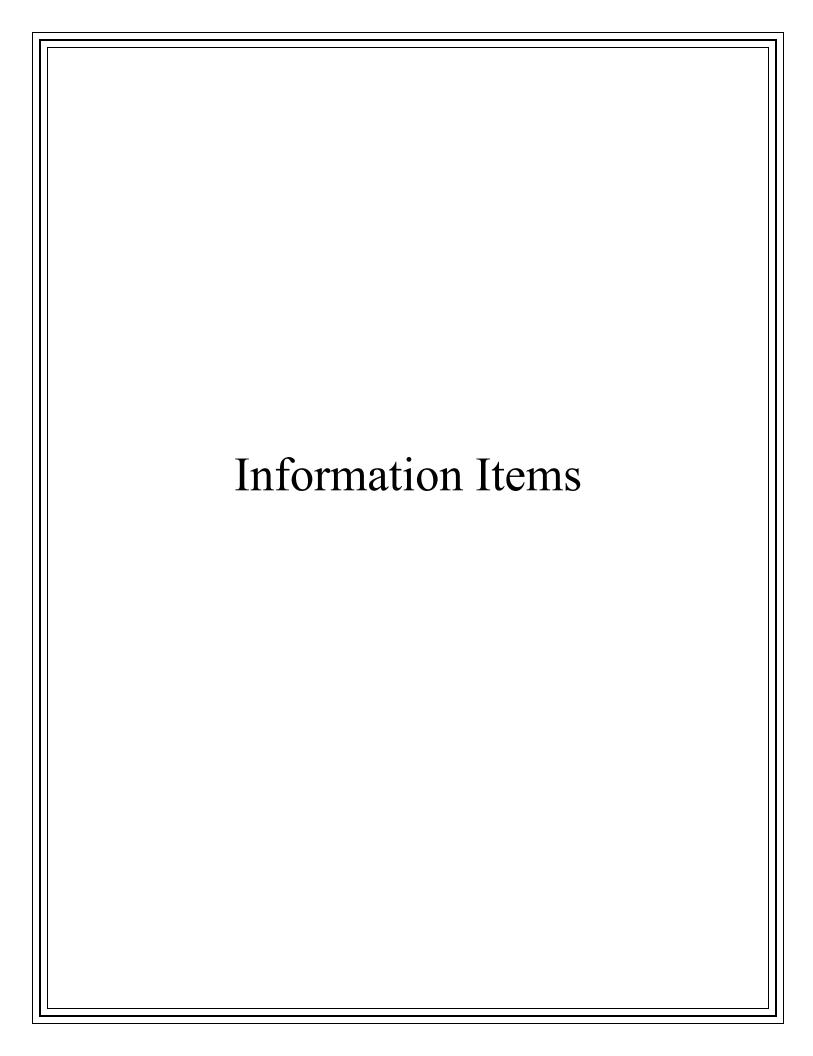
The Applicant shall ensure that it is in compliance with all applicable laws, regulations and certifications it made on the program forms.

The Applicant is required to submit a signed Grant Agreement for the project prior to or concurrent with a valid Fund Release Authorization (Form SAB 50-05). Failure to submit an executed Grant Agreement and valid Form SAB 50-05 prior to the deadline shall result in the Apportionment being rescinded without further board action.

The Applicant is responsible for ensuring that the project is compliant with Prevailing Wage Monitoring and/or Labor Compliance Program requirements at the time construction contracts are executed and/or construction commenced.

Pursuant to action taken by the Board on April 3, 2024, the District's New Construction baseline eligibility will be reestablished to 46 pupil grants at the K-6 grade level and 10 pupil grants at the 7-8 grade level and then will be reduced to zero with approval of this item.

Pursuant to action taken by the Board on April 3, 2024, the design funding previously approved for the project under Application Number 51/73379-00-001 will be offset from the approval of this application (Application Number 50/73379-00-002), as the design made from the proceeds of that approval constitutes the work that will be completed in this application.



# **TENTATIVE WORKLOAD**

May 2024

# **ACTION ITEMS**

Priority Funding Apportionments

# REPORTS, DISCUSSION and INFORMATION ITEMS

Standard Information Items

# FINANCIAL REPORTS

Status of Fund Releases Status of Funds

# **TENTATIVE WORKLOAD**

June 2024

# **ACTION ITEMS**

# REPORTS, DISCUSSION and INFORMATION ITEMS

Standard Information Items

# FINANCIAL REPORTS

Status of Fund Releases Status of Funds

# **TENTATIVE WORKLOAD**

July 2024

# <u>ACTION ITEMS</u>

# REPORTS, DISCUSSION and INFORMATION ITEMS

Standard Information Items

# FINANCIAL REPORTS

Status of Fund Releases
Status of Funds

APPEALS
Received as of February 29, 2024

Appeal Received Date	<u>District/County</u>	Tentative SAB Date*	<u>Description</u>
6/23/2022	Wasco Union ESD/Kern	TBD	District requests funding for a new construction project based on an enrollment period that is different from the enrollment period in which the application was processed.
1/19/2024	Santa Rita Union/Monterey	5/22/2024	District requests reinstatement of a new construction project and approval of an additional extension to the Substantial Progress deadline for the application.

<sup>\*</sup>Please note: Tentative SAB Date is not a guaranteed meeting date and may be subject to change.

# STATE ALLOCATION BOARD MEETING DATES

The State Allocation Board (SAB) meeting dates for the 2024 calendar year are as follows:

Board Date*	Type of Meeting
May 22, 2024	Monthly (Consent/Appeals/Action)
June 26, 2024	Monthly (Consent/Appeals/Action)
July 24, 2024	Monthly (Consent/Appeals/Action)
August 28, 2024	Monthly (Consent/Appeals/Action)
September 25, 2024	Monthly (Consent/Appeals/Action)
October 23, 2024	Monthly (Consent/Appeals/Action)
December 2024	Monthly (Consent/Appeals/Action)

<sup>\*</sup>The projected board dates and time will be determined upon the discussion with the Chair based on workload.

The SAB meets at 4:00 p.m. when the State Legislature is in session and at 3:00 p.m. when the State Legislature is out on recess.

Due to scheduling changes within the Legislature, some of the SAB meetings may be canceled or changed with short notice.

# **INFORMATION ITEM**

# SCHOOL FACILITY PROGRAM NEW CONSTRUCTION AND MODERNIZATION UNFUNDED LIST

(as of February 28, 2024)

The New Construction and Modernization projects on this list have received an "unfunded" approval by the State Allocation Board (SAB). Note than an "unfunded" approval does not guarantee a future apportionment by the SAB.

Published monthly in the SAB Agenda.

This report is also located on the **OPSC Website** 

Unfunded Approvals as of February 28, 2024 SAB

County	School District	Application Number	Program	Approval	Received Date	SAB Unfunded Approval	Financial Hardship Apportionment	Loan	State Share	Total Apportionment	Cumulative Amount	Submitted Certification Letter November 2023	Grant Agreement Received as of 03/06/2024
SANTA CLARA	GILROY UNIFIED	54/69484-00-003	Charter	D	6/2/2022	10/26/2022	0.00	186,440.70	186,440.70	372,881.40	372,881.40	Yes	Yes
SANTA CLARA	GILROY UNIFIED	54/69484-00-004	Charter	D	6/2/2022	10/26/2022	0.00	88,864.10	88,864.10	177,728.20	550,609.60	Yes	Yes
ALAMEDA	OAKLAND UNIFIED	54/61259-00-012	Charter	D	6/3/2022	10/26/2022	0.00	1,434,748.20	1,434,748.20	2,869,496.40	3,420,106.00	Yes	Yes
SACRAMENTO	SACRAMENTO CITY UNIFIED	54/67439-00-009	Charter	D	6/3/2022	10/26/2022	0.00	538,007.10	538,007.10	1,076,014.20	4,496,120.20	No	No
MENDOCINO	POINT ARENA JOINT UNION HIGH	54/65599-00-001	Charter	D	6/3/2022	7/25/2023	0.00	35,765.50	35,765.50	71,531.00	4,567,651.20	Yes	Yes
SAN DIEGO	SAN DIEGO UNIFIED	54/68338-02-003	Charter	D	6/3/2022	7/25/2023	0.00	0.00	836,553.50	836,553.50	5,404,204.70	No	Yes
SAN DIEGO	SAN DIEGO UNIFIED	54/68338-02-004	Charter	D	6/3/2022	7/25/2023	0.00	0.00	715,159.50	715,159.50	6,119,364.20	No	Yes
SACRAMENTO	NATOMAS UNIFIED	54/75283-00-012	Charter	D	6/3/2022	9/27/2023	0.00	0.00	1,145,642.00	1,145,642.00	7,265,006.20	Yes	Yes
SACRAMENTO	NATOMAS UNIFIED	54/75283-00-013	Charter	D	6/3/2022	9/27/2023	0.00	0.00	313,426.10	313,426.10	7,578,432.30	Yes	Yes
LOS ANGELES	LOS ANGELES UNIFIED	54/64733-00-104	Charter	S	5/2/2022	10/23/2023	0.00	4,940,000.00	4,940,000.00	9,880,000.00	17,458,432.30	Yes	Yes
SAN DIEGO	SAN DIEGO UNIFIED	54/68338-06-001	Charter	D	6/3/2022	12/4/2023	0.00	0.00	1,258,718.70	1,258,718.70	18,717,151.00	No	No
SAN DIEGO	SAN DIEGO UNIFIED	54/68338-06-002	Charter	D	6/3/2022	12/4/2023	0.00	0.00	376,548.00	376,548.00	19,093,699.00	No	No
SANTA BARBARA	LOMPOC UNIFIED	54/69229-00-001	Charter	G	1/23/2023	12/4/2023	0.00	0.00	6,233,584.20	6,233,584.20	25,327,283.20	No	No
SOLANO	VALLEJO CITY UNIFIED	54/70581-00-004	Charter	G	2/28/2023	12/4/2023	0.00	317,285.80	317,285.80	634,571.60	25,961,854.80	Yes	Yes
SOLANO	VALLEJO CITY UNIFIED	54/70581-00-005	Charter	G	2/28/2023	12/4/2023	0.00	14,778,952.70	14,778,952.70	29,557,905.40	55,519,760.20	Yes	Yes
SOLANO	VALLEJO CITY UNIFIED	54/70581-00-006	Charter	G	2/28/2023	12/4/2023	0.00	21,326,412.90	21,326,412.90	42,652,825.80	98,172,586.00	Yes	Yes
SOLANO	VALLEJO CITY UNIFIED	54/70581-00-007	Charter	G	2/28/2023	12/4/2023	0.00	576,990.20	576,990.20	1,153,980.40	99,326,566.40	Yes	Yes
SACRAMENTO	TWIN RIVERS UNIFIED	54/76505-00-009	Charter	D	6/3/2022	2/28/2024	0.00	917,792.00	917,792.00	1,835,584.00	101,162,150.40	No	Yes
						Total	\$0.00	\$45,141,259.20	\$56,020,891.20	\$101,162,150.40			

<sup>\*</sup>This Unfunded List (Lack of AB 55 Loans) includes \$20.9 million for 13 projects for Charter School Facilities Program Preliminary Apportionments for Design and Site Funding.

County	School District	Application Number	Program	Approval	Received Date	SAB Date	Financial Hardship Apportionment	Loan	State Share	Total Apportionment	Prop. 47	Prop. 55	Prop. 1D	Prop. 51
SACRAMENTO	SAN JUAN UNIFIED	54/67447-00-007	Charter	Р	6/5/2017	12/11/2018	0.00	0.00	3,855,763.80	3,855,763.80	0.00	0.00	3,855,763.80	0.00
BUTTE	CHICO UNIFIED	54/61424-00-006	Charter	Р	5/30/2017	2/26/2020	0.00	1,877,635.40	3,175,079.40	5,052,714.80	0.00	0.00	5,052,714.80	0.00
BUTTE	CHICO UNIFIED	54/61424-00-007	Charter	Р	5/30/2017	2/26/2020	0.00	2,555,059.80	4,584,394.80	7,139,454.60	0.00	0.00	4,847,001.60	2,292,453.00
LOS ANGELES	LOS ANGELES UNIFIED	54/64733-00-104	Charter	Р	5/2/2022	10/26/2022	0.00	18,499,799.40	18,499,799.40	36,999,598.80	0.00	0.00	18,499,799.40	18,499,799.40
SHASTA	CASCADE UNION ELEMENTARY	54/69914-00-002	Charter	Р	5/11/2022	10/26/2022	0.00	1,139,625.00	1,139,625.00	2,279,250.00	0.00	0.00	0.00	2,279,250.00
SACRAMENTO	SAN JUAN UNIFIED	54/67447-00-008	Charter	Р	6/1/2022	10/26/2022	0.00	540,286.00	1,437,426.00	1,977,712.00	0.00	0.00	0.00	1,977,712.00
SACRAMENTO	NATOMAS UNIFIED	54/75283-00-009	Charter	Р	6/1/2022	10/26/2022	0.00	1,780,934.50	9,780,934.50	11,561,869.00	984,158.50	8,796,776.00	0.00	1,780,934.50
SACRAMENTO	NATOMAS UNIFIED	54/75283-00-010	Charter	Р	6/1/2022	10/26/2022	0.00	2,033,351.80	4,033,351.80	6,066,703.60	0.00	4,033,351.80	0.00	2,033,351.80
SANTA CLARA	GILROY UNIFIED	54/69484-00-003	Charter	Р	6/2/2022	10/26/2022	0.00	1,677,966.30	1,677,966.30	3,355,932.60	0.00	0.00	0.00	3,355,932.60
SANTA CLARA	GILROY UNIFIED	54/69484-00-004	Charter	Р	6/2/2022	10/26/2022	0.00	799,776.90	799,776.90	1,599,553.80	0.00	0.00	0.00	1,599,553.80
ALAMEDA	OAKLAND UNIFIED	54/61259-00-012	Charter	Р	6/3/2022	10/26/2022	0.00	12,912,733.80	12,912,733.80	25,825,467.60	0.00	9,358,923.80	3,553,810.00	12,912,733.80
MENDOCINO	POINT ARENA JOINT UNION HIGH	54/65599-00-001	Charter	Р	6/3/2022	10/26/2022	0.00	321,889.50	321,889.50	643,779.00	0.00	0.00	0.00	643,779.00
SACRAMENTO	SACRAMENTO CITY UNIFIED	54/67439-00-009	Charter	Р	6/3/2022	10/26/2022	0.00	2,152,028.40	4,842,063.90	6,994,092.30	0.00	0.00	0.00	6,994,092.30
SAN DIEGO	SAN DIEGO UNIFIED	54/68338-02-003	Charter	Р	6/3/2022	10/26/2022	0.00	0.00	7,528,981.50	7,528,981.50	0.00	0.00	7,528,981.50	0.00
SAN DIEGO	SAN DIEGO UNIFIED	54/68338-02-004	Charter	Р	6/3/2022	10/26/2022	0.00	0.00	6,436,435.50	6,436,435.50	0.00	0.00	5,134,935.50	1,301,500.00
SHASTA	SHASTA UNION HIGH	54/70136-02-001	Charter	Р	5/2/2022	5/31/2023	0.00	11,721,389.20	11,721,389.20	23,442,778.40	0.00	2,400,721.20	8,599,165.00	12,442,892.20
SACRAMENTO	NATOMAS UNIFIED	54/75283-00-012	Charter	Р	6/3/2022	9/27/2023	0.00	0.00	10,310,778.00	10,310,778.00	1,287,425.00	2,381,006.00	2,040,920.00	4,601,427.00
SACRAMENTO	NATOMAS UNIFIED	54/75283-00-013	Charter	Р	6/3/2022	9/27/2023	0.00	0.00	2,820,834.90	2,820,834.90	0.00	0.00	0.00	2,820,834.90
SAN DIEGO	SAN DIEGO UNIFIED	54/68338-06-001	Charter	Р	6/3/2022	12/4/2023	0.00	0.00	11,328,468.30	11,328,468.30	0.00	0.00	11,328,468.30	0.00
SAN DIEGO	SAN DIEGO UNIFIED	54/68338-06-002	Charter	Р	6/3/2022	12/4/2023	0.00	0.00	3,388,932.00	3,388,932.00	0.00	0.00	876,071.00	2,512,861.00
SACRAMENTO	TWIN RIVERS UNIFIED	54/76505-00-009	Charter	Р	6/3/2022	2/28/2024	0.00	8,260,128.00	8,260,128.00	16,520,256.00	0.00	0.00	0.00	16,520,256.00
						Total	0.00	66,272,604.00	128,856,752.50	195,129,356.50	2,271,583.50	26,970,778.80	71,317,630.90	94,569,363.30

<sup>\*</sup>This Charter Unfunded Preliminary list does not include \$20.9 million for 13 projects for Charter School Facilities Program Preliminary Apportionments for Design and Site Funding.

# **INFORMATION ITEM**

# SCHOOL FACILITY PROGRAM OFFICE OF PUBLIC SCHOOL CONSTRUCTION FUNDING WORKLOAD LISTING

(Applications Received Through February 29, 2024)

The New Construction and Modernization projects on this list represent completed applications awaiting the Office of Public School Construction (OPSC) processing and scheduling to the State Allocation Board.

This list includes future workload that is identified as:

- Pending reflects workload that has been processed by OPSC but awaiting further information/documentation from the district.
- Reviewing reflects currently being processed by OPSC.

Pursuant to SFP Regulation Section 1859.95.1, this list also includes applications that were received, but not reviewed by OPSC. This list is presented to the State Allocation Board for acknowledgement.

This list is also available on the OPSC Website and is updated on the first and third Fridays of each month.

# New Construction and Charter School Facilities Program

- Workload as of February 29, 2024 -

			Application	OPSC Date	Estimated State	Financial	Notification
District	County	Site Name	Number	Received	Grant (a)***	Hardship (b)	Occurred**
Kings Canyon Joint Unified	Fresno	Reedley High	50/62265-00-012	08/12/20	\$ 1,387,920	\$ -	04/03/23
Alameda Unified	Alameda	Encinal Junior/Senior High	50/61119-02-002	08/26/20	\$ 3,465,835	\$ -	05/05/23
Temecula Valley Unified	Riverside	STEAM Academy K-8	50/75192-01-001	10/29/20	\$ 8,625,543		05/05/23
Kings Canyon Joint Unified	Fresno	Reedley High	50/62265-00-013	01/07/21	\$ 1,609,610	\$ -	07/12/23
Novato Unified	Marin	Novato High	50/65417-01-001	02/26/21	\$ 845,651	\$ -	07/12/23
Livermore Valley Joint Unified	Alameda	East Avenue Middle	50/61200-00-004	03/01/21	\$ 3,840,483	\$ -	07/12/23
Downey Unified	Los Angeles	Griffiths (Gordon) Middle	50/64451-00-016	03/02/21	\$ 6,244,126	\$ -	07/12/23
Downey Unified	Los Angeles	Sussman (Edward A.) Middle	50/64451-00-017	03/19/21	\$ 6,978,954	\$ -	07/12/23
Downey Unified	Los Angeles	Sussman (Edward A.) Middle	50/64451-00-019	03/25/21	\$ 6,814,000	\$ -	07/12/23
Downey Unified	Los Angeles	Sussman (Edward A.) Middle	50/64451-00-020	03/25/21	\$ 8,176,800	\$ -	07/12/23
Fresno Unified	Fresno	Ericson Elementary	50/62166-10-001	04/05/21	\$ 1,008,917	\$ -	08/01/23
Chico Unified	Butte	Pleasant Valley High	50/61424-00-012	05/06/21	\$ 2,419,725		08/01/23
Novato Unified	Marin	San Marin High	50/65417-02-002	05/19/21	\$ 578,909	\$ -	09/01/23
Patterson Joint Unified	Stanislaus	Walnut Grove Elementary	50/71217-00-010	05/19/21	\$ 3,541,045	\$ -	09/01/23
Bakersfield City	Kern	Bessie E. Owens Primary	50/63321-00-041	06/11/21	\$ 8,750,957		09/01/23
Bakersfield City	Kern	Bessie E. Owens Intermediate	50/63321-00-042		\$ 6,320,539		09/01/23
Kern High	Kern	Del Oro High	50/63529-00-016	06/14/21	\$ 56,047,017		09/01/23
Visalia Unified	Tulare	Sequoia High	50/72256-00-032	06/14/21	\$ 9,329,283		09/01/23
Los Banos Unified	Merced	Pacheco High	50/65755-00-015	06/15/21	\$ 4,067,088		09/01/23
Beaumont Unified	Riverside	Summerwind K-8	50/66993-00-021	06/25/21	\$ 16,932,287		09/01/23
Placer Union High	Placer	Placer High	50/66894-02-001		\$ 1,148,393		09/01/23
Liberty Union High	Contra Costa	Freedom High	50/61721-00-008	07/02/21	\$ 1,029,633	\$ -	09/01/23
Chico Unified	Butte	Pleasant Valley High	50/61424-00-013	07/12/21	\$ 459,756		10/02/23
Downey Unified	Los Angeles	Stauffer (Mary R.) Middle	50/64451-00-021	07/12/21	\$ 13,982,312		10/02/23
Placer Union High	Placer	Placer High	50/66894-00-008	07/14/21	\$ 1,029,633	\$ -	10/02/23
Walnut Valley Unified	Los Angeles	Suzanne Middle	50/73460-00-013	07/15/21	\$ 8,316,177		10/02/23
Downey Unified	Los Angeles	Doty (Wendy Lopour) Middle	50/64451-00-023	07/20/21	\$ 24,032,360		10/02/23
Hilmar Unified	Merced	Hilmar High	50/65698-00-005	07/21/21	\$ 691,077		10/02/23
Beaumont Unified	Riverside	Beaumont Senior High	50/66993-00-022	07/30/21	\$ 12,300,336		10/02/23
San Ramon Valley Unified	Contra Costa	Charlotte Wood Middle	50/61804-03-002	08/03/21	\$ 1,170,914		10/02/23
Alisal Union	Monterey	Fremont Elementary	50/65961-00-012	08/03/21	\$ 5,216,024		10/02/23
Elk Grove Unified	Sacramento	Pleasant Grove Elementary	50/67314-00-050	08/06/21	\$ 7,592,706		10/02/23
Hollister	San Benito	Rancho Santana	50/67470-00-005	08/06/21	\$ 16,259,235		10/02/23
Mountain View-Los Altos Union High	Santa Clara	Mountain View High	50/69609-00-001		\$ 8,944,888		10/02/23
Mountain View-Los Altos Union High	Santa Clara	Los Altos High	50/69609-00-002	08/06/21	\$ 8,911,775		10/02/23
San Juan Unified	Sacramento	Del Campo High	50/67447-00-001		\$ 2,623,353	\$ -	10/02/23
Elk Grove Unified	Sacramento	Joseph Kerr Middle	50/67314-00-051	08/10/21	\$ 2,969,223		10/02/23
Washington Unified	Yolo	Westmore Oaks Elementary	50/72694-00-012		\$ 5,676,785		10/02/23
Marysville Joint Unified	Yuba	Linda Elementary	50/72736-00-032	08/10/21	\$ 733,693		10/02/23
Marysville Joint Unified	Yuba	Anna McKenney Intermediate	50/72736-00-033	08/10/21	\$ 1,311,740		10/02/23
Panama-Buena Vista Union	Kern	Highgate Elementary	50/63362-00-043	08/11/21	\$ 12,775,279	\$ -	11/02/23
San Juan Unified	Sacramento	Arden Middle	50/67447-00-002	08/11/21	\$ 5,343,302		11/02/23
Santa Clara Unified	Santa Clara	Abram Agnew Elementary	50/69674-00-001		\$ 26,173,222		11/02/23
Santa Clara Unified	Santa Clara	Dolores Huerta Middle	50/69674-00-002	08/11/21	\$ 30,982,294	\$ -	11/02/23
Coachella Valley Unified	Riverside	Palm View Elementary	50/73676-02-006		\$ 2,343,049		11/02/23
Livermore Valley Joint Unified	Alameda	Joe Michell Elementary	50/61200-00-005		\$ 9,593,714	\$ -	11/02/23
Sanger Unified	Fresno	Centerville Elementary	50/62414-00-029		\$ 407,958		11/02/23
Sanger Unified	Fresno	John S. Wash Elementary	50/62414-00-030	08/12/21	\$ 1,051,987		11/02/23
Sangor Simou	1. 100110	John S. Wash Elomonary	1 00/02-11-00 000	30/12/21	Ψ 1,001,001	· ¥	11/02/20

# New Construction and Charter School Facilities Program

- Workload as of February 29, 2024 -

District         County         Site Name           Sanger Unified         Fresno         Lone Star Elementary           Dublin Unified         Alameda         Fredriksen Elementary           Patterson Joint Unified         Stanislaus         Grayson Elementary           Redlands Unified         San Bernardino         Mission Elementary           Pleasanton Unified         Alameda         Amador Valley High           Pleasanton Unified         Alameda         Frothill High           Manteca Unified         Alameda         Frothill High           Manteca Unified         Riverside         Arlington High           Irvine Unified         Orange         Northwood Elementary           Irvine Unified         Orange         Northwood Elementary           Irvine Unified         Orange         Northwood Elementary           Irvine Unified         Orange         South Lake Middle           Turlock Unified         Stanislaus         Marvin A. Dutcher Middle           Woodland Joint Unified         Stanislaus         Marvin A. Dutcher Middle           Woodland Joint Unified         Stanislaus         Marvin A. Dutcher Middle           Woodland Joint Unified         San Bernardino         Park View Elementary           Maple Elementary         Kern	Application	OPSC Date	Estimated State	e Financial	Notification
Dublin Unified         Alameda         Frederiksen Elementary           Patterson Joint Unified         Stanislaus         Grayson Elementary           Redlands Unified         San Bernardino         Mission Elementary           Pleachita-Yorba Linda Unified         Orange         Glenview Elementary           Pleasanton Unified         Alameda         Amador Valley High           Pleasanton Unified         Alameda         Foothill High           Manteca Unified         San Joaquin         Manteca High           Riverside Unified         Riverside         Arlington High           Irvine Unified         Orange         Northwood Elementary           Irvine Unified         Orange         Northwood Elementary           Irvine Unified         Orange         South Lake Middle           Woodland Joint Unified         Stanislaus         Marvin A. Dutcher Middle           Woodland Joint Unified         Yolo         Spring Lake Elementary           Maple Elementary         Kern         Maple Elementary           Mountain View Elementary         Kern         Maple Elementary           Mountain View Elementary         San Bernardino         Park View Elementary           Liberty Union High         Contra Costa         Heritage High           Cloverdale Unified	Number	Received	Grant (a)***	Hardship (b)	Occurred**
Patterson Joint Unified San Bernardino Mission Elementary Redlands Unified Orange Glenview Elementary Placentia-Yorba Linda Unified Orange Glenview Elementary Pleasanton Unified Alameda Amador Valley High Pleasanton Unified Alameda Foothill High Manteca Unified Riverside Alington High Irvine Unified Orange Northwood Elementary Irvine Unified Orange Northwood Elementary Irvine Unified Orange South Lake Middle Turlock Unified Orange South Lake Middle Turlock Unified Orange South Lake Middle Woodland Joint Unified Yolo Spring Lake Elementary Maple Elementary Kern Maple Elementary Mountain View Elementary San Bernardino Park View Elementary Liberty Union High Contra Costa Heritage High Paso Robles Joint Unified Sonoma Jefferson Elementary Cloverdale Unified Sonoma Washington Middle Cloverdale Unified Sonoma Washington Middle South Pasadena Unified Los Angeles Monterey Hills Elementary South Pasadena Unified Los Angeles Monterey Hills Elementary Cloverdale Unified San Diego Richland Elementary South Pasadena Unified Los Angeles Monterey Hills Elementary South Pasadena Unified Los Angeles Monterey Hills Elementary South Pasadena Unified Los Angeles Huntington Park Senior High Los Angeles Unified Richard Riverside Alcott Elementary Los Angeles Unified Richard Riverside Huntington Park Senior High Los Angeles Unified Los Angeles Roosevelt (Theodore) Senior High Los Angeles Unified Los Angeles Roosevelt (Theodore) Senior High Los Angeles Unified Los Angeles Roosevelt (Theodore) Senior High Los Angeles Unified Los Angeles Roosevelt (Theodore) Senior High Los Angeles Unified Los Angeles Roosevelt (Theodore) Senior High Los Angeles Unified Los Angeles Roosevelt (Theodore) Senior High Los Angeles Unified Los Angeles Roosevelt (Theodore) Senior High Los Angeles Unified Los Angeles Roosevelt (Theodore) Senior High Los Angeles Unified Los Angeles Roosevelt (Theodore) Senior High Los Angeles Unified Los Angeles Roosevelt (Theodore) Senior High Los Angeles Unified Los Angeles Berry Creek Elementary San Juan Unified Berretary San	50/62414-00-031	08/12/21	\$ 819,64		11/02/23
Redlands Unified	50/75093-00-014		\$ 4,342,82		11/02/23
Placentia-Yorba Linda Unified Pleasanton Unified Alameda Amador Valley High Pleasanton Unified Alameda Foothill High Manteca Unified Riverside Riverside Riverside Huntington Park Senior High Los Angeles Unified Los Angeles Unified Los Angeles Huntington Park Senior High Los Angeles Unified Los Angeles Roosevelt (Theodore) Senior High Los Angeles Unified Los Angeles Roosevelt (Theodore) Senior High Los Angeles Unified Los Angeles Roosevelt (Theodore) Senior High Los Angeles Unified Riverside Unified Riverside Roosevelt (Theodore) Senior High Los Angeles Unified Riverside Roosevelt (Theodore) Senior High Los Angeles Unified Riverside Roosevelt (Theodore) Senior High Los Angeles Unified Riverside Roosevelt (Theodore) Senior High Los Angeles Unified Riverside Roosevelt (Theodore) Senior High Los Angeles Unified Riverside Roosevelt (Theodore) Senior High Los Angeles Unified Riverside Roosevelt (Theodore) Senior High Los Angeles Unified Riv	50/71217-00-011	08/18/21	\$ 479,22		11/02/23
Pleasanton Unified Pleasanton Unified Alameda Pleasanton Unified Alameda Alameda Foothill High Manteca Unified Alameda Foothill High Manteca Unified Alameda Foothill High Manteca High Riverside Unified Riverside Arlington High Irvine Unified Orange Northwood Elementary Irvine Unified Turlock Unified Turlock Unified Vool Spring Lake Elementary Mountain View Elementary Mountain View Elementary Mountain View Elementary San Bernardino Contra Costa Heritage High Paso Robles Joint Unified Sonoma Jefferson Elementary Cloverdale Unified Sonoma Usashington Middle South Pasadena Unified Sonoma Usashington Middle South Pasadena Unified Los Angeles Marengo Elementary Lodi Unified San Joaquin Lodi High Chula Vista Elementary Lodi Unified San Diego Arroyo Vista Elementary Lodi Unified San Daquin Lodi High Chula Vista Elementary Los Angeles Marengo Elementary Los Angeles Marengo Elementary Los Angeles Unified San Diego Richland Elementary Los Angeles Unified San Diego Richland Elementary Los Angeles Unified Los Angeles Huntington Park Senior High Los Angeles Unified Los Angeles Huntington Park Senior High Los Angeles Unified Los Angeles Huntington Park Senior High Los Angeles Unified Los Angeles Roosevelt (Theodore) Senior High Los Angeles Unified Los Angeles Roosevelt (Theodore) Senior High Los Angeles Unified Los Angeles Roosevelt (Theodore) Senior High Los Angeles Unified Los Angeles Roosevelt (Theodore) Senior High Los Angeles Unified Los Angeles Roosevelt (Theodore) Senior High Los Angeles Unified Los Angeles Roosevelt (Theodore) Senior High Los Angeles Unified Los Angeles Roosevelt (Theodore) Senior High Los Angeles Unified Los Angeles Roosevelt (Theodore) Senior High Los Angeles Unified Los Angeles Roosevelt (Theodore) Senior High Los Angeles Unified Los Angeles Roosevelt (Theodore) Senior High Los Angeles Unified Los Angeles Roosevelt (Theodore) Senior High Los Angeles Unified Los Angeles Roosevelt (Theodore) Senior High Los Angeles Unified Los Angeles Roosevelt (Theodore) Senior High Los Angeles Unified Los Angeles R	50/67843-00-010		\$ 1,362,80		11/02/23
Pleasanton Unified Manteca Unified Riverside Unified Riverside Unified Riverside Unified Riverside Unified Riverside Unified Riverside Unified Riverside Unified Riverside Unified Riverside Arlington High Riverside Unified Riverside Unified Riverside Arlington High Riverside Arlington High Riverside Unified Riverside Arlington High Riverside Unified Riverside Unified Riverside Arlington High Riverside Unified Riverside Unified Riverside San Bernardino Reverside Heritage High Reverside Unified Reverside Reverside Alcott Elementary Riverside Unified Reverside Reverside Reverside Reverside Reverside Reverside Huntington Park Senior High Reverside Unified Reverside Unified Los Angeles Huntington Park Senior High Reverside Unified Los Angeles Reverset (Theodore) Senior High Reverside Unified Los Angeles Reverset (Theodore) Senior High Reverside Unified Los Angeles Reverset (Theodore) Senior High Reverside Unified Los Angeles Reverset (Theodore) Senior High Reverside Unified Los Angeles Reverset (Theodore) Senior High Reverside Unified Reverside Rever	50/66647-00-038	08/26/21	\$ 849,50	2 \$ -	11/02/23
Manteca Unified Riverside Unified Riverside Arlington High Riverside Unified Riverside Orange Routh Lake Middle Riverside Stanislaus Rarvin A. Dutcher Middle Routh Volo Spring Lake Elementary Routh Unified Routh Volo Spring Lake Elementary Routh View Elementary Routh Unified Routh View Elementary Routh View Elementary Routh View Elementary Routh View Elementary Routh View Elementary Routh View Elementary Routh View Elementary Routh View Elementary Routh View Elementary Routh View Elementary Routh View Elementary Routh View Elementary Routh View Elementary Routh View Elementary Routh View Elementary Routh View Elementary Routh View Elementary Routh View Elementary Routh Pasadena Unified Routh Pasadena Routh Pasadena Unified Routh Pasadena Routh Village 3 Routh Pasadena Routh Village 3 Routh Pasadena Routh Village 3 Routh Pasadena Routh Village 3 Routh Pasadena Routh Village 3 Routh Pasadena Routh Village 3 Routh Pasadena Routh Village 3 Routh Pasadena Routh Pasadena Routh Pasadena Routh Pasadena Routh Pasadena Routh Pas	50/75101-00-010	08/27/21	\$ 4,955,01	3 \$ -	11/02/23
Riverside Unified Irvine Unified Orange Northwood Elementary Irvine Unified Orange South Lake Middle Turlock Unified Woodland Joint Unified Unified Woodland Joint Unified Woodland Heritage Hentington Park Senior High Los Angeles Unified Los Angeles Huntington Park Senior High Los Angeles Unified Los Angeles Roosevelt (Theodore) Senior High Los Angeles Unified Los Angeles Roosevelt (Theodore) Senior High Los Angeles Unified Los Angeles Roosevelt (Theodore) Senior High Los Angeles Unified Los Angeles Roosevelt (Theodore) Senior High Los Angeles Unified Los Angeles Roosevelt (Theodore) Senior High Los Angeles Unified Woodland Joint Unified Woodland Joint Unified Woodland Joint Unified Woodland Joint Unified Woodland Joint Unified Woodland Joint Unified Woodland Joint Lake Elementary Woodland Joint Lake Elementary Woodland Joint Lake Elementary Woodland Joint Lake Elementary Woodland Joint Lake Elementary Woodland Joint Lake Elementary Woodland Joint Lake Elementary Woodland Jo	50/75101-00-011	08/27/21	\$ 2,733,72	9 \$ -	11/02/23
Irvine Unified Irvine Unified Orange South Lake Middle Turlock Unified Stanislaus Marvin A. Dutcher Middle Woodland Joint Unified Woodland Joint Unified Woodland Joint Unified Woodland Joint Unified Woodland Joint Unified Woodland Joint Unified Woodland Joint Unified Woodland Joint Unified Woodland Joint Unified Were Elementary Maple Elementary Maple Elementary Mountain View Elementary San Bernardino Park View Elementary Liberty Union High Contra Costa Heritage High Paso Robles Joint Unified San Luis Obispo George H. Flamson Middle Cloverdale Unified Sonoma Jefferson Elementary Cloverdale Unified Sonoma Washington Middle South Pasadena Unified Los Angeles Monterey Hills Elementary South Pasadena Unified Los Angeles Monterey Hills Elementary Lodi Unified San Joaquin Lodi High Chula Vista Elementary San Diego Otay Ranch Village 3 San Marcos Unified San Diego Richland Elementary Riverside Unified Riverside Alcott Elementary Los Angeles Unified Los Angeles Huntington Park Senior High Los Angeles Unified Los Angeles Huntington Park Senior High Los Angeles Unified Los Angeles Huntington Park Senior High Los Angeles Unified Los Angeles Roosevelt (Theodore) Senior High Los Angeles Unified Los Angeles Roosevelt (Theodore) Senior High Los Angeles Unified Los Angeles Roosevelt (Theodore) Senior High Los Angeles Unified Los Angeles Roosevelt (Theodore) Senior High Los Angeles Unified Los Angeles Roosevelt (Theodore) Senior High Los Angeles Unified Los Angeles Roosevelt (Theodore) Senior High Los Angeles Unified Los Angeles Roosevelt (Theodore) Senior High Los Angeles Unified Los Alamitos High Huntington Beach City Elementary Sut Juan Unified Sacramento California Montessori Project - San J	50/68593-00-027	08/29/21	\$ 4,597,56	0 \$ -	11/02/23
Irvine Unified Turlock Unified Stanislaus Marvin A. Dutcher Middle Woodland Joint Unified Woodland Joint Unified Woodland Joint Unified Woodland Joint Unified Woodland Joint Unified Woodland Joint Unified Woodland Joint Unified Maple Elementary Maple Elementary Maple Elementary Maple Elementary Maple Elementary Maple Elementary Maple Elementary Maple Elementary Maple Elementary Maple Elementary Maple Elementary Maple Elementary Maple Elementary Maple Elementary Maple Elementary Maple Elementary Maple Elementary  San Bernardino Park View Elementary Heritage High Paso Robles Joint Unified San Luis Obispo George H. Flamson Middle South Pasadena Unified Sonoma Jefferson Elementary Washington Middle South Pasadena Unified Los Angeles Monterey Hills Elementary South Pasadena Unified Los Angeles Monterey Hills Elementary Lodi Unified San Joaquin Lodi High Chula Vista Elementary San Diego Otay Ranch Village 3 San Marcos Unified San Diego Richland Elementary Riverside Unified Riverside Alcott Elementary Los Angeles Unified Los Angeles Huntington Park Senior High Los Angeles Unified Los Angeles Huntington Park Senior High Los Angeles Unified Los Angeles Huntington Park Senior High Los Angeles Unified Los Angeles Roosevelt (Theodore) Senior High Los Angeles Unified Los Angeles Roosevelt (Theodore) Senior High Los Angeles Unified Los Angeles Roosevelt (Theodore) Senior High Los Angeles Unified Los Angeles Roosevelt (Theodore) Senior High Los Angeles Unified Los Angeles Roosevelt (Theodore) Senior High Los Angeles Unified Los Angeles Roosevelt (Theodore) Senior High Los Angeles Unified Los Angeles Roosevelt (Theodore) Senior High Los Angeles Unified Los Alamitos Unified Porange Sowers Middle Pioneer Union Elementary San Juan Unified Sacramento California Montessori Project - San J	50/67215-00-041	09/02/21	\$ 3,583,03	5 \$ -	11/02/23
Turlock Unified Woodland Joint Unified Woodland Joint Unified Woodland Joint Unified Woodland Joint Unified Woodland Joint Unified Woodland Joint Unified Woodland Joint Unified Woodland Joint Unified Maple Elementary Kern Maple Elementary Mountain View Elementary San Bernardino Park View Elementary Liberty Union High Contra Costa Heritage High Paso Robles Joint Unified San Luis Obispo George H. Flamson Middle Cloverdale Unified Sonoma Jefferson Elementary Cloverdale Unified Sonoma Washington Middle South Pasadena Unified Los Angeles Arroyo Vista Elementary South Pasadena Unified Los Angeles Monterey Hills Elementary Monterey Hills Elementary South Pasadena Unified Los Angeles Marengo Elementary Lodi Unified San Joaquin Lodi High Chula Vista Elementary San Diego Otay Ranch Village 3 San Marcos Unified Riverside Alcott Elementary Los Angeles Unified Los Angeles Huntington Park Senior High Los Angeles Unified Los Angeles Huntington Park Senior High Los Angeles Unified Los Angeles Roosevelt (Theodore) Senior High Los Angeles Unified Los Angeles Roosevelt (Theodore) Senior High Los Angeles Unified Los Angeles Roosevelt (Theodore) Senior High Los Angeles Unified Los Angeles Roosevelt (Theodore) Senior High Los Angeles Unified Los Angeles Roosevelt (Theodore) Senior High Los Angeles Unified Los Angeles Roosevelt (Theodore) Senior High Los Angeles Unified Los Angeles Roosevelt (Theodore) Senior High Los Alamitos Unified Pioneer Union Elementary Butte Berry Creek Elementary San Juan Unified Sacramento California Montessori Project - San J	50/73650-00-050	09/08/21	\$ 1,304,50	8 \$ -	11/02/23
Woodland Joint UnifiedYoloSpring Lake ElementaryMaple ElementaryKernMaple ElementaryMountain View ElementarySan BernardinoPark View ElementaryLiberty Union HighContra CostaHeritage HighPaso Robles Joint UnifiedSan Luis ObispoGeorge H. Flamson MiddleCloverdale UnifiedSonomaJefferson ElementaryCloverdale UnifiedSonomaWashington MiddleSouth Pasadena UnifiedLos AngelesArroyo Vista ElementarySouth Pasadena UnifiedLos AngelesMonterey Hills ElementarySouth Pasadena UnifiedLos AngelesMarengo ElementaryLodi UnifiedSan JoaquinLodi HighChula Vista ElementarySan DiegoOtay Ranch Village 3San Marcos UnifiedSan DiegoRichland ElementaryLos Angeles UnifiedRiversideAlcott ElementaryLos Angeles UnifiedLos AngelesHuntington Park Senior HighLos Angeles UnifiedLos AngelesHuntington Park Senior HighLos Angeles UnifiedLos AngelesRoosevelt (Theodore) Senior HighLos Angeles UnifiedLos AngelesRoosevelt (Theodore) Senior HighLos Angeles UnifiedLos AngelesRoosevelt (Theodore) Senior HighLos Alamitos UnifiedLos AngelesRoosevelt (Theodore) Senior HighLos Alamitos UnifiedLos AngelesRoosevelt (Theodore) Senior HighLos Alamitos UnifiedLos AngelesRoosevelt (Theodore) Senior HighLos Alamitos UnifiedCorangeSowers Middle	50/73650-00-051	09/08/21	\$ 447,20	9 \$ -	11/02/23
Maple ElementaryKernMaple ElementaryMountain View ElementarySan BernardinoPark View ElementaryLiberty Union HighContra CostaHeritage HighPaso Robles Joint UnifiedSan Luis ObispoGeorge H. Flamson MiddleCloverdale UnifiedSonomaJefferson ElementaryCloverdale UnifiedSonomaWashington MiddleSouth Pasadena UnifiedLos AngelesArroyo Vista ElementarySouth Pasadena UnifiedLos AngelesMonterey Hills ElementarySouth Pasadena UnifiedLos AngelesMarengo ElementaryLodi UnifiedSan JoaquinLodi HighChula Vista ElementarySan DiegoOtay Ranch Village 3San Marcos UnifiedSan DiegoRichland ElementaryRiverside UnifiedRiversideAlcott ElementaryLos Angeles UnifiedLos AngelesHuntington Park Senior HighLos Angeles UnifiedLos AngelesHuntington Park Senior HighLos Angeles UnifiedLos AngelesHuntington Park Senior HighLos Angeles UnifiedLos AngelesRoosevelt (Theodore) Senior HighLos Angeles UnifiedLos AngelesRoosevelt (Theodore) Senior HighLos Angeles UnifiedLos AngelesRoosevelt (Theodore) Senior HighLos Angeles UnifiedLos AngelesRoosevelt (Theodore) Senior HighLos Alamitos UnifiedOrangeLos Alamitos HighHuntington Beach City ElementaryOrangeSowers MiddlePioneer Union ElementaryButteBerry Creek ElementarySan Juan Unifie	50/75739-00-007	09/23/21	\$ 3,438,70	9 \$ -	11/02/23
Mountain View Elementary Liberty Union High Contra Costa Heritage High Paso Robles Joint Unified San Luis Obispo George H. Flamson Middle Cloverdale Unified Sonoma Jefferson Elementary Cloverdale Unified Sonoma Washington Middle South Pasadena Unified Los Angeles Arroyo Vista Elementary South Pasadena Unified Los Angeles Monterey Hills Elementary Lodi Unified San Joaquin Lodi High Chula Vista Elementary San Diego Chula Vista Elementary San Diego Richland Elementary Riverside Unified Riverside Los Angeles Huntington Park Senior High Los Angeles Unified Los Angeles Unified Los Angeles Huntington Park Senior High Los Angeles Unified Los Angeles Unified Los Angeles Huntington Park Senior High Los Angeles Unified Los Angeles Unified Los Angeles Roosevelt (Theodore) Senior High Los Angeles Unified Los Angeles Roosevelt (Theodore) Senior High Los Angeles Unified Los Angeles Roosevelt (Theodore) Senior High Los Angeles Unified Los Angeles Roosevelt (Theodore) Senior High Los Angeles Unified Los Angeles Roosevelt (Theodore) Senior High Los Angeles Unified Los Angeles Roosevelt (Theodore) Senior High Los Angeles Unified Los Angeles Roosevelt (Theodore) Senior High Los Angeles Unified Los Angeles Roosevelt (Theodore) Senior High Los Angeles Unified Los Angeles Roosevelt (Theodore) Senior High Los Alamitos Unified Pioneer Union Elementary Butte Berry Creek Elementary San Juan Unified	50/72710-00-007	09/27/21	\$ 2,020,29	3 \$ -	12/01/23
Liberty Union High Paso Robles Joint Unified San Luis Obispo George H. Flamson Middle Cloverdale Unified Sonoma Jefferson Elementary Cloverdale Unified Sonoma Washington Middle South Pasadena Unified Los Angeles Monterey Hills Elementary South Pasadena Unified Los Angeles Monterey Hills Elementary Marengo Elementary South Pasadena Unified Los Angeles Marengo Elementary Lodi Unified San Joaquin Lodi High Chula Vista Elementary San Diego Otay Ranch Village 3 San Marcos Unified San Diego Richland Elementary Riverside Unified Riverside Alcott Elementary Los Angeles Unified Los Angeles Huntington Park Senior High Los Angeles Unified Los Angeles Huntington Park Senior High Los Angeles Unified Los Angeles Unified Los Angeles Roosevelt (Theodore) Senior High Los Angeles Unified Los Angeles Roosevelt (Theodore) Senior High Los Angeles Unified Los Angeles Roosevelt (Theodore) Senior High Los Angeles Unified Los Angeles Roosevelt (Theodore) Senior High Los Angeles Unified Los Angeles Roosevelt (Theodore) Senior High Los Angeles Unified Los Angeles Roosevelt (Theodore) Senior High Los Alamitos Unified Dorange Los Alamitos High Huntington Beach City Elementary San Juan Unified Sacramento California Montessori Project - San J	50/63610-00-004	10/08/21	\$ 63,87	1 \$ 63,871	12/01/23
Paso Robles Joint UnifiedSan Luis ObispoGeorge H. Flamson MiddleCloverdale UnifiedSonomaJefferson ElementaryCloverdale UnifiedSonomaWashington MiddleSouth Pasadena UnifiedLos AngelesArroyo Vista ElementarySouth Pasadena UnifiedLos AngelesMonterey Hills ElementarySouth Pasadena UnifiedLos AngelesMarengo ElementaryLodi UnifiedSan JoaquinLodi HighChula Vista ElementarySan DiegoOtay Ranch Village 3San Marcos UnifiedSan DiegoRichland ElementaryRiverside UnifiedRiversideAlcott ElementaryLos Angeles UnifiedLos AngelesHuntington Park Senior HighLos Angeles UnifiedLos AngelesHuntington Park Senior HighLos Angeles UnifiedLos AngelesHuntington Park Senior HighLos Angeles UnifiedLos AngelesRoosevelt (Theodore) Senior HighLos Angeles UnifiedLos AngelesRoosevelt (Theodore) Senior HighLos Angeles UnifiedLos AngelesRoosevelt (Theodore) Senior HighLos Alamitos UnifiedOrangeLos Alamitos HighHuntington Beach City ElementaryOrangeSowers MiddlePioneer Union ElementaryButteBerry Creek ElementarySan Juan UnifiedCalifornia Montessori Project - San J	50/67785-00-003	10/13/21	\$ 12,571,12	1 \$ -	12/01/23
Cloverdale Unified Sonoma Jefferson Elementary Cloverdale Unified Sonoma Washington Middle South Pasadena Unified Los Angeles Arroyo Vista Elementary South Pasadena Unified Los Angeles Monterey Hills Elementary South Pasadena Unified Los Angeles Marengo Elementary Lodi Unified San Joaquin Lodi High Chula Vista Elementary San Diego Otay Ranch Village 3 San Marcos Unified San Diego Richland Elementary Riverside Unified Riverside Alcott Elementary Los Angeles Unified Los Angeles Huntington Park Senior High Los Angeles Unified Los Angeles Huntington Park Senior High Los Angeles Unified Los Angeles Roosevelt (Theodore) Senior High Los Angeles Unified Los Angeles Roosevelt (Theodore) Senior High Los Angeles Unified Los Angeles Roosevelt (Theodore) Senior High Los Angeles Unified Los Angeles Roosevelt (Theodore) Senior High Los Angeles Unified Los Angeles Roosevelt (Theodore) Senior High Los Angeles Unified Los Angeles Roosevelt (Theodore) Senior High Los Alamitos Unified Orange Los Alamitos High Huntington Beach City Elementary Orange Sowers Middle Pioneer Union Elementary Butte Berry Creek Elementary San Juan Unified Sacramento California Montessori Project - San J	50/61721-00-009	10/15/21	\$ 5,517,07	2 \$ -	12/01/23
Cloverdale Unified Sonoma Washington Middle South Pasadena Unified Los Angeles Arroyo Vista Elementary South Pasadena Unified Los Angeles Monterey Hills Elementary South Pasadena Unified Los Angeles Marengo Elementary Lodi Unified San Joaquin Lodi High Chula Vista Elementary San Diego Otay Ranch Village 3 San Marcos Unified San Diego Richland Elementary Riverside Unified Riverside Alcott Elementary Los Angeles Unified Los Angeles Huntington Park Senior High Los Angeles Unified Los Angeles Huntington Park Senior High Los Angeles Unified Los Angeles Huntington Park Senior High Los Angeles Unified Los Angeles Roosevelt (Theodore) Senior High Los Angeles Unified Los Angeles Roosevelt (Theodore) Senior High Los Angeles Unified Los Angeles Roosevelt (Theodore) Senior High Los Angeles Unified Los Angeles Roosevelt (Theodore) Senior High Los Alamitos Unified Orange Los Alamitos High Huntington Beach City Elementary Orange Sowers Middle Pioneer Union Elementary Butte Berry Creek Elementary San Juan Unified California Montessori Project - San J	50/75457-00-006	12/14/21	\$ 3,611,52	0 \$ -	12/01/23
South Pasadena Unified	50/70656-00-001	01/03/22	\$ 6,084,99	1 \$ 6,084,991	01/02/24
South Pasadena Unified  Los Angeles  Monterey Hills Elementary  Lodi Unified  Chula Vista Elementary  San Diego  San Diego  Chula Vista Elementary  Riverside Unified  Los Angeles  Chula Vista Elementary  Riverside Unified  Chula Vista Elementary  Riverside Unified  Riverside  Los Angeles  Huntington Park Senior High  Los Angeles Unified  Los Angeles  Los Angeles  Huntington Park Senior High  Los Angeles Unified  Los Angeles  Huntington Park Senior High  Los Angeles Unified  Los Angeles  Huntington Park Senior High  Los Angeles Unified  Los Angeles  Roosevelt (Theodore) Senior High  Los Angeles Unified  Los Angeles  Roosevelt (Theodore) Senior High  Los Angeles Unified  Los Angeles  Roosevelt (Theodore) Senior High  Los Alamitos Unified  Corange  Los Alamitos High  Huntington Beach City Elementary  Pioneer Union Elementary  Butte  Berry Creek Elementary  Sacramento  California Montessori Project - San J	50/70656-00-002	01/04/22	\$ 1,813,57		01/02/24
South Pasadena Unified Los Angeles Marengo Elementary Lodi Unified San Joaquin Chula Vista Elementary San Diego Otay Ranch Village 3 San Marcos Unified Riverside Unified Riverside Los Angeles Unified Los Angeles Unified Los Angeles Unified Los Angeles Unified Los Angeles Unified Los Angeles Unified Los Angeles Unified Los Angeles Unified Los Angeles Unified Los Angeles Unified Los Angeles Unified Los Angeles Unified Los Angeles Unified Los Angeles Unified Los Angeles Roosevelt (Theodore) Senior High Los Angeles Unified Los Angeles Unified Unifi	50/65029-00-006	01/06/22	\$ 464,09	4 \$ -	01/02/24
Lodi UnifiedSan JoaquinLodi HighChula Vista ElementarySan DiegoOtay Ranch Village 3San Marcos UnifiedSan DiegoRichland ElementaryRiverside UnifiedRiversideAlcott ElementaryLos Angeles UnifiedLos AngelesHuntington Park Senior HighLos Angeles UnifiedLos AngelesHuntington Park Senior HighLos Angeles UnifiedLos AngelesHuntington Park Senior HighLos Angeles UnifiedLos AngelesRoosevelt (Theodore) Senior HighLos Angeles UnifiedLos AngelesRoosevelt (Theodore) Senior HighLos Angeles UnifiedLos AngelesRoosevelt (Theodore) Senior HighLos Alamitos UnifiedOrangeLos Alamitos HighHuntington Beach City ElementaryOrangeSowers MiddlePioneer Union ElementaryButteBerry Creek ElementarySan Juan UnifiedSacramentoCalifornia Montessori Project - San J	50/65029-00-007	01/06/22	\$ 928,01	4 \$ -	01/02/24
Lodi UnifiedSan JoaquinLodi HighChula Vista ElementarySan DiegoOtay Ranch Village 3San Marcos UnifiedSan DiegoRichland ElementaryRiverside UnifiedRiversideAlcott ElementaryLos Angeles UnifiedLos AngelesHuntington Park Senior HighLos Angeles UnifiedLos AngelesHuntington Park Senior HighLos Angeles UnifiedLos AngelesHuntington Park Senior HighLos Angeles UnifiedLos AngelesRoosevelt (Theodore) Senior HighLos Angeles UnifiedLos AngelesRoosevelt (Theodore) Senior HighLos Angeles UnifiedLos AngelesRoosevelt (Theodore) Senior HighLos Alamitos UnifiedOrangeLos Alamitos HighHuntington Beach City ElementaryOrangeSowers MiddlePioneer Union ElementaryButteBerry Creek ElementarySan Juan UnifiedSacramentoCalifornia Montessori Project - San J	50/65029-00-008	01/06/22	\$ 527,73	3 \$ -	01/02/24
San Marcos Unified San Diego Richland Elementary Riverside Unified Riverside Alcott Elementary Los Angeles Unified Los Angeles Huntington Park Senior High Los Angeles Unified Los Angeles Huntington Park Senior High Los Angeles Unified Los Angeles Huntington Park Senior High Los Angeles Unified Los Angeles Roosevelt (Theodore) Senior High Los Angeles Unified Los Angeles Roosevelt (Theodore) Senior High Los Angeles Unified Los Angeles Roosevelt (Theodore) Senior High Los Angeles Unified Los Angeles Roosevelt (Theodore) Senior High Los Alamitos Unified Orange Los Alamitos High Huntington Beach City Elementary Orange Sowers Middle Pioneer Union Elementary Butte Berry Creek Elementary San Juan Unified Sacramento California Montessori Project - San J	50/68585-00-030	01/07/22	\$ 20,571,53	6 \$ -	01/02/24
Riverside Unified  Los Angeles Unified  Berosevelt (Theodore) Senior High  Los Alamitos Unified  Unifi	50/68023-00-013	01/11/22	\$ 13,795,39	9 \$ -	01/02/24
Riverside Unified Riverside Alcott Elementary  Los Angeles Unified Los Angeles Huntington Park Senior High  Los Angeles Unified Los Angeles Huntington Park Senior High  Los Angeles Unified Los Angeles Huntington Park Senior High  Los Angeles Unified Los Angeles Roosevelt (Theodore) Senior High  Los Angeles Unified Los Angeles Roosevelt (Theodore) Senior High  Los Angeles Unified Los Angeles Roosevelt (Theodore) Senior High  Los Angeles Unified Los Angeles Roosevelt (Theodore) Senior High  Los Alamitos Unified Orange Los Alamitos High  Huntington Beach City Elementary Orange Sowers Middle  Pioneer Union Elementary Butte Berry Creek Elementary  San Juan Unified Sacramento California Montessori Project - San J	50/73791-00-021	01/20/22	\$ 15,715,30	9 \$ -	01/02/24
Los Angeles Unified Los Angeles Roosevelt (Theodore) Senior High Los Alamitos Unified Los Angeles Unified Los Angeles Roosevelt (Theodore) Senior High Los Angeles Unified Los Angeles Roosevelt (Theodore) Senior High Los Angeles Unified Los Angeles Roosevelt (Theodore) Senior High Los Angeles Unified Los Angeles Roosevelt (Theodore) Senior High Los Angeles Unified Los Angeles Roosevelt (Theodore) Senior High Los Angeles Unified Los Angeles Roosevelt (Theodore) Senior High Los Angeles Unified Los Angeles Roosevelt (Theodore) Senior High Los Angeles Unified Los Angeles Roosevelt (Theodore) Senior High Los Angeles Unified Los Angeles Roosevelt (Theodore) Senior High Los Angeles Unified Los Angeles Unified Los Angeles Roosevelt (Theodore) Senior High Los Angeles Unified Los Angeles Unified Los Angeles Roosevelt (Theodore) Senior High Los Angeles Unified Los A	50/67215-00-042	02/02/22	\$ 3,792,25	5 \$ -	02/01/24
Los Angeles Unified Los Angeles Roosevelt (Theodore) Senior High Los Alamitos High Unified Los Angeles Unified Los Angeles Roosevelt (Theodore) Senior High Los Angeles Unified Los Angeles Roosevelt (Theodore) Senior High Los Angeles Unified Los Angeles Roosevelt (Theodore) Senior High Los Angeles Roosevelt (Theodore) Senior High Los Angeles Unified Denoted Senior High Los Angeles Roosevelt (Theodore) Senior High Los Angeles Unified Denoted Senior High Los Angeles Roosevelt (Theodore) Senior High Los Angeles Unified Denoted Senior High Los Angeles Unified Denoted Senior High Los Angeles Roosevelt (Theodore) Senior High Los Angeles Unified Denoted Senior High Los Angeles Roosevelt (Theodore) Senior High Los Angeles Unified Denoted Senior High Los Angeles Uni	51/64733-17-001*	10/14/22	\$ 5,777,52	1 \$ -	
Los Angeles Unified Los Angeles Unified Los Angeles Unified Los Angeles Unified Los Angeles Unified Los Angeles Unified Los Angeles Unified Los Angeles Unified Los Angeles Unified Los Angeles Unified Los Alamitos Unified Los Alamitos Unified Unange Unified Unan	51/64733-17-002*	10/14/22	\$ 6,141,59	6 \$ -	
Los Angeles UnifiedLos AngelesRoosevelt (Theodore) Senior HighLos Angeles UnifiedLos AngelesRoosevelt (Theodore) Senior HighLos Alamitos UnifiedOrangeLos Alamitos HighHuntington Beach City ElementaryOrangeSowers MiddlePioneer Union ElementaryButteBerry Creek ElementarySan Juan UnifiedSacramentoCalifornia Montessori Project - San J	51/64733-17-003*	10/14/22	\$ 16,574,44	3 \$ -	
Los Angeles UnifiedLos AngelesRoosevelt (Theodore) Senior HighLos Alamitos UnifiedOrangeLos Alamitos HighHuntington Beach City ElementaryOrangeSowers MiddlePioneer Union ElementaryButteBerry Creek ElementarySan Juan UnifiedSacramentoCalifornia Montessori Project - San J	51/64733-05-001*	05/01/23	\$ 6,691,47	4 \$ -	
Los Alamitos UnifiedOrangeLos Alamitos HighHuntington Beach City ElementaryOrangeSowers MiddlePioneer Union ElementaryButteBerry Creek ElementarySan Juan UnifiedSacramentoCalifornia Montessori Project - San J	51/64733-05-002*	05/01/23	\$ 11,406,45		
Huntington Beach City Elementary Orange Sowers Middle Pioneer Union Elementary Butte Berry Creek Elementary San Juan Unified Sacramento California Montessori Project - San J	51/64733-05-003*	05/01/23	\$ 26,007,43	6 \$ -	
Pioneer Union Elementary Butte Berry Creek Elementary San Juan Unified Sacramento California Montessori Project - San J	51/73924-00-001	08/30/23	\$ 6,987,54	0 \$ -	
Pioneer Union Elementary Butte Berry Creek Elementary San Juan Unified Sacramento California Montessori Project - San J	51/66530-00-001	10/17/23	\$ 12,962,50	6   \$ -	
San Juan Unified Sacramento California Montessori Project - San J	51/73379-00-001	10/23/23	\$ 4,951,37	1 \$ 4,889,611	
	luan Campus 54/67447-00-007	12/11/23	\$ 5,181,25		
· · · · · · · · · · · · · · · · · · ·		12/11/23	\$ 1,421,16		
			\$ 590,548,79	6 \$ 11,038,473	
			Tot	al \$ 601,587,269	1

NEW CONSTRUCTION FUNDING SUB-TOTALS	\$ 486,446,044	\$ 6,148,862
NEW CONSTRUCTION FACILITY HARDSHIP - NON SEISMIC	\$ 24,901,417	\$ 4,889,611
NEW CONSTRUCTION FUNDING TOTAL		\$ 522,385,934
NEW CONSTRUCTION FACILITY HARDSHIP - SEISMIC	\$ 72,598,920	\$ -
CHARTER SCHOOLS	\$ 6,602,415	\$ -

<sup>(</sup>a) Represents estimated state share of project including excessive cost grants. Amounts shown have not been reviewed by OPSC for compliance with all School Facility Program requirements.

# New Construction and Charter School Facilities Program

- Workload as of February 29, 2024 -

			Application	OPSC Date	Estimated State	Financial	Notification
District	County	Site Name	Number	Received	Grant (a)***	Hardship (b)	Occurred**

<sup>(</sup>b) Represents estimated financial hardship. Amounts shown have not been reviewed by OPSC for compliance with all School Facility Program requirements.

<sup>\*</sup>Facility Hardship project requesting Seismic Mitigation Program funding.

<sup>\*\*</sup> School districts have been notified that the Office of Public School Construction will begin processing the district's application in the near future.

# Modernization School Facilities Program - Workload as of February 29, 2024 -

District				Application		Estimated State	Financial	Notification
Inglewood Unified						\ /		
Vacaville Unified   Solano   Vacaville High   57770573-00-016   02/22/21   \$ 6,462.712   \$ - 07/12/25   \$ 6,060/123   \$ - 07/12/25   \$ - 07/12/25   \$ - 07/12/25   \$ - 07/12/25   \$ - 07/12/25   \$ - 07/12/25   \$ - 07/12/25   \$ - 07/12/25   \$ - 07/12/25   \$ - 07/12/25   \$ - 08/01/25   \$ - 08	•							
Reef-Surgest Unified			· · · · · · · · · · · · · · · · · · ·					
Clovis Unified   Fresno   Maple Creek Elementary   57/82117-00-683   44/07.21   \$ 3,258,566   \$ - 0,601/123			, <u> </u>				\$ -	
Reading   Elementary   Shasta   Cypress Elementary   577/0110-00-009   04/08/21   \$ 1,860,757   \$ - 08/01/23     Downey Unified   Cost ageles   Los Juntas Elementary   578/1739-00-012   8516,461   \$ - 08/01/23     Martinez Unified   Contra Costa   Las Juntas Elementary   578/1739-00-012   8516,008   \$ - 08/01/23     Riverside Unified   Riverside   Arigon High   578/715-00-049   05/14/21   \$ 1,175,470   \$ - 08/01/23     Shasta Union High   578/715-00-049   05/14/21   \$ 1,175,470   \$ - 08/01/23     Shasta Union High   578/715-00-049   05/14/21   \$ 1,175,470   \$ - 08/01/23     Shasta Union High   578/715-00-049   05/14/21   \$ 1,175,470   \$ - 08/01/23     Shasta Union High   578/715-00-049   05/14/21   \$ 1,175,470   \$ - 08/01/23     Shasta Union High   578/715-00-049   05/14/21   \$ 1,175,470   \$ - 08/01/23     Shasta Union High   578/715-00-049   05/14/21   \$ 1,702,529   \$ - 08/01/23     Shasta Union High   578/715-00-049   05/14/21   \$ 1,702,529   \$ - 08/01/23     Shasta Union High   578/715-00-049   05/14/21   \$ 1,702,529   \$ - 08/01/23     Shasta Union High   578/715-00-049   05/14/21   \$ 1,702,529   \$ - 08/01/23     Shasta Union Elementary   578/115/00-0031   05/22/21   \$ 331,554   \$ - 08/01/23     Shasta Union Elementary   578/115/00-0031   05/22/21   \$ 331,554   \$ - 08/01/23     Shasta Union Elementary   578/115/00-0031   05/22/21   \$ 331,554   \$ - 08/01/23     Shagta Union Elementary   578/315/00-0031   05/22/21   \$ 4,033,529   \$ 2,689,017   05/05/23     Shagta Union Elementary   578/315/00-0031   05/22/21   \$ 4,033,529   \$ 2,689,017   05/05/23     Shagta Union Elementary   578/415/00-0039   05/22/21   \$ 4,033,529   \$ 2,689,017   05/05/23     Shagta Union High   578/61/25   574/41/25   574/41/25   574/41/25   574/41/25   574/41/25     Shagta Union High   578/61/25   574/41/25   574/								
Downey Unified			Maple Creek Elementary					
Martinez Unified   Contra Costa   Las Juntas Elementary   5761739-00-012   \$5.161,008   \$ - 0801723   \$1.8 Riverside Unified   Riverside Alignon High   5767150-0049   6571421   \$1.175,470   \$ - 9001723   \$1.8 Auto Union High   5767170180-0040   5671421   \$1.175,470   \$ - 0901723   \$1.8 Auto Union High   \$1.8 Auto Unio								
Riverside Unified   Riverside   Afrington High   57/67215-00-049   05/14/21   \$ 1.175.470   \$ 0.901/123   \$ 1.8814   High   57/7018-00-005   05/18/21   \$ 1.702.529   \$ 0.901/123   \$ 1.8814   High   57/7018-00-001   05/20/21   \$ 1.884.889   \$ 0.901/123								
Shasta Linion High								
Hermosa Beach City Elementary   Los Angeles   Hermosa View Elementary   57/64500-00-010   05/20/21   \$ 1,654,869   \$ . 0901/23   Castro Valley Unified   Alameda   Vannoy Elementary   57/61150-00-031   05/22/21   \$ 21,554   \$ . 0901/23   Pitisburg Unified   Contra Costal   Pitisburg Senior High   57/61788-00-011   05/22/21   \$ 21,554   \$ . 0901/23   Pitisburg Unified   Contra Costal   Pitisburg Senior High   57/61789-00-011   05/22/21   \$ 4,933,555   \$ 2,689,017   05/05/23   Ontario-Montrolari   San Bernardino   Centra Language Academy   57/67819-00-039   05/22/21   \$ 493,206   \$ . 0301/23   Saugus Union Elementary   Los Angeles   Plum Caryon Elementary   57/67899-00-031   05/30/21   \$ 433,206   \$ . 0301/23   Val Verde Unified   Riverside   Mead Valley Elementary   57/76242-00-006   06/01/21   \$ . 25/51,119   \$ . 0901/23   Val Verde Unified   Riverside   Wal Verde Elementary   57/75242-00-006   06/01/21   \$ . 25/51,119   \$ . 0901/23   Val Verde Unified   Riverside   Val Verde Elementary   57/75242-00-006   06/01/21   \$ . 6346,819   \$ . 0901/23   Val Verde Unified   Riverside   Vista Verde Midfello   57/75242-00-006   06/01/21   \$ . 6346,819   \$ . 0901/23   Val Verde Unified   Riverside   Vista Verde Midfello   57/75242-00-006   06/01/21   \$ . 6346,819   \$ . 0901/23   Val Verde Unified   Riverside   Vista Verde Midfello   57/75242-00-006   06/01/21   \$ . 6346,819   \$ . 0901/23   Val Verde Unified   Riverside   Vista Verde Midfello   57/75242-00-007   06/02/21   \$ . 2370,815   \$ . 0901/23   Val Verde Unified   Riverside   Vista Verde Midfello   57/76476-00-003   06/07/21   \$ . 1286,548   \$ . 0901/23   Val Verde Unified   Riverside   Company   Riverside   Company   Riverside   Company   Riverside   Company   Riverside   Company   Riverside   Company   Riverside   Company   Riverside   Company   Riverside   Company   Riverside   Company   Riverside   Company   Riverside   Company   Riverside   Company   Riverside   Riverside   Riverside   Riverside   Riverside   Riverside   Riverside   Riverside   Riverside   Rive								
Castro Valley Unified								
Pittsburg Unified   Contra Costa   Pittsburg Senior High   57/61788-00-011   05/28/21   \$ 7,941,908   \$ 0,901/23   \$ 0,9								
Kings Kings Kings   Kings								
Ontario-Montclair								
Saugus Unión Elementary   Los Angeles   Plum Canyon Elementary   57/64998-00-011   05/30/21   \$ 1.233,850   \$ - 01/04/23   Val Verde Unified   Riverside   Mead Vally Elementary   57/75242-00-004   60/01/21   \$ 3.251,119   \$ - 09/01/23   Val Verde Unified   Riverside   Val Verde Elementary   57/75242-00-005   06/01/21   \$ 5.054,655   \$ - 09/01/23   Val Verde Unified   Riverside   Val Verde Elementary   57/75242-00-006   06/01/21   \$ 5.054,655   \$ - 09/01/23   Val Verde Unified   Riverside   Agua Caliente Elementary   57/75242-00-006   06/01/21   \$ 5.054,655   \$ - 09/01/23   Lowell John   Val Verde Unified   57/75242-00-006   06/01/21   \$ 1,286,5348   \$ - 09/01/23   Lowell John   Los Angeles   El Portal Elementary   57/64766-00-003   06/07/21   \$ 1,286,5348   \$ - 09/01/23   Lowell John   High   Placer   Placer High   57/64766-00-003   06/07/21   \$ 1,286,5348   \$ - 09/01/23   Placer Union High   Placer   Placer High   57/64766-00-003   06/08/21   \$ 1,171,087   \$ - 09/01/23   Val Verde Unified   Riverside   Tomas Rivera Middle   57/75242-00-007   06/08/21   \$ 1,171,087   \$ - 09/01/23   Val Verde Unified   Riverside   Tomas Rivera Middle   57/75242-00-007   06/08/21   \$ 1,599,678   \$ - 09/01/23   Val Verde Unified   Riverside   Tomas Rivera Middle   57/75242-00-007   06/08/21   \$ 5,399,678   \$ - 09/01/23   Val Verde Unified   Riverside   Riverside   Riverside   Riverside   Riverside   San Juan Unified   Sacramento   Casa Roble Fundamental High   57/63321-00-019   06/11/21   \$ 4,048.293   \$ - 09/01/23   Valsalia Unified   San Luis Oblispo   Arroy Grande High   57/72256-00-033   06/11/21   \$ 2,413,857   \$ - 09/01/23   Valsalia Unified   San Juan Unified   San Luis Oblispo   Arroy Grande High   57/71266-00-000   06/11/21   \$ 2,413,857   \$ - 09/01/23   Valsalia Unified   San Joaquin   Walter Perkins Elementary   57/1266-00-000   06/11/21   \$ 943,006   \$ - 09/01/23   Salida Union Elementary   Stanislaus   Midred Perkins Elementary   57/1266-00-000   06/11/21   \$ 943,006   \$ - 09/01/23   Salida Union High   San Bernardi	Kings River-Hardwick Union Elementary	Kings		57/63941-00-002	05/29/21			05/05/23
Val Verde Unified								
Val Verde Unified	Saugus Union Elementary	Los Angeles			05/30/21			01/04/23
Vist Verde Unified	Val Verde Unified	Riverside	Mead Valley Elementary					09/01/23
Palm Springs Unified	Val Verde Unified	Riverside	Val Verde Elementary		06/01/21			
Lowell Joint   Los Angeles   El Portal Elementary   57/64766-00-003   06/07/21   \$ 1,286,348   \$ - 09/01/23		Riverside		57/75242-00-006	06/01/21			
Placer Union High	Palm Springs Unified	Riverside	Agua Caliente Elementary	57/67173-00-012	06/02/21	\$ 2,370,815	\$ -	09/01/23
East Side Union High	Lowell Joint	Los Angeles	El Portal Elementary	57/64766-00-003	06/07/21	\$ 1,286,348	\$ -	09/01/23
Val Verde Unified   Riverside   Tomas Rivera Middle   57/75242-00-007   06/08/21   \$ 5,309,678   \$ - 09/01/23	Placer Union High	Placer	Placer High	57/66894-00-016	06/08/21	\$ 1,865,578	\$ -	09/01/23
Val Verde Unified   Riverside   Tomas Rivera Middle   57/75242-00-007   06/08/21   \$ 5,309,678   \$ - 09/01/23	East Side Union High	Santa Clara	Andrew P. Hill High	57/69427-00-040	06/08/21	\$ 11,171,087	\$ -	09/01/23
Bakersfield City	Val Verde Unified	Riverside		57/75242-00-007	06/08/21	\$ 5,309,678	\$ -	09/01/23
Bakersfield City	Bakersfield City	Kern	Bessie E. Owens Primary	57/63321-00-018	06/11/21	\$ 4,048,293	\$ -	09/01/23
San Juan Unified		Kern		57/63321-00-019	06/11/21			09/01/23
Visalia Unified		Sacramento	Casa Roble Fundamental High	57/67447-00-070				09/01/23
Lucia Mar Unified	Visalia Unified	Tulare	Mt. Whitney High	57/72256-00-033	06/14/21	\$ 2,244,397	\$ -	09/01/23
Salida Union Elementary         Stanislaus         Salida Elementary         57/71266-00-002         06/17/21         \$ 943,006         \$ - 09/01/23           Salida Union Elementary         Stanislaus         Independence Charter         57/71266-00-003         06/17/21         \$ 460,501         \$ - 09/01/23           Salida Union Elementary         Stanislaus         Mildred Perkins Elementary         57/71266-00-003         06/17/21         \$ 1,820,378         \$ - 09/01/23           Santa Monica-Malibu Unified         Los Angeles         Lincoln Middle         57/64880-00-023         06/18/21         \$ 1,820,378         \$ - 09/01/23           Lodi Unified         San Joaquin         Wagner-Holt Elementary         57/68885-00-019         06/21/21         \$ 664,542         \$ - 09/01/23           Wheatland Union High         S7/72769-00-003         06/25/21         \$ 1,889,667         \$ - 09/01/23           Wheatland Union High         Mayeride         Abraham Lincoln Elementary         57/67058-00-003         06/25/21         \$ 1,889,667         \$ - 09/01/23           Fontana Unified         San Bernardino         Locust Elementary         57/67058-00-024         07/02/21         \$ 1,889,667         \$ - 09/01/23           Chino Valley Unified         San Bernardino         Locust Elementary         57/67710-00-027         07/07/21	Lucia Mar Unified	San Luis Obispo		57/68759-00-019				09/01/23
Salida Union Elementary	Salida Union Elementary			57/71266-00-002				
Salida Union Elementary         Stanislaus         Mildred Perkins Elementary         57/71266-00-004         06/17/21         \$ 1,820,378         \$ - 09/01/23           Santa Monica-Malibu Unified         Los Angeles         Lincoln Middle         57/64980-00-023         06/18/21         \$ 1,365,171         \$ - 09/01/23           Lodi Unified         San Joaquin         Wagner-Holt Elementary         57/68585-00-019         06/21/21         \$ 664,542         \$ - 09/01/23           Wheatland Union High         57/72769-00-003         06/25/21         \$ 1,080,953         \$ - 09/01/23           Desert Sands Unified         Riverside         Abraham Lincoln Elementary         57/67058-00-024         07/02/21         \$ 1,839,667         \$ - 09/01/23           Fontana Unified         San Bernardino         Locust Elementary         57/67710-00-027         07/07/21         \$ 593,663         \$ - 09/01/23           Chino Valley Unified         San Bernardino         Hidden Trails Elementary         57/67678-00-034         07/08/21         \$ 2,084,162         \$ - 10/02/23           Chino Valley Unified         San Bernardino         Butterfield Ranch Elementary         57/67678-00-035         07/08/21         \$ 2,084,162         \$ - 10/02/23           Anderson Union High         Shasta         West Valley High         57/667678-00-035         07/08/21<	Salida Union Elementary	Stanislaus			06/17/21	\$ 460,501	\$ -	09/01/23
Santa Monica-Malibu Unified	Salida Union Elementary	Stanislaus	Mildred Perkins Elementary	57/71266-00-004	06/17/21			09/01/23
Lodi Unified         San Joaquin         Wagner-Holt Elementary         57/68585-00-019         06/21/21         \$ 664,542         \$ - 09/01/23           Wheatland Union High         Yuba         Wheatland Union High         57/72769-00-003         06/25/21         \$ 1,080,953         \$ - 09/01/23           Desert Sands Unified         Riverside         Abraham Lincoln Elementary         57/67058-00-024         07/02/21         \$ 1,839,667         \$ - 09/01/23           Fontana Unified         San Bernardino         Locust Elementary         57/67710-00-027         07/07/21         \$ 593,663         \$ - 09/01/23           Chino Valley Unified         San Bernardino         Hidden Trails Elementary         57/67678-00-034         07/08/21         \$ 2,084,162         \$ - 10/02/23           Chino Valley Unified         San Bernardino         Butterfield Ranch Elementary         57/67678-00-035         07/08/21         \$ 2,084,162         \$ - 10/02/23           Anderson Union High         Shasta         West Valley High         57/69856-00-004         07/08/21         \$ 1,460,131         \$ - 10/02/23           Mendota Unified         Fresno         Mendota High         57/75127-00-007         07/08/21         \$ 2,400,209         \$ - 10/02/23           Vacaville Unified         Solano         Edwin Markham Elementary         57/75333-00-01	Santa Monica-Malibu Unified	Los Angeles	Lincoln Middle	57/64980-00-023	06/18/21	\$ 1,365,171	\$ -	09/01/23
Wheatland Union High         Yuba         Wheatland Union High         57/72769-00-003         06/25/21         \$ 1,080,953         \$ - 09/01/23           Desert Sands Unified         Riverside         Abraham Lincoln Elementary         57/67058-00-024         07/02/21         \$ 1,839,667         \$ - 09/01/23           Fontana Unified         San Bernardino         Locust Elementary         57/670710-00-027         07/07/21         \$ 593,663         \$ - 09/01/23           Chino Valley Unified         San Bernardino         Hidden Trails Elementary         57/67678-00-034         07/08/21         \$ 2,084,162         \$ - 10/02/23           Chino Valley Unified         San Bernardino         Butterfield Ranch Elementary         57/67678-00-034         07/08/21         \$ 2,084,162         \$ - 10/02/23           Anderson Union High         Shasta         West Valley High         57/67678-00-035         07/08/21         \$ 1,460,131         \$ - 10/02/23           Mendota Unified         Fresno         Mendota High         57/75127-00-007         07/08/21         \$ 2,400,209         \$ - 10/02/23           Manhattan Beach Unified         Los Angeles         Grand View Elementary         57/75333-00-013         07/13/21         \$ 3,557,507         \$ - 10/02/23           Long Beach Unified         Solano         Edwin Markham Elementary	Lodi Unified		Wagner-Holt Elementary	57/68585-00-019				09/01/23
Desert Sands Unified   Riverside   Abraham Lincoln Elementary   57/67058-00-024   07/02/21   \$ 1,839,667   \$ - 09/01/23	Wheatland Union High	Yuba	Wheatland Union High	57/72769-00-003	06/25/21	\$ 1,080,953	\$ -	
Fontana Unified         San Bernardino         Locust Elementary         57/67710-00-027         07/07/21         \$ 593,663         \$ - 09/01/23           Chino Valley Unified         San Bernardino         Hidden Trails Elementary         57/67678-00-034         07/08/21         \$ 2,084,162         \$ - 10/02/23           Chino Valley Unified         San Bernardino         Butterfield Ranch Elementary         57/67678-00-035         07/08/21         \$ 2,084,162         \$ - 10/02/23           Anderson Union High         Shasta         West Valley High         57/69856-00-004         07/08/21         \$ 1,460,131         \$ - 10/02/23           Mendota Unified         Fresno         Mendota High         57/75127-00-007         07/08/21         \$ 2,400,209         \$ - 10/02/23           Manhattan Beach Unified         Los Angeles         Grand View Elementary         57/75333-00-013         07/13/21         \$ 3,557,507         \$ - 10/02/23           Vacaville Unified         Solano         Edwin Markham Elementary         57/70573-00-017         07/16/21         \$ 3,873,519         \$ - 10/02/23           Long Beach Unified         Los Angeles         Robinson Academy         57/64725-00-046         07/21/21         4,793,886         \$ - 10/02/23           Pleasanton Unified         Alameda         Amador Valley High         57/75101-00-018		Riverside		57/67058-00-024				09/01/23
Chino Valley Unified         San Bernardino         Hidden Trails Elementary         57/67678-00-034         07/08/21         \$ 2,084,162         \$ - 10/02/23           Chino Valley Unified         San Bernardino         Butterfield Ranch Elementary         57/67678-00-035         07/08/21         \$ 2,084,162         \$ - 10/02/23           Anderson Union High         Shasta         West Valley High         57/69856-00-004         07/08/21         \$ 1,460,131         \$ - 10/02/23           Mendota Unified         Fresno         Mendota High         57/75127-00-007         07/08/21         \$ 2,400,209         \$ - 10/02/23           Manhattan Beach Unified         Los Angeles         Grand View Elementary         57/75333-00-013         07/13/21         \$ 3,557,507         \$ - 10/02/23           Vacaville Unified         Solano         Edwin Markham Elementary         57/7573-00-017         07/16/21         \$ 3,873,519         \$ - 10/02/23           Long Beach Unified         Los Angeles         Robinson Academy         57/64725-00-046         07/21/21         \$ 4,793,886         \$ - 10/02/23           Pleasanton Unified         Alameda         Amador Valley High         57/75101-00-018         07/21/21         \$ 1,552,152         \$ - 10/02/23           Atascadero Unified         San Luis Obispo         San Benito Elementary         57/6		San Bernardino			07/07/21		\$ -	09/01/23
Chino Valley Unified         San Bernardino         Butterfield Ranch Elementary         57/67678-00-035         07/08/21         \$ 2,084,162         \$ -         10/02/23           Anderson Union High         Shasta         West Valley High         57/69856-00-004         07/08/21         \$ 1,460,131         \$ -         10/02/23           Mendota Unified         Fresno         Mendota High         57/75127-00-007         07/08/21         \$ 2,400,209         \$ -         10/02/23           Manhattan Beach Unified         Los Angeles         Grand View Elementary         57/75333-00-013         07/13/21         \$ 3,557,507         \$ -         10/02/23           Vacaville Unified         Solano         Edwin Markham Elementary         57/70573-00-017         07/16/21         \$ 3,873,519         \$ -         10/02/23           Long Beach Unified         Los Angeles         Robinson Academy         57/64725-00-046         07/21/21         \$ 4,793,886         \$ -         10/02/23           Pleasanton Unified         Alameda         Amador Valley High         57/75101-00-018         07/21/21         \$ 1,552,152         \$ -         10/02/23           Atascadero Unified         San Luis Obispo         San Benito Elementary         57/68700-00-012         07/30/21         \$ 2,726,484         \$ -         10/02/23				57/67678-00-034				
Anderson Union High         Shasta         West Valley High         57/69856-00-004         07/08/21         \$ 1,460,131         \$ -         10/02/23           Mendota Unified         Fresno         Mendota High         57/75127-00-007         07/08/21         \$ 2,400,209         \$ -         10/02/23           Manhattan Beach Unified         Los Angeles         Grand View Elementary         57/75333-00-013         07/13/21         \$ 3,557,507         \$ -         10/02/23           Vacaville Unified         Solano         Edwin Markham Elementary         57/70573-00-017         07/16/21         \$ 3,873,519         \$ -         10/02/23           Long Beach Unified         Los Angeles         Robinson Academy         57/64725-00-046         07/21/21         \$ 4,793,886         \$ -         10/02/23           Pleasanton Unified         Alameda         Amador Valley High         57/75101-00-018         07/21/21         \$ 1,552,152         \$ -         10/02/23           Atascadero Unified         San Luis Obispo         San Benito Elementary         57/68700-00-012         07/30/21         \$ 2,726,484         \$ -         10/02/23           Clovis Unified         Fresno         Cole Elementary         57/62117-00-065         08/03/21         \$ 3,901,527         \$ -         10/02/23				57/67678-00-035	07/08/21	\$ 2,084,162	\$ -	10/02/23
Mendota Unified         Fresno         Mendota High         57/75127-00-007         07/08/21         \$ 2,400,209         \$ -         10/02/23           Manhattan Beach Unified         Los Angeles         Grand View Elementary         57/75333-00-013         07/13/21         \$ 3,557,507         \$ -         10/02/23           Vacaville Unified         Solano         Edwin Markham Elementary         57/70573-00-017         07/16/21         \$ 3,873,519         \$ -         10/02/23           Long Beach Unified         Los Angeles         Robinson Academy         57/64725-00-046         07/21/21         \$ 4,793,886         \$ -         10/02/23           Pleasanton Unified         Alameda         Amador Valley High         57/75101-00-018         07/21/21         \$ 1,552,152         \$ -         10/02/23           Atascadero Unified         San Luis Obispo         San Benito Elementary         57/68700-00-012         07/30/21         \$ 2,726,484         \$ -         10/02/23           Clovis Unified         Fresno         Cole Elementary         57/62117-00-065         08/03/21         \$ 3,901,527         \$ -         10/02/23			· · · · · · · · · · · · · · · · · · ·					
Manhattan Beach Unified         Los Angeles         Grand View Elementary         57/75333-00-013         07/13/21         \$ 3,557,507         \$ -         10/02/23           Vacaville Unified         Solano         Edwin Markham Elementary         57/70573-00-017         07/16/21         \$ 3,873,519         \$ -         10/02/23           Long Beach Unified         Los Angeles         Robinson Academy         57/64725-00-046         07/21/21         \$ 4,793,886         \$ -         10/02/23           Pleasanton Unified         Alameda         Amador Valley High         57/75101-00-018         07/21/21         \$ 1,552,152         \$ -         10/02/23           Atascadero Unified         San Luis Obispo         San Benito Elementary         57/68700-00-012         07/30/21         \$ 2,726,484         \$ -         10/02/23           Clovis Unified         Fresno         Cole Elementary         57/62117-00-065         08/03/21         \$ 3,901,527         \$ -         10/02/23		Fresno						
Vacaville Unified         Solano         Edwin Markham Elementary         57/70573-00-017         07/16/21         \$ 3,873,519         \$ -         10/02/23           Long Beach Unified         Los Angeles         Robinson Academy         57/64725-00-046         07/21/21         \$ 4,793,886         \$ -         10/02/23           Pleasanton Unified         Alameda         Amador Valley High         57/75101-00-018         07/21/21         \$ 1,552,152         \$ -         10/02/23           Atascadero Unified         San Luis Obispo         San Benito Elementary         57/68700-00-012         07/30/21         \$ 2,726,484         \$ -         10/02/23           Clovis Unified         Fresno         Cole Elementary         57/62117-00-065         08/03/21         \$ 3,901,527         \$ -         10/02/23								
Long Beach Unified         Los Angeles         Robinson Academy         57/64725-00-046         07/21/21         \$ 4,793,886         \$ -         10/02/23           Pleasanton Unified         Alameda         Amador Valley High         57/75101-00-018         07/21/21         \$ 1,552,152         \$ -         10/02/23           Atascadero Unified         San Luis Obispo         San Benito Elementary         57/68700-00-012         07/30/21         \$ 2,726,484         \$ -         10/02/23           Clovis Unified         Fresno         Cole Elementary         57/62117-00-065         08/03/21         \$ 3,901,527         \$ -         10/02/23								
Pleasanton Unified         Alameda         Amador Valley High         57/75101-00-018         07/21/21         \$ 1,552,152         \$ -         10/02/23           Atascadero Unified         San Luis Obispo         San Benito Elementary         57/68700-00-012         07/30/21         \$ 2,726,484         \$ -         10/02/23           Clovis Unified         Fresno         Cole Elementary         57/62117-00-065         08/03/21         \$ 3,901,527         \$ -         10/02/23								
Atascadero Unified         San Luis Obispo         San Benito Elementary         57/68700-00-012         07/30/21         \$ 2,726,484         \$ -         10/02/23           Clovis Unified         Fresno         Cole Elementary         57/62117-00-065         08/03/21         \$ 3,901,527         \$ -         10/02/23								
Clovis Unified Fresno Cole Elementary 57/62117-00-065 08/03/21 \$ 3,901,527 \$ - 10/02/23								
			·					
	San Ardo Union Elementary	Monterey	San Ardo Elementary	57/66175-00-001	08/06/21			10/02/23

# Modernization School Facilities Program - Workload as of February 29, 2024 -

Los Angeles Unified				Application	OPSC Date			Notification
East Side Union High	District	County	Site Name	Number	Received	Grant (a)***	Hardship (b)	Occurred**
Livermore Valley Joint Unified   Alameda   Joe Michell Elementary   57/6120-00-031   82-121   1.03,580.81   1.11								10/02/23
Los Angeles   Hughes Middle								11/02/23
Shasta   Enterprise High								11/02/23
Fewer Unified   Freeno   Marshall Elementary   57762188-00-005   08/16/21   \$ 1,583,663   \$ 11/2   Val Verde Unified   Riverside   Rainbow Ridge Elementary   5776240-0008   08/17/21   \$ 2,085,077   \$ 11/2   Mourtain View-Los Altos Union High   Santa Clara   Los Altos High   576/18090-00-006   08/17/21   \$ 2,085,077   \$ 11/2								11/02/23
Val Verde Unified   Riverside   Rainbow Ridge Elementary   5775242.00.008   08/16/21   \$3,183,778   \$1.11								11/02/23
Mountain View-Los Altos Union High   Santa Clara   Los Altos High   57/98699-00-006   08/17/21   \$ 2,086,507   \$ 11/10. The Chico Unified   Bute   Pleasant Valley High   57/78603-00-005   08/20/21   \$ 3,001,246   \$ 11/10. Smi Valley Unified   Ventura   Smi Valley High   57/78603-00-005   08/20/21   \$ 3,001,246   \$ 11/10. The Valley Unified   Ventura   Smi Valley High   57/78603-00-005   08/20/21   \$ 3,001,246   \$ 11/10. The Valley Unified   Ventura   Smi Valley High   57/78603-00-005   08/20/21   \$ 3,001,246   \$ 11/10. The Valley Unified   Ventura   Smi Valley Unified   Sonome   Vashington Middle   57/78603-00-005   08/20/21   \$ 1,998,800   \$ 11/10. The Valley Unified   Sonome   Vashington Middle   57/7865-00-003   08/25/21   \$ 1,998,800   \$ 11/10. The Valley   Val								11/02/23
District   District   District   Pleasant Valley High   5761424-00-011   08/20/21   \$1,143.544   \$ - 11/5   Simi Valley Unified   Ventura   Royal High   57776053-00-036   08/23/21   \$ - 3,001.246   \$ - 11/5   Simi Valley Unified   Ventura   Royal High   57776053-00-036   08/23/21   \$ - 3,001.246   \$ - 11/5   Simi Valley Unified   Ventura   Royal High   57776053-00-036   08/23/21   \$ - 3,001.246   \$ - 11/5   Simi Valley Unified   Ventura   Royal High   57776053-00-036   08/23/21   \$ - 1,001.246   \$ - 11/5   Ventura   Ve								11/02/23
Sim Valley Unified								11/02/23
Simi Valley Unified	Chico Unified							11/02/23
Los Angeles Unified	Simi Valley Unified							11/02/23
Clowerdale Unified	Simi Valley Unified						-	11/02/23
Corona-Norco Unified		Los Angeles						11/02/23
Jaefreson Elementary		Sonoma						11/02/23
San Juan Unified		Riverside		57/67033-00-023	08/31/21			01/06/23
Fowler Unified		San Mateo						11/02/23
Invine Unified	San Juan Unified	Sacramento		57/67447-00-071	09/03/21			11/02/23
Elk Grove Unified	Fowler Unified	Fresno	Malaga Elementary	57/62158-00-006				11/02/23
Elk Grove Unified	Irvine Unified	Orange		57/73650-00-037	09/08/21			11/02/23
San Luis Coastal Unified   San Luis Obispo   Bishop's Peak Elementary   57/68809-00-029   99/23/21   \$ 1,028,097   \$ - 11/	Elk Grove Unified	Sacramento	Pleasant Grove Elementary	57/67314-00-038	09/14/21	\$ 2,732,908	\$ -	11/02/23
Valorde Unified	Elk Grove Unified		Joseph Kerr Middle	57/67314-00-039	09/15/21	\$ 1,887,743	\$ -	11/02/23
Newport-Mesa Unified	San Luis Coastal Unified	San Luis Obispo	Bishop's Peak Elementary	57/68809-00-029		\$ 1,028,097	\$ -	11/02/23
Newport-Mesa Unified	Val Verde Unified	Riverside	Victoriano Elementary	57/75242-00-009	09/23/21	\$ 4,987,333	\$ -	11/02/23
Newport-Mesa Unified	Newport-Mesa Unified	Orange	Back Bay High	57/66597-00-052	09/24/21	\$ 568,251	\$ -	11/02/23
Hemet Unified	Newport-Mesa Unified		Horace Ensign Intermediate	57/66597-00-053	09/27/21	\$ 3,521,366	\$ -	12/01/23
Victor Valley Union High	Hemet Unified			57/67082-00-012	09/27/21			12/01/23
Sequoia Union Elementary	Victor Valley Union High	San Bernardino		57/67934-00-005				12/01/23
Fowler Unified		Tulare	Seguoia Union Elementary	57/72116-00-002	09/29/21		\$ -	12/01/23
Newport-Mesa Unified	Fowler Unified	Fresno		57/62158-00-007	10/07/21	\$ 1,620,174	\$ -	12/01/23
San Leandro Unified	Newport-Mesa Unified			57/66597-00-054	10/08/21			12/01/23
San Leandro Unified								12/01/23
San Marcos Unified         San Diego         Richland Elementary         57/73791-00-011         10/12/21         \$ 2,410,423         \$ - 12/8110,423           Santa Cruz City High         Santa Cruz High         57/68823-00-014         10/13/21         \$ 1,097,306         \$ - 12/810,423           Val Verde Unified         Riverside         Mary McLeod Bethune Elementary         57/75242-00-010         10/13/21         \$ 3,927,022         \$ - 12/812           Val Verde Unified         Riverside         El Potrero Elementary         57/75242-00-011         10/14/21         \$ 1,085,424         \$ - 12/81           San Bernardino City Unified         San Bernardino         Del Rosa Elementary         57/67876-00-115         10/15/21         \$ 4,576,808         \$ - 12/81           San Bernardino City Unified         San Bernardino         Warm Springs Elementary         57/67876-00-116         10/15/21         \$ 4,811,962         \$ - 12/81           Windsor Unified         Sonoma         Mattie Washburn Elementary         57/67876-00-016         10/15/21         \$ 4,811,962         \$ - 12/81           McCabe Union Elementary         Imperial         McCabe Elementary         57/63180-00-005         10/20/21         \$ 2,467,229         \$ - 12/81           Lowell Joint         Los Angeles         Jordan Elementary         57/64766-00-004	San Leandro Unified	Alameda		57/61291-00-025	10/11/21			12/01/23
Santa Cruz City High         Santa Cruz         Santa Cruz High         57/69823-00-014         10/13/21         \$ 1,097,306         \$ - 12/           Val Verde Unified         Riverside         Mary McLeod Bethune Elementary         57/75242-00-010         10/13/21         \$ 3,927,022         \$ - 12/           Val Verde Unified         Riverside         El Potrero Elementary         57/75242-00-011         10/14/21         \$ 1,085,424         \$ - 12/           San Bernardino City Unified         San Bernardino         Del Rosa Elementary         57/67876-00-115         10/15/21         \$ 4,576,808         \$ - 12/           Windsor Unified         San Bernardino         Warm Springs Elementary         57/67876-00-116         10/15/21         \$ 4,576,808         \$ - 12/           Windsor Unified         Sonoma         Mattie Washburn Elementary         57/67876-00-015         10/15/21         \$ 2,467,229         \$ - 12/           McCabe Union Elementary         Imperial         McCabe Elementary         57/75388-00-005         10/20/21         \$ 2,467,229         \$ - 12/           Lowell Joint         Los Angeles         Jordan Elementary         57/63180-00-002         10/25/21         \$ 877,698         \$ 587,878         12/           Sutter Union High         Sutter High         57/71449-00-003         10/26/21								12/01/23
Val Verde Unified         Riverside         Mary McLeod Bethune Elementary         57/75242-00-010         10/13/21         \$ 3,927,022         \$ - 12/           Val Verde Unified         Riverside         El Potrero Elementary         57/75242-00-011         10/14/21         \$ 1,085,424         \$ - 12/           San Bernardino City Unified         San Bernardino         Del Rosa Elementary         57/67876-00-115         10/15/21         \$ 4,576,808         \$ - 12/           San Bernardino City Unified         San Bernardino         Warm Springs Elementary         57/67876-00-116         10/15/21         \$ 4,811,962         \$ - 12/           Windsor Unified         Sonoma         Mattie Washburn Elementary         57/75358-00-005         10/20/21         \$ 2,467,229         \$ - 12/           McCabe Union Elementary         Imperial         McCabe Elementary         57/63180-00-002         10/25/21         \$ 877,698         \$ 587,878         12/           Lowell Joint         Los Angeles         Jordan Elementary         57/64766-00-004         10/26/21         \$ 2,685,245         \$ - 12/           Sutter Union High         Sutter High         57/71449-00-003         10/27/21         \$ 1,958,886         \$ 1,305,924         12/           Los Angeles Unified         Los Angeles         Sherman Oaks Center for Enriched Studies	Santa Cruz City High							12/01/23
Val Verde Unified         Riverside         El Potrero Elementary         57/75242-00-011         10/14/21         \$ 1,085,424         \$ - 12/8           San Bernardino City Unified         San Bernardino         Del Rosa Elementary         57/67876-00-115         10/15/21         \$ 4,576,808         \$ - 12/8           San Bernardino City Unified         San Bernardino         Warm Springs Elementary         57/67876-00-116         10/15/21         \$ 4,811,962         \$ - 12/8           Windsor Unified         Sonoma         Mattie Washburn Elementary         57/75358-00-005         10/20/21         \$ 2,467,229         \$ - 12/8           McCabe Union Elementary         Imperial         McCabe Elementary         57/63180-00-002         10/25/21         \$ 877,698         \$ 587,878         12/8           Lowell Joint         Los Angeles         Jordan Elementary         57/64766-00-004         10/26/21         \$ 2,685,245         \$ - 12/8           Sutter Union High         Sutter High         57/764766-00-004         10/26/21         \$ 2,685,245         \$ - 12/8           Los Angeles Unified         Los Angeles         Sherman Oaks Center for Enriched Studies         57/64733-00-736         10/27/21         \$ 1,305,924         12/8           Buellton Union Elementary         Santa Barbara         Oak Valley Elementary         57/69138-0								12/01/23
San Bernardino City Unified         San Bernardino         Del Rosa Elementary         57/67876-00-115         10/15/21         \$ 4,576,808         \$ -         12/5           San Bernardino City Unified         San Bernardino         Warm Springs Elementary         57/67876-00-116         10/15/21         \$ 4,811,962         \$ -         12/5           Windsor Unified         Sonoma         Mattie Washburn Elementary         57/75358-00-005         10/20/21         \$ 2,467,229         \$ -         12/5           McCabe Union Elementary         Imperial         McCabe Elementary         57/63180-00-002         10/25/21         \$ 877,698         \$ 587,878         12/5           Lowell Joint         Los Angeles         Jordan Elementary         57/64766-00-004         10/26/21         \$ 2,685,245         \$ -         12/5           Sutter Union High         Sutter         Sutter High         57/71449-00-003         10/27/21         \$ 1,958,886         \$ 1,305,924         12/5           Los Angeles Unified         Los Angeles         Sherman Oaks Center for Enriched Studies         57/64733-00-736         10/29/21         \$ 15,234,395         \$ -         12/5           Buellton Union Elementary         Santa Barbara         Oak Valley Elementary         57/69138-00-003         11/01/21         \$ 1,406,709         \$ -         <		Riverside		57/75242-00-011	10/14/21			12/01/23
San Bernardino City Unified         San Bernardino         Warm Springs Elementary         57/67876-00-116         10/15/21         \$ 4,811,962         \$ -         12/           Windsor Unified         Sonoma         Mattie Washburn Elementary         57/75358-00-005         10/20/21         \$ 2,467,229         \$ -         12/           McCabe Union Elementary         Imperial         McCabe Elementary         57/63180-00-002         10/25/21         \$ 877,698         \$ 587,878         12/           Lowell Joint         Los Angeles         Jordan Elementary         57/64766-00-004         10/26/21         \$ 2,685,245         \$ -         12/           Sutter Union High         Sutter         Sutter High         57/71449-00-003         10/27/21         \$ 1,958,886         \$ 1,305,924         12/           Los Angeles Unified         Los Angeles         Sherman Oaks Center for Enriched Studies         57/64733-00-736         10/29/21         \$ 15,234,395         \$ -         12/           Buellton Union Elementary         Santa Barbara         Oak Valley Elementary         57/69138-00-003         11/01/21         \$ 1,300,038         \$ -         08/           Vallejo City Unified         Solano         Highland Elementary         57/70581-00-021         11/02/21         \$ 7,334,265         \$ -         12/								12/01/23
Windsor Unified         Sonoma         Mattie Washburn Elementary         57/75358-00-005         10/20/21         \$ 2,467,229         \$ -         12/           McCabe Union Elementary         Imperial         McCabe Elementary         57/63180-00-002         10/25/21         \$ 877,698         \$ 587,878         12/           Lowell Joint         Los Angeles         Jordan Elementary         57/64766-00-004         10/26/21         \$ 2,685,245         \$ -         12/           Sutter Union High         Sutter         Sutter High         57/71449-00-003         10/27/21         \$ 1,958,886         \$ 1,305,924         12/           Los Angeles Unified         Los Angeles         Sherman Oaks Center for Enriched Studies         57/64733-00-736         10/29/21         \$ 15,234,395         \$ -         12/           Buellton Union Elementary         Santa Barbara         Oak Valley Elementary         57/69138-00-003         11/01/21         \$ 1,300,038         \$ -         08/           Vallejo City Unified         Solano         Highland Elementary         57/70581-00-021         11/02/21         \$ 1,406,709         \$ -         12/           Vallejo City Unified         Solano         Vallejo High         57/70581-00-022         11/02/21         \$ 7,334,265         \$ -         12/           Compt								12/01/23
McCabe Union Elementary         Imperial         McCabe Elementary         57/63180-00-002         10/25/21         \$ 877,698         \$ 587,878         12/           Lowell Joint         Los Angeles         Jordan Elementary         57/64766-00-004         10/26/21         \$ 2,685,245         \$ -         12/           Sutter Union High         Sutter         Sutter High         57/71449-00-003         10/27/21         \$ 1,958,886         \$ 1,305,924         12/           Los Angeles Unified         Los Angeles         Sherman Oaks Center for Enriched Studies         57/64733-00-736         10/29/21         \$ 15,234,395         \$ -         12/           Buellton Union Elementary         Santa Barbara         Oak Valley Elementary         57/69138-00-003         11/01/21         \$ 1,300,038         \$ -         08/           Vallejo City Unified         Solano         Highland Elementary         57/70581-00-021         11/02/21         \$ 1,406,709         \$ -         12/           Vallejo City Unified         Solano         Vallejo High         57/70581-00-022         11/02/21         \$ 7,334,265         \$ -         12/           Compton Unified         Los Angeles         Compton High         57/73437-01-044         11/09/21         \$ 11,859,646         \$ -         12/			Mattie Washburn Elementary					12/01/23
Lowell Joint         Los Angeles         Jordan Elementary         57/64766-00-004         10/26/21         \$ 2,685,245         \$ -         12/           Sutter Union High         Sutter         Sutter High         57/71449-00-003         10/27/21         \$ 1,958,886         \$ 1,305,924         12/           Los Angeles Unified         Los Angeles         Sherman Oaks Center for Enriched Studies         57/64733-00-736         10/29/21         \$ 15,234,395         \$ -         12/           Buellton Union Elementary         Santa Barbara         Oak Valley Elementary         57/69138-00-003         11/01/21         \$ 1,300,038         \$ -         08/           Vallejo City Unified         Solano         Highland Elementary         57/70581-00-021         11/02/21         \$ 1,406,709         \$ -         12/           Vallejo City Unified         Solano         Vallejo High         57/70581-00-022         11/02/21         \$ 7,334,265         \$ -         12/           Compton Unified         Los Angeles         Compton High         57/73437-01-044         11/09/21         \$ 11,859,646         \$ -         12/	McCabe Union Elementary			57/63180-00-002				12/01/23
Sutter Union High         Sutter         Sutter High         57/71449-00-003         10/27/21         \$ 1,958,886         \$ 1,305,924         12/           Los Angeles Unified         Los Angeles         Sherman Oaks Center for Enriched Studies         57/64733-00-736         10/29/21         \$ 15,234,395         \$ - 12/           Buellton Union Elementary         Santa Barbara         Oak Valley Elementary         57/69138-00-003         11/01/21         \$ 1,300,038         \$ - 08/           Vallejo City Unified         Solano         Highland Elementary         57/70581-00-021         11/02/21         \$ 1,406,709         \$ - 12/           Vallejo City Unified         Solano         Vallejo High         57/70581-00-022         11/02/21         \$ 7,334,265         \$ - 12/           Compton Unified         Los Angeles         Compton High         57/73437-01-044         11/09/21         \$ 11,859,646         \$ - 12/			Jordan Elementary					12/01/23
Los Angeles Unified         Los Angeles         Sherman Oaks Center for Enriched Studies         57/64733-00-736         10/29/21         \$ 15,234,395         \$ -         12/           Buellton Union Elementary         Santa Barbara         Oak Valley Elementary         57/69138-00-003         11/01/21         \$ 1,300,038         \$ -         08/           Vallejo City Unified         Solano         Highland Elementary         57/70581-00-021         11/02/21         \$ 1,406,709         \$ -         12/           Vallejo City Unified         Solano         Vallejo High         57/70581-00-022         11/02/21         \$ 7,334,265         \$ -         12/           Compton Unified         Los Angeles         Compton High         57/73437-01-044         11/09/21         \$ 11,859,646         \$ -         12/		·						12/01/23
Buellton Union Elementary         Santa Barbara         Oak Valley Elementary         57/69138-00-003         11/01/21         \$ 1,300,038         \$ -         08/           Vallejo City Unified         Solano         Highland Elementary         57/70581-00-021         11/02/21         \$ 1,406,709         \$ -         12/           Vallejo City Unified         Solano         Vallejo High         57/70581-00-022         11/02/21         \$ 7,334,265         \$ -         12/           Compton Unified         Los Angeles         Compton High         57/73437-01-044         11/09/21         \$ 11,859,646         \$ -         12/								12/01/23
Vallejo City Unified         Solano         Highland Elementary         57/70581-00-021         11/02/21         \$ 1,406,709         \$ -         12/           Vallejo City Unified         Solano         Vallejo High         57/70581-00-022         11/02/21         \$ 7,334,265         \$ -         12/           Compton Unified         Los Angeles         Compton High         57/73437-01-044         11/09/21         \$ 11,859,646         \$ -         12/								08/01/23
Vallejo City Unified         Solano         Vallejo High         57/70581-00-022         11/02/21         \$ 7,334,265         \$ -         12/           Compton Unified         Los Angeles         Compton High         57/73437-01-044         11/09/21         \$ 11,859,646         \$ -         12/								12/01/23
Compton Unified Los Angeles Compton High 57/73437-01-044 11/09/21 \$ 11,859,646 \$ - 12/						\$ 7.334.265	\$ -	12/01/23
								12/01/23
I Inermality Union Elementary Butte Popiar Avenue Elementary   57/61549-00-007   11/15/21   \$ 2.145.740   \$ -1 12/	Thermalito Union Elementary	Butte	Poplar Avenue Elementary	57/61549-00-007	11/15/21	\$ 2,145,740		12/01/23
								12/01/23

# Modernization School Facilities Program - Workload as of February 29, 2024 -

B		lav. v	Application		Estimated State	Financial	Notification
District	County	Site Name	Number	Received	Grant (a)***	Hardship (b)	Occurred**
San Bernardino City Unified	San Bernardino	Rio Vista Elementary	57/67876-00-117	11/15/21	\$ 1,706,152		12/01/23
San Bernardino City Unified	San Bernardino	Barton Elementary	57/67876-00-118	11/15/21	\$ 1,969,764		12/01/23
San Bernardino City Unified	San Bernardino	Cole Elementary	57/67876-00-119	11/15/21	\$ 312,681		12/01/23
San Juan Unified	Sacramento	Arden Middle	57/67447-00-072	11/17/21	\$ 5,618,883		12/01/23
Surprise Valley Joint Unified	Modoc	Surprise Valley High	57/65896-00-002	11/24/21	\$ 92,981		12/01/23
Pittsburg Unified	Contra Costa	Willow Cove Elementary	57/61788-00-012	12/07/21	\$ 3,407,170		12/01/23
San Diego Unified	San Diego	Linda Vista Elementary	57/68338-00-269	12/08/21	\$ 2,023,418		12/01/23
San Diego Unified	San Diego	La Jolla Elementary	57/68338-00-270	12/09/21	\$ 2,506,714		12/01/23
San Diego Unified	San Diego	Clairemont Canyons Academy	57/68338-00-271	12/09/21	\$ 1,588,882		12/01/23
San Diego Unified	San Diego	Spreckels Elementary	57/68338-00-272	12/10/21	\$ 3,371,438		12/01/23
Glendale Unified	Los Angeles	Benjamin Franklin Elementary	57/64568-00-050	12/17/21	\$ 2,693,602	\$ -	12/01/23
San Juan Unified	Sacramento	Greer Elementary	57/67447-00-073	12/17/21	\$ 2,122,725		12/01/23
San Juan Unified	Sacramento	Sylvan Middle	57/67447-00-074	12/17/21	\$ 3,421,146		12/01/23
Hermosa Beach City Elementary	Los Angeles	Hermosa Valley Elementary	57/64600-00-011	12/20/21	\$ 1,407,337		01/02/24
Long Beach Unified	Los Angeles	Fremont Elementary	57/64725-00-048	12/20/21	\$ 3,811,046		01/02/24
Stockton Unified	San Joaquin	Montezuma Elementary	57/68676-00-043	12/20/21	\$ 3,941,683		01/02/24
Snowline Joint Unified	San Bernardino	Serrano High	57/73957-00-002	12/20/21	\$ 26,786,772		01/02/24
Los Angeles Unified	Los Angeles	Pio Pico Middle	57/64733-00-737	12/23/21	\$ 3,881,973		01/02/24
Los Angeles Unified	Los Angeles	Los Angeles Polytechnic High	57/64733-38-024	12/23/21	\$ 18,394,736		01/02/24
Hanford Joint Union High	Kings	Hanford West High	57/63925-00-006	01/03/22	\$ 6,324,560		01/02/24
Hanford Joint Union High	Kings	Hanford High	57/63925-00-007	01/03/22	\$ 9,031,588		01/02/24
Cloverdale Unified	Sonoma	Jefferson Elementary	57/70656-00-004	01/03/22	\$ 226,175		01/02/24
San Juan Unified	Sacramento	Dyer-Kelly Elementary	57/67447-00-075	01/04/22	\$ 2,639,171		01/02/24
South Pasadena Unified	Los Angeles	Arroyo Vista Elementary	57/65029-00-007	01/06/22	\$ 2,037,319		01/02/24
South Pasadena Unified	Los Angeles	Monterey Hills Elementary	57/65029-00-008	01/06/22	\$ 2,764,964		01/02/24
South Pasadena Unified	Los Angeles	Marengo Elementary	57/65029-00-009	01/06/22	\$ 1,300,812	\$ -	01/02/24
Santa Monica-Malibu Unified	Los Angeles	Santa Monica High	57/64980-00-024	01/07/22	\$ 2,263,976		01/02/24
Lodi Unified	San Joaquin	Lodi High	57/68585-00-020	01/07/22	\$ 12,701,506		01/02/24
Santa Monica-Malibu Unified	Los Angeles	Malibu Elementary	57/64980-00-025	01/10/22	\$ 211,730	\$ -	01/02/24
Santa Monica-Malibu Unified	Los Angeles	Roosevelt Elementary	57/64980-00-026	01/10/22	\$ 253,045		01/02/24
San Juan Unified	Sacramento	Del Campo High	57/67447-00-076	01/11/22	\$ 1,718,782		01/02/24
Vacaville Unified	Solano	Willis Jepson Middle	57/70573-00-018	01/12/22	\$ 2,510,040		01/02/24
Lucia Mar Unified	San Luis Obispo	Dana Elementary	57/68759-00-020	01/13/22	\$ 1,545,027	\$ -	01/02/24
San Francisco Unified	San Francisco	Marina Middle	57/68478-79-006	01/14/22	\$ 5,087,190		01/02/24
Visalia Unified	Tulare	Green Acres Middle	57/72256-00-034	01/18/22	\$ 5,041,833		01/02/24
Mendocino Unified	Mendocino	Mendocino High	57/65581-00-007	01/19/22	\$ 1,822,028		01/02/24
Oakland Unified	Alameda	Fremont High	57/61259-00-072	01/20/22	\$ 13,081,284	\$ -	01/02/24
Fremont Union High	Santa Clara	Cupertino High	57/69468-00-017	01/25/22	\$ 2,883,779		01/02/24
Fremont Union High	Santa Clara	Fremont High	57/69468-00-018	01/25/22	\$ 1,831,159		01/02/24
Fremont Union High	Santa Clara	Monta Vista High	57/69468-00-019	01/25/22	\$ 824,211		01/02/24
Lucia Mar Unified	San Luis Obispo	Branch Elementary	57/68759-00-021	01/26/22	\$ 1,198,935	\$ -	01/02/24
Lucia Mar Unified	San Luis Obispo	Shell Beach Elementary	57/68759-00-022	01/26/22	\$ 1,267,161	\$ -	01/02/24
Shiloh Elementary	Stanislaus	Shiloh Elementary	57/71274-00-002	01/26/22	\$ 692,087	\$ -	01/02/24
San Ramon Valley Unified	Contra Costa	San Ramon Valley High	57/61804-00-046	01/31/22	\$ 13,278,135	\$ -	01/02/24
Palm Springs Unified	Riverside	Palm Springs High	57/67173-00-013	02/01/22	\$ 20,529,661	\$ -	02/01/24
Santa Monica-Malibu Unified	Los Angeles	Will Rogers Elementary	57/64980-00-027	02/02/22	\$ 274,399		02/01/24
Santa Monica-Malibu Unified	Los Angeles	John Adams Middle	57/64980-00-028	02/02/22	\$ 685,570		02/01/24
Redlands Unified	San Bernardino	Lugonia Elementary	57/67843-00-017	02/02/22	\$ 402,314		02/01/24

# Modernization School Facilities Program

- Workload as of February 29, 2024 -

			Application	OPSC Date	Es	timated State	Financial	Notification
District	County	Site Name	Number	Received	(	Grant (a)***	Hardship (b)	Occurred**
Redlands Unified	San Bernardino	Cope Middle	57/67843-00-018	02/02/22	\$	1,076,784	\$ -	02/01/24
Redlands Unified	San Bernardino	Crafton Elementary	57/67843-00-019	02/02/22	\$	508,135	\$ -	02/01/24
Redlands Unified	San Bernardino	Mentone Elementary	57/67843-00-020	02/02/22	\$	1,361,431	\$ -	02/01/24
Pomona Unified	Los Angeles	Arroyo Elementary	57/64907-00-043	02/03/22	\$	1,999,555	\$ -	02/01/24
Pacifica	San Mateo	Ocean Shore Elementary	57/68932-00-010	02/03/22	\$	936,186	\$ -	02/01/24
Long Beach Unified	Los Angeles	Helen Keller Middle	57/64725-00-049	02/04/22	\$	2,222,143	\$ -	02/01/24
Pomona Unified	Los Angeles	Ganesha High	57/64907-00-044	02/08/22	\$	1,011,959	\$ -	02/01/24
Pomona Unified	Los Angeles	Garey High	57/64907-00-045	02/08/22	\$	4,246,063	\$ -	02/01/24
Pomona Unified	Los Angeles	Alcott Elementary	57/64907-00-046	02/10/22	\$	976,486	\$ -	02/01/24
Los Angeles Unified	Los Angeles	Venice Senior High	58/64733-00-005*	02/16/23	\$	1,059,058	\$ -	
Los Angeles Unified	Los Angeles	Crenshaw Senior High	58/64733-00-006*	03/23/23	\$	894,491	\$ -	
Weed Elementary	Siskiyou	Weed Elementary	58/70482-00-001	09/06/23	\$	879,838	\$ 586,559	
Anaheim Union High	Orange	Katella High	58/66431-00-002	11/21/23	\$	2,813,894	\$ -	
Dunsmuir Elementary	Siskiyou	Dunsmuir Elementary	58/70243-00-001	01/04/24	\$	854,186	\$ 569,457	
Camptonville Elementary	Yuba	Camptonville Elementary	58/72728-00-001	01/22/24	\$	56,683	\$ -	
Eureka City Schools	Humboldt	Eureka Senior High	58/75515-00-003	01/25/24	\$	28,054,194	\$ -	
Yolo County Office of Education	Humboldt	Greengate Center For Exception	58/10579-00-001	02/01/24	\$	1,640,088	\$ 1,093,392	
Shiloh Elementary	Stanislaus	Shiloh Elementary	58/71274-00-002	02/01/24	\$	722,686	\$ 481,791	
Anderson Union High	Shasta	Anderson High	58/69856-00-003	02/06/24	\$	496,112	\$ -	
Graves Elementary	Monterey	Graves Elementary	58/66027-00-001	02/07/24	\$	222,059	\$ 148,039	
	•				\$	586,262,700	\$ 7,674,827	

MODERNIZATION FUNDING SUBTOTALS	\$ 548,569,411	\$ 4,795,589
MODERNIZATION FACILITY HARDSHIP - NON SEISMIC	\$ 35,739,740	\$ 2,879,238
TOTAL MODERNIZATION FUNDING		\$ 591,983,978
MODERNIZATION FACILITY HARDSHIP - SEISMIC	\$ 1,953,549	\$ -

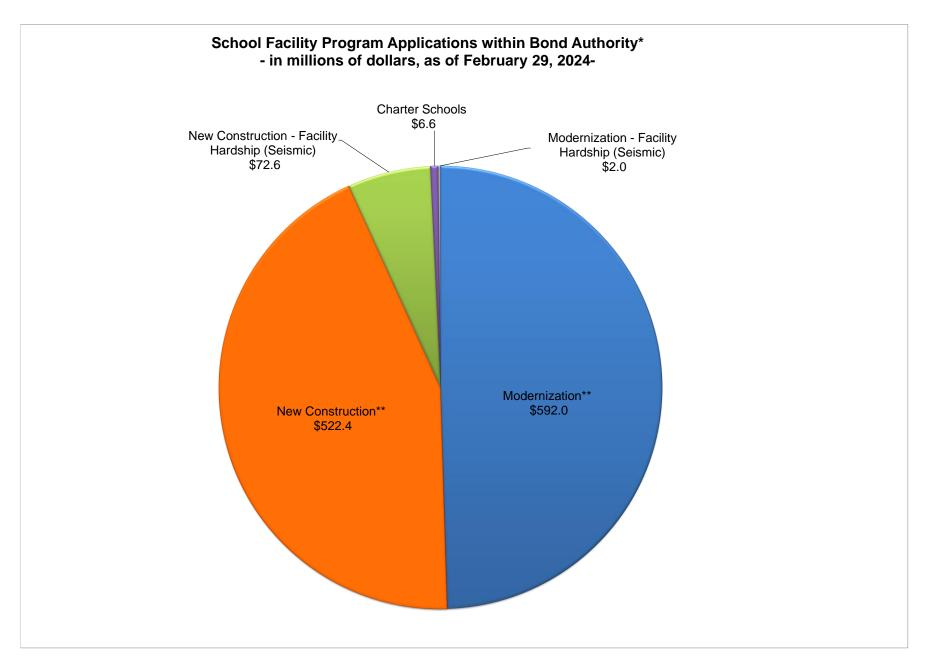
<sup>(</sup>a) Represents estimated 60% state share of project including excessive cost grants. Sesimic Mitigation Program projects represents the estimated 50% state share of project. Amounts shown have not been reviewed by OPSC for compliance with all School Facility Program requirements.

\$ 593,937,527

<sup>(</sup>b) Represents estimated financial hardship. Amounts shown have not been reviewed by OPSC for compliance with all School Facility Program requirements.

<sup>\*</sup>Facility Hardship project requesting Seismic Mitigation Program funding.

<sup>\*\*</sup>School districts have been notified that the Office of Public School Construction will begin processing the district's application in the near future.



<sup>\*</sup>The projects on this report only represents completed applications that are awaiting Office of Public School Construction (OPSC) processing and scheduling to the State Allocation Board. It does not reflect the OPSC's complete workload or guarantee the project is within available bond authority.

This list includes future workload that is identified as:

<sup>\*\*</sup> Includes Facility Hardship Non-Seismic applications.

<sup>-</sup> Pending reflects workload that has been processed by OPSC but awaiting further information/documentation from the district.

<sup>-</sup> Reviewing reflects currently being processed by OPSC.

# **INFORMATION ITEM**

# CALIFORNIA PRESCHOOL, TRANSITIONAL KINDERGARTEN AND FULL-DAY KINDERGARTEN FACILITIES GRANT PROGRAM

(as of February 29, 2024)

The applications on this list represent California Preschool, Transitional Kindergarten and Full-Day Kindergarten Facilities Grant Program projects in date order received through February 29, 2024. Pursuant to Regulation Section 1860.4, these applications will be removed from this list if not funded by June 30, 2024.

Published monthly in the SAB Agenda.

This report is also located on the **OPSC Website** 

			Application	OPSC Date	Estimated State	Financial
District	County	Site Name	Number	Received	Grant**	Hardship**
ABC Unified	Los Angeles	Aloha Elementary	70/64212-00-001	3/2/2023	\$ 819,902.00	
ABC Unified	Los Angeles	Furgeson Elementary	70/64212-00-002	3/2/2023	\$ 819,902.00	
ABC Unified	Los Angeles	Hawaiian Elementary	71/64212-00-002	3/2/2023	\$ 190,187.00	
ABC Unified	Los Angeles	Melbourne Elementary	71/64212-00-003	3/2/2023		
ABC Unified	Los Angeles	Willow Elementary	71/64212-00-004	3/2/2023		
Adelanto Elementary	San Bernardino	Adelanto Elementary	70/67587-00-015	3/2/2023		
Adelanto Elementary	San Bernardino	Bradach Elementary	70/67587-00-022	3/2/2023		
Adelanto Elementary	San Bernardino	Eagle Ranch Elementary	70/67587-00-016	3/2/2023		
Adelanto Elementary	San Bernardino	El Mirage	70/67587-00-014	3/2/2023		
Adelanto Elementary	San Bernardino	George Visual and Performing Arts Magnet and Middle	70/67587-00-012	3/2/2023		
Adelanto Elementary	San Bernardino	Gus Franklin Jr. STEM School	70/67587-00-019	3/2/2023		
Adelanto Elementary	San Bernardino	Magathan Elementary	70/67587-00-018	3/2/2023		
Adelanto Elementary	San Bernardino	Morgan Kincaid Prep	70/67587-00-020	3/2/2023		
Adelanto Elementary	San Bernardino	Theodore Vick Elementary	70/67587-00-021	3/2/2023		
Adelanto Elementary	San Bernardino	West Creek Elementary	70/67587-00-013	3/2/2023		
Adelanto Elementary	San Bernardino	Westside Park Elementary	70/67587-00-017	3/2/2023		
Alhambra Unified	Los Angeles	Garfield Elementary/ Scanlon Early Ed Ctr Consolidation	70/75713-00-002	2/24/2023		
Alisal Union	Monterey	Sanchez (Jesse G) Elementary	70/65961-00-029	3/2/2023		
Alisal Union	Monterey	Alisal Community	70/65961-00-032	3/2/2023		
Alisal Union	Monterey	Bardin Elementary	70/65961-00-034	3/2/2023		
Alisal Union	Monterey	Dr. Martin Luther King, Jr. Academy	70/65961-00-035	3/2/2023		
Alisal Union	Monterey	John Steinbeck Elementary	70/65961-00-031	3/2/2023		
Alisal Union	Monterey	Loya (Oscar F.) Elementary	70/65961-00-030	3/2/2023		
Alisal Union	Monterey	Monte Bella Elementary	70/65961-00-033	3/2/2023		
Alisal Union	Monterey	Virginia Rocca Barton Elementary	70/65961-00-028	3/2/2023		
Amador County Unified	Amador	Ione Elementary	70/73981-00-026	2/28/2023		
Amador County Unified	Amador	Jackson Elementary	70/73981-00-004	2/28/2023		
Anaheim Elementary		Price Elementary	70/73981-00-003		\$ 10,658,724.00	
Arcadia Unified	Orange Los Angeles	Baldwin Stocker Elementary	70/64261-00-011	2/14/2023		
Arcadia Unified		Camino Grove Elementary	70/64261-00-017	2/14/2023		
Arcadia Unified	Los Angeles Los Angeles	Highland Oaks Elementary	70/64261-00-007	2/14/2023		
Arcadia Unified		Holly Avenue Elementary	70/64261-00-012	2/14/2023		
	Los Angeles	-	70/64261-00-010	2/14/2023		
Arcadia Unified Arcadia Unified	Los Angeles	Hugo Reid Elementary	70/64261-00-008	2/14/2023		
Azusa Unified	Los Angeles Los Angeles	Longley Way Elementary Ellington Elementary	70/64279-00-002	3/2/2023		
Azusa Unified		Hodge Elementary	70/64279-00-002	3/2/2023		
Azusa Unified	Los Angeles	Lee Elementary	70/64279-00-003	3/2/2023		
	Los Angeles		70/64279-00-004	3/2/2023		
Azusa Unified Azusa Unified	Los Angeles	Magnolia Elementary  Murray Elementary	70/64279-00-005	3/2/2023		
	Los Angeles		70/64279-00-007	3/2/2023		
Azusa Unified	Los Angeles	Paramount Elementary				
Azusa Unified	Los Angeles	Powell Elementary	70/64279-00-008	3/2/2023		
Azusa Unified	Los Angeles	Valleydale Elementary	70/63321-00-003	3/2/2023		
Bakersfield City	Kern	Martin Luther King Jr Elementary	+		\$ 1,639,803.00	
Banta Unified	San Joaquin	Banta Elementary	70/77388-00-001	3/2/2023		
Banta Unified	San Joaquin	NextGeneration STEAM Academy	71/77388-00-001	3/2/2023		
Belmont- Redwood Shores Elementary	San Mateo	Nesbit Elementary	70/68866-00-001		\$ 2,459,706.00	
Benicia Unified	Solano	Mary Farmar Elementary	70/70524-00-006	2/27/2023		
Benicia Unified	Solano	Robert Semple Elementary	70/70524-00-005	2/27/2023		
Beverly Hills Unified	Los Angeles	Hawthorne Elementary	70/64311-00-002	3/2/2023		
Beverly Hills Unified	Los Angeles	Horace Mann Elementary	71/64311-00-002	3/2/2023		<b>A</b> 4 040 405 00
Brawley Elementary	Imperial	Miguel Hidalgo	70/63073-00-004	3/2/2023	\$ 3,552,909.00	\$ 1,912,405.00

District		Cita Nama	Application	OPSC Date	Estimated State	Financial
District	County	Site Name	Number	Received	Grant**	Hardship**
Brawley Elementary	Imperial	Myron D. Witter	70/63073-00-002	3/2/2023		\$ 2,186,404.00
Brawley Elementary	Imperial	Phil D. Swing	70/63073-00-003	3/2/2023		\$ 2,186,404.00
Buellton Union Elementary	Santa Barbara	Oak Valley Elementary	70/69138-00-001	2/16/2023	<u>'</u>	
Buena Park Elementary	Orange	Carl E. Gilbert Elementary	70/66456-00-001	3/2/2023		
Calexico Unified	Imperial	Cesar Chavez Elementary	71/63099-00-001	3/2/2023		
Cascade Union Elementary	Shasta	Anderson Heights Elementary	70/69914-00-002	3/1/2023	\$ 1,654,466.00	
Cascade Union Elementary	Shasta	Meadow Lane Elementary	70/69914-00-001	3/1/2023		
Castro Valley Unified	Alameda	Marshall Elementary	70/61150-00-002	2/17/2023		
Center Joint Unified	Sacramento	Dudley Elementary	70/73973-00-010	3/1/2023		
Chico Unified	Butte	Emma Wilson Elementary	70/61424-00-016	2/17/2023		
Chico Unified	Butte	McManus (John A.) Elementary	70/61424-00-017	2/17/2023		
Colfax Elementary	Placer	Colfax Elementary	70/66795-00-001	3/1/2023	\$3,294,270.00	
Colton Joint Unified	San Bernardino	Crestmore Elementary	70/67686-00-016	3/1/2023	\$ 3,542,548.00	
Colton Joint Unified	San Bernardino	Terrace View Elementary	70/67686-00-017	3/2/2023		
Colton Joint Unified	San Bernardino	Wilson Elmentary	70/67686-00-015	3/1/2023		
Columbia Elementary	Shasta	Columbia Elementary	70/69948-00-002	2/27/2023		
Colusa Unified	Colusa	James M. Burchfield Primary	70/61598-00-002	2/15/2023	\$ 7,393,779.00	
Compton Unified	Los Angeles	Kennedy Elementary	70/73437-00-001	3/2/2023	\$ 3,862,544.00	
Cotati-Rohnert Park Unified	Sonoma	Evergreen Elementary	70/73882-00-001	3/1/2023	\$ 1,654,466.00	
Cotati-Rohnert Park Unified	Sonoma	Marguerite Hahn Elementary	70/73882-00-002	3/1/2022	\$ 1,654,466.00	
Cotati-Rohnert Park Unified	Sonoma	Monte Vista Elementary	70/73882-00-003	3/1/2021	\$ 3,308,932.00	
Cotati-Rohnert Park Unified	Sonoma	John Reed Elementary	70/73882-00-004	3/1/2020	\$ 3,308,932.00	
Cotati-Rohnert Park Unified	Sonoma	University Elementary	71/73882-00-001	3/1/2019		
Cotati-Rohnert Park Unified	Sonoma	Thomas Page Academy	70/73882-00-005	3/1/2018		
Cotati-Rohnert Park Unified	Sonoma	Richard Crane Elementary	71/73882-00-002	3/1/2017	\$ 262,941.00	
Cucamonga Elementary	San Bernardino	Cucamonga Elementary	70/67694-00-002	3/2/2023	\$ 1,814,887.00	
Culver City Unified	Los Angeles	El Rincon Elementary	70/64444-00-004	3/1/2023	\$ 2,459,706.00	
Culver City Unified	Los Angeles	La Ballona Elementary	70/64444-00-003	3/1/2023		
Delhi Unified	Merced	El Capitan Elementary	70/75366-00-002	3/1/2023		
Delhi Unified	Merced	Harmony Elementary	70/75366-00-003	3/1/2023		
Desert Sands Unified	Riverside	Carter Elementary	71/67058-00-002	3/2/2023		
Desert Sands Unified	Riverside	Lincoln Elementary	71/67058-00-001	3/2/2023		
Dinuba Unified	Tulare	Grand View Elementary	70/75531-00-006	2/28/2023		
Dinuba Unified	Tulare	Jefferson Elementary	70/75531-00-005	2/28/2023		
Dinuba Unified	Tulare	Kennedy Elementary	70/75531-00-004	2/28/2023	\$ 2,459,706.00	
Dinuba Unified	Tulare	Lincoln Elementary	70/75531-00-002	2/28/2023	<u> </u>	
Dinuba Unified	Tulare	Roosevelt Elementary	70/75531-00-003	2/28/2023		
El Centro Elementary	Imperial	Hedrick Elementary	70/63123-00-010	3/2/2023		
El Segundo Unified	Los Angeles	Richmond Street Elementary	70/64535-00-003	3/1/2023		
Escalon Unified	San Joaquin	CollegeVille Elementary	70/68502-00-003	3/1/2023		
Escalon Unified	San Joaquin	Dent Elementary	70/68502-00-001	3/1/2023		
Escalon Unified	San Joaquin	Farminton Elementary	70/68502-00-004	3/1/2023	<u> </u>	
Escalon Unified	San Joaquin	Van Allen Elementary	70/68502-00-002		\$ 1,639,803.00	
Esparto Unified	Yolo	Esparto Elementary	70/72686-00-002		\$ 5,753,975.00	
Folsom Cordova Unified	Sacramento	Cordova Villa Elementary	70/67330-00-002	2/28/2023		
Folsom Cordova Unified	Sacramento	Theodore Judah Elementary	70/67330-00-001	2/28/2023		
Fontana Unified	San Bernardino	Beech Avenue Elementary	70/67710-00-051	2/28/2023		
Fontana Unified	San Bernardino	Canyon Crest Elementary	71/67710-00-029	3/1/2023		
Fontana Unified	San Bernardino	Cypress Elementary	70/67710-00-029	2/28/2023		
Fontana Unified	San Bernardino	Date Elementary	70/67710-00-040	3/1/2023		
Fontana Unified	San Bernardino	Dorothoy Grant Innovations Academy	70/67710-00-032	2/28/2023		

			Application	OPSC Date	Estimated State	Financial
District	County	Site Name	Number	Received	Grant**	Hardship**
Fontana Unified	San Bernardino	Hemlock Elementary	70/67710-00-048	3/1/2023	\$ 1,639,803.00	-
Fontana Unified	San Bernardino	Juniper Elementary	71/67710-00-031	3/1/2023	\$ 582,937.00	
Fontana Unified	San Bernardino	Mango Elementary	70/67710-00-050	2/28/2023	\$ 525,881.00	
Fontana Unified	San Bernardino	North Tamarind Elementary	71/67710-00-030	3/1/2023	\$ 291,470.00	
Fontana Unified	San Bernardino	Oleander Elementary	71/67710-00-025	3/1/2023		
Fontana Unified	San Bernardino	Palmetto Elementary	70/67710-00-047	2/28/2023		
Fontana Unified	San Bernardino	Randall Pepper Elementary	71/67710-00-027	3/1/2023		
Fontana Unified	San Bernardino	Redwood Elementary	70/67710-00-053	3/1/2023	\$ 1,402,839.00	
Fontana Unified	San Bernardino	Sierra Lakes Elementary	70/67710-00-045	2/28/2023		
Fontana Unified	San Bernardino	Souht Tamarind Elementary	71/67710-00-026	3/1/2023		
Fontana Unified	San Bernardino	West Randall Elementary	71/67710-00-028	3/1/2023		
Forestville Union	Sonoma	Forestville Elementary & Academy	70/70680-00-002	2/28/2023		
Franklin- McKinley Elementary	Santa Clara	Dahl Elementary	70/69450-00-011	3/1/2023		
Franklin- McKinley Elementary	Santa Clara	Hellyer Elementary	70/69450-00-009		\$ 4,074,947.00	
Franklin- McKinley Elementary	Santa Clara	Kennedy Elementary	70/69450-00-010		\$ 2,751,176.00	
Franklin- McKinley Elementary	Santa Clara	Meadows Elementary	70/69450-00-013	3/1/2023		
Franklin- McKinley Elementary	Santa Clara	Santee Elementary	70/69450-00-008	3/1/2023		
Franklin- McKinley Elementary	Santa Clara	Stonegate Elementary	70/69450-00-014	3/1/2023		
Franklin- McKinley Elementary	Santa Clara	Windmill Springs Elementary	70/69450-00-012	3/1/2023		
Fresno Unified	Fresno	Jefferson Elementary	71/62166-00-002	3/1/2023		
General Shafter	Kern	General Shafter	70/63487-00-001	3/2/2023		
Goleta Union Elementary	Santa Barbara	Brandon Elementary	70/69195-00-007	2/24/2023		
Goleta Union Elementary	Santa Barbara	El Camino Elementary	70/69195-00-006	2/24/2023		
Goleta Union Elementary	Santa Barbara	Kellog Elementary	70/69195-00-008	2/24/2023		
Greenfield Union Elementary	Monterey	Cesar Chavez Elementary	70/66035-00-005	3/1/2023		\$ 1,093,202.00
Greenfield Union School District	Kern	Fairview Elementary	70/63503-00-018	3/2/2023		ψ 1,000,202.00
Greenfield Union School District	Kern	Granite Pointe Elementary	70/63503-00-021	3/2/2023		
Greenfield Union School District	Kern	Horizon Elementary	70/63503-00-021		\$ 6,478,815.00	
Greenfield Union School District	Kern	Kendrick Elementary	70/63503-00-020	3/2/2023		
Greenfield Union School District	Kern	Valle Verde Elementary	70/63503-00-017	3/2/2023		
Gridley Unified	Butte	Central TK/K Site	70/75507-00-001	3/1/2023		
Hacienda La Puente Unified	Los Angeles	Grazide Elementary	70/73445-00-004	3/2/2023		
Hacienda La Puente Unified	Los Angeles	Wedgeworth Elementary	70/73445-00-003	3/2/2023	. , ,	
Hemet Unified	Riverside	Ramona Elementary	71/67082-00-004	3/2/2023		
Hemet Unified	Riverside	Whittier Elementary	70/67082-00-004	3/2/2023		
Hemet Unified	Riverside	Winchester Elementary	71/67082-00-003	3/2/2023		
Hermosa Beach City	Los Angeles	Hermosa View Elementary	70/64600-00-002		\$ 2,397,450.00	
Howell Mountain Elementary	Napa	Howell Mountain Elementary	70/66258-00-002	2/27/2023		
Hueneme Elementary	Ventura	Art Haycox Elementary	70/72462-00-004	2/15/2023		
Imperial Unified	Imperial	Ben Hulse Elementary	70/63164-00-002		\$ 6,012,613.00	
Junction Elementary	Shasta	Junction Elementary	70/70045-00-002	3/1/2023	. , ,	
Jurupa Unified	Riverside	Rustic Lane Elementary	70/67090-00-006	2/27/2023	. , ,	
Jurupa Unified	Riverside	,	70/67090-00-007		\$ 3,279,607.00	
		Troth Elementary				
Kentfield Elementary	Marin	Bacich Elementary Antelope Elementary	71/65334-00-002 70/64642-00-001	3/2/2023 3/2/2023		
Keppel Union Elementary	Los Angeles	, ,	71/66050-00-002			
King City Union	Monterey	Del Rey Elementary		3/2/2023		
King City Union	Monterey	Santa Lucia Elementary	71/66050-00-003	3/2/2023		
La Mesa-Spring Valley	San Diego	Avondale Elementary	71/68197-00-032	3/2/2023		
La Mesa-Spring Valley	San Diego	Bancroft Elementary	71/68197-00-021	3/2/2023		
La Mesa-Spring Valley	San Diego	Case De Oro Elementary	71/68197-00-028	3/2/2023		
La Mesa-Spring Valley	San Diego	Fletcher Hills Elementary	71/68197-00-023	3/2/2023	\$ 1,399,051.00	

			Application	OPSC Date		Financial
District	County	Site Name	Number	Received	Grant**	Hardship**
La Mesa-Spring Valley	San Diego	Highlands Elementary	71/68197-00-027	3/2/2023		
La Mesa-Spring Valley	San Diego	Kempton Street Literacy Academy	71/68197-00-018	3/2/2023	\$ 1,632,225.00	
La Mesa-Spring Valley	San Diego	La Presa Elementary	71/68197-00-030	3/2/2023		
La Mesa-Spring Valley	San Diego	La Mesa Dale Elementary	71/68197-00-024	3/2/2023		
La Mesa-Spring Valley	San Diego	Lemon Avenue	71/68197-00-019	3/2/2023	\$ 1,340,757.00	
La Mesa-Spring Valley	San Diego	Loma Elementary	71/68197-00-033	3/2/2023	\$ 582,937.00	
La Mesa-Spring Valley	San Diego	Maryland Avenue Elementary	71/68197-00-026	3/2/2023	\$ 932,700.00	
La Mesa-Spring Valley	San Diego	Murdock Elementary	71/68197-00-020	3/2/2023	\$ 1,807,107.00	
La Mesa-Spring Valley	San Diego	Murray Manor Elementary	71/68197-00-022	3/2/2023		
La Mesa-Spring Valley	San Diego	Northmont Elementary	71/68197-00-031	3/2/2023	\$ 1,107,583.00	
La Mesa-Spring Valley	San Diego	Rancho Elementary	71/68197-00-034	3/2/2023	\$ 816,113.00	
La Mesa-Spring Valley	San Diego	Rolando Elementary	71/68197-00-025	3/2/2023	\$ 874,407.00	
La Mesa-Spring Valley	San Diego	Sweetwater Springs Elementary	71/68197-00-029	3/2/2023		
Lakeport Unified	Lake	Lakeport Elementary	70/64030-00-001	2/28/2023		
Lakeside Union	Kern	Donald E. Suburu Elementary	70/63552-00-003	2/17/2023		
Lakeside Union	Kern	Lakeside Elementary	70/63552-00-004	2/22/2023		
Las Virgenes Unified	Los Angeles	Bay Laurel Elementary	70/64683-00-003	2/28/2023		
Lemoore Union Elementary	Kings	Meadow Lane Elementary	70/63974-00-002	3/2/2023		
Little Lake Elementary	Los Angeles	Jersey Avenue Elementary	71/64717-00-001	3/2/2023		
Live Oak Elementary	Santa Cruz	Green Acres Elementary	70/69765-00-001	3/2/2023		
Livingston Union	Merced	Selma Herndon Elementary	70/65748-00-003	2/24/2023		
Loomis Union	Placer	Franklin Elementary	70/66845-00-002	3/1/2023		
Loomis Union	Placer	Loomis Grammer	70/66845-00-001	3/1/2023		
Loomis Union	Placer	Penryn Elementary	71/66845-00-001	3/1/2023		
Los Angeles Unified	Los Angeles	Franklin Elementary	70/64733-00-004	3/2/2023		
Los Nietos	Los Angeles	Aeolian Elementary	71/64758-00-007	3/2/2023		
Los Nietos	Los Angeles	Rancho Santa Gertrudes	71/64758-00-008	3/2/2023		
Lucia Mar Unified	San Luis Obispo	Branch Elementary	70/68759-00-009	2/27/2023		
Lucia Mar Unified	San Luis Obispo	Fairgrove Elementary (Aka North Oceano Elem.)	70/68579-00-010	2/27/2023		
Lucia Mar Unified	San Luis Obispo	Ocean View Elementary	70/68759-00-011	2/27/2023		
Madera Unified	Madera	Alpha Elementary	70/65243-00-007	2/1/2023		
Madera Unified	Madera	John J Pershing Elementary	70/65243-00-006	2/1/2023		
Manteca Unified	San Joaquin	Earl Education Center (Lathrop)	70/68593-00-001		\$ 13,118,430.00	
Manteca Unified	San Joaquin	Early Education Center (Manteca)	70/68593-00-002		\$ 13,118,430.00	
Mark Twain Union Elementary	Calaveras	Copperopolis Elementary	70/61572-00-004	2/7/2023		
Mark Twain Union Elementary	Calaveras	Mark Twain Elementary	70/61572-00-003	2/7/2023		
Marysville Joint Unified	Yuba	Covillaud Elementary	71/72736-00-001	2/27/2023		
McSwain Union Elementary	Merced	McSwain Elementary	70/65763-00-002	2/22/2023		
Mendota Unified	Fresno	Mendota Elementary	70/75127-00-002	3/2/2023		
Menifee Union	Riverside	Evans Ranch Elementary	70/67116-00-012	3/1/2023		
Menifee Union	Riverside	Harvest Hill STEAM Academy	70/67116-00-012	3/1/2023		
Menifee Union	Riverside	Southshore Elementary	70/67116-00-013	3/1/2023	·	
Merced City	Merced	Burbank Elementary	70/65771-00-003		\$ 4,246,913.00	
Merced City	Merced	Chenoweth Elementary	70/65771-00-003		\$ 4,236,555.00	
Merced City	Merced	Fremont Elementary	70/65771-00-004		\$ 3,143,352.00	
Merced City	Merced	Muir Elementary	70/65771-00-005	3/2/2023		
Merced City	Merced	Sheehy Elementary	70/65771-00-007		\$ 2,323,449.00	
Mill Valley Elementary	Marin	Old Mill Elementary	70/65391-00-003	2/24/2023		
Mill Valley Elementary		Park Elementary	70/65391-00-003	2/24/2023		
Mill Valley Elementary  Mill Valley Elementary	Marin Marin	Strawberry Point Elementary	70/65391-00-004	2/24/2023		
Mill Valley Elementary Mill Valley Elementary	Marin	Tam Valley Elementary	70/65391-00-001		\$ 1,654,466.00	
iviiii valley Elellielitaly	IVIAI IÍ I	Lain valley Elementary	1 0/03391-00-002	1 212412023	Ψ 1,004,400.00	

			Application	OPSC Date	Estimated State	Financial
District	County	Site Name	Number	Received	Grant**	Hardship**
Miller Creek Elementary	Marin	Lucas Valley Elementary	70/65318-00-004	2/24/2023	\$ 2,474,368.00	
Miller Creek Elementary	Marin	Mary E Silveira Elementary	70/65318-00-003	2/24/2023	\$ 2,757,443.00	
Miller Creek Elementary	Marin	Vallecito Elementary	70/65318-00-002	2/24/2023		
Montebello Unified	Los Angeles	Bandini Elementary	71/64808-00-013	3/1/2023		
Montebello Unified	Los Angeles	Bell Gardens Elementary	71/64808-00-006	3/1/2023		
Montebello Unified	Los Angeles	Bella Vista Elementary	71/64808-00-012	3/1/2023		
Montebello Unified	Los Angeles	Cesar Chavez Elementary	71/64808-00-005	3/1/2023	\$ 262,941.00	
Montebello Unified	Los Angeles	Fremont Elementary	71/64808-00-009	3/1/2023		
Montebello Unified	Los Angeles	Garfield Elementary	71/64808-00-003	3/1/2023		
Montebello Unified	Los Angeles	Greenwood Elementary	71/64808-00-001	3/1/2023		
Montebello Unified	Los Angeles	Joseph A Gascon Elementary	71/64808-00-010	3/1/2023		
Montebello Unified	Los Angeles	La Merced Elementary	71/64808-00-016	3/1/2023		
Montebello Unified	Los Angeles	Montebello Gardens Elementary	71/64808-00-002	3/1/2023		
Montebello Unified	Los Angeles	Montebello Park Elementary	71/64808-00-004	3/1/2023		
Montebello Unified	Los Angeles	Potrero Heights Elementary	71/64808-00-017	3/1/2023		
Montebello Unified	Los Angeles	Rosewood Park Elementary	71/64808-00-011	3/1/2023		
Montebello Unified	Los Angeles	Suva Elementary	71/64808-00-008	3/1/2023		
Montebello Unified	Los Angeles	Washington Elementary	71/64808-00-014	3/1/2023		
Montebello Unified	Los Angeles	Wilcox Elementary	71/64808-00-015	3/1/2023		
Montebello Unified	Los Angeles	Winter Gardens Elementary	71/64808-00-007	3/1/2023		
Monterey Peninsula Unified	Monterey	J.C. Crumpton Elementary	70/66092-00-002	3/1/2023		
Monterey Peninsula Unified	Monterey	Monte Vista Elementary	71/66092-00-002	3/1/2023		
Morgan Hill Unified	Santa Clara	El Toro Health and Science Academy	70/69583-00-016	3/2/2023	\$ 539,901.00	
Morgan Hill Unified	Santa Clara	Jackson Academy of Music and Math	70/69583-00-012	3/2/2023	,,	
Morgan Hill Unified	Santa Clara	Los Paseos Elementary	70/69583-00-013		\$ 1,619,703.00	
Morgan Hill Unified	Santa Clara	Nordstrom Elementary	70/69583-00-011	3/2/2023	\$ 2,699,506.00	
Morgan Hill Unified	Santa Clara	P.A. Walsh Steam Academy	70/69583-00-010	3/2/2023	\$ 1,619,703.00	
Morgan Hill Unified	Santa Clara	Paradise Valley Engineering Academy	70/69583-00-014	3/2/2023	. , ,	
Morgan Hill Unified	Santa Clara	San Martin/Gwinn Environmental Acad	70/69583-00-015	3/2/2023	\$ 1,079,802.00	
Mount Pleasant Elementary	Santa Clara	Ida Jew Academies	70/69617-00-006	3/2/2023	\$ 1,654,466.00	
Mount Pleasant Elementary	Santa Clara	Mt. Pleasant Elementary	70/69617-00-004	3/2/2023	\$ 4,934,073.00	
Mount Pleasant Elementary	Santa Clara	Robert Sanders Elementary	70/69617-00-005	3/2/2023	\$ 3,294,270.00	
Mountain Empire Unified	San Diego	Campo Elementary	70/68213-00-012	3/2/2023	\$ 3,279,607.00	
Mountain Empire Unified	San Diego	Clover Flat Elementary	70/68213-00-011	3/2/2023	\$ 1,639,803.00	
Mountain Empire Unified	San Diego	Descanso Elementary	70/68213-00-009	3/2/2023	\$ 1,639,803.00	
Mountain Empire Unified	San Diego	Potrero Elementary	70/68213-00-010	3/2/2023	\$ 1,639,803.00	
Mountain View Elementary	Los Angeles	Willard F Payne Elementary	70/64816-00-004	3/2/2023	\$ 3,279,607.00	
Mountain View Whisman	Santa Clara	Gabriela Mistral Elementary	70/69591-00-001	3/1/2023	\$ 2,459,706.00	
Mountain View Whisman	Santa Clara	Mariano Castro Elementary	70/69591-00-002	3/1/2023		
Muroc Joint Unified	Kern	West Boron Elementary	71/63685-00-002	3/2/2023		
Napa Valley Unified	Napa	McPherson Elementary	70/66266-00-002	2/28/2023	\$ 3,549,284.00	
Natomas Unified	Sacramento	Natomas Park Elementary	70/75283-00-002	2/15/2023	\$ 1,654,466.00	
Newman-Crows Landing Unified	Stanislaus	Von Renner Elementary	71/73601-00-001	2/9/2023		
North County Joint Union Elementary	San Benito	Spring Grove Elementary	70/67504-00-001		\$ 1,654,466.00	
Orange Center Elementary	Fresno	Orange Center Elementary	70/62331-00-001	3/2/2023		
Orange Unified	Orange	Palmyra Elementary	71/66621-00-002	3/1/2023		
Orcutt Union Elementary	Santa Barbara	Nightingale Elementary	70/69260-00-002		\$ 4,919,411.00	
Pacifica	San Mateo	Ortega Elementary	70/68932-00-005	2/15/2023		
Pacifica	San Mateo	Sunset Ridge Elementary	70/68932-00-006	2/15/2023		
Pacifica	San Mateo	Vallemar Elementary	70/68932-00-004	2/15/2023		
Palo Verde Unified	Riverside	Felix J Appleby Elementary	70/67181-00-003		\$ 1,639,803.00	
I AID VEIUE UIIIIIEU	IVIACIOING	Li eliv a Whhien's Flettietiral's	10/01 101-00-003	51212023	ψ 1,000,000.00	

			Application	OPSC Date	Estimated State	Financial
District	County	Site Name	Number	Received	Grant**	Hardship**
Palo Verde Unified	Riverside	Margaret White Elementary	70/67181-00-001	3/2/2023	\$ 3,006,307.00	
Palo Verde Unified	Riverside	Ruth Brown Elementary	70/67181-00-002	3/2/2023	\$ 3,006,307.00	
Palos Verdes Peninsula Unified	Los Angeles	Dapplegray Elementary	70/64865-00-002	3/2/2023	\$ 4,919,411.00	
Palos Verdes Peninsula Unified	Los Angeles	MiraCatalina Elementary	70/64865-00-005	3/2/2023	\$ 4,099,509.00	
Palos Verdes Peninsula Unified	Los Angeles	Montemalaga Elementary	70/64865-00-004	3/2/2023	\$ 4,099,509.00	
Palos Verdes Peninsula Unified	Los Angeles	Silver Spur Elementary	70/64865-00-001	3/2/2023	\$ 4,099,509.00	
Palos Verdes Peninsula Unified	Los Angeles	Vista Grande Elementary	70/64865-00-003	3/2/2023	\$ 3,279,607.00	
Panama-Buena Vista Union	Kern	Louise Sandrini Elementary	70/63362-00-002	3/2/2023	\$ 3,239,407.00	
Paradise Unified	Butte	Cedarwood Elementary	70/61531-00-004	2/16/2023	\$ 834,546.00	
Paradise Unified	Butte	Paradise Ridge Elementary	70/61531-00-006	2/16/2023	\$ 2,757,444.00	
Paradise Unified	Butte	Pine Ridge Elementary	70/61531-00-005	2/16/2023	\$ 1,937,542.00	
Pierce Joint Unified	Colusa	Arbuckle Elementary	70/61614-00-002	2/17/2023	\$ 3,294,270.00	
Piner-Olivet Union	Sonoma	Olivet Elementary	70/70870-00-002	2/16/2023	\$ 3,294,270.00	
Placerville Union	El Dorado	Louisiana Schnell Elementary	70/61952-00-003	2/17/2023	\$ 4,123,947.00	
Placerville Union	El Dorado	Sierra Elementary	70/61952-00-004		\$ 4,123,947.00	
Plumas Lake Elementary	Yuba	Cobblestone Elementary	70/72744-00-004	2/17/2023	\$ 5,490,450.00	
Plumas Lake Elementary	Yuba	Rio Del Oro Elementary	70/72744-00-003	2/17/2023	\$ 4,943,849.00	
Redding	Shasta	Bonny View Elementary	70/70110-00-005	2/28/2023		
Redding	Shasta	Cypress Elementary	70/70110-00-006	2/28/2023	\$ 1,639,803.00	
Redding	Shasta	Manzanita Elementary	70/70110-00-004			
Rialto Unified	San Bernardino	Dollahan Elementary	70/67850-00-010	3/2/2023		
Rialto Unified	San Bernardino	Morris Elementary	70/67850-00-011	3/2/2023		
Rialto Unified	San Bernardino	Trapp Elementary	70/67850-00-012	3/2/2023	\$ 1,639,803.00	
Roseland Elementary	Sonoma	Roseland Elementary	70/70904-00-002	2/24/2023		
Salinas City Elementary	Monterey	Lonma Vista Elementary	70/66142-00-007	3/1/2023		
Salinas City Elementary	Monterey	Los Padres Elementary	70/66142-00-006	3/1/2023	\$ 3,279,607.00	
San Bruno Park	San Mateo	Belle Air Elementary	70/69013-00-006	2/17/2023	\$ 3,294,270.00	
San Bruno Park	San Mateo	John Muir Elementary	70/69013-00-004	2/17/2023		
San Bruno Park	San Mateo	Portola Elementary	70/69013-00-005	2/17/2023	\$ 3,294,270.00	
San Gabriel Unified	Los Angeles	Wilon Elementary	70/75291-00-002	2/8/2023	\$ 1,639,803.00	
San Lorenzo Valley Unified	Santa Cruz	Boulder Creek Elementary	70/69807-00-004			
San Lorenzo Valley Unified	Santa Cruz	San Lorenzo Valley Elementary	70/69807-00-003	3/2/2023		
San Luis Coastal Unified	San Luis Obispo	Baywood Elementary	70/68809-00-006	2/17/2023		
San Luis Coastal Unified	San Luis Obispo	Bishops Peak Elementary	71/68809-00-002	2/17/2023	\$ 1,049,287.00	
San Luis Coastal Unified	San Luis Obispo	Del Mar Elementary	70/68809-00-005	2/17/2023		
San Luis Coastal Unified	San Luis Obispo	Pacheco Elementary	70/68809-00-004	2/17/2023		
San Miguel Joint Union	San Luis Obispo	Cappy Culver Elementary	70/68825-00-002	3/1/2023	\$ 2,474,368.00	
San Miguel Joint Union	San Luis Obispo	Larson Elementary	70/68825-00-001			
Sanger Unified	Fresno	Madison Elementary	70/62414-00-013	2/15/2023		
Sanger Unified	Fresno	New Elementary	70/62414-00-012	2/15/2023		
Santa Maria-Bonita	Santa Barbara	Adam (William Laird) Elementary	70/69120-00-001	3/2/2023	\$ 2,539,415.00	
Santa Maria-Bonita	Santa Barbara	Alvin Elementary	70/69120-00-001	3/2/2023		
Santa Maria-Bonita	Santa Barbara	Arellanes (Don Juan Bautista)	70/69120-00-002		\$ 1,639,803.00	
Santa Maria-Bonita		Bill Libbon Elementary	70/69120-00-005		\$ 3,279,607.00	
	Santa Barbara Santa Barbara	Bonita Elementary	70/69120-00-005		\$ 5,445,292.00	
Santa Maria-Bonita Santa Maria-Bonita	Santa Barbara Santa Barbara	Bruce (Robert) Elementary	71/69120-00-001		\$ 2,103,525.00	
Santa Maria-Bonita Santa Maria-Bonita			70/69120-00-001			
	Santa Barbara	Fairlawn Elementary	70/69120-00-007		\$ 2,691,565.00	
Santa Maria-Bonita	Santa Barbara	Jimenez Roberto and Dr. Francisco Elementary			\$ 4,625,390.00	
Santa Maria-Bonita	Santa Barbara	Juan Pacifico Ontiveros	70/69120-00-012		\$ 5,739,312.00	
Santa Maria-Bonita	Santa Barbara	Liberty Elementary	70/69120-00-009		\$ 2,539,415.00	
Santa Maria-Bonita	Santa Barbara	Miller (Isaac) Elementary	70/69120-00-010	3/2/2023	\$ 2,691,565.00	

			Application	<b>OPSC Date</b>	Estimated State	Financial
District	County	Site Name	Number	Received	Grant**	Hardship**
Santa Maria-Bonita	Santa Barbara	Oakley Elementary	70/69120-00-011	3/2/2023	\$ 6,559,215.00	-
Santa Maria-Bonita	Santa Barbara	Rice (William) Elementary	70/69120-00-013	3/2/2023	\$ 6,559,215.00	
Santa Maria-Bonita	Santa Barbara	Sanchez (David J.)	70/69120-00-016	3/2/2023	\$ 3,279,607.00	
Santa Maria-Bonita	Santa Barbara	Taylor (Ida Redmond) Elementary	70/69120-00-014	3/2/2023	\$ 4,625,390.00	
Santa Maria-Bonita	Santa Barbara	Tunnell (Martin Luther) Elementary	70/69120-00-015	3/2/2023	\$ 5,739,312.00	
Santa Paula Unified	Ventura	Barbara Webster Elementary	70/76828-00-002	3/2/2023	\$ 3,279,607.00	
Santa Paula Unified	Ventura	Blanchard Elementary	70/76828-00-001	3/2/2023	\$ 3,279,607.00	
Santa Paula Unified	Ventura	Thelma Bedell Elementary	70/76828-00-003	3/2/2023	\$ 3,279,607.00	
Santa Rtia Union Elementary	Monterey	La Joya Elementary	70/66191-00-002	3/2/2023	\$ 4,372,810.00	
Santa Rtia Union Elementary	Monterey	McKinnon Elementary	70/66191-00-004	3/2/2023	\$ 2,459,706.00	
Santa Rtia Union Elementary	Monterey	New Republic Elementary	70/66191-00-003	3/2/2023	\$ 3,279,607.00	
Santa Rtia Union Elementary	Monterey	Santa Rita Elementary	70/66191-00-001	3/2/2023	\$ 3,826,208.00	
Sausalito- Marin City	Marin	Bayside Martin Luther King Jr Academy	70/65474-00-002	3/1/2023	\$ 2,747,668.00	
Sebastopol Union	Sonoma	Park Side School	70/70938-00-001	3/2/2023	\$ 556,376.00	
Selma Unified	Fresno	Roosevelt Elementary	70/62430-00-016	3/1/2023	\$ 3,279,607.00	
Semitropic Elementary	Kern	Semitropic Elementary	70/63768-00-002	2/14/2023	\$ 1,374,190.00	
Sierra Sands Unified	Kern	Faller Elementary	70/73742-00-002	2/28/2023		
Soledad Unified	Monterey	San Vincente Elementary	70/75440-00-002	2/28/2023	\$ 3,279,607.00	
Southern Humboldt Unified	Humboldt	Casterlin Elementary	70/63040-00-001	3/1/2023	\$ 1,381,165.00	
Southern Humboldt Unified	Humboldt	Redway Elementary	70/63040-00-002	3/1/2023	\$ 1,654,466.00	
Stanislaus Union Elementary	Stanislaus	Agnes M. Baptist Elementary	70/71282-00-002	3/1/2023	\$ 1,639,803.00	
Stanislaus Union Elementary	Stanislaus	Eisenhut Elementary	70/71282-00-004	3/1/2023	\$ 1,639,803.00	
Stanislaus Union Elementary	Stanislaus	Josephine Chrysler Elementary	70/71282-00-003	3/1/2023	\$ 1,639,803.00	
Stanislaus Union Elementary	Stanislaus	Mary Lou Dieterich Elementary	70/71282-00-005	3/1/2023	\$ 1,639,803.00	
Stanislaus Union Elementary	Stanislaus	Stanislaus Elementary	70/71282-00-006	3/1/2023	\$ 1,639,803.00	
Summerville Elementary	Tulolumne	Summerville Elementary	70/72405-00-002	2/24/2023	\$ 834,564.00	
Susanville Elementary	Lassen	McKinley Elementary	70/64196-00-001	3/1/2023	\$ 4,387,473.00	
Temple City Unified	Los Angeles	Emperor Elementary	70/69260-00-002	3/2/2023	\$ 7,379,117.00	
Twain Harte	Tuolumne	Twain Hart Elementary	70/72421-00-001	2/27/2023	\$ 834,564.00	
Twin Hills Unified	Sonoma	Apple Blossom Elementary	70/70961-00-002	2/14/2023	\$ 1,654,466.00	
Twin Rivers Unified	Sacramento	Del Paso Heights Elementary	70/76505-00-004	3/2/2023	\$ 819,902.00	
Twin Rivers Unified	Sacramento	Dry Creek Elementary	70/76505-00-005	3/2/2023		
Ukiah Unified	Mendocino	Oak Manor Elementary	70/65615-00-004	2/27/2023	\$ 2,459,706.00	
Ukiah Unified	Mendocino	Yokayo Elementary	70/65615-00-003	2/27/2023	\$ 4,099,510.00	
Visalia Unified	Tulare	Houston Elementary	70/72256-00-004	3/2/2023	\$ 4,099,509.00	
Walnut Creek	Contra Costa	Buena Vista Elementary	70/61812-00-007	2/28/2023	\$ 5,739,312.00	
Walnut Creek	Contra Costa	Indian Valley Elementary	70/61812-00-011	2/28/2023	\$ 4,099,509.00	
Walnut Creek	Contra Costa	Murwood Elementary	70/61812-00-008	2/28/2023	\$ 4,919,411.00	
Walnut Creek	Contra Costa	Parkmead Elementary	70/61812-00-010	2/28/2023		
Walnut Creek	Contra Costa	Tice Creek Elementary	70/61812-00-012	2/28/2023	\$ 3,279,607.00	
Walnut Creek	Contra Costa	Walnut Heights Elementary	70/61812-00-009	2/28/2023	\$ 4,919,411.00	
Waterford Unified	Stanislaus	Richard M Moon Primary	70/75572-00-002	3/2/2023		
Weaver Union	Merced	Pioneer Elementary	70/65862-00-002	3/2/2023	\$ 7,652,417.00	
West Hills Community College	Kings	West Hills College Lemoore	71/62133-00-001		\$ 776,777.00	
Westminister	Orange	Jessie Hayden Elementary	70/66746-00-002	3/1/2023		
Westminster	Orange	Ada Clegg Elementary	70/66746-00-001		\$ 2,751,176.00	
Westminster	Orange	Meairs Elementary	70/66746-00-003	3/1/2023	\$ 2,751,176.00	
Westminster	Orange	Willmore Elementary	70/66746-00-004	3/1/2023	\$ 2,751,176.00	
Windsor Unified	Sonoma	Cali Calmecac	70/75358-00-002	2/27/2023		
Windsor Unified	Sonoma	Washburn (Mattie) Elementary	70/75358-00-003	2/28/2023	\$ 2,459,706.00	
Winters Joint Unified	Yolo	Shirley Rominger Intermediate	70/72702-00-004	3/2/2023	\$ 8,213,681.00	

#### California Preschool, Transitional Kindergarten and Full-Day Kindergarten Facilities Grant Program - Workload as of February 29, 2024 -

District	County	Site Name	Application Number	OPSC Date Received	Estimated State Grant**	Financial Hardship**
Winters Joint Unified	Yolo	Waggoner Elementary	70/72702-00-003	3/2/2023	\$ 8,213,681.00	
Winters Joint Unified	Yolo	Wolfskill High	70/72702-00-002	3/2/2023	\$ 7,393,779.00	
Yreka Union Elementary	Siskiyou	Gold Street Elementary	71/70508-00-001	3/1/2023	\$ 1,799,225.00	

	ESTIMATED STATE SHARE	\$ 1,030,986,739
	ESTIMATED FINANCIAL HARDSHIP REQUEST	\$ 7,378,415
C	ALIFORNIA PRESCHOOL, TRANSITIONAL KINDERGARTEN AND FULL-DAY KINDERGARTEN TOTAL*	\$ 1,038,365,154

<sup>\*</sup>California Preschool, Transitional Kindergarten and Full-Day Kindergarten Facilities Grant Program applications received by OPSC for the Februrary 2023 Filing Round. OPSC has not yet reviewed the total grant requested, including Financial Hardship, and the total number of projects may exceed available expenditure authority. Placement on this list does not guarantee funding.

<sup>\*\*</sup> The required district contribution may not equal the percentages specified in 1860.11 and 1860.13 if the application is for funding for a hybrid project that contains multiple facility types.

#### **INFORMATION ITEM**

# SCHOOL FACILITY PROGRAM APPLICATIONS RECEIVED BEYOND BOND AUTHORITY LIST

(as of February 29, 2024)

The applications on this list represent School Facility Program (SFP) New Construction and Modernization projects in date order received that were received on or after February 11, 2022 through February 29, 2024. These applications have been received, but not reviewed, by the Office of Public School Construction (OPSC). This list is presented to the State Allocation Board for acknowledgement, but not approval pursuant to SFP Regulation Section 1859.95.1.

Published monthly in the SAB Agenda.

This report is also on the OPSC Website at: www.dgs.ca.gov/opsc

#### SFP APPLICATIONS

New Construction Acknowledged Applications Received Past Existing Authority as of February 29, 2024

						Estimated
				50-04 Date	Estimated State	Financial
District	County	Site Name	DSA Number	Received	Grant (a)	Hardship (b)
Pleasanton Unified	Alameda	Lydiksen Elementary	50/75101-00-012	02/15/22	\$ 1,368,404	
Butteville Union Elementary	Siskiyou	Butteville Elementary	50/70201-00-003	02/22/22	\$ 3,142,834	
Natomas Unified	Sacramento	Northpointe Elementary	50/75283-00-028	03/11/22	\$ 13,437,152	
Corona-Norco Unified	Riverside	George Washington Elementary	50/67033-00-049	03/15/22	\$ 1,916,904	
Riverside Unified	Riverside	Fremont Elementary	50/67215-00-043	03/25/22	\$ 3,768,997	
Clovis Unified	Fresno	Dry Creek Elementary	50/62117-00-030	04/04/22	\$ 2,573,050	
Irvine Unified	Orange	Oak Creek Elementary	50/73650-00-052	04/04/22	\$ 469,128	
Marysville Joint Unified	Yuba	Arboga Elementary	50/72736-00-034	04/07/22	\$ 5,348,981	
Natomas Unified	Sacramento	Natomas Pacific Pathways Prep Elementary	50/75283-00-029	04/13/22	\$ 8,148,166	
Standard Elementary	Kern	Highland Elementary	50/63792-00-004	04/27/22	\$ 3,036,485	
Standard Elementary	Kern	Wingland Elementary	50/63792-00-005	04/27/22		\$ -
Elk Grove Unified	Sacramento	Miwok Village	50/67314-00-052	05/04/22		\$ -
Etiwanda Elementary	San Bernardino	Grapeland Elementary	50/67702-00-019	05/06/22	\$ 2,977,000	\$ -
McFarland Unified	Kern	McFarland High School Early College	50/73908-00-012	05/10/22	\$ 2,291,506	
Robla Elementary	Sacramento	Bell Avenue Elementary	50/67421-00-004	05/13/22	\$ 3,708,068	
Pittsburg Unified	Contra Costa	Los Medanos Elementary	50/61788-00-012	05/16/22	\$ 1,793,322	
Corcoran Joint Unified	Kings	Corcoran High	50/63891-00-003	05/25/22	\$ 3,569,653	\$ -
Fresno Unified	Fresno	Juan Felipe Herrera Elementary	50/62166-00-033	05/26/22	\$ 16,479,378	
Edison Elementary	Kern	Orangewood Elementary	50/63438-00-003	06/09/22	\$ 877,380	\$ 877,380
Manteca Unified	San Joaquin	French Camp Elementary	50/68593-00-028	06/13/22	\$ 819,738	\$ -
Paradise Unified	Butte	Paradise Senior High	50/61531-00-003	06/14/22	\$ 6,147,080	\$ -
San Bernardino City Unified	San Bernardino	Paakuma K-8	50/67876-00-087	06/14/22	\$ 2,871,307	\$ -
Center Joint Unified	Sacramento	Rex Fortune Elementary	50/73973-00-004	06/17/22	\$ 13,713,610	\$ -
Firebaugh-Las Deltas Unified	Fresno	Arthur E. Mills Intermediate	50/73809-00-006	06/22/22	\$ 1,256,925	\$ -
Hilmar Unified	Merced	Hilmar Elementary	50/65698-00-006	06/29/22	\$ 10,834,354	\$ -
Beaumont Unified	Riverside	Beaumont Senior High	50/66993-00-023	06/29/22	\$ 10,420,773	\$ -
Patterson Joint Unified	Stanislaus	Patterson High	50/71217-00-012	06/29/22	\$ 7,500,512	\$ -
Plumas Lake Elementary	Yuba	Rio Del Oro Elementary	50/72744-00-004	07/20/22	\$ 962,762	
Plumas Lake Elementary	Yuba	Cobblestone Elementary	50/72744-00-005	07/20/22	\$ 864,934	
Santa Clara Unified	Santa Clara	Kathleen MacDonald High	50/69674-00-003	07/21/22	\$ 73,905,753	\$ -
Patterson Joint Unified	Stanislaus	Apricot Valley Elementary	50/71217-00-013	07/22/22	\$ 1,826,140	\$ -
Patterson Joint Unified	Stanislaus	Las Palmas Elementary	50/71217-00-014	07/22/22	\$ 2,134,604	\$ -
Sundale Union Elementary	Tulare	Sundale Elementary	50/72173-00-007	07/22/22	\$ 9,044,768	\$ 9,044,768
Jurupa Unified	Riverside	Del Sol Academy	50/67090-00-019	07/26/22	\$ 2,615,669	\$ -
Greenfield Union	Kern	Crescent Elementary	50/63503-00-014	07/27/22	\$ 16,697,641	\$ 16,697,641
Banta Elementary	San Joaquin	EPIC Academy	50/68486-00-005	07/29/22	\$ 23,721,425	\$ -
Lodi Unified	San Joaquin	Clyde W. Needham Elementary	50/68585-00-031	07/31/22	\$ 5,871,784	\$ -
San Benito High	San Benito	San Benito High	50/67538-00-004	08/09/22	\$ 929,349	
Del Mar Union Elementary	San Diego	Pacific Sky Elementary	50/68056-00-005	08/09/22	\$ 29,146,296	
Milpitas Unified	Santa Clara	Mabel Mattos Elementary	50/73387-00-002	08/09/22	\$ 9,037,821	
Imperial County Office of Education	Imperial	Imperial Valley Center	50/10132-03-009	08/11/22	\$ 889,058	
Fresno Unified	Fresno	Ewing Elementary	50/62166-00-034	08/12/22	\$ 2,576,321	
Los Alamitos Unified	Orange	Los Alamitos High	50/73924-00-007	08/12/22	\$ 1,573,276	

#### SFP APPLICATIONS

New Construction Acknowledged Applications Received Past Existing Authority as of February 29, 2024

		1				Estimated
				50-04 Date	Estimated State	Financial
District	County	Site Name	DSA Number	Received	Grant (a)	Hardship (b)
Sanger Unified	Fresno	Lincoln Elementary	50/62414-00-032	08/15/22	\$ 1,107,227	
Sanger Unified	Fresno	Lone Star Elementary	50/62414-00-033	08/15/22	\$ 1,160,842	
Sanger Unified	Fresno	Centerville Elementary	50/62414-00-034	08/15/22	\$ 1,499,177	
Tulare City	Tulare	Mulcahy Middle	50/72231-00-007	08/15/22	\$ 2,176,943	
Fremont Unified	Alameda	Centerville Junior High	50/61176-07-001	08/16/22	\$ 11,130,087	
Fremont Unified	Alameda	William Hopkins Junior High	50/61176-07-002	08/16/22	\$ 7,048,216	
Vacaville Unified	Los Angeles	Buckingham Collegiate Charter Academy	50/70573-00-003	08/16/22	\$ 4,713,697	
Sanger Unified	Fresno	Sanger Educational Complex	50/62414-00-035	08/17/22	\$ 27,665,415	
Greenfield Union	Kern	Crescent Elementary	50/63503-00-018	08/17/22	\$ 5,124,000	
Hayward Unified	Alameda	Winton Middle	50/61192-00-001	08/26/22	\$ 687,147	
Porterville Unified	Tulare	West Putnam Elementary	50/75523-00-012	09/23/22	\$ 7,808,353	
Pleasanton Unified	Alameda	Thomas S. Hart Middle	50/75101-00-013	10/03/22	\$ 2,974,786	
Liberty Union High	Contra Costa	Liberty High	50/61721-00-010	11/16/22	\$ 5,887,612	
Lamont Elementary	Kern	Myrtle Avenue Elementary	50/63560-00-002	11/21/22	\$ 4,358,375	
Lamont Elementary	Kern	Lamont Elementary	50/63560-00-003	11/21/22	\$ 1,009,250	
Lamont Elementary	Kern	Alicante Avenue Elementary	50/63560-00-004	11/21/22	\$ 2,125,625	
San Bernardino City Unified	San Bernardino	Indian Springs High	50/67876-00-088	12/01/22	\$ 540,567	
Jefferson Elementary	San Joaquin	Coral Hollow Elementary	50/68544-00-006	12/09/22	\$ 22,212,742	
Lammersville Joint Unified	San Joaquin	Evelyn Costa Elementary	50/76760-00-010	12/09/22	\$ 16,172,546	
San Juan Unified	Sacramento	Earl Legette Elementary	50/67447-00-003	01/09/23	\$ 4,050,597	
Brentwood Union Elementary	Contra Costa	William B. Bristow Middle	50/61655-00-014	01/26/23	\$ 10,030,671	\$ -
Hemet Unified	Riverside	Little Lake Elementary	50/67082-00-018	01/27/23	\$ 1,898,820	\$ -
San Juan Unified	Sacramento	Starr King K-8	50/67447-00-004	02/08/23	\$ 2,458,433	\$ -
Dublin Unified	Alameda	Emerald High	50/75093-00-015	02/09/23	\$ 59,893,861	\$ -
Templeton Unified	San Luis Obispo	Templeton Middle	50/68841-00-003	02/10/23	\$ 342,643	\$ -
Menifee Union Elementary	Riverside	Chester W. Morrison Elementary	50/67116-00-019	02/15/23	\$ 2,055,701	\$ -
Menifee Union Elementary	Riverside	Evans Ranch Elementary	50/67116-00-020	02/15/23	\$ 3,200,446	\$ -
Menifee Union Elementary	Riverside	Harvest Hill STEAM Academy	50/67116-00-021	02/15/23	\$ 2,802,167	\$ -
Menifee Union Elementary	Riverside	Southshore Elementary	50/67116-00-022	02/15/23	\$ 3,020,750	\$ -
Menifee Union Elementary	Riverside	Taawila Elementary	50/67116-00-023	02/15/23	\$ 2,041,333	\$ -
Ventura County Office of Education	Ventura	Gateway Community	50/10561-00-004	02/21/23	\$ 9,970,488	
San Benito High	San Benito	Hollister High	50/67538-00-005	02/24/23	\$ 5,382,725	\$ -
Martinez Unified	Contra Costa	John Swett Elementary	50/61739-00-006	02/27/23	\$ 11,343,679	\$ -
San Marcos Unified	San Diego	Double Peak	50/73791-00-022	02/27/23	\$ 2,294,128	\$ -
Kerman Unified	Fresno	New Elementary	50/73999-00-010	03/06/23	\$ 20,195,769	\$ -
Riverside Unified	Riverside	Longfellow Elementary	50/67215-00-044	03/13/23	\$ 6,185,370	\$ -
Walnut Valley Unified	Los Angeles	Walnut Elementary	50/73460-00-014	04/05/23	\$ 2,097,761	\$ -
El Segundo Unified	Los Angeles	El Segundo Middle	50/64535-00-001	04/14/23	\$ 11,957,476	\$ -
Capistrano Unified	Orange	Rienda Elementary	50/66464-00-026	04/18/23	\$ 58,390,961	
Modesto City Elementary	Stanislaus	Tuolumne Elementary	50/71167-00-001	04/18/23	\$ 1,414,214	
Santa Maria Joint Union High	Santa Barbara	Santa Maria High	50/69310-00-009	04/24/23	\$ 20,800,489	\$ -
Encinitas Union Elementary	San Diego	Flora Vista Elementary	50/68080-00-002	04/28/23	\$ 1,174,480	\$ -
Jurupa Unified	Riverside	Troth Street Elementary	50/67090-00-020	05/03/23	\$ 7,241,504	\$ -

Twin Rivers Unified							Estimated
Twin Rivers Unified					50-04 Date	Estimated State	Financial
Walnut Valley Unified	District	County		DSA Number	Received	Grant (a)	Hardship (b)
Buellion Union Elementary	Twin Rivers Unified	Sacramento	Northlake Elementary	50/76505-04-001	05/10/23		
Patterson Joint Unified   Stanislaus   Patterson High   S0771217-00-015   06/12/23   \$ 4,181,436   \$ 1	Walnut Valley Unified	Los Angeles	Walnut High	50/73460-00-015	05/12/23		
Hemet Unified	Buellton Union Elementary	Santa Barbara	Oak Valley Elementary	50/69138-00-003	05/17/23	\$ 1,018,185	\$ -
Hemet Unified	Patterson Joint Unified	Stanislaus	Patterson High	50/71217-00-015	06/12/23	\$ 4,181,436	\$ -
Sanger Unified	Hemet Unified	Riverside	Ramona Elementary	50/67082-00-019	06/23/23	\$ 5,758,822	\$ -
Sanger Unified	Sanger Unified	Fresno	Centerville Elementary	50/62414-00-036	07/18/23		
Sanger Unified   Fresno   Lincoh Elementary   50/62414-00-037   68/04/23   \$ 1,282,290   \$ \$ \$ \$ \$ \$ \$ \$ \$ \$ \$ \$ \$ \$ \$ \$ \$ \$	Oxnard Union High		Del Sol High	50/72546-00-002	07/20/23		\$ -
Sanger Unified   Fresno	Sanger Unified	Fresno	Lone Star Elementary	50/62414-00-037	08/04/23	\$ 1,282,290	\$ -
Sanger Unified		Fresno		50/62414-00-038	08/04/23	\$ 2,047,844	\$ -
Coachella Valley Unified   Riverside   Northshore Elementary   50/73676-00-001   08/04/23   \$ 19,738,249   \$		Fresno	John S. Wash Elementary	50/62414-00-039	08/04/23	\$ 2,406,642	\$ -
Willows Unified   Glen		Riverside		50/73676-00-001	08/04/23	\$ 19,738,249	\$ -
Moreno Valley Unified		Glenn	· · · · · · · · · · · · · · · · · · ·				
Palo Alto Unified	Moreno Valley Unified	Riverside	Moreno Elementary				\$ -
Palo NorMified   Santa Clara   Palo Verde Elementary   50/69641-00-005   08/08/23   \$ 1,364.097   \$ 1.0		Santa Clara					\$ -
Lake Elsinore Unified         Riverside         Railroad Caryon Elementary         50/76176-00-023         08/08/23         \$ 3,068,859         \$           Menifee Union Elementary         Riverside         Kathryn Newport Middle         50/67116-00-024         08/09/23         \$ 2,620,323         \$           Romoland Elementary         Riverside         Harvest Valley Elementary         50/67231-00-004         08/09/23         \$ 1,343,997         \$           Atwater Elementary         Merced         Juniper Elementary         50/67082-00-000         08/10/23         \$ 1,343,997         \$           Hemet Unified         Riverside         Harmony Elementary         50/67082-00-002         08/11/23         \$ 1,795,969         \$           Hemet Unified         Riverside         McSweeny Elementary         50/67082-00-021         08/11/23         \$ 1,795,969         \$           Femecula Valley Unified         Riverside         Summit Academy         50/75192-00-041         08/11/23         \$ 1,795,969         \$           Femercula Valley Union Elementary         Kern         Rio Bravo-Greeley Linion Elementary         Kern         Rio Bravo-Greeley Linion Elementary         50/73544-00-004         08/11/23         \$ 1,795,969         \$           Fowler Unified         Fresno         Fresno         Fowler High							
Menifee Union Elementary   Riverside   Harvest Valley Elementary   50/6731-00-004   08/09/23   \$ 2,8,620,323   \$ - Romoland Elementary   Riverside   Harvest Valley Elementary   50/6731-00-004   08/09/23   \$ 1,343,937   \$ - Romoland Elementary   Merced   Juniper Elementary   50/6731-00-004   08/09/23   \$ 1,343,937   \$ - Romoland Elementary   50/67082-00-020   08/11/23   \$ 1,768,938   \$ - Romoland Elementary   50/67082-00-020   08/11/23   \$ 1,759,969   \$ - Romoland Valley Unified   Riverside   Riverside   McSweeny Elementary   50/67082-00-021   08/11/23   \$ 1,795,969   \$ - Romoland Valley Unified   Riverside   Summit Academy   50/75192-00-041   08/11/23   \$ 9,178,694   \$ - Romoland Valley Unified   Riverside   Summit Academy   50/73544-00-004   08/22/23   \$ 9,178,694   \$ - Romoland Valley Unified   Riverside   Summit Academy   50/73544-00-004   08/22/23   \$ 9,178,694   \$ - Romoland Valley Unified   Riverside   Rivers							•
Romoland Elementary   Riverside   Harvest Valley Elementary   50/67231-00-004   08/09/23   \$ 1,343,997   \$ - Atwater Elementary   Merced   Juniper Elementary   50/65631-00-006   08/10/23   \$ 1,3768,328   \$ - Hemet Unified   Riverside   Harmony Elementary   50/67082-00-020   08/11/23   \$ 1,615,252   \$ - Hemet Unified   Riverside   McSweeny Elementary   50/67082-00-021   08/11/23   \$ 1,795,969   \$ - Temecula Valley Unified   Riverside   Summit Academy   50/75192-00-041   08/11/23   \$ 1,795,969   \$ - Temecula Valley Unified   Riverside   Summit Academy   50/75192-00-041   08/11/23   \$ 9,785,694   \$ - Temecula Valley Unified   Riverside   Summit Academy   50/73544-00-004   08/22/23   \$ 925,224   \$ - Temecula Valley Unified   Riverside   Summit Academy   50/73544-00-005   08/22/23   \$ 925,224   \$ - Temecula Valley Unified   Fresno   Fowler High   50/6218-00-003   08/31/23   \$ 2,500,103   \$ - Temecula Valley Unified   Fresno   Fowler High   50/6218-00-003   08/31/23   \$ 2,500,103   \$ - Temecula Valley   Temec							
Atwater Elementary   Merced   Juniper Elementary   50/65631-00-006   08/10/23   \$ 13,768,328   \$ -							
Hemet Unified							
Hemet Unified							
Temecula Valley Unified   Riverside   Summit Academy   50/75192-00-041   08/11/23   \$ 9,178,694   \$   Rio Bravo-Greeley Union Elementary   Kern   Rio Bravo Elementary   50/73544-00-004   08/22/23   \$ 925,224   \$   Rio Bravo-Greeley Union Elementary   Kern   Rio Bravo-Greeley Elementary   50/73544-00-005   08/22/23   \$ 925,224   \$   Rio Bravo-Greeley Union Elementary   Kern   Rio Bravo-Greeley Elementary   50/73544-00-003   08/22/23   \$ 2,500,103   \$   Fresno   Fowler High   50/62158-00-003   08/31/23   \$ 2,500,103   \$   Greenfield Union Elementary   Monterey   Mary Chapa Academy   50/66035-00-004   09/20/23   \$ 2,086,451   \$ 2,086,451   Central Unified   Fresno   Shields and Brawley Elementary   50/73965-00-020   11/15/23   \$ 1,4198,608   \$   Fresno   Shields and Brawley Elementary   50/76500-020   11/27/23   \$ 3,319,592   \$   Fallbrook Union High   San Diego   Fallbrook High   50/68122-00-001   11/27/23   \$ 3,319,592   \$   Fallbrook Union High   Shasta   Miliville Elementary   50/65045-00-012   12/07/23   \$ 5,716,003   \$   Feman County Department of Education   Tehama   Gerber Elementary   50/70052-00-003   12/08/23   \$ 7,28,813   \$ 728,813   Feman County Department of Education   Tehama   Gerber Elementary   50/10520-00-004   12/15/23   \$ 404,199   \$ 404,199   Roseville City Elementary   Placer   Creekview Elementary   50/76691-00-017   12/22/23   \$ 16,921,411   \$   Funity Unified   Orange   Loma Ridge Elementary   50/76500-0050   01/11/24   \$ 1,331,086   \$   Flournoy Union Elementary   50/70227-00-001   01/16/24   \$ 1,331,086   \$   Flournoy Union Elementary   50/76249-00-018   01/22/24   \$ 2,769   \$ 2,8769   Flournoy Union Elementary   50/76249-00-018   01/22/24   \$ 5,420,683   \$   Flournoy Elementary   50/76572-00-002   01/22/24   \$ 5,420,683   \$   Flournoy Unified   Riverside   John W. North High   50/67515-00-005   01/25/24   \$ 5,420,683   \$   Flournoy Unified   Riverside   Victress Bower School for Exceptional Students   50/67515-00-002   01/25/24   \$ 5,420,683   \$   Flournoy Unified   Stanislaus   Wat							
Rio Bravo-Greeley Union Elementary         Kern         Rio Bravo Elementary         50/73544-00-004         08/22/23         \$ 925,224         \$ 25,206,224         \$ 22,208,421         \$ 22,208,4					08/11/23		
Rio Bravo-Greeley Union Elementary   Kern   Rio Bravo-Greeley Elementary   50/73544-00-005   08/22/23   \$ 467,500   \$ Fowler Unified   Fresno   Fowler High   50/62158-00-003   08/31/23   \$ 2,500,103   \$ - Greenfield Union Elementary   Many Chapa Academy   50/66035-00-004   09/20/23   \$ 2,086,451   \$ 2,086,4							
Frowler Unified         Fresno         Fowler High         50/62158-00-003         08/31/23         \$ 2,500,103         \$           Greenfield Union Elementary         Monterey         Mary Chapa Academy         50/66035-00-004         09/20/23         \$ 2,086,451         \$ 2,086,451           Central Unified         Fresno         Shields and Brawley Elementary         50/73965-00-020         11/15/23         \$ 14,198,608         \$ -           Fallbrook Union High         San Diego         Fallbrook High         50/66045-00-001         11/27/23         \$ 3,319,592         \$ -           Sulphur Springs Union         Los Angeles         Pinetree Community Elementary         50/65045-00-012         12/07/23         \$ 5,716,003         \$ -           Millville Elementary         50/70052-00-003         12/08/23         728,813         728,813           Alhambra Unified         Los Angeles         Garfield Elementary         50/75713-00-015         12/12/23         \$ 7,232,733         \$ -           Roseville City Elementary         Placer         Creekview Elementary         50/6520-00-004         12/15/23         \$ 16,921,411         \$ -           Irvine Unified         Orange         Loma Ridge Elementary         50/73650-00-053         12/27/23         \$ 3,511,349         \$ -           Delphic Elementa							
Greenfield Union Elementary         Monterey         Mary Chapa Academy         50/66035-00-004         09/20/23         \$ 2,086,451         \$ 2,086,451           Central Unified         Fresno         Shields and Brawley Elementary         50/73965-00-020         11/15/23         \$ 14,198,608         \$ -           Fallbrook Union High         San Diego         Fallbrook High         50/68122-00-001         11/27/23         \$ 3,319,592         \$ -           Sulphur Springs Union         Los Angeles         Pinetree Community Elementary         50/65045-00-012         12/07/23         \$ 5,716,003         \$ -           Miliville Elementary         Shasta         Miliville Elementary         50/750052-00-003         12/08/23         \$ 728,813         728,813           Alhambra Unified         Los Angeles         Garfield Elementary         50/75713-00-015         12/12/23         \$ 7,232,733         \$ -           Tehama County Department of Education         Tehama         Gerber Elementary         50/10520-00-004         12/15/23         \$ 404,199         \$ 404,199           Roseville City Elementary         Placer         Creekview Elementary         50/66910-00-017         12/22/23         \$ 16,921,411         \$ -           Irvine Unified         Orange         Loma Ridge Elementary         50/669201-00-005         01/12/124<							
Central Unified         Fresno         Shields and Brawley Elementary         50/73965-00-020         11/15/23         \$ 14,198,608         \$ -           Fallbrook Union High         San Diego         Fallbrook High         50/68122-00-001         11/27/23         \$ 3,319,592         \$ -           Sulphur Springs Union         Los Angeles         Pinetree Community Elementary         50/65045-00-012         12/07/23         \$ 5,716,003         \$ -           Millville Elementary         50/70052-00-003         12/08/23         \$ 728,813         \$ 728,813           Alhambra Unified         Los Angeles         Garfield Elementary         50/75713-00-015         12/12/23         \$ 7,282,733         \$ 728,813           Tehama County Department of Education         Tehama         Gerber Elementary         50/10520-00-004         12/15/23         \$ 7,282,733         \$ 404,199           Roseville City Elementary         Placer         Creekview Elementary         50/66910-00-017         12/22/23         \$ 16,921,411         \$ -           Irvine Unified         Orange         Loma Ridge Elementary         50/765910-00-005         11/12/23         \$ 3,511,349         \$ -           Delphic Elementary         Siskiyou         Delphic Elementary         50/765201-00-005         01/11/24         1,331,086         \$ - <tr< td=""><td></td><td></td><td></td><td></td><td></td><td></td><td></td></tr<>							
Fallbrook Union High         San Diego         Fallbrook High         50/68122-00-001         11/27/23         \$ 3,319,592         \$ -           Sulphur Springs Union         Los Angeles         Pinetree Community Elementary         50/65045-00-012         12/07/23         \$ 5,716,003         \$ -           Millville Elementary         Shasta         Millville Elementary         50/70052-00-003         12/08/23         \$ 728,813         \$ 728,813           Alhambra Unified         Los Angeles         Garfield Elementary         50/75713-00-015         12/12/23         \$ 7,232,733         \$ -           Tehama County Department of Education         Tehama         Gerber Elementary         50/10520-00-004         12/15/23         \$ 404,199         \$ 404,199           Roseville City Elementary         Placer         Creekview Elementary         50/605201-00-004         12/12/23         \$ 16,921,411         \$ -           Irvine Unified         Orange         Loma Ridge Elementary         50/73650-00-053         12/27/23         \$ 3,511,349         \$ -           Chowchilla Union High         Madera         Gateway High         50/65201-00-005         01/11/24         \$ 1,331,086         \$ -           Delphic Elementary         Siskiyou         Delphic Elementary         50/70227-00-001         01/16/24         \$ 41,556							
Sulphur Springs Union         Los Angeles         Pinetree Community Elementary         50/65045-00-012         12/07/23         \$ 5,716,003         \$ -           Millville Elementary         Shasta         Millville Elementary         50/70052-00-003         12/08/23         \$ 728,813         \$ 728,813           Alhambra Unified         Los Angeles         Garfield Elementary         50/75713-00-015         12/12/23         \$ 7,232,733         \$ -           Tehama County Department of Education         Tehama         Gerber Elementary         50/10520-00-004         12/15/23         \$ 404,199         \$ 404,199           Roseville City Elementary         Placer         Creekview Elementary         50/66910-00-017         12/22/23         16,921,411         \$ -           Irvine Unified         Orange         Loma Ridge Elementary         50/73650-00-053         12/27/23         3,511,349         \$ -           Chowchilla Union High         Madera         Gateway High         50/65201-00-005         01/11/24         \$ 1,331,086         \$ -           Delphic Elementary         Siskiyou         Delphic Elementary         50/70227-00-001         01/16/24         \$ 41,556         \$ 41,556           Flournoy Union Elementary         Tehama         Flournoy Elementary         50/67249-00-001         01/16/24         \$ 17,206,							
Millville Elementary         Shasta         Millville Elementary         50/70052-00-003         12/08/23         \$ 728,813         \$ 728,813           Alhambra Unified         Los Angeles         Garfield Elementary         50/75713-00-015         12/12/23         \$ 7,232,733         \$ -           Tehama County Department of Education         Tehama         Gerber Elementary         50/10520-00-004         12/15/23         \$ 404,199         \$ 404,199           Roseville City Elementary         Placer         Creekview Elementary         50/66910-00-017         12/22/23         \$ 16,921,411         \$ -           Irvine Unified         Orange         Loma Ridge Elementary         50/73650-00-053         12/27/23         \$ 3,511,349         \$ -           Chowchilla Union High         Madera         Gateway High         50/65201-00-005         01/11/24         \$ 1,331,086         \$ -           Delphic Elementary         Siskiyou         Delphic Elementary         50/70227-00-001         01/16/24         \$ 41,556         \$ 41,556           Flournoy Union Elementary         Tehama         Flournoy Elementary         50/71530-00-002         01/22/24         28,769         \$ 28,769           San Jacinto Unified         Riverside         Riverside         John W. North High         50/67249-00-018         01/25/24							
Alhambra Unified         Los Angeles         Garfield Elementary         50/75713-00-015         12/12/23         \$ 7,232,733         \$ -           Tehama County Department of Education         Tehama         Gerber Elementary         50/10520-00-004         12/15/23         \$ 404,199         \$ 404,199           Roseville City Elementary         Placer         Creekview Elementary         50/66910-00-017         12/22/23         \$ 16,921,411         \$ -           Irvine Unified         Orange         Loma Ridge Elementary         50/73650-00-053         12/27/23         \$ 3,511,349         \$ -           Chowchilla Union High         Madera         Gateway High         50/65201-00-005         01/11/24         \$ 1,331,086         \$ -           Delphic Elementary         Siskiyou         Delphic Elementary         50/70227-00-001         01/16/24         \$ 41,556         \$ 41,556           Flournoy Union Elementary         Tehama         Flournoy Elementary         50/71530-00-002         01/22/24         \$ 28,769         \$ 28,769           San Jacinto Unified         Riverside         Rose Salgado Elementary         50/67249-00-018         01/24/24         \$ 1,206,174         \$ -           Riverside Unified         Riverside         Victress Bower School for Exceptional Students         50/67033-00-050         01/29/24							
Tehama County Department of Education         Tehama         Gerber Elementary         50/10520-00-004         12/15/23         \$ 404,199         \$ 404,199           Roseville City Elementary         Placer         Creekview Elementary         50/66910-00-017         12/22/23         \$ 16,921,411         \$ -           Irvine Unified         Orange         Loma Ridge Elementary         50/73650-00-053         12/27/23         \$ 3,511,349         \$ -           Chowchilla Union High         Madera         Gateway High         50/65201-00-005         01/11/24         \$ 1,331,086         \$ -           Delphic Elementary         Siskiyou         Delphic Elementary         50/70227-00-001         01/16/24         \$ 41,556         \$ 41,556           Flournoy Union Elementary         Tehama         Flournoy Elementary         50/71530-00-002         01/22/24         \$ 28,769         \$ 28,769           San Jacinto Unified         Riverside         Rose Salgado Elementary         50/67249-00-018         01/24/24         \$ 17,206,174         \$ -           Riverside Unified         Riverside         John W. North High         50/67215-00-045         01/25/24         \$ 5,420,683         \$ -           Corona-Norco Unified         Riverside         Victress Bower School for Exceptional Students         50/67033-00-050         01/29/24	•						
Roseville City Elementary         Placer         Creekview Elementary         50/66910-00-017         12/22/23         \$ 16,921,411         \$ -           Irvine Unified         Orange         Loma Ridge Elementary         50/73650-00-053         12/27/23         \$ 3,511,349         \$ -           Chowchilla Union High         Madera         Gateway High         50/65201-00-005         01/11/24         \$ 1,331,086         \$ -           Delphic Elementary         50/70227-00-001         01/16/24         \$ 41,556         \$ 41,556           Flournoy Union Elementary         50/71530-00-002         01/22/24         \$ 28,769         \$ 28,769           San Jacinto Unified         Riverside         Rose Salgado Elementary         50/67249-00-018         01/24/24         \$ 17,206,174         \$ -           Riverside Unified         Riverside         John W. North High         50/67215-00-045         01/25/24         \$ 5,420,683         \$ -           Corona-Norco Unified         Riverside         Victress Bower School for Exceptional Students         50/67033-00-050         01/29/24         \$ 1,110,239         \$ -           Waterford Unified         Stanislaus         Waterford High         50/75572-00-002         02/05/24         \$ 1,340,990         \$ -           Desert Sands Unified         Riverside         J							
Irvine Unified         Orange         Loma Ridge Elementary         50/73650-00-053         12/27/23         \$ 3,511,349         \$ -           Chowchilla Union High         Madera         Gateway High         50/65201-00-005         01/11/24         \$ 1,331,086         \$ -           Delphic Elementary         Siskiyou         Delphic Elementary         50/70227-00-001         01/16/24         \$ 41,556         \$ 41,556           Flournoy Union Elementary         Tehama         Flournoy Elementary         50/71530-00-002         01/22/24         \$ 28,769         \$ 28,769           San Jacinto Unified         Riverside         Rose Salgado Elementary         50/67249-00-018         01/24/24         \$ 17,206,174         \$ -           Riverside Unified         Riverside         John W. North High         50/67215-00-045         01/25/24         \$ 5,420,683         \$ -           Waterford Unified         Riverside         Victress Bower School for Exceptional Students         50/67033-00-050         01/29/24         \$ 1,110,239         \$ -           Waterford Unified         Stanislaus         Waterford High         50/67058-00-028         02/07/24         \$ 5,200,767         \$ -           Desert Sands Unified         Riverside         James Earl Carter Elementary         50/67058-00-028         02/07/24         \$ 5,200,76							
Chowchilla Union High         Madera         Gateway High         50/65201-00-005         01/11/24         \$ 1,331,086         \$ -           Delphic Elementary         Siskiyou         Delphic Elementary         50/70227-00-001         01/16/24         \$ 41,556         \$ 41,556           Flournoy Union Elementary         Tehama         Flournoy Elementary         50/71530-00-002         01/22/24         \$ 28,769         \$ 28,769           San Jacinto Unified         Riverside         Rose Salgado Elementary         50/67249-00-018         01/24/24         \$ 17,206,174         \$ -           Riverside Unified         Riverside         John W. North High         50/67215-00-045         01/25/24         \$ 5,420,683         \$ -           Corona-Norco Unified         Riverside         Victress Bower School for Exceptional Students         50/67033-00-050         01/29/24         \$ 1,110,239         \$ -           Waterford Unified         Stanislaus         Waterford High         50/75572-00-002         02/05/24         \$ 1,340,990         \$ -           Desert Sands Unified         Riverside         James Earl Carter Elementary         50/67058-00-028         02/07/24         \$ 5,200,767         \$ -							
Delphic Elementary         Siskiyou         Delphic Elementary         50/70227-00-001         01/16/24         \$ 41,556         \$ 41,556           Flournoy Union Elementary         Tehama         Flournoy Elementary         50/71530-00-002         01/22/24         \$ 28,769         \$ 28,769           San Jacinto Unified         Riverside         Rose Salgado Elementary         50/67249-00-018         01/24/24         \$ 17,206,174         \$ -           Riverside Unified         Riverside         John W. North High         50/67215-00-045         01/25/24         \$ 5,420,683         \$ -           Corona-Norco Unified         Riverside         Victress Bower School for Exceptional Students         50/67033-00-050         01/29/24         \$ 1,110,239         \$ -           Waterford Unified         Stanislaus         Waterford High         50/75572-00-002         02/05/24         \$ 1,340,990         \$ -           Desert Sands Unified         Riverside         James Earl Carter Elementary         50/67058-00-028         02/07/24         \$ 5,200,767         \$ -							
Flournoy Union Elementary         Tehama         Flournoy Elementary         50/71530-00-002         01/22/24         \$ 28,769         \$ 28,769           San Jacinto Unified         Riverside         Rose Salgado Elementary         50/67249-00-018         01/24/24         \$ 17,206,174         \$ -           Riverside Unified         Riverside         John W. North High         50/67215-00-045         01/25/24         \$ 5,420,683         \$ -           Corona-Norco Unified         Riverside         Victress Bower School for Exceptional Students         50/67033-00-050         01/29/24         \$ 1,110,239         \$ -           Waterford Unified         Stanislaus         Waterford High         50/75572-00-002         02/05/24         \$ 1,340,990         \$ -           Desert Sands Unified         Riverside         James Earl Carter Elementary         50/67058-00-028         02/07/24         \$ 5,200,767         \$ -			· · · · ·				
San Jacinto Unified         Riverside         Rose Salgado Elementary         50/67249-00-018         01/24/24         \$ 17,206,174         \$ -           Riverside Unified         Riverside         John W. North High         50/67215-00-045         01/25/24         \$ 5,420,683         \$ -           Corona-Norco Unified         Riverside         Victress Bower School for Exceptional Students         50/67033-00-050         01/29/24         \$ 1,110,239         \$ -           Waterford Unified         Stanislaus         Waterford High         50/75572-00-002         02/05/24         \$ 1,340,990         \$ -           Desert Sands Unified         Riverside         James Earl Carter Elementary         50/67058-00-028         02/07/24         \$ 5,200,767         \$ -		<u> </u>					
Riverside Unified         Riverside         John W. North High         50/67215-00-045         01/25/24         \$ 5,420,683         \$ -           Corona-Norco Unified         Riverside         Victress Bower School for Exceptional Students         50/67033-00-050         01/29/24         \$ 1,110,239         \$ -           Waterford Unified         Stanislaus         Waterford High         50/75572-00-002         02/05/24         \$ 1,340,990         \$ -           Desert Sands Unified         Riverside         James Earl Carter Elementary         50/67058-00-028         02/07/24         \$ 5,200,767         \$ -							
Corona-Norco Unified         Riverside         Victress Bower School for Exceptional Students         50/67033-00-050         01/29/24         \$ 1,110,239         \$ -           Waterford Unified         Stanislaus         Waterford High         50/75572-00-002         02/05/24         \$ 1,340,990         \$ -           Desert Sands Unified         Riverside         James Earl Carter Elementary         50/67058-00-028         02/07/24         \$ 5,200,767         \$ -							
Waterford Unified         Stanislaus         Waterford High         50/75572-00-002         02/05/24         \$ 1,340,990         \$ -           Desert Sands Unified         Riverside         James Earl Carter Elementary         50/67058-00-028         02/07/24         \$ 5,200,767         \$ -							
Desert Sands Unified Riverside James Earl Carter Elementary 50/67058-00-028 02/07/24 \$ 5,200,767 \$ -							
	Riverside Unified	Riverside	Riverside Adult	50/67215-00-046	02/08/24		

						Estimated
				50-04 Date	Estimated State	Financial
District	County	Site Name	DSA Number	Received	Grant (a)	Hardship (b)
Manteca Unified	San Joaquin	New Haven Elementary	50/68593-00-029	02/13/24	\$ 5,077,397	\$ -
Banta Unified	San Joaquin	River Islands High	50/77388-00-002	02/13/24	\$ 36,509,959	\$ -
Pioneer Union Elementary	Butte	Berry Creek Elementary	50/73379-00-002	02/23/24	\$ 2,309,942	\$ -
					\$ 1,071,490,846	\$ 29,909,577
						\$1,101,400,422

						Estimated
				50-04 Date	Estimated State	Financial
District	County	Site Name	DSA Number	Received	Grant (a)	Hardship (b)
Los Angeles Unified	Los Angeles	San Pedro Senior High	57/64733-20-023	02/11/22	\$ 21,899,618	\$ -
Paradise Unified	Butte	Pine Ridge Elementary	57/61531-00-008	02/14/22	\$ 1,269,481	
Paradise Unified	Butte	Paradise Intermediate	57/61531-00-009	02/14/22	\$ 1,382,107	
Los Angeles Unified	Los Angeles	McKinley Avenue Elementary	57/64733-00-738	02/15/22	\$ 4,349,403	
Pomona Unified	Los Angeles	Emerson Middle	57/64907-00-047	02/15/22	\$ 680,119	
Desert Sands Unified	Riverside	James Madison Elementary	57/67058-00-025	02/15/22	\$ 2,709,586	
Hesperia Unified	San Bernardino	Kingston Elementary	57/75044-00-003	02/15/22	\$ 810,533	
Hesperia Unified	San Bernardino	Hesperia High	57/75044-00-004	02/15/22	\$ 2,355,588	
Hesperia Unified	San Bernardino	Mesa Grande Elementary	57/75044-00-004	02/15/22	\$ 635,093	
Hesperia Unified	San Bernardino	Juniper Elementary	57/75044-00-006	02/15/22	\$ 614,040	\$ 409,360
Hesperia Unified	San Bernardino	Hesperia Junior High	57/75044-00-007	02/15/22	\$ 1,168,650	
Pleasanton Unified	Alameda	Lydiksen Elementary	57/75101-00-019	02/15/22	\$ 973,948	
Monterey Peninsula Unified	Monterey	Central Coast High	57/66092-00-041	02/17/22	\$ 1,149,664	
Anaheim Union High	Orange	Ball Junior High	57/66431-04-001	02/17/22		\$ -
San Rafael City Elementary	Marin	Bahia Vista Elementary	57/65458-00-017	02/22/22	\$ 880,472	
Val Verde Unified	Riverside	Rancho Verde High	57/75242-00-012	02/23/22	\$ 1,902,897	
Tipton Elementary	Tulare	Tipton Elementary	57/72215-00-002	02/24/22	\$ 5,614,678	
San Luis Coastal Unified	San Luis Obispo	C L Smith Elementary	57/68809-00-030	03/01/22	\$ 678,485	\$ -
San Luis Coastal Unified	San Luis Obispo	Morro Bay High	57/68809-00-031	03/01/22	\$ 885,342	
Los Angeles Unified	Los Angeles	Sixth Avenue Elementary	57/64733-00-739	03/02/22	\$ 3,138,562	
Los Angeles Unified	Los Angeles	Grover Cleveland Charter High	57/64733-41-008	03/02/22	\$ 24,548,061	
Redwood City Elementary	San Mateo	Roy Cloud Elementary	57/69005-00-017	03/02/22	\$ 3,943,536	
Morgan Hill Unified	Santa Clara	Jackson Academy of Music and Math (JAMM)	57/69583-00-016	03/03/22	\$ 3,815,943	
Santa Ana Unified	Orange	Raymond A. Villa Fundamental Intermediate	57/66670-00-066	03/03/22	\$ 9,953,855	
Desert Sands Unified	Riverside	Harry S. Truman Elementary	57/67058-00-026	03/10/22	\$ 4,124,664	
Chaffey Joint Union High	San Bernardino	Rancho Cucamonga High	57/67652-00-008	03/10/22	\$ 10,643,989	\$ -
Los Nietos	Los Angeles	Rancho Santa Gertrudes Elementary	57/64758-00-010	03/10/22	\$ 1,901,647	\$ -
Corona-Norco Unified	Riverside	George Washington Elementary	57/67033-00-024	03/11/22	\$ 3,081,248	
Pacifica	San Mateo	Ortega Elementary	57/68932-00-011	03/15/22	\$ 711,463	
Natomas Unified	Sacramento	Natomas High	57/75283-00-008	03/15/22	\$ 2,785,949	
		Estancia High	57/66597-00-055	03/13/22	\$ 971,307	
Newport-Mesa Unified Fresno Unified	Orange Fresno	Jackson Elementary	57/62166-00-146	03/17/22	\$ 2,662,218	
Walnut Valley Unified				03/16/22		
	Los Angeles	Diamond Bar High	57/73460-00-015		\$ 12,510,472	
Anaheim Union High	Orange	Sycamore Junior High	57/66431-01-001	03/28/22	\$ 7,672,618	\$ -
Downey Unified	Los Angeles	Old River Elementary	57/64451-00-034	04/01/22	\$ 467,316	\$ -
Anaheim Union High	Orange	Magnolia High	57/66431-05-001	04/01/22	\$ 4,943,593	
Lowell Joint	Los Angeles	Meadow Green Elementary	57/64766-00-005	04/04/22	\$ 4,454,043	
Irvine Unified	Orange	Canyon View Elementary	57/73650-00-038	04/04/22	\$ 919,860	
Redding Elementary	Shasta	Bonny View Elementary	57/70110-00-010	04/06/22	\$ 1,689,660	
Marysville Joint Unified	Yuba	Arboga Elementary	57/72736-00-018	04/07/22	\$ 3,148,614	
Brawley Elementary	Imperial	Barbara Worth Junior High	57/63073-00-009	04/08/22	\$ 709,172	
Brawley Elementary	Imperial	Miguel Hidalgo Elementary	57/63073-00-010	04/08/22	\$ 1,947,050	
Brawley Elementary	Imperial	Phil D Swing Elementary	57/63073-00-011	04/08/22	\$ 128,779	\$ 85,853

						Estimated
				50-04 Date	Estimated State	Financial
District	County	Site Name	DSA Number	Received	Grant (a)	Hardship (b)
Brawley Elementary	Imperial	Myron D Witter Elementary	57/63073-00-012	04/08/22	\$ 387,465	
Brawley Elementary	Imperial	J. W. Oakley Elementary	57/63073-00-013	04/08/22	\$ 885,734	
Napa Valley Unified	Napa	McPherson Elementary	57/66266-00-033	04/08/22	\$ 991,174	
Napa Valley Unified	Napa	Browns Valley Elementary	57/66266-00-034	04/08/22	\$ 828,732	
Napa Valley Unified	Napa	Alta Heights Elementary	57/66266-00-035	04/08/22	\$ 1,211,201	\$ -
Konocti Unified	Lake	Lower Lake Elementary	57/64022-00-016	04/11/22	\$ 651,016	\$ -
Konocti Unified	Lake	Lower Lake High	57/64022-00-017	04/11/22	\$ 1,478,323	\$ -
Lucia Mar Unified	San Luis Obispo	Grover Heights Elementary	57/68759-00-023	04/11/22	\$ 2,512,552	\$ -
Fremont Unified	Alameda	G. M. Walters Middle	57/61176-00-056	04/12/22	\$ 2,067,993	\$ -
San Lorenzo Unified	Alameda	Lorenzo Manor Elementary	57/61309-00-019	04/12/22	\$ 725,024	\$ -
Natomas Unified	Sacramento	Natomas Pacific Pathways Prep Elementary	57/75283-00-009	04/13/22	\$ 1,371,220	\$ -
Anaheim Union High	Orange	Anaheim High	57/66431-01-002	04/14/22	\$ 976,302	\$ -
Anaheim Union High	Orange	Ball Junior High	57/66431-04-002	04/14/22	\$ 1,180,348	\$ -
South Pasadena Unified	Los Angeles	South Pasadena Middle	57/65029-00-010	04/19/22	\$ 1,380,396	\$ -
Chino Valley Unified	San Bernardino	Eagle Canyon Elementary	57/67678-00-036	04/25/22		\$ -
Del Norte County Unified	Del Norte	Del Norte High	57/61820-00-018	04/26/22	\$ 5,094,741	\$ -
Redwood City Elementary	San Mateo	Garfield Elementary	57/69005-00-018	04/26/22	\$ 2,259,978	
Redwood City Elementary	San Mateo	Hoover Elementary	57/69005-00-019	04/26/22	\$ 5,111,654	
Paradise Unified	Butte	Cedarwood Elementary	57/61531-00-010	04/27/22	\$ 1,362,022	
Los Angeles Unified	Los Angeles	North Hollywood Senior High	57/64733-22-015	04/27/22		\$ -
Pacifica	San Mateo	Vallemar Elementary	57/68932-00-012	04/29/22	\$ 623,940	
Pacifica	San Mateo	Sunset Ridge Elementary	57/68932-00-013	04/29/22	\$ 250,808	
Pacifica	San Mateo	Ingrid B. Lacy Middle	57/68932-00-014	04/29/22	\$ 342,573	
Castaic Union	Los Angeles	Live Oak Elementary	57/64345-00-001	05/02/22		\$ -
Pacifica	San Mateo	Cabrillo Elementary	57/68932-00-015	05/06/22	\$ 834,020	
Vallejo City Unified	Solano	Loma Vista Elementary	57/70581-00-023	05/06/22	\$ 366,250	
San Leandro Unified	Alameda	Roosevelt Elementary	57/61291-00-026	05/09/22	\$ 689,795	
Capistrano Unified	Orange	Tesoro High	57/66464-00-022	05/10/22	\$ 1,938,922	\$ -
Robla Elementary	Sacramento	Robla Elementary	57/67421-00-004	05/13/22	\$ 1,035,307	\$ -
Robla Elementary	Sacramento	Glenwood Elementary	57/67421-00-005	05/13/22	\$ 2,218,515	
Robla Elementary	Sacramento	Bell Avenue Elementary	57/67421-00-006	05/13/22	\$ 1,183,208	\$ -
Pittsburg Unified	Contra Costa	Los Medanos Elementary	57/61788-00-013	05/16/22		\$ -
San Bernardino City Unified	San Bernardino	Oehl Elementary	57/67876-00-120	05/16/22	\$ 628,688	\$ -
San Bernardino City Unified	San Bernardino	San Bernardino High	57/67876-00-121	05/16/22		\$ -
Napa Valley Unified	Napa	Shearer Elementary	57/66266-00-036	05/17/22	\$ 810,849	
San Juan Unified	Sacramento	Mira Loma High	57/67447-00-077	05/17/22	\$ 7,352,094	\$ -
Butteville Union Elementary	Siskiyou	Butteville Elementary	57/70201-00-003	05/17/22	\$ 2,404,047	
Santa Barbara Unified	Santa Barbara	Adams Elementary	57/76786-00-019	05/17/22	\$ 200,982	
Galt Joint Union Elementary	Sacramento	River Oaks Elementary	57/67348-00-005	05/26/22	\$ 1,503,956	
Oak Valley Union Elementary	Tulare	Oak Valley Elementary	57/72017-00-003	05/26/22	\$ 4,062,347	
Fallbrook Union High	San Diego	Fallbrook High	57/68122-00-002	06/07/22	\$ 8,496,541	
Desert Sands Unified	Riverside	James Earl Carter Elementary	57/67058-00-027	06/09/22	\$ 3,563,958	
Manteca Unified	San Joaquin	French Camp Elementary	57/68593-00-027	06/09/22	\$ 4,638,120	
Ivianteta Uninet	Jan Joaquin	I renon camp Elementally	37/00383-00-010	00/12/22	ψ 4,030,120	ψ -

						Estimated
				50-04 Date	Estimated State	Financial
District	County	Site Name	DSA Number	Received	Grant (a)	Hardship (b)
Napa Valley Unified	Napa	Vintage High	57/66266-00-037	06/13/22	\$ 915,716	\$ -
Napa Valley Unified	Napa	Napa High	57/66266-00-038	06/13/22	\$ 865,309	\$ -
Oxnard	Ventura	Emilie Ritchen Elementary	57/72538-00-032	06/13/22	\$ 4,841,293	\$ -
Oxnard	Ventura	Christa McAuliffe Elementary	57/72538-00-033	06/13/22	\$ 5,265,275	
Napa Valley Unified	Napa	Bel Aire Park Elementary	57/66266-00-039	06/16/22	\$ 1,753,543	\$ -
Napa Valley Unified	Napa	Northwood Elementary	57/66266-00-040	06/16/22	\$ 1,336,277	\$ -
Napa Valley Unified	Napa	Napa Valley Language Academy	57/66266-00-041	06/16/22	\$ 807,786	\$ -
Napa Valley Unified	Napa	Donaldson Way Elementary	57/66266-00-042	06/16/22	\$ 1,439,884	\$ -
Washington Unified	Yolo	Westmore Oaks Elementary	57/72694-00-020	06/17/22		\$ -
San Ramon Valley Unified	Contra Costa	Monte Vista High	57/61804-00-050	06/21/22	\$ 2,013,096	\$ -
Long Beach Unified	Los Angeles	Twain Elementary	57/64725-00-050	06/21/22	\$ 7,379,385	\$ -
Firebaugh-Las Deltas Unified	Fresno	Hazel M. Bailey Primary	57/73809-00-007	06/22/22	\$ 2,665,139	\$ -
Long Beach Unified	Los Angeles	Holmes Elementary	57/64725-00-051	06/30/22	\$ 5,242,796	\$ -
Napa Valley Unified	Napa	Shearer Elementary	57/66266-00-043	07/06/22	\$ 825,985	\$ -
Fresno Unified	Fresno	McLane High	57/62166-00-147	07/07/22		
Fresno Unified	Fresno	Roosevelt High	57/62166-00-148	07/07/22	\$ 4,761,015	\$ -
Folsom-Cordova Unified	Sacramento	Natoma Station Elementary	57/67330-21-008	07/08/22	\$ 2,887,576	
Los Angeles Unified	Los Angeles	Elizabeth Learning Center	57/64733-00-740	07/08/22	\$ 23,153,513	
Anaheim Union High	Orange	Magnolia High	57/66431-05-002	07/15/22		
La Canada Unified	Los Angeles	Palm Crest Elementary	57/64659-00-009	07/18/22	\$ 1,690,836	\$ -
Temecula Valley Unified	Riverside	Vintage Hills Elementary	57/75192-00-020	07/18/22	\$ 4,976,650	
Pomona Unified	Los Angeles	Allison Elementary	57/64907-00-048	07/19/22	\$ 699,903	
Capistrano Unified	Orange	Tesoro High	57/66464-00-026	07/19/22	\$ 1,827,518	
Pomona Unified	Los Angeles	Harrison Elementary	57/64907-00-049	07/20/22	\$ 1,021,809	\$ -
Napa County Office of Education	Napa	Napa County Community	57/10280-00-001	07/26/22	\$ 1,522,528	\$ -
Los Angeles Unified	Los Angeles	Ninety-Second Street Elementary	57/64733-00-741	07/27/22		\$ -
San Juan Unified	Sacramento	San Juan High	57/67447-00-078	07/27/22	\$ 4,489,464	\$ -
Yuba County Office of Education	Yuba	Spring Valley School	57/10587-00-004	07/28/22	\$ 702,116	
Waterford Unified	Stanislaus	Waterford Junior High	57/75572-00-005	07/28/22	\$ 1,964,525	\$ -
Waterford Unified	Stanislaus	Richard M. Moon Primary	57/75572-00-006	07/28/22		
Greenfield Union	Kern	Fairview Elementary	57/63503-00-011	07/29/22	\$ 4,546,409	\$ 3,030,939
Mountain View Whisman	Santa Clara	Amy Imai Elementary	57/69591-00-006	08/01/22		
Mountain View Whisman	Santa Clara	Edith Landels Elementary	57/69591-00-007	08/01/22	\$ 2,042,065	\$ -
Mountain View Whisman	Santa Clara	Isaac Newton Graham Middle	57/69591-00-008	08/01/22		\$ -
Mountain View Whisman	Santa Clara	Benjamin Bubb Elementary	57/69591-00-009	08/01/22	\$ 2,494,672	\$ -
Mountain View-Los Altos Union High	Santa Clara	Mountain View High	57/69609-00-007	08/03/22	\$ 1,952,607	\$ -
Hanford Elementary	Kings	Lee Richmond Elementary	57/63917-00-011	08/05/22	\$ 620,015	<u> </u>
Hanford Elementary	Kings	Roosevelt Elementary	57/63917-00-012	08/05/22	\$ 1,227,752	
San Benito High	San Benito	San Benito High	57/67538-00-007	08/09/22	\$ 1,489,873	
San Benito High	San Benito	San Benito High	57/67538-00-008	08/09/22	\$ 6,029,189	
San Benito High	San Benito	San Benito High	57/67538-00-009	08/10/22	\$ 1,148,465	
Waukena Joint Union Elementary	Tulare	Waukena Joint Union Elementary	57/72264-00-001	08/10/22	\$ 2,496,045	
Lammersville Joint Unified	San Joaquin	Lammersville Elementary	57/76760-00-001	08/10/22	\$ 2,363,198	
Lammersville John Utilited	Jan Juayum	Laminersville Elementary	31/10/00-00-002	00/10/22	Ψ _ ∠,303,196	Ψ -

						Estimated	
				50-04 Date	<b>Estimated State</b>	Financial	
District	County	Site Name	DSA Number	Received	Grant (a)	Hardship (b)	
Imperial County Office of Education	Imperial	Imperial Valley Center	57/10132-00-002	08/11/22	\$ 4,543,368	\$ -	
Pomona Unified	Los Angeles	Golden Springs Elementary	57/64907-00-050	08/11/22	\$ 973,417	\$ -	
Santa Barbara Unified	Santa Barbara	Harding University Partnership	57/76786-00-020	08/11/22	\$ 1,721,568	\$ -	
Anaheim Union High	Orange	Anaheim High	57/66431-01-003	08/15/22	\$ 937,125	\$ -	
Yuba County Office of Education	Yuba	Agnes Weber Meade (Sdl)	57/10587-00-001	08/16/22	\$ 1,065,828	\$ -	
Vacaville Unified	Los Angeles	Buckingham Collegiate Charter Academy	57/70573-00-019	08/16/22	\$ 3,058,512		
Alhambra Unified	Los Angeles	Marguerita Elementary	57/75713-00-030	08/16/22			
Alhambra Unified	Los Angeles	Monterey Highlands Elementary	57/75713-00-031	08/16/22	\$ 3,341,620	\$ -	
Alhambra Unified	Los Angeles	Brightwood Elementary	57/75713-00-032	08/16/22		\$ -	
Alhambra Unified	Los Angeles	Emery Park Elementary	57/75713-00-033	08/16/22	\$ 1,280,632	\$ -	
Riverdale Joint Unified	Fresno	Fipps Primary	57/75408-00-007	08/17/22	\$ 974,694	\$ -	
Riverdale Joint Unified	Fresno	Riverdale Elementary	57/75408-00-008	08/17/22	\$ 1,269,522	\$ -	
Riverdale Joint Unified	Fresno	Riverdale High	57/75408-00-009	08/17/22	\$ 230,325	\$ -	
San Luis Coastal Unified	San Luis Obispo	San Luis Obispo High	57/68809-00-032	08/18/22	\$ 2,952,034	\$ -	
Windsor Unified	Sonoma	Cali Calmecac Language Academy	57/75358-00-006	08/24/22	\$ 2,514,317	\$ -	
Visalia Unified	Tulare	La Joya Middle	57/72256-00-035	08/25/22	\$ 4,459,387	\$ -	
Hayward Unified	Alameda	Winton Middle	57/61192-00-006	08/29/22	\$ 3,817,884	\$ -	
Del Norte County Unified	Del Norte	Redwood Elementary	57/61820-00-019	08/31/22	\$ 954,538		
Del Norte County Unified	Del Norte	Smith River Elementary	57/61820-00-020	08/31/22	\$ 707,717	\$ -	
San Mateo Union High	San Mateo	San Mateo High	57/69047-00-007	08/31/22	\$ 1,722,665	\$ -	
San Mateo Union High	San Mateo	Capuchino High	57/69047-00-008	08/31/22	\$ 1,825,976	\$ -	
San Mateo Union High	San Mateo	Mills High	57/69047-00-009	09/01/22	\$ 865,538	\$ -	
San Mateo Union High	San Mateo	Burlingame High	57/69047-00-010	09/01/22	\$ 4,655,344	\$ -	
San Mateo Union High	San Mateo	Hillsdale High	57/69047-00-011	09/01/22	\$ 5,337,097	\$ -	
San Mateo Union High	San Mateo	Aragon High	57/69047-00-012	09/01/22	\$ 3,113,529	\$ -	
Redding Elementary	Shasta	Juniper Elementary	57/70110-00-011	09/01/22		\$ -	
Visalia Unified	Tulare	Redwood High	57/72256-00-036	09/07/22	\$ 8,601,516		
Vista Unified	San Diego	Rancho Buena Vista High	57/68452-00-013	09/09/22	\$ 1,462,014	\$ -	
Vista Unified	San Diego	Vista Academy of Visual and Performing Arts	57/68452-00-014	09/09/22	\$ 693,680	\$ -	
Vista Unified	San Diego	Vista Magnet Middle School of Technology, Science		09/09/22	\$ 1,253,731	\$ -	
Redding Elementary	Shasta	Turtle Bay	57/70110-00-012	09/09/22	\$ 1,467,178	\$ -	
Visalia Unified	Tulare	Valley Oak Middle	57/72256-00-037	09/13/22	\$ 2,894,248	\$ -	
Long Beach Unified	Los Angeles	Burcham Elementary	57/64725-00-052	09/20/22	\$ 6,470,500	\$ -	
Long Beach Unified	Los Angeles	Burcham Elementary	57/64725-00-053	09/20/22		\$ -	
Long Beach Unified	Los Angeles	Bryant Elementary	57/64725-00-054	09/20/22	\$ 4,721,657	\$ -	
Lucia Mar Unified	San Luis Obispo	Arroyo Grande High	57/68759-00-024	09/20/22	\$ 5,001,927	\$ -	
	<del></del>					<u> </u>	
San Juan Unified Colton Joint Unified	Sacramento San Bernardino	Del Paso Manor Elementary Terrace Hills Middle	57/67447-00-079 57/67686-00-027	09/21/22 09/22/22	\$ 662,218 \$ 952,923		
Snowline Joint Unified	San Bernardino	Baldy Mesa Elementary	57/73957-00-003	09/22/22			
		Chaparral High	57/73957-00-003	09/23/22			
Snowline Joint Unified	San Bernardino						
Lucia Mar Unified	San Luis Obispo	Fairgrove Elementary	57/68759-00-025	09/29/22	\$ 1,496,985		
Vallejo City Unified	Solano	Jesse M. Bethel High	57/70581-00-024	09/29/22	\$ 2,775,937		
Los Angeles Unified	Los Angeles	One Hundred Fifty-Third Street	57/64733-00-743	10/05/22	\$ 578,191	Φ -	

						Estimated
				50-04 Date	Estimated State	Financial
District	County	Site Name	DSA Number	Received	Grant (a)	Hardship (b)
Ocean View	Orange	Star View Elementary	57/66613-00-025	10/07/22	\$ 858,917	
Castro Valley Unified	Alameda	Chabot Elementary	57/61150-00-032	10/10/22	\$ 510,060	
San Juan Unified	Sacramento	Greer Elementary	57/67447-00-080	10/10/22	\$ 474,022	\$ -
Castro Valley Unified	Alameda	Independent Elementary	57/61150-00-033	10/13/22	\$ 2,053,061	
East Side Union High	Santa Clara	Independence High	57/69427-00-042	10/14/22	\$ 1,129,027	\$ -
San Juan Unified	Sacramento	Lichen K-8	57/67447-00-081	10/17/22	\$ 2,127,194	\$ -
Los Angeles Unified	Los Angeles	Garvanza Elementary	57/64733-00-744	10/18/22	\$ 2,019,801	\$ -
Capistrano Unified	Orange	Aliso Niguel High	57/66464-00-027	10/18/22	\$ 1,874,147	\$ -
Natomas Unified	Sacramento	American Lakes	57/75283-00-010	10/18/22	\$ 3,340,838	\$ -
San Diego Unified	San Diego	Balboa Elementary	57/68338-00-273	10/19/22	\$ 9,474,093	\$ -
Val Verde Unified	Riverside	Vista Verde Middle	57/75242-00-013	10/19/22	\$ 549,789	\$ -
Los Angeles Unified	Los Angeles	Aragon Avenue Elementary	57/64733-00-745	10/20/22	\$ 3,468,406	\$ -
Los Angeles Unified	Los Angeles	Belvedere Middle	57/64733-09-012	10/20/22		\$ -
Los Angeles Unified	Los Angeles	Thomas Jefferson Senior High	57/64733-13-011	10/20/22	\$ 26,205,856	\$ -
Castro Valley Unified	Alameda	Castro Valley Elementary	57/61150-00-034	10/25/22	\$ 889,525	
Castro Valley Unified	Alameda	Marshall Elementary	57/61150-00-035	10/25/22	\$ 1,000,074	\$ -
Castro Valley Unified	Alameda	Stanton Elementary	57/61150-00-036	10/25/22	\$ 1,006,248	
Castro Valley Unified	Alameda	Proctor Elementary	57/61150-00-037	10/25/22	\$ 1,517,774	
Monterey Peninsula Unified	Monterey	Martin Luther King	57/66092-00-043	10/25/22	\$ 329,990	
Pomona Unified	Los Angeles	Simons Middle	57/64907-00-051	10/26/22		\$ -
Pittsburg Unified	Contra Costa	Parkside Elementary	57/61788-00-014	10/27/22	\$ 139,907	\$ -
Los Angeles Unified	Los Angeles	Second Street Elementary	57/64733-00-746	11/03/22	\$ 3,357,743	
San Dieguito Union High	San Diego	Diegueno Middle	57/68346-00-010	11/04/22	\$ 6,378,380	
Los Angeles Unified	Los Angeles	Belvedere Middle	57/64733-09-013	11/07/22		\$ -
Los Angeles Unified	Los Angeles	Daniel Webster Middle	57/64733-24-009	11/07/22		\$ -
Los Angeles Unified	Los Angeles	Twenty-Fourth Street Elementary	57/64733-00-747	11/09/22	\$ 3,530,518	
Ocean View	Orange	Vista View Middle	57/66613-00-026	11/09/22	\$ 834,256	
Nevada Joint Union High	Nevada	Bear River High	57/66357-00-015	11/11/22		\$ -
Los Angeles Unified	Los Angeles	Castelar Street Elementary	57/64733-00-748	11/15/22	\$ 2,108,585	\$ -
Morongo Unified	San Bernardino	Twentynine Palms High	57/67777-00-010	11/17/22		\$ -
Chula Vista Elementary	San Diego	Feaster (Mae L.) Charter	57/68023-00-020	11/17/22	\$ 5,419,613	
Benicia Unified	Solano	Benicia High	57/70524-00-018	11/18/22		\$ -
Benicia Unified	Solano	Matthew Turner Elementary	57/70524-00-019	11/18/22		\$ -
Lamont Elementary	Kern	Alicante Avenue Elementary	57/63560-00-005	11/21/22		\$ -
Lamont Elementary	Kern	Lamont Elementary	57/63560-00-006	11/21/22	\$ 2,852,292	
Ocean View	Orange	Marine View Middle	57/66613-00-027	11/21/22	\$ 767,590	
Los Angeles Unified	Los Angeles	James Madison Middle	57/64733-00-749	11/22/22	\$ 2,451,838	
Los Angeles Unified	Los Angeles	Ambler Avenue Elementary	57/64733-00-750	11/22/22	\$ 1,158,703	
Jurupa Unified	Riverside	Jurupa Middle	57/67090-00-017	11/22/22	\$ 4,566,713	
Los Angeles Unified	Los Angeles	Anatola Avenue Elementary	57/64733-00-751	12/02/22	\$ 1,845,345	
Los Angeles Unified	Los Angeles	Bancroft (Hubert Howe) Junior	57/64733-31-009	12/02/22	\$ 5,340,325	
San Mateo Union High	San Mateo	Capuchino High	57/69047-00-013	12/02/22	\$ 935,967	
Los Angeles Unified	Los Angeles	Canfield Avenue Elementary	57/64733-00-752	12/02/22	\$ 2,026,799	
Los Aligeles Utililea	LUS ATIGETES	Darmeiu Avenue Liettientary	37704733-00-732	12/03/22	Ψ 2,020,799	Ψ -

						Estimated	
				50-04 Date	Estimated State	Financial	
District	County	Site Name	DSA Number	Received	Grant (a)	Hardship (b)	
Sunnyvale	Santa Clara	Ellis Elementary	57/69690-00-014	12/06/22	\$ 2,178,244	\$ -	
Sequoia Union High	San Mateo	Woodside High	57/69062-00-039	12/07/22	\$ 1,935,008	\$ -	
Capistrano Unified	Orange	Dana Hills High	57/66464-00-028	12/08/22	\$ 796,991	\$ -	
Natomas Unified	Sacramento	Natomas High	57/75283-00-011	12/08/22	\$ 4,513,367	\$ -	
Santa Barbara Unified	Santa Barbara	Monroe Elementary	57/76786-00-021	12/09/22	\$ 999,273	\$ -	
San Ramon Valley Unified	Contra Costa	Alamo Elementary	57/61804-00-047	12/12/22	\$ 837,192	\$ -	
Vista Unified	San Diego	Vista High	57/68452-00-016	12/15/22	\$ 9,424,252	\$ -	
Albany City Unified	Alameda	Marin Elementary	57/61127-00-007	12/22/22	\$ 1,578,838	\$ -	
Los Angeles Unified	Los Angeles	Sixth Avenue Elementary	57/64733-00-753	01/03/23		\$ -	
Ravenswood City Elementary	San Mateo	Cesar Chavez Ravenswood Middle	57/68999-00-018	01/05/23	\$ 3,985,647	\$ -	
Santa Ana Unified	Orange	McFadden Institute of Technology	57/66670-00-068	01/06/23	\$ 2,361,364	\$ -	
Visalia Unified	Tulare	Pinkham Elementary	57/72256-00-038	01/09/23	\$ 1,390,315	\$ -	
Los Angeles Unified	Los Angeles	John A. Sutter Middle	57/64733-00-754	01/10/23	\$ 157,444	\$ -	
Novato Unified	Marin	Sinaloa Middle	57/65417-00-027	01/10/23	\$ 566,114	\$ -	
San Bernardino City Unified	San Bernardino	San Gorgonio High	57/67876-00-122	01/10/23	\$ 2,010,909	\$ -	
Novato Unified	Marin	Rancho Elementary	57/65417-00-028	01/17/23	\$ 408,328	\$ -	
Arcadia Unified	Los Angeles	Baldwin Stocker Elementary	57/64261-00-001	01/18/23	\$ 5,336,064	\$ -	
Ukiah Unified	Mendocino	Nokomis Elementary	57/65615-00-009	01/18/23	\$ 1,673,124		
Ukiah Unified	Mendocino	Oak Manor Elementary	57/65615-00-010	01/18/23		\$ -	
San Juan Unified	Sacramento	San Juan High	57/67447-00-082	01/18/23	\$ 5,326,686	\$ -	
Vallejo City Unified	Solano	Solano Widenmann Leadership Academy	57/70581-00-025	01/18/23	\$ 2,649,036	\$ -	
Arcadia Unified	Los Angeles	Camino Grove Elementary	57/64261-00-002	01/19/23			
Los Angeles Unified	Los Angeles	Luther Burbank Middle	57/64733-00-755	01/19/23			
Arcadia Unified	Los Angeles	First Avenue Middle	57/64261-00-003	01/19/23	\$ 5,620,528	\$ -	
Arcadia Unified	Los Angeles	Hugo Reid Elementary	57/64261-00-003	01/20/23	\$ 3,809,130	\$ -	
Arcadia Unified		Highland Oaks Elementary	57/64261-00-005	01/20/23		\$ -	
	Los Angeles Humboldt	Cutten Elementary		01/20/23			
Cutten Elementary San Juan Unified		John Barrett Middle	57/62745-00-002 57/67447-00-083	01/23/23		\$ -	
	Sacramento				\$ 4,282,903		
Lakeside Union Elementary	San Diego	Lakeside Farms Elementary	57/68189-00-010	01/23/23	\$ 916,671	\$ -	
Alhambra Unified	Los Angeles	Martha Baldwin Elementary	57/75713-00-034	01/23/23	\$ 5,183,132	\$ -	
Alhambra Unified	Los Angeles	Ramona Elementary	57/75713-00-035	01/23/23	\$ 6,086,692	\$ -	
Alhambra Unified	Los Angeles	Ynez Elementary	57/75713-00-036	01/23/23	\$ 5,358,027	\$ -	
Los Angeles Unified	Los Angeles	Andrew Carnegie Middle	57/64733-00-756	01/25/23		\$ -	
Los Angeles Unified	Los Angeles	Ascot Avenue Elementary	57/64733-00-757	01/26/23	\$ 8,993,561	\$ -	
Los Angeles Unified	Los Angeles	Westchester Cont High	57/64733-61-010	01/26/23	\$ 3,352,088	\$ -	
Gravenstein Union Elementary	Sonoma	Hillcrest Middle	57/70714-00-004	01/26/23	\$ 858,950		
Meridian Elementary	Sutter	Meridian Elementary	57/71415-00-002	01/27/23	\$ 254,933		
Arcadia Unified	Los Angeles	Hugo Reid Elementary	57/64261-00-006	01/31/23	\$ 1,268,194		
Arcadia Unified	Los Angeles	Richard Henry Dana Middle	57/64261-00-007	01/31/23	\$ 4,458,083		
Arcadia Unified	Los Angeles	Longley Way Elementary	57/64261-00-008	01/31/23	\$ 3,971,635		
San Diego Unified	San Diego	De Portola Middle	57/68338-00-274	01/31/23	\$ 2,671,782		
Arcadia Unified	Los Angeles	Foothills Middle	57/64261-00-009	02/01/23	\$ 4,571,969		
El Monte Union High	Los Angeles	South El Monte High	57/64519-00-005	02/02/23	\$ 9,804,468	\$ -	

						Estimated
				50-04 Date	<b>Estimated State</b>	Financial
District	County	Site Name	DSA Number	Received	Grant (a)	Hardship (b)
Riverside Unified	Riverside	Sierra Middle	57/67215-00-050	02/05/23	\$ 5,509,454	
Riverside Unified	Riverside	Jefferson Elementary	57/67215-00-051	02/06/23	\$ 6,168,873	\$ -
San Juan Unified	Sacramento	Starr King K-8	57/67447-00-084	02/08/23	\$ 27,083,703	
Lakeside Union Elementary	San Diego	Lindo Park Elementary	57/68189-00-011	02/08/23	\$ 21,825,459	\$ -
Durham Unified	Butte	Durham High	57/61432-00-002	02/10/23	\$ 1,062,186	
Waugh Elementary	Sonoma	Corona Creek Elementary	57/70995-00-002	02/13/23	\$ 1,166,047	\$ -
San Leandro Unified	Alameda	Bancroft Middle	57/61291-00-027	02/14/23	\$ 979,589	\$ -
Los Angeles Unified	Los Angeles	Glenwood Elementary	57/64733-38-025	02/14/23	\$ 816,656	\$ -
Santa Ana Unified	Orange	Sierra Intermediate	57/66670-00-069	02/14/23	\$ 1,404,162	\$ -
Alameda Unified	Alameda	Bay Farm Elementary	57/61119-00-025	02/16/23	\$ 4,754,593	\$ -
Ventura County Office of Education	Ventura	Gateway Community	57/10561-00-005	02/21/23	\$ 1,901,205	\$ -
Los Angeles Unified	Los Angeles	Carson Senior High	57/64733-54-028	02/21/23	\$ 6,751,761	\$ -
Riverside Unified	Riverside	John W. North high	57/67215-00-052	02/21/23	\$ 9,280,102	
Lawndale Elementary	Los Angeles	Jane Addams Middle	57/64691-00-011	02/22/23	\$ 1,326,156	\$ -
Arcohe Union Elementary	Sacramento	Arcohe Elementary	57/67280-00-002	02/22/23	\$ 1,309,477	\$ -
Los Angeles Unified	Los Angeles	Robert Frost Middle	57/64733-00-758	02/23/23	\$ 250,670	\$ -
Los Angeles Unified	Los Angeles	Fries Avenue Elementary	57/64733-00-759	02/23/23	\$ 2,868,656	\$ -
Los Angeles Unified	Los Angeles	Richard Henry Dana Middle	57/64733-20-024	02/27/23	\$ 2,346,635	\$ -
Novato Unified	Marin	San Jose Middle	57/65417-00-029	02/27/23	\$ 1,111,888	\$ -
El Segundo Unified	Los Angeles	El Segundo Middle	57/64535-00-008	02/28/23	\$ 714,173	\$ -
El Segundo Unified	Los Angeles	Center Street Elementary	57/64535-00-009	03/01/23	\$ 1,100,404	\$ -
Los Angeles Unified	Los Angeles	Christopher Dena Elementary	57/64733-00-760	03/02/23	\$ 1,541,397	\$ -
Los Angeles Unified	Los Angeles	Calabash Charter Academy	57/64733-00-761	03/02/23	\$ 1,938,220	\$ -
Los Angeles Unified	Los Angeles	Charles Leroy Lowman Special Education and Car	57/64733-00-762	03/03/23	\$ 802,995	\$ -
Lakeside Union Elementary	San Diego	Lakeside Farms Elementary	57/68189-00-012	03/08/23	\$ 2,185,152	\$ -
Snowline Joint Unified	San Bernardino	Pinon Hills Elementary	57/73957-00-001	03/08/23	\$ 5,231,587	\$ -
Snowline Joint Unified	San Bernardino	Quail Valley Middle	57/73957-00-006	03/08/23	\$ 11,746,585	\$ -
San Juan Unified	Sacramento	Rio Americano High	57/67447-00-085	03/09/23	\$ 546,350	\$ -
El Segundo Unified	Los Angeles	El Segundo High	57/64535-00-010	03/10/23	\$ 2,175,522	\$ -
Merced Union High	Merced	Merced High	57/65789-00-011	03/10/23	\$ 887,781	\$ -
Lawndale Elementary	Los Angeles	William Anderson Elementary	57/64691-00-012	03/13/23	\$ 1,290,478	\$ -
Lawndale Elementary	Los Angeles	William Green Elementary	57/64691-00-013	03/13/23	\$ 1,487,579	\$ -
Lawndale Elementary	Los Angeles	Billy Mitchell Elementary	57/64691-00-014	03/13/23	\$ 1,027,578	\$ -
Lawndale Elementary	Los Angeles	Will Rogers Middle	57/64691-00-015	03/13/23	\$ 1,585,565	\$ -
Lawndale Elementary	Los Angeles	F. D. Roosevelt Elementary	57/64691-00-016	03/13/23	\$ 1,238,677	\$ -
Lawndale Elementary	Los Angeles	Mark Twain Elementary	57/64691-00-017	03/13/23	\$ 606,652	\$ -
Riverside Unified	Riverside	Jackson Elementary	57/67215-00-053	03/13/23	\$ 5,678,847	\$ -
San Diego Unified	San Diego	Ralph Waldo Emerson Elementary	57/68338-00-275	03/15/23	\$ 2,774,042	
San Diego Unified	San Diego	Kimbrough Elementary	57/68338-00-276	03/16/23	\$ 3,416,897	
Hesperia Unified	San Bernardino	Carmel Elementary	57/75044-00-008	03/16/23	\$ 912,900	
Hesperia Unified	San Bernardino	Mojave High	57/75044-00-009	03/16/23	\$ 1,221,915	
Hesperia Unified	San Bernardino	Cottonwood Elementary	57/75044-00-010	03/16/23	\$ 1,109,665	
Hesperia Unified	San Bernardino	Mesa Grande Elementary	57/75044-00-011	03/16/23	\$ 1,795,370	

						Estimated
				50-04 Date	Estimated State	Financial
District	County	Site Name	DSA Number	Received	Grant (a)	Hardship (b)
Hesperia Unified	San Bernardino	Cypress School of the Arts	57/75044-00-012	03/16/23	\$ 1,612,790	
Hesperia Unified	San Bernardino	Mesquite Trails Elementary	57/75044-00-013	03/16/23	\$ 882,470	\$ -
Hesperia Unified	San Bernardino	Kingston Elementary	57/75044-00-014	03/16/23	\$ 1,734,510	\$ -
Hesperia Unified	San Bernardino	Hollyvale Elementary	57/75044-00-015	03/16/23	\$ 876,384	\$ -
Hesperia Unified	San Bernardino	Hesperia High	57/75044-00-016	03/16/23	\$ 5,182,605	\$ -
Hesperia Unified	San Bernardino	Hesperia Junior High	57/75044-00-017	03/16/23	\$ 2,638,760	\$ -
Hesperia Unified	San Bernardino	Joshua Circle Elementary	57/75044-00-018	03/16/23	\$ 1,399,780	
Hesperia Unified	San Bernardino	Juniper Elementary	57/75044-00-019	03/16/23	\$ 1,156,340	\$ -
Hesperia Unified	San Bernardino	Lime Street Elementary	57/75044-00-020	03/16/23	\$ 1,430,210	
Hesperia Unified	San Bernardino	Maple Elementary	57/75044-00-021	03/16/23	\$ 518,040	
Hesperia Unified	San Bernardino	Cedar Middle	57/75044-00-022	03/16/23	\$ 2,123,880	
Hesperia Unified	San Bernardino	Eucalyptus Elementary	57/75044-00-023	03/16/23	\$ 821,610	
Hesperia Unified	San Bernardino	Sultana High	57/75044-00-024	03/16/23	\$ 4,466,310	
Hesperia Unified	San Bernardino	Canyon Ridge High	57/75044-00-025	03/16/23	\$ 2,359,560	
Hesperia Unified	San Bernardino	Mission Crest Elementary	57/75044-00-026	03/16/23	\$ 2,130,100	
Hesperia Unified	San Bernardino	Krystal School of Science, Math & Technology	57/75044-00-027	03/16/23	\$ 1,977,950	
Hesperia Unified	San Bernardino	Ranchero Middle	57/75044-00-028	03/16/23	\$ 3,218,000	
Hesperia Unified	San Bernardino	Topaz Preparatory Academy	57/75044-00-029	03/16/23	\$ 1,673,650	
San Diego Unified	San Diego	Bell Middle	57/68338-00-277	03/17/23	\$ 10,540,822	
Turlock Unified	Stanislaus	Wakefield Elementary	57/75739-00-018	03/17/23	\$ 2,812,962	
Los Angeles Unified	Los Angeles	Vinedale College Preparatory Academy	57/64733-38-026	03/20/23	\$ 2,321,950	
Greenfield Union Elementary	Monterey	Mary Chapa Academy	57/66035-00-005	03/20/23	\$ 6,429,682	
Los Angeles Unified	Los Angeles	Third Street Elementary	57/64733-00-763	03/21/23	\$ 2,288,158	
San Diego Unified	San Diego	Standley Middle	57/68338-00-278	03/21/23	\$ 838,047	\$ -
Turlock Unified	Stanislaus	Turlock Junior High	57/75739-00-019	03/21/23	\$ 10,297,025	
San Diego Unified	San Diego	Cadman Elementary	57/68338-00-279	03/22/23	\$ 644,690	
Los Angeles Unified	Los Angeles	Seventy-Fifth Street Elementary	57/64733-15-013	03/23/23	\$ 1,796,785	
Porterville Unified	Tulare	Porterville High	57/75523-00-017	03/23/23		\$ -
San Diego Unified	San Diego	Bird Rock Elementary	57/68338-00-280	03/24/23	\$ 800,953	
San Diego Unified	San Diego	Correia Middle	57/68338-00-281	03/24/23	\$ 385,679	
Los Angeles Unified	Los Angeles	Union Avenue Elementary	57/64733-11-015	03/29/23		\$ -
San Diego Unified	San Diego	Whitman Elementary	57/68338-00-282	04/03/23		\$ -
San Diego Unified	San Diego	Walker Elementary	57/68338-00-283	04/03/23	\$ 693,968	\$ -
Los Angeles Unified	Los Angeles	Amestoy Elementary	57/64733-33-023	04/04/23	\$ 3,197,802	
San Diego Unified	San Diego	Sandburg Elementary	57/68338-00-284	04/04/23	\$ 817,380	
San Diego Unified	San Diego	Pacific Beach Elementary	57/68338-00-285	04/04/23	\$ 468,926	
Los Angeles Unified	Los Angeles	Canoga Park Senior High	57/64733-00-764	04/05/23	\$ 6,080,588	
San Diego Unified	San Diego	Wangenheim Middle	57/68338-00-286	04/05/23	\$ 6,446,535	
San Diego Unified	San Diego	Knox Middle	57/68338-00-287	04/05/23	\$ 5,656,867	
Los Angeles Unified	Los Angeles	Crenshaw Science, Technology, Engineering, Mat		04/10/23	\$ 3,112,554	
Los Angeles Unified	Los Angeles	John Marshall Senior High	57/64733-12-011	04/10/23	\$ 3,677,823	
San Juan Unified	Sacramento	San Juan High	57/67447-00-086	04/10/23	\$ 1,741,614	
Anaheim Union High	Orange	Anaheim High	57/66431-01-004	04/10/23	\$ 6,467,598	
Ananom Onion Figh	Orange	Ananomi ngn	37/00431-01-004	U <del>1</del> /11/23	Ψ 0,407,596	Ψ -

						Estimated
				50-04 Date	Estimated State	Financial
District	County	Site Name	DSA Number	Received	Grant (a)	Hardship (b)
Los Angeles Unified	Los Angeles	Reseda Elementary	57/64733-00-766	04/12/23		\$ -
Los Angeles Unified	Los Angeles	West Hollywood Elementary	57/64733-00-767	04/12/23	\$ 3,127,116	
Los Angeles Unified	Los Angeles	Delevan Drive Elementary	57/64733-00-768	04/12/23	\$ 1,728,760	\$ -
Los Angeles Unified	Los Angeles	El Sereno Middle	57/64733-34-017	04/12/23	\$ 3,953,360	\$ -
Los Angeles Unified	Los Angeles	Verdugo Hills Senior High	57/64733-00-769	04/13/23	\$ 11,877,649	\$ -
Los Angeles Unified	Los Angeles	Glassell Park ES Science, Technology, Engineerin	57/64733-08-008	04/13/23	\$ 5,016,138	\$ -
Los Angeles Unified	Los Angeles	John A. Sutter Middle	57/64733-00-770	04/18/23	\$ 1,607,414	
Los Angeles Unified	Los Angeles	Thomas A. Edison Middle	57/64733-00-771	04/24/23	\$ 4,853,716	
Los Angeles Unified	Los Angeles	Franklin Avenue Elementary	57/64733-12-012	04/24/23	\$ 1,477,456	\$ -
Monterey Peninsula Unified	Monterey	Del Monte Elementary	57/66092-00-044	04/24/23	\$ 367,044	\$ -
Benicia Unified	Solano	Benicia Middle	57/70524-00-020	04/24/23		\$ -
Castro Valley Unified	Alameda	Marshall Elementary	57/61150-00-038	04/27/23	\$ 340,892	\$ -
San Juan Unified	Sacramento	Earl Legette Elementary	57/67447-00-087	04/27/23	\$ 4,322,499	\$ -
Arcadia Unified	Los Angeles	Holly Avenue Elementary	57/64261-00-010	04/28/23	\$ 6,062,517	\$ -
Encinitas Union Elementary	San Diego	Flora Vista Elementary	57/68080-00-005	04/28/23		\$ -
Escondido Union	San Diego	Del Dios Academy of Arts and Sciences	57/68098-00-016	05/02/23	\$ 2,529,394	\$ -
Pajaro Valley Unified	Santa Cruz	Watsonville High	57/69799-00-026	05/02/23	\$ 3,239,243	
Temecula Valley Unified	Riverside	Temecula Valley High	57/75192-00-021	05/02/23	\$ 1,909,558	
Long Beach Unified	Los Angeles	Bancroft Middle	57/64725-00-055	05/03/23	\$ 6,036,771	
Jurupa Unified	Riverside	Troth Street Elementary	57/67090-00-018	05/03/23		\$ -
Pajaro Valley Unified	Santa Cruz	Pajaro Middle	57/69799-00-027	05/03/23	\$ 1,161,861	
Los Angeles Unified	Los Angeles	Fifty-Second Street Elementary	57/64733-14-006	05/04/23	\$ 1,759,023	
Anaheim Union High	Orange	Magnolia High	57/66431-00-003	05/08/23	\$ 3,855,164	
Cascade Union Elementary	Shasta	Meadow Lane Elementary	57/69914-00-006	05/08/23	\$ 413,493	
Novato Unified	Marin	Pleasant Valley Elementary	57/65417-00-030	05/09/23	\$ 337,283	
Sweetwater Union High	San Diego	Bonita Vista Senior High	57/68411-00-050	05/09/23	\$ 7,363,101	
Sweetwater Union High	San Diego	Mar Vista Senior High	57/68411-00-051	05/09/23	\$ 7,796,172	
Anaheim Union High	Orange	Western High	57/66431-07-001	05/11/23		\$ -
Santa Cruz City Elementary	Santa Cruz	Gault Elementary	57/69815-00-011	05/15/23	\$ 1,798,942	\$ -
Los Angeles Unified	Los Angeles	Nestle Avenue Charter	57/64733-00-772	05/16/23	\$ 688,832	\$ -
Los Angeles Unified	Los Angeles	Point Fermin Elementary	57/64733-20-025	05/16/23	\$ 1,308,963	
Los Angeles Unified	Los Angeles	Angeles Mesa Elementary	57/64733-00-773	05/17/23		\$ -
Los Angeles Unified	Los Angeles	Chatsworth Charter High	57/64733-00-774	05/17/23	\$ 1,805,509	\$ -
Los Angeles Unified	Los Angeles		57/64733-42-019	05/17/23	\$ 1,110,412	
Los Angeles Unified	Los Angeles	Ulysses S. Grant Senior High	57/64733-00-775	05/18/23	\$ 27,997,883	
Los Gatos-Saratoga Union High	Santa Clara	Saratoga High	57/69534-00-003	05/18/23	\$ 1,377,679	
Sweetwater Union High	San Diego	Eastlake High	57/68411-00-052	05/22/23	\$ 5,859,355	
Los Angeles Unified	Los Angeles	Shenandoah Street Elementary	57/64733-30-004	05/23/23	\$ 2,114,572	
Snowline Joint Unified	San Bernardino	Wrightwood Elementary	57/73957-00-007	05/25/23	\$ 5,492,195	
Oceanside Unified	San Diego	San Luis Rey Elementary	57/73569-00-007	05/26/23	\$ 4,965,167	
Los Angeles Unified	Los Angeles	Chapman Elementary	57/64733-00-776	05/31/23	\$ 472,885	
Los Angeles Unified	Los Angeles	Phineas Banning Senior High	57/64733-32-027	05/31/23	\$ 1,959,242	
Los Angeles Unified	Los Angeles	Sierra Vista Elementary	57/64733-00-777	06/01/23	\$ 2,203,043	
Los Angeles Offilied	Lus Aligeles	Olena vista Liementary	37/04733-00-777	1 00/01/23	Ψ 2,203,043	Ψ -

						Estimated
				50-04 Date	<b>Estimated State</b>	Financial
District	County	Site Name	DSA Number	Received	Grant (a)	Hardship (b)
Los Angeles Unified	Los Angeles	Dixie Canyon Community Charter	57/64733-40-006	06/01/23	\$ 4,018,955	\$ -
Los Angeles Unified	Los Angeles	Orville Wright Engineering and Design Magnet	57/64733-61-011	06/01/23	\$ 3,037,889	\$ -
Los Angeles Unified	Los Angeles	Benjamin Franklin Senior High	57/64733-00-778	06/06/23	\$ 10,010,518	\$ -
Los Angeles Unified	Los Angeles	Bonita Street Elementary	57/64733-54-029	06/06/23	\$ 2,002,753	\$ -
Pomona Unified	Los Angeles	Pomona High	57/64907-00-052	06/07/23	\$ 10,068,962	\$ -
Los Angeles Unified	Los Angeles	Dahlia Heights Elementary	57/64733-26-002	06/08/23	\$ 4,255,015	\$ -
San Benito High	San Benito	Hollister High	57/67538-00-010	06/08/23	\$ 237,857	\$ -
Pajaro Valley Unified	Santa Cruz	Rio del Mar Elementary	57/69799-00-028	06/08/23	\$ 1,418,559	\$ -
Pajaro Valley Unified	Santa Cruz	Aptos High	57/69799-00-029	06/08/23	\$ 1,765,933	\$ -
Los Angeles Unified	Los Angeles	Castle Heights Elementary	57/64733-00-779	06/09/23	\$ 766,494	\$ -
San Diego Unified	San Diego	Sherman Elementary	57/68338-00-288	06/13/23	\$ 3,765,815	\$ -
Los Angeles Unified	Los Angeles	Seventy-Fourth Street Elementary	57/64733-00-780	06/14/23	\$ 789,462	\$ -
San Diego Unified	San Diego	Challenger Middle	57/68338-00-289	06/15/23	\$ 6,275,509	
Hemet Unified	Riverside	Ramona Elementary	57/67082-00-013	06/23/23	\$ 2,361,103	\$ -
Pomona Unified	Los Angeles	Ganesha High	57/64907-00-053	06/27/23	\$ 7,000,534	\$ -
East Side Union High	Santa Clara	William C. Overfelt High	57/69427-00-043	06/27/23	\$ 1,365,875	\$ -
Los Angeles Unified	Los Angeles	South Gate Middle	57/64733-16-013	06/28/23	\$ 1,611,380	\$ -
Chino Valley Unified	San Bernardino	Oak Ridge Elementary	57/67678-00-037	07/03/23	\$ 244,695	\$ -
Lucia Mar Unified	San Luis Obispo	Judkins Middle	57/68759-00-026	07/03/23	\$ 2,898,458	
Moreno Valley Unified	Riverside	Sunnymead Middle	57/67124-00-029	07/05/23	\$ 2,282,722	\$ -
Los Angeles Unified	Los Angeles	Haddon Avenue Elementary	57/64733-28-018	07/06/23	\$ 3,502,291	\$ -
Saugus Union	Los Angeles	Charles Helmers Elementary	57/64998-00-012	07/07/23	\$ 1,420,485	\$ -
Los Angeles Unified	Los Angeles	Wonderland Avenue Elementary	57/64733-00-781	07/10/23	\$ 5,030,116	\$ -
Franklin-McKinley Elementary	Santa Clara	Sylvandale Middle	57/69450-00-015	07/13/23	\$ 1,281,822	\$ -
Encinitas Union Elementary	San Diego	Capri Elementary	57/68080-00-006	07/14/23	\$ 952,330	\$ -
Benicia Unified	Solano	Mary Farmar Elementary	57/70524-00-021	07/14/23	\$ 559,912	\$ -
Benicia Unified	Solano	Robert Semple Elementary	57/70524-00-022	07/14/23	\$ 580,909	\$ -
Los Angeles Unified	Los Angeles	Charles Leroy Lowman Special Education and Car	57/64733-00-782	07/17/23	\$ 1,191,248	\$ -
Los Gatos-Saratoga Union High	Santa Clara	Los Gatos High	57/69534-00-004	07/17/23	\$ 1,547,225	\$ -
Sanger Unified	Fresno	Lone Star Elementary	57/62414-00-020	07/18/23	\$ 1,317,455	\$ -
Sanger Unified	Fresno	Washington Academic Middle	57/62414-00-021	07/18/23	\$ 2,029,081	\$ -
Sanger Unified	Fresno	Jackson Elementary	57/62414-00-022	07/18/23	\$ 1,598,146	\$ -
Los Angeles Unified	Los Angeles	Alain Leroy Locke 3 College Preparatory Academy	57/64733-00-783	07/18/23	\$ 6,517,957	\$ -
Los Angeles Unified	Los Angeles	Fifty-Fourth Street Elementary	57/64733-00-784	07/18/23	\$ 2,544,023	\$ -
Arcadia Unified	Los Angeles	Arcadia High	57/64261-00-011	07/20/23	\$ 25,554,341	\$ -
Walnut Creek Elementary	Contra Costa	Tice Creek	57/61812-00-007	07/24/23	\$ 2,434,208	
Walnut Creek Elementary	Contra Costa	Parkmead Elementary	57/61812-00-008	07/24/23	\$ 814,031	
Los Angeles Unified	Los Angeles	Independence Elementary	57/64733-00-785	07/24/23	\$ 1,382,777	
Perris Elementary	Riverside	Palms Elementary	57/67199-00-003	07/24/23	\$ 968,667	
Perris Elementary	Riverside	Good Hope Elementary	57/67199-00-004	07/25/23	\$ 857,917	
Perris Elementary	Riverside	Enchanted Hills Elementary	57/67199-00-005	07/25/23	\$ 1,635,165	
Los Angeles Unified	Los Angeles	Farmdale Elementary	57/64733-34-018	07/26/23	\$ 437,576	
Los Angeles Unified	Los Angeles	James J. McBride Special Education Center	57/64733-42-020	07/27/23	\$ 812,007	\$ -

						Estimated
				50-04 Date	<b>Estimated State</b>	Financial
District	County	Site Name	DSA Number	Received	Grant (a)	Hardship (b)
Encinitas Union Elementary	San Diego	Paul Ecke-Central Elementary	57/68080-00-007	07/31/23	\$ 1,914,708	\$ -
Hueneme Elementary	Ventura	Fred L. Williams Elementary	57/72462-00-009	07/31/23	\$ 2,630,498	\$ -
Hueneme Elementary	Ventura	Charles Blackstock Junior High	57/72462-00-010	07/31/23	\$ 2,996,966	\$ -
Los Angeles Unified	Los Angeles	Reseda Charter High	57/64733-39-010	08/01/23	\$ 14,055,510	\$ -
Los Angeles Unified	Los Angeles	Colfax Charter Elementary	57/64733-00-786	08/02/23	\$ 4,683,474	\$ -
Hemet Unified	Riverside	West Valley High	57/67082-00-014	08/02/23	\$ 3,471,924	\$ -
Encinitas Union Elementary	San Diego	Olivenhain Pioneer Elementary	57/68080-00-008	08/02/23	\$ 3,454,587	\$ -
Encinitas Union Elementary	San Diego	Park Dale Lane Elementary	57/68080-00-009	08/02/23	\$ 532,571	\$ -
Fresno Unified	Fresno	Columbia Elementary	57/62166-00-149	08/03/23	\$ 793,404	\$ -
Saugus Union	Los Angeles	James Foster Elementary	57/64998-00-013	08/03/23	\$ 3,266,549	\$ -
Sanger Unified	Fresno	Lincoln Elementary	57/62414-00-023	08/04/23	\$ 1,998,341	\$ -
Sanger Unified	Fresno	Wilson Elementary	57/62414-00-024	08/04/23	\$ 1,587,589	\$ -
Los Angeles Unified	Los Angeles	Chatsworth Charter High	57/64733-00-787	08/04/23	\$ 3,084,925	\$ -
Saddleback Valley Unified	Orange	Foothill Ranch Elementary	57/73635-00-043	08/07/23	\$ 12,547,828	\$ -
Saugus Union	Los Angeles	Rosedell Elementary	57/64998-00-014	08/08/23	\$ 2,832,373	
Fowler Unified	Fresno	John Sutter Middle	57/62158-00-008	08/09/23	\$ 4,008,267	\$ -
Romoland Elementary	Riverside	Harvest Valley Elementary	57/67231-00-004	08/09/23	\$ 2,502,566	\$ -
Elk Grove Unified	Sacramento	Elk Grove High	57/67314-00-040	08/09/23	\$ 6,947,875	
Snowline Joint Unified	San Bernardino	Pinon Mesa Middle	57/73957-00-008	08/14/23	\$ 5,696,765	\$ 3,797,843
Los Angeles Unified	Los Angeles	One Hundred Fifty-Sixth Street Elementary	57/64733-33-024	08/16/23		· · · · · · · · · · · · · · · · · · ·
Roseville Joint Union High	Placer	Granite Bay High	57/66928-00-008	08/16/23	\$ 3,124,732	
Sutter Union High	Sutter	Butte View High	57/71449-00-002	08/17/23		
Los Angeles Unified	Los Angeles	Paul Revere Charter Middle	57/64733-21-037	08/18/23		
Monterey Peninsula Unified	Monterey	J. C. Crumpton Elementary	57/66092-00-045	08/18/23	\$ 737,296	\$ -
Los Angeles Unified	Los Angeles	Venice Senior High	57/64733-00-788	08/23/23	\$ 8,494,608	\$ -
Lowell Joint	Orange	Rancho-Starbuck Intermediate	57/64766-00-006	08/24/23		\$ -
Long Beach Unified	Los Angeles	Birney Elementary	57/64725-00-056	08/25/23	\$ 6,173,097	\$ -
Liberty Union High	Contra Costa	Liberty High	57/61721-00-006	08/28/23	\$ 10,352,277	\$ -
Los Angeles Unified	Los Angeles	Millikan Midsite	57/64733-00-789	08/28/23	\$ 5,549,744	\$ -
Los Angeles Unified	Los Angeles	Belmont Senior High	57/64733-11-016	08/28/23	\$ 5,853,097	\$ -
Fallbrook Union High	San Diego	Ivy High (Continuation)	57/68122-00-003	08/29/23	\$ 1,120,216	\$ -
Encinitas Union Elementary	San Diego	Ocean Knoll Elementary	57/68080-00-010	08/30/23	\$ 922,570	\$ -
Los Angeles Unified	Los Angeles	Charles W. Barrett Elementary	57/64733-00-790	08/31/23	\$ 339,185	\$ -
Santa Ynez Valley Union High	Santa Barbara	Santa Ynez Valley Union High	57/69328-00-004	08/31/23	\$ 2,224,667	\$ -
Hueneme Elementary	Ventura	Art Haycox Elementary	57/72462-00-011	09/05/23	\$ 3,217,155	\$ -
Hueneme Elementary	Ventura	Julien Hathaway Elementary	57/72462-00-012	09/05/23	\$ 2,712,663	\$ -
Hueneme Elementary	Ventura	E. O. Green Junior High	57/72462-00-013	09/05/23	\$ 1,485,671	· ·
Hueneme Elementary	Ventura	Ansgar Larsen Elementary	57/72462-00-013	09/05/23	\$ 2,204,141	
Hueneme Elementary	Ventura	Parkview Elementary	57/72462-00-015	09/05/23	\$ 1,931,062	
Long Beach Unified	Los Angeles	Emerson Parkside Academy	57/64725-00-057	09/05/23	\$ 1,299,606	
Kern County Office of Education	Kern	Claude W. Richardson Center	57/10157-00-001	09/06/23	\$ 2,203,188	
Castro Valley Unified	Alameda	Stanton Elementary	57/61150-00-039	09/08/23	\$ 464,430	
Wheatland Union High	Yuba	Wheatland Union High	57/72769-00-004	09/08/23		
[vviieatianu Union High	Tuba	I VVII Eatlanu Union Fign	37/12/09-00-004	09/00/23	\$ 3,249,771	φ -

						Estimated
				50-04 Date	Estimated State	Financial
District	County	Site Name	DSA Number	Received	Grant (a)	Hardship (b)
Encinitas Union Elementary	San Diego	La Costa Heights Elementary	57/68080-00-011	09/11/23	\$ 4,269,864	\$ -
Encinitas Union Elementary	San Diego	Flora Vista Elementary	57/68080-00-012	09/11/23	\$ 1,274,904	\$ -
Encinitas Union Elementary	San Diego	Mission Estancia Elementary	57/68080-00-013	09/11/23	\$ 2,868,523	\$ -
Los Angeles Unified	Los Angeles	Hooper Avenue Elementary	57/64733-00-791	09/14/23	\$ 3,146,167	\$ -
Los Angeles Unified	Los Angeles	John F. Kennedy High	57/64733-00-792	09/14/23	\$ 21,141,957	\$ -
Compton Unified	Los Angeles	Compton High	57/73437-01-045	09/14/23	\$ 819,525	\$ -
Pleasanton Unified	Alameda	Henry P. Mohr Elementary	57/75101-00-020	09/15/23	\$ 1,049,800	\$ -
Pleasanton Unified	Alameda	Walnut Grove Elementary	57/75101-00-021	09/15/23	\$ 585,286	\$ -
Los Angeles Unified	Los Angeles	Rudecinda Sepulveda Dodson Middle	57/64733-20-026	09/19/23	\$ 7,637,674	\$ -
Pleasanton Unified	Alameda	Harvest Park Middle	57/75101-00-022	09/19/23	\$ 1,262,968	\$ -
El Rancho Unified	Los Angeles	El Rancho High	57/64527-00-017	09/20/23	\$ 2,417,247	\$ -
San Leandro Unified	Alameda	John Muir Middle	57/61291-00-028	09/21/23	\$ 431,416	\$ -
Templeton Unified	San Luis Obispo	Templeton High	57/68841-00-007	09/25/23		
Vallejo City Unified	Solano	Annie Pennycook Elementary	57/70581-00-026	09/25/23	\$ 476,165	\$ -
Vallejo City Unified	Solano	Federal Terrace Elementary	57/70581-00-027	09/25/23	\$ 452,945	\$ -
Vallejo City Unified	Solano	Johnston Cooper Elementary	57/70581-00-028	09/25/23	\$ 1,693,927	\$ -
Vallejo City Unified	Solano	Dan Mini Elementary	57/70581-00-029	09/25/23	\$ 2,840,893	\$ -
Los Angeles Unified	Los Angeles	University High School Charter	57/64733-21-038	09/27/23	\$ 3,568,880	
Los Angeles Unified	Los Angeles	Grand View Boulevard Elementary	57/64733-00-793	09/29/23		
Palm Springs Unified	Riverside	Della S. Lindley Elementary	57/67173-00-014	10/03/23		
Los Angeles Unified	Los Angeles	Robert F. Kennedy Elementary	57/64733-00-794	10/03/23	\$ 4,301,306	\$ -
Ukiah Unified	Mendocino	Pomolita Middle	57/65615-00-011	10/04/23		
Ukiah Unified	Mendocino	South Valley High	57/65615-00-012	10/04/23	\$ 1,521,639	\$ -
Pierce Joint Unified	Colusa	Pierce High	57/61614-00-010	10/05/23	\$ 1,844,997	\$ -
Ukiah Unified	Mendocino	Eagle Peak Middle	57/65615-00-013	10/05/23	\$ 2,231,715	\$ -
Los Angeles Unified		Downtown Business High	57/63613-00-013	10/06/23		\$ -
Red Bluff Union Elementary	Los Angeles Tehama	·		10/11/23		\$ -
	Tehama	Jackson Heights Elementary	57/71621-00-003	10/11/23		\$ -
Red Bluff Union Elementary		William M. Metteer Elementary	57/71621-00-004			
Red Bluff Union Elementary	Tehama	Vista Preparatory Academy	57/71621-00-005	10/11/23	\$ 3,055,438	\$ -
Temecula Valley Unified	Riverside	Chaparral High	57/75192-00-022	10/13/23	\$ 9,321,701	\$ -
Val Verde Unified	Riverside	Vista Verde Middle	57/75242-00-014	10/13/23	\$ 1,437,270	\$ -
Novato Unified	Marin	Novato High	57/65417-00-031	10/16/23	\$ 600,562	\$ -
Novato Unified	Marin	Lu Sutton Elementary	57/65417-00-032	10/16/23	\$ 396,046	\$ -
Los Angeles Unified	Los Angeles	Sunland Elementary	57/64733-00-796	10/18/23		\$ -
Greenfield Union Elementary	Monterey	Oak Avenue Elementary	57/66035-00-006	10/18/23	\$ 1,359,206	\$ -
Martinez Unified	Contra Costa	John Swett Elementary	57/61739-00-013	10/19/23	\$ 1,570,807	\$ -
Fontana Unified	San Bernardino	Sequoia Middle	57/67710-00-029	10/19/23	\$ 1,761,468	
Beverly Hills Unified	Los Angeles	Beverly Hills High	57/64311-00-008	10/20/23	\$ 590,432	
Chico Unified	Butte	McManus (John A.) Elementary	57/61424-00-012	10/23/23	\$ 3,544,236	
Beverly Hills Unified	Los Angeles	Beverly Vista Middle	57/64311-00-009	10/26/23	\$ 1,236,723	
Los Angeles Unified	Los Angeles	Paseo del Rey Fundamental	57/64733-42-021	10/26/23	\$ 1,896,897	
Santa Rosa High	Sonoma	Santa Rosa High	57/70920-00-015	10/27/23	\$ 3,909,074	
Saucelito Elementary	Tulare	Saucelito Elementary	57/72108-00-001	10/27/23	\$ 61,164	\$ 40,776

						Estimated
				50-04 Date	Estimated State	Financial
District	County	Site Name	DSA Number	Received	Grant (a)	Hardship (b)
Alameda Unified	Alameda	Amelia Earhart Elementary	57/61119-00-026	10/30/23	\$ 844,135	\$ -
Azusa Unified	Los Angeles	Center Middle	57/64279-00-031	10/30/23	\$ 2,378,515	
Fountain Valley Elementary	Orange	Plavan (Urbain H.) Elementary	57/66498-00-022	10/30/23	\$ 1,981,595	
Santa Rosa Elementary	Sonoma	Brook Hill Elementary	57/70912-00-012	10/30/23	\$ 1,166,636	
Los Angeles Unified	Los Angeles	Griffith Junior High School Magnet	57/64733-00-797	10/31/23	\$ 802,408	
Fresno Unified	Fresno	Yosemite Middle	57/62166-00-150	11/06/23	\$ 2,442,457	
El Rancho Unified	Los Angeles	Rio Vista Elementary	57/64527-00-018	11/08/23	\$ 416,644	
Lynwood Unified	Los Angeles	Rosa Parks Elementary	57/64774-00-018	11/08/23	\$ 695,448	\$ -
Lynwood Unified	Los Angeles	Mark Twain Elementary	57/64774-00-019	11/08/23	\$ 1,066,904	\$ -
El Rancho Unified	Los Angeles	North Park Academy of the Arts	57/64527-00-019	11/09/23	\$ 1,757,869	\$ -
Los Angeles Unified	Los Angeles	Taft Charter High	57/64733-00-798	11/09/23		
Los Angeles Unified	Los Angeles	Woodlawn Avenue Elementary	57/64733-00-799	11/09/23	\$ 2,695,889	
Santa Ana Unified	Orange	Jefferson Elementary	57/66670-00-070	11/09/23	\$ 1,805,345	
Los Angeles Unified	Los Angeles	Balboa Gifted/High Ability Magnet Elementary	57/64733-00-800	11/13/23		
Benicia Unified	Solano	Benicia High	57/70524-00-023	11/14/23	\$ 3,516,129	
El Rancho Unified	Los Angeles	Rivera Middle	57/64527-00-020	11/15/23	\$ 1,994,551	
Mill Valley Elementary	Marin	Strawberry Point Elementary	57/65391-00-010	11/16/23	\$ 734,372	
Moreno Valley Unified	Riverside	Valley View High	57/67124-00-030	11/16/23		
Moreno Valley Unified	Riverside	Box Springs Elementary	57/67124-00-031	11/16/23	\$ 184,697	
Moreno Valley Unified	Riverside	Sugar Hill Elementary	57/67124-00-032	11/16/23	\$ 4,445,489	
Santa Rosa High	Sonoma	Maria Carrillo High	57/70920-00-016	11/16/23	\$ 4,961,408	
Pleasanton Unified	Alameda	Donlon Elementary	57/75101-00-023	11/16/23	\$ 832,752	
Pleasanton Unified	Alameda	Harvest Park Middle	57/75101-00-024	11/16/23	\$ 462,792	
Los Angeles Unified	Los Angeles	Andasol Avenue Elementary	57/64733-00-801	11/17/23	\$ 962,271	
Siskiyou Union High	Siskiyou	Mount Shasta High	57/70466-00-004	11/20/23	\$ 1,141,342	
Siskiyou Union High	Siskiyou	Weed High	57/70466-00-005	11/20/23	\$ 1,154,394	\$ -
Los Angeles Unified	Los Ángeles	Fair Avenue Elementary	57/64733-22-016	11/21/23	\$ 1,803,265	\$ -
Lynwood Unified	Los Angeles	Janie P. Abbott Elementary	57/64774-00-020	11/21/23	\$ 1,174,953	
Lynwood Unified	Los Angeles	Will Rogers Elementary	57/64774-00-021	11/21/23	\$ 2,875,684	
El Rancho Unified	Los Angeles	Valencia Academy of the Arts	57/64527-00-021	11/22/23	\$ 833,288	
Los Angeles Unified	Los Angeles	Thomas Starr King Middle School Film and Media	57/64733-00-802	11/22/23	\$ 2,382,521	\$ -
Los Angeles Unified	Los Angeles	Second Street Elementary	57/64733-00-803	11/28/23	\$ 636,900	\$ -
Anaheim Union High	Orange	Orangeview Junior High	57/66431-07-002	11/29/23	\$ 7,413,986	\$ -
Mt. Diablo Unified	Contra Costa	Ayers Elementary	57/61754-00-097	11/30/23	\$ 547,893	\$ -
Mt. Diablo Unified	Contra Costa	Sequoia Elementary	57/61754-00-098	11/30/23	\$ 133,683	\$ -
Mt. Diablo Unified	Contra Costa	Sun Terrace Elementary	57/61754-00-099	11/30/23	\$ 549,138	
Mt. Diablo Unified	Contra Costa	Valley View Middle	57/61754-00-100	11/30/23	\$ 270,227	
Anaheim Union High	Orange	Cypress High	57/66431-08-001	12/06/23	\$ 6,930,180	
Los Angeles Unified	Los Angeles	Albion Street Elementary	57/64733-00-804	12/07/23	\$ 1,288,082	
San Lorenzo Valley Unified	Santa Cruz	SLVUSD Charter	57/69807-00-005	12/08/23	\$ 800,489	
Millville Elementary	Shasta	Millville Elementary	57/70052-00-004	12/08/23	\$ 8,875	
Fontana Unified	San Bernardino	Oleander Elementary	57/67710-00-030	12/11/23	\$ 1,241,353	
Alhambra Unified	Los Angeles	Garfield Elementary	57/75713-00-037	12/12/23	\$ 5,425,980	

						Estimated
				50-04 Date	Estimated State	Financial
District	County	Site Name	DSA Number	Received	Grant (a)	Hardship (b)
Hueneme Elementary	Ventura	Sunkist Elementary	57/72462-00-016	12/13/23		\$ -
Hueneme Elementary	Ventura	Hollywood Beach Elementary	57/72462-00-017	12/13/23		\$ -
West Contra Costa Unified	Contra Costa	Lake Elementary	57/61796-00-056	12/14/23	\$ 3,027,337	
West Contra Costa Unified	Contra Costa	Hercules High	57/61796-00-057	12/14/23	\$ 2,397,009	
West Contra Costa Unified	Contra Costa	Hercules Middle	57/61796-00-058	12/14/23	\$ 2,512,365	
Tehama County Department of Education	Tehama	Gerber Elementary	57/10520-00-001	12/15/23	\$ 130,923	
Yreka Union High	Siskiyou	Yreka High	57/70516-00-004	12/19/23	\$ 2,610,115	
Palo Alto Unified	Santa Clara	Palo Verde Elementary	57/69641-00-034	12/20/23	\$ 732,592	
Palo Alto Unified	Santa Clara	Ellen Fletcher Middle	57/69641-00-035	12/20/23		\$ -
Colton Joint Unified	San Bernardino	Terrace Hills Middle	57/67686-00-028	12/26/23		\$ -
Capistrano Unified	Orange	Dana Hills High	57/66464-00-029	01/02/24	\$ 13,307,712	
Hueneme Elementary	Ventura	Richard Bard Elementary	57/72462-00-018	01/03/24	\$ 992,010	
Fremont Union High	Santa Clara	Homestead High	57/69468-00-020	01/09/24	\$ 3,071,357	
Temecula Valley Unified	Riverside	Chaparral High	57/75192-00-023	01/09/24	\$ 5,415,464	
Murrieta Valley Unified	Riverside	Avaxat Elementary	57/75200-00-013	01/12/24	\$ 633,127	
Murrieta Valley Unified	Riverside	Alta Murrieta Elementary	57/75200-00-014	01/12/24	\$ 1,139,604	
Vacaville Unified	Solano	Alamo Elementary	57/70573-00-020	01/15/24	\$ 3,297,274	
Los Angeles Unified	Los Angeles	Thomas Starr King Middle School Film and Media	57/64733-00-805	01/16/24		\$ -
Los Angeles Unified	Los Angeles	Alexandria Avenue Elementary	57/64733-00-806	01/16/24	\$ 953,663	
Delphic Elementary	Siskiyou	Delphic Elementary	57/70227-00-001	01/16/24	\$ 45,645	
Los Angeles Unified	Los Angeles	Norwood Street Elementary	57/64733-00-807	01/17/24	\$ 4,762,209	
Pioneer Union Elementary	Butte	Berry Creek Elementary	57/73379-00-001	01/17/24	\$ 779,107	
Middletown Unified	Lake	Coyote Valley Elementary	57/64055-00-004	01/18/24	\$ 1,390,315	
Waterford Unified	Stanislaus	Richard M. Moon Primary	57/75572-00-007	01/19/24	\$ 4,013,253	
Flournoy Union Elementary	Tehama	Flournoy Elementary	57/71530-00-001	01/22/24	\$ 41,763	
Fresno Unified	Fresno	Addams Elementary	57/62166-00-151	01/25/24		\$ -
Newman-Crows Landing Unified	Stanislaus	Orestimba High	57/73601-00-005	01/25/24		\$ -
Los Angeles Unified	Los Angeles	Annandale Elementary	57/64733-00-808	01/26/24	\$ 1,473,555	
Fremont Unified	Alameda	William Hopkins Junior High	57/61176-00-057	01/29/24	\$ 1,017,944	
Chula Vista Elementary	San Diego	Allen (Ella B.) Elementary	57/68023-00-021	01/30/24	\$ 3,190,075	
Chula Vista Elementary	San Diego	Vista Square Elementary	57/68023-00-022	01/30/24	\$ 2,233,053	
Mammoth Unified	Mono	Mammoth High	57/73692-00-003	01/31/24		\$ -
Red Bluff Union Elementary	Tehama	Vista Preparatory Academy	57/71621-00-006	02/01/24	\$ 4,316,865	
Red Bluff Union Elementary	Tehama	William M. Metteer Elementary	57/71621-00-007	02/01/24		\$ -
Red Bluff Union Elementary	Tehama	Jackson Heights Elementary	57/71621-00-008	02/01/24		\$ -
Washington Unified	Fresno	West Fresno Elementary	57/76778-00-005	02/01/24	\$ 1,068,504	
Los Angeles Unified	Los Angeles	Emerson (Ralph Waldo) Junior M	57/64733-21-039	02/05/24	\$ 641,170	
Snowline Joint Unified	San Bernardino	Phelan Elementary	57/73957-00-005	02/05/24	\$ 6,658,638	
Alhambra Unified	Los Angeles	Mark Keppel High	57/75713-00-038	02/05/24	\$ 3,759,536	
Alhambra Unified	Los Angeles	Alhambra High	57/75713-00-039	02/05/24	\$ 13,898,152	
Le Grand Union Elementary	Merced	Le Grand Elementary	57/65722-00-003	02/06/24	\$ 391,338	
Hayward Unified	Alameda	Fairview Elementary	57/61192-00-010	02/07/24	\$ 3,374,810	
Hayward Unified	Alameda	Glassbrook Elementary	57/61192-00-010	02/07/24	\$ 3,024,191	
i iaywaia Olillica	Alaineua	Olassolook Elefficitially	37/01192-00-011	02/01/24	Ψ 3,024,191	Ψ -

SFP APPLICATIONS

Modernization Acknowledged Applications Received Past Existing Authority as of February 29, 2024

District	County	Site Name	DSA Number	50-04 Date Received	Estimated State Grant (a)	Estimated Financial Hardship (b)
Hayward Unified	Alameda	Martin Luther King, Jr. Middle	57/61192-00-012	02/07/24	\$ 4,514,850	
Hayward Unified	Alameda	Tyrrell Elementary	57/61192-00-013	02/07/24	\$ 3,639,030	
Hayward Unified	Alameda	Park Elementary	57/61192-00-014	02/07/24	\$ 3,151,794	\$ -
Hayward Unified	Alameda	Hayward High	57/61192-00-015	02/07/24	\$ 15,819,567	\$ -
Hayward Unified	Alameda	Tennyson High	57/61192-00-016	02/07/24	\$ 12,937,708	\$ -
Hayward Unified	Alameda	Eldridge Elementary	57/61192-00-017	02/07/24	\$ 1,807,505	\$ -
Hayward Unified	Alameda	Cesar Chavez Middle	57/61192-00-018	02/07/24	\$ 3,246,511	\$ -
Hayward Unified	Alameda	Southgate Elementary	57/61192-00-019	02/07/24	\$ 3,898,272	\$ -
Hayward Unified	Alameda	Eden Gardens Elementary	57/61192-00-020	02/07/24	\$ 3,068,852	\$ -
Hayward Unified	Alameda	Ruus Elementary	57/61192-00-021	02/07/24	\$ 2,418,077	\$ -
Hayward Unified	Alameda	Schafer Park Elementary	57/61192-00-022	02/07/24	\$ 4,096,056	\$ -
Los Angeles Unified	Los Angeles	San Gabriel Avenue Elementary	57/64733-00-809	02/07/24	\$ 1,587,781	\$ -
Anderson Valley Unified	Mendocino	Anderson Valley Junior-Senior High	57/65540-00-005	02/07/24	\$ 600,372	\$ -
Hayward Unified	Alameda	Brenkwitz High	57/61192-00-007	02/08/24	\$ 1,547,920	\$ -
Hayward Unified	Alameda	Burbank Elementary	57/61192-00-008	02/08/24	\$ 3,416,845	\$ -
Hayward Unified	Alameda	East Avenue Elementary	57/61192-00-009	02/08/24	\$ 1,807,505	\$ -
Los Angeles Unified	Los Angeles	Erwin Elementary	57/64733-00-810	02/08/24	\$ 2,990,311	\$ -
Los Angeles Unified	Los Angeles	Charles Leroy Lowman Special Education	57/64733-00-811	02/08/24	\$ 1,917,876	\$ -
Castle Rock Union Elementary	Shasta	Castle Rock Elementary	57/69922-00-002	02/08/24	\$ 75,539	\$ 50,359
Visalia Unified	Tulare	Redwood High	57/72256-00-039	02/08/24	\$ 5,255,670	\$ -
Campbell Union High	Santa Clara	Westmont High	57/69401-00-027	02/09/24	\$ 965,178	\$ -
Lynwood Unified	Los Angeles	Washington Elementary	57/64774-00-022	02/14/24	\$ 1,721,061	\$ -
Wilsona Elementary	Los Angeles	Vista San Gabriel Elementary	57/65151-00-003	02/15/24	\$ 4,656,489	\$ -
Tulare City	Tulare	Maple Elementary	57/72231-00-008	02/15/24	\$ 987,711	\$ -
Fontana Unified	San Bernardino	Palmetto Elementary	57/67710-00-031	02/21/24	\$ 1,548,431	\$ -
El Rancho Unified	Los Angeles	Birney Tech Academy	57/64527-00-022	02/23/24	\$ 225,131	\$ -
Saddleback Valley Unified	Orange	Robinson Elementary	57/73635-00-044	02/23/24	\$ 6,088,356	\$ -
Vacaville Unified	Solano	Sierra Vista Elementary	57/70573-00-021	02/27/24		
					\$ 1,959,869,064	\$ 17,096,026
						\$ 1,976,965,090

INF	OR	MA		I IT	EM
-----	----	----	--	------	----

FACILITY HARDSHIP/REHABILITATION APPROVALS WITHOUT FUNDING

As of February 28, 2024

#### FACILITY HARDSHIP/REHABILITATION APPROVALS WITHOUT FUNDING

As of February 28, 2024 State Allocation Board

#### **FACILITY HARDSHIP**

School District	County	Program	Application Number	School Site Name	SAB Approval Date	Funding Application Due Date	Estimated State Grant
Mountain Empire Unified	San Diego	Facility Hardship	51/68213-00-001	Mountain Empire High	12/4/2023	Not Applicable*	\$ 14,390,122
				Estimated To	tal Need (State	e Share)	\$ 14,390,122

#### **REHABILITATION**

School District	County	Program	Application Number	School Site Name	SAB Approval Date	Funding Application Due Date	Estimated Sta Grant	te
				Estimated To	tal Need (Stat	e Share)	\$ -	

Facility Hardship and Rehabilitation Estimated Total Need (State Share)	\$ 14,390,122

<sup>\*</sup>This project has received conceptual approval from the State Allocation Board. The District is not subject to a timeline to submit a funding request corresponding to this project. However, conceptual approval does not reseve Bond Authority.

#### Section 1859.81. Financial Hardship.

Except for Joint-Use Projects and Career Technical Education Facilities Projects, a district is eligible for financial hardship to fund all or a portion of its matching share requirement after demonstrating the requirements of (a), (c), and (d) below:

(a) The district is financially unable to provide all necessary matching funds for an eligible project. To determine this, an analysis shall be made of the district's financial records by the OPSC including data and records maintained by the CDE and the County Office of Education. The analysis shall consist of a review of the district's latest Independent Audit regarding funds available from all capital facility accounts, including, but not limited to, developer fees, funds generated from capital facility certificates of participation, federal grants, redevelopment funds, sale proceeds from surplus property, the appraised value of facilities approved for replacement pursuant to Section 1859.82, bond funds either encumbered, unencumbered or authorized but unsold, and savings from other SFP projects. All funds thus identified that have not been expended or encumbered by a contractual agreement for a specific capital outlay purpose prior to the initial request for financial hardship status shall be deemed available as a matching contribution.

After the initial request for financial hardship status is granted, no further encumbrances will be approved by the OPSC and all prospective revenue made available to the district's capital facility accounts shall be deemed available as matching contribution on the subsequent financial hardship review, with the exception of:

- (1) Approved interim housing expenditures.
- (2) Funding to pay for previously recognized multi-year encumbrances approved at the initial financial hardship approval.
- (3) Funding that is transferred into a Special Reserve Fund and is used for the express purpose of the Federal Renovation Program when the amount expended out of that fund does not exceed the maximum Federal Renovation Grant amount.
- (4) Funding that is transferred into a Special Reserve Fund and is used for the express purpose of the School Facilities Needs Assessment Grant Program or Emergency Repair Program when the amount expended out of that fund does not exceed the maximum grant amount apportioned.
- (5) Funding that is transferred into a Special Reserve Fund and is used for the express purpose of the Career Technical Education Facilities Program when the amount expended out of that fund does not exceed the applicant's share of the maximum grant amount apportioned.
- (6) Funding that is transferred into a Special Reserve Fund and used for the express purpose of the Overcrowding Relief Grant when the amount expended out of that fund does not exceed the amount of the site acquisition and design costs of the project and the district has submitted an approved Form SAB 50-11.
- (7) Funding that is used for the express purpose of reimbursing the State a proportionate share of financial hardship received when there has been a transfer of a special education program and title to the facility. In addition, the funding was used within five years of the title transfer.
- (8) Funding to pay for obtaining a structural report pursuant to Section 1859.82.2 for an approvable and funded seismic mitigation project.
- (9) All other capital facility funding for a period of three years when no subsequent financial hardship request is made during this period, with the exception of the funding identified in (6). The three-year period begins with the date of the most recent financial hardship new construction or modernization adjusted grant funding apportionment.

When Overcrowding Relief Grant funding is set aside pursuant to (6) and the School District has not submitted, or the OPSC has not accepted, a Form SAB 50-04 for an Overcrowding Relief Grant within three years from the date of deposit into the Special Reserve Fund, or the School District has not met the requirements in Sections 1859.90 or 1859.105, remaining funds plus interest accrued at the Pooled Money Investment Board rate at that time period shall be deemed available as matching contribution on a subsequent financial hardship project or be captured through an audit adjustment pursuant to Section 1859.106.

The financial hardship analysis is subject to approval by the Board.

- (b) From the funds deemed available as a matching contribution, the district may retain \$19,776 per classroom in each enrollment reporting period for the cost to provide interim housing for the currently unhoused pupils of the district. The amount shown shall be adjusted annually in the manner prescribed in Section 1859.71. The number of classrooms needed for interim housing for the currently unhoused pupils shall be the sum of the positive numbers determined in (b)(7) as follows:
- (1) Determine the current enrollment of the district by grade level as shown on the latest Form SAB 50-01.
- (2) Determine the New Construction Grants apportioned by grade level for all SFP projects and LPP funded under the provisions of Sections 1859.12 or 1859.13 where the district has submitted Form SAB 50-06 indicating that the project is 100 percent complete.
- (3) Subtract (b)(2) from (b)(1).
- (4) Determine the number of classrooms by grade level reported in Part 1, Line 8 on Form SAB 50-02.
- (5) Multiply the classrooms determined in (b)(4) by 25 for K-6, 27 for 7-12, 13 for Non-Severe and 9 for Severe.
- (6) Subtract the product determined in (b)(5) from the difference determined in (b)(3) by grade level.
- (7) Divide the difference by grade level determined in (b)(6) by 25 for K-6, 27 for 7-12, 13 for Non-Severe and 9 for Severe and round up to the nearest whole number.

From the funds deemed available as a matching contribution, the district may also retain \$19,776 per portable toilet unit in each reporting period for the cost to provide necessary interim toilet facilities for the currently unhoused pupils of the district. The amount shown shall be adjusted annually in the manner prescribed in Section 1859.71. The number of toilet facilities needed for interim housing shall be the sum of the positive numbers determined in (b)(7) divided by eight rounded up to the nearest whole number.

From the funds deemed available as a matching contribution, the district may also retain \$19,776 per classroom in each reporting period for the cost to provide necessary interim housing for the currently unhoused pupils displaced as a result of a SAB approved seismic mitigation project pursuant to Section 1859.82.2. The amount shown shall be adjusted annually in the manner prescribed in Section 1859.71. The number of classrooms needed for interim housing shall be the quotient of the displaced pupils by 25 for K-6, 27 for 7-12, 13 for Non-Severe and 9 for Severe and round up to the nearest whole number.

If the district's available funds, as determined by the OPSC analysis less costs for interim housing, is less than its matching share, the district will be deemed to have met the requirements of this Subsection.

- (c) The district has made all reasonable efforts to fund its matching share of the project by demonstrating it is levying the developer fee justified under law or an alternative revenue source equal to or greater than the developer fee otherwise justified under law at the time of request for hardship and the district meets at least one of the following:
- (1) The current outstanding bonded indebtedness of the district issued for the purpose of constructing school facilities in accordance with Education Code Section 17072.35 or 17074.25 as appropriate, at the time of request for financial hardship status, is at least 60 percent of the district's total bonding capacity. Outstanding bonded indebtedness includes that part of general obligation bonds, Mello-Roos Bonds, School Facility Improvement District Bonds and certificates of participation which the district is paying a debt service that was issued for capital outlay school facility purposes.
- (2) The district had a successful registered voter bond election for at least the maximum amount allowed under Proposition 39 within the previous two years from the date of request for financial hardship status. The proceeds from the bond election that represent the maximum amount allowed under the provisions of Proposition 39 must be used to fund the district's matching share requirement for SFP project(s).
- (3) It is a County Superintendent of Schools.
- (4) The district's total bonding capacity at the time of the request for financial hardship status is \$5 million or less.
- (5) Other evidence of reasonable effort as approved by the SAB.

If the district's request for financial hardship status is denied by the Board, the district may be deemed eligible for rental payments of \$2,000 per year per classroom under the Emergency School Classroom Law of 1979 for a two year period when relocatable classroom buildings are available and the district provides financial documentation that it is unable to afford the full rental amount and any other information satisfactory to the Board that the rental reduction is necessary. The number of classrooms eligible for the \$2,000 rental payments shall be the sum of the numbers determined in (c)(5)(B) as follows:

(A) Determine the number of pupils by grade level that the district requested a New Construction Grant on the Form SAR 50,04 that were depied financial bardship.

- (A) Determine the number of pupils by grade level that the district requested a New Construction Grant on the Form SAB 50-04 that were denied financial hardship status.
- (B) Divide the number by grade level determined in (c)(5)(A) by 25 for K-6, 27 for 7-
- 12, 13 for Non-Severe and 9 for Severe and round up to the nearest whole number.
- (d) The district has not signed a contract for acquisition or construction of classrooms that replace existing facility(ies), which were included in the determination of the district's new construction eligibility pursuant to Education Code Section 17071.75, in a locally funded project during the five-year period immediately preceding the district's application for financial hardship assistance. This restriction may be lifted if the Board finds that unforeseen and extenuating circumstances existed that required the district to use local funds to replace the facility(ies).
- (e) If the district meets the financial hardship requirements in this Section, the amount of financial hardship is equal to the district's matching share less funds deemed available in (a).
- (1) Once a district has been notified by OPSC that it meets the requirements of financial hardship in this Section, the district may file Form SAB 50-04 under the

provisions of financial hardship anytime within a period of 180 calendar days from the date of the OPSC notification.

- (2) If the district does not submit Form SAB 50-04 under the provisions of financial hardship within 180 calendar days of the OPSC notification of approval of financial hardship status, the district must re-qualify for financial hardship status under the provisions of this Section by submittal of a new request for financial hardship status.
- (3) If the project(s) has been included on an unfunded list for more than 180 calendar days, a review of the district's funds pursuant to (a) will be made to determine if additional district funds are available to fund the district's matching share of the project(s).

Financial hardship approval status by the OPSC for a separate design and/or site apportionment does not apply to any subsequent funding for the project(s).

- (f) If the district submits Form SAB 50-04 within 180 calendar days of the OPSC notification of approval of financial hardship and the project(s) has been included on the "Unfunded List (Lack of AB 55 Loans)" for more than 180 calendar days as a result of the State of California's inability to provide interim financing from the Pooled Money Investment Account (AB 55 loans), the Board may suspend the unfunded review requirement as defined in Regulation Section 1859.81(e). Projects added to any other unfunded list shall be subject to the review detailed in Regulation Section 1859.81(e). Regulation Section 1859.81(f) shall become inoperative July 1, 2011.
- (g) A project added to an unfunded list on or after July 1, 2011 will be subject to the review detailed in section (e)(3). For projects added to an unfunded list between February 25, 2009 and June 30, 2011, only the district's financial records on or after July 1, 2011 will be considered in calculating any adjustment to the district's matching share.
- (h) On or after September 22, 2017, a district may submit a request for funding in advance of obtaining a determination of Financial Hardship.
- (1) To be considered for Financial Hardship, the district must check the box on the Form SAB 50-04 requesting Financial Hardship pursuant to this subsection when submitting a request for funding.
- (2) Prior to processing an application OPSC will notify the district in writing to submit the necessary documentation for a Financial Hardship analysis pursuant to (a), (b), (c) and (d). OPSC will not accept any documents for a Financial Hardship analysis in advance
- of the notification. Failure to submit the requested documentation within 60 calendar days of OPSC's notification will result in either a. or b.:
- a. District may amend their Form SAB 50-04 to exclude the request for Financial Hardship determination.
- b. OPSC will return the request for funding and related materials to the district.
- (3) Upon notification of Financial Hardship approval, any Form SAB 50-04 processed within 180 calendar days of the approval date will be included in the approval.
- (4) For any Form SAB 50-04 processed more than 180 calendar days after the date of the Financial Hardship approval the district shall re-qualify for Financial Hardship status.

Note: Authority cited: Sections 17070.35, 17075.15, 17078.72 and 17592.73, Education Code.

Reference: Sections 17071.75, 17075.10, 17075.15, and 17079.20, Education Code.